

# **2025 AUBURN BASEBALL**

AUBURN ATHLETICS COMMUNICATIONS: 392 SOUTH DONAHUE DRIVE || AUBURN, AL 36849 || AUBURNTIGERS.COM || @AUBURN\_BASEBALL

20	25 SCH	<b>EDULE</b>	
	Date	Opponent	Time/Result
FRI	FEB. 14	HOLY CROSS	W, 4-1
SAT	FEB. 15	HOLY CROSS	L, 2-4
SUN	FEB. 16	HOLY CROSS	W, 14-6
TUE	FEB. 18	#24 TROY	W, 7-6
WED	FEB. 19	NORTH ALABAMA	W, 6-2
FRI	FEB. 21	WRIGHT STATE	W, 11-0 (7)
SAT	FEB. 22	WRIGHT STATE	W, 11-1 (7)
SUN	FEB. 23	WRIGHT STATE	W, 9-4
TUE	FEB. 25	SAMFORD	W, 15-8
Fri	Feb. 28	vs. Ohio State^	W, 13-0 (7)
Sat	Mar. 1	vs. #8 Oregon State^	W, 8-7
Sun	Mar. 2	vs. Baylor^	W, 7-4
Wed	Mar. 5	at UAB	L, 5-6
FRI	MAR. 7	OLD DOMINION	W, 10-4
SAT	MAR. 8	OLD DOMINION	L, 9-11
SUN	MAR. 9	OLD DOMINION	W, 7-3
Tue	Mar. 11	vs. UT Martin	W, 6-1
FRI	MAR. 14	#13 VANDERBILT*	W, 6-2
SAT	MAR. 15	#13 VANDERBILT*	L, 6-8
SUN	MAR. 16	#13 VANDERBILT*	W, 7-6
TUE	MAR. 18	ALABAMA STATE	W, 13-9
Fri	Mar. 21	at #24 Kentucky*	W, 8-7
Sat	Mar. 22	at #24 Kentucky*	W, 8-7 (11)
Sun	Mar. 23	at #24 Kentucky*	L, 0-6
Tue	Mar. 25	vs. South Alabama	W, 13-5
Fri	Mar. 28	at #2 Georgia*	L, 1-4
Sat	Mar. 29	at #2 Georgia*	L, 7-11
Sat	Mar. 29	at #2 Georgia*	L, 6-9 (10)
TUE	APR. 1	UAB	L, 2-4
FRI	APR. 4	#8 ALABAMA*	W, 10-0 (7)
SAT	APR. 5	#8 ALABAMA*	L, 5-6
SUN	APR. 6	#8 ALABAMA*	W, 7-5
Tue	Apr. 8	at #15 Georgia Tech	5 p.m.
FRI	APR. 11	#3 LSU*	6 P.M.
SAT	APR. 12	#3 LSU*	6 P.M.
SUN	APR. 13	#3 LSU*	2 P.M.
Tue	Apr. 15	at Jacksonville State	6 p.m.
Thu	Apr. 17	at Texas*	7 p.m.
Fri	Apr. 18	at Texas*	7 p.m.
Sat	Apr. 19	at Texas*	2 p.m.
TUE	APR. 22	GEORGIA TECH	7 P.M.
FRI	APR. 25	MISSISSIPPI STATE*	6 P.M.
SAT	APR. 26	MISSISSIPPI STATE*	6 P.M.
SUN	APR. 27	MISSISSIPPI STATE*	2 P.M.
Tue	Apr. 29	at Samford	6 p.m.
Fri	May 2	at Tennessee*	5:30 p.m.
Sat	May 3	at Tennessee*	5 p.m.
Sun	May 4	at Tennessee*	12 p.m.
THU	MAY 8	SOUTH CAROLINA*	7 P.M.
FRI	May 9	SOUTH CAROLINA*	6 P.M.
SAT	May 10	SOUTH CAROLINA*	2:30 P.M.
TUE	May 13	JACKSONVILLE STATE	6 P.M.
Thu	May 15	at Ole Miss*	6:30 p.m.
Fri	May 16	at Ole Miss*	6:30 p.m.
Sat	May 17	at Ole Miss*	1:30 p.m.

# Home games in **BOLD CAPS**

All home games at Plainsman Park | All times central \* SEC game | ^ Amegy Bank College Baseball Series



# #9 AUBURN TIGERS (22-10, 6-6 SEC) Head Coach: Butch Thompson (Birmingham-Southern, 1992) Career Record: 344-244-1 (11th season) | Record at Auburn: 305-223-1 (10th season) #15 GEORGIA TECH YELLOW JACKETS (26-6, 11-4 ACC) Head Coach: Danny Hall (Miami (OH), 1977) Career Record: 1,437-780-1 (38th season) | Record at GT: 1,229-663-1 (32nd season)

# » QUICK HITTERS

- Auburn is 16-4 against non-conference opponents this season and 35-8 in non-conference play since the beginning of last season.
- The Tigers are coming off their fifth series win in the last seven matchups with Alabama.
- The team ranked second in the league with a .341 average in four games last week.
- Eight of nine players in the lineup for all three games against Alabama hit .300 or higher, including four who hit .400 or higher.
- The pitching staff's 3.96 ERA vs. Alabama was the best in a SEC series in the last 12 series.
- This week's schedule includes four games against two top-five offenses in the country.
- The Tigers did not commit an error in 137 chances last week and enter the week ranked 15th in the country with a .980 fielding percentage.
- Ten of Auburn's first 12 SEC games have been decided by four runs or fewer, including six that have been decided by one or two runs.
- The Tigers are 8-6 against ranked opponents this season, including 3-4 away from home.
- · After this week, Auburn will have played 16 of its last 19 games against ranked opponents.
- Auburn leads the all-time series against Georgia Tech, 125-113-6.

# PITCHING MATCHUP AUBURN GEORGIA TECH TUE | FR RHP Christian Chatterton (2-1, 6.66) vs. SR RHP Sam Swygert (1-1, 4.70) GAME INFO AUBURN 22-10.6-6-SEC

# Date: Tuesday, Apr. 8, 2025 Game Time: 5 p.m. CT Site: Atlanta, Ga. / Russ Chandler Stadium (3,194) TV: ACC Network Extra Talent: Andy Demetra (pxp), Bobby Moranda (color) Radio: Wings 94.3 FM | AuburnTigers.com Talent: Andy Burcham, Brad Law Live Stats: StatBroadcast.com Twitter Updates: @AuburnBaseball Postgame Recap: AuburnTigers.com Series History: Auburn leads, 125-113-6 Auburn: Auburn leads, 67-46-2 Atlanta: Auburn trails, 57-64-2 Neutral: Series tied, 1-1-2 Last Meeting: Auburn 7, Georgia Tech 2 (5/7/24) Streak: W2

<b>AUBURN</b>	22-10, 6-6 SEC
Team Leaders	
Batting Average:	FR C/IF Chase Fralick (.357)
Runs:	JR IF Eric Snow (35)
2B:	JR IF Eric Snow (9)
HR:	Two tied (7)
RBI:	Three tied (27)
Stolen Bases:	SO OF <b>Cade Belyeu</b> (11-13)
CEODICA TE	<b>CL</b> 20 0 11 4 ACC

GEOMIGA IEC	20 0, 11 TACC
Team Leaders	
Batting Average:	SO IF Kent Schmidt (.415)
Runs:	JR IF <b>Kyle Lodise</b> (49)
2B:	Two tied (17)
HR:	JR IF <b>Kyle Lodise</b> (13)
RBI:	JR IF <b>Kyle Lodise</b> (44)
Stolen Bases:	JR OF <b>Parker Brosius</b> (14-15)

POTENTIAL STARTING LINEUP												
Pos.	#	Player	AVG	AB	R	Н	2B	3B	HR	RBI	SB-SBA	BB
С	44	Chase Fralick	.357	115	18	41	8	0	3	27	0-0	8
1B	26	Cooper McMurray	.345	119	28	41	8	0	7	27	0-0	25
2B	2	Chris Rembert	.315	92	20	29	7	0	4	20	4-5	22
3B	1	Eric Snow	.310	126	35	39	9	0	4	21	1-2	15
SS	7	Deric Fabian	.283	113	25	32	3	1	4	27	7-7	17
LF	19	Bub Terrell	.294	102	19	30	4	0	4	20	3-5	13
CF	5	Bristol Carter	.280	75	16	21	4	0	2	10	9-11	8
RF	18	lke Irish	.347	101	25	35	6	1	7	25	4-4	15
DH	10	Lucas Steele	.256	78	14	20	5	0	3	22	2-2	15



# AUBURN'S RECORD WHEN...

Overall SEC		
-		Under
-	<b>2025</b> 22-10	<b>Thompson</b> 305-223-1
	6-6	110-141
Non-Conference	16-4	173-63-1
Postseason	0-0	22-21
Home	15-5	202-101-1
Away	2-5	67-96
Neutral	5-0	32-23
Current streak	W1	W1
Last 5 games	2-3	2-3
Last 10 games	4-6	4-6
Situational:	42.7	402.00
AU scores first	13-7	192-80
Opp. scores first	9-3	113-143-1
AU scores 4+ runs AU scores 3 runs or less	22-6 0-4	<u>282-108-1</u> 23-115
AU leads after 7 innings	19-1	251-20
8 innings	16-1	267-15
AU trails after 7 innings	2-8	24-166
8 innings	1-8	9-174
Game tied after 7 innings	1-1	25-31-1
8 innings	1-1	10-21-1
Extra Innings	1-1	14-23
1-run games	5-2	63-60
2-run games	1-4	11-26
3-run games	2-1	29-28
Games decided by 5+ runs	9-1	138-71
vs. LH Starter	9-5	95-71
vs. RH Starter	13-5	211-151-1
More hits than opponent	18-2	225-38
Fewer hits than opponent	3-7	51-171
Hits are tied	1-1	26-15-1
AU has 10+ hits	15-2	<u> 190-77-1</u>
Opp. has 10+ hits	6-5	75-141-1
Hit a home run	19-6	219-103-1
Opp. hits a home run	14-6	148-152-1
AU quality start	3-0	79-24
Opp. quality start AU commits no errors	<u>1-0</u> 14-5	30-75 149-63
Opp. commits no error	4-5 4-5	90-109
орр. сопписа по спо		<u> </u>
By Day:	<b>5</b> 4	40.44.4
Sunday	5-1	49-41-1
Monday	0-0	3-2
	5-2 1-0	66-24 22-8
Thursday	0-0	10-21
Fridav	7-1	78-51
Saturday	4-6	73-73
Day Games (first pitch before 6 p.m.)	10-6	160-117-1
Night Games (first pitch after 6 p.m.)	12-4	144-106
Doubleheaders	1-3	33-25
By Month:		
February	9-1	66-17-1
March	11-7	107-64
April	2-2	65-73
May	0-0	49-54
June	0-0	16-12
By Jersey:	1-0	62-35
White		
White Blue	11-2	74-49
White Blue Orange	11-2 6-2	66-46
White Blue Orange Gray	11-2 6-2 2-2	66-46 36-50
White Blue Orange	11-2 6-2	66-46

# **UNIVERSITY INFORMATION**

Location	Auburn, Ala.
Enrollment	31,526
Founded	October 1, 1856
Nickname	Tigers
Colors	Burnt Orange and Navy Blue
President	Dr. Christopher B. Roberts
Athletics Director	John Cohen
Conference	Southeastern (SEC West)
Stadium / Capacity	Samford Stadium-Hitchcock Field
	at Plainsman Park / 7,189
Ticket Office Phone	855-282-2010

# **BASEBALL COACHING / SUPPORT STAFF**

Head Coach	Butch Thompson (Bir	mingham-Southern, 1992)
Record at Auburn /	,	305-223-1 (.578) / 10th
Career Coaching Red	cord / Seasons	344-244-1 (.585) / 11th
Assistant Coach	Karl None	emaker (Vanderbilt, 2002)
Assistant Coach	(	Gabe Gross (Auburn, 2012)
Pitching Coach	Everett T	eaford (Georgia Southern)
Dir. of Player Develop	ment Scott Foxhall (Co	ollege of Charleston, 1994)
<b>Director of Operations</b>	Greg D	Orye (Southern Miss, 1998)
Athletic Trainer	Anthony Sandersen (S	outh Dakota State, 2004)
Strength & Conditioni	<b>ng</b> Chris Joyner (Minnes	ota State - Mankato, 2001)

# **PROGRAM HISTORY**

Modern Era Program Record (sin	ice 1949)	2,132-1,459-5 (.594)
<b>College World Series Appearance</b>	es / Last	6 / 2022
College World Series Record		4-12 (.250)
NCAA Regional Appearances/ La	ast	24 / 2023
NCAA Regional Record		54-47 (.535)
NCAA Super Regional Appearan	ces / Last	4 / 2022
NCAA Super Regional Record		5-6 (.455)
Last Postseason Opponent	Arkansas	/ 2022 College World Series
Result		Lost, 11-1

# **POSTSEASON HISTORY**

**College World Series Appearances: 6** (1967, 1976, 1994, 1997, 2019, 2022)

Super Regional Appearances: 4 (1999, 2018, 2019, 2022)

**NCAA Regional Appearances: 24** (1963, 1967, 1976, 1978, 1987, 1989, 1993-95, 1997-2003, 2005, 2010, 2015, 2017, 2018, 2019, 2022, 2023)

NCAA Regional Titles: 8 (1967, 1976, 1994, 1997, 1999, 2018, 2019, 2022)

# **MEDIA RELATIONS**

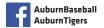
**Baseball Contact:** George Nunnelley, Assoc. Director - Athletics Comm.

Cell: 502-609-9982

Email: gnunnelley@auburn.edu

Twitter: @gnunnelley

Senior Associate AD: Kirk Sampson







	2025 AUBURN BASEBALL ROSTER							
No.	Name	Pos.	CI.	В/Т	Ht.	Wt.	Exp.	Hometown (Previous School)
1	Eric Snow	IF	Jr.	R/R	5-8	188	TR	Forsyth, Ga. (USF)
2	Chris Rembert	IF/OF	Fr.	R/R	6-0	202	HS	Pensacola, Fla. (Pensacola Catholic)
3	Cade Fisher	LHP	Jr.	L/L	6-3	202	TR	Dalton, Ga. (Florida)
4	Andrew Dutton	IF	Gr.	L/R	5-8	178	TR	Southside, Ala. (Birmingham-Southern)
5	Bristol Carter	OF	So.	R/R	5-11	195	TR	Oak Ridge, N.C. (ECU)
6	Cale Stricklin	С	So.	R/R	5-10	202	1L	Watkinsville, Ga. (North Oconee)
7	Deric Fabian	IF	Sr.	R/R	6-3	198	1L	Ocala, Fla. (Florida)
8	Eric Guevara	IF	So.	R/R	5-11	200	1L	Parque Lefevre, Panama (Georgia Premier)
9	Jett Johnston	UTL	So.	R/R	6-0	202	TR	Knoxville, Tenn. (Texas A&M)
10	Lucas Steele	C/OF	Jr.	S/R	5-11	215	TR	Hoover, Ala. (Samford)
12	Addison Klepsch	IF/OF	Fr.	R/R	5-10	185	HS	San Diego, Calif. (Del Norte)
13	Ben Schorr	RHP	R-Sr.		6-1	203	2L	Columbus, Ga. (Columbus)
14	Cade Belyeu	OF	So.	L/R	6-3	215	1L	Auburn, Ala. (Auburn)
16	Cole Edwards	OF	So.	R/R	6-4	216	1L	Hoover, Ala. (Spain Park)
17	Samuel Dutton	RHP	Sr.	R/R	5-11	199	TR	Southside, Ala. (LSU)
18	Ike Irish	C/OF	Jr.	L/R	6-2	201	2L	Hudsonville, Mich. (St. Mary's Prep)
19	Bub Terrell	OF/IF	Fr.	L/L	6-3	224	HS	Alabaster, Ala. (Thompson)
20	Dylan Watts	RHP	Jr.	R/R	6-4	205	1L	Enumclaw, Wash. (Tacoma CC)
21	Andreas Alvarez	RHP	Fr.	R/R	5-10	192	HS	Seminole, Fla (Northside Christian)
22	Hayden Murphy	RHP	Jr.	R/R	6-4	200	2L	Chula, Ga. (Tiftarea Academy)
23	Parker Carlson	RHP	Śr.	R/R	6-2	202	3L	Mobile, Ala. (Faith Academy)
24	Carson Myers	LHP	Sr.	L/L	6-3	213	1L	Bowling Green, Ky. (UAB)
25	Connor Gatwood	RHP	Fr.	R/R	6-5	201	HS	Mobile, Ala. (Baker)
26	Cooper McMurray	IF	R-Sr.		6-4	230	2L	Tulsa, Okla. (Kansas)
27	Christian Chatterton	RHP	Fr.	R/R	6-0	203	HS	Killen, Ala. (Brooks)
28	Ryan Hetzler	RHP	So.	R/R	5-11	176	TR	Corona, Calif. (Cal Baptist)
32	Griffin Graves	LHP	So.	L/L	5-10	176	1L	Jackson, Tenn. (Trinity Christian)
33	Mason Koch	RHP	Jr.	R/R	6-1	197	TR	Omaha, Neb. (Creighton)
36	Jackson Sanders	LHP	Fr.	L/L	6-3	212	HS	Opelika, Ala. (Valley)
37	Trevor Booton	RHP	R-Fr.		6-4	220	RS	LaGrange, Ga. (LaGrange)
38	Conner McBride	RHP	Sr.	R/R	6-2	202	1L	San Diego, Calif. (St. John's River)
40	Cam Tilly	RHP	So.	R/R	6-2	207	1L	Newburgh, Ind. (Castle)
41	John Armstrong	RHP	Sr.	R/R	6-0	220	3L	Marietta, Ga. (Harrison)
42	Abe Chancellor	LHP	R-Jr.	L/L	6-3	181	RS	Dothan, Ala. (Lurleen B. Wallace)
43	Alex Petrovic	RHP	So.	R/R	6-4	241	1L	Cypress, Texas (Concordia Lutheran)
44	Chase Fralick	C/IF	Fr.	L/R	6-2	226	HS	Peachtree City, Ga. (McIntosh)
46	Saxon Roberts	RHP	Fr.	R/R	6-5	216	HS	Franklin, Tenn. (Independence)
48	Clinton Harris	RHP	Fr.	R/R	6-1	226	HS	Stone Mountain, Ga. (Brookwood)
50	Brandon McCraine	IF/OF	Fr.	R/R	6-3	175	HS	Smiths Station, Ala. (Smiths Station)
52	Tanner Waldrop	IF/C	Fr.	L/R	6-1		HS	Auburn, Ala. (Auburn)
	F	• -		•			-	, , ,

# **COACHES & STAFF**

UALF	1E3 & 21 ALL	
30	Butch Thompson	Head Coach
35	Karl Nonemaker	Associate Head Coach
39	Gabe Gross	Associate Head Coach
15	Everett Teaford	Pitching Coach
	Scott Foxhall	Director of Player Development
	Greg Drye	Director of Operations
	Sara Elizabeth Jackson	Special Assistant to the Head Coach
	Chris Joyner	Strength & Conditioning
	Anthony Sandersen	Athletic Trainer
	Yudai Tsuruda	Athletic Trainer Intern

# Cade BELYEU.....Bah-LOO Trevor BOOTON .....BOOT-en Chase FRALICK..... FRAY-lick Eric GUEVARA ......Guh-VAR-ah Addison KLEPSCH ......Klep-shh Mason KOCH......Cook Alex PETROVIC ......Petro-VICK

Ben SCHORR.....Shore Bub TERRELL ..... Tah-RELL

**PRONUNCIATION GUIDE** 





**30** 

# **BUTCH THOMPSON**

# **HEAD COACH**

# THE AUBURN SKIPPER

- NIne College World Series appearances / 19 postseason appearances
- 2013 National Runner-up (Mississippi State)
- · 2001 National Champion (Birmingham-Southern)
- 2014 Baseball America/ABCA National Assistant Coach of the Year
- · 2006 FCA Coach of the Year
- · Coached 24 pitchers who went on to pitch in the Major Leagues
- Recruited and coached 42 pitchers who were drafted out of college that weren't drafted out of high school

Butch Thompson enters his 10th season at the helm of the program in 2025, posting a record of 283-213-1 in his first nine seasons. He has led the program to the College World Series in two of the last five postseasons.

Butch Thompson was named Auburn's head baseball coach on October 22, 2015 and enters his 10th season with the Tigers in 2025.

Thompson has returned the Tigers to prominence in his nine seasons on The Plains as he has guided the team to a 283-2123-1 overall record and has advanced to the NCAA Tournament five of the last seven postseasons, including three Super Regional appearances in the last six years and two trips to the College World Series in the last five postseasons.

Thompson, who spent three seasons as an assistant coach and recruiting coordinator at Auburn from 2006-08, returned to The Plains after seven seasons at Mississippi State as both associate head coach and pitching coach.

A native of Amory, Miss., Thompson has coached 33 Division I All-Americans and 48 all-conference performers. He has seen 24 of his former pitchers called up to Major League Baseball, including 18 since 2014. Thompson has also turned 42 pitchers who went undrafted out of high school into MLB draft picks.

Along with his pitching pedigree, Thompson is also considered one of the top recruiters in the country. Since 2003, he has secured 17 recruiting classes that were ranked in the top 10 by either Baseball America or Perfect Game, including the program record No. 3 freshman class in 2024, surpassing the 2017 signing class (No. 4) for the highest in program history.

In 32 years of coaching at the collegiate level, including 23 in the Southeastern Conference, Thompson has coached nine College World Series participants, including leading the Tigers to the program's first trip to the College World Series in 22 years in 2019 and taking the team back for the second time in three postseasons in 2022. Thompson became one of five active SEC coaches who have taken their program to a pair of College World Series in a three-year span. Thompson has also coached one national champion and a national runner-up, won nine conference championships and made 19 postseason appearances.

Thompson was named the 2006 Fellowship of Christian Athletes SEC Coach of the Year while at Auburn and the 2014 Baseball America and American Baseball Coaches Association (ABCA) National Assistant Coach of the Year while at Mississippi State.

During his tenure with the Tigers, Thompson led the team to three straight NCAA Tournament appearances from 2017-19 for the first time since 2001-03, including back-to-back super regionals in 2018 and 2019 for the first time in program history, and hosted back-to-back regionals for the first time in program history in 2022-23.

Auburn's second straight regional host bid in 2023 came thanks to a secondhalf run for the record books, and the Tigers became one of five programs in the country and two in the SEC to host each of the last two seasons.

Auburn posted a league-best 12-3 record in the final five weeks of conference play and finished the SEC season with 17 wins, the most since winning the SEC West in 2010. The Tigers finished top five in the league in back-to-back seasons for the first time since 2002-03. The 12-3 stretch was the program's best since also going 12-3 in the final 15 games of the 2010 season and the nine-game SEC winning streak at the end of the regular season and first game of the SEC Tournament was the team's longest since 1995.

Auburn has finished six of Thompson's nine seasons in the top 25, including three in the top 10. The No. 5 national ranking to finish 2022 was tied for the second highest mark in program history.

In seven seasons at MSU, Thompson made four NCAA regional trips, two Super Regionals, won the SEC Tournament and advanced to the College World Series



finishing as NCAA runner-up in 2013. In three of his last four seasons in Starkville, the Bulldogs' staff ERA finished no higher than 3.06. Thompson's 2013 pitching staff was one of two nationally to finish in the top 15 in ERA, strikeouts per nine innings and hits allowed per nine innings.

In addition to his experience at Auburn and Mississippi State, Thompson also spent four seasons at Georgia from 2002-05, including a trip to the College World Series in 2004. While there, he guided the development of future Major Leaguers Josh Fields, Mitchell Boggs and Brooks Brown.

Thompson launched his coaching career as pitching coach and top assistant at Huntingdon College (Ala.) in 1993, before returning to his alma mater in Birmingham, where he helped lead the Panthers to back-to-back Southern States Conference Championships and in 1995 coached BSC to its first NAIA World Series berth.

Thompson left BSC briefly to serve as head coach at Jefferson State Community College in Birmingham in 1997. While at JSCC, he was honored as the Regional Tournament Coach of the Year, the ABCA Alabama Junior College Coach of the Year and the Southeast Region Coach of the Year after guiding JSCC to a 39-21 mark, the AJCAA Region 22 State Championship and a thirdplace finish in the NJCAA Division II World Series.

He returned to Birmingham-Southern as top assistant the following season, beginning a four-year run during the most successful span in BSC baseball history. The Panthers won 196 games and four TranSouth Conference Championships and made three-consecutive appearances in the NAIA World Series. BSC's 2001 team posted a school-best 55-11 mark and captured the NAIA National Championship.

In 2002, Thompson joined the SEC baseball coaching fraternity as a pitching coach and recruiting coordinator at Georgia and has been a part of the league for the past 23 seasons.

Thompson currently serves as the large-school representative for the Alabama Baseball Coaches Association and is an All-American committee member representing the South region for the American Baseball Coaches Association.

Thompson prepped at Amory (Miss.) High School and later starred as a pitcher at Itawamba (Miss.) Community College from 1989-90. He is a member of both the ICC Athletic Hall of Fame (Class of 2014) and MACCC Hall of Fame (Class of 2021).

Thompson earned a Bachelor's Degree in History at BSC in 1992 and completed a Master's Degree in Sports Administration at UAB in 1996. He is married to the former Robin Ashe of Birmingham, Ala., and they are the parents of three daughters -- Anna, Olivia and Madelyn Gail --and the grandparents of Mary Gail and Hayes Grady Moreman.





# SAMFORD STADIUM-HITCHCOCK FIELD AT PLAINMAN PARK

Auburn baseball's home for the past 75 seasons, an expanded and renovated Samford Stadium-Hitchcock Field at Plainsman Park makes its debut for the 2025 season.

After completing a \$30+ million project that has spanned the last two seasons, the ballpark now features premium club areas including the Broadway Club at Plainsman Park located at the top of the stadium behind home plate and the 984 Club located down the first base line to go along with the pre-existing Hall of Fame Club located at field level behind home plate, which opened prior to the 2024 season.

# **Broadway Club at Plainsman Park**



984 Club



**Hall of Fame Club** 





# War Eagle Wall



**Plainsman Patio** 



Along with the premium club areas, Plainsman Park now features multiple expanded general admission areas. The renovated Tiger Terrace now includes three tiers of paved terrace space with the bottom tier featuring nine terrace boxes equipped with soft seating and drink rail viewing areas, Traeger pellet grills, refrigerators and more. Additional general admission areas include the two-tiered standing room space atop the War Eagle Wall in left field and the expanded Plainsman Patio at concourse level down the first base line.

The new and improved ballpark, which continues to feature the timeless elements inspired by Camden Yards, Wrigley Field and Fenway Park that were included in the initial renovation spearheaded by former head coach Hal Baird nearly 30 years ago, has a capacity of 7,189. The design continues to combine the look of old-time ballparks with academic buildings on the Auburn campus to create a facade of brick and painted steel.

Kickstarted by the completion of the Josh Donaldson Hitting Facility prior to the 2021 season, Auburn baseball's player development areas also continue to take a step forward. Along with the hitting facility, the program has a new state-of-the-art locker room, bullpen and pitching lab, weight room and nutrition center, and soon-to-be new coaches offices and team meeting space.

Plainsman Park, which has hosted six NCAA Regionals (1978, 1999, 2003, 2010, 2022, 2023) and also had the privilege of hosting President George W. Bush on Oct. 24, 2002, has twice been named one of the best facilities in college baseball. Baseball America initially voted it the best facility in the country prior to the 2003 season, and D1 Baseball named it one of the top venues in the nation in 2016.

# **NATIONAL POLLS**

# **BASEBALL AMERICA**

Apr. 7

- 1. Arkansas
- 2. Texas<sup>3</sup>
- 3. LSU\* 4. Tennessee\*
- 5. Clemson
- 6. Georgia\*
- 7. Ole Miss\*
- 8. North Carolina
- 9 AHRHRN
- 10. Oregon State\*
- 11. Louisville
- 12. Wake Forest
- 13. Florida State
- 14. Alabama\*
- 15. Vanderbilt\*
- 16. Oklahoma 17. UCLA
- 18. UC Irvine
- 19. Kansas 20. Georgia Tech\*
- 21. Trov\*
- 22. Arizona
- 23. Oregon
- 24. TCU
- 25. Western Kentucky

# D<sub>1</sub> BASEBALL

Apr. 7

- 1. Arkansas
- 2. Texas<sup>3</sup>
- 3. LSU\*
- 4. Clemson
- 5. Tennessee\*
- 6. Ole Miss\*
- 7. Georgia\*
- 8. Oregon State\* 9. Florida State
- 10. UCLA

# 11. AUBURN

- 12. Alabama<sup>3</sup>
- 13. UC Irvine
- 14. Louisville
- 15. Oregon
- 16. North Carolina
- 17. Vanderbilt\*
- 18. Georgia Tech\*
- 19. Oklahoma
- 20. Troy
- 21. Coastal Carolina
- 22. Kansas
- 23. Southern Miss
- 24. Arizona
- 25. Virginia Tech

# **USA TODAY**

Apr. 7

- 1. Arkansas
- 2. Texas<sup>3</sup>
- 3. LSU\*
- 4. Tennessee\*
- 5. Clemson
- 6. Georgia\*
- 7. Ole Miss\* 8. Florida State
- 9. Oregon State\*
- 10. Alabama\*
- 11. UCLA

# 12. AUBURN

- 13. North Carolina
- 14. Vanderbilt\*
- 15 LIC Irvine
- 16. Louisville
- 17. Oregon
- 18. Georgia Tech\*
- 19. Oklahoma
- 20. Wake Forest
- 21. Troy\*
- 22. Kansas
- 23. West Virginia
- 24. Southern Miss
- 25. Coastal Carolina

# **NEWS & NOTES**

# **SCOUTING THE YELLOW JACKETS**

- Georgia Tech enters the week with a 26-6 overall record and 11-4 mark in ACC play after sweeping its weekend series at Stanford by a combined score of 36-11. The Yellow Jackets have won 20 of their last 24 games.
- Offensively, Georgia Tech ranks second in the country with a .342 team average and is top five in nearly every offensive category including runs (328), hits (376), doubles (98), slugging (.591) and scoring (10.3). Seven players are hitting .325 or higher, highlighted by junior infielder Alex Lodise's 51 hits, 17 doubles, 13 homers and 44 RBI to go along with his .395 average.
- On the mound, the Yellow Jackets have turned in a 4.00 ERA with 315 strikeouts and 120 walks in 270.0 innings.

- Auburn's mantra is to #GoMAD (Make A Difference).
- · The idea is that concepts like running harder than any team in the country from home to first and throwing as many strikes as possible will bleed into other areas both on and off the field.

# HITS AND SITS

- · Speaking of making a difference on and off the field, Bristol Carter and John Armstrong have spearheaded a 'Hits and Sits' fundraising campaign for the 2025 season with the proceeds benefitting Children's of Alabama.
- · Fans can sign up for numerous sponsorships listed below on a game-by-game basis.
  - Singles sponsorship: \$100 per game/\$10 per single
  - Doubles sponsorship: \$200 per game/\$20 per double
  - Triples sponsorship: \$300 per game/\$30 per triple
  - Home run sponsorship: \$400 per game/\$10 per homer
  - Strikeout sponsorship: \$100 per game/\$10 per strikeout
  - Gold level strikeout sponsorship: \$500 per game/ \$25 per strikeout
- Fan can contribute by scanning the QR code below.



# **NCBWA** Apr. 7

- 1. Arkansas
- 2. Texas<sup>3</sup>
- 3. LSU\* 4. Clemson
- 5. Tennessee\*
- 6. Oregon State\*
- 7. Georgia\*
- 8. Florida State
- 9. Ole Miss\*
- 10. Alabama\*
- 11. North Carolina
- 12. UCLA
- 13. UC Irvine
- 14. Vanderbilt\*

# 15. Oregon 16. AUBURN

- 17. Louisville
- 18. Oklahoma
- 19. Troy\*
- 20. West Virginia
- 21. Georgia Tech\* 22. Kansas
- 23. Wake Forest 24. Arizona 25. Southern Miss

# **PERFECT GAME**

Apr. 7

- 1. Arkansas
- 2. Texas<sup>3</sup>
- 3. Clemson 4. LSU\*
- 5. Tennessee\*
- 6. Georgia\*
- 7. Oregon State\*
- 8. Ole Miss\*
- 9. UCLA
- 10. Florida State

# 11. West Virginia

- 12. AUBURN
- 13. Alabama\*
- 14. UC Irvine
- 15. Georgia Tech\*
- 16. Wake Forest 17. Oregon
- 18. Troy\* 19. Coastal Carolina
- 20. Arizona
- 21. Vanderbilt\*
- 22. Oklahoma 23. North Carolina

3/31 9

24. Kansas 25. Western Kentucky

# **AUBURN IN THE POLLS**

BA D<sub>1</sub> NC PG USA Pre. NR NR NR 22 NR 2/17 NR NR NR 25 2/24 NR NR NR 25 NR 3/3 NR 22 NR 20 20 3/10 NR 25 25 24 23 3/17 17 20 25 18 16

D1 NC PG USA BA 3/24 12 11 16 11 12 3/31 15 16 21 14 17

> 11 16 12 12

6

o-6 at #24 Kentucky (3/23/25)

vs. #24 Missouri (4/1/18)

vs. #13 Arkansas (5/25/17)



### THE LAST TIME... **BATTING SUPERLATIVES** Ike Irish at #24 Kentucky [5-for-6, 2B, 2 HR] (3/22/25) Tyler Johnstone vs. Elon [6-for-7, 2B, 3B] (2/25/05) 5 hits in a game 6 hits in a game Kason Howell vs. Florida State [4-5, 2 BB] (6/4/22) Brody Moore vs. Florida State [5-5, 2BB] (6/4/22) Reached base 6 times Reached base 7 times Cade Bleyeu vs. Holy Cross (2/16/25) Sonny DiChiara vs. Florida State (6/4/22) Bryson Ware vs. Alabama A&M (2/24/21) 4 runs in a game 5 runs in a game 6 runs in a game Chase Fralick, 10 games (2/19-3/7/25) Ike Irish, 16 games (3/9-4/5/24) 10-game hitting streak 15-game hitting streak A. Grier, 22 games, (5/31/15-3/22/16) Justin Fradejas, 27 games (3/23-5/7/10) Casey Dunn, 31 games (2/22 [G1]-4/15/97) 20-game hitting streak 25-game hitting streak 30-game hitting streak Cooper McMurray vs. Austin Peav (3/10/24) 3 doubles in a game Ken Dempsey vs. Georgia (1971) 4 doubles in a game 2 triples in a game Kason Howell vs. #1 LSU (5/7/23) 3 triples in a game Ike Irish vs. South Alabama (3/25/25) 2 home runs in one game 3 home runs in one game Cole Foster vs. Southeastern (6/3/22) Justin Kirby vs. USC (2/26/23) 7 RBI in a game 8 RBI in a game Justin Bryant at Georgia (3/19/10) 9 RBI in a game 10 RBI in a game Cole Foster vs. Southeastern (6/3/22) Bob Berry vs. Huntington (4/15/82) Grand slam home run Ike Irish at #4 Texas A&M (3/29/24) Kason Howell vs. Southeastern (3/11/23) Inside-the-park home run HR to begin game Eric Snow at UAB (3/5/25) Cole Foster vs. Southeastern [1st] (6/3/22) Ike Irish at #2 Georgia (3/29/25) Two HR in one inning HR in consecutive at-bats HR in three consecutive at-bats Edouard Julien (2/20-22/19) Ike Irish at #2 Georgia (3/29/25) Cade Belyeu at Missouri/vs. #21 Alabama (5/12-17/24) HR in consecutive games HR in three consecutive games Cade Belyeu at Missouri/vs. #21 Alabama (5/12-17/24) Cade Belyeu at Missouri/vs. #21 Alabama (5/11-17/24) Cade Belyeu at Missouri/vs. #21 Alabama (5/11-17/24) HR in three consecutive SEC games HR in four consecutive games HR in four consecutive SEC games HR in five consecutive games Walk-off HR Tim Lemons (4/6-10/85) Mason Maners vs. Austin Peay (3/8/24) Christian Hall/Gavin Miller at #4 Texas A&M (3/30/24) Pinch-hit HR Edouard Julien vs. BYU (G1 - 3/3/18) Steven Williams vs. Longwood (2/17/18) Ike Irish & Chase Fralick at #2 Georgia (3/29/25) Pinch-hit grand slam HR in first at-bat of season HR in both games of DH Judd Ward [3B, 1B, HR, 2B] vs. Illinois-Chicago (G1 - 2/15/20) Hit for the cycle Hit from both sides of plate Cole Foster [1st inn.] vs. Southeastern (6/3/22 in same inning Cade Belyeu [2B, 2B]/Bobby Peirce [HR, 1B] at UAB [8th] (4/3/24) Two hits in same inning Josh Hall vs. Kansas State (2/20/22 Stole home Bristol Carter vs. #8 Alabama (4/4/25) Cade Belyeu vs. Holy Cross (2/16/25) Cooper Weiss vs. Samford (2/27/24) Stole two bases in a game Stole three bases in a game Stole four bases in a game Cade Belveu vs. South Alabama (3/25/25) Hit by a pitch 2 times in a game Hit by a pitch 3+ times in a game Dan Glevenyak at Alabama (4) (4/11/14) 24 vs. Austin Peav (3/10/24) Scored 20 or more runs Scored 25 or more runs 25 vs. Longwood (2/17/18) 33 vs. Alabama A&M (2/24/21) Scored 30 or more runs 5, at #2 Georgia (6th) (3/29/25) Scored 5 runs in an Inning Scored 6 runs in an Inning Scored 7 runs in an Inning 6, vs. #21 Alabama (5th) (5/17/24) 7, at UAB (8th) (4/3/24) Scored 8 runs in an Inning Scored 9 runs in an Inning Scored 10+ runs in an Inning 8, vs. Ohio State (2nd) (2/28/25) 9, vs. Rhode Island (1st) (G1 - 3/5/22) 11, vs. Florida A&M (1st) (3/1/23) Recorded 10+ hits in an Inning 11, vs. Furman (5th) (2/12/00 Scored in every inning vs. Austin Peay (3/10/24) Recorded 15-19 hits Recorded 20 or more hits **15, vs. #8 Alabama (4/4/25)** 20, at Ole Miss (5/13/23) Hit 3 or more home runs in an inning

# 3, at Missouri [4th] (5/10/24) 3, at #2 Georgia (3/29/25) 5, at #2 South Carolina (4/30/23) Hit 3 or more home runs in a game Hit 5 or more home runs in a game Hit 7 or more home runs in a game Hit back-to-back home runs e 7, vs. Southeastern (6/3/22) I. Irish & C. McMurray vs. South Alabama [1st] (3/25/25) Hit back-to-back-to-back home runs Bliss, Miller & Woley vs. Texas A&M [1st] (5/15/21) 5, vs. Alabama State (3/18/25) 6, vs. #8 Alabama (4/4/25) 7, vs. Austin Peay (3/10/24) 8, vs. Lipscomb (3/4/23) 11, vs. Alabama A&M (2/24/21) 5, vs. Holy Cross (2/16/25) Stole 5 bases in a game 6, vs. Eastern Kentucky (2/18/24) Stole 6 bases in a game 7, vs. Presbyterian (5/8/12) 8, vs. Alcorn State (2/22/12) Stole 7 bases in a game Stole 8 bases in a game 10, at Missouri (5/10/24) vs. Belmont (3/11/12) Did not strike out in a game

PITCHING SUPERLATIVES	
INDIVIDUAL	
	Casey Mize vs. Northeasterm (3/9/18) Mike Mueller [2.0], Lee Carter [1.0], annell [1.0], Reid Price [1.0], Andrew Skinner [1.0], Arnold [1.0], Ken Clayton [1.0], Cory Dueitt [0.2], Sean Jones [0.1] vs. UAB (3/19/02)
Seven-inning no-hitter	Jason Johnson vs. LaGrange College (4/30/91)
Nine-inning perfect game Seven-inning perfect game	Eric Brandon vs. Murray State (3/2/02) Jason Johnson vs. LaGrange College (4/30/91)
Nine-inning one-hitter (individual) Nine-inning one-hitter (combined)	
Five-inning one-hitter	vs. cilicago state (3/6/20) Kevin Davis [3.2], Jacob Milliman [1.1], vs. Radford (2/22/15)
Nine-inning two-hitter	Tanner Burns [9.0] vs. Cincinnati (3/1/19)
Complete game	Samuel Dutton vs. #8 Alabama [7] (4/4/25)
Complete game shutout	Samuel Dutton vs. #8 Alabama [7] (4/4/25)
Consecutive complete games	K. Thompson vs. Arkansas & LSU (4/4 & 4/11/15)
Struck out 10 batters	10 by Carson Myers at #2 Georgia (3/29/25)
Struck out 11 batters	11 by Jordan Armstrong vs. Yale (2/25/22)
Struck out 12 batters	12 by Casey Mize at Kentucky (3/23/18)
Struck out 13 batters	13 by Casey Mize vs. Texas A&M (3/16/18)
Struck out 15 batters	15 by Tanner Burns vs. Cincinnati (3/1/19)
TEAM	
Struck out 15+ batters	15, Chatterton [1], Myers [10], Watts [1], Hetzler [3] at #2 Georgia (3/29/25)
Struck out 20+ batters	20, Fuller [4], Watson [4], Anderson [3], Greenhill [4], Skipper [3], Wade [2] vs. #9 Arkansas (4/5/19)
Struck out 15 batters consecutive a	
Shut out an opponent	10-0 [7] vs. #8 Alabama (4/4/25)
Consecutive shutouts	16-0 / 12-0 [7] vs. Rhode Island (3/5/22)
Three straight shutouts 2-	0 vs. UT Martin / 6-0 vs. UTSA / 5-0 vs. UTSA (3/6-9/19)
Shut out an SEC opponent	10-0 [7] vs. #8 Alabama (4/4/25)
Shut out an SEC opponent on the r	
Consecutive SEC shutouts	5-0 and 4-0 at Miss. State (3/27-28/15)
Consecutive SEC shutouts on the r	oad 5-0 and 4-0 at Miss. State (3/27-28/15)

### FIELDING SUPERLATIVES Chase Fralick vs. South Alabama (3/25/25) 2 errors in a game Luke Jarvis vs. Presbyterian (3/11/17 3 errors in a game 4 errors in a game Brett Burnham at Alabama (4/5/00)

3 double plays turned in a game vs. Oregon State (3/1/25) 4 double plays turned in a game at #1 Arkansas (4/3/21) 5 double plays turned in a game never

Triple play (Auburn) Triple play (Opponent) vs. Memphis (5/22/78) at Florida [4th] (3/15/08)

Threw a runner out at HP to end game Parker Carlson at #24 Kentucky (3/22/25)

MISC. SUPERLATIVES	
Won 10 or more consecutive games	10 (2/16-3/2/25)
Won 15 or more consecutive games	15 (2/24-3/22/19)
Won 8 or more consecutive SEC games	9 (5/6-23/23)
Lost 5 or more consecutive games	6 (4/6-13/24)
Home winning street	21 /10 (4 (7)

Home winning streak 21 (1964-66) 14 (1967/1995) Road winning streak Season-opening winning streak 17 (2/7-3/5/97)

Swept a 3-game series Swept a road series	vs. Ohio State/Oregon State/Baylor (2/28-3/2/25) at Ole Miss (5/12-13/23)
Swept a road SEC series	at Ole Miss (5/12-13/23) at Ole Miss (5/12-13/23)
Swept a road SEC series	vs. Missouri (5/19-20/23)
Swept a 4-game series	Rhode Island (3/4-6/22)
Swept a doubleheader	vs. Missouri (5/19/23)

2, vs. Chicago State (3/6-8/20) Allowed 3 runs or fewer in a three-game series Allowed 3 runs or fewer in a four-game series Allowed 3 runs or fewer in a SEC series 3, vs. Rhode Island (3/4-6/22) 3, vs. Miss. State (3/27-29/15) Allowed 4 runs or fewer in a series 3, vs. UTSA (3/8-9/19) 4, vs. Georgia (4/23-25/15) 3, vs. Miss. State (3/27-29/15) Allowed 4 runs or fewer in a SEC series Allowed 3 runs or fewer in a road series Allowed 3 runs or fewer in a SEC road series 3, vs. Miss. State (3/27-29/15)

Overcome a deficit of 7+ runs 7 runs, [0-7] vs. Mississippi State (4/23/23)

vs. Mercer (5/30/15) [NCAA Regional] vs. Ohio State (2/15/14) Won a 1-0 game Lost a 1-0 game

Walk-off win vs. Troy [9 inn.] (2/18/25) at #2 Georgia [10 inn.] (3/29/25) Walk-off loss

Had 5 doubles

Had 6 doubles

Had 7 doubles Had 8 doubles

Had 9+ doubles

Walked 10+ times

8-7, at #24 Kentucky [11 inn] (3/22/25) 6-9, at #2 Georgia [10 inn] (3/29/25)

Was shut out

Was no hit

Was held to one hit

MICC CUDED! ATIVEC

Extra-innings victory

Extra-innings loss

# HITTER PROFILES

### 14 • CADE BELYEU OF

6-3 • 215 • SO • Auburn, AL • Auburn

- Missed four games last week with a shoulder injury Is hitting .375 (9-for-24) with 2 2B, 1 3B, 2 HR, 8 RBI in 9 games since his go-ahead grand slam vs. Vandy (3/16)
- Hit a solo HR in the 6th inning on Opening Night, the day he lost his mom, Staci, to a battle with cancer
- Has reached base in 49 of his last 51 games played

### CAREER STATISTICS YEAR AVG GP-GS AB R H 2B 3B HR RBI .284 38-26 95 28 27 5 8 20

AB: 5, 1	three t	imes				6, at	Misso	ouri (5/10	/24)		
SEAS0	N HIG	HS					CA	REER HI	GHS		
TOTAL	.293	65-52	184	54	54	9	3	12	36	15-18	
2025	.303	27-26	89	26	27	4	1	4	16	11-13	

2. six times R: 4. vs. Holy Cross (2/16) H: 3, two times 3, three times 2, at UAB (4/3/24) 2B: 1, four times HR: 1. four times 1. 12 times RBI: 4, vs. Vanderbilt (3/16) 4. two times

# 5 • BRISTOL CARTER

OF

5-11 • 195 • SO • Oak Ridge, NC • ECU

- Hitting .450 (9-for-20) during his six-game hitting streak
- Went 4-for-8 vs. Alahama and is 2nd on the team with a .375 AVG (9-for-24) in SEC play
- No. 14 transfer in the country by Baseball America 2024 Second Team Freshman All-America by Perfect Game and AAC All-Freshman Team at ECU

YEAR	AVG	GP-GS	AB	R	Н	2B	3B	HR	RBI	SB-A
2024*	.346	56-46	159	30	55	7	1	2	31	4-5
2025	.280	29-21	75	16	21	4	0	2	10	9-11
TOTAL	.325	84-67	234	46	76	11	1	4	41	13-16

### **SEASON HIGHS CAREER HIGHS AB:** 6, vs. Holy Cross (2/16) 7, at William & Mary (4/16/24)

R: 2. two times 2 seven times 4, at Memphis (4/27/24) H: 2, six times 2B: 1. four times 1. 11 times HR: 1 two times 1 four times RBI: 2, vs. Wright State (2/23) 3, two times

### 7 • DERIC FABIAN ΙF

6-3 • 198 • SR • Ocala, FL • Florida

- Went 3-for-3 with 2 RBI in the middle game vs. Bama
- Has turned in a .984 fielding percentage in 128 chances
- Named one of the team's five legacy leaders for 2025

# **CAREER STATISTICS**

YEAR	AVG	GP-GS	AB	R	н	2B	3B	HR	RBI	SB-A
2022*	.218	46-43	142	25	31	4	0	4	22	4-4
2023*	.289	22-10	38	9	11	0	0	2	10	5-5
2024	.268	44-35	123	24	33	9	0	5	27	9-9
2025	.283	32-32	113	25	32	3	1	4	27	7-7
TOTAL	.258	147-122	415	83	107	16	1	15	86	25-25

SEASON HIGHS	CAREER HIGHS
AB: 5, six times	5, 10 times
R: 3, two times	4, vs. APSU (3/10/24)
H: 3, three times	3, nine times
2B: 1, three times	2, three times
HR: 1, four times	2, vs. Air Force (3/6/24)
RBI: 3, four times	4, two times

### 44 • CHASE FRALICK C/IF

6-2 • 226 • FR • Peachtree City, GA • McIntosh

- Ranks 3rd among SEC freshmen with a .357 AVG
- Went 4-for-4 with 2 2B in the series opener vs. Alabama and finished the series 5-for-9 (.556)
- Homered in both games of the DH at Georgia, marking his first two home runs since Opening Weekend
- Hitting .349 (15-for-43) and is tied for the team lead with 10 RBI in his first 11 SEC games
- Went on a 10-game hitting streak from Feb. 19-Mar. 7

# CAREER STATISTICS

**YEAR AVG GP-GS AB R H 2B 3B HR RBI** 2025 .357 30-29 115 18 41 8 0 3 27

SEASON HIGHS	CAREER HIGHS
AB: 6, at Kentucky (3/22)	6, at Kentucky (3/22/25)
R: 3, vs. Vanderbilt (3/15)	3, vs. Vanderbilt (3/15/25)
H: 4, vs. Alabama (4/4)	4, vs. Alabama (4/4/25)
<b>2B:</b> 2, vs. Alabama (4/4)	2, vs. Alabama (4/4/25)
HR: 1, three times	1, three times
RBI: 4, vs. Old Dominion (3/7)	4, vs. Old Dominion (3/7/25)

# 8 • ERIC GUEVARA

5-11 • 200 • SO • Panama • Georgia Premier

- Has a hit in all nine games with an AB this season
- Hit his 2nd HR of the season in the finale vs. Alabama
- Slugging .647 (6 2B, 2 HR) in 34 at-bats
- Returned from a torn ACL in less than six months and played in 21 games the last two months of last season

YEAR	AVG	GP-GS	AB	R	н	2B	зΒ	HR	RBI	SB-A
2024	.204	21-16	54	7	11	2	0	2	11	0-0
2025	.294	11-9	34	9	10	6	0	2	6	0-1
TOTAL	.239	32-25	88	16	21	8	0	4	17	0-1

SEASON HIGHS	CAREER HIGHS
AB: 4, eight times	5, vs. Kentucky (4/13/24)
R: 2, vs. UT Martin (3/11)	2, two times
H: 2, vs. UT Martin (3/11)	3, vs. Kentucky (4/13/24)
2B: 1, six times	1, eight times
HR: 1, two times	1, four times
RBI: 2, vs. Ala. State (3/18)	3, vs. Georgia Tech (4/16/24)

# 18 • IKE IRISH

- 6-2 201 JR Hudsonville, MI St. Mary's Prep Leads the team and ranks 5th in the league with a .421
- AVG (16-for-38) in SEC play Hitting .426 (20-for-47) with 12 R, 5 2B, 6 HR, 12 RBI in 11 games since his return to the lineup
- Has reached base in 17 straight games Hit multiple HR at UK (3/22) and vs USA (3/25)
- His 5-hit game at UK (3/22) marked the first by an AU player in SEC play since 2011
- Named one of the team's five legacy leaders for 2025

### **CAREER STATISTICS**

YEAR	AVG	GP-GS	AB	R	Н	2B	3B	HR	RBI	SB-A
2023	.361	58-58	238	48	88	24	1	6	50	3-3
2024	.319	47-45	185	47	59	11	2	14	59	5-6
2025	.347	26-26	101	25	35	6	1	7	25	4-4
TOTAL	.344	131-129	524	120	180	41	4	27	134	12-13

### **CAREER HIGHS SEASON HIGHS** AB: 6, two times 6, four times R: 3 three times 4 vs WSII(2/24) H: 5, at Kentucky (3/22) 5, at Kentucky (3/22/25)

2B: 1, six times 2, five times HR: 2 two times 2 three times RBI: 5, vs. S. Alabama (3/25) 5, three times

### 26 • COOPER McMURRAY ΙF

6-4 • 230 • R-SR • Tulsa, OK • Kansas

- Leads the team with a .442 AVG in non-conference play Hit his 7th HR of the season and 35th of his AU career vs. USA (3/25), moving him to T-9th in program history
- Turned in his fifth career multi-HR game at UAB (3/ Ranks top 10 among active SEC players in career HR (44), RBI (151) and BB (140)
- Named one of the team's five legacy leaders for 2025

# CAPEED STATISTICS

YEAR	AVG	GP-GS	AB	R	Н	2B	3B	HR	RBI	SB-A
2022*	.248	42-33	113	16	28	6	0	9	19	0-0
2023	.272	43-41	136	37	37	6	0	14	49	1-1
2024	.296	52-52	179	40	53	13	0	14	56	0-0
2025	.345	32-32	119	28	41	8	0	7	27	0-0
TOTAL	.291	169-158	547	121	159	33	0	44	151	1-1

### **SEASON HIGHS CAREER HIGHS** AB: 5, eight times 6, vs. Oklahoma (4/23/22)

3, five times R: 3, vs. Baylor (3/2) 4. vs. APSU (3/10/24) H: 3. two times 3, vs. APSU (3/10/24) 2B: 1, eight times HR: 2, at UAB (3/5) 2, five times 6. vs. WSU (2/23/24) RBI: 4. two times

### 2 • CHRIS REMBERT IF/OF

6-0 • 202 • FR • Pensacola, FL • Pensacola Catholic

- · Has multiple hits in four of the last five games, hitting 474 (9-for-19) during the span
- Went 5-for-12 with a team-high 4 RBI vs. Alabama Hitting .333 (12-for-36) in his first 10 SEC games
- Named the SEC Co-Freshman of the Week on Mar. 3 after hitting .385 with 2 HR and 10 RBI (T-2nd in SEC)

# CAREER STATISTICS

YEAR AVG GP-GS AB R H 2B 3B HR RBI 315 28-27 92 20 29

2023		20-27	52	20	23	,	U	-	20	4-3	
<b>SEASO</b>	N HIG	HS			CAREER HIGHS						
<b>AB:</b> 5, a	at Ken	tucky (3	/22)		5, at Kentucky (3/22/25)						
R: 2, tw	o tim	es			2, two time						
H: 2. se	ven ti	mes					2.	seven time	25		

2B: 1. seven times 1. seven times HR: 1. four times 1. four times RBI: 4, two times 4. two times

# 1 • ERIC SNOW

5-8 • 188 • JR • Forsyth, GA • USF

- Went 3-for-4 with a 2B and RBI in the opener vs. Bama Hit .500 (10-for-20) with 10 R, 2 2B, 1 HR, 7 RBI in four
- games from Mar. 7-11 2023 Freshman All-America, First Team All-AAC and AAC Defensive Player of the Year at USF

### CAREER STATISTICS

RBI: 3, two times

ΙF

YEAR	AVG	GP-GS	AB	R	н	2B	3B	HR	RBI	SB-A
2023*	.343	56-55	213	42	73	13	1	8	45	6-11
2024*	.258	45-43	155	21	40	9	0	1	19	9-13
2025	.310	32-31	126	35	39	9	0	4	21	1-2
TOTAL	.308	133-119	493	96	152	31	1	13	85	16-26

### SEASON HIGHS **CAREER HIGHS** AB: 6, four times 6, eight times R: 3, three times 3. six times H: 3, four times 4, vs. VCU (3/26/23) 2B: 1. nine times 2, vs. Cincinnati (4/29/23) HR: 1. four times 1. 13 times

# 17 • LUCAS STEELE

C/OF

6, vs. Northeastern (3/4/23)

5-11 • 215 • IR • Hoover, AL • Samford

- Went 3-for-9 and reached at a .500 clip vs. Bama
- Hit a go-ahead grand slam vs. Ala. State (3/18) Hit his first AU homer and drove in a season-high four
- runs in the middle game vs. Vandy (3/15)
- 2023 Freshman All-America and SoCon Freshman of the Year at Samford

# CAREER STATISTICS

YEAR	AVG	GP-GS	AB	R	Н	2B	3B	HR	RBI	SB-A
2023*	.315	61-57	203	43	64	15	1	16	51	0-0
2024*	.245	56-54	200	43	49	10	3	13	61	3-3
2025	.256	24-23	78	14	20	5	0	3	22	2-2
TOTAL	.277	141-135	481	100	133	30	4	32	134	5-5

**SEASON HIGHS CAREER HIGHS** 6, three times AB: 4, nine times R: 2, three times 3. three times H: 3. vs. Vanderbilt (3/15) 4. at Mercer (5/20/23) 2B: 1, five times 2, three times HR: 1. three times 2. two times 6. at ETSU (3/24/23) RBI: 4, two times

# 19 • BUB TERRELL

OF/IF

6-3 • 224 • FR • Alabaster, AL • Thompson

- Matched a season high with 3 H and 3 RBI in the
- series-clinching win vs. Alabama Hitting .295 (13-for-44) with 9 RBI in his first 12 SEC games
- Led the team with a .500 AVG (9-for-18) and four multi-hit efforts in five games from Mar. 11-18
- Named the SEC Co-Freshman of the Week on Feb. 24
- Homered three times in four games from 2/21-25

# CAREER STATISTICS

**YEAR AVG GP-GS AB R H 2B** 2025 .294 30-25 102 19 30 4 R H 2B 3B HR RBI 0 4 20 2025

SEASON HIGHS	CAREER HIGHS
AB: 5, six times	5, six times
R: 2, three times	2, three times
H: 3, four times	3, four times
2B: 1, four times	1, four times
HR: 1, four times	1, four times
RBI: 3, two times	3, two times





# PITCHER PROFILES

# 21 • ANDREAS ALVAREZ

5-10 • 192 • FR • Seminole, FL • Northside Christian

- · Named the SEC Co-Freshman of the Week after earning
- the win in his SEC debut vs. Vandy (3/16) Turned in 4.0 scoreless IP and retired the last 8 batters
- faced to allowed for a five-run comehack win in the finale Turned in the most Ks (9) by an Auburn freshman since 2014 in his Auburn debut vs. UNA (2/19)

CAREE	R STA	TISTIC	5							
YEAR	ERA	W-L	G/S	ΙP	Н	R	ER	BB	K	BAA
2025	7.50	1-0	8/4	24.0	28	22	20	10	21	.295

SEASON HIGHS	CAREER HIGHS
IP: 5.0, vs. UNA (2/19)	5.0, vs. UNA (2/19/25)
H: 6, at UAB (3/5)	6, at UAB (3/5/25)
R: 6, at Georgia (3/29)	6, at Georgia (3/29/25)
ER: 6, at Georgia (3/29)	6, at Georgia (3/29/25)
<b>K:</b> 9, vs. UNA (2/19)	9, vs. UNA (2/19/25)
BB: 3, at UAB (3/5)	3, at UAB (3/5/25)
PC: 74, vs. UNA (2/19)	74, vs. UNA (2/19/25)

### 41 • JOHN ARMSTRONG **RHP**

6-0 • 220 • SR • Marietta, GA • Harrison

- Turned in 2.0 scoreless IP with a season-high 3 Ks vs. South Alabama (3/25)
- Leads the program and ranks 6th among active SEC pitchers with 69 career appearances
- 2025 NCBWA Stopper of the Year watch list

# CAREER STATISTICS

YEAR	ERA	W-L	G/S	IΡ	н	R	ER	BB	K	BAA	
2022	4.26	1-0	19/0	19.0	20	13	9	11	21	.294	
2023	5.40	6-2	22/1	36.2	38	27	22	20	34	.266	
2024	4.01	1-2	19/0	33.2	31	16	15	19	45	.242	
2025	6.75	1-1	9/0	9.1	17	9	7	1	12	.378	
TOTAL	4.83	9-5	69/1	98.2	106	65	53	51	112	.276	

SEASON HIGHS	CAREER HIGHS
IP: 2.2, vs. Old Dominion (3/7)	4.0, vs. Tennessee (4/5/24)
H: 5, at Georgia (3/29)	7, at Florida (4/1/23)
R: 4, at Georgia (3/29)	7, at Florida (4/1/23)
ER: 3, at Georgia (3/29)	4, two times
K: 3, vs. S. Alabama (3/25)	6, two times
BB: 1, vs. S. Alabama (3/25)	4, vs. Vanderbilt (5/24/23)
PC: 39, vs. S. Alabama (3/25)	65, vs. Texas A&M (4/7/23)

### 23 • PARKER CARLSON RHP

6-2 • 192 • SR • Mobile, AL • Faith Academy

- Earned a win in back-to-back appearances of 1.1 IP at UK Got the last out with the bases loaded in the 10th and threw out a runner trying to steal home in the 11th in the series-clinching win vs. the Wildcats (3/22) Leads the program with 32 app since last season
- Named one of the team's five legacy leaders for 2025

IP H R FR BB K BAA

# CAREER STATISTICS YEAR ERA W-L G/S

		-1177	*** -	٠, ٥		•••			-		חחם	
	2022	8.59	1-1	5/0	7.1	8	7	7	3	10	.267	
	2023	4.50	1-1	15/0	16.0	17	10	8	16	20	.266	
	2024	6.00	3-2	22/0	24.0	26	17	16	12	23	.274	
	2025	3.50	3-1	10/0	18.0	12	7	7	3	19	.190	
	TOTAL	5.23	8-5	52/0	65.1	63	41	38	34	72	.250	

SEASON HIGHS	CAREER HIGHS
IP: 3.0, vs. UNA (2/19)	3.1, vs. Troy (4/25/23)
H: 3, two times	5, at Misouri (5/10/24)
R: 2, vs. Oregon State (3/1)	5, vs. Tennessee (4/7/24)
ER: 2, vs. Oregon State (3/1)	4, three itmes
<b>K:</b> 5, vs. UNA (2/19)	5, vs. UNA (2/19/25)
<b>BB:</b> 2, at UAB (3/5)	3, two times
PC: 40, at UAB (3/5)	59, vs. Troy (4/25/23)

### 27 • C. CHATTERTON $\mathsf{RHP}$

6-0 • 203 • FR • Killen, AL • Brooks

- Went 2-0 with a 1.20 ERA in three starts from 2/23-3/9
- Earned his second striaght win in 5.2 IP in the series-
- clinching win vs. Old Dominion (3/9) Struck out nine batters in 5.0 IP vs. Baylor (3/2), tied for the most strikeouts by an Auburn freshman since 2014

# CAPEED STATISTICS

YEAR				ΙP	Н	R	ER	BB	K	BAA
2025	6.66	2-1	7/7	24.1	24	19	18	13	25	.273

SEASON HIGHS	CAREER HIGHS
IP: 5.2, vs. Old Dominion (3/9)	5.2, vs. Old Dominion (3/9/25)
H: 6, two times	6, two times
R: 5, two times	5, two times
ER: 5, two times	5, two times
K: 9, vs. Baylor (3/2)	9, vs. Baylor (3/2/25)
BB: 3, two times	3, two times
PC: 83. vs. Old Dominion (3/9)	83. vs. Old Dominion (3/9/25)

### 17 • SAMUEL DUTTON RHP

5-11 • 199 • SR • Southside, AL • LSU

- Matched a season and career high with 7.0 scoreless IP in the opener vs. Alabama (4/4)
- Turned in the first complete game shutout by an Auburn nitcher since 2019
- Leads the team in ERA (2.66), IP (44.0) and K (51) and ranks 5th, T-7th and 11th in the SEC in the categories

### CAREER STATISTICS YEAR ERA W-L G/S IP H 1-1 18/11 38.2 42 24 2023\* 7.97 0-0 19/0 20.1 36 18 18 21 .391 2024\* 5.86 0-2 20/4 27.2 32 19 18 29 .286 2.66 4-2 8/8 44.0 42 15 13 TOTAL 4 89 5-5 65/24 130.2 152 76 35 127

101AL 4.03 3 3 03/24 130.2 132	70 71 33 127
SEASON HIGHS	CAREER HIGHS
IP: 7.0, two times	7.0, two times
H: 8, two times	8, two times
R: 4, two times	5, two times
ER: 4, two times	5, two times
K: 9, vs. Ohio State (2/28)	9, vs. Ohio State (2/28/25)
BB: 3, vs. Holy Cross (2/15)	3, two times
PC: 93, two times	93, two times

# 3 · CADE FISHER

LHP

# 6-3 • 202 • IR • Dalton, GA • Florida

- Turned in a season-high 4.0 IP in back-to-back starts at UK (3/22) and UGA (3/29)
- No. 3 transfer pitcher by D1 Baseball No. 5 transfer in the country by Baseball America
- 2023 Freshman All-America and SEC All-Freshman Team

# CAREER STATISTICS

YEAR	ERA	W-L	G/S	IP	н	R	ER	BB	K	BAA	
2023*	3.10	6-0	27/2	49.1	51	19	17	13	48	.262	
2024*	7.13	4-3	26/9	59.1	67	50	47	29	76	.282	
2025	4.43	0-0	7/7	20.1	14	10	10	17	25	.206	
TOTAL	5.16	10-31	50/18	129.0	132	79	74	59	149		

SEASON HIGHS	CAREER HIGHS
IP: 4.0, two times	7.0, at Texas Tech (6/4/23)
H: 4, vs. Alabama (4/5)	7, vs. St. Mary's (3/8/24)
R: 3, vs. Vanderbilt (3/15)	6, three times
ER: 3, vs. Vanderbilt (3/15)	6, two times
K: 5, vs. Holy Cross (2/14)	10, two times
<b>BB:</b> 5, at Georgia (3/29)	5, at Georgia (3/29/25)
PC: 75, at Georgia (3/29)	109, vs. Texas A&M (3/15/24)
K: 5, vs. Holy Cross (2/14)	10, two times

### 32 • GRIFFIN GRAVES LHP

5-10 • 176 • SO • Jackson, TN • Trinity Christian

- Turned in 5.1 scoreless IP in two appearances last week
- Pitched a career-high 3.0 scoreless and matched a career high with 3 Ks vs. UAB (4/1)
- Earned his first SEC win in the finale vs. Alabama (4/5)

R ER BB

6 10 .304

40, vs. UAB (4/1/25)

ΙP

5.1 7

# CAREER STATISTICS **YEAR ERA W-L G/S** 2024 10.12 1-0 6/0

PC: 40, vs. UAB (4/1)

LUL!			0,0	٠	,	,	-	_		.50 .	
2025	3.60	2-1	6/0	10.0	6	4	4	3	10	.176	
TOTAL	5.87	3-1	12/0	15.1	13	11	10	9	20	.228	
SEASO	N HIGH	s							CA	REER H	GHS
<b>IP:</b> 3.0	vs. UAB	(4/1)	)					3.0	, vs. l	JAB (4/	1/25)
H: 2, th	ree tim	es								2, five t	imes
R: 3, vs	. Old Do	mini	on (3/8	3)						3, two t	imes
ER: 3, v	s. Old D	omir	nion (3,	/8)						3, two t	imes
K: 3, tv	vo times									3, four t	imes
BB: 1, t	hree tim	ies								2, two t	imes

### 28 • RYAN HETZLER RHP

# 5-11 • 176 • SO • Corona, CA • Cal Baptist

· Turned in a season-high 3.0 IP in back-to-back

- appearances at UGA (3/29) and vs. Bama (4/5) Earned his 3rd SEC save in the finale vs. Bama Didnt allow a run and allowed just two baserunners - 1
- H, 1E in his first seven appearances (7.0 IP) Leads the team and ranks T-6th in the SEC with eight games finished this season

# CAREER STATISTICS

YEAR	ERA	W-L	G/S	ΙP	н	R	ER	ВВ	K	BAA
2024*	2.59	5-1	25/0	41.2	44	14	12	14	38	.284
2025	3.95	0-0	10/0	13.2	7	7	6	2	13	.149
TOTAL	2.93	5-1	35/0	55.1	51	21	18	16	51	

55.1	51	21	18	16	51			
				CAR	EER HIGHS			
		6.0	0, vs.	UTRG'	V (5/24/24)			
		6, two times						
		5, vs. Utah Valley (4/28/24)						
			5, vs	. Utah	Valle	y (4/28/24)		
		5, vs. UC Davis (3/1/24)						
	3, vs. UConn (3/15/24							
	95, vs. UTRGV (5/24/24)							
				5, vs 5, vs	6.0, vs. 5, vs. Utah 5, vs. Utah 5, vs. 3, vs.	CAR 6.0, vs. UTRG 6 5, vs. Utah Valle 5, vs. Utah Valle 5, vs. UC Da 3, vs. UCon		

# 9 • JETT JOHNSTON

6-0 • 202 • SO • Knoxville, TN • Texas A&M

- Earned his team best 4th win of the season with 2.0 scoreless IP vs. South Alabama (3/25)
- Recorded the final two outs with the tying run on base to earn his first career save vs. Oregon State (3/1)
- Has earned a win or save in 5 of his 8 appearances

### CAREER STATISTICS YEAR ERA W-L G/S IΡ н R ER BB 2024\* 27.00 0-0 2/0 2.0 5 6 6 .556 9.1 .125 TOTAL 7.94 4-0 10/0 11.1 9 10 10 12

SEASON HIGHS	CAREER HIGHS
IP: 2.1, vs. Ala. State (3/18)	2.1, vs. Ala. State (3/18)
H: 1, four times	3, vs. Houston (4/23/24)
R: 2, two times	5, vs. Houston (4/23/24)
ER: 2, two times	5, vs. Houston (4/23/24)
K: 4, vs. Troy (2/18)	4, vs. Troy (2/18/25)
BB: 3, vs. Wright State (2/23)	3, vs. Wright State (2/23)
PC: 33, two times	33, two times

### 22 • HAYDEN MURPHY RHP

6-4 • 200 • JR • Chula, GA • Tiftarea Academy

- Turned in 2.0 scoreless IP in the middle game vs. Vandy
- NCBWA Stopper of the Year watch list No. 36 RP in the country and No. 89 college draft prospect by D1 Baseball

# CAREER STATISTICS

PC: 30, vs. Vanderbilt (3/15)

YEAR	ERA	W-L	G/S	ΙP	Н	R	ER	BB	К	BAA
2023	11.00	1-0	12/1	18.0	32	22	22	8	11	.386
2024	4.32	1-0	14/0	16.2	21	9	8	8	17	.323
2025	6.75	0-1	8/0	6.2	9	7	5	5	8	.321
TOTAL	7.62	2-1	34/1	41.1	62	38	35	21	36	352

TUTAL 7.62	2-1	34/1	41.1	bZ	38	35	21	36	.352		
SEASON HIGH	IS							CAI	REER H	IIGHS	
IP: 2.0, vs. Var	nderbi	ilt (3/1	5)			3.1	, vs. S	amfo	rd (4/1	8/23)	
H: 2, three tim	ies					7, ۱	s. Te	xas A	&M (4/	7/23)	
R: 3, at Georgi	a (3/2	19)				5, two tim					
ER: 2, at Georg	gia (3/	29)							5, two 1	times	
K: 2, two time	S								2, 11 1	times	
RR: 1 five time	PS								2 fourt	times	

64, vs. Texas A&M (4/7/23)

### 24 • CARSON MYERS LHP

6-3 • 213 • SR • Bowling Green, KY • UAB

- Pitched 4.2 scoreless innings with a career high 10 Ks in
- the series finale at Georgia (3/29) His 10 Ks were the most by an Auburn reliever since 2017
- Struck out seven straight batters to end his outing
- Has three 3.0-inning saves this season As a reliever: 10 APP, 1.54 ERA, 23.1 IP, 15 H, 3 BB, 29 K

# CAREER STATISTICS

YEAR	ERA	W-L	G/S	ΙP	н	R	ER	BB	K	BAA
2022*	6.99	2-3	25/0	28.1	28	25	22	17	28	.259
2023*	3.52	3-5	14/13	71.2	60	30	28	34	70	.231
2024	4.94	2-3	14/8	47.1	50	26	26	26	35	.272
2025	3.24	0-1	11/1	25.0	22	10	9	4	30	.237
TOTAL	4.44	7-12	64/22	172.1	160	91	85	81	163	

SEASON HIGHS	CAREER HIGHS
IP: 4.2, at Georgia (3/29)	8.0, at MTSU (5/14/23)
H: 7, vs. Troy (2/18)	10, at FIU (3/26/23)
R: 5, vs. Troy (2/18)	7, vs. UTSA (4/30/23)
ER: 5, vs. Troy (2/18)	7, vs. UTSA (4/30/23)
K: 10, at Georgia (3/29)	10, at Georgia (3/29/25)
BB: 1, four times	5, at Charlotte (4/23/23)
<b>PC</b> : 78, at Georgia (3/29)	101, at Charlotte (4/23/23)

### 43 • ALEX PETROVIC RHP

6-4 • 241 • SO • Cypress, TX • Concordia Lutheran

- Has started the last four midweek games
- Turned in a career-best outing in his 2nd career start vs. UT Martin (3/11): 5.1 IP, 1 H, 1 R, 1 BB, 8 K
- His 5.1 IP and 8 K were both career highs
- Retired the first 16 Skyhawks he faced and needed iust 53 pitches to do so

# CAREER STATISTICS

YEAR	ERA	W-L	G/S	ΙP	Н	R	ER	BB	K	BAA
2024	5.73	0-0	7/0	11.0	15	8	7	3	17	.313
2025	4.34	1-0	7/5	18.2	13	10	9	4	25	.197
TOTAL	4.85	1-0	14/5	29.2	28	18	16	7	42	.246

SEASON HIGHS
IP: 5.1, vs. UT Martin (3/11)
H: 5, vs. Ala. State (3/18)
R: 5, vs. Ala. State (3/18)
ER: 5, vs. Ala. State (3/18)
K: 8, vs. UT Martin (3/11)
BB: 1, four times
PC: 61, vs. UT Martin (3/11)







# 36 • JACKSON SANDERS

LHP

6-3 • 212 • FR • Opelika, AL • Valley

- Leads the team with 11 appearances
- Turned in a scoreless IP in his SEC debut vs. Vandy (3/15) Turned in 2.0 scoreless IP in the win vs. Baylor (3/2) Earned his first career win with 2.1 IP vs. WSU (2/22)
- 20 of the 21 pitches he threw were strikes

YEAR	ERA	W-L	G/S	IP	Н	R	ER	BB	K	BAA			
2025	5.14	1-1	11/0	14.0	15	8	8	10	7	.283			
SEASON HIGHS CAREER HI													
IP: 2.1,	two ti		2	.1, two	times								
H: 3, two times 3, two times													
R: 2, v:	s. Old D	Omini	on (3/	7)			2, vs	. Old D	lomir	nion (3,	/7/25)		
ER: 2, 1	vs. Old	Domir	ion (3	/7)		2, vs. Old Dominion (3/7/25							
K: 2, tv	wo tim	es								2, two	times		
BB: 2, two times 2, two t													
<b>PC</b> : 42	, vs. Tro	oy (2/1	8)					42,	vs. Tı	oy (2/1	18/25)		

# 13 • BEN SCHORR

# 6-1 • 203 • R-SR • Columbus, GA • Columbus

- Has appearaed in relief in the last two midweeks
- Turned in a season-high 1.2 scoreless innings vs. UAB
- Named one of the team's five legacy leaders for 2025

## **CAREER STATISTICS**

YEAR	ERA	W-L	G/S	IP	Н	R	ER	BB	K	BAA
2024	7.36	1-1	10/0	7.1	9	6	6	4	3	.310
2025	0.00	0-0	2/0	2.2	3	0	0	0	3	.300
TOTAL	5.40	1-1	12/0	10.0	12	6	6	4	6	.308

SEASON HIGHS	CAREER HIGHS
IP: 1.2, vs. UAB (4/1)	2.0, at Georgia Tech (5/7/24)
H: 3, vs. UAB (4/1)	3, vs. UAB (4/1/25)
R:	2, vs. Kentucky (4/13/24)
ER:	2, vs. Kentucky (4/13/24)
K: 2, vs. UAB (4/1)	2, vs. UAB (4/1/25)
BB:	2, at Georgia Tech (5/7/24)
PC: 23, vs. UAB (4/1)	27, at Georgia Tech (5/7/24)

# 40 · CAM TILLY

RHP

# 6-2 • 207 • SO • Newburgh, IN • Castle

- Matched a career high with 7 Ks in 3.2 scoreless innings in the series opener at Georiga (3/28)
- Six of his nine appearances have been 2.1+ IP Earned his 2nd win in 2.1 IP vs. Oregon State (3/1) Ranks second on the team with 31 Ks in 22.2 IP
- Won gold with the USA Baseball U18 National Team at 2022 WBSC Baseball World Cup

# CAREER STATISTICS

YEAR	ERA	W-L	G/S	ΙP	Н	R	ER	BB	K	BAA
2024	6.29	3-1	14/0	24.1	20	18	17	14	27	.217
2025	3.57	2-1	9/0	22.2	12	10	9	10	31	.156
TOTAL	4.98	5-2	23/0	47.0	32	28	26	24	58	.189

SEASON HIGHS	CAREER HIGHS
IP: 3.2, two times	4.0, vs. UConn (3/3/24)
H: 3, two times	6, at Vandy (3/16/24)
R: 3, two times	7, at Vandy (3/16/24)
ER: 3, two times	7, at Vandy (3/16/24)
K: 7, two times	7, three times
BB: 3, two times	3, three times
PC: 68, at Georgia (3/29)	68, at Georgia (3/29/25)

# 20 • DYLAN WATTS

**RHP** 

# 6-4 • 205 • JR • Enumclaw, WA • Tacoma

- Turned in a season-high 4.0 scoreless IP in the series finale at UK (3/23) and 1.0 scoreless IP in the series clincher vs. Alabama (4/5)
- Turned in a 5.5-1 K-BB ratio in 2024

# CAREER STATISTICS

YEAR	ERA	W-L	G/S	ΙP	Н	R	ER	BB	K	BAA
2024	7.12	0-4	15/5	30.1	45	31	24	6	33	.346
2025	7.53	1-0	10/0	14.1	14	12	12	9	18	.250
TOTAL	7 25	1.4	25/5	117	EO	40	20	10	E1	217

SEASON HIGHS	CAREER HIGHS
IP: 4.0, at Kentucky (3/23)	5.2, at LSU (4/26/24)
H: 4, vs. Old Dominion (3/8)	6, three times
R: 4, vs. Old Dominion (3/8)	5, two times
ER: 4, vs. Old Dominion (3/8)	5, two times
K: 5, vs. Samford (2/25)	9, at LSU (4/26/24)
BB: 3, vs. Holy Cross (2/16)	3, vs. Holy Cross (2/16/25)
PC: 60, at Kentucky (3/23)	80, at LSU (4/26/24)

# **AUBURN IN THE NATIONAL AND SEC RANKINGS**

(as of Apr. 6)

# **TEAM**

TOTAL .980 3 1.27 2.80 27 3.58 7.85 10.0 45 328 .306 17 .498	NCAA 15 16 17 17 26 27 27 35 37 40 43 46 46	5 4 8 8 1 5 9 11 11 5 5 4 10
<b>TOTAL</b> 14	NCAA 23	SEC 3
<b>TOTAL</b> 1 5.10	<b>NCAA</b> 23 43	<b>SEC</b> 1 6
	.980 3 1.27 2.80 27 3.58 7.85 10.0 45 328 .306 17 .498 TOTAL 1	.980 15 3 16 1.27 17 2.80 17 27 26 3.58 27 7.85 27 10.0 35 45 37 328 40 .306 43 17 46 .498 46  TOTAL NCAA 14 23





# **PITCHING CAREERS**

	ANDREAS ALVAREZ'S AUBURN APPEARANCES												
2025 -	FRESHMAN YEAR												
Date	Opp (Res.)	DEC	QS	ΙP	Н	R	ER	BB	SO	HR	ERA	NP	
2/19	*NORTH ALABAMA (W, 6-2)	-	-	5.0	4	2	2	2	9	1	3.60	74	
2/25	*SAMFORD (W, 15-8)	-	-	3.1	4	5	3	1	3	0	5.40	71	
3/5	*at UAB (L, 5-6)	-	-	3.1	6	4	4	3	3	0	6.94	69	
3/11	vs. UT Martin (W, 6-1)	-	-	2.0	2	0	0	0	0	0	5.93	21	
3/16	#13 VANDERBILT (W, 7-6)	W	-	4.0	1	0	0	0	4	0	4.58	50	
3/22	at #24 Kentucky (W, 8-7 [11])	-	-	3.0	4	2	2	1	2	0	4.79	52	
3/29	at #2 Georgia (L, 7-11)	-	-	0.2	5	6	6	1	0	0	7.17	33	
4/5	*#8 ALABAMA (W, 7-5)	-	-	2.2	2	3	3	2	2	1	7.50	44	

INUN ADMETDANC'S	AUBURN APPEARANCES

2022 -	FRESHMAN YEAR												
Date	Opp (Res.)	DEC	QS	ΙP	Н	R	ER	ВВ	SO	HR	ERA	NP	
2/18	vs. Oklahoma (L, 0-3)	-	-	1.0	0	0	0	0	1	0	0.00	8	
2/19	vs. #12 Texas Tech (W, 2-1)	-	-	0.2	0	0	0	1	0	0	0.00	13	
2/25	YALE (W, 9-0)	-	-	0.2	0	0	0	0	2	0	0.00	9	
2/26	YALE-G2 (L, 4-5 [10])	-	-	0.2	1	0	0	0	1	0	0.00	12	
3/1	ALABAMA STATE (W, 13-7)	-	-	0.2	1	0	0	0	2	0	0.00	16	
3/9	vs. Tennessee Tech (W, 4-3)	-	-	0.1	1	0	0	0	1	0	0.00	5	
3/11	MIDDLE TENNESSEE (L, 8-10)	-	-	0.1	0	3	0	2	1	0	0.00	18	
3/17	#1 OLE MISS (L, 6-13)	-	-	0.0	2	3	2	2	0	0	4.15	19	
3/22	vs. South Alabama (W, 13-12)	-	-	0.1	0	0	0	0	0	0	3.86	4	
3/29	JAX STATE (L, 2-5)	-	-	1.1	1	0	0	1	0	0	3.00	26	
5/8	#3 ARKANSAS (L, 4-7)	-	-	2.2	0	0	0	1	4	0	2.08	40	
5/13	ALABAMA (W, 3-2)	W	-	2.2	1	0	0	0	3	0	1.59	29	
5/17	at Samford (W, 8-4)	-	-	2.1	1	0	0	0	3	0	1.32	29	
5/20	at Kentucky (L, 1-5)	-	-	0.2	1	0	0	0	2	0	1.26	10	
5/21	at Kentucky (L, 3-6)	-	-	0.0	3	2	2	1	0	0	2.51	11	
6/4	FLORIDA STATE (W, 21-7)	-	-	2.0	3	1	1	1	0	0	2.76	24	
6/11	at #3 Oregon State (W, 7-5)	-	-	1.0	0	0	0	1	0	0	2.60	15	
6/12	at #3 Oregon State (L, 3-4)	-	-	0.2	2	0	0	0	0	0	2.50	9	
6/21	vs. Arkansas (L, 1-11)	-	-	1.0	4	4	4	1	1	1	4.26	24	

2022	SOPHOMORE VEAR	

Date	Opp (Res.)	DEC	QS	ΙP	Н	R	ER	BB	50	HR	ERA	NP
2/17	INDIANA (W, 8-4)	-	-	3.1	0	0	0	1	3	0	0.00	48
2/21	vs. North Alabama (W, 13-1)	-	-	1.1	1	0	0	0	2	0	0.00	18
2/24	USC (W, 5-3)	W	-	0.1	0	0	0	0	0	0	0.00	2
2/25	USC (W, 12-6)	W	-	1.2	1	3	3	3	1	0	4.05	34
3/3	LIPSCOMB (W, 7-3)	W	-	2.1	2	1	1	0	4	1	4.00	44
3/5	LIPSCOMB (W.4-3)	W	-	3.0	0	0	0	0	2	0	3.00	43
3/10	SOUTHEASTERN (W, 7-1)	S	-	3.1	0	0	0	1	1	0	2.35	46
3/14	GEORGIA TECH (W, 12-11 [12])	-	-	1.0	3	1	1	0	2	0	2.76	18
3/17	at #3 Arkansas (L, 2-7)	-	-	2.0	5	3	2	1	2	0	3.44	51
3/21	vs. South Alabama (W, 6-5)	-	-	2.0	2	3	3	1	1	2	4.43	33
3/24	GEORGIA (W, 6-3)	W	-	2.2	5	0	0	1	0	0	3.91	39
4/1	*at #2 Florida (L, 5-12)	L	-	2.1	7	7	4	0	1	1	4.97	50
4/4	at UAB (L, 5-6)	-	-	0.0	1	0	0	0	0	0	4.97	2
4/7	TEXAS A&M (W, 10-9)	W	-	2.1	3	2	2	3	5	0	5.20	65
4/11	at Georgia Tech (L, 8-12 [10])	-	-	1.0	1	1	1	1	3	0	5.34	24
4/15	at Alabama (L, 2-4)	-	-	2.0	1	0	0	1	0	0	4.99	40
4/18	SAMFORD (W, 13-3 [8])	S	-	0.2	1	0	0	0	2	0	4.88	11
4/21	MISS STATE (W, 2-1)	-	-	1.2	1	1	1	1	3	0	4.91	26
4/22	MISS STATE (L, 10-11)	L	-	0.1	1	2	2	0	0	1	5.40	7
5/6	#1 LSU (W, 8-6)	-	-	1.0	1	0	0	1	0	0	5.24	29
5/20	MISSOURI (W, 9-7)	-	-	0.1	1	0	0	1	0	0	5.19	10
5/24	vs. Vanderbilt (L, 4-6)	-	-	2.0	1	3	2	4	2	0	5.40	35

# 2024 - ILINIOD VEAD

<u> 2024 -</u>	JUNIUR YEAR											
Date	Opp (Res.)	DEC	QS	ΙP	Н	R	ER	BB	50	HR	ERA	NP
2/17	EKU (W, 6-1)	-	-	1.2	0	0	0	2	2	0	0.00	28
2/23	vs. Iowa (W, 7-5)	-	-	2.2	1	0	0	0	2	0	0.00	33
2/25	vs. Virginia (L, 4-6)	-	-	0.2	0	0	0	0	1	0	0.00	6
3/2	UCONN (W, 8-1)	S	-	3.0	0	0	0	1	2	0	0.00	37
3/8	AUSTIN PEAY (W, 7-6)	-	-	2.2	4	2	2	0	3	1	1.69	39
3/12	vs. Troy (W, 8-2)	-	-	1.0	0	0	0	0	2	0	1.54	15
3/16	at #8 Vanderbilt (L, 5-13)	-	-	0.2	1	0	0	2	2	0	1.46	19
3/22	#1 ARKANSAS (L, 5-6)	L	-	2.1	3	2	1	1	4	1	1.84	47
3/29	at #4 Texas A&M (L, 8-12)	-	-	1.0	2	1	1	1	2	0	2.30	27
3/30	at #4 Texas A&M (L, 9-10 [12])	-	-	1.2	1	0	0	1	2	0	2.08	27
4/5	#4 TENNESSEE (W, 9-5)	S	-	4.0	1	0	0	1	6	0	1.69	55
4/9	ALABAMA STATE (L, 2-3)	-	-	1.0	0	0	0	1	0	0	1.61	15
4/13	#8 KENTUCKY (L, 8-13)	-	-	1.0	4	3	3	2	2	1	2.70	33
4/22	at Mississippi State (L, 1-3 [7])	-	-	2.2	5	1	1	2	3	0	2.77	53
4/26	at LSU (L, 0-5)	-	-	1.0	4	3	3	0	2	1	3.67	24
4/28	at LSU (W, 7-5)	W	-	1.0	1	0	0	1	2	0	3.54	27
5/4	OLE MISS (L, 4-5)	L	-	3.2	1	1	1	2	6	0	3.41	56
5/10	at Missouri (L, 11-12)	-	-	2.0	2	2	2	1	3	0	3.74	48
5/17	#21 ALABAMA (W, 12-11)	-	-	0.0	1	1	1	1	0	1	4.01	12

- SENIOR YEAR		
Opp (Res.)	DEC	QS

2023	JUNION TEAN											
Date	Opp (Res.)	DEC	QS	ΙP	Н	R	ER	BB	SO	HR	ERA	NP
2/15	HOLY CROSS (L, 2-4)	-	-	0.2	1	0	0	0	0	0	0.00	9
2/21	WRIGHT STATE (W, 11-0 [7])	-	-	0.1	0	0	0	0	0	0	0.00	1
2/25	SAMFORD (W, 15-8)	-	-	0.1	3	2	2	0	0	0	13.50	12
3/7	OLD DOMINION (W, 10-4)	W	-	2.2	1	0	0	0	2	0	4.50	35
3/11	vs. UT Martin (W, 6-1)	-	-	0.2	0	0	0	0	1	0	3.86	12
3/15	#13 VANDERBILT (L, 6-8)	-	-	1.0	4	2	2	0	2	0	4.76	29
3/21	at #24 Kentucky (W, 8-7)	-	-	0.2	3	1	1	0	2	0	5.68	23
3/25	vs. South Alabama (W, 13-5)	-	-	2.0	0	0	0	1	3	0	4.32	39
3/29	at #2 Georgia (L, 7-11)	L	-	1.0	5	4	3	0	2	1	6.75	29

# PARKER CARLSON'S AUBURN APPEARANCES

2022 -	FRESHMAN YEAR											
Date	Opp (Res.)	DEC	QS	ΙP	Н	R	ER	BB	50	HR	ERA	NP
2/23	TROY (W, 13-1)	-	-	1.0	0	0	0	0	1	0	0.00	8
2/26	YALE-G2 (L, 4-5 [10])	-	-	1.0	2	1	1	0	1	1	4.50	17
3/6	RHODE ISLAND (W, 14-1)	W	-	3.0	2	1	1	1	4	1	3.60	40
3/13	MIDDLE TENNESSEE-G1 (W, 10-7	7) -	-	0.2	3	3	3	0	2	1	7.94	24
3/29	JAX STATE (L, 2-5)	L	-	1.2	1	2	2	2	2	0	8.59	34

2023 -	SOPHOMORE YEAR
Date	Opp (Res.)
2 /10	INDIANA (L. 2.11)

2023	JOI HOWOILE TEAK											
Date	Opp (Res.)	DEC	QS	ΙP	Н	R	ER	BB	50	HR	ERA	NP
2/19	INDIANA (L, 2-11)	-	-	0.2	3	1	1	0	1	0	13.50	18
2/26	USC (T, 12-12)	-	-	0.1	0	0	0	0	1	0	9.00	6
3/1	FLORIDA A&M (W, 18-8)	-	-	1.0	2	3	1	2	3	0	9.00	27
3/5	LIPSCOMB (W.4-3)	-	-	0.1	0	0	0	1	1	0	7.71	10
3/10	SOUTHEASTERN (W, 7-1)	W	-	1.0	0	0	0	0	2	0	5.40	15
3/11	SOUTHEASTERN (L, 7-8)	-	-	0.2	1	0	0	1	0	0	4.50	18
3/17	at #3 Arkansas (L, 2-7)	-	-	0.1	0	0	0	1	0	0	4.15	7
3/25	GEORGIA (L, 7-24 [8])	-	-	1.2	3	1	1	1	3	0	4.50	40
4/1	at #2 Florida (L, 5-12)	-	-	1.0	2	1	1	1	1	0	5.14	26
4/4	at UAB (L, 5-6)	-	-	1.1	1	0	0	0	2	0	4.32	27
4/7	TEXAS A&M (W, 10-9)	S	-	0.2	1	0	0	1	0	0	4.00	17
4/15	at Alabama (L, 2-4)	-	-	1.2	0	0	0	2	0	0	3.38	22
4/18	SAMFORD (W, 13-3 [8])	-	-	1.1	1	0	0	1	2	0	3.00	24
4/23	TROY (L, 7-8)	L	-	3.1	1	2	2	3	3	0	3.52	59
4/30	at #2 South Carolina (L, 7-8)	-	-	0.2	2	2	2	2	1	0	4.50	35

# 2024 - IUNIOR YEAR

ı	2024 -	JUNIUK TEAK											
	Date	Opp (Res.)	DEC	QS	ΙP	Н	R	ER	BB	SO	HR	ERA	NP
	2/27	SAMFORD (W, 12-3)	-	-	1.0	1	0	0	0	0	0	0.00	17
	3/2	UCONN (L, 4-8)	-	-	1.0	0	0	0	1	1	0	0.00	20
	3/6	AIR FORICE (W, 8-4)	-	-	1.0	0	0	0	0	1	0	0.00	15
	3/9	AUSTIN PEAY (L, 6-15)	-	-	1.1	0	0	0	1	1	0	0.00	22
	3/15	at #8 Vanderbilt (L, 1-11)	-	-	2.0	1	0	0	1	3	0	0.00	42
	3/19	vs. South Alabama (W, 2-1)	W	-	2.0	0	0	0	0	4	0	0.00	2
	3/23	#1 ARKANSAS (W, 8-6)	W	-	1.2	3	1	1	0	1	0	0.90	24
	3/28	at #4 Texas A&M (L, 7-9)	L	-	2.0	3	1	1	1	2	0	1.50	36
	3/30	at #4 Texas A&M (L,9-10 [12])	-	-	0.1	1	0	0	0	0	0	1.46	4
	4/3	at UAB (W,10-4)	-	-	1.1	1	0	0	2	2	0	1.32	24
	4/7	#4 TENNESSEE (L, 5-19 [7])	-	-	0.2	3	5	4	3	0	1	3.77	26
	4/12	#8 KENTUCKY (L, 1-9)	-	-	1.0	2	2	2	0	0	1	4.70	31
	4/16	GEORGIA TECH (W, 12-8)	-	-	1.0	1	0	0	0	0	0	4.41	19
	4/19	at Mississippi State (L, 1-8)	-	-	0.2	0	0	0	0	1	0	4.24	9
	4/21	at Mississippi State (L, 3-4 [8])	-	-	1.0	0	0	0	0	0	0	4.00	5
	4/26	at LSU (L, 0-5)	-	-	0.1	1	0	0	1	0	0	3.93	9
	4/28	at LSU (W, 7-5)	S	-	3.0	1	0	0	2	1	0	3.38	43
	5/4	OLE MISS (L, 4-5)	-	-	0.2	0	0	0	0	2	0	3.27	23
	5/5	OLE MISS (W, 10-9)	W	-	0.2	1	0	0	1	2	0	3.18	14
	5/10	at Missouri (L, 11-12)	L	-	1.0	5	4	4	0	1	0	4.56	29
	5/17	#21 ALABAMA (W, 12-11)	-	-	0.1	2	4	4	0	1	0	6.00	17
	5/18	#21 ALABAMA (L, 5-12)	-	-	0.0	0	0	0	0	0	0	6.00	-

# 2025 - SENIOR YEAR

Date	Opp (Res.)	DEC	QS	ΙP	Н	R	ER	BB	SO	HR	ERA	NP
2/15	HOLY CROSS (L, 2-4)	-	-	1.0	0	0	0	1	1	0	0.00	13
2/19	NORTH ALABAMA (W, 6-2)	S	-	3.0	0	0	0	0	5	0	0.00	27
2/25	SAMFORD (W, 15-8)	W	-	2.2	2	1	1	0	3	0	1.35	32
3/1	vs. #8 Oregon State (W, 8-7)	-	-	2.0	2	2	2	0	3	1	3.12	31
3/5	at UAB (L, 5-6)	L	-	2.1	1	1	1	2	2	0	3.27	40
3/8	OLD DOMINION (L, 9-11)	-	-	1.1	1	1	1	0	3	1	3.65	25
3/16	#13 VANDERBILT(W, 7-6)	-	-	0.2	3	1	1	0	0	0	4.15	13
5/21	at #24 Kentucky (W, 8-7)	W	-	1.1	0	0	0	0	0	0	3.77	13
5/22	at #24 Kentucky (W, 8-7 [11])	W	-	1.1	0	0	0	0	0	0	3.45	10
3/29	at #2 Georgia (L, 7-11)	-	-	2.1	3	1	1	0	2	1	3.50	28

# **ABE CHANCELLOR'S AUBURN APPEARANCES**

2025 -	REDSHIRT JUNIOR YEAR											
Date	Opp (Res.)	DEC	QS	ΙP	Н	R	ER	BB	SO	HR	ERA	NP
3/25	vs. South Alabama (W, 13-5)	-	-	1.0	0	0	0	2	1	0	0.00	31

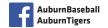




# 2025 AUBURN BASEBALL GAME NOTES

	2025 AUBURN BASEBA	ALL G	AM	IE N	OT	E	5					
CHRISTIAN CHATTERTON'S AUBURN APPEARANCES 2025 - FRESHMAN YEAR												
2025 · Date	- FRESHMAN YEAR Opp (Res.)	DEC	ns	ΙP	н	D	FD	BB	SN	HD	ERA	NP
2/16	*HOLY CROSS (W, 14-6)	-	-	5.1		4	4	0	5	1	6.75	77
2/23	*WRIGHT STATE (W, 9-4)	-	-	4.1		1	1	3	3	0	4.66	71
3/2	*vs. Baylor (W, 7-4)	W	-	5.0		1	1	2	9	1	3.68	70
3/9	*OLD DOMINION (W, 7-3)	-	-	5.2		1	0	1	6	0	2.66	83
3/16 3/23	*#13 VANDERBILT (W, 7-6)  *at #24 Kentucky (L, 0-6)	- L	-	3.1 0.1		5	5 5	2	1 0	3	4.18 6.00	61 28
3/23	*at #24 Kentucky (L, 0-6) *at #2 Georgia (L, 6-9 [10])	-	-	0.1		2	2	3	1	0	6.66	28
3/23	at #2 deorgia (E, o o [10])			0.1		_	2	,		Ü	0.00	20
2025 .	SAMUEL DUTTO - SENIOR YEAR	N'S A	UBL	JRN A	ΑPI	PE/	RA	NCE:	5			
Date	Opp (Res.)	DEC	QS	ΙP	Н	R	ER	ВВ	50	HR	ERA	NP
2/15	*HOLY CROSS (L, 1-4)	L	-	4.1	5	3	1	3	7	0	2.08	80
2/21	*WRIGHT STATE (W, 11-0 [7])	W	-	5.2			0	1	7	0	0.90	77
2/28	*vs. Ohio State (W, 13-0 [7]) *OLD DOMINION (W, 10-4)	W	X -	6.0 4.2		0	0	0	9 5	0	0.56 1.31	81 89
3/7 3/14	*#13 VANDERBILT (W, 6-2)	W	X	7.0		2	2	1	6	1	1.63	93
3/21	*at #24 Kentucky (W, 8-7)	-	-	5.0		4	4	0	4	0	2.48	85
3/28	*at #2 Georgia (L, 1-4)	L	-	4.1	4	4	4	2	7	2	3.16	79
4/4	*#8 ALABAMA (W, 10-0 [7])	W	Χ	7.0	2	0	0	2	6	0	2.66	93
	CADE FISHER	'S AU	BUR	N AP	PE	AR	ANC	ES				
	- JUNIOR YEAR											
Date	Opp (Res.)	DEC	QS	IP							ERA	NP
2/14	*HOLY CROSS (W, 4-1)	-	-	3.1		1	1	3	5	0	2.70	48
3/1	*vs. #8 Oregon State (W, 8-7) *OLD DOMINION (L, 9-11)	-	-	1.2		2	2	3	3 4	1	5.40	39
3/8 3/15	*#13 VANDERBILT (L, 6-8)	-	-	2.0		3	1	1	4	0	5.14 6.75	38 50
3/22	*at #24 Kentucky (W, 8-7 [11])		-	4.0		1	1	1	1	1	5.40	56
3/29	*at #2 Georgia (L, 7-11)	_	_	4.0			0	5	4	0	4.15	75
4/5	*#8 ALABAMA (L, 5-6)	-	-	3.0		2	2	2	4	0	4.45	68
	GRIFFIN GRAV	/FS' ΔΙ	IRIII	ΟΝ Δ	DD	FΔI	DΔN	CES				
2024	- FRESHMAN YEAR	LJ A	,,,,,,,,,,,,,,,,,,,,,,,,,,,,,,,,,,,,,,,	NI A			\AI\					
Date	Opp (Res.)	DEC	QS	ΙP	Н	R	ER	BB	SO	HR	ERA	NP
2/20	UAB (W, 7-2)	W	-	2.0	1	0	0	0	2	0	0.00	26
2/27	SAMFORD (W, 12-3)	-	-	0.1	1	2	1	2	0	0	3.86	22
3/6	AIR FORCE (W, 8-4)	-	-	0.2	2		0	1	2	0	3.00	22
4/13	#8 KENTUCKY (L, 8-13)	-	-	1.1	1	2	2	2	3	1	6.23	28
4/19 5/18	at Mississippi State (L, 1-8) #21 ALABAMA (L, 5-12)	-	-	0.0	2	3	3	1 0	0	0	12.46 10.12	12 17
	, ,											
	- <u>SOPHOMORE YEAR</u> Opp (Res.)	DEC	05	ΙP	Н	R	ER	ВВ	50	HR	ERA	NP
2/16	HOLY CROSS (W, 14-6)	-	-	1.0		0	0	0	0	0	0.00	6
2/19	NORTH ALABAMA (W, 6-2)	W	-	1.0	0	0	0	1	1	0	0.00	20
3/8	OLD DOMINION (L, 9-11)	L	-	0.2		3	3	1	1	0	10.12	25
3/23	at #24 Kentucky (L, 0-6)	-	-	2.0		1	1	0	3	0	7.71	27
4/1	UAB (L, 2-4)	- W	-	3.0		0	0	0	3 2	0	4.70 3.60	40 34
4/5	#8 ALABAMA (W, 7-5)	VV	-	2.1	2	U	0		2	U	3.60	54
2025	RYAN HETZLE - SOPHOMORE YEAR	R'S AI	UBU	RN A	PP	EΑ	RAN	ICES				
Date	Opp (Res.)	DEC	QS	ΙP	Н	R	ER	ВВ	50	HR	ERA	NP
2/21	WRIGHT STATE (W, 11-0 [7])	-	-	1.0	0	0	0	0	0	0	0.00	10
2/28	vs. Ohio State (W, 13-0 [7])	-	-	1.0		0	0	0	1	0	0.00	8
3/2	vs. Baylor (W, 7-4)	-	-	1.0		1	0	0	1	0	0.00	22
3/7	OLD DOMINION (W, 10-4)	-	-	1.0		0	0	0	2	0	0.00	12
3/11 3/16	vs. UT Martin (W, 6-1) #13 VANDERBILT(W, 7-6)	- S	-	1.0 1.0		0	0	0	1 3	0	0.00 0.00	11 17
3/10	at #24 Kentucky (W, 8-7)	S	_	1.0		0	0	0	1	0	0.00	13
3/22	at #24 Kentucky (W, 8-7 [11])	-	_	0.2		4	4	0	0	0	4.70	19
3/29	at #2 Georgia (L, 6-9 [10])	_	-	3.0	1	0	0	1	2	0	3.38	40
4/5	#8 ALABAMA (W, 7-5)	S	-	3.0	2	2	2	1	1	0	3.95	48
	JETT JOHNSTO	N'S AI	IRIII	ом л	וסם	ΕΛI	ЭΛΝ	LEC				
2025 -	- SOPHOMORE YEAR	J AL	اددر		1		1711					
Date	Opp (Res.)			ΙP							ERA	NF
2/18	#24 TROY (W, 7-6)	W	-	2.0	0	0	0	0	4	0	0.00	28
2/23	WRIGHT STATE (W, 9-4)	W	-	2.0		0	0	3	0	0	0.00	33
3/1	vs. #8 Oregon State (W, 8-7)	S	-	0.2	0	0	0	0	1	0	0.00	8
3/5 3/18	at UAB (L, 5-6) ALABAMA STATE (W, 13-9)	- W	-	0.0 2.1	1	0	0	0	0	0	0.00	22 22
3/18 3/21	at #24 Kentucky (W, 8-7)	-	_	0.1	1	2	2	0	1	1	2.45	12
3/25	vs. South Alabama (W, 13-5)	W	-	2.0	0	0	0	2	2	0	1.93	33
		DE'C -	lie.	ID.	٧	<b>-</b>	\ D *	NC-	-			
2024	<u>CONNER McBRI</u> - FRESHMAN YEAR	DE 5 P	OBL	JKN /	41	~E/	AKA	NLE:	<u> </u>			
Date	Opp (Res.)	DEC	QS	ΙP	Н	R	ER	BB	50	HR	ERA	NF
2/20	*UAB (W, 7-2)	-	-	3.2		1	1	2	4	0	2.45	59
2/27	*SAMFORD (W, 12-3)	W	-	5.0		1	1	0	5	0	2.08	63
3/6	*AIR FORCE (W, 8-4)	W	-	5.0		2	2	0	4	1	2.63	70
3/12	*vs. Troy (W, 8-2)	W	-	5.0		1	1	2	2	1	2.41	70
3/21	*#1 ARKANSAS (L, 0-1)  AuburnBaseball	L	-	4.0	4	1	1	2	4	1	2.25	70
	— MUDULID9250911											

3/28 4/6 4/12 4/19 4/27 5/5 5/17	*at #4 Texas A&M (L, 7-9)  *#4 TENNESSEE (L, 2-12 [7])  #8 KENTUCKY (L, 1-9)  at Mississippi State (L, 1-8)  at LSU (L, 2-3)  OLE MISS (W, 10-9)  #21 ALABAMA (L, 5-12)	_ L _ L	-	3.0 1.2 4.2 1.1 0.2 1.1 1.1	4 4 1 3 2	5 2 3 1	6 5 2 1 1 3 0	2 2 4 1 1	3 2 7 1 1 0 2	0	4.21 5.60 5.34 5.40 5.56 6.11 5.89	70 49 75 40 13 28 33
	HAYDEN MURPH	Y'S A	UBL	IRN A	ΔPF	PEA	RAI	NCES	5			
	FRESHMAN YEAR	DEC	0.5	ın		ь	-D	DD.		un	ED 4	ND
<u>Date</u> 2/19	Opp (Res.) INDIANA (L, 2-11)	DEC -	<u> </u>	0.2			<u>ER</u>	0 <u>BB</u>	<u>50</u> 0	<u>HR</u>	0.00	<u>NP</u> 9
2/15		_	_	1.1			0	1	0	0	0.00	21
3/5	LIPSCOMB (W.4-3)	-	-	1.2			1	0	0	0	2.45	28
3/11	SOUTHEASTERN (L, 3-8)	-	-	0.2	1	0	0	0	0	0	2.08	12
3/21		-	-	2.0			2	1	0		4.26	32
4/2	at #2 Florida (L, 8-17)	-	-	1.0			5	2	2	2		22
4/7 4/16	TEXAS A&M (L, 6-12) at Alabama (L, 1-6)	-	-	3.0 0.2			4 1	1 1	1 2		10.45 10.64	64 18
4/18		w	-	3.1			3	0			10.05	41
4/23		-	_	2.0			5	2			11.57	57
5/5	#1 LSU (L, 0-3)	-	-	1.0			0	0			10.90	11
5/13	at Ole Miss (W,13-5)	-	-	0.2	1	1	1	0	0	1	11.00	11
2024 -	SOPHOMORE YEAR											
	Opp (Res.)	DEC									ERA	NP
2/20		-	-	0.1	-	_	0	0	1	0	0.00	6
2/24		-	-	1.0			0	1	1	0	0.00	17
3/2 3/9	UCONN (L, 4-8) AUSTIN PEAY (L, 6-15)	-	-	1.0 0.1			0 1	0	1 0	0	0.00 3.37	18 14
3/9	at #8 Vanderbilt (L, 1-11)	-	_	1.0			2	1	1		7.36	27
4/3	at UAB (W, 10-4)	_	-	2.0			0	0	2		4.76	18
4/9	ALABAMA STATE (L, 2-3)	-	-	1.0	_	_	0	1	1		4.05	18
4/16	GEORGIA TECH (W, 12-8)	W	-	1.0			1	0	2		4.70	14
4/19	at Mississippi State (L, 1-8)	-	-	2.0			0	2	1		3.72	28
4/26	at LSU (L, 0-5)	-	-	1.0			0	1	0		3.37	16
5/3	OLE MISS (L, 7-11)	-	-	2.0			1	0	1			27
5/7 5/12	at Georgia Tech (W, 7-2) at Missouri (W, 9-7)	-	-	1.0 2.0			1	0	2	0	3.95 4.02	25 23
5/12 5/17	#21 ALABAMA (W, 12-11)	5	-	1.0		1	1	0	2	0	4.02	23 24
2025	IIINIOD VEAD											
	JUNIOR YEAR Opp (Res.)	DEC	05	ΙP	Н	R	ER	BB	50	HR	ERA	NP
2/15	HOLY CROSS (L, 2-4)	-	-	1.0		1	1	1	1	0	9.00	18
2/23	WRIGHT STATE (W, 9-4)	-	-	1.0	0	0	0	1	1	0	4.50	17
3/1	vs. #8 Oregon State (W, 8-7)	-	-	0.1	2	2	1	1	0	0	7.71	24
3/8	OLD DOMINION (L, 9-11)	-	-	0.2			1	0	2		9.00	18
3/15	#13 VANDERBILT (L, 6-8)	-	-	2.0			0	1	2		5.40	30
3/22		-	-	0.2			0	0	1 1	0	4.76	19
3/25 3/29	vs. South Alabama (W, 13-5) at #2 Georgia (L, 9-9 [10])	- L	-	1.0 0.0			2	1	0	0	4.05 6.75	18 13
,	2							-	-	-		
<u> 2024</u> -	JUNIOR YEAR	o AU	BUF	(N A	<b>-</b> 10	:AF	KAN	<u>LES</u>				
Date	Opp (Res.)			ΙP							ERA	NP
2/18	*EKU (W, 9-1)	W	Χ	6.0			0	1	8	0	0.00	75
2/24	*vs. #10 Virginia (L, 4-6)	L	-	4.1	3		2	3	2	0	1.74	82
3/3	*UCONN (W, 8-2)	-	-	4.0	3		1	4	0	1	1.88	60
3/9	*AUSTIN PEAY (L, 6-15)	L L	-	3.0 3.1	7 6	4	4	0 2	3 2	2 1	3.63 4.79	56 60
3/16 3/23	*at #8 Vanderbilt (L, 5-13) #1 ARKANSAS (W, 8-6)	_ -	-	3.1 1.2	2	1	4	2	1	0	4.79 4.84	69 40
3/30	at #4 Texas A&M (L, 9-10 [12])	-	_	2.1	3	1	1	1	2	0	4.64	49
4/5	#4 TENNESSEE (W, 9-5)	W	-	3.2	3		0	3	4	0	4.13	63
4/11	#8 KENTCUKY (L, 5-6)	L	-	4.1	5	2	2	2	2	1	4.13	72
4/21	*at Mississippi State (L, 3-4 [8])	-		6.0	4	1	1	1	5	0	3.72	89
4/28	*at LSU (W, 7-5)	-		4.0		4	4	1	1	1	4.22	72
5/5	*OLE MISS (W, 10-9)	-	-	0.2		5	5	2	0	2	5.19	28
5/11 5/17	at Missouri (W, 12-2 [8]) #21 ALABAMA (W, 12-11)	S -	-	3.0 1.0		1	1 0	3 1	4 1	0	5.05 4.94	55 28
/۱ رد	HEI DEDUDIVIA (VV, IZ-II)	-	-	1.0		U	U	'	1	U	+.∪+	20
	SENIOR YEAR	חבר	טר	חו	ы	D	ED	pn	ςn	μn	ED ^	ND
Date 2/14	Opp (Res.) HOLY CROSS (W, 4-1)	DEC S		1P 3.0				<u>BB</u> 0	<u>50</u> 3	HR 0	0.00	<u>NP</u>
2/14 2/18	*#24 TROY (W, 7-6)	-	-	1.2			0 5	1	1	0	9.64	32 53
3/1	vs. #8 Oregon State (W, 8-7)	-	_	2.0			0	1	2	0	6.75	23
3/5	at UAB (L, 5-6)	-	-	0.2			0	0	0	0	6.14	8
3/9	OLD DOMINION	S	-	3.1			2	1	4	1	5.91	55
3/14	#13 VANDERBILT (W, 6-2)	-	-	2.0			0	1	5	0	4.97	25
3/18	ALABAMA STATE (W, 13-9)	S	-	3.0		1	0	0	1	0	4.02	36
3/21	at #24 Kentucky (W, 8-7)	-	-	0.2			0	0	0	0	3.86	15
3/23	at #24 Kentucky (L, 0-6)	-	-	1.2			0	0	2	0	3.50	32
3/29 4/5	at #2 Georgia (L, 6-9 [10]) #8 ALABAMA (L, 5-6)	- L	-	4.2 2.1		2	0 2	0	10 2	0 1	2.78 3.24	78 33
T/ J	ייס יובתטתויות (ב, ב-ט)	_	-	۷.۱	ر	_	_	U	_		5.24	22





### **ALEX PETROVIC'S AUBURN APPEARANCES** 2024 - FRESHMAN YEAR DEC QS IP H R ER BB SO HR ERA NP Date Opp (Res.) - - 1.0 1 1 0 1 2 0 0.00 - - 3.0 1 1 1 0 4 1 2.25 3/9 AUSTIN PEAY (L, 6-15) 3/19 vs. South Alabama (W, 2-1) 37 - - 1.0 2 0 0 1 3 0 1.80 - - 1.1 5 2 2 0 2 2 4.26 - - 1.1 0 0 0 0 2 2 3.52 - - 1.2 4 3 3 0 2 2 5.79 - - 1.2 1 1 1 1 2 0 5.73 3/26 JAX STATE (W, 13-3 [7] 3/29 at #4 Texas A&M (L, 8-12) 46 4/3 at UAB (W, 10-4) 21 #4 TENNESSEE (L, 5-19 [7]) 4/7 32 4/13 #8 KENTUCKY (L, 8-13) 30 2025 - SOPHOMORE YEAR DEC QS IP H R ER BB SO HR ERA NP Date Opp (Res.) HOLY CROSS (W, 14-6) - - 1.2 0 0 0 1 1 0 0.00 - - 2.2 2 1 1 1 5 0 2.08 2/16 2/22 \*WRIGHT STATE (W, 11-1 [7]) 34 - - 2.1 3 1 1 0 5 0 2.70 W - 5.1 1 1 1 1 8 0 2.25 3/5 at UAB (L, 5-6) \*vs. UT Martin (W, 6-1) 41 3/11 61 - - 3.2 5 5 5 0 2 1 4.60 45 - - 1.0 1 2 1 0 1 1 4.86 20 - 2.0 1 0 0 1 3 0 4.34 32 3/18 \*ALABAMA STATE (W, 13-9) 3/25 \*vs. South Alabama (W, 13-5) \*UAB (L, 2-4) 4/1 SAXON ROBERTS' AUBURN APPEARANCES 2025 - FRESHMAN YEAR DEC QS IP H R ER BB SO HR ERA NP Date Opp (Res.) 3/25 vs. South Alabama (W, 13-5) - - 0.2 1 3 2 3 2 0 27.00 35 **JACKSON SANDERS' AUBURN APPEARANCES** 2025 - JUNIOR YEAR Date Opp (Res.) DEC QS IP H R ER BB SO HR ERA NP - 2.0 0 0 0 2 2 0 0.00 - 21 2 1 1 1 7 2/15 HOLY CROSS (L, 2-4) 26 2/18 #24 TROY (W, 7-6) - 2.1 2 1 1 1 2 0 2.08 42 W - 2.1 3 0 0 0 1 0 2/22 WRIGHT STATE (W, 11-1 [7]) 1.35 21 W - 2.1 3 0 0 0 1 1 0 1.35 21 - - 0.2 1 0 0 0 0 0 0 1.23 12 - - 2.0 3 0 0 0 1 0 0.96 35 - - 0.2 2 2 2 2 2 0 0 2.70 26 - - 1.0 0 0 0 0 0 0 2.45 5 - - 0.0 2 1 1 1 1 0 0 3.27 10 - - 0.1 0 0 0 1 0 0 3.18 14 - - 0.1 0 0 0 0 1 0 3.09 3 L - 2.1 2 4 4 3 0 1 5.14 35 2/25 SAMFORD (W, 15-8) 3/2 vs. Baylor (W, 7-4) 3/7 OLD DOMINION (W, 10-4)

	BEN SCHORR	'S AUE	BURI	N AP	PE/	٩R	ANC	ES				
2024 -	REDSHIRT JUNIOR YEAR											
Date	Opp (Res.)	DEC	QS	ΙP	Н	R	ER	ВВ	50	HR	ERA	NP
3/10	AUSTIN PEAY (W, 24-5 [7])	-	-	0.1	0	0	0	0	1	0	0.00	3
3/29	at #4 Texas A&M (L, 8-12)	-	-	0.2	0	0	0	0	0	0	0.00	5
3/30	at #4 Texas A&M (L, 9-10 [12])	L	-	1.1	2	1	1	0	1	0	3.86	20
4/6	#4 TENNESSEE (L, 2-12 [7])	-	-	0.1	0	0	0	0	0	0	3.37	5
4/7	#4 TENNESSEE (L, 5-19 [7])	-	-	0.1	0	0	0	0	0	0	3.00	5
4/12	#8 KENTUCKY (L, 1-9)	-	-	0.1	1	1	1	0	0	1	5.40	11
4/13	#8 KENtUCKY (L, 8-13)	-	-	0.1	2	2	2	1	0	1	9.82	19
5/7	at Georgia Tech (W, 7-2)	W	-	2.0	1	0	0	2	0	0	6.35	27
5/12	at Missouri (W, 9-7)	-	-	1.0	2	1	1	0	0	0	6.75	12
5/18	#21 ALABAMA (L, 5-12)	-	-	0.2	1	1	1	1	1	0	7.36	23
2025 -	REDSHIRT SENIOR YEAR											
Date	Opp (Res.)	DEC	QS	ΙP	Н	R	ER	BB	SO	HR	ERA	NP
3/25	vs. South Alabama (W, 13-5)	-	-	1.0	0	0	0	0	1	0	0.00	13
4/1	UAB (L, 2-4)	-	-	1.2	3	0	0	0	2	0	0.00	23

	CAM TILLY'S AUBURN APPEARANCES											
2024 -	FRESHMAN YEAR											
Date	Opp (Res.)	DEC	QS	ΙP	Н	R	ER	BB	50	HR	ERA	NP
2/16	EKU (W, 17-6 [7])	-	-	1.0	2	1	1	0	0	0	9.00	10
2/20	UAB (W, 7-2)	-	-	1.0	0	0	0	0	1	0	4.50	7
2/23	vs. #18 Iowa (W, 7-5)	W	-	2.0	1	0	0	0	3	0	2.25	29
3/3	UCONN (W, 8-2)	W	-	4.0	3	1	1	1	2	0	2.25	49
3/10	AUSTIN PEAY (W, 24-5 [7])	W	-	2.1	1	1	1	0	1	0	2.61	37
3/16	at #8 Vanderbilt (L, 5-13)	-	-	1.2	6	7	7	3	2	0	7.50	49
3/21	#1 ARKANSAS (I, 0-1)	-	-	2.2	0	0	0	1	2	0	6.14	45
3/29	at #4 Texas A&M (L, 8-12)	-	-	0.1	2	4	3	1	0	1	7.80	21
3/30	at #4 Texas A&M (L, 9-10 [12])	-	-	1.0	0	0	0	2	2	0	7.31	25
4/7	#4 TENNESSEE (L, 5-19 [7])	-	-	1.0	1	0	0	1	2	0	6.88	31
4/13	#8 KENTUCKY (L, 8-13)	-	-	0.2	2	4	4	2	0	0	8.66	26
4/23	FLORIDA A&M (W, 11-1 [7])	-	-	2.0	0	0	0	0	4	0	7.78	23
4/27	at LSU (L, 2-3)	-	-	3.0	2	0	0	2	7	0	6.75	57
5/5	OLE MISS (W, 10-9)	-	-	1.2	0	0	0	1	1	0	6.29	21
	SOPHOMORE YEAR											
Date	Opp (Res.)	DEC	QS	IP	Н		ER			HR	ERA	NP
2/14	HOLY CROSS (W, 4-1)	W	-		1	0	0	0	2	0	0.00	25
4/18	#24 TROY (W, 7-6)	-	-	3.0	0	0	0	2	7	0	0.00	52
2/23	WRIGHT STATE (W, 9-4)	-	-	1.2	3	3	3	0	3	1	3.68	33
3/1	vs. #8 Oregon State (W, 8-7)	W	-	2.1	1	1	1	1	4	1	3.72	35
3/8	OLD DOMINION (L, 9-11)	-	-	3.0	1	1	1	3	3	0	3.55	54
3/15	#13 VANDERBILT(L, 6-8)	L	-	1.2	1	3	3	3	0	0	4.40	42

3/22 3/28	at #24 Kentucky (W, 8-7 [11]) at #2 Georgia (L, 1-4)	-	-	1.0 3.2	0	0	0	0 1	3 7	0	4.11 3.32	15 68
4/5	#8 ALABAMA (L, 5-6)	-	-	3.2	3	2	2	0	2	0	3.57	55
	DYLAN WATT	S' AUI	BUR	N AP	PE	AR/	ANC	ES				
2024 -	SOPHOMORE YEAR											
Date	Opp (Res.)	DEC	QS	ΙP	Н	R	ER	BB	50	HR	ERA	NP
2/20	UAB (W, 7-2)	-	-	1.0	2	1	1	1	0	0	9.00	16
2/27	SAMFORD (W, 12-3)	-	-	1.2	0	0	0	0	1	0	3.38	19
3/6	AIR FORCE (W, 8-4)	-	-	1.0	1	1	1	0	2	0	4.91	22
3/9	AUSTIN PEAY (L, 6-15)	-	-	2.1	6	3	0	0	4	0	3.00	45
3/16	at #8 Vanderbilt (L, 5-13)	-	-	2.1	4	2	2	0	2	0	4.32	38
3/19	vs. South Alabama (W, 2-1)	S	-	1.0	1	0	0	0	1	0	3.86	12
3/26	JAX STATE (W, 13-3 [7}	-	-	1.0	0	0	0	0	2	0	3.48	15
3/28	at #4 Texas A&M (L, 7-9)	-	-	2.2	1	0	0	0	3	0	2.77	31
4/5	*#4 TENNESSEE (W, 9-5)	-	-	1.1	6	5	5	0	3	2	5.65	30
4/11	*#8 KENTUCKY (L, 5-6)	-	-	2.1	_	4	2	1	1	0	5.94	63
4/19	*at Mississippi State (L, 1-8)	L	-	4.0		2	2	1	1	1	5.66	45
4/26	*at LSU (L, 0-5)	L	-	5.2	_	2	2	0	9	2	5.13	80
5/3	*OLE MISS (L, 7-11)	L	-	3.0		5	5	1	2	2	6.14	54
5/10	at Missouri (L, 11-12)	-	-	0.2	_	3	1	2	1	0	6.30	40
5/18	#21 ALABAMA (L, 5-12)	L	-	0.1	3	3	3	0	1	0	7.12	14
2025 -	JUNIOR YEAR											
Date	Opp (Res.)	DEC	QS	ΙP	Н	R	ER	BB	50	HR	ERA	NP
2/16	HOLY CROSS (W, 14-6)	W	-	1.0	1	2	2	3	2	0	18.00	32
2/22	WRIGHT STATE (W, 11-1 [7])	-	-	2.0	0	0	0	0	2	0	6.00	25
2/25	SAMFORD (W, 15-8)	-	-	2.0	1	0	0	0	5	0	3.60	25
3/2	vs. Baylor (W, 7-4)	-	-		_	2	2	1	1	1	6.00	26
3/8	OLD DOMINION (L, 9-11)	-	-	1.1	-	4	4	1	3	0	9.82	39
3/15	#13 VANDERBILT(L, 6-8)	-	-	1.0		0	0	0	2	0	8.64	10
3/18	ALABAMA STATE (W, 13-9)	-	-	0.0		2	2	2	0	0	10.80	15
3/23	at #24 Kentucky (L, 0-6)	-	-	4.0	1	0	0	2	2	0	7.30	60
3/29	at #2 Georgia (L, 6-9 [10])	-	-	1.0		2	2	0	1	0	8.10	19
4/5	#8 ALABAMA (W, 7-5)	-	-	1.0	U	0	0	0	0	0	7.53	13

3/15 #13 VANDERBILT(L. 6-8) 3/18 ALABAMA STATE (W, 13-9) 3/22 at #24 Kentucky (W, 8-7 [11]) 3/25 vs. South Alabama (W, 13-5)

4/1 UAB (L, 2-4)

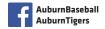


# **SUPERLATIVES AND MISCELLANEOUS NOTES**

STARTS BY	POSIT	ON
STARTING PITCH	ER	
Samuel Dutton	8	6-2
Christian Chattert	on 7	5-2
Cade Fisher	7	3-4
Alex Petrovic	5	4-1
Andreas Alvarez	4	3-1
Carson Myers	1	1-0
CATCHER		
Chase Fralick	21	15-6
Ike Irish	8	6-2
Lucas Steele	2	1-1
Cale Stricklin	1	0-1
FIRST BASE		
Cooper McMurray	32	22-10
SECOND BASE		
Chris Rembert	23	15-8
Eric Snow	7	7-0
Deric Fabian	1	0-1
Addison Klepsch	1	0-1
THIRD BASE		
Eric Snow	23	14-9
Eric Guevara	8	7-1
Chase Fralick	1	1-0
SHORTSTOP		
Deric Fabian	31	22-9
Eric Snow	1	0-1
LEFT FIELD		
Bub Terrell	13	8-5
Bristol Carter	12	10-2
Cade Belyeu	6	4-2
Jett Johnston	1	0-1
CENTER FIELD		45.5
Cade Belyeu	20	15-5
Bristol Carter	12	7-5
RIGHT FIELD	17	10.7
lke Irish	17	10-7
Bub Terrell	8	7-1
Chris Rembert	3	3-0
Cole Edwards Addison Klepsch	2	1-1
Audison Kiepsch	2	1-1
DESIGNATED HIT		12.0
Lucas Steele Chase Fralick	21	13-8
Eric Guevara	7 1	5-2 1-0
	1	
Ike Irish Chris Rembert	1	1-0
Bub Terrell	1	1-0 1-0
שט ופוופוו	1	1-0

		2025	AUBURN & OPPONENT H	IGHS				
	TEAM BATTING	AUBURI	N	OPPONENT				
	Runs in a game		amford (2/25)	11, Old Dominion (3/8)				
	Runs in an inning		nio State [2nd] (2/28)	6, Georgia [5th] (3/29)				
	Most Hits in a game		oly Cross (2/16)	14, Georgia (3/29)				
	Fewest Hits in a game	2, at Ker	ntucky (3/23)	2, two times				
	Hits in an inning	5, six tin		6, three times				
	2B in a game		abama (4/4)	4, Vandy (3/15)				
	3B in a game	1, three		1, five times				
.	HR in a game	4, three		3, two times				
	SB in a game	5, two ti		4, Kentucky (3/21)				
	LOB in a game	13, two t		11, Kentucky (3/22)				
	K in a game		eorgia (3/28)	16, Old Dominion (3/8)				
	BB in a game	9, three	times	8, South Alabama (3/25)				
	TEAM PITCHING	AUBURI	N	OPPONENT				
	K in a game	16, vs. 0	Id Dominion (3/8)	14, Georgia (3/28)				
	BB in a game	8, vs. S.	Alabama (3/25)	9, three times				
	Pitchers used	8, vs. S.	Alabama (3/25)	9, Samford (2/25)				
	Total Quality Starts	3, Dutto	n (2/28, 3/14, 4/4)	1, Bowker [VU] (3/16)				
	TEAM FIELDING  Errors in a game	AUBURI		4, Holy Cross (2/16)				
	DP turned in a game	3, vs. 5. 3, two ti	Alabama (3/25)	3, UAB (4/1)				
	DP turrieu iii a garrie	5, 1000 11	illes	3, UAB (4/ I)				
'	IND. BATTING	AUBURI	N	OPPONENT				
	Hits in a game		nt UK (3/22)	4, Jorge [ODU] (3/8)				
	Runs in a game		u vs. HC (2/16)	4, Jorge [ODU] (3/8)				
	2B in a game	2, Fralic	k vs. Alabama (4/4)	2, three times				
	3B in a game	1, three	times	1, five times				
	HR in a game	2, three		1, 27 times				
	RBI in a game		/s. S. Alabama (3/25)	4, four times				
	XBH in a game		2B, 2 HR], two times	2, six times				
	SB in a game	3, two ti		2, Montoya [UK] (3/21)				
	BB in a game	3, three		3, two times				
	HBP in a game		u, two times	2, two times				
	K in a game		ırray at Georgia (3/28)	4, two times				
	Hitting Streak	10, two 1		3, 17 times				
	Consec. G w/HR	2, three	times					
	IND. PITCHING	AUBURI	N					
	K by a starter	9, three	times	6, two times				
	K by a reliever	10, Myer	rs at Georgia (3/29)	8, Smith [UGA] (3/28)				
	BB by a starter	5, Fisher	r at Georgia (3/29)	5, Erdmann [OSU] (2/28)				
1	BB by a reliever	3, six tin		6, Colon [ASU] (3/18)				
	IP by a starter	7.0, Dut	ton, two times	7.0, Bowker [VU] (3/16)				
	IP by a reliever	4.2, Mye	ers at Georgia (3/29)	5.0, Smith [UGA] (3/28)				
	MISCELLANEOUS	ΔΙ	JBURN					
	Biggest comeback win		vs. Vandy (3/16)					
	Biggest blown lead loss		vs. Old Dominion (3/8)					
.	Largest margin of victor		vs. Ohio State [7] (2/28)					
	Largest margin of defea		at Kentucky (3/23)					
	Longest game, Time		3, at Kentucky (3/22)					
	Longest game, Time (9 i		10, vs. Old Dominon (3/8)					
	Shortest game, Time (9		25, vs. UT Martin (3/11)					
	Longest game, Innings		at Kentucky (3/22)					
	Largest crowd, Home		729, vs. Alabama (4/4)					
	Largest crowd, Road	,	116, at Kentucky (3/22)					
	Largest crowd, Neutral		133, vs. Oregon State [Arli	ngton] (3/1)				
	3 .,			J,				

STARTS BY	ORD	ER
LEADOFF		
Eric Snow	24	18-6
Bristol Carter Cade Belyeu	7 1	4-3 0-1
,	'	0-1
2ND SPOT Cade Belyeu	10	9-1
Cooper McMurray	10	8-2
Ike Irish	8	3-5
Chris Rembert Eric Snow	3 1	2-1 0-1
Ike Irish	14	11-3
Deric Fabian	5	3-2
Lucas Steele Bub Terrell	5 4	1-4 4-0
Cooper McMurray	3	4-0 2-1
Eric Guevara	1	1-0
CLEANUP		
Cooper McMurray	17	11-6
Cade Belyeu Chase Fralick	5 4	3-2 4-0
Lucas Steele	3	1-2
Deric Fabian	2	2-0
Ike Irish	1	1-0
5TH SPOT		7.0
Deric Fabian Chase Fralick	7 5	7-0 3-2
Chris Rembert	5	3-2
Bub Terrell Cade Belyeu	5 4 3 2	3-1 1-2
Eric Guevara	2	1-2 1-1
Ike Irish	2	2-0
Cooper McMurray Eric Snow	2 1	1-1 0-1
Lucas Steele	1	1-0
6TH SPOT		
Chris Rembert	8	4-4
Lucas Steele	7 7	6-1
Bub Terrell Chase Fralick	4	6-1 2-2
Deric Fabian	3	2-1
Cade Belyeu Cole Edwards	2 1	1-1 1-0
	'	1.0
<b>7TH SPOT</b> Deric Fabian	7	5-2
Chris Rembert	7	6-1
Chase Fralick	5	3-2
Bub Terrell Bristol Carter	4 3	2-2 2-1
Lucas Steele	3	3-0
Eric Snow Ike Irish	2 1	1-1 0-1
	'	U-1
8TH SPOT Chase Fralick	9	7-2
Bub Terrell	6	3-3
Cade Belyeu	5 3	5-0
Lucas Steele Addison Klepsch	3 2	2-1 1-1
Chris Rembert	2 2 2	2-0
Eric Snow		1-1
Deric Fabian Eric Guevara	1 1	0-1 1-0
Jett Johnston	1	0-1
9TH SPOT		
Bristol Carter	11	9-2
Deric Fabian Eric Guevara	7 5	3-4 5-0
Chase Fralick	5 2	2-0
Chris Rembert	2	2-0
Cole Edwards Addison Klepsch	1 1	0-1 0-1
Eric Snow .	1	1-0
Lucas Steele	1	1-0
Cale Stricklin	1	0-1







# **PITCHING NOTES**

2025 BULLPEN BY NI	<b>JMBERS</b>
Total App	101
Saves/Opp	8/11
IR/IRS	87/38
BA Against	.222
ERA	4.35

9	AVES/OPI	E
Parker Carlson	1/2	
Ryan Hetzler	3/3	
Jett Johnston	1/1	
Hayden Murphy	0/2	
Carson Myers	3/3	

INHERITED RUNNERS/S	CORED
John Armstrong	15/8
Parker Carlson	14/4
Griffin Graves	2/0
Jett Johnston	8/4
Hayden Murphy	4/4
Carson Myers	13/6
Alex Petrovic	3/1
Jackson Sanders	11/4
Ben Schorr	2/2
Cam Tilly	12/3
Dylan Watts	3/2

1ST BATTER FACED/RE	TIRED
Andreas Alvarez	3/0
John Armstrong	9/5
Parker Carlson	10/8
Abe Chancellor	1/1
Griffin Graves	6/4
Ryan Hetzler	10/6
Jett Johnston	8/6
Hayden Murphy	8/4
Carson Myers	10/7
Alex Petrovic	2/1
Saxon Roberts	1/0
Jackson Sanders	11/7
Ben Schorr	2/2
Cam Tilly	9/6
Dylan Watts	10/5

	RELIE	F ERA
Abe Chancellor		0.00
Ben Schorr		0.00
Carson Myers		1.54
Alex Petrovic		2.25
Parker Carlson		3.50
Cam Tilly		3.57
Griffin Graves		3.60
Ryan Hetzler		3.95
Jett Johnston		3.86
Jackson Sanders		5.14
John Armstrong		6.75
Hayden Murphy		6.75
Andreas Alvarez		7.45
Dylan Watts		7.53
Saxon Roberts		27.00

# 2025 Auburn Baseball Team Game-by-Game for Auburn (as of Apr 06, 2025) Pitching (All games)

Date	Opponent	ip	h	r	er	bb	S0	2b	3b	hr	wp	bk	hbp	dp	ibb	score	w-l	SV	era
Feb 14	HOLY CROSS	9.0	2	1	1	3	10	1	0	0	2	0	3	1	0	4-1	1-0	1	1.00
Feb 15	HOLY CROSS	9.0	7	4	2	7	11	1	1	0	0	0	0	2	0	2-4	1-1	1	1.50
Feb 16	HOLY CROSS	9.0	7	6	6	4	8	3	0	1	2	0	3	0	0	14-6	2-1	1	3.00
Feb 18	TROY	9.0	9	6	6	4	14	3	1	0	0	0	0	0	0	7-6	3-1	1	3.75
Feb 19	NORTH ALABAMA	9.0	4	2	2	3	15	0	0	1	0	0	0	2	0	6-2	4-1	2	3.40
Feb 21	WRIGHT STATE	7.0	7	0	0	1	7	0	0	0	0	0	0	2	0	11-0	5-1	2	2.94
Feb 22	WRIGHT STATE	7.0	5	1	1	1	8	0	0	0	0	0	0	1	0	11-1	6-1	2	2.75
Feb 23	WRIGHT STATE	9.0	8	4	4	7	7	1	0	1	0	0	2	2	0	9-4	7-1	2	2.91
Feb 25	SAMFORD	9.0	11	8	6	1	11	3	0	0	3	1	2	0	0	15-8	8-1	2	3.27
Feb 28	vs Ohio State	7.0	2	0	0	0	10	0	0	0	0	0	1	0	0	13-0	9-1	2	3.00
Mar 01	vs Oregon State	9.0	9	7	6	6	13	1	0	3	1	0	1	3	0	8-7	10-1	3	3.29
Mar 02	vs Baylor	9.0	9	4	3	3	12	2	0	2	0	0	0	1	0	7-4	11-1	3	3.26
Mar 05	at UAB Blazers	8.2	11	6	6	5	10	2	0	0	2	0	1	0	0	5-6	11-2	3	3.50
Mar 07	OLD DOMINION	9.0	11	4	4	3	9	2	0	1	0	0	0	2	0	10-4	12-2	3	3.53
Mar 08	OLD DOMINION	9.0	12	11	11	6	16	2	0	1	1	1	1	1	0	9-11	12-3	3	4.06
Mar 09	OLD DOMINION	9.0	6	3	2	2	10	1	0	1	1	0	0	0	0	7-3	13-3	4	3.92
Mar 11	vs UT Martin	9.0	3	1	1	1	10	0	0	0	1	0	0	1	0	6-1	14-3	4	3.74
*Mar 14	VANDERBILT	9.0	6	2	2	2	11	0	0	1	0	0	0	1	0	6-2	15-3	4	3.64
*Mar 15	VANDERBILT	9.0	7	8	6	6	10	4	0	0	1	0	1	1	0	6-8	15-4	4	3.77
*Mar 16	VANDERBILT	9.0	10	6	6	2	6	1	1	3	0	0	1	0	0	7-6	16-4	5	3.89
Mar 18	ALABAMA STATE	9.0	11	9	8	3	5	3	0	1	0	0	0	0	0	13-9	17-4	6	4.09
*Mar 21	at Kentucky	9.0	13	7	7	0	8	2	0	1	2	1	2	0	0	8-7	18-4	7	4.23
*Mar 22	at Kentucky	11.0	10	7	7	3	7	3	0	1	4	0	5	0	0	8-7	19-4	7	4.31
*Mar 23	at Kentucky	8.0	6	6	6	4	7	1	0	0	2	0	3	0	0	0-6	19-5	7	4.40
Mar 25	vs South Alabama	9.0	3	5	3	8	12	0	0	1	0	0	0	0	0	13-5	20-5	7	4.34
*Mar 28	at Georgia Bulldogs	8.0	6	4	4	3	14	0	0	2	2	0	2	0	0	1-4	20-6	7	4.35
*Mar 29	at Georgia Bulldogs	8.0	14	11	10	6	8	1	0	2	1	0	2	2	0	7-11	20-7	7	4.58
*Mar 29	at Georgia Bulldogs	9.0	10	9	8	5	15	1	0	1	0	0	1	1	0	6-9	20-8	7	4.71
Apr 01	UAB BLAZERS	9.0	6	4	4	4	8	1	1	1	0	0	0	3	0	2-4	20-9	7	4.68
*Apr 04	ALABAMA	7.0	2	0	0	2	6	1	0	0	0	0	0	1	0	10-0	21-9	7	4.56
*Apr 05	ALABAMA	9.0	10	6	6	2	8	2	1	1	1	0	2	0	0	5-6	21-10	7	4.61
*Apr 05	ALABAMA	9.0	6	5	5	4	5	1	0	1	0	0	1	0	0	7-5	22-10	8	4.62
Totals		278.2	243	157	143	111	311	43	5	27	26	3	34	27	0	243-157	22-10	8	4.62

# **AUBURN STARTING PITCHER BREAKDOWN**

Starter	GS	Quality Starts	Run Support	RS/ Start	Auburn Record
Dutton	8	3	46	5.8	6-2
Chatterton	7		21	3.0	5-2
Fisher	7		11	1.6	3-4
Petrovic	5		12	2.4	4-1
Alvarez	4		18	4.5	3-1
Myers	1		4	4.0	1-0

Auburn Ove	erall Ra	nkings	Auburn SEC-Only Rankings						
Category	Rank	No.	Category	Rank	No.				
ERA	11th	4.62	ERA	8th	5.74				
Орр ВА	9th	.237	Орр ВА	6th	.251				
Hits Allowed	10th	243	Hits Allowed	l T-6th	100				
Walks	6th	111	Walks	5th	39				
Strikeouts	10th	311	Strikeouts	11th	105				

	AUBURN PITCHING BREAKDOWN																				
	W-L	ERA	IP	Н	R	ER	ВВ	K	HR	AVG		W-L	ERA	IP	Н	R	ER	ВВ	K	HR	AVG
STARTERS																					
RELIEVERS	15-7	4.35	159.1	130	85	77	59	173	12	.222	ROAD	2-5	7.01	61.2	70	50	48	26	69	7	.290
TOTALS	22-10	4.62	278.2	243	157	143	111	311	27	.237	NEUT.	5-0	2.72	43.0	26	17	13	18	_57	6	174_







# **HITTING NOTES**

202	<u>5 N</u>	<u> 1UL</u>	<u>JI-</u>	<u> HIT</u>	<u>GAMES</u>
	2	3	4	5+	Total
Cooper McMurray	12	2	-	-	14
Eric Snow	8	4	-	-	12
Chase Fralick	7	4	1	-	12
lke Irish	6	1	1	1	9
Bub Terrell	5	4	-	-	9
Cade Belyeu	6	2	-	-	8
Deric Fabian	5	3	-	-	8
Chris Rembert	7	-	-	-	7
Bristol Carter	6	-	-	-	6
Lucas Steele	3	1	-	-	4
Cole Edwards	1	-	-	-	1
Eric Guevara	1	-	-	-	1

CAREER AUBUR	N N	1UL	JI-	ніт	GAME
	2	3	4	5+	Total
Ike Irish	33	15	4	1	53
Cooper McMurray	27	7	1	-	35
Deric Fabian	12	7	-	-	19
Cade Belyeu	9	3	-	-	12
Eric Snow	8	4	-	-	12
Chase Fralick	7	4	1	-	12
Bub Terrell	5	4	-	-	9
Chris Rembert	7	-	-	-	7
Bristol Carter	6	-	-	-	6
Lucas Steele	3	1	-	-	4
Eric Guevara	2	1	-	-	3
Cale Stricklin	1	1	-	-	2
Cole Edwards	1	-	-	-	1

202	5 N	4UL	TI-	RBI	GAMES
	2	3	4	5+	Total
Deric Fabian	4	4	-	-	8
Lucas Steele	6	-	2	-	8
Cooper McMurray	4	1	2	-	7
Chase Fralick	4	2	1	-	7
lke Irish	6	-	-	1	7
Eric Snow	3	2	-	-	5
Bub Terrell	3	2	-	-	5
Cade Belyeu	2	1	1	-	4
Chris Rembert	-	1	2	-	3
Bristol Carter	1	-	-	-	1
Eric Guevara	1	-	-	-	1

<b>CAREER AUBUR</b>	NΝ	1UL	TI-	RBI	GAMES
	2	3	4	5+	Total
Cooper McMurray	18	11	6	3	38
lke Irish	21	7	4	3	35
Deric Fabian	6	8	1	-	15
Cade Belyeu	4	3	2	-	9
Lucas Steele	6	-	2	-	8
Chase Fralick	4	2	1	-	7
Bub Terrell	3	2	-	-	5
Eric Guevara	3	1	-	-	4
Chris Rembert	-	1	2	-	3
Eric Snow	1	2	-	-	3
Cale Stricklin	2	-	-	-	2
Bristol Carter	1	-	-	-	1

CARE	ER AUBL	JRN STARTS
	Career	Consec.
lke Irish	129	11
Cooper McMurra	ay 125	40
Deric Fabian	67	36
Cade Belyeu	52	-
Eric Snow	31	29
Chase Fralick	29	8
Eric Guevara	25	-
Chris Rembert	27	5
Bub Terrell	25	5
Lucas Steele	23	14
Bristol Carter	21	6
Cale Stricklin	14	-
Cole Edwards	6	-
Addison Klepsc	h 3	-
Jett Johnston	1	-

TEAM NOTES						
	Auburn Ov	erall SEC R	Rankings	Auburr	SEC-Only Ra	nkings
	Category	Rank	No.	Category	Rank	No.
	Avg.	5th	.306	Avg.	8th	.264
	Hits	T-5th	328	Hits	8th	106
	2B	T-5th	64	2B	T-5th	23
	HR	11th	45	HR	T-9th	14
	BB	10th	157	ВВ	7th	49

		2025 AUBURN HOME R				
No.	Player (#)	Opponent (Date)	On			Pitcher
1	Cade Belyeu (1)	Holy Cross (2/14)	0	0	6	Harnisch (R)
2	Chase Fralick (1)	Holy Cross (2/16)	0	0	6	Nesson (R)
3	Cooper McMurray (1)	Holy Cross (2/16)	2	2	6	Nesson (R)
4	Deric Fabian (1)	Troy (2/18)	2	2	1	Falinksi (R)
5	Chris Rembert (1)	North Alabama (2/19)	0	0	5	Scruggs (R)
6	Bub Terrell (1)	Wright State (2/21)	2	1	1	Paige (L)
7	Deric Fabian (2)	Wright State (2/22)	0	0	5	Grogan (R)
8	lke Irish (1)	Wright State (2/23)	1	0	1	Lax (L)
9	Bristol Carter (1)	Wright State (2/23)	1	1	4	Allen (R)
10	Bub Terrell (2)	Wright State (2/23)	0	2	7	Peters (L)
11	Cole Edwards (1)	Wright State (2/23)	0	2	7	Peters (L)
12	Cooper McMurray (2)	Samford (2/25)	0	0	2	Rice (R)
13	Chris Rembert (2)	Samford (2/25)	2	1	2	Rice (R)
14	Bub Terrell (3)	Samford (2/25)	1	1	3	Steckmesser (L)
15	Eric Snow (1)	Samford (2/25)	0	0	4	Horowicz (R)
16	Chris Rembert (3)	vs. Oregon State (3/1)	1	2	5	Queen (R)
17	Cade Belyeu (2)	vs. Baylor (3/2)	1	2	8	Bunch (R)
18	Eric Snow (2)	at UAB (3/5)	0	0	1	Shelton (R)
19	Cooper McMurray (3)	at UAB (3/5)	0	2	1	Shelton (R)
20	Cooper McMurray (4)	at UAB (3/5)	0	0	4	Shelton (R)
21	Deric Fabian (3)	Old Dominion (3/7)	0	1	6	Tostrup (R)
22	Cooper McMurray (5)	Old Dominion (3/8)	1	1	4	Brown (L)
23	Deric Fabian (4)	Old Dominion (3/9)	0	0	5	Morgan (L)
24	Cooper McMurray (6)	Old Dominion (3/9)	1	0	8	Ridley (R)
25	Eric Snow (3)	vs. UT Martin (3/11)	1	0	5	Wager (L)
26	Lucas Steele (1)	Vanderbilt (3/15)	1	0	2	McElvain (L)
27	Eric Guevara (1)	Vanderbilt (3/16)	0	0	5	Bowker (R)
28	Cade Belyeu (3)	Vanderbilt (3/16)	3	2	8	Green (L)
29	Lucas Steele (2)	Alabama State (3/18)	3	1	4	Christensen (R)
30	Eric Snow (4)	Alabama State (3/18)	0	1	5	Colon (L)
31	Lucas Steele (3)	Kentucky (3/21)	0	0	2	McCov (R)
32	lke Irish (2)	Kentucky (3/22)	0	0	9	Adcock (R)
33	Ike Irish (3)	Kentucky (3/22)	0	1	11	Hentschel (L)
34	Ike Irish (4)	vs. South Alabama (3/25)	1	0	1	Smith (R)
35	Cooper McMurray (7)	vs. South Alabama (3/25)	0	0	1	Smith (R)
36	Cade Belyeu (4)	vs. South Alabama (3/25)	1	0	2	Smith (R)
37	lke Irish (5)	vs. South Alabama (3/25)	0	0	7	Cooksey (R)
38	Bristol Carter (2)	at Georgia (3/29 - Game 1)	0	1	3	Curley (R)
39	Chase Fralick (2)	at Georgia (3/29 - Game 1)	2	1	6	McLoughlin (R)
40	lke Irish (6)	at Georgia (3/29 - Game 1)	0	2	7	Quinn (R)
41	lke Irish (7)	at Georgia (3/29 - Game 2)	0	1	1	Finley (R)
42	Chase Fralick (3)	at Georgia (3/29 - Game 2)	0	0	2	Finley (R)
43	Bub Terrell (4)	at Georgia (3/29 - Game 2)	1	1	10	Radtke (R)
44	Chris Rembert (4)	Alabama (4/5 - Game 1)	0	0	7	Blackwood (R)
45	Eric Guevara (2)	Alabama (4/5 - Game 2)	0	2	6	Finateri (R)
43	2.10 00010.0 (2)	,	o	-		·dtcii (it)

AUBURN CAREER HOME RUN BREAKDOWN										
	1R	2R	3R	GS	Career	Home	Road	Last		
Belyeu	6	3	2	1	12	7	5	3/25/25		
Carter	1	1			2	1	1	3/29/25		
Edwards	1				1	1		2/23/25		
Fabian	5	2	2		9	8	1	3/9/25		
Fralick	2		1		3	1	2	3/29/25		
Guevara	4				4	3	1	4/5/25		
Irish	19	6	1	1	27	14	13	3/29/25		
McMurray	14	11	7	3	35	22	13	3/25/25		
Rembert	2	1	1		4	3	1	4/5/25		
Snow	3	1			4	2	2	3/18/25		
Steele	1	1		1	3	2	1	3/21/25		
Terrell	1	2	1		4	3	1	3/29/25		

AUBU	AUBURN HITTING STREAKS									
	Current	'25	Career							
Cade Belyeu	-	5	8							
<b>Bristol Carter</b>	6	6	7							
Cole Edwards	-	1	1							
Deric Fabian	-	8	8							
Chase Fralick	-	10	10							
Eric Guevara	9	9	9							
lke Irish	3	8	16							
A. Klepsch	-	1	1							
C. McMurray	1	10	10							
Chris Rembert	t 5	7	7							
Eric Snow	-	9	11							
Lucas Steele	1	9	10							
Cale Stricklin	-	-	2							
Bub Terrell	2	3	3							

AUBURN REACHED BASE STREAKS										
	Current	'25	Career							
Cade Belyeu	9	16	21							
<b>Bristol Carter</b>	7	7	7							
Cole Edwards	-	2	2							
Deric Fabian	-	19	19							
Chase Fralick	-	10	10							
Eric Guevara	9	9	9							
lke Irish	17	17	25							
Jett Johnston	1	1	1							
A. Klepsch	-	1	1							
C. McMurray	6	23	28							
Chris Rembert	7	19	19							
Eric Snow	3	16	16							
Lucas Steele	3	16	16							
Cale Stricklin	1	1	4							
Bub Terrell	2	7	7							

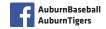
BUNT HITS
Player No.
Cade Belyeu2
Bristol Carter2
Chase Fralick1
Cooper McMurray1
TOTAL 6
CAC DIINTS

	SAC BUNTS
Player	No.
Bristol Carter	3
Deric Fabian	
Cade Belyeu	1
Chase Fralick	1
Eric Guevara	1
Chris Rembert	1
TOTAL	10

	SAC FLIES
Player	
Bristol Carter	
Deric Fabian	2
Chase Fralick	2
Cooper McMurray	2
Eric Snow	2
Lucas Steele	2
Bub Terrell	
Cade Belyeu	1
lke Irish	1
TOTAL	17
OUTFIEI	LD ASSISTS

Plaver	No.
Cade Belyeu	2
Bristol Carter	2
TOTAL	4

	PINCH HITS
Plave	er No.
N/A.	N/A
TOTA	·L







									@AUE	BURNBASE	BALL 💍
			AUBUR	N 2025 GA	ME-BY-GA	ME STARTI	NG LINEU	PS			
DATE	OPP	1	2	3	4	5	6	7	8	9	SP
2/14	Holy Cross	Carter	Irish	Steele	McMurray	Guevara	Belyeu	Fabian	Terrell	Snow	Fisher
2/15	Holy Cross	Carter	Irish	Steele	McMurray	Guevara	Belyeu	Fabian	Snow	Klepsch	Dutton
2/16	Holy Cross	Carter	Belyeu	Guevara	Irish	McMurray	Fabian	Steele	Rembert	Fralick	Chatterton
2/18	Troy	Carter	Belyeu	Irish	McMurray	Steele	Fabian	Fralick	Snow	Guevara	Myers
2/19	North Alabama	Carter	Belyeu	Irish	McMurray	Fabian	Fralick	Snow	Terrell	Rembert	Alvarez
2/21	Wright State	Snow	Belyeu	Irish	McMurray	Fabian	Terrell	Rembert	Fralick	Carter	Dutton
2/22	Wright State	Snow	Belyeu	Irish	McMurray	Fabian	Terrell	Steele	Rembert	Fralick	Petrovic
2/23	Wright State	Snow	Irish	McMurray	Fabian	Terrell	Edwards	Rembert	Fralick	Carter	Chatterton
2/25	Samford	Snow	Belyeu	Irish	McMurray	Fabian	Terrell	Fralick	Steele	Rembert	Alvarez
2/28	vs. Ohio State^	Snow	Belyeu	Irish	McMurray	Fabian	Terrell	Rembert	Fralick	Carter	Dutton
3/1	vs. Oregon State^	Snow	Belyeu	Irish	McMurray	Fabian	Terrell	Rembert	Fralick	Carter	Fisher
3/2	vs. Baylor^	Snow	Belyeu	Irish	McMurray	Fabian	Terrell	Rembert	Fralick	Carter	Chatterton
3/5	at UAB	Snow	Belyeu	Irish	McMurray	Rembert	Terrell	Fabian	Fralick	Steele	Alvarez
3/7	Old Dominion	Snow	McMurray	Irish	Fabian	Belyeu	Rembert	Fralick	Klepsch	Carter	Dutton
3/8	Old Dominion	Snow	McMurray	Fabian	Belyeu	Fralick	Rembert	Irish	Johnston	Edwards	Fisher
3/9	Old Dominion	Snow	McMurray	Fabian	Belyeu	Fralick	Rembert	Steele	Terrell	Carter	Chatterton
3/11	vs. UT Martin	Snow	McMurray	Fabian	Belyeu	Fralick	Rembert	Terrell	Steele	Guevara	Petrovic
3/14	Vanderbilt*	Snow	McMurray .	Fabian	Belyeu	Fralick	Rembert	Terrell	Guevara	Carter	Dutton
3/15	Vanderbilt*	Snow	McMurray	Fabian	Belveu	Fralick	Rembert	Terrell	Steele	Carter	Fisher
3/16	Vanderbilt*	Snow	McMurray	Terrell	Fralick	Rembert	Steele	Fabian	Belyeu	Guevara	Chatterton
3/18	Alabama State	Snow	McMurray	Terrell	Fralick	Rembert	Steele	Fabian	Belyeu	Guevara	Petrovic
3/21	at Kentucky*	Snow	McMurray	Terrell	Fralick	Irish	Steele	Fabian	Belveu	Guevara	Dutton
3/22	at Kentucky*	Snow	McMurray	Terrell	Fralick	Irish	Steele	Rembert	Belyeu	Fabian	Fisher
3/23	at Kentucky*	Snow	lrish	Steele	McMurray	Belyeu	Rembert	Terrell	Fabian	Stricklin	Chatterton
3/25	vs. South Alabama	Snow	Irish	McMurray	Steele	Rembert	Fralick	Fabian	Belyeu	Carter	Petrovic
3/28	at Georgia*	Snow	Irish	McMurray	Steele	Belyeu	Rembert	Fralick	Terrell	Fabian	Dutton
3/29	at Georgia*	Belyeu	Snow	Irish	Steele	McMurray	Fabian	Fralick	Klepsch	Carter	Fisher
3/30	at Georgia*	Carter	Irish	Steele	McMurray	Snow	Fralick	Rembert	Terrell	Fabian	Chatterton
4/1	UAB	Carter	Irish	Steele	McMurray	Rembert	Fralick	Snow	Terrell	Fabian	Petrovic
4/4	Alabama*	Snow	Rembert	Irish	McMurray	Terrell	Steele	Carter	Fralick	Fabian	Dutton
4/5	Alabama*	Snow	Rembert	Irish	McMurray	Terrell	Steele	Carter	Fralick	Fabian	Fisher
4/6	Alabama*	Snow	Rembert	Irish	McMurray	Terrell	Steel	Carter	Fralick	Fabian	Alvarez
4/8	at Georgia Tech	Show	Kembert	111311	reicielatiay	renen	51001	curter	Trunck	i abian	Alvaicz
4/11	LSU*										
4/12	LSU*										
4/13	LSU*										
4/15	at Jacksonville State										
4/15 4/17	at Texas*										
4/17	at Texas*										
4/19	at Texas*										

<sup>4/19</sup> at Texas<sup>3</sup>





<sup>4/22</sup> Georgia Tech

<sup>4/25</sup> Mississippi State\*

<sup>4/26</sup> Mississippi State\* 4/27 Mississippi State\*

<sup>4/29</sup> vs. Samford

<sup>5/2</sup> at Tennessee\*

<sup>5/3</sup> at Tennessee\*

<sup>5/4</sup> at Tennessee\*

<sup>5/8</sup> South Carolina\* 5/9 South Carolina\*

<sup>5/10</sup> South Carolina\*

<sup>5/13</sup> Jacksonville State 5/15 at Ole Miss\*

<sup>5/16</sup> at Ole Miss\*

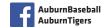
<sup>5/17</sup> at Ole Miss\*

<sup>^ -</sup> Amegy Bank College Baseball Series presented by Kubota

<sup>\* -</sup> SEC Game

			AU	IBURN 202	5 GAME-B	Y-GAME ST	ARTERS				
DATE	OPP	SP	С	1B	2B	3B	SS	LF	CF	RF	DH
/14	Holy Cross	Fisher	Irish	McMurray	Snow	Guevara	Fabian	Carter	Belyeu	Terrell	Steele
/15	Holy Cross	Dutton	Irish	McMurray	Fabian	Guevara	Snow	Belyeu	Carter	Klepsch	Steele
/16	Holy Cross	Chatterton	Fralick	McMurray	Rembert	Guevara	Fabian	Carter	Belyeu	Irish	Steele
/18	Troy	Myers	Steele	McMurray	Snow	Fralick	Fabian	Carter	Belyeu	Irish	Guevar
/19	North Alabama	Alvarez	Fralick	McMurray	Rembert	Snow	Fabian	Belyeu	Carter	Irish	Terrel
/21	Wright State	Dutton	Fralick	McMurray	Rembert	Snow	Fabian	Carter	Belyeu	Terrell	Irish
/22	Wright State	Petrovic	Fralick	McMurray	Rembert	Snow	Fabian	Terrell	Belyeu	Irish	Steele
/23	Wright State	Chatterton	Irish	McMurray	Rembert	Snow	Fabian	Terrell	Carter	Edwards	Fralic
/25	Samford	Alvarez	Fralick	McMurray	Rembert	Snow	Fabian	Terrell	Belyeu	Irish	Steele
/28	vs. Ohio State^	Dutton	Irish	McMurray	Rembert	Snow	Fabian	Carter	Belyeu	Terrell	Fralic
/1	vs. Oregon State <sup>^</sup>	Fisher	Irish	McMurray	Rembert	Snow	Fabian	Belyeu	Carter	Terrell	Fralic
/2	vs. Baylor^	Chatterton	Irish	McMurray	Rembert	Snow	Fabian	Carter	Belyeu	Terrell	Fralic
/5	at UAB	Alvarez	Fralick	McMurray	Rembert	Snow	Fabian	Terrell	Belyeu	Irish	Steele
/7	Old Dominion	Dutton	Irish	McMurray	Rembert	Snow	Fabian	Belyeu	Carter	Klepsch	Fralicl
/8	Old Dominion	Fisher	Irish	McMurray	Rembert	Snow	Fabian	Johnston	Belyeu	Edwards	Fralic
/9	Old Dominion	Chatterton	Fralick	McMurray	Rembert	Snow	Fabian	Carter	Belyeu	Terrell	Steel
/11	vs. UT Martin	Petrovic	Fralick	McMurray	Snow	Guevara	Fabian	Terrell	Belyeu	Rembert	Steel
/14	Vanderbilt*	Dutton	Fralick	McMurray	Snow	Guevara	Fabian	Belyeu	Carter	Terrell	Rembe
/15	Vanderbilt*	Fisher	Fralick	McMurray	Rembert	Snow	Fabian	Belyeu	Carter	Terrell	Steel
/16	Vanderbilt*	Chatterton	Fralick	McMurray	Snow	Guevara	Fabian	Terrell	Belyeu	Rembert	Steel
/18	Alabama State	Petrovic	Fralick	McMurray	Snow	Guevara	Fabian	Terrell	Belyeu	Rembert	Steel
/21	at Kentucky*	Dutton	Fralick	McMurray	Snow	Guevara	Fabian	Terrell	Belyeu	Irish	Steele
/22	at Kentucky*	Fisher	Fralick	McMurray	Rembert	Snow	Fabian	Terrell	Belyeu	Irish	Steele
/23	at Kentucky*	Chatterton	Stricklin	McMurray	Rembert	Snow	Fabian	Terrell	Belyeu	Irish	Steel
/25	vs. South Alabama	Petrovic	Fralick	McMurray	Rembert	Snow	Fabian	Carter	Belyeu	Irish	Steele
/28	at Georgia*	Dutton	Fralick	McMurray	Rembert	Snow	Fabian	Terrell	Belyeu	Irish	Steele
/29	at Georgia*	Fisher	Steele	McMurray	Klepsch	Snow	Fabian	Carter	Belyeu	Irish	Fralic
/30	at Georgia*	Chatterton	Fralick	McMurray	Rembert	Snow	Fabian	Terrell	Carter	Irish	Steele
/1	UAB	Petrovic	Fralick	McMurray	Rembert	Snow	Fabian	Terrell	Carter	Irish	Steel
/4	Alabama*	Dutton	Fralick	McMurray	Rembert	Snow	Fabian	Terrell	Carter	Irish	Steele
/5	Alabama*	Fisher	Fralick	McMurray	Rembert	Snow	Fabian	Terrell	Carter	Irish	Steele
/6	Alabama*	Alvarez	Fralick	McMurray	Rembert	Snow	Fabian	Terrell	Carter	Irish	Steel
/8	at Georgia Tech										
/11	LSU*										
/12	LSU*										
/13	LSU*										
/15	at Jacksonville State										
/17	at Texas*										
/18	at Texas*										
./19	at Texas*										
/22	Georgia Tech										

<sup>4/22</sup> Georgia Tech





<sup>4/25</sup> Mississippi State\*

<sup>4/26</sup> Mississippi State\*

<sup>4/27</sup> Mississippi State\*

<sup>4/29</sup> vs. Samford 5/2 at Tennessee\*

<sup>5/3</sup> at Tennessee\*

<sup>5/4</sup> at Tennessee\*

<sup>5/8</sup> South Carolina\*

<sup>5/9</sup> South Carolina\*

<sup>5/10</sup> South Carolina\*

<sup>5/13</sup> Jacksonville State 5/15 at Ole Miss\*

<sup>5/16</sup> at Ole Miss\*

<sup>5/17</sup> at Ole Miss\*

<sup>^ -</sup> Amegy Bank College Baseball Series presented by Kubota

<sup>\* -</sup> SEC Game



# **OVERALL STATS**



# 2025 Auburn Baseball Overall Statistics for Auburn (as of Apr 05, 2025) (All games Sorted by Batting avg)



Record: 22-10 Home: 15-5 Away: 2-5 Neutral: 5-0 SEC: 6-6

Player	avg	gp-gs	ab	r	h	2b	3b	hr	rbi	tb	slg%	bb	hp	so	gdp	ob%	sf	sh	sb-att	ро	а	е	fld%
44 Fralick, Chase	.357	30-29	115	18	41	8	0	3	27	58	.504	8	2	21	5	.402	2	1	0-0	190	13	4	.981
18 Irish, Ike	.347	26-26	101	25	35	6	1	7	25	64	.634	15	5	18	1	.451	1	0	4-4	111	8	1	.992
26 McMurray, Cooper	.345	32-32	119	28	41	8	0	7	27	70	.588	25	3	32	1	.463	2	0	0-0	240	14	0	1.000
2 Rembert, Chris	.315	28-27	92	20	29	7	0	4	20	48	.522	22	4	13	1	.466	0	1	4-5	37	49	3	.966
1 Snow, Eric	.310	32-31	126	35	39	9	0	4	21	60	.476	15	7	11	2	.407	2	0	1-2	21	45	6	.917
14 Belyeu, Cade	.303	27-26	89	26	27	4	1	4	16	45	.506	16	14	22	0	.475	1	1	11-13	60	2	1	.984
19 Terrell, Bub	.294	30-25	102	19	30	4	0	4	20	46	.451	13	2	16	1	.378	2	0	3-5	34	0	0	1.000
7 Fabian, Deric	.283	32-32	113	25	32	3	1	4	27	49	.434	17	5	23	3	.394	2	3	7-7	42	84	2	.984
5 Carter, Bristol	.280	29-21	75	16	21	4	0	2	10	31	.413	8	3	8	2	.360	3	3	9-11	38	2	0	1.000
10 Steele, Lucas	.256	24-23	78	14	20	5	0	3	22	34	.436	15	6	20	2	.406	2	0	2-2	23	1	1	.960
8 Guevara, Eric	.294	11-9	34	9	10	6	0	2	6	22	.647	1	0	7	1	.314	0	1	0-1	5	16	1	.955
16 Edwards, Cole	.182	11-2	11	5	2	0	0	1	1	5	.455	0	1	5	1	.250	0	0	0-0	1	0	0	1.000
12 Klepsch, Addison	.100	7-3	10	2	1	0	0	0	0	1	.100	0	0	0	0	.100	0	0	0-0	4	2	0	1.000
6 Stricklin, Cale	.000	6-1	4	0	0	0	0	0	0	0	.000	1	1	0	0	.333	0	0	0-0	16	2	0	1.000
9 Johnston, Jett	.000	1-1	2	1	0	0	0	0	0	0	.000	1	0	2	0	.333	0	0	0-0	0	0	1	.000
Totals	.306	32	1071	243	328	64	3	45	222	533	.498	157	53	198	20	.414	17	10	41-50	836	268	22	.980
Opponents	.237	32	1024	157	243	43	5	27	147	377	.368	111	34	311	20	.328	14	7	17-28	795	282	36	.968

LOB - Team (270), Opp (199). DPs turned - Team (27), Opp (26). CI - Team (2), Fralick, C. 2. IBB - Team (3), Irish, I. 1, Carter, B. 1, Belyeu, C. 1. Picked off - Terrell, B. 1, Irish, I. 1, Snow, E. 1, Rembert, C. 1, Belyeu, C. 1.

# (All games Sorted by Earned run avg)

Player	era	w-l	app gs	cg	sho	sv	ip	h	r	er	bb	so	2b	3b	hr	b/avg	wp	hp	bk s	sfa s	sha
17 Dutton, Samuel	2.66	4-2	8 8	1	1/2	0	44.0	42	15	13	10	51	5	1	4	.258	0	3	1	3	0
24 Myers, Carson	3.24	0-1	11 1	0	0/0	3	25.0	22	10	9	4	30	5	0	2	.237	3	1	0	3	0
40 Tilly, Cam	3.57	2-1	9 0	0	0/0	0	22.2	12	10	9	10	31	2	1	2	.156	4	5	0	0	1
27 Chatterton, Christian	6.66	2-1	7 7	0	0/0	0	24.1	24	19	18	13	25	6	1	5	.273	3	6	0	3	1
21 Alvarez, Andreas	7.50	1-0	8 4	0	0/0	0	24.0	28	22	20	10	21	4	0	2	.295	4	3	0	0	0
13 Schorr, Ben	0.00	0-0	2 0	0	0/0	0	2.2	3	0	0	0	3	1	1	0	.300	0	0	0	0	1
42 Chancellor, Abe	0.00	0-0	1 0	0	0/0	0	1.0	0	0	0	2	1	0	0	0	.000	0	0	0	0	0
23 Carlson, Parker	3.50	3-1	10 0	0	0/0	1	18.0	12	7	7	3	19	0	0	3	.190	1	0	0	0	1
32 Graves, Griffin	3.60	2-1	6 0	0	0/0	0	10.0	6	4	4	3	10	1	0	0	.176	0	0	1	0	0
9 Johnston, Jett	3.86	4-0	8 0	0	0/0	1	9.1	4	4	4	5	10	0	0	2	.125	1	1	0	0	0
28 Hetzler, Ryan	3.95	0-0	10 0	0	0/2	3	13.2	7	7	6	2	13	3	0	0	.149	1	1	0	1	0
43 Petrovic, Alex	4.34	1-0	7 5	0	0/0	0	18.2	13	10	9	4	25	2	0	2	.197	2	1	0	1	1
3 Fisher, Cade	4.43	0-0	7 7	0	0/0	0	20.1	14	10	10	17	25	3	0	2	.206	4	7	0	0	2
36 Sanders, Jackson	5.14	1-1	11 0	0	0/0	0	14.0	15	8	8	10	7	2	1	1	.283	0	1	0	0	0
41 Armstrong, John	6.75	1-1	9 0	0	0/1	0	9.1	17	9	7	1	12	2	0	1	.378	2	1	0	1	0
22 Murphy, Hayden	6.75	0-1	8 0	0	0/0	0	6.2	9	7	5	5	8	4	0	0	.321	0	1	0	1	0
20 Watts, Dylan	7.53	1-0	10 0	0	0/0	0	14.1	14	12	12	9	18	3	0	1	.250	1	3	1	1	0
46 Roberts, Saxon	27.00	0-0	1 0	0	0/0	0	0.2	1	3	2	3	2	0	0	0	.333	0	0	0	0	0
Totals	4.62	22-10	32 32	1	3/2	8	278.2	243	157	143	111	311	43	5	27	.237	26	34	3	14	7
Opponents	7.64	10-22	32 32	0	1/1	8	265.0	328	243	225	157	198	64	3	45	.306	28	53	4	17	10

PB - Team (4), Fralick, C. 2, Stricklin, C 1, Irish, I. 1, Opp (4). Pickoffs - Team (3), Irish, I. 1, Watts, D. 1, Alvarez, A. 1, Opp (5). SBA/ATT - Fralick, C. (12-14), Irish, I. (1-7), Dutton, S. (4-6), Tilly, C. (2-4), Carlson, P. (2-3), Chatterton, C (0-3), Steele, L. (2-3), Alvarez, A. (1-3), Stricklin, C (2-3), Johnston, J. (2-2), Myers, C. (2-2), Petrovic, A. (1-1), Sanders, J. (1-1), Watts, D. (1-1), Graves, G. (0-1), Fisher, C. (1-1).







# **NON-CONFERENCE STATS**



# 2025 Auburn Baseball Overall Statistics for Auburn (as of Apr 06, 2025) (Non-SEC games only Sorted by Batting avg)



Record: 16-4 Home: 11-3 Away: 0-1 Neutral: 5-0 SEC: 0-0

Player	avg	gp-gs	ab	r	h	2b	3b	hr	rbi	tb	slg%	bb	hp	so	gdp	ob%	sf	sh	sb-att	ро	а	e f	fld%
26 McMurray, Cooper	.442	20-20	77	23	34	8	0	7	25	63	.818	16	1	13	0	.537	1	0	0-0	151	10	0	1.000
1 Snow, Eric	.378	20-19	82	29	31	6	0	4	17	49	.598	8	3	6	2	.442	2	0	0-1	15	35	5	.909
14 Belyeu, Cade	.371	18-18	62	22	23	3	0	3	12	35	.565	11	12	15	0	.535	1	1	10-12	37	0	1	.974
44 Fralick, Chase	.361	19-18	72	10	26	4	0	1	17	33	.458	5	1	12	3	.410	0	1	0-0	100	12	2	.982
7 Fabian, Deric	.342	20-20	73	22	25	2	1	4	21	41	.562	13	4	11	3	.462	1	0	7-7	24	50	1	.987
2 Rembert, Chris	.304	18-17	56	12	17	5	0	3	15	31	.554	14	3	10	0	.466	0	1	2-3	26	34	3	.952
18 Irish, Ike	.302	17-17	63	16	19	2	1	3	18	32	.508	13	3	12	1	.438	1	0	2-2	93	8	1	.990
19 Terrell, Bub	.293	18-14	58	12	17	2	0	3	11	28	.483	10	2	10	1	.414	0	0	2-2	13	0	0	1.000
5 Carter, Bristol	.235	19-14	51	9	12	2	0	1	6	17	.333	6	2	5	1	.328	2	2	5-7	24	1	0	1.000
10 Steele, Lucas	.225	13-12	40	8	9	2	0	1	12	14	.350	10	2	10	1	.396	1	0	0-0	14	1	0	1.000
8 Guevara, Eric	.300	6-6	20	5	6	5	0	0	2	11	.550	1	0	4	0	.333	0	1	0-1	3	7	0	1.000
16 Edwards, Cole	.286	4-2	7	2	2	0	0	1	1	5	.714	0	1	3	1	.375	0	0	0-0	0	0	0	.000
12 Klepsch, Addison	.200	4-2	5	1	1	0	0	0	0	1	.200	0	0	0	0	.200	0	0	0-0	2	0	0	1.000
6 Stricklin, Cale	.000	3-0	2	0	0	0	0	0	0	0	.000	0	1	0	0	.333	0	0	0-0	8	0	0	1.000
9 Johnston, Jett	.000	1-1	2	1	0	0	0	0	0	0	.000	1	0	2	0	.333	0	0	0-0	0	0	0	.000
Totals	.331	20	670	172	222	41	2	31	157	360	.537	108	35	113	13	.444	9	6	28-35	521	177	15	.979
Opponents	.229	20	625	86	143	26	3	14	81	217	.347	72	14	206	17	.318	9	4	6-15	480	158	25	.962

LOB - Team (176), Opp (117). DPs turned - Team (21), Opp (16). IBB - Team (3), Belyeu, C. 1, Carter, B. 1, Irish, I. 1. Picked off - Snow, E. 1.

# (Non-SEC games only Sorted by Earned run avg)

Player	era	w-l	app gs	cg	sho	sv	ip	h	r	er	bb	so	2b	3b	hr	b/avg	wp	hp	bk s	sfa s	<u>sha</u>
17 Dutton, Samuel	1.31	2-1	4 4	0	0/2	0	20.2	22	5	3	5	28	2	1	1	.286	0	1	0	2	0
27 Chatterton, Christian	2.66	2-0	4 4	0	0/0	0	20.1	15	7	6	6	23	5	0	2	.217	2	4	0	1	1
43 Petrovic, Alex	4.34	1-0	7 5	0	0/0	0	18.2	13	10	9	4	25	2	0	2	.197	2	1	0	1	1
24 Myers, Carson	4.61	0-0	6 1	0	0/0	3	13.2	15	8	7	3	11	4	0	1	.283	1	1	0	2	0
21 Alvarez, Andreas	5.93	0-0	4 3	0	0/0	0	13.2	16	11	9	6	15	2	0	1	.308	2	1	0	0	0
9 Johnston, Jett	0.00	4-0	6 0	0	0/0	1	9.0	2	0	0	5	9	0	0	0	.071	0	0	0	0	0
28 Hetzler, Ryan	0.00	0-0	5 0	0	0/2	0	5.0	1	1	0	0	5	1	0	0	.063	0	0	0	1	0
13 Schorr, Ben	0.00	0-0	2 0	0	0/0	0	2.2	3	0	0	0	3	1	1	0	.300	0	0	0	0	1
42 Chancellor, Abe	0.00	0-0	1 0	0	0/0	0	1.0	0	0	0	2	1	0	0	0	.000	0	0	0	0	0
41 Armstrong, John	2.70	1-0	6 0	0	0/1	0	6.2	5	2	2	1	6	1	0	0	.200	1	1	0	1	0
40 Tilly, Cam	3.55	2-0	5 0	0	0/0	0	12.2	6	5	5	6	19	1	0	2	.150	2	3	0	0	1
23 Carlson, Parker	3.65	1-1	6 0	0	0/0	1	12.1	6	5	5	3	17	0	0	2	.143	1	0	0	0	0
32 Graves, Griffin	4.76	1-1	4 0	0	0/0	0	5.2	2	3	3	2	5	0	0	0	.111	0	0	1	0	0
3 Fisher, Cade	5.14	0-0	3 3	0	0/0	0	7.0	5	4	4	7	12	0	0	1	.217	1	2	0	0	0
36 Sanders, Jackson	5.68	1-1	9 0	0	0/0	0	12.2	15	8	8	9	7	2	1	1	.300	0	0	0	0	0
22 Murphy, Hayden	6.75	0-0	5 0	0	0/0	0	4.0	6	4	3	3	5	3	0	0	.353	0	0	0	1	0
20 Watts, Dylan	12.27	1-0	6 0	0	0/0	0	7.1	10	10	10	7	13	2	0	1	.303	1	0	1	0	0
46 Roberts, Saxon	27.00	0-0	1 0	0	0/0	0	0.2	1	3	2	3	2	0	0	0	.333	0	0	0	0	0
Totals	3.94	16-4	20 20	0	2/2	5	173.2	143	86	76	72	206	26	3	14	.229	13	14	2	9	4
Opponents	8.89	4-16	20 20	0	0/0	3	160.0	222	172	158	108	113	41	2	31	.331	18	35	4	9	6

PB - Team (3), Irish, I. 1, Stricklin, C 1, Fralick, C. 1, Opp (3). Pickoffs - Team (2), Irish, I. 1, Alvarez, A. 1, Opp (1). SBA/ATT - Irish, I. (1-7), Fralick, C. (4-6), Alvarez, A. (1-3), Chatterton, C (0-3), Tilly, C. (0-2), Dutton, S. (0-2), Johnston, J. (1-1), Fisher, C. (1-1), Myers, C. (1-1), Petrovic, A. (1-1), Sanders, J. (1-1), Steele, L. (0-1), Stricklin, C (1-1).



# **GAME SUMMARY**



# 2025 Auburn Baseball Games Summary for Auburn (as of Apr 06, 2025) (All games)



Score by innings	1	2	3	4	5	6	7	8	9	EX	Total
Auburn	33	41	31	24	28	40	17	20	6	3	243
Opponents	18	20	13	23	18	20	17	9	14	5	157

Record when			
Overall Conference	22-10 6-6	After 6 leading trailing	19-2 1-7
Non-Conference	16-4	tied	2-1
Home games	15-5	After 7 leading	15-1
Away games	2-5	trailing	2-8
Neutral site	5-0	tied	1-1
Day games	10-7 12-3	After 8 leading	16-1 1-8
Night games vs Left starter	9-5	trailing tied	1-0
vs Right starter	13-5	tied	1-1
1-Run games	-5-2	Hit 0 home runs	3-4
2-Run games	1-4	1 home run	11-3
5+Run games	10-1	2+ home runs	8-3
Extra innings	1-1		
Shutouts	3-1	Opponent 0 home runs	8-4
Scoring 0.2 runs	0-4	1 home run 2+ HRs	11-4 3-2
Scoring 0-2 runs 3-5 runs	1-2	2+ 11KS	3-2
6-9 runs	12-4	Made 0 errors	14-5
10+ runs	9-0	1 error	5-3
		2+ errors	3-2
Opponent 0-2 runs	8-0		_
3-5 runs	6-3	Opp. made 0 errors	4-5
6-9 runs 10+ runs	8-5 0-2	1 error 2+ errors	11-4 7-1
10+ Tulis	0-2	2+ errors	/-1
Scored in 1st inning	11-5	Out-hit opponent	18-2
Opp. scored in 1st	5-3	Out-hit by opponent	3-7
Scores first	13-7	Hits are tied	1-1
Opp. scores first	9-3		

# **Record when team scores:**

Runs W-L								
Record	d when	oppor	nent sc	ores:				

# Runs W-I

VV -∟	3-0	3-0	2-0	1-0	3-3	2-0	3-3	3-0	1-1	1
Record	d when	leadir	g afte	r:						
Inn.	1	2	3	4	5	6	7	8		
W-L	10-3	13-3	17-5	18-4	17-2	19-2	15-1	16-1		

# Record when trailing after:

	4 MIICII		ig aite					
Inn.	1	2	3	4	5	6	7	8
W-L	4-3	4-3	4-4	4-4	4-7	1-7	2-8	1-8

# Record when tied after:

Inn.	1	2	3	4	5	6	7	8
W-L	8-4	5-4	1-1	0-2	1-1	2-1	1-1	1-1

Current winning streak: 1 Longest winning streak: 10 Longest losing streak: 4

Home attendance : 98998 ( 20 dates avg = 4949 ) Away attendance : 37115 ( 12 dates avg = 3092 ) Total attendance: 136113 ( 32 dates avg = 4253 )







# **TV/RADIO ROSTER**



1 ERIC SNOW



2 CHRIS REMBERT



3 CADE FISHER



4 ANDREW DUTTON



5 BRISTOL CARTER



6 CALE STRICKLIN



7 DERIC FABIAN



8 ERIC GUEVARA



9 JETT JOHNSTON



**10** LUCAS STEELE



12 ADDISON KLEPSCH



13 BEN SCHORR



14 CADE BELYEU



16 COLE EDWARDS



17 SAMUEL DUTTON



18 IKE IRISH



19 BUB TERRELL



20 DYLAN WATTS



21 ANDREAS ALVAREZ



22 HAYDEN MURPHY



23 PARKER CARLSON



24 CARSON MYERS



25 CONNOR GATWOOD



26 COOPER McMURRAY



27 CHRISTIAN CHATTERTON



28 RYAN HETZLER



**32** GRIFFIN GRAVES



33 MASON KOCH



**36** JACKSON SANDERS



37 TREVOR BOOTON



**38** CONNER McBRIDE



**40** CAM TILLY



41 JOHN ARMSTRONG



**42** ABE CHANCELLOR



43 ALEX PETROVIC



**44** CHASE FRALICK



46 SAXON ROBERTS



48 CLINTON HARRIS



50 BRANDON McCRAINE



**52** TANNER WALDROP



**35** KARL NONEMAKER





@AuburnBaseball

