

2025 AUBURN BASEBALL

AUBURN ATHLETICS COMMUNICATIONS: 392 SOUTH DONAHUE DRIVE || AUBURN, AL 36849 || AUBURNTIGERS.COM || @AUBURN_BASEBALL

20	25 SCH	EDULE	
Dav	Date	Opponent	Time/Result
FRI	FEB. 14	HOLY CROSS	W, 4-1
SAT	FEB. 15	HOLY CROSS	L, 2-4
SUN	FEB. 16	HOLY CROSS	W. 14-6
TUE	FEB. 18	#24 TROY	W, 7-6
WED	FEB. 19	NORTH ALABAMA	W, 6-2
FRI	FEB. 21	WRIGHT STATE	W, 11-0 (7)
SAT	FEB. 22	WRIGHT STATE	W, 11-1 (7)
SUN	FEB. 23	WRIGHT STATE	W, 9-4
TUE	FEB. 25	SAMFORD	W, 15-8
Fri	Feb. 28	vs. Ohio State^	W, 13-0 (7)
Sat	Mar. 1	vs. #8 Oregon State^	W, 8-7
Sun	Mar. 2	vs. Baylor^	W, 7-4
Wed	Mar. 5	at UAB	L, 5-6
FRI	MAR. 7	OLD DOMINION	W, 10-4
SAT	MAR. 8	OLD DOMINION	L, 9-11
SUN	MAR. 9	OLD DOMINION	W, 7-3
Tue	Mar. 11	vs. UT Martin	W, 6-1
FRI	MAR. 14	#13 VANDERBILT*	W, 6-2
SAT	MAR. 15	#13 VANDERBILT*	L, 6-8
SUN	MAR. 16	#13 VANDERBILT*	W, 7-6
TUE	MAR. 18	ALABAMA STATE	W, 13-9
Fri	Mar. 21	at #24 Kentucky*	W, 8-7
Sat	Mar. 22	at #24 Kentucky*	W, 8-7 (11)
Sun	Mar. 23	at #24 Kentucky*	L, 0-6
Tue	Mar. 25	vs. South Alabama	W, 13-5
Fri	Mar. 28	at #2 Georgia*	L, 1-4
Sat	Mar. 29	at #2 Georgia*	L, 7-11
Sat	Mar. 29	at #2 Georgia*	L, 6-9 (10)
TUE FRI	APR. 1 APR. 4	UAB #8 ALABAMA*	L, 2-4 W, 10-0 (7)
SAT	APR. 4 APR. 5	#8 ALABAMA*	L, 5-6
SUN	APR. 6	#8 ALABAMA*	W, 7-5
Tue	Apr. 8	at #15 Georgia Tech	W, 9-8
FRI	APR. 11	#3 LSU*	W, 8-4
SAT	APR. 12	#3 LSU*	W, 4-2
SUN	APR. 13	#3 LSU*	W, 3-2
Tue	Apr. 15	at Jacksonville State	W, 4-3
Thu	Apr. 17	at #1 Texas*	L, 2-3
Fri	Apr. 18	at #1 Texas*	L, 3-8
Sat	Apr. 19	at #1 Texas*	L, 2-14 (7)
TUE	APR. 22	#21 GEORGIA TECH	7 P.M.
FRI	APR. 25	MISSISSIPPI STATE*	6 P.M.
SAT	APR. 26	MISSISSIPPI STATE*	6 P.M.
SUN	APR. 27	MISSISSIPPI STATE*	2 P.M.
Tue	Apr. 29	at Samford	6 p.m.
Fri	May 2	at Tennessee*	5:30 p.m.
Sat	May 3	at Tennessee*	5 p.m.
Sun	May 4	at Tennessee*	12 p.m.
THU	MAY 8	SOUTH CAROLINA*	7 P.M.
FRI	May 9	SOUTH CAROLINA*	6 P.M.
SAT	May 10	SOUTH CAROLINA*	2:30 P.M.
TUE	May 13	JACKSONVILLE STATE	6 P.M.
Thu	May 15	at Ole Miss*	6:30 p.m.
Fri	May 16	at Ole Miss* at Ole Miss*	6:30 p.m.
Sat	May 17	at the Miss"	1:30 p.m.

Home games in **BOLD CAPS**

All home games at Plainsman Park | All times central

* SEC game | ^ Amegy Bank College Baseball Series



#11 AUBURN TIGERS (27-13, 9-9 SEC) Head Coach: Butch Thompson (Birmingham-Southern, 1992) Career Record: 349-247-1 (11th season) | Record at Auburn: 310-226-1 (10th season) #21 GEORGIA TECH YELLOW JACKETS (29-11, 14-7 ACC) Head Coach: Danny Hall (Miami (0H), 1977) Career Record: 1,440-785-1 (38th season) | Record at GT: 1,232-668-1 (32nd season)

» QUICK HITTERS

- Auburn is 18-4 in non-conference play this season, including 8-2 in midweek games.
- The Tigers are 18-5 at Plainsman Park, including 11-3 against non-conference teams.
- Auburn is outscoring non-conference opponents 120-63 in 14 home games.
- Tuesday's game marks Auburn's 20th game against a ranked opponent in the last 24 contests.
- The Tigers are 12-9 against ranked opponents this season, including 8-2 at home.
- Christian Chatterton makes his third straight midweek start Tuesday.
- He has turned in a 1.00 ERA with 10 strikeouts and one walk in his last two midweek starts and is 2-0 with a 2.15 ERA in six starts vs. non-conference teams.
- Ike Irish leads the team in average (.354), home runs (11) and RBI (36) and is hitting 23 points higher than any other SEC hitter in league play (.417).
- He homered four times in three games at Texas, including his third multi-homer game of the year.
- Auburn leads the all-time series against Georgia Tech, 126-113-6, and is 67-46-2 against the Yellow Jackets at Plainsman Park.
- The Tigers have won three straight and five of the last six matchups, including a 9-8 come-frombehind win at Georgia Tech on Apr. 8.

PITCHING MATCHUP AUBURN GEORGIA TECH TUE | FR RHP Christian Chatterton (2-1, 5.13) vs. SR RHP Jaylen Paden (4-0, 1.77) GAME INFO Date: Tuesday, Apr. 22, 2025 Team Leaders

Game Time: 7 p.m. CT
Site: Auburn, Ala. / Plainsman Park (7,189)
TV: SEC Network
Talent: Tom Hart (pxp), Gregg Olson (color)
Radio: Wings 94.3 FM | AuburnTigers.com
Talent: Andy Burcham, Jason Caldwell
Live Stats: StatBroadcast.com
Twitter Updates: @AuburnBaseball
Postgame Recap: AuburnTigers.com
Series History: Auburn leads, 126-113-6
Auburn: Auburn leads, 67-46-2
Atlanta: Auburn trails, 58-64-2
Neutral: Series tied, 1-1-2

Last Meeting: Auburn 9, Georgia Tech 8 (4/8/25) Streak: W3

Team Leaders	
Batting Average:	JR C/OF Ike Irish (.354)
Runs:	JR IF Eric Snow (38)
2B:	R-SR IF Cooper McMurray (11)
HR:	JR C/OF Ike Irish (11)
RBI:	JR C/OF Ike Irish (36)
Stolen Bases:	SO OF Bristol Carter (12-14)
GEORIGA TI	ECH 29-11, 14-7 ACC

Team LeadersBatting Average:SO IF Kent Schmidt (.415)Runs:JR IF Kyle Lodise (49)2B:SO 0F Drew Burress (19)HR:JR IF Kyle Lodise (13)RBI:SO 0F Drew Burress (46)Stolen Bases:JR 0F Parker Brosius (14-15)

POT	POTENTIAL STARTING LINEUP												
Pos.	#	Player	AVG	AB	R	Н	2B	3B	HR	RBI	SB-SBA	BB	
С	44	Chase Fralick	.333	141	19	47	9	0	3	30	0-0	13	
1B	26	Cooper McMurray	.331	148	30	49	11	0	8	35	0-0	28	
2B	1	Eric Snow	.284	155	38	44	10	0	5	23	1-2	15	
3B	8	Eric Guevara	.259	54	10	14	6	0	2	10	0-1	2	
SS	7	Deric Fabian	.259	139	28	36	4	1	4	28	8-8	19	
LF	19	Bub Terrell	.303	132	25	40	8	0	4	22	3-5	14	
CF	5	Bristol Carter	.265	98	19	26	5	0	2	10	12-14	12	
RF	18	Ike Irish	.354	130	35	46	8	2	11	36	4-4	19	
DH	2	Chris Rembert	.297	118	25	35	7	0	4	21	4-7	26	



AUBURN'S RECORD WHEN...

AUBURN'S RECURD WHEN		_
		Under
Overall	2025	Thompson
Overall SEC	27-13 9-9	310-226-1 113-144
Non-Conference	18-4	175-63-1
Postseason	0-0	22-21
Home	18-5	205-101-1
Away	4-8	69-99
Neutral	5-0	32-23
Current streak	L3	L3
Last 5 games	2-3	2-3
Last 10 games	6-4	6-4
Cituational		
Situational: AU scores first	17-9	196-82
Opp. scores first	10-4	114-144-1
AU scores 4+ runs	26-6	286-108-1
AU scores 3 runs or less	1-7	24-118
AU leads after 7 innings	23-1	255-20
8 innings	20-1	271-15
AU trails after 7 innings	3-11	25-169
8 innings	1-10	9-176
Game tied after 7 innings	1-1	25-31-1
8 innings	2-1	11-21-1
Extra Innings	1-1	14-23
1-run games	8-3	66-61
2-run games	2-4	12-26
3-run games	2-1	29-28
Games decided by 5+ runs	9-3	138-73
vs. LH Starter	10-7	96-73
vs. RH Starter	17-6	215-152-1
More hits than opponent	21-2	228-38
Fewer hits than opponent	5-10	53-174
Hits are tied	1-1	26-15-1
AU has 10+ hits Opp. has 10+ hits	<u>16-2</u> 7-7	<u>191-77-1</u> 76-143-1
Hit a home run	22-9	222-106-1
Opp. hits a home run	17-8	151-154-1
AU quality start	5-0	81-24
Opp. quality start	1-0	30-75
AU commits no errors	15-5	150-63
Opp. commits no error	8-8	94-112
By Day:		
Sunday	6-1	50-41-1
Monday	0-0	3-2
Tuesday	7-2	68-24
Wednesday	1-0	22-8
Thursday Friday	<u>0-1</u> 8-2	10-22
Saturday	<u>8-2</u> 5-7	79-52 74-74
Day Games (first pitch before 6 p.m.)	12-7	162-118-1
Night Games (first pitch after 6 p.m.)	15-6	147-108
Doubleheaders	1-3	33-25
		<u> </u>
By Month:		66.47
February	9-1	66-17-1
March	11-7	107-64
April	7-5	<u>70-76</u>
May	0-0 0-0	49-54 16-12
june	0-0	10-12
By Jersey:		
White	1-0	62-35
Blue	13-3	76-50
Orange	7-3	67-47
Gray	2-3	36-51
Pinstripes Cream Throwback	0-1	47-29-1
L roam Inrownack	3-3	18-14

UNIVERSITY INFORMATION

Location	Auburn, Ala.
Enrollment	31,526
Founded	October 1, 1856
Nickname	Tigers
Colors	Burnt Orange and Navy Blue
President	Dr. Christopher B. Roberts
Athletics Director	John Cohen
Conference	Southeastern (SEC West)
Stadium / Capacity	Samford Stadium-Hitchcock Field
	at Plainsman Park / 7,189
Ticket Office Phone	855-282-2010

BASEBALL COACHING / SUPPORT STAFF

Head Coach	Butch Thompson (B	irmingham-Southern, 1992)
Record at Auburn /	Seasons	310-226-1 (.578) / 10th
Career Coaching Rec	cord / Seasons	349-247-1 (.585) / 11th
Assistant Coach	Karl No	nemaker (Vanderbilt, 2002)
Assistant Coach		Gabe Gross (Auburn, 2012)
Pitching Coach	Everett	Teaford (Georgia Southern)
Dir. of Player Develop	ment Scott Foxhall (College of Charleston, 1994)
Director of Operations	Greg	Drye (Southern Miss, 1998)
Athletic Trainer	Anthony Sandersen	(South Dakota State, 2004)
Strength & Conditioni	ng Chris Joyner (Minne	esota State - Mankato, 2001)

PROGRAM HISTORY

Modern Era Program Record (sin	ice 1949)	2,137-1,462-5 (.594)
College World Series Appearance	es / Last	6 / 2022
College World Series Record		4-12 (.250)
NCAA Regional Appearances/ La	ast	24 / 2023
NCAA Regional Record		54-47 (.535)
NCAA Super Regional Appearance	ces / Last	4 / 2022
NCAA Super Regional Record		5-6 (.455)
Last Postseason Opponent	Arkansas / 2	2022 College World Series
Result		Lost, 11-1

POSTSEASON HISTORY

College World Series Appearances: 6 (1967, 1976, 1994, 1997, 2019, 2022)

Super Regional Appearances: 4 (1999, 2018, 2019, 2022)

NCAA Regional Appearances: 24 (1963, 1967, 1976, 1978, 1987, 1989, 1993-95, 1997-2003, 2005, 2010, 2015, 2017, 2018, 2019, 2022, 2023)

NCAA Regional Titles: 8 (1967, 1976, 1994, 1997, 1999, 2018, 2019, 2022)

MEDIA RELATIONS

Baseball Contact: George Nunnelley, Assoc. Director - Athletics Comm.

Cell: 502-609-9982

Email: gnunnelley@auburn.edu

Twitter: @gnunnelley

Senior Associate AD: Kirk Sampson







	2025 AUBURN BASEBALL ROSTER											
No.	Name	Pos.	CI.	В/Т	Ht.	Wt.	Exp.	Hometown (Previous School)				
1	Eric Snow	IF	Jr.	R/R	5-8	188	TR	Forsyth, Ga. (USF)				
2	Chris Rembert	IF/OF	Fr.	R/R	6-0	202	HS	Pensacola, Fla. (Pensacola Catholic)				
3	Cade Fisher	LHP	Jr.	L/L	6-3	202	TR	Dalton, Ga. (Florida)				
4	Andrew Dutton	IF	Gr.	L/R	5-8	178	TR	Southside, Ala. (Birmingham-Southern)				
5	Bristol Carter	OF	So.	R/R	5-11	195	TR	Oak Ridge, N.C. (ECU)				
6	Cale Stricklin	С	So.	R/R	5-10	202	1L	Watkinsville, Ga. (North Oconee)				
7	Deric Fabian	IF	Sr.	R/R	6-3	198	1L	Ocala, Fla. (Florida)				
8	Eric Guevara	IF	So.	R/R	5-11	200	1L	Parque Lefevre, Panama (Georgia Premier)				
9	Jett Johnston	UTL	So.	R/R	6-0	202	TR	Knoxville, Tenn. (Texas A&M)				
10	Lucas Steele	C/OF	Jr.	S/R	5-11	215	TR	Hoover, Ala. (Samford)				
12	Addison Klepsch	IF/OF	Fr.	R/R	5-10	185	HS	San Diego, Calif. (Del Norte)				
13	Ben Schorr	RHP	R-Sr.		6-1	203	2L	Columbus, Ga. (Columbus)				
14	Cade Belyeu	OF	So.	L/R	6-3	215	1L	Auburn, Ala. (Auburn)				
16	Cole Edwards	OF	So.	R/R	6-4	216	1L	Hoover, Ala. (Spain Park)				
17	Samuel Dutton	RHP	Sr.	R/R	5-11	199	TR	Southside, Ala. (LSU)				
18	lke Irish	C/OF	Jr.	L/R	6-2	201	2L	Hudsonville, Mich. (St. Mary's Prep)				
19	Bub Terrell	OF/IF	Fr.	L/L	6-3	224	HS	Alabaster, Ala. (Thompson)				
20	Dylan Watts	RHP	Jr.	R/R	6-4	205	1L	Enumclaw, Wash. (Tacoma CC)				
21	Andreas Alvarez	RHP	Fr.	R/R	5-10	192	HS	Seminole, Fla (Northside Christian)				
22	Hayden Murphy	RHP	Jr.	R/R	6-4	200	2L	Chula, Ga. (Tiftarea Academy)				
23	Parker Carlson	RHP	Śr.	R/R	6-2	202	3L	Mobile, Ala. (Faith Academy)				
24	Carson Myers	LHP	Sr.	L/L	6-3	213	1L	Bowling Green, Ky. (UAB)				
25	Connor Gatwood	RHP	Fr.	R/R	6-5	201	HS	Mobile, Ala. (Baker)				
26	Cooper McMurray	IF	R-Sr.		6-4	230	2L	Tulsa, Okla. (Kansas)				
27	Christian Chatterton	RHP	Fr.	R/R	6-0	203	HS	Killen, Ala. (Brooks)				
28	Ryan Hetzler	RHP	So.	R/R	5-11	176	TR	Corona, Calif. (Cal Baptist)				
32	Griffin Graves	LHP	So.	L/L	5-10	176	1L	Jackson, Tenn. (Trinity Christian)				
33	Mason Koch	RHP	Jr.	R/R	6-1	197	TR	Omaha, Neb. (Creighton)				
36	Jackson Sanders	LHP	Fr.	L/L	6-3	212	HS	Opelika, Ala. (Valley)				
37	Trevor Booton	RHP	R-Fr.		6-4	220	RS	LaGrange, Ga. (LaGrange)				
38	Conner McBride	RHP	Sr.	R/R	6-2	202	1L	San Diego, Calif. (St. John's River)				
40	Cam Tilly	RHP	So.	R/R	6-2	207	1L	Newburgh, Ind. (Castle)				
41	John Armstrong	RHP	Sr.	R/R	6-0	220	3L	Marietta, Ga. (Harrison)				
42	Abe Chancellor	LHP	R-Jr.	L/L	6-3	181	RS	Dothan, Ala. (Lurleen B. Wallace)				
43	Alex Petrovic	RHP	So.	R/R	6-4	241	1L	Cypress, Texas (Concordia Lutheran)				
44	Chase Fralick	C/IF	Fr.	L/R	6-2	226	HS	Peachtree City, Ga. (McIntosh)				
46	Saxon Roberts	RHP	Fr.	R/R	6-5	216	HS	Franklin, Tenn. (Independence)				
48	Clinton Harris	RHP	Fr.	R/R	6-1	226	HS	Stone Mountain, Ga. (Brookwood)				
50	Brandon McCraine	IF/OF	Fr.	R/R	6-3	175	HS	Smiths Station, Ala. (Smiths Station)				
52	Tanner Waldrop	IF/C	Fr.	L/R	6-1		HS	Auburn, Ala. (Auburn)				
		, -	-	,			-	, , ,				

COACHES & STAFF

UALF	1E3 & 21 ALL	
30	Butch Thompson	Head Coach
35	Karl Nonemaker	Associate Head Coach
39	Gabe Gross	Associate Head Coach
15	Everett Teaford	Pitching Coach
	Scott Foxhall	Director of Player Development
	Greg Drye	Director of Operations
	Sara Elizabeth Jackson	Special Assistant to the Head Coach
	Chris Joyner	Strength & Conditioning
	Anthony Sandersen	Athletic Trainer
	Yudai Tsuruda	Athletic Trainer Intern

Cade BELYEU.....Bah-LOO Trevor BOOTONBOOT-en Chase FRALICK..... FRAY-lick Eric GUEVARAGuh-VAR-ah Addison KLEPSCHKlep-shh Mason KOCH......Cook Alex PETROVICPetro-VICK

Ben SCHORR.....Shore Bub TERRELL Tah-RELL

PRONUNCIATION GUIDE





30

BUTCH THOMPSON

HEAD COACH

THE AUBURN SKIPPER

- NIne College World Series appearances / 19 postseason appearances
- 2013 National Runner-up (Mississippi State)
- · 2001 National Champion (Birmingham-Southern)
- 2014 Baseball America/ABCA National Assistant Coach of the Year
- · 2006 FCA Coach of the Year
- · Coached 24 pitchers who went on to pitch in the Major Leagues
- Recruited and coached 42 pitchers who were drafted out of college that weren't drafted out of high school

Butch Thompson enters his 10th season at the helm of the program in 2025, posting a record of 283-213-1 in his first nine seasons. He has led the program to the College World Series in two of the last five postseasons.

Butch Thompson was named Auburn's head baseball coach on October 22, 2015 and enters his 10th season with the Tigers in 2025.

Thompson has returned the Tigers to prominence in his nine seasons on The Plains as he has guided the team to a 283-2123-1 overall record and has advanced to the NCAA Tournament five of the last seven postseasons, including three Super Regional appearances in the last six years and two trips to the College World Series in the last five postseasons.

Thompson, who spent three seasons as an assistant coach and recruiting coordinator at Auburn from 2006-08, returned to The Plains after seven seasons at Mississippi State as both associate head coach and pitching coach.

A native of Amory, Miss., Thompson has coached 33 Division I All-Americans and 48 all-conference performers. He has seen 24 of his former pitchers called up to Major League Baseball, including 18 since 2014. Thompson has also turned 42 pitchers who went undrafted out of high school into MLB draft picks.

Along with his pitching pedigree, Thompson is also considered one of the top recruiters in the country. Since 2003, he has secured 17 recruiting classes that were ranked in the top 10 by either Baseball America or Perfect Game, including the program record No. 3 freshman class in 2024, surpassing the 2017 signing class (No. 4) for the highest in program history.

In 32 years of coaching at the collegiate level, including 23 in the Southeastern Conference, Thompson has coached nine College World Series participants, including leading the Tigers to the program's first trip to the College World Series in 22 years in 2019 and taking the team back for the second time in three postseasons in 2022. Thompson became one of five active SEC coaches who have taken their program to a pair of College World Series in a three-year span. Thompson has also coached one national champion and a national runner-up, won nine conference championships and made 19 postseason appearances.

Thompson was named the 2006 Fellowship of Christian Athletes SEC Coach of the Year while at Auburn and the 2014 Baseball America and American Baseball Coaches Association (ABCA) National Assistant Coach of the Year while at Mississippi State.

During his tenure with the Tigers, Thompson led the team to three straight NCAA Tournament appearances from 2017-19 for the first time since 2001-03, including back-to-back super regionals in 2018 and 2019 for the first time in program history, and hosted back-to-back regionals for the first time in program history in 2022-23.

Auburn's second straight regional host bid in 2023 came thanks to a secondhalf run for the record books, and the Tigers became one of five programs in the country and two in the SEC to host each of the last two seasons.

Auburn posted a league-best 12-3 record in the final five weeks of conference play and finished the SEC season with 17 wins, the most since winning the SEC West in 2010. The Tigers finished top five in the league in back-to-back seasons for the first time since 2002-03. The 12-3 stretch was the program's best since also going 12-3 in the final 15 games of the 2010 season and the nine-game SEC winning streak at the end of the regular season and first game of the SEC Tournament was the team's longest since 1995.

Auburn has finished six of Thompson's nine seasons in the top 25, including three in the top 10. The No. 5 national ranking to finish 2022 was tied for the second highest mark in program history.

In seven seasons at MSU, Thompson made four NCAA regional trips, two Super Regionals, won the SEC Tournament and advanced to the College World Series



finishing as NCAA runner-up in 2013. In three of his last four seasons in Starkville, the Bulldogs' staff ERA finished no higher than 3.06. Thompson's 2013 pitching staff was one of two nationally to finish in the top 15 in ERA, strikeouts per nine innings and hits allowed per nine innings.

In addition to his experience at Auburn and Mississippi State, Thompson also spent four seasons at Georgia from 2002-05, including a trip to the College World Series in 2004. While there, he guided the development of future Major Leaguers Josh Fields, Mitchell Boggs and Brooks Brown.

Thompson launched his coaching career as pitching coach and top assistant at Huntingdon College (Ala.) in 1993, before returning to his alma mater in Birmingham, where he helped lead the Panthers to back-to-back Southern States Conference Championships and in 1995 coached BSC to its first NAIA World Series berth.

Thompson left BSC briefly to serve as head coach at Jefferson State Community College in Birmingham in 1997. While at JSCC, he was honored as the Regional Tournament Coach of the Year, the ABCA Alabama Junior College Coach of the Year and the Southeast Region Coach of the Year after guiding JSCC to a 39-21 mark, the AJCAA Region 22 State Championship and a thirdplace finish in the NJCAA Division II World Series.

He returned to Birmingham-Southern as top assistant the following season, beginning a four-year run during the most successful span in BSC baseball history. The Panthers won 196 games and four TranSouth Conference Championships and made three-consecutive appearances in the NAIA World Series. BSC's 2001 team posted a school-best 55-11 mark and captured the NAIA National Championship.

In 2002, Thompson joined the SEC baseball coaching fraternity as a pitching coach and recruiting coordinator at Georgia and has been a part of the league for the past 23 seasons.

Thompson currently serves as the large-school representative for the Alabama Baseball Coaches Association and is an All-American committee member representing the South region for the American Baseball Coaches Association.

Thompson prepped at Amory (Miss.) High School and later starred as a pitcher at Itawamba (Miss.) Community College from 1989-90. He is a member of both the ICC Athletic Hall of Fame (Class of 2014) and MACCC Hall of Fame (Class of 2021).

Thompson earned a Bachelor's Degree in History at BSC in 1992 and completed a Master's Degree in Sports Administration at UAB in 1996. He is married to the former Robin Ashe of Birmingham, Ala., and they are the parents of three daughters -- Anna, Olivia and Madelyn Gail --and the grandparents of Mary Gail and Hayes Grady Moreman.





SAMFORD STADIUM-HITCHCOCK FIELD AT PLAINMAN PARK

Auburn baseball's home for the past 75 seasons, an expanded and renovated Samford Stadium-Hitchcock Field at Plainsman Park makes its debut for the 2025 season.

After completing a \$30+ million project that has spanned the last two seasons, the ballpark now features premium club areas including the Broadway Club at Plainsman Park located at the top of the stadium behind home plate and the 984 Club located down the first base line to go along with the pre-existing Hall of Fame Club located at field level behind home plate, which opened prior to the 2024 season.

Broadway Club at Plainsman Park



984 Club



Hall of Fame Club





War Eagle Wall



Plainsman Patio



Along with the premium club areas, Plainsman Park now features multiple expanded general admission areas. The renovated Tiger Terrace now includes three tiers of paved terrace space with the bottom tier featuring nine terrace boxes equipped with soft seating and drink rail viewing areas, Traeger pellet grills, refrigerators and more. Additional general admission areas include the two-tiered standing room space atop the War Eagle Wall in left field and the expanded Plainsman Patio at concourse level down the first base line.

The new and improved ballpark, which continues to feature the timeless elements inspired by Camden Yards, Wrigley Field and Fenway Park that were included in the initial renovation spearheaded by former head coach Hal Baird nearly 30 years ago, has a capacity of 7,189. The design continues to combine the look of old-time ballparks with academic buildings on the Auburn campus to create a facade of brick and painted steel.

Kickstarted by the completion of the Josh Donaldson Hitting Facility prior to the 2021 season, Auburn baseball's player development areas also continue to take a step forward. Along with the hitting facility, the program has a new state-of-the-art locker room, bullpen and pitching lab, weight room and nutrition center, and soon-to-be new coaches offices and team meeting space.

Plainsman Park, which has hosted six NCAA Regionals (1978, 1999, 2003, 2010, 2022, 2023) and also had the privilege of hosting President George W. Bush on Oct. 24, 2002, has twice been named one of the best facilities in college baseball. Baseball America initially voted it the best facility in the country prior to the 2003 season, and D1 Baseball named it one of the top venues in the nation in 2016.

NATIONAL POLLS

BASEBALL AMERICA

Apr. 21

- 1. Texas*
- 2. Clemson
- 3. North Carolina
- 4. I SU*
- 5. Tennessee*
- 6. Oregon State*
- 7. Arkansas
- 8. Vanderbilt*
- 9. Georgia*
- 10. Florida State
- 11. Oklahoma

12. AUBURN

- 13. UC Irvine
- 14. West Virginia
- 15. Troy*
- 16. Coastal Carolina
- 17. Western Kentucky
- 18. UCLA
- 19. Louisville
- 20. Oregon
- 21 Arizona
- 22. Ole Miss*
- 23. TCU
- 24. Alabama*
- 25. Georgia Tech*

D₁ BASEBALL

Apr. 21

- 1. Texas*
- 2. Clemson
- 3. Oregon State*
- 4. Florida State
- 5. Arkansas
- 6. Tennessee*
- 7. LSU*
- 8. North Carolina
- 9. Vanderbilt*
- 10. Georgia*

11. AUBÜRN

- 12. UC Irvine
- 13. Oregon
- 14. Oklahoma
- 15. UCLA 16. Arizona
- 17. West Virginia
- 18. Alabama
- 19. Louisville
- 20. Troy*
- 21. Coastal Carolina

PERFECT GAME

Apr. 21

- 22. Southern Miss
- 23. Ole Miss*
- 24. Georgia Tech*
- 25. N.C. State

1. Texas

3. LSU*

2. Clemson

5. Georgia*

6. Arkansas

7. Tennessee*

8. Florida State

9. West Virginia

10. North Carolina

14. Coastal Carolina

4. Oregon State*

USA TODAY

Apr. 21

- 1. Texas*
- Clemson
- 3. Oregon State* 4. Arkansas
- 5. LSU*
- 6. Tennessee
- 7. Florida State
- 8. North Carolina
- 9. Georgia*
- 10. Vanderbilt*

11. AUBURN

- 12. UC Irvine
- 13. Oklahoma
- 14. West Virginia
- 15. UCLA
- 16. Oregon
- 17. Alabama*
- 18 Ole Miss*
- 18. Arizona
- 20. Coastal Carolina
- 21 Louisville
- 22. Georgia Tech*
- 23. Troy*
- 24. Southern Miss
- 25. N.C. State

NEWS & NOTES

SCOUTING THE YELLOW JACKETS

- · Georgia Tech enters the week with a 29-9 overall record and a 14-7 mark in ACC play. The Yellow Jackets lost all four games last week and failed to score more than two runs in a game.
- Offensively, Georgia Tech ranks sixth in the country with a .327 team average. They lead the country with 110 doubles and rank top 10 in hits (444), runs (371) and slugging (.552). Sophomore outfielder Drew Burress went 2-for-4 with a 2B, 3B and 3 RBI in the previous matchup and is hitting .344 with 19 2B, 12 HR and 46 RBI on the year.
- On the mound, the Yellow Jackets have turned in a 4.38 staff ERA with 371 strikeouts and 154 walks and 56 hit batters in 337.0 innings pitched.

- Auburn's mantra is to #GoMAD (Make A Difference).
- · The idea is that concepts like running harder than any team in the country from home to first and throwing as many strikes as possible will bleed into other areas both on and off the field.

HITS AND SITS

- · Speaking of making a difference on and off the field, Bristol Carter and John Armstrong have spearheaded a 'Hits and Sits' fundraising campaign for the 2025 season with the proceeds benefitting Children's of Alabama.
- · Fans can sign up for numerous sponsorships listed below on a game-by-game basis.
 - Singles sponsorship: \$100 per game/\$10 per single
 - Doubles sponsorship: \$200 per game/\$20 per double
 - Triples sponsorship: \$300 per game/\$30 per triple
 - Home run sponsorship: \$400 per game/\$10 per homer
 - Strikeout sponsorship: \$100 per game/\$10 per strikeout
 - Gold level strikeout sponsorship: \$500 per game/ \$25 per strikeout
- Fan can contribute by scanning the QR code below.



Apr. 21

NCBWA

- 1. Texas*
- 2. Clemson 3. Oregon State*
- 4. Tennessee*
- 5. LSU*
- 6. Arkansas
- 7. Florida State
- 8. North Carolina
- 9. Georgia*
- 10. West Virginia
- 11. AUBURN
- 12. Oklahoma
- 13. UC Irvine 14. UCLA
- 15. Vanderbilt*
- 16. Alabama*
- 17. Coastal Carolina
- 18. Troy* 19. Ole Miss*
- 20. Arizona
- 22. Dallas Baptist
- 21. Oregon
- 23. Kansas
- 24. Southern Miss 25. McNeese

- 15. Arizona
- 16. Oklahoma

11 LIC Irvine

13. Oregon

12. AUBURN

- 17. UCLA
- 18. Ole Miss*
- 19. Vanderbilt*
- 20. Dallas Baptist 21. Georgia Tech*
- 22. Troy*
- 23. TCU 24. Western Kentucky
- 25. Alabama*

AUBURN IN THE POLLS

	BA	D1	NC	PG	USA
Pre.	NR	NR	NR	22	NR
2/17	NR	NR	NR	25	
2/24	NR	NR	NR	25	NR
3/3	NR	22	NR	20	20
3/10	NR	25	25	24	23
3/17	17	20	25	18	16

	ва	D1	NC	PG	<u>USA</u>
3/24	12	11	16	11	12
3/31	15	16	21	14	17
4/7	9	11	16	12	12
4/14	7	8	9	6	9
4/21	12	11	11	12	11





TAKING ON TECH

- Auburn won this season's previous mathcup with Georgia Tech (Apr. 8), 9-8, after scoring three runs in the eighth inning to overcome a 7-5 deficit through six innings.
- Deric Fabian drove in the tying run with a double before Ike Irish drove in the eventual game-winning run with a single up the middle.
- Dylan Watts pitched the final 3.1 innings, allowing one runs, to earn the win.
- The Tigers have won three straight and five of the last six in the series that dates back to 1897.

IKE'S ON ANOTHER LEVEL

- After missing six games from Mar. 9-18 with a fractured scapula, lke Irish is hitting .408 (31for-76) with seven doubles, one triple, 10 home runs and 23 RBI in 19 games since his return.
- Irish homered four times in three games at Texas, becoming the first Auburn player since Cooper McMurray in 2023 to homer four times in a SEC series (Mississippi State, Apr. 21-23).
- His multi-homer game Friday at Texas marked his third of the season, all coming since Mar. 22, and fourth of his career.
- He leads the SEC by 23 points with a .417 average in SEC play and by more than 150 points with a .950 slugging percentage while also tying for the league lead with eight home runs despite missing SEC Opening Weekend.
- Irish enters the week with 191 career hits, including 43 doubles and 31 home runs, and 145 RBI in 139 games played.

RANKED WINS

- Auburn enters the week 12-9 against ranked opponents, including 8-2 against ranked teams at Plainsman Park.
- At the end of Tuesday's game vs. Georgia Tech, 20 of the team's last 24 games will have been played against top-25 teams.

GOING THROUGH A GAUNTLET

- Auburn has played nine ranked teams already this season, including five in the top 10.
- Each of the first six and eight of 10 SEC series are against ranked teams, including the stretch of four straight vs. top-10 teams that the Tigers just completed at Texas.
- Starting with the weekend at Georgia (Mar. 28-29), Auburn's four-week stretch was against the No. 2, No. 8, No. 3 and No. 1 teams in the country.

RACKING UP WINS

• Auburn has already surpassed last season's SEC win total with a 9-9 mark in league play and the team's 27 wins overall match last year's win total.

FINDING A WAY

- The Tigers are 8-3 in one-run games this season after going 4-9 in such games last year.
- Seven of the team's last 10 games have been decided by two runs or fewer (5-2).

HAVING SUCCESS AT HOME

- Auburn is 18-5 at home this season, including 7-2 in SEC play, and has won five of its last six home games against top 10 teams.
- The Tigers have outscored opponents 176-98 and have outhit them .325 to .226 at home this season.

DOUBLE DIGIT DINGERS

- Cooper McMurray has hit double digit home runs in back-to-back seasons with 14 apiece in 2023 and 2024 and is second on the team with eight long balls this season.
- With two more home runs, McMurray would become just the fourth player in program history to have hit 10+ home runs in three straight seasons.
 - Josh Etheredge (1996-98)
 - Brian Fletcher (2008-10)
 - Hunter Morris (2008-10)

ENCORE EFFORT

- Freshman right hander Christian Chatterton is making his third straight midweek start after turning in a season-high 6.0 innings at Jacksonville State last Tuesday.
- Chatterton retired the first 18 batters he faced in the outing and eventually gave up two unearned runs after an infield single and error ended his outing in the seventh.
- Chatterton's eight strikeouts were tied for the fourth most by an Auburn starting pitcher this season.
- He is 2-0 with a 2.15 ERA and 33 strikeouts to seven walks in six non-conference starts and 29.1 innings pitched.

NEWCOMERS MAKING A NAME

- Five of Auburn's top six hitters through six weeks of SEC play are newcomers.
 - Chase Fralick: .317 (20-for-63)
 - Chris Rembert: .304 (17-for-56)
 - Bristol Carter: .302 (13-for-43)
 - Bub Terrell: .288 (19-for-66)
 - Lucas Steele: .268 (11-for-41)
- Five of the team's nine SEC wins have also been earned by newcomers in Samuel Dutton (3), Cade Fisher (1) and Andreas Alvarez (1), while Ryan Hetzler has earned all four saves.

PACKING OUT PLAINSMAN PARK

- Playing in a newly-renovated Plainsman Park, Auburn has set its single-game attendance record four times this season.
 - 7,231 vs. LSU (Apr. 12)
 - 6,756 vs. LSU (Apr. 11)
 - 6,729 vs. Alabama (Apr. 4)
 - 5,718 vs. Holy Cross (Feb. 14)
- The program has also set its series attendance record in back-to-back weekends.
 - 19,119 vs. LSU (4/11-13)
 - 17,935 vs. Alabama (4/4-6)
- In 23 home games this season, Auburn has welcomed 118,177 fans to Plainsman Park, good for the fourth-highest total in program history.

CREAM OF THE CROP

- Auburn's 2024 signing class was ranked as high as No. 3 in the country by Perfect Game and Baseball America, marking a new program record for highest ranked recruiting class surpassing the 2017 class that was previously ranked No. 4.
- On top of the freshman class, the Tigers also brought in the No. 4 ranked transfer class according to Baseball America.

SWEET HOME AUBURN

- Auburn's signing class features five of the top eight players in the state according to Perfect Game, including four players ranked No. 1 at their respective positions.
 - C. Gatwood: No. 2 overall, No. 1 RHP
 - C. Chatterton: No. 3 overall, No. 2 RHP
 - B. Terrell: No. 4 overall, No. 1 OF
 - J. Sanders: No. 7 overall, No. 1 LHP
 - T. Waldrop: No. 8 overall, No. 1 C

THOMPSON'S TENURE

- The 2025 season marks head coach Butch Thompson's 10th season on the Plains, making him the third longest-tenured coach in program history and the fourth longesttenured coach in the league.
- He surpassed the 300-win milestone with the team's 13-9 win against Alabama State on Mar. 18, joining Paul Nix (1963-84) and Hal Baird (1985-2000) as the only coaches in program history to reach the milestone.
- Under Thompson, Auburn has hosted backto-back regionals for the first time in program history (2022-23) and has made a NCAA regional in five of the last seven postseasons, including three Super Regional appearances (2018-19, '22) and two College World Series appearances (2019, '22).

AUBURN IN THE PROS

- Auburn enters the 2025 professional season with 32 players in pro baseball, including five on current big league rosters.
 - Ryan Bliss (2019-21): Mariners
 - Richard Fitts (2019-21): Red Sox
 - Edouard Iulien (2018-19): Twins
 - Casey Mize (2016-18): Tigers
 - Josh Palacios (2016): White Sox
- Since 2020, the Tigers have had 11 players make their MLB debut, tied for the second most in the SEC.
- During the 2024 season alone, 11 former Auburn players appeared in a MLB game, marking a new program record of active MLB players in a single season.

GETTING DUDES DRAFTED

- In nine years under Butch Thompson, Auburn has had 42 draft picks, including 20 in the top 10 rounds and 14 in the top five rounds.
- Both top-10 and top-five rounds totals are good for the most in a nine-year span in program history.







THE LAST TIME... **BATTING SUPERLATIVES** Ike Irish at #24 Kentucky [5-for-6, 2B, 2 HR] (3/22/25) Tyler Johnstone vs. Elon [6-for-7, 2B, 3B] (2/25/05) 5 hits in a game 6 hits in a game Reached base 6 times Kason Howell vs. Florida State [4-5, 2 BB] (6/4/22) Brody Moore vs. Florida State [5-5, 2BB] (6/4/22) Reached base 7 times Cade Bleyeu vs. Holy Cross (2/16/25) Sonny DiChiara vs. Florida State (6/4/22) Bryson Ware vs. Alabama A&M (2/24/21) 4 runs in a game 5 runs in a game 6 runs in a game 10-game hitting streak Eric Guevara, 11 games (2/14-4/11) Ike Irish, 16 games (3/9-4/5/24) 15-game hitting streak A. Grier, 22 games, (5/31/15-3/22/16) Justin Fradejas, 27 games (3/23-5/7/10) Casey Dunn, 31 games (2/22 [G1]-4/15/97) 20-game hitting streak 25-game hitting streak 30-game hitting streak Cooper McMurray vs. Austin Peav (3/10/24) 3 doubles in a game Ken Dempsey vs. Georgia (1971) 4 doubles in a game 2 triples in a game Kason Howell vs. #1 LSU (5/7/23) 3 triples in a game 2 home runs in one game Ike Irish at #1 Texas (4/18/25) 3 home runs in one game Cole Foster vs. Southeastern (6/3/22) Justin Kirby vs. USC (2/26/23) 7 RBI in a game 8 RBI in a game Justin Bryant at Georgia (3/19/10) 9 RBI in a game 10 RBI in a game Cole Foster vs. Southeastern (6/3/22) Bob Berry vs. Huntington (4/15/82) Ike Irish at #4 Texas A&M (3/29/24) Kason Howell vs. Southeastern (3/11/23) Grand slam home run Inside-the-park home run HR to begin game Eric Snow at UAB (3/5/25 Cole Foster vs. Southeastern [1st] (6/3/22)

Ike Irish at #1 Texas (4/18/25) Two HR in one inning HR in consecutive at-bats Ike Irish at #1 Texas (4/10/25)
Ike Irish at #1 Texas (4/18-19/25)
Ike Irish at #1 Texas (4/18-19/25)
Ike Irish at #1 Texas (4/17-19/25)
Ike Irish at #1 Texas (4/17-19/25)
Ike Irish at #1 Texas (4/17-19/25)
Cade Belyeu at Missouri/vs. #21 Alabama (5/11-17/24)
Tip Lenges (4/6 10/85) HR in three consecutive at-bats HR in consecutive games HR in three consecutive games HR in three consecutive SEC games HR in four consecutive games HR in four consecutive SEC games HR in five consecutive games Walk-off HR Tim Lemons (4/6-10/85) Mason Maners vs. Austin Peay (3/8/24) Lucas Steele at Jacksonville State (4/15/254) Pinch-hit HR Edouard Julien vs. BYU (G1-3/3/18) Steven Williams vs. Longwood (2/17/18) Ike Irish & Chase Fralick at #2 Georgia (3/29/25) Pinch-hit grand slam HR in first at-bat of season HR in both games of DH Judd Ward [3B, 1B, HR, 2B] vs. Illinois-Chicago (G1 - 2/15/20) Hit for the cycle Hit from both sides of plate Cole Foster [1st inn.] vs. Southeastern (6/3/22 in same inning Cade Belyeu [2B, 2B]/Bobby Peirce [HR, 1B] at UAB [8th] (4/3/24) Two hits in same inning Josh Hall vs. Kansas State (2/20/22) Bristol Carter vs. #8 Alabama (4/4/25) Cade Belyeu vs. Holy Cross (2/16/25) Cooper Weiss vs. Samford (2/27/24) Stole home Stole two bases in a game Stole three bases in a game Stole four bases in a game Hit by a pitch 2 times in a game Cade Belveu vs. South Alabama (3/25/25) Hit by a pitch 3+ times in a game Dan Glevenyak at Alabama (4) (4/11/14) 24 vs. Austin Peav (3/10/24) Scored 20 or more runs 25 vs. Longwood (2/17/18) 33 vs. Alabama A&M (2/24/21) Scored 25 or more runs Scored 30 or more runs **Scored 5 runs in an Inning** Scored 6 runs in an Inning Scored 7 runs in an Inning **5, at #2 Georgia (6th) (3/29/25)** 6, vs. #21 Alabama (5th) (5/17/24) 7, at UAB (8th) (4/3/24) Scored 8 runs in an Inning Scored 9 runs in an Inning Scored 10+ runs in an Inning 8, vs. Ohio State (2nd) (2/28/25) 9, vs. Rhode Island (1st) (G1 - 3/5/22) 11, vs. Florida A&M (1st) (3/1/23) 11, vs. Furman (5th) (2/12/00) vs. Austin Peay (3/10/24) Recorded 10+ hits in an Inning Scored in every inning Recorded 15-19 hits Recorded 20 or more hits **15, vs. #8 Alabama (4/4/25)** 20, at Ole Miss (5/13/23) Hit 3 or more home runs in an inning Hit 3 or more home runs in a game 3, at Missouri [4th] (5/10/24) 3, at #2 Georgia (3/29/25) 5, at #2 South Carolina (4/30/23) Hit 5 or more home runs in a game e 7, vs. Southeastern (6/3/22)

I. Irish & C. McMurray vs. South Alabama [1st] (3/25/25)

uns Bliss, Miller & Woley vs. Texas A&M [1st] (5/15/21) Hit 7 or more home runs in a game
Hit back-to-back home runs Hit back-to-back-to-back home runs 5, vs. Alabama State (3/18/25) Had 5 doubles 6, vs. #8 Alabama (4/4/25) 7, vs. Austin Peay (3/10/24) 8, vs. Lipscomb (3/4/23) Had 6 doubles

PITCHING SUPERLATIVES INDIVIDUAL Casey Mize vs. Northeasterm (3/9/18) (combined) Mike Mueller [2.0], Lee Carter [1.0], Brandon Channell [1.0], Reid Price [1.0], Andrew Skinner [1.0], Arnold Nine-inning no-hitter Nine-inning no-hitter (combined) Hughey [1.0], Ken Clayton [1.0], Cory Dueitt [0.2], Sean Jones [0.1] vs. UAB (3/19/02) Seven-inning no-hitter Jason Johnson vs. LaGrange College (4/30/91) Eric Brandon vs. Murray State (3/2/02) Nine-inning perfect game Seven-inning perfect game Jason Johnson vs. LaGrange College (4/30/91) Nine-inning one-hitter (individual) Keegan Thompson vs. Presbyterian (3/1/14) Tanner Burns [7.0], Cody Greenhill [2.0] vs. Chicago State (3/6/20) Kevin Davis [3.2], Jacob Milliman [1.1], vs. Radford Nine-inning one-hitter (combined) Five-inning one-hitter Nine-inning two-hitter Tanner Burns [9.0] vs. Cincinnati (3/1/19) Samuel Dutton vs. #8 Alabama [7] (4/4/25) Complete game Complete game shutout Samuel Dutton vs. #8 Alabama [7] (4/4/25) Consecutive complete games K. Thompson vs. Arkansas & LSU (4/4 & 4/11/15) Struck out 10 batters 10 by Carson Myers at #2 Georgia (3/29/25) Struck out 11 batters Struck out 12 batters 11 by Jordan Armstrong vs. Yale (2/25/22) 12 by Casey Mize at Kentucky (3/23/18) Struck out 13 batters 13 by Casey Mize vs. Texas A&M (3/16/18) 15 by Tanner Burns vs. Cincinnati (3/1/19) Struck out 15 batters TFAM 15, Chatterton [1], Myers [10], Watts [1], Hetzler [3] at #2 Georgia (3/29/25)
20, Fuller [4], Watson [4], Anderson [3], Greenhill [4],
Skipper [3], Wade [2] vs. #9 Arkansas (4/5/19)
es vs. Ga State, at Missouri (4/5-7/16) Struck out 15+ batters Struck out 20+ batters Struck out 15 batters consecutive games vs. La State, at Missouri (4/5-//16)

10-0 [7] vs. #8 Alabama (4/4/25)

16-0 / 12-0 [7] vs. Rhode Island (3/5/22)

2-0 vs. UT Martin / 6-0 vs. UTSA / 5-0 vs. UTSA (3/6-9/19)

10-0 [7] vs. #8 Alabama (4/4/25)

1 Shut out an opponent Consecutive shutouts Three straight shutouts Shut out an SEC opponent
Shut out an SEC opponent on the road
Consecutive SEC shutouts
Consecutive SEC shutouts on the road o-6 at #24 Kentucky (3/23/25) vs. #24 Missouri (4/1/8) Was shut out Was held to one hit vs. #13 Arkansas (5/25/17) Was no hit FIELDING SUPERLATIVES Chase Fralick vs. South Alabama (3/25/25) 2 errors in a game Luke Jarvis vs. Presbyterian (3/11/17) Brett Burnham at Alabama (4/5/00) 3 errors in a game 4 errors in a game 3 double plays turned in a game vs. Oregon State (3/1/25) 4 double plays turned in a game at #1 Arkansas (4/3/21) 5 double plays turned in a game Triple play (Auburn) Triple play (Opponent) vs. Memphis (5/22/78) at Florida [4th] (3/15/08) Threw a runner out at HP to end game Parker Carlson at #24 Kentucky (3/22/25) MISC. SUPERLATIVES Won 10 or more consecutive games Won 15 or more consecutive games Won 8 or more consecutive SEC games Lost 5 or more consecutive games Home winning streak Road winning streak Season-opening winning streak 8-7, at #24 Kentucky [11 inn] (3/22/25) 6-9, at #2 Georgia [10 inn] (3/29/25) **Extra-innings victory** Extra-innings loss

10 (2/16-3/2/25) 15 (2/24-3/22/19) 9 (5/6-23/23 6 (4/6-13/24)

21 (1964-66) 14 (1967/1995) 17 (2/7-3/5/97)

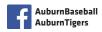
vs. #3 LSU (4/11-13/25) Swept a 3-game series at Ole Miss (5/12-13/23) at Ole Miss (5/12-13/23) vs. #3 LSU (4/11-13/25) Swept a road series Swept a road SEC series
Swept a SEC series Swept a 4-game series Rhode Island (3/4-6/22) Swept a doubleheader vs. Missouri (5/19/23)

Allowed 3 runs or fewer in a three-game series 2, vs. Chicago State (3/6-8/20) Allowed 3 runs or fewer in a four-game series Allowed 3 runs or fewer in a SEC series 3, vs. Rhode Island (3/4-6/22) 3, vs. Miss. State (3/27-29/15) Allowed 4 runs or fewer in a series 3, vs. UTSA (3/8-9/19) Allowed 4 runs or fewer in a SEC series Allowed 3 runs or fewer in a road series 4, vs. Georgia (4/23-25/15) 3, vs. Miss. State (3/27-29/15) Allowed 3 runs or fewer in a SEC road series 3, vs. Miss. State (3/27-29/15)

Overcome a deficit of 7+ runs 7 runs, [0-7] vs. Mississippi State (4/23/23)

Won a 1-0 game vs. Mercer (5/30/15) [NCAA Regional] vs. Ohio State (2/15/14) Lost a 1-0 game

Walk-off win vs. Troy [9 inn.] (2/18/25) at #2 Georgia [10 inn.] (3/29/25) Walk-off loss



Had 7 doubles Had 8 doubles

Had 9+ doubles

Stole 5 bases in a game Stole 6 bases in a game

Stole 7 bases in a game Stole 8 bases in a game

Walked 10+ times Did not strike out in a game

@AuburnBaseball

(2/22/15)

never

11, vs. Alabama A&M (2/24/21)

6, vs. Eastern Kentucky (2/18/24

10, at #15 Georgia Tech (4/8/25) vs. Belmont (3/11/12)

5, vs. Holy Cross (2/16/25)

7, vs. Presbyterian (5/8/12) 8, vs. Alcorn State (2/22/12)

HITTER PROFILES

14 • CADE BELYEU

6-3 • 215 • SO • Auburn, AL • Auburn

- Missed eight games with a shoulder injury from 4/1-13 Is hitting .333 (10-for-30) with 2 2B, 1 3B, 2 HR, 8 RBI in 11 games since his go-ahead grand slam vs. Vandy (3/16)
- Hit a solo HR in the 6th inning on Opening Night, the day he lost his mom, Staci, to a battle with cancer
- Has reached base in 51 of his last 53 games played

CAREE	K JIF	11131163								
YEAR	AVG	GP-GS	AB	R	Н	2B	3B	HR	RBI	SB-A
2024	.284	38-26	95	28	27	5	2	8	20	4-5
2025	.295	29-28	95	26	28	4	1	4	16	11-13
ΤΩΤΔΙ	289	67-54	190	54	55	q	3	17	36	15-18

SEASON HIGHS	CAREER HIGHS
AB: 5, three times	6, at Missouri (5/10/24)
R: 4, vs. Holy Cross (2/16)	2, six times
H: 3, two times	3, three times
2B: 1, four times	2, at UAB (4/3/24)
HR: 1, four times	1, 12 times
RBI: 4. vs. Vanderbilt (3/16)	4. two times

5 • BRISTOL CARTER

OF

OF

5-11 • 195 • SO • Oak Ridge, NC • ECU

- Collected his 8th multi-hit game at Texas (4/18)
- Hitting .302 in 16 SEC games and 13 starts
- No. 14 transfer in the country by Baseball America
- 2024 Second Team Freshman All-America by Perfect Game and AAC All-Freshman Team at ECU

LAKEE	K DIF	11121163	•							
YEAR	AVG	GP-GS	AB	R	Н	2B	3B	HR	RBI	SB-A
2024*	.346	56-46	159	30	55	7	1	2	31	4-5
2025	.265	36-28	98	19	26	5	0	2	10	12-14

SEASON HIGHS	CAREER HIGHS
AB: 6, vs. Holy Cross (2/16)	7, at William & Mary (4/16/24)
R: 2, two times	2, seven times
H: 2, eight times	4, at Memphis (4/27/24)

4) 2B: 1, five times 1, 12 times HR: 1. two times 1. four times RBI: 2, vs. Wright State (2/23) 3 two times

7 • DERIC FABIAN

TOTAL .315 91-74 257 49 81 12

Œ

16-19

6-3 • 198 • SR • Ocala, FL • Florida

- Collected a hit in the last two games at Texas
- Hit a game-tying 2B in the 8th inning at GT (4/8)
- Has turned in a .981 fielding percentage in 159 chances Named one of the team's five legacy leaders for 2025

CAREER STATISTICS

YEAR	AVG	GP-GS	AB	R	н	2B	3B	HR	RBI	SB-A
2022*	.218	46-43	142	25	31	4	0	4	22	4-4
2023*	.289	22-10	38	9	11	0	0	2	10	5-5
2024	.268	44-35	123	24	33	9	0	5	27	9-9
2025	.259	40-40	139	28	36	4	1	4	28	8-8
TOTAL	.252	155-130	441	86	111	17	1	15	87	26-26

SEASON HIGHS	CAREER HIGHS
AB: 5, six times	5, 10 times
R: 3, two times	4, vs. APSU (3/10/24)
H: 3, three times	3, nine times
2B: 1, four times	2, three times
HR: 1, four times	2, vs. Air Force (3/6/24)
RBI: 3, four times	4, two times

44 • CHASE FRALICK C/IF

6-2 • 226 • FR • Peachtree City, GA • McIntosh

- Ranks 2nd on the team in average (.317), hits (20) and RBI (12) in his first 17 career SEC games
- Ranks 2nd on the team in multi-hit games (14)
- Homered in both games of the DH at Georgia (3/29), his first two home runs since Opening Weekend
- Went on a 10-game hitting streak from Feb. 19-Mar. 7

CAREER STATISTICS

 YEAR
 AVG
 GP-GS
 AB
 R
 H
 2B
 3B
 HR
 RBI

 2025
 .333
 38-37
 141
 19
 47
 9
 0
 3
 30
 SB-A

SEASON HIGHS	CAREER HIGHS
AB: 6, at Kentucky (3/22)	6, at Kentucky (3/22/25)
R: 3, vs. Vanderbilt (3/15)	3, vs. Vanderbilt (3/15/25)
H: 4, vs. Alabama (4/4)	4, vs. Alabama (4/4/25)
2B: 2, vs. Alabama (4/4)	2, vs. Alabama (4/4/25)
HR: 1, three times	1, three times
RBI: 4, vs. Old Dominion (3/7)	4, vs. Old Dominion (3/7/25)

8 • ERIC GUEVARA

- 5-11 200 SO Panama Georgia Premier · Went on an 11-game hitting streak from the season opener through the series opener vs. LSU (4/11)
- Returned from a torn ACL in less than six months and played in 21 games the last two months of last season

CAREER STATISTICS

YEAR	AVG	GP-GS	AB	R	н	2B	3B	HR	RBI	SB-A
2024	204	21-16	54	7	11	2	0	2	11	0-0
2025	.259	17-15	54	10	14	6	0	2	10	0-1
TOTAL	.231	38-31	108	17	25	8	0	4	21	0-1

SEASON HIGHS	CAREER HIGHS
AB: 4, 11 times	5, vs. Kentucky (4/13/24)
R: 2, vs. UT Martin (3/11)	2, two times
H: 2, two times	3, vs. Kentucky (4/13/24)
2B: 1, six times	1, eight times
HR: 1, two times	1, four times
RBI: 2, two times	3, vs. Georgia Tech (4/16/24)

18 • IKE IRISH

ΙF

6-2 • 201 • JR • Hudsonville, MI • St. Mary's Prep

- Leads the league by 23 points with a .417 AVG and by more than 150 points with a .950 SLG in SEC play
- Went 5-for-11 with 4 HR and 6 RBI at Texas
- Turned in his 3rd multi-homer game of the season and 4th of his career at Texas (4/18)
- His 5-hit game at UK (3/22) marked the first by an AU player in SEC play since 2011
- Named one of the team's five legacy leaders for 2025

CAPEED STATISTICS

YEAR	AVG	GP-GS	AB	R	Н	2B	3B	HR	RBI	SB-A
2023	.361	58-58	238	48	88	24	1	6	50	3-3
2024	.319	47-45	185	47	59	11	2	14	59	5-6
2025	.354	34-34	130	35	46	8	2	11	36	4-4
TOTAL	.345	139-137	553	130	191	43	5	31	145	12-13

SEASON HIGHS	CAREER HIGHS
AB: 6, two times	6, four times
R: 3, three times	4, vs. WSU (2/24)
H: 5, at Kentucky (3/22)	5, at Kentucky (3/22/25)
2B: 1, eight times	2, five times
HR: 2, three times	2, four times
RBI: 5, vs. S. Alabama (3/25)	5, three times

26 · COOPER McMURRAY ΙF

6-4 • 230 • R-SR • Tulsa, OK • Kansas

- Hit a grand slam in the first inning at GT (4/8)
- Marked his 8th HR of the season and 36th of his AU career, moving him to T-6th in program history
- Ranks top 10 among active SEC players in career HR (45), RBI (159) and BB (143)
- Named one of the team's five legacy leaders for 2025

CAREER STATISTICS

RBI: 4, two times

YEAR	AVG	GP-GS	AB	R	н	2B	3B	HR	RBI	SB-A	
2022*	.248	42-33	113	16	28	6	0	9	19	0-0	
2023	.272	43-41	136	37	37	6	0	14	49	1-1	
2024	.296	52-52	179	40	53	13	0	14	56	0-0	
2025	.331	40-40	148	30	49	11	0	8	35	0-0	
TOTAL	.290	177-166	576	123	167	36	0	45	159	1-1	
TUTAL	.290	1//-166	5/6	123	16/	36	U	45	159	1-1	

SEASON HIGHS CAREER HIGHS

AB: 5, eight times	6, vs. Oklahoma (4/23/22)
R: 3, vs. Baylor (3/2)	3, five times
H: 3, two times	4, vs. APSU (3/10/24)
2B: 1, 11 times	3, vs. APSU (3/10/24)
HR: 2, at UAB (3/5)	2, five times
RBI: 4, three times	6, vs. WSU (2/23/24)

2 • CHRIS REMBERT IF/OF

6-0 • 202 • FR • Pensacola, FL • Pensacola Catholic

- Ranks 3rd on the team with a .304 AVG and 2nd with a .443 OBP in 16 SEC games
- Has reached base in 33 of 35 games with an AB,
- including two streaks of 14+ games Named the SEC Co-Freshman of the Week on Mar. 3

after hitting .385 with 2 HR and 10 RBI (T-2nd in SEC) CAREER STATISTICS

YEAR AVG GP-GS AB R H 2B 3B HR RBI .297 36-35 118 25 35 7

	2023	.237	50 55	110	23	55	,	U	-	21	7 /		
	SEASO	N HIG	HS			CAREER HIGHS							
	AB: 5, a		5, at Kentucky (3/22/25)										
	R: 2, tw		2, two times										
	H: 2, nine times							2, nine times					
2B: 1, seven times								1, seven times					
HR: 1, four times								1, four times					

1 • ERIC SNOW

5-8 • 188 • JR • Forsyth, GA • USF

- Hitting .356 with 6 2B, 4 HR and 17 RBI in 21 nonconference games
- 2023 Freshman All-America, First Team All-AAC and AAC Defensive Player of the Year at USF

	YEAR	AVG	GP-GS	AB	R	Н	2B	3B	HR	RBI	SB-A
	2023*	.343	56-55	213	42	73	13	1	8	45	6-11
	2024*	.258	45-43	155	21	40	9	0	1	19	9-13
	2025	.284	39-38	155	38	44	10	0	5	23	1-2
	TOTAL	201	140 126	E22	00	157	22	- 1	1/	07	10 20

101712 1501110 120 522 55 157	32 1 11 07 10 20
SEASON HIGHS	CAREER HIGHS
AB: 6, four times	6, eight times
R: 3, three times	3, six times
H: 3, four times	4, vs. VCU (3/26/23)
2B: 1, 10 times	2, vs. Cincinnati (4/29/23)
HR: 1, five times	1, 14 times
RBI: 3, two times	6, vs. Northeastern (3/4/23)

17 • LUCAS STEELE

C/OF

5-11 • 215 • JR • Hoover, AL • Samford

- Hit a pinch-hit, go-ahead homer in the 9th inning of the win at Jax State (4/15)
- Hit a go-ahead grand slam vs. Ala. State (3/18) Hit his first AU homer and drove in a season-high four runs in the middle game vs. Vandy (3/15)
- 2023 Freshman All-America and SoCon Freshman of the Year at Samford

CAREER STATISTICS

YEAR	AVG	GP-GS	AB	R	Н	2B	3B	HR	RBI	SB-A
2023*	.315	61-57	203	43	64	15	1	16	51	0-0
2024*	.245	56-54	200	43	49	10	3	13	61	3-3
2025	.244	27-25	86	15	21	5	0	4	23	2-2
TOTAL	274	144-137	489	101	134	30	4	33	135	5-5

SEASON HIGHS	CAREER HIGHS
AB: 4, 10 times	6, three times
R: 2, three times	3, three times
H: 3, vs. Vanderbilt (3/15)	4, at Mercer (5/20/23)
2B: 1, five times	2, three times
HR: 1, four times	2, two times
RBI: 4, two times	6, at ETSU (3/24/23)

19 • BUB TERRELL

OF/IF

6-3 • 224 • FR • Alabaster, AL • Thompson

- Went 2-for-4 with a 2B and RBI at Jax State (4/15)
- Has four doubles in his last seven games
- Hitting .288 in his first 18 career SEC games
- Named the SEC Co-Freshman of the Week on Feb. 24
- Homered three times in four games from 2/21-25

CAREER STATISTICS

YEAR AVG GP-GS AB R H 2B 3B HR RBI 2025 .303 38-33 132 25 40 8 0 4 22 2025

SEASON HIGHS	CAREER HIGHS
AB: 5, six times	5, six times
R: 2, five times	2, five times
H: 3, five times	3, five times
2B: 2, vs. LSU (4/11)	2, vs. LSU (4/11)
HR: 1, four times	1, four times
RBI: 3, two times	3, two times



4, two times

PITCHER PROFILES

21 • ANDREAS ALVAREZ

5-10 • 192 • FR • Seminole, FL • Northside Christian

- Has started the finale the last three SEC series
- Named the SEC Co-Freshman of the Week after earning
- the win in his SEC debut vs. Vandy (3/16) Turned in the most Ks (9) by an Auburn freshman since 2014 in his Auburn debut vs. UNA (2/19)

CAREER STATISTICS										
YEAR	ERA	W-L	G/S	IP	Н	R	ER	BB	K	BAA
2025	7.45	1-1	10/6	29.0	35	27	24	13	23	.299

SEASON HIGHS	CAREER HIGHS
IP: 5.0, vs. UNA (2/19)	5.0, vs. UNA (2/19/25)
H: 6, at UAB (3/5)	6, at UAB (3/5/25)
R: 6, at Georgia (3/29)	6, at Georgia (3/29/25)
ER: 6, at Georgia (3/29)	6, at Georgia (3/29/25)
K: 9, vs. UNA (2/19)	9, vs. UNA (2/19/25)
BB: 3, two times	3, two times
PC : 74, vs. UNA (2/19)	74, vs. UNA (2/19/25)

41 • JOHN ARMSTRONG RHP

6-0 • 220 • SR • Marietta, GA • Harrison

- Leads the program and ranks 6th among active SEC pitchers with 72 career appearances
- 2025 NCBWA Stopper of the Year watch list

CAREE	R STA	<u>TISTIC</u>	<u>s</u>
YEAR	ERA	W-L	C

YEAR	ERA	W-L	G/S	IP	Н	R	ER	BB	K	BAA
2022	4.26	1-0	19/0	19.0	20	13	9	11	21	.294
2023	5.40	6-2	22/1	36.2	38	27	22	20	34	.266
2024	4.01	1-2	19/0	33.2	31	16	15	19	45	.242
2025	5.11	1-1	12/0	12.1	19	9	7	3	14	.345
TOTAL	4.69	9-5	72/1	101.2	108	65	53	53	114	.274
	2022 2023 2024 2025	2022 4.26 2023 5.40 2024 4.01 2025 5.11	2022 4.26 1-0 2023 5.40 6-2 2024 4.01 1-2 2025 5.11 1-1	2022 4.26 1-0 19/0 2023 5.40 6-2 22/1 2024 4.01 1-2 19/0 2025 5.11 1-1 12/0	2022 4.26 1-0 19.0 19.0 2023 5.40 6-2 22/1 36.2 2024 4.01 1-2 19/0 33.2 2025 5.11 1-1 12/0 12.1	2022 4.26 1-0 19/0 19.0 20 2023 5.40 6-2 22/1 36.2 38 2024 4.01 1-2 19/0 33.2 31 2025 5.11 1-1 12/0 12.1 19	2022 4.26 1-0 19.0 19.0 20 13 2023 5.40 6-2 22/1 36.2 38 27 2024 4.01 1-2 19/0 33.2 31 16 2025 5.11 1-1 12/0 12.1 19 9	2022 4.26 1-0 19/0 19.0 20 13 9 2023 5.40 6-2 22/1 36.2 38 27 22 2024 4.01 1-2 19/0 33.2 31 16 15 2025 5.11 1-1 12/0 12.1 19 9 7	2022 4.26 1-0 19/0 19.0 20 13 9 11 2023 5.40 6-2 22/1 36.2 38 27 22 20 2024 4.01 1-2 19/0 33.2 31 16 15 19 2025 5.11 1-1 12/0 12.1 19 9 7 3	YEAR ERA W-L G/S IP H R ER BB K 2022 4.26 1-0 19/0 19.0 20 13 9 11 21 2023 5.40 6-2 22/1 36.2 38 27 22 20 34 2024 4.01 1-2 19/0 33.2 31 16 15 19 45 2025 5.11 1-1 12/0 12.1 19 9 7 3 14 TOTAL 4.69 9-5 72/1 101.2 108 65 53 53 114

SEASON HIGHS	CAREER HIGHS
IP: 2.2, vs. Old Dominion (3/7)	4.0, vs. Tennessee (4/5/24)
H: 5, at Georgia (3/29)	7, at Florida (4/1/23)
R: 4, at Georgia (3/29)	7, at Florida (4/1/23)
ER: 3, at Georgia (3/29)	4, two times
K: 3, vs. S. Alabama (3/25)	6, two times
BB: 1, three times	4, vs. Vanderbilt (5/24/23)
PC: 39, vs. S. Alabama (3/25)	65, vs. Texas A&M (4/7/23)

23 • PARKER CARLSON RHP

6-2 • 192 • SR • Mobile, AL • Faith Academy

- Appeared in the finale at Texas (4/19) and missing two weeks vs. Alabama and LSU $\,$
- Earned a win in back-to-back appearances of 1.1 IP at UK Got the last out with the bases loaded in the 10th and threw out a runner trying to steal home in the 11th in the series-clinching win vs. the Wildcats (3/22)
- Named one of the team's five legacy leaders for 2025

CAREER STATISTICS

YEAR	ERA	W-L	G/S	IP	Н	R	ER	BB	K	BAA	
2022	8.59	1-1	5/0	7.1	8	7	7	3	10	.267	
2023	4.50	1-1	15/0	16.0	17	10	8	16	20	.266	
2024	6.00	3-2	22/0	24.0	26	17	16	12	23	.274	
2025	3.38	3-1	11/0	18.2	13	7	7	3	20	.197	
TOTAL	5.18	8-5	53/0	66.0	64	41	38	34	73	.251	

SEASON HIGHS	CAREER HIGHS
IP: 3.0, vs. UNA (2/19)	3.1, vs. Troy (4/25/23)
H: 3, two times	5, at Misouri (5/10/24)
R: 2, vs. Oregon State (3/1)	5, vs. Tennessee (4/7/24)
ER: 2, vs. Oregon State (3/1)	4, three itmes
K: 5, vs. UNA (2/19)	5, vs. UNA (2/19/25)
BB: 2, at UAB (3/5)	3, two times
PC : 40, at UAB (3/5)	59, vs. Troy (4/25/23)

27 • C. CHATTERTON RHP

6-0 • 203 • FR • Killen, AL • Brooks

- Will make his 3rd straight midweek start Tuesday
- Retired the first 18 batters he faced at Jax State (4/15)
- Allowed 1 H with 0 BB and 8 Ks vs. the Gamecocks
- Went 2-0 with a 1.20 ERA in three starts from 2/23-3/9
- Struck out nine batters in 5.0 IP vs. Baylor (3/2), tied for the most strikeouts by an Auburn freshman since 2014

CAREER STATISTICS

YEAR	ERA	W-L	G/S	ΙP	Н	R	ER	BB	K	BAA
2025	5.13	2-1	9/9	33.1	27	22	19	14	35	.227

SEASON HIGHS	CAREER HIGHS
IP: 6.0, at Jax State (4/15)	6.0, at Jax State (4/15/25)
H: 6, two times	6, two times
R: 5, two times	5, two times
ER: 5, two times	5, two times
K: 9, vs. Baylor (3/2)	9, vs. Baylor (3/2/25)
BB: 3, two times	3, two times
PC: 83, vs. Old Dominion (3/9)	83, vs. Old Dominion (3/9/25)

17 • SAMUEL DUTTON RHP

5-11 • 199 • SR • Southside, AL • LSU

- Leads the SEC with a 2.43 ERA and is too 10 in innings (55.2) and strikeouts (64)
- Is 2-0 with a 0.96 ERA (2 ÉR, 18.2 IP) in his last three starts In three SEC home starts: 3-0, 0.90 ERA, 19 K, 20.0 IP
- Turned in the first complete game shutout by an Auburn
- pitcher since 2019 with 7.0 scoreless IP vs. Barna (4/4) Has 7+ strikeouts in five of his 10 starts

CAREER STATISTICS

YEAR	ERA	W-L G	/S IP	Н	R	ER	ВВ	K	BAA
2022*	5.12	1-1 18/	11 38.2	42	24	22	12	26	.271
2023*	7.97	0-0 19,	/0 20.1	36	18	18	7	21	.391
2024*	5.86	0-2 20,	/4 27.2	32	19	18	6	29	.286
2025	2.43	5-2 10/	10 55.2	51	17	15	12	64	.249
TOTAL	4.62	6-5 67/2	26 142.1	161	78	73	37	140	

TOTAL 4.62	6-5 67/26	142.1 161	78	73	37	140		
SEASON HIGH	IS			CAI	REER HIGHS			
IP: 7.0, two tir	mes					7.	O, two times	
H: 8, two time	es.						B, two times	
R: 4, two time	es.			5, two times				
ER: 4, two tim	ies						5, two times	
K: 9, vs. Ohio 9	State (2/28))		9, v	s. Oh	io Sta	te (2/28/25)	
BB: 3, vs. Holy	Cross (2/15)					3, two times	
PC: 101, vs. LS	U (4/11)				101	l, vs. L	SU (4/11/25)	

3 • CADE FISHER

LHP

6-3 • 202 • JR • Dalton, GA • Florida

- Turned in a season-high 5.0 IP and earned his first win in an Auburn uniform in the clincher vs. LSU (4/12)
- Has struck out a season-high 6 in back-to-back starts
- No. 3 transfer pitcher by D1 Baseball
- 2023 Freshman All-America and SEC All-Freshman Team

YEAR	ERA	W-L	G/S	ΙP	Н	R	ER	BB	K	BAA
2023*	3.10	6-0	27/2	49.1	51	19	17	13	48	.262
2024*	7.13	4-3	26/9	59.1	67	50	47	29	76	.282
2025	4.71	1-1	9/9	28.2	23	15	15	19	37	.225
TOTAL	5.18	11-4	62/20	137.1	141	84	79	61	161	

SEASON HIGHS	CAREER HIGHS
IP: 5.0, vs. LSU (4/12)	7.0, at Texas Tech (6/4/23)
H: 6, at Texas (4/18)	7, vs. St. Mary's (3/8/24)
R: 4, at Texas (4/18)	6, three times
ER: 4, at Texas (4/18)	6, two times
K: 6, two times	10, two times
BB: 5, at Georgia (3/29)	5, at Georgia (3/29/25)
PC · 84 vs S (4/12)	109 vs Tevas ΔSM (3/15/24)

32 • GRIFFIN GRAVES LHP

5-10 • 176 • SO • Jackson, TN • Trinity Christian

- Earned the win in a career-high 3.1 IP vs. LSU (4/13),
- marking his 2nd straight win in a series clincher Is 2-0 with a 2.25 ERA and 12 K in 12.0 IP in his last five appearances, four of which have come in SEC play

CAREER STATISTICS

YEAR	ERA	W-L	G/S	IΡ	н	R	ER	BB	K	BAA	
2024	10.12	1-0	6/0	5.1	7	7	6	6	10	.304	
2025	3.68	3-1	8/0	14.2	8	6	6	9	14	.170	
TOTAL	5.40	4-1	14/0	20.0	15	13	12	15	24	.214	

SEASON HIGHS	CAREER HIGHS
IP: 3.1, vs. LSU (4/13)	3.1, vs. LSU (4/13/25)
H: 2, three times	2, five times
R: 3, vs. Old Dominion (3/8)	3, two times
ER: 3, vs. Old Dominion (3/8)	3, two times
K: 3, three times	3, five times
BB: 4, vs. LSU (4/13)	4, vs. LSU (4/13/25)
PC : 51, vs. LSU (4/13)	51, vs. LSU (4/13/25)

28 • RYAN HETZLER

RHP

5-11 • 176 • SO • Corona, CA • Cal Baptist

- Earned a save in back-to-back series clinchers vs. Alabama (4/6) and LSU (4/12)
- Pitching a season high 3.1 IP in the finale at Texas
- Is T-4th in the SEC with four saves in SEC play
- Ranks T-7th in the SEC with nine games finished

CAREER STATISTICS

YEAR	ERA	W-L	G/S	IΡ	н	R	ER	BB	K	BAA
2024*	2.59	5-1	25/0	41.2	44	14	12	14	38	.284
2025	5.12	0-0	12/0	19.1	16	12	11	3	17	.219
TOTAL	3 30	5_1	37/N	61 N	EU.	26	23	17	55	

SEASON HIGHS CAREER HIGHS IP: 3.1, at Texas (4/19) 6.0. vs. UTRGV (5/24/24) H: 6, at Texas (4/19) 6, three times 5. vs. Utah Valley (4/28/24) R: 4. two times 5, vs. Utah Valley (4/28/24) ER: 4, two times K: 3, three times 5, vs. UC Davis (3/1/24) 3. vs. UConn (3/15/24) BB: 1. three times 95, vs. UTRGV (5/24/24) PC: 68, at Texas (4/19)

9 • **IETT IOHNSTON**

RHP

RHP

6-0 • 202 • SO • Knoxville, TN • Texas A&M

- Earned his team best 4th win of the season with 2.0 scoreless IP vs. South Alabama (3/25)
- Recorded the final two outs with the tying run on base to earn his first career save vs. Oregon State (3/1)

YEAR	ERA	W-L	G/S	ΙP	Н	R	ER	BB	K	BAA
2024*	27.00	0-0	2/0	2.0	5	6	6	2	2	.556
2025	4.76	4-0	11/0	11.1	7	7	6	8	11	.171
ΤΩΤΔΙ	8 1N	4 -N	13 / N	13 1	12	13	17	10	13	

SEASON HIGHS	CAREER HIGHS
IP: 2.1, vs. Ala. State (3/18)	2.1, vs. Ala. State (3/18)
H: 2, at Georgia Tech (4/8)	3, vs. Houston (4/23/24)
R: 2, three times	5, vs. Houston (4/23/24)
ER: 2, three times	5, vs. Houston (4/23/24)
K: 4, vs. Troy (2/18)	4, vs. Troy (2/18/25)
BB: 3, vs. Wright State (2/23)	3, vs. Wright State (2/23)
PC: 33, two times	33, two times

22 • HAYDEN MURPHY

6-4 • 200 • JR • Chula, GA • Tiftarea Academy

- NCBWA Stopper of the Year watch list
- No. 36 RP in the country and No. 89 college draft prospect by D1 Baseball

CAREER STATISTICS

YEAR	ERA	W-L	G/S	ΙP	н	R	ER	BB	K	BAA
2023	11.00	1-0	12/1	18.0	32	22	22	8	11	.386
2024	4.32	1-0	14/0	16.2	21	9	8	8	17	.323
2025	9.45	0-1	9/0	6.2	11	11	7	6	8	.355
TOTAL	8.06	2-1	35/1	41.1	64	42	37	22	36	.358

SEASON HIGHS	CAREER HIGHS
IP: 2.0, vs. Vanderbilt (3/15)	3.1, vs. Samford (4/18/23)
H: 2, four times	7, vs. Texas A&M (4/7/23)
R: 4, at Texas (4/19)	5, two times
ER: 2, two times	5, two times
K: 2, two times	2, 11 times
BB: 1, six times	2, four times
PC: 30, vs. Vanderbilt (3/15)	64, vs. Texas A&M (4/7/23)

24 • CARSON MYERS LHP

6-3 • 213 • SR • Bowling Green, KY • UAB

- Has turned in a 35-5 K-BB ratio
- Pitched 4.2 scoreless innings with a career high 10 Ks in the series finale at Georgia (3/29)
- His 10 Ks were the most by an Auburn reliever since 2017 Struck out seven straight batters to end his outing
- Has three 3.0-inning saves this season
- As a reliever: 12 APP, 2.03 ERA, 26.2 IP, 19 H, 4 BB, 34 K

YEAR	ERA	W-L	G/S	ΙP	Н	R	ER	ВВ	K	BAA
2022*	6.99	2-3	25/0	28.1	28	25	22	17	28	.259
2023*	3.52	3-5	14/13	71.2	60	30	28	34	70	.231
2024	4.94	2-3	14/8	47.1	50	26	26	26	35	.272
2025	3.49	0-2	13/1	28.1	26	12	11	5	35	.243
TOTAL	4.46	7-13	66/22	175.2	164	93	87	82	168	

·	
SEASON HIGHS	CAREER HIGHS
IP: 4.2, at Georgia (3/29)	8.0, at MTSU (5/14/23)
H: 7, vs. Troy (2/18)	10, at FIU (3/26/23)
R: 5, vs. Troy (2/18)	7, vs. UTSA (4/30/23)
ER: 5, vs. Troy (2/18)	7, vs. UTSA (4/30/23)
K: 10, at Georgia (3/29)	10, at Georgia (3/29/25)
BB: 1, five times	5, at Charlotte (4/23/23)
PC: 78, at Georgia (3/29)	101. at Charlotte (4/23/23)

43 • ALEX PETROVIC RHP

6-4 • 241 • SO • Cypress, TX • Concordia Lutheran

- Used primarily as a midweek starter
- Hasn't appeared since Apr. 1
- Turned in a career-best outing in his 2nd career start vs. UT Martin (3/11): 5.1 IP, 1 H, 1 R, 1 BB, 8 K
- His 5.1 IP and 8 K were both career highs
- Retired the first 16 Skyhawks he faced and needed iust 53 pitches to do so

CAREER STATISTICS

YEAR	EKA	VV-L	u/5	IP	н	ĸ	EK	BB	K	BAA
2024	5.73	0-0	7/0	11.0	15	8	7	3	17	.313
2025	4.34	1-0	7/5	18.2	13	10	9	4	25	.197
TOTAL	4.85	1-0	14/5	29.2	28	18	16	7	42	.246

EASON HIGHS
P: 5.1, vs. UT Martin (3/11)
l: 5, vs. Ala. State (3/18)
: 5, vs. Ala. State (3/18)
R: 5, vs. Ala. State (3/18)


K: 8, vs. UT Martin (3/11)


PC: 61, vs. UT Martin (3/11)

BB: 1 four times

5.1, vs. UT Martin (3/11/25) 5, two times 5, vs. Ala. State (3/18/25) 5, vs. Ala. State (3/18/25) 8, vs. UT Martin (3/11/25) 1 seven times 61, vs. UT Martin (3/11/25)

CAREER HIGHS





36 • JACKSON SANDERS

LHP

6-3 • 212 • FR • Opelika, AL • Valley

- · Tied for the team lead with 13 appearances
- Turned in a scoreless IP in his SEC debut vs. Vandy (3/15) Turned in 2.0 scoreless IP in the win vs. Baylor (3/2)
- Earned his first career win with 2.1 IP vs. WSU (2/22)
- 20 of the 21 pitches he threw were strikes

YEAR	ERA	W-L		ΙP	Н	R	ER	BB	K	BAA		
2025	5.40	1-1	13/0	15.0	18	9	9	11	9	.305		
SEASON HIGHS CAREER HIGH												
IP: 2.1,	two ti	mes							2	.1, two t	imes	
H: 3, th	ree tir	nes			3, three times							
R: 2, vs	s. Old D)omini	on (3/	7)		2, vs. Old Dominion (3/7/25						
ER: 2, v	/s. Old	Domir	nion (3,	/7)			2, vs	. Old D)omir	nion (3/	7/25)	
K: 2, tv	vo time	25								2, two t	imes	
BB: 2, t			2, two times									
PC : 42,	vs. Tro	oy (2/1	8)					42,	vs. Tı	roy (2/18	3/25)	

13 • BEN SCHORR

RHP

6-1 • 203 • R-SR • Columbus, GA • Columbus

- Has appearaed in relief in four midweek games Earned his first win of the season with 1.2 scoreless IP at lax State (4/15)
- Retired all five batters he faced with a career-high 4 Ks
- Made his first weekend appearance at Texas (4/18) Named one of the team's five legacy leaders for 2025

CAREER STATISTICS

YEAR	ERA	W-L	G/S	IP	Н	R	ER	BB	K	BAA
2024	7.36	1-1	10/0	7.1	9	6	6	4	3	.310
2025	5.40	1-0	5/0	5.0	5	3	3	1	8	.263
TOTAL	6.57	2-1	15/0	12.1	14	9	9	5	11	.292

SEASON HIGHS	CAREER HIGHS
IP: 1.2, two times	2.0, at Georgia Tech (5/7/24)
H: 3, vs. UAB (4/1)	3, vs. UAB (4/1/25)
R: 3, at Georgia Tech (4/8)	3, at Georgia Tech (4/8/25)
ER: 3, at Georgia Tech (4/8)	3, at Georgia Tech (4/8/25)
K: 4, at Jax State (4/15)	4, at Jax State (4/15/25)
BB: 1, at Georgia Tech (4/8)	2, at Georgia Tech (5/7/24)
PC: 23, vs. UAB (4/1)	27, at Georgia Tech (5/7/24)

40 · CAM TILLY

RHP

6-2 • 207 • SO • Newburgh, IN • Castle

- Matched a career high with 7 Ks in 3.2 scoreless innings in the series opener at Georiga (3/28)
- Six of his 11 appearances have been 2.1+ IP Earned his 2nd win in 2.1 IP vs. Oregon State (3/1)
- Has registered 12.7 K/9.0 IP

CAREER STATISTICS

YEAR	ERA	W-L	G/S	ΙP	Н	R	ER	BB	K	BAA
2024	6.29	3-1	14/0	24.1	20	18	17	14	27	.217
2025	4.44	2-1	11/0	24.1	13	13	12	12	34	.157
TOTAL	5 36	5-2	25/N	48 2	33	31	29	26	61	189

SEASON HIGHS **CAREER HIGHS** 4.0, vs. UConn (3/3/24) H: 3, two times 6, at Vandy (3/16/24) 7, at Vandy (3/16/24) R: 3. three times ER: 3, three times 7, at Vandy (3/16/24) K: 7, two times 7, three times BB: 3, two times 3, three times PC: 68, at Georgia (3/29) 68, at Georgia (3/29/25)

20 • DYLAN WATTS RHP

6-4 • 205 • JR • Enumclaw, WA • Tacoma

- Tied for the team lead with 13 appearances
 Earned the win in 3.1 IP at GT (4/8) and save in the series finale vs. LSU (4/13)
- Posted a 2.45 ERA in five appearances and 11.0 IP from Mar. 23-Apr. 13
- Turned in a 5.5-1 K-BB ratio in 2024

CAREER STATISTICS

YEAR	ERA	W-L	G/S	ΙP	Н	R	ER	BB	К	BAA
2024	7.12	0-4	15/5	30.1	45	31	24	6	33	.346
2025	6.45	2-0	13/0	22.1	23	17	16	10	24	.264
TOTAL	6.84	2-4	28/5	52.2	68	48	40	16	57	.313

CAREER HIGHS SEASON HIGHS IP: 4.0, at Kentucky (3/23) 5.2, at LSU (4/26/24) H: 4, three times 6, three times R: 4, two times 5, two times ER: 4, vs. Old Dominion (3/8) 5. two times 9. at LSU (4/26/24) K: 5. vs. Samford (2/25) **BB:** 3, vs. Holy Cross (2/16) 3, vs. Holy Cross (2/16/25)

80, at LSU (4/26/24)

AUBURN IN THE NATIONAL AND SEC RANKINGS

(as of Apr. 21)

-	_	A	г

I LAIVI				
	TOTAL	NCAA	SEC	
K-BB ratio	2.74	17	9	
WHIP	1.30	22	8	
Double plays	34	26	2	
Fielding percentage	.979	26	7	
H/9.0 IP	8.06	28	9	
Shutouts	3	30	6	
K/9.0 IP	9.9	30	11	
BB/9.0 IP	3.61	32	6	
17 SAMUEL DUTTON	TOTAL	NCAA	SEC	
Games started	10	19	1	
K-BB ratio	5.33	28	6	
Complete games	1	32	1	
ERA	2.34	32	1	
Strikeouts	64	49	10	



PC: 60, at Kentucky (3/23)





PITCHING CAREERS

	TCHING CAREER											
2025	ANDREAS ALVAI	REZ'S	AUB	URN	AP	PE	AR/	ANCI	ES			
<u>2025 ·</u> Date	- <u>FRESHMAN YEAR</u> Opp (Res.)	DEC	ns	ΙP	ы	D	ED	BB	ςn	ΗD	ERA	NF
2/19	*NORTH ALABAMA (W, 6-2)	-	-	5.0	4	2	2	2	9	1	3.60	74
2/15	*SAMFORD (W, 15-8)	_	_	3.1	4	5	3	1	3	0	5.40	7-
•						4	4					
3/5	*at UAB (L, 5-6)	-	-	3.1	6			3	3	0	6.94	69
3/11	vs. UT Martin (W, 6-1)	-	-	2.0	2	0	0	0	0	0	5.93	2
3/16	#13 VANDERBILT (W, 7-6)	W	-	4.0	1	0	0	0	4	0	4.58	50
3/22	at #24 Kentucky (W, 8-7 [11])	-	-	3.0	4	2	2	1	2	0	4.79	52
3/29	at #2 Georgia (L, 7-11)	-	-	0.2	5	6	6	1	0	0	7.17	33
4/5	*#8 ALABAMA (W, 7-5)	-	-	2.2	2	3	3	2	2	1	7.50	44
4/13	*#3 LSU (W, 3-2)	-	-	4.0	2	0	0	3	0	0	6.43	62
1/19	*at #1 Texas (L, 2-14 [7])	L	-	1.0	5	5	4	0	2	2	7.45	35
, -												
2022 -	<u>JOHN ARMSTRO</u> - FRESHMAN YEAR	NG'S A	AUB	URN	AP	PE	ARA	NCE	<u>S</u>			
Date		DEC	QS	ΙP	Н	R	ER	ВВ	SO	HR	ERA	NF
2/18	vs. Oklahoma (L, 0-3)	-	-	1.0	0	0	0	0	1	0	0.00	8
2/19	vs. #12 Texas Tech (W, 2-1)	-	-	0.2	0	0	0	1	0	0	0.00	13
2/25	YALE (W, 9-0)	-	-	0.2	0	0	0	0	2	0	0.00	9
2/26	YALE-G2 (L, 4-5 [10])	-	-	0.2	1	0	0	0	1	0	0.00	12
3/1	ALABAMA STATE (W, 13-7)	_	_	0.2	1	0	0	0	2	0	0.00	16
3/9	vs. Tennessee Tech (W, 4-3)	_	_	0.1	1	0	0	0	1	0	0.00	
3/11	MIDDLE TENNESSEE (L, 8-10)	-	-	0.1	0	3	0	2	1	0	0.00	18
3/17	#1 OLE MISS (L, 6-13)	-	-	0.0	2	3	2	2	0	0	4.15	19
3/22	vs. South Alabama (W, 13-12)	-	-	0.1	0	0	0	0	0	0	3.86	4
3/29	JAX STATE (L, 2-5)	-	-	1.1	1	0	0	1	0	0	3.00	21
6/8	#3 ARKANSAS (L, 4-7)	-	-	2.2	0	0	0	1	4	0	2.08	40
/13	ALABAMA (W, 3-2)	W	-	2.2	1	0	0	0	3	0	1.59	2
5/17	at Samford (W, 8-4)	-	-	2.1	1	0	0	0	3	0	1.32	2
/20	at Kentucky (L, 1-5)	_	_	0.2	1	0	0	0	2	0	1.26	10
5/21		_		0.0	3	2	2	1	0	0	2.51	1
	at Kentucky (L, 3-6)		-									
5/4	FLORIDA STATE (W, 21-7)	-	-	2.0	3	1	1	1	0	0	2.76	24
5/11	at #3 Oregon State (W, 7-5)	-	-	1.0	0	0	0	1	0	0	2.60	1.
5/12	at #3 Oregon State (L, 3-4)	-	-	0.2	2	0	0	0	0	0	2.50	
5/21	vs. Arkansas (L, 1-11)	-	-	1.0	4	4	4	1	1	1	4.26	24
n23 -	- SOPHOMORE YEAR											
Date		DEC	QS	ΙP	Н	D	ER	BB	SO	HR	ERA	NF
2/17	INDIANA (W, 8-4)	-	-	3.1	0	0	0	1	3	0	0.00	48
•												
2/21	vs. North Alabama (W, 13-1)	-	-	1.1	1	0	0	0	2	0	0.00	18
2/24	USC (W, 5-3)	W	-	0.1	0	0	0	0	0	0	0.00	- 2
2/25	USC (W, 12-6)	W	-	1.2	1	3	3	3	1	0	4.05	34
3/3	LIPSCOMB (W, 7-3)	W	-	2.1	2	1	1	0	4	1	4.00	4
3/5	LIPSCOMB (W.4-3)	W	-	3.0	0	0	0	0	2	0	3.00	4
3/10	SOUTHEASTERN (W, 7-1)	S	-	3.1	0	0	0	1	1	0	2.35	41
3/14	GEORGIA TECH (W, 12-11 [12])	_	_	1.0	3	1	1	0	2	0	2.76	18
3/17	at #3 Arkansas (L, 2-7)	_	_	2.0	5	3	2	1	2	0	3.44	5
3/21	vs. South Alabama (W, 6-5)	_	_	2.0	2	3	3	1	1	2	4.43	3
3/24	GEORGIA (W, 6-3)	W	-	2.2	5	0	0	1	0	0	3.91	3
1/1	*at #2 Florida (L, 5-12)	L	-	2.1	7	7	4	0	1	1	4.97	50
1/4	at UAB (L, 5-6)	-	-	0.0	1	0	0	0	0	0	4.97	
1/7	TEXAS A&M (W, 10-9)	W	-	2.1	3	2	2	3	5	0	5.20	6
1/11	at Georgia Tech (L, 8-12 [10])	-	-	1.0	1	1	1	1	3	0	5.34	24
1/15	at Alabama (L, 2-4)	_	_	2.0	1	0	0	1	0	0	4.99	40
1/18	SAMFORD (W, 13-3 [8])	S	-	0.2	1	0	0	0	2	0	4.88	1
1/21	MISS STATE (W, 2-1)	-	-	1.2	1	1	1	1	3	0	4.91	21
1/22	MISS STATE (L, 10-11)	L	-	0.1	1	2	2	0	0	1	5.40	-
6/6	#1 LSU (W, 8-6)	-	-	1.0	1	0	0	1	0	0	5.24	2
/20	MISSOURI (W, 9-7)	-	-	0.1	1	0	0	1	0	0	5.19	10
/24	vs. Vanderbilt (L, 4-6)	-	-	2.0	1	3	2	4	2	0	5.40	3
	- JUNIOR YEAR											
Date	Opp (Res.)	DEC	QS	ΙP	Н	R	ER	BB	SO	HR	ERA	N
2/17	EKU (W, 6-1)	-	-	1.2	0	0	0	2	2	0	0.00	28
2/23	vs. Iowa (W, 7-5)	_	-	2.2			0	0	2		0.00	3
2/25	vs. Virginia (L, 4-6)	_	-	0.2		0	0	0	1		0.00	1
3/2	UCONN (W, 8-1)	S	_	3.0		0	0	1	2		0.00	3
3/8	AUSTIN PEAY (W, 7-6)	-	-	2.2		2	2	0	3		1.69	39
3/12	vs. Troy (W, 8-2)	-	-	1.0		0	0	0	2		1.54	1
3/16	at #8 Vanderbilt (L, 5-13)	-	-	0.2	1	0	0	2	2	0	1.46	19
3/22	#1 ARKANSAS (L, 5-6)	L	-	2.1	3	2	1	1	4	1	1.84	4
3/29	at #4 Texas A&M (L, 8-12)	-	-	1.0		1	1	1	2		2.30	2
		_	_				0		2			
3/30	at #4 Texas A&M (L, 9-10 [12])			1.2		0		1			2.08	2
1/5	#4 TENNESSEE (W, 9-5)	S	-	4.0		0	0	1	6		1.69	5
1/9	ALABAMA STATE (L, 2-3)	-	-	1.0	0	0	0	1	0	0	1.61	1
1/13	#8 KENTUCKY (L, 8-13)	-	-	1.0	4	3	3	2	2	1	2.70	3
1/22	at Mississippi State (L, 1-3 [7])	_	_	2.2		1	1	2	3		2.77	5
	at LSU (L, 0-5)	-	-			3	3	0	2			
		-	-	1.0	4	3	3	U			3.67	24
1/26		101		4 -	-	_	_	-	-	_	2	-
1/26 1/28	at LSU (W, 7-5)	W	-	1.0		0	0	1	2		3.54	2
1/26 1/28 5/4	at LSU (W, 7-5) OLE MISS (L, 4-5)	L	-	3.2	1	1	1	2	6	0	3.54 3.41	56
1/26 1/28	at LSU (W, 7-5)				1							

		Date	SENIOR YEAR Opp (Res.)	DEC	Ŋ۶	ΙÞ	Н	P	ER	BB	SΠ	HP	ERA	NP
VALUE VALU	VIETNICHT STATE (W, 11-0 [7] - 0		• •											9
2/25 SAMFORD (W, 10-4) 7/7 OLD DOMINION (W, 10-4) 7/8 OLD DOMINION (W, 10-4	225 SAMFORD (W, 15-8)				_									1
3/11 st 31 MADDERBILT (1.6-8) 0.2 0 0 0 0 1 0 0 3.86 1 0 3.86 3/15 3/13 MADDERBILT (1.6-8) 0.0 4 2 2 0 2 0 2 0 4.76 2 3/21 at #24 Kentucky (W, 8-7) 0.0 4 2 2 0 2 0 2 0 5 4.76 2 3/22 at #26 Kentucky (W, 8-7) 0.0 0 0 0 0 0 0 0 5 5.65 2 3/22 at #26 Ceorgia (L, 7-17) L - 0.0 0 0 0 0 1 2 0 5.68 2 4 3/22 at #26 Ceorgia (L, 7-17) L - 1.0 5 4 3 0 2 1 0 6.75 2 4/17 at #15 Ceorgia Tech (W, 9-8) 0.1 0 0 0 0 1 1 2 0 6.10 1 6.75 2 4/17 at #15 Ceorgia Tech (W, 9-8) 0.1 0 0 0 0 1 1 0 0 0 0 5.25 5.25 5 3/4 1/17 at #17 Exas (L, 2-3) 0.1 0 0 0 0 0 1 0 0 0 5.25 5 5.25 5 3/4 1/17 at #17 Exas (L, 2-3) 0.1 0 0 0 0 0 0 0 0 0 0 5.25 5 5.25 5 3/4 1/17 at #17 Exas (L, 2-3) 0.1 0 0 0 0 0 0 0 0 0 0 0 5.11 5 5 5 5 5 5 5 5 5 5 5 5 5 5 5 5 5	17 VIT VIT MARTÍN (W, 6-1) - - - 0, 2 0 0 0 0 1 0 3.86 1.75 1313 VANDERBILT (L, 6-8) - - 1.0 4 2 2 0 2 0 4.76 2.75 2.75 3.85 3.10 0 0 0 1 0 0 4.76 2.75 2.75 3.85 3.10 0 0 0 0 0 0 4.76 2.75 2.75 3.85 3.10 0 0 0 0 0 0 0 4.76 2.75 2.75 3.85 3.10 0 0 0 0 0 0 0 0 0	2/25	SAMFORD (W, 15-8)	-	-	0.1	3	2	2	0	0	0	13.50	12
3/15 #13 VANDERBILT (I., 6-8)		3/7	OLD DOMINION (W, 10-4)	W	-	2.2	1	0	0	0	2	0	4.50	35
3/21 at #24 Kentucky (W. 8-7)	21	3/11		-	-	0.2	0	0		0		0	3.86	12
3/25 w. S. South Alabama (W., 13-5)	25			-	-									29
3/29 at #2 Georgia (T.>+11)	129			-	-									23
## ## ## ## ## ## ## ## ## ## ## ## ##														39
## SLSU (W, A=2) ## A/12 ## SLSU (W, A=3) ## A/12 ## SLSU (W, A=3) ## A/12 ## SLSU (W, A=3) ## A/12 ## SLSU (W, A=4) ## A/13 ## SLSU (W, A=3) ## A/14 ## A/14 ## SLSU AND	The standard color The sta		2					-						29 15
### ### ##############################	Table Continue C													31
DEC OS IP H R ER B SO HR N N N N N N N N N	DEC S P H R ER B S S N R ER N N N N N N N N N			-	-									5
Date Dp(Res.)	ABEL Dec Os P		PARKER CARLS	ON'S A	AUB	URN	ΑP	PE/	\RA	NCE	5			
TROY (W, 13-1)	7.23 TROY (W, 13-1)			DEC	OS	ΙP	Н	R	ER	ВВ	SO	HR	ERA	NP
3/6 RHODE ISLAND (W, 14-1)	// JAMES SER SER SER SER SER SER SER SER SER S			-	-									8
3/13 MIDDLE TENNESSEE-G1 (W, 10-7) -	/13 MIDDLE TENNESSEE-GI (W, 10-7) -	2/26		-	-	1.0	2	1	1	0	1	1	4.50	17
3/29 JAX STATE (L, 2-5)	223				-									40
Dec Os IP H R ER BB SO HR ER NR Op Op Op Op Op Op Op O	DEC OS IP H R ER BB SO HR ER NO NO OS OS													24
Date Opp (Res.)	Table Dep (Res.)	3/29	JAX STATE (L, 2-5)	L	-	1.2	1	2	2	2	2	0	8.59	34
NDIANA (L, 2-11)				DEC	٥٢	ın		п	-D	nn.		un	ED A	ND
	126 USC (T, 12-12)													<u>NP</u> 18
3/1 FLORIDA A6M (W, 18-8)	/1 FLORIDA AEM (W, 18-8)		* * * *											6
	1.5 LIPSCOMB (W.4-3)				-									27
3710 SOUTHEASTERN (W, 7-1)	TO SOUTHEASTERN (W, 7-1)				_									10
3/17 at #3 Arkansas (L, 2-7) 3/25 GEORGIA (L, 7-24 [8]) 3/26 GEORGIA (L, 7-24 [8]) 3/27 TEXAS AEM (W, 10-9) 5 - 0.2 1 0 0 1 2 0 4.32 4/4 at UAB (L, 5-6)	17	•	, ,	W	-		0	0			2			15
3/25 GEORGIA (L, 7-24 [8]) 4/1 at #2 Florida (L, 5-12) 4/1 at #2 Florida (L, 5-12) 4/2 at LABA (L, 5-6) 4/3 TEXAS A6M (W, 10-9) 5 - 0.2 1 0 0 0 2 0 0 3.88 2 4/47 TEXAS A6M (W, 10-9) 5 - 0.2 1 0 0 0 1 0 0 4.00 1 4/15 at Alabama (L, 2-4) 4/18 SAMFORD (W, 13-3 [8]) 4/23 TROY (L, 7-8) 4/30 at #2 South Carolina (L, 7-8) 5 - 0.2 1 0 0 0 2 0 0 3.88 2 4/30 at #2 South Carolina (L, 7-8) 5 - 0.2 2 2 2 2 1 0 0 4.50 3 5 - 0.2 1 0 0 0 1 2 0 3.00 2 5 - 0.2 1 0 0 0 1 2 0 3.00 3 5 - 0.2 1 0 0 0 1 2 0 3.00 3 5 - 0.2 1 0 0 0 1 2 0 0 3.88 2 5 - 0.2 1 0 0 0 1 2 0 0 3.88 2 5 - 0.2 1 0 0 0 1 2 0 0 3.88 2 5 - 0.2 1 0 0 0 1 2 0 0 3.88 2 5 - 0.2 1 0 0 0 1 1 0 0 0 0 0 3.55 2 5 - 0.2 1 0 0 0 1 1 0 0 0 0 0 0 0 0 0 0 5 - 0.2 2 2 2 2 1 1 0 0 0 0 0 5 - 0.2 2 2 2 2 1 1 0 0 0 0 0 5 - 0.2 2 2 2 2 1 1 0 0 0 0 0 0 5 - 0.00 1 1 1 0 0 0 0 0 0 0 0 0 0 5 - 0.00 1 1 1 0 0 0 0 0 0 0 0 0 0 0 5 - 0.00 1 1 1 0 0 0 0 0 0 0 0 0 0 0 0 5 - 0.00 1 1 1 0 0 0 0 0 0 0 0 0 0 0 0 5 - 0.00 1 0 0 0 0 0 0 0 0 0 0 0 0 0 0 0 0	/25 GEORGIA (L, 7-24 [8]) /1 at #2 Florida (L, 5-12) /2 at #3 Florida (L, 5-12) /3 at #3 Florida (L, 5-12) /4 at UAB (L, 5-6) /5 TEXAS A6M (W, 10-9) /5 at Alabama (L, 2-4) /15 at Alabama (L, 2-4) /16 at Alabama (L, 2-4) /17 TEXAS A6M (W, 10-9) /18 SAMFORD (W, 13-3 [8]) /19 at #2 South Carolina (L, 7-8) /10 at #2 South Carolina (L, 7-8) /11 at #3 Vanderbilt (L, 1-11) /12 yes, South Alabama (W, 2-1) /13 at #4 Vanderbilt (L, 1-11) /14 yes, South Alabama (W, 2-1) /15 at #4 Evas A6M (L, 9-10 [12]) /16 at #4 Texas A6M (L, 9-10 [12]) /17 #4 TENNESSEE (L, 5-19 [7]) /18 at WANGASSE (W, 8-6) /19 at Wassissippi State (L, 1-8) /19 at Mississippi State (L, 1-8) /10 at Mississippi State (L, 1-8) /10 at Mississippi State (L, 8-1) /10 at Mississippi State (L, 8-1) /10 at Mississippi State (W, 8-7) /10 at Missouri (L, 1-11) /11 yes, Sall Alabama (W, 2-1) /19 yes, South Alabama (W, 2-1) /10 at Mississippi State (W, 8-7) /10 at Mississippi State (W, 8-7) /11 #21 ALABAMA (W, 10-9) /12 #3 RENTUCKY (L, 1-9) /13 at UAB (W, 10-9) /14 #21 ALABAMA (W, 10-9) /15 at #22 ALABAMA (W, 10-9) /16 at UAB (W, 10-9) /17 #21 ALABAMA (W, 10-9) /18 #21 ALABAMA (W, 10-9) /19 NORTH ALABAMA (W, 10-9) /10 at Missouri (L, 11-12) /10 at Missouri (L, 11-17) /11 #22 ALABAMA (W, 10-9) /12 at #24 Kentucky (W, 8-7) /13 at #24 Kentucky (W, 8-7) /14 at #24 Kentucky (W, 8-7) /15 at #24 Kentucky (W, 8-7) /17 at #24 Kentucky (W, 8-7) /19 at #35 CEDSHIRT JUNIORY EAR	3/11	SOUTHEASTERN (L, 7-8)	-	-	0.2	1	0	0	1	0	0	4.50	18
4/1 at #2 Florida (L, 5-12)	/1 at #2 Florida (L, 5-12)	3/17	at #3 Arkansas (L, 2-7)	-	-	0.1	0	0	0	1	0	0	4.15	7
4/4 at UAB (L, 5-6)	/4 at UAB (L, 5-6) /7 TEXAS AGM (W, 10-9) /15 at Alabama (L, 2-4) /18 SAMFORD (W, 13-3 [8])			-	-	1.2				1		0	4.50	40
4/7 TEXAS A6M (W, 10-9) 4/15 at Alabama (L, 2-4) 4/18 SAMFORD (W, 13-3 [8]) 4/23 TROY (L, 7-8) 4/30 at #2 South Carolina (L, 7-8) 2024 - JUNIOR YEAR Date Opp (Res.) DEC OS IP H R ER BB SO HR ERA N 2027 SAMFORD (W, 12-3) 3/3/2 UCONN (L, 4-8) 3/3/2 UCONN (L, 4-8) 3/3/3 AUSTIN PEAY (L, 6-15) 3/3/3 vs. South Alabama (W, 2-1) 3/3/19 vs. South Alabama (W, 2-1) 3/3/3 at #4 Texas A6M (L, 9-10 [12]) 4/3 at UAB (W, 10-4) 4/4 #4 TENNESSEE (L, 5-19 [7]) 4/16 GEORGIA TECH (W, 12-8) 4/17 #4 TENNESSEE (L, 5-19 [7]) 4/16 GEORGIA TECH (W, 12-8) 4/2 at Mississippi State (L, 1-8) 4/2 at Mississippi State (L, 1-8) 5/5/10 at Missouri (L, 11-12) 5/5/10 at Missouri (L, 11-12) 5/5/10 at Missouri (L, 11-12) 5/5/17 #21 ALABAMA (W, 10-9) 5/5/10 at Missouri (L, 11-12) 5/5/18 #21 ALABAMA (W, 10-9) 5/5/19 NORTH ALABAMA (W, 12-11) 5/5/19 AUSTIN PEAY 5/5/2 at #24 Kentucky (W, 8-7) 5/5/2 at #24 Kentucky (W,	77 TEXAS A6M (W, 10-9) 1/5 at Alabama (L, 2-4) 1/6 AIR FORICE (W, 8-4) 1/7 SAMFORD (W, 13-3 [8]) 1/7 SAMFORD (W, 12-3) 1/8 AIR FORICE (W, 8-4) 1/9 AUSTIN PEAY (L, 6-15) 1/9 AUSTIN PEAY (L, 6-15) 1/9 VS. South Alabama (W, 2-1) 1/9 VS. South Alabama (W, 2-1) 1/19 VS. South Alabama (W, 2-1) 1/28 at #4 Texas A6M (L, 7-9) 1/30 at #4 TEXAS A6M (L, 7-9) 1/31 at UAB (W, 10-4) 1/3 at UAB (W, 10-4) 1/4 #4 TENNESSEE (L, 5-19 [7]) 1/12 #8 KENTUCKY (L, 1-19) 1/12 #8 KENTUCKY (L, 1-19) 1/13 at Mississippi State (L, 1-8) 1/14 at Mississippi State (L, 1-8) 1/15 at Mississippi State (L, 1-8) 1/16 GEORGIA TECH (W, 12-8) 1/17 #4 TENNESSEE (L, 5-19 [7]) 1/18 at LSU (W, 7-5) 1/19 at Missouri (L, 11-12) 1/10 at Missouri (L, 11-12) 1/17 #21 ALABAMA (W, 15-12) 1/19 MORTH ALABAMA (W, 15-12) 1/19 MORTH ALABAMA (W, 15-12) 1/19 AT WALABAMA (W, 15-12) 1/19 AT WALABAMA (W, 15-12) 1/19 AT WALABAMA (W, 15-8) 1/10 at Missouri (L, 11-12) 1/10 at Missouri (L, 11-12) 1/11 ws. #8 Oregon State (W, 8-7) 1/19 MORTH ALABAMA (W, 15-12) 1/19 at #13 VANDERBILT (W, 8-7) 1/19 AT WALABAMA (W, 15-12) 1/19 AT WALABAMA (W, 15-12) 1/19 AT WALABAMA (W, 15-13) 1/19 AT WALABAMA (W, 15-14) 1/19 AT WALABAMA (W, 8-7) 1/10 AT WALABAMA (W, 8-7) 1/20 AT WALABAMA (W, 8-7) 1/21 AT WALABAMA (W, 8-7) 1/22 AT WALABAMA (W, 8-7) 1/23 AT WALABAMA (W, 8-7) 1/24 AT WALABAMA (W, 8-7) 1/25 AT WALABAMA (W, 8-7) 1/26 AT WALABAMA (W, 8-7) 1/27 AT WALABAMA (W, 8-7) 1/28 AT WALABAMA (W, 8-7) 1/29 AT WALABAMA (W, 8-7) 1/20 AT WALABAMA (W, 8-7) 1/21 AT WALABAMA (W, 8-7) 1/22 AT WALABAMA (W, 8-7) 1/23 AT WALABAMA (W, 8-7) 1/24 AT WALABAMA (•			-									26
4/15 at Alabama (I., 2-4) 4/18 SAMFORD (W, 13-3 [8]) 4/18 SAMFORD (W, 13-3 [8]) 5 1.1 1 0 0 1 2 0 3.00 2 4/18 SAMFORD (W, 13-3 [8]) 6 1.1 1 0 0 1 2 0 3.00 2 4/23 TROY (L, 7-8) L - 3.1 1 2 2 3 3 0 3.52 5 4/30 at #2 South Carolina (L, 7-8) DEC QS IP H R ER BB SO HR ERA N 2/27 SAMFORD (W, 12-3) B1/2 UCONN (L, 4-8) B1/3 UCONN (L, 4-8) B1/3 AIR FORICE (W, 8-4) B1/3 AIR FORICE (W, 8-6) B1/3 AIR FORICE (W, 8-6) B1/3 B1/3 AIR FANANSAS (W, 8-6) B1/3 B1/3 AIR FANANSAS (W, 8-6) B1/3 B1/4 AIR FORICE (W, 12-9) B1/4 B1/4 TENAS SEM (L, 9-10 [12]) B1/4 B1/4 TENAS SEM (L, 9-10 [12]) B1/4 B1/4 TENAS SESE (L, 5-19 [7]) B1/4 B1/4 TENAS SESE SESE SESE SESE SESE SESE SESE	715 at Alabama (L, 2-4)				-									27
A/18 SAMFORD (W, 13-3 [8]) 1.1 1 0 0 0 1 2 0 3.00 2 4/23 TROV (L, 7-8) L - 3.1 1 2 2 3 3 3 0 3.52 5 4/30 at #2 South Carolina (L, 7-8) 0.2 2 2 2 2 2 1 0 4.50 3 2024 - JUNIOR YEAR Date Opp (Res.) DEC QS IP H R ER BB SO HR ERA N 2027 SAMFORD (W, 12-3) 3/2 UCONN (L, 4-8) 1.0 0 0 0 0 1 1 0 0.00 2 3/3 AUSTIN PEAY (L, 6-15) 1.1 0 0 0 0 1 1 0 0.00 1 3/9 AUSTIN PEAY (L, 6-15) 1.1 0 0 0 0 1 1 0 0.00 1 3/9 VS. South Alabama (W, 2-1) W - 2.0 0 0 0 0 1 1 0 0.00 4 3/9 AUSTIN PEAY (L, 6-15) 1.1 1 0 0 0 0 1 1 0 0.00 2 3/2 3 #1 ARKANSAS (W, 8-6) W - 1.2 3 1 1 0 1 0 0 0.00 1 3/3 at #4 Texas A6M (L, 7-9) L - 2.0 3 1 1 0 0 1 0 0.00 1 4/3 at UAB (W,10-4) 1.1 1 0 0 0 2 2 0 1 1.50 3 3/4 at #4 TEXAS A6M (L, 7-10 [12]) 1.1 1 0 0 0 2 2 0 1 1.32 2 4/17 #4 TENNESSEE (L, 5-19 [7]) 0.2 3 5 4 3 0 3.05 4/19 at Mississippi State (L, 1-8) 4/2 at LSU (L, 0-5) 0.2 0 0 0 0 0 0 0 0 0 0 0 0 4/2 at Mississippi State (L, 1-8) 0.2 1 0 0 0 0 0 0 0 0 0 0 0 - 0.0 0 0 0 0 0 0 0 0 - 0.0 0 0 0 0 0 0 0 0 0 - 0.0 0 0 0 0 0 0 0 0 - 0.0 0 0 0 0 0 0 0 0 0 - 0.0 0 0 0 0 0 0 0 0 0 - 0.0 0 0 0 0 0 0 0 0 0 - 0.0 0 0 0 0 0 0 0 0 0 0 - 0.0 0 0 0 0 0 0 0 0 0 0 - 0.0 0 0 0 0 0 0 0 0 0 0 0 - 0.0 0 0 0 0 0 0 0 0 0 0 0 - 0.0 0 0 0 0 0 0 0 0 0 0 0 - 0.0 0 0 0 0 0 0 0 0 0 0 0 - 0.0 0 0 0 0 0 0 0 0 0 0 0 - 0.0 0 0 0 0 0 0 0 0 0 0 0 0 - 0.0 0 0 0 0 0 0 0 0 0 0 0 - 0.0 0 0 0 0 0 0 0 0 0 0 0 - 0.0 0 0 0 0 0 0 0 0 0 0 0 0 - 0.0 0 0 0 0 0 0 0 0 0 0 0 0 - 0.0 0 0 0 0 0 0 0 0 0 0 0 0 - 0.0 0 0 0 0 0 0 0 0 0 0 0 0 - 0.0 0 0 0 0 0 0 0 0 0 0 0 0 0 - 0.0 0 0 0 0 0 0 0 0 0 0 0 0 0 - 0.0 0 0 0 0 0 0 0 0 0 0 0 0 0 - 0.0 0 0 0 0 0 0 0 0 0 0 0 0 0 - 0.0 0 0 0 0 0 0 0 0 0 0 0 0 0 - 0.0 0 0 0 0 0 0 0 0 0 0 0 0 0 - 0.0 0 0 0 0 0 0 0 0 0 0 0 0 0 - 0.0 0 0 0 0 0 0 0 0 0 0 0 0 0 0 - 0.0 0 0 0 0 0 0 0 0 0 0 0 0 0 0 - 0.0 0 0 0 0 0 0 0 0 0 0 0 0 0 0 - 0.0 0 0 0 0 0 0 0 0 0 0 0 0 0 0 - 0.0 0 0 0 0 0 0 0 0 0 0 0 0 0 0 - 0.0 0 0 0 0 0 0 0 0 0 0 0 0 0 0 - 0.0 0 0 0 0 0 0 0 0 0 0 0 0 0	718 SAMFORD (W, 13-3 [8])													17
A/23 TROY (L, 7-8) A/30 at #2 South Carolina (L, 7-8) L - 3.1 1 2 2 3 3 3 0 3.52 5 A/30 at #2 South Carolina (L, 7-8) DEC QS IP H R ER BB SO HR ERA N Date Opp (Res.) DEC QS IP H R ER BB SO HR ERA N DATE OPP (RES.) DATE OPP (RES.) DATE OP	TROY (L, 7-8)	•			-									22 24
### A standard Composition (L, 7-8) - 0.2 2 2 2 2 1 0 4.50 3 ### A standard Composition (L, 7-8) - 0.2 2 2 2 2 2 1 0 4.50 3 ### A standard Composition (L, 7-8) - 0.2 2 2 2 2 2 1 0 4.50 3 ### A standard Composition (L, 7-8) - 0.2 2 2 2 2 2 1 0 4.50 3 ### A standard Composition (L, 7-8) - 0.2 2 2 2 2 2 1 0 4.50 3 ### A standard Composition (L, 4-8) - 0.0 0 0 0 0 0 0 0 0 0 0 0 0 0 0 0 0 0	30				-									59
Date Opp (Res.) DEC OS IP H R ER BB SO HR ERA N	Section Composition Comp	•			-									35
2/27 SAMFORD (W, 12-3)	1.0	<u> 2024 -</u>	- JUNIOR YEAR											
3/2 UCONN (L, 4-8) 3/6 AIR FORICE (W, 8-4) 3/9 AUSTIN PEAY (L, 6-15) 3/9 AUSTIN PEAY (L, 6-15) 3/15 at #8 Vanderbilt (L, 1-11) 3/19 vs. South Alabama (W, 2-1) 3/19 vs. South Alabama (W, 2-1) 3/23 #1 ARKANSAS (W, 8-6) 3/23 #1 ARKANSAS (W, 8-6) 3/36 at #4 Texas A6M (L, 7-9) 4/3 at UAB (W, 10-4) 4/3 at UAB (W, 10-4) 4/4 *1 ENNESSEE (L, 5-19 [7]) 4/12 #8 KENTUCKY (L, 1-9) 4/16 GEORGIA TECH (W, 12-8) 4/19 at Mississippi State (L, 1-8) 4/21 at Mississippi State (L, 1-8) 4/22 at LSU (W, 7-5) 5/4 OLE MISS (L, 4-5) 5/5 OLE MISS (W, 10-9) 5/10 at Missouri (L, 11-12) 5/17 #21 ALABAMA (W, 12-11) 5/18 #21 ALABAMA (W, 12-11) 5/18 #21 ALABAMA (W, 15-8) 3/19 vs. #8 Oregon State (W, 8-7) 3/19 vs. #8 Oregon State (W, 8-7) 3/19 at #2 Georgia (L, 7-11) 4/19 at #2 Georgia (L, 7-6) 5/20 at #2 Georgia (L, 7-11) 5/12 at #24 Kentucky (W, 8-7) 5/2 at #24 Georgia (L, 7-11) 5/22 at #24 Kentucky (W, 8-7) 5/23 at #2 Georgia (L, 7-11) 5/23 at #2 Georgia (L, 7-11) 5/24 at #2 Georgia (L, 7-11) 5/25 at #24 Georgia (L, 7-11) 5/26 at #24 Georgia (L, 7-11) 5/27 at #24 Georgia (L, 7-11) 5/29 at #25 Georgia (L, 7-11) 5/20 at #17 Evas (L, 2-14 [7]) 5/21 at #18 Ceorgia (L, 7-11) 5/22 at #24 Kentucky (W, 8-7) 5/23 at #17 Evas (L, 2-14 [7]) 5/24 at #17 Evas (L, 2-14 [7]) 5/25 at #17 Evas (L, 2-14 [7]) 5/26 at #17 Evas (L, 2-14 [7]) 5/27 at #17 Evas (L, 2-14 [7]) 5/28 at #17 Evas (L, 2-14 [7]) 5/29 at #17 Evas (L, 2-14 [7]) 5/20 at #17 Evas (L, 2-14 [7]) 5/20 at #17 Evas (L, 2-14 [7]) 5/21 at #17 Evas (L, 2-14 [7]) 5/22 at #24 Kentucky (W, 8-7) 5/23 at #17 Evas (L, 2-14 [7]) 5/24 at #17 Evas (L, 2-14 [7]) 5/27 at #17 Evas (L, 2-14 [7]) 5/28 at #17 Evas (L, 2-14	/2 UCONN (L, 4-8) /6 AIR FORICE (W, 8-4) /7 AUSTIN PEAY (L, 6-15) /7 at #8 Vanderbilt (L, 1-11) /7 vs. South Alabama (W, 2-1) /7 ws. South Alabama (W, 2-1) /8 at #4 Texas AGM (L, 7-9) L - 2.0 - 0.1 - 1.0 - 0.0	Date		DEC	QS	ΙP	Н	R	ER	BB	SO	HR	ERA	NP
3/6 AIR FORICE (W, 8-4) 3/9 AUSTIN PEAY (L, 6-15) 3/15 at #8 Vanderbilt (L, 1-11) 3/19 vs. South Alabama (W, 2-1) 3/19 vs. South Alabama (W, 2-1) 3/23 #1 ARKANSAS (W, 8-6) W - 1.2 3 1 1 0 1 0 0.90 2/3/28 at #4 Texas AGM (L, 7-9) 1/3/30 at #4 Texas AGM (L, 7-9) 1/4/3 at UAB (W, 10-4) 1/4/4 #4 TENNESSEE (L, 5-19 [7]) 1/4/4 #4 TENNESSEE (L, 5-19 [7]) 1/4/16 GEORGIA TECH (W, 12-8) 1/4/19 at Mississippi State (L, 1-8) 1/4/21 at Mississippi State (L, 3-4 [8]) 1/4/26 at LSU (L, 0-5) 1/4/28 at LSU (W, 7-5) 1/5/4 OLE MISS (L, 4-5) 1/5/5 OLE MISS (L, 4-5) 1/5/10 at Missouri (L, 11-12) 1/5/17 #21 ALABAMA (W, 12-11) 1/5/18 #21 ALABAMA (W, 12-11) 1/5/18 #21 ALABAMA (W, 15-8) 1/3/3 AUS (W, 8-7) 1/3/3 AUS (W, 8-7) 1/3/3 AUS (W, 8-7) 1/3/3 AUS (W, 8-7) 1/3/4 A	76 AIR FORICE (W, 8-4) 1.0 0 0 0 0 1 0 0.00 1 0 0.00 1 1 0 0.00 1 1 1 0 0.00 1 1 1 0 0.00 1 1 1 0 0.00 1 1 1 0 0.00 1 1 1 1	•		-	-									17
3/9 AUSTIN PEAY (L, 6-15) at #8 Vanderbilt (L, 1-11) at #1 Texas (L, 2-14 [7]) at #8 Vanderbilt (L, 1-11) at #8 Vanderbilt (L, 1-11) at #1 Texas (L, 2-14 [7]) at #8 Vanderbilt (L, 1-11) at #8 Vanderbilt (L, 1-11) at #1 Texas (L, 2-14 [7]) at #1 Texas (L, 2-14 [7])	/9 AUSTIN PEAY (L, 6-15)			-	-									20
3/15 at #8 Vanderbilt (L, 1-11)	/15													15
3/19 vs. South Alabama (W, 2-1) W - 2.0 0 0 0 0 4 0 0.00 3/23 #1 ARKANSAS (W, 8-6) W - 1.2 3 1 1 1 0 1 0 0.90 2 3/28 at #4 Texas AGM (L, 7-9) L - 2.0 3 1 1 1 0 2 0 1.50 3 3/30 at #4 Texas AGM (L, 9-10 [12]) - 0.1 1 0 0 0 0 0 0 1.46 4/3 at UAB (W, 10-4) - 1.1 1 1 0 0 0 2 2 2 0 1.32 2 4/17 #4 TENNESSEE (L, 5-19 [7]) - 0.2 3 5 4 3 0 1 3.77 2 4/12 #8 KENTUCKY (L, 1-9) - 1.0 2 2 2 0 0 1 4.70 3 4/16 GEORGIA TECH (W, 12-8) - 1.0 1 0 0 0 0 0 0 4.41 1 4/19 at Mississippi State (L, 1-8) - 0.2 0 0 0 0 0 1 0 4.24 4/21 at Mississippi State (L, 3-4 [8]) - 1.0 0 0 0 0 0 0 0 0 4.41 1 4/21 at Mississippi State (L, 3-4 [8]) - 1.0 0 0 0 0 0 0 0 3.93 4/28 at LSU (W, 7-5) S - 3.0 1 0 0 2 1 0 3.38 4/28 at LSU (W, 7-5) S - 3.0 1 0 0 0 2 1 0 3.38 4/28 at LSU (W, 7-5) S - 0.2 0 0 0 0 0 2 0 3.27 2 5/5/10 at Missouri (L, 11-12) L - 1.0 5 4 4 0 1 0 4.56 2 5/5/17 #21 ALABAMA (W, 12-11) - 0.1 2 4 4 0 1 0 4.56 2 5/5/18 #21 ALABAMA (W, 12-11) - 0.0 0 0 0 0 0 0 0 0 0 0 0 0 0 0 0 0 0	/19 vs. South Alabama (W, 2-1)			-	-									22 42
# 1 ARKANSAS (W, 8-6)	723 #1 ARKANSAS (W, 8-6)			١٨/	-									42
3/28 at #4 Texas A6M (L, 7-9)	/28 at #4 Texas A6M (L, 7-9)	•			_									24
3/30 at #4 Texas A6M (L,9-10 [12]) 0.1 1 0 0 0 0 0 1.46 4/3 at UAB (W,10-4) 1.1 1 0 0 0 2 2 0 1.32 2 4/7 #4 TENNESSEE (L, 5-19 [7]) 0.2 3 5 4 3 0 1 3.77 2 4/16 GEORGIA TECH (W, 12-8) 1.0 2 2 2 0 0 1.47 3 4/16 GEORGIA TECH (W, 12-8) 1.0 1 0 0 0 0 0 4.41 1 4/19 at Mississippi State (L, 1-8) 0.2 0 0 0 0 1 0 4.24 4/21 at Mississippi State (L, 3-4 [8]) 1.0 0 0 0 0 0 0 4.40 4/26 at LSU (L, 0-5) 0.1 1 0 0 0 1 0 0 3.93 4/28 at LSU (W, 7-5) S - 3.0 1 0 0 2 1 0 3.38 4 4/28 at LSU (W, 7-5) S - 3.0 1 0 0 2 1 0 3.38 4 4/28 at LSU (W, 7-5) S - 3.0 1 0 0 2 1 0 3.38 4 5/4 OLE MISS (L, 4-5) 0.2 0 0 0 0 1 2 0 3.27 2 5/5 OLE MISS (W, 10-9) W - 0.2 1 0 0 1 2 0 3.18 1 5/10 at Missouri (L, 11-12) L - 1.0 5 4 4 0 1 0 4.56 2 5/17 #21 ALABAMA (W, 12-11) 0.1 2 4 4 0 1 0 6.00 1 5/18 #21 ALABAMA (L, 5-12) 0.0 0 0 0 0 0 0 0 0 0 0 0 0 2025 - SENIOR YEAR Date Opp (Res.) DEC QS IP H R ER BB SO HR ERA N 2/15 HOLY CROSS (L, 2-4) 1.0 0 0 0 0 0 5 0 0.00 2 2/25 SAMFORD (W, 15-8) W - 2.2 2 1 1 0 3 0 1.35 3 3/1 vs. #8 Oregon State (W, 8-7) 2.0 2 2 2 2 0 3.27 4 3/8 OLD DOMINION (L, 9-11) 1.1 1 1 1 2 2 0 3.77 1 3/16 #13 VANDERBILT (W, 7-6) 0.2 3 1 1 1 0 0 0 0 3.377 1 3/19 at #24 Kentucky (W, 8-7) W - 1.1 0 0 0 0 0 0 3.377 1 3/19 at #24 Kentucky (W, 8-7 11 W - 1.1 0 0 0 0 0 0 3.35 1	/30 at #4 Texas A&M (L,9-10 [12]) 0.1 1 0 0 0 0 0 1.46 /3 at UAB (W,10-4) 1.1 1 0 0 0 2 2 2 0 1.32 2 /7 #4 TENNESSEE (L, 5-19 [7]) 0.2 3 5 4 3 0 1 3.77 /12 #8 KENTUCKY (L, 1-9) 1.0 2 2 2 0 0 1 4.70 3 /16 GEORGIA TECH (W, 12-8) 1.0 1 0 0 0 0 0 4.41 1 /19 at Mississippi State (L, 1-8) 0.2 0 0 0 0 1 0 4.41 1 /19 at Mississippi State (L, 3-4 [8]) 1.0 0 0 0 0 0 0 0 4.41 1 /21 at Mississippi State (L, 3-4 [8]) 1.0 0 0 0 0 0 0 0 0 4.40 1 /26 at LSU (L, 0-5) 0.1 1 0 0 1 0 0 3.93 1 /28 at LSU (W, 7-5) S - 3.0 1 0 0 2 1 0 3.38 4 /4 OLE MISS (L, 4-5) 0.2 0 0 0 0 2 1 0 3.38 4 /4 OLE MISS (W, 10-9) W - 0.2 1 0 0 1 2 0 3.18 1 /10 at Missouri (L, 11-12) L - 1.0 5 4 4 0 1 0 4.56 2 /17 #21 ALABAMA (W, 12-11) 0.1 2 4 4 0 1 0 6.00 1 /18 #21 ALABAMA (L, 5-12) 0.0 0 0 0 0 0 0 0 0 6.00 D25 - SENIOR YEAR DEC OS IP H R ER BB SO HR ERA N /15 HOLY CROSS (L, 2-4) 1.0 0 0 0 0 1 1 0 0.00 1 /25 SAMFORD (W, 15-8) W - 2.2 2 1 1 0 3 3 1 3.12 3 /1 vs. #8 Oregon State (W, 8-7) 2.0 2 2 2 0 3 1 3.12 3 /1 vs. #8 Oregon State (W, 8-7) 2.0 2 1 0 0 0 0 0 3.77 1 /16 #13 VANDERBILT (W, 7-6) 0.2 1 1 0 0 0 0 0 3.35 1 /19 at #24 Kentucky (W, 8-7) W - 1.1 0 0 0 0 0 0 3.45 1 /19 at #24 Kentucky (W, 8-7) W - 1.1 0 0 0 0 0 0 3.35 1 /19 at #24 Georgia (L, 7-11) 0.2 1 0 0 0 0 0 0 3.35 1 /19 at #1 Texas (L, 2-14 [7]) 0.2 1 0 0 0 0 1 0 3.38 1				_									36
4/7 #4 TENNESSEE (L, 5-19 [7]) 0.2 3 5 4 3 0 1 3.77 2 4/12 #8 KENTUCKY (L, 1-9) 1.0 2 2 2 2 0 0 0 1 4.70 3 4/16 GEORGIA TECH (W, 12-8) 1.0 1 0 0 0 0 0 0 4.41 1 4/19 at Mississippi State (L, 1-8) 0.2 0 0 0 0 0 1 0 4.24 4/21 at Mississippi State (L, 3-4 [8]) 1.0 0 0 0 0 0 0 0 4.00 4/26 at LSU (L, 0-5) 0.1 1 0 0 0 1 0 0 3.93 4/28 at LSU (W, 7-5) S - 3.0 1 0 0 2 1 0 3.38 4 5/4 OLE MISS (L, 4-5) 0.2 0 0 0 0 2 1 0 3.38 4 5/4 OLE MISS (W, 10-9) W - 0.2 1 0 0 1 2 0 3.18 5 5/5 OLE MISS (W, 10-9) W - 0.2 1 0 0 1 2 0 3.18 5 5/10 at Missouri (L, 11-12) L - 1.0 5 4 4 0 1 0 6.00 1 5/18 #21 ALABAMA (W, 12-11) 0.1 2 4 4 0 1 0 6.00 1 5/18 #21 ALABAMA (L, 5-12) 0.0 0 0 0 0 0 0 0 0 0 0 0 0 0 2025 - SENIOR YEAR Date Opp (Res.) DEC OS IP H R ER BB SO HR ERA N 2/15 HOLY CROSS (L, 2-4) 1.0 0 0 0 0 1 1 0 0.00 1 2/15 HOLY CROSS (L, 2-4) 1.0 0 0 0 0 1 1 0 0.00 1 2/19 NORTH ALABAMA (W, 6-2) S - 3.0 0 0 0 0 5 0 0.00 2 2/2/25 SAMFORD (W, 15-8) W - 2.2 2 1 1 0 3 0 1.35 3 3/1 vs. #8 Oregon State (W, 8-7) 2.0 2 2 2 2 0 3 1 3.13 2 3 3/18 OLD DOMINION (L, 9-11) 1.1 1 1 0 3 0 1.35 3 3/18 H13 VANDERBILT (W, 7-6) 0.2 3 1 1 0 0 0 0 0 3.77 1 5/2/2 at #24 Kentucky (W, 8-7) W - 1.1 0 0 0 0 0 0 0 3.377 1 5/2/2 at #24 Kentucky (W, 8-7) W - 1.1 0 0 0 0 0 0 0 3.375 1 4/19 at #11 Texas (L, 2-14 [7]) 2.1 3 1 1 0 0 2 1 3.50 2	/7 #4 TENNESSEE (L, 5-19 [7]) 0.2 3 5 4 3 0 1 3.77 2 #8 KENTUCKY (L, 1-9) 1.0 2 2 2 2 0 0 0 1 4.70 3 #6 GEORGIA TECH (W, 12-8) 1.0 1 0 0 0 0 0 4.41 1 #7 at Mississippi State (L, 1-8) 0.2 0 0 0 0 1 0 4.41 1 #7 at Mississippi State (L, 1-8) 0.2 0 0 0 0 0 1 0 4.24 1 #7 at Mississippi State (L, 3-4 [8]) 1.0 0 0 0 0 0 0 0 4.00 4.00 #7 at LSU (L, 0-5) 0.1 1 0 0 0 1 0 0 3.93 #7 at LSU (W, 7-5)				-					0				4
4/12 #8 KENTUCKY (L, 1-9) 1.0 2 2 2 2 0 0 1 4.70 5 4/16 GEORGIA TECH (W, 12-8) 1.0 1 0 0 0 0 0 0 4.41 1 4/19 at Mississippi State (L, 1-8) 0.2 0 0 0 0 0 1 0 4.24 4/21 at Mississippi State (L, 3-4 [8]) 1.0 0 0 0 0 0 0 0 0 3.93 4/28 at LSU (L, 0-5) 0.1 1 0 0 0 1 0 0 3.93 4/28 at LSU (W, 7-5) S - 3.0 1 0 0 2 1 0 3.38 4 5/4 0LE MISS (L, 4-5) 0.2 0 0 0 0 2 1 0 3.38 4 5/5 0LE MISS (W, 10-9) W - 0.2 1 0 0 1 2 0 3.18 1 5/10 at Missouri (L, 11-12) L - 1.0 5 4 4 0 1 0 4.56 2 5/5/17 #21 ALABAMA (W, 12-11) 0.1 2 4 4 0 1 0 4.56 2 5/18 #21 ALABAMA (W, 12-11) 0.1 2 4 4 0 1 0 6.00 1 5/18 #21 ALABAMA (W, 6-2) S - 3.0 0 0 0 0 0 0 0 0 0 0 0 0 2025 - SENIOR YEAR Date Opp (Res.) DEC QS IP H R ER BB SO HR ERA N 2/15 HOLY CROSS (L, 2-4) 1.0 0 0 0 0 1 1 0 0.00 1 2/19 NORTH ALABAMA (W, 6-2) S - 3.0 0 0 0 0 5 0 0.00 2 2/15 HOLY CROSS (L, 2-4) 1.0 0 0 0 0 1 1 0 0.00 1 3/3/1 vs. #8 Oregon State (W, 8-7) 2.0 2 2 2 0 3 1 3.12 3 3/1 vs. #8 Oregon State (W, 8-7) 2.0 2 2 2 0 3 1 3.65 2 3/16 #13 VANDERBILT (W, 7-6) 1.1 1 1 1 0 3 1 3.65 2 3/16 #13 VANDERBILT (W, 8-7) W - 1.1 0 0 0 0 0 0 3.77 1 5/22 at #24 Kentucky (W, 8-7 W - 1.1 0 0 0 0 0 0 3.37 1 4/19 at #11 Texas (L, 2-14 [7]) 2.1 3 1 1 0 2 1 3.50 2	/12 #8 KENTUCKY (L, 1-9) 1.0 2 2 2 2 0 0 1 4.70 3 1 1/16 GEORGIA TECH (W, 12-8) 1.0 1 0 0 0 0 0 0 4.41 1 1 1 1 1 1 1 2 2 0 3.75 1 1 1 1 1 1 1 2 2 0 3.75 1 1 1 1 1 1 1 2 2 0 3.75 1 1 1 1 1 1 0 0 0 0 0 0 0 1 1 3 1 3.65 2 1 1 1 1 1 1 1 0 0 0 0 0 0 0 1 1 3 1 3.65 2 1 1 1 1 1 1 0 0 0 0 0 0 0 0 1 1 3 1 3.65 2 1 1 1 1 1 1 0 0 0 0 0 0 0 0 1 1 3 1 3.65 2 1 1 1 1 1 1 0 0 0 0 0 0 0 0 0 0 1	4/3	at UAB (W,10-4)	-	-	1.1	1	0	0	2	2	0	1.32	24
4/16 GEORGIA TECH (W, 12-8) 1.0 1 0 0 0 0 0 4.41 1 4/19 at Mississippi State (L, 1-8) 0.2 0 0 0 0 0 1 0 4.24 4/121 at Mississippi State (L, 3-4 [8]) 1.0 0 0 0 0 0 0 0 0 0 4.41 1 4/122 at Mississippi State (L, 3-4 [8]) 1.0 0 0 0 0 0 0 0 0 0 0 0 0 0 0 0 0 0 0	/16 GEORGIA TECH (W, 12-8) 1.0 1 0 0 0 0 0 0 4.41 1 /19 at Mississippi State (L, 1-8) 0.2 0 0 0 0 0 1 0 4.24 /21 at Mississippi State (L, 3-4 [8]) 1.0 0 0 0 0 0 0 0 0 0 4.00 /26 at LSU (L, 0-5) 0.1 1 0 0 0 1 0 0 3.93 /28 at LSU (W, 7-5) S - 3.0 1 0 0 2 1 0 3.38 4 /4 OLE MISS (L, 4-5) 0.2 0 0 0 0 0 2 0 3.27 /5 OLE MISS (W, 10-9) W - 0.2 1 0 0 1 2 0 3.18 1 /10 at Missouri (L, 11-12) L - 1.0 5 4 4 0 1 0 4.56 2 /17 #21 ALABAMA (W, 12-11) 0.1 2 4 4 0 1 0 6.00 /18 #21 ALABAMA (L, 5-12) 0.0 0 0 0 0 0 0 0 6.00 O25 - SENIOR YEAR late Opp (Res.) DEC QS IP H R ER BB SO HR ERA N /19 NORTH ALABAMA (W, 6-2) S - 3.0 0 0 0 0 5 0 0.00 /25 SAMFORD (W, 15-8) W - 2.2 2 1 1 0 0 3 1 3.12 3 /1 vs. #8 Oregon State (W, 8-7) - 2.0 2 2 2 0 3 1 3.12 3 /1 vs. #8 Oregon State (W, 8-7) 2.0 2 2 2 0 3 1 3.32 3 /1 vs. #8 Oregon State (W, 8-7) 2.0 2 3 1 1 0 0 0 0 3.77 1 /16 #13 VANDERBILT (W, 7-6) 0.2 3 1 1 0 0 0 0 3.35 1 /19 at #1 Texas (L, 2-14 [7]) 0.2 1 0 0 0 0 0 0 3.38 1 ABE CHANCELLOR'S AUBURN APPEARANCES	4/7	#4 TENNESSEE (L, 5-19 [7])	-	-	0.2	3	5	4	3	0	1	3.77	26
4/19 at Mississippi State (L, 1-8) 0.2 0 0 0 0 1 0 4.24 4/21 at Mississippi State (L, 3-4 [8]) 1.0 0 0 0 0 0 0 0 0 0 4.00 4/26 at LSU (L, 0-5) 0.1 1 0 0 1 0 0 3.93 4/28 at LSU (W, 7-5) S - 3.0 1 0 0 2 1 0 3.38 4 5/4 OLE MISS (L, 4-5) 0.2 1 0 0 0 2 0 3.27 5/5 OLE MISS (W, 10-9) W - 0.2 1 0 0 0 1 2 0 3.18 1 5/10 at Missouri (L, 11-12) L - 1.0 5 4 4 0 1 0 4.56 2 5/17 #21 ALABAMA (W, 12-11) 0.1 2 4 4 0 1 0 6.00 1 5/18 #21 ALABAMA (L, 5-12) 0.0 0 0 0 0 0 0 0 0 0 0 0 0 2025 - SENIOR YEAR Date Opp (Res.) DEC QS IP H R ER BB SO HR ERA N 2/15 HOLY CROSS (L, 2-4) - 1.0 0 0 0 0 1 1 0 0.00 1 2/25 SAMFORD (W, 15-8) W - 2.2 2 1 1 0 0 3 0 1.35 3 3/1 vs. #8 Oregon State (W, 8-7) - 2.0 2 2 2 0 3 1 3.12 2 3/16 #33 VANDERBILT (W, 7-6) L - 2.1 1 1 1 2 2 0 3.27 4 4/19 at #1 Texas (L, 2-14 [7]) - 0.2 1 0 0 0 0 1 0 3.38 1	/19 at Mississippi State (L, 1-8) 0.2 0 0 0 0 1 0 4.24 /21 at Mississippi State (L, 3-4 [8]) 1.0 0 0 0 0 0 0 0 0 0 4.00 /26 at LSU (L, 0-5) 0.1 1 0 0 1 0 0 3.93 /28 at LSU (W, 7-5) S - 3.0 1 0 0 2 1 0 3.38 /4 OLE MISS (L, 4-5) 0.2 0 0 0 0 2 0 3.27 /5 OLE MISS (W, 10-9) W - 0.2 1 0 0 1 2 0 3.18 1 /10 at Missouri (L, 11-12) L - 1.0 5 4 4 0 1 0 4.56 2 /17 #21 ALABAMA (W, 12-11) 0.1 2 4 4 0 1 0 6.00 /18 #21 ALABAMA (L, 5-12) 0.0 0 0 0 0 0 0 0 6.00 OCC - SENIOR YEAR Inter Opp (Res.) DEC QS IP H R ER BB SO HR ERA N /15 HOLY CROSS (L, 2-4) 1.0 0 0 0 1 1 0 0.00 1 /17 NORTH ALABAMA (W, 6-2) S - 3.0 0 0 0 0 5 0 0.00 1 /18 *25 SAMFORD (W, 15-8) W - 2.2 2 1 1 0 0 3 0 1.35 3 /1 vs. #8 Oregon State (W, 8-7) 2.0 2 2 2 0 3 1 3.12 3 /16 #13 VANDERBILT (W, 7-6) 0.2 3 1 1 0 0 0 0 4.15 1 /17 at #24 Kentucky (W, 8-7) W - 1.1 0 0 0 0 0 3.77 1 /18 *26 CHANCELLOR'S AUBURN APPEARANCES OCS - REDSHIRT JUNIOR YEAR			-	-									31
4/21 at Mississippi State (L, 3-4 [8]) 1.0 0 0 0 0 0 0 0 0 4.00 4/26 at LSU (L, 0-5) 0.1 1 0 0 0 1 0 0 3.93 4/28 at LSU (W, 7-5) S - 3.0 1 0 0 2 1 0 3.38 4 5/4 OLE MISS (L, 4-5) 0.2 0 0 0 0 2 0 3.27 5/5 OLE MISS (W, 10-9) W - 0.2 1 0 0 1 2 0 3.18 1 5/10 at Missouri (L, 11-12) L - 1.0 5 4 4 0 1 0 4.56 2 5/17 #21 ALABAMA (W, 12-11) 0.1 2 4 4 0 1 0 6.00 1 5/18 #21 ALABAMA (L, 5-12) 0.0 0 0 0 0 0 0 0 0 6.00 2025 - SENIOR YEAR Date Opp (Res.) DEC OS IP H R ER BB SO HR ERA N 2/15 HOLY CROSS (L, 2-4) 1.0 0 0 0 1 1 0 0.00 1 2/15 SAMFORD (W, 15-8) W - 2.2 2 1 1 0 3 0 1.35 3 3/1 vs. #8 Oregon State (W, 8-7) 2.0 2 2 2 0 3 1 3.12 3 3/15 at UAB (L, 5-6) L - 2.1 1 1 1 2 2 0 3.27 4 3/8 OLD DOMINION (L, 9-11) 1.1 1 1 1 0 3 1 3.65 2 3/18 #13 VANDERBILT (W, 7-6) - 0.2 3 1 1 0 0 0 0 0 3.77 1 5/22 at #24 Kentucky (W, 8-7) W - 1.1 0 0 0 0 0 0 3.45 1 3/19 at #12 Georgia (L, 7-11) 2.1 3 1 1 0 2 1 3.50 2 4/19 at #11 Texas (L, 2-14 [7]) 0.2 1 0 0 0 1 0 3.38 1	/21 at Mississippi State (L, 3-4 [8]) 1.0 0 0 0 0 0 0 0 0 4.00 /26 at LSU (L, 0-5) 0.1 1 0 0 0 1 0 0 3.93 /28 at LSU (W, 7-5) S - 3.0 1 0 0 2 1 0 3.38 4 /4 OLE MISS (L, 4-5) 0.2 0 0 0 0 2 0 3.27 /5 OLE MISS (W, 10-9) W - 0.2 1 0 0 1 2 0 3.18 7 /10 at Missouri (L, 11-12) L - 1.0 5 4 4 0 1 0 6.00 7 /18 #21 ALABAMA (W, 12-11) 0.1 2 4 4 0 1 0 6.00 7 /18 #21 ALABAMA (L, 5-12) 0.0 0 0 0 0 0 0 0 0 6.00 025 - SENIOR YEAR late Opp (Res.) DEC QS IP H R ER BB SO HR ERA N /15 HOLY CROSS (L, 2-4) 1.0 0 0 0 1 1 0 0.00 1 /19 NORTH ALABAMA (W, 6-2) S - 3.0 0 0 0 0 5 0 0.00 2 /25 SAMFORD (W, 15-8) W - 2.2 2 1 1 0 0 3 0 1.35 3 /1 vs. #8 Oregon State (W, 8-7) - 2.0 2 2 2 0 3 1 3.12 3 /8 OLD DOMINION (L, 9-11) - 1.1 1 1 0 0 0 0 4.15 1 /19 ANDERBILT (W, 7-6) - 0.2 3 1 1 0 0 0 0 3.77 1 /22 at #24 Kentucky (W, 8-7) W - 1.1 0 0 0 0 0 0 3.45 1 /29 at #26 Gorgia (L, 7-11) - 2.1 1 1 0 2 1 3.50 2 /19 at #1 Texas (L, 2-14 [7]) - 0.2 1 0 0 0 1 0 3.38 1													19
4/26 at LSU (L, 0-5)	/26 at LSU (L, 0-5)				-									9
4/28 at LSU (W, 7-5) S - 3.0 1 0 0 2 1 0 3.38 4 5/4 OLE MISS (L, 4-5) 0.2 0 0 0 0 2 0 3.27 2 5/5 OLE MISS (W, 10-9) W - 0.2 1 0 0 1 2 0 3.27 2 5/5 OLE MISS (W, 10-9) W - 0.2 1 0 0 1 2 0 3.18 1 5/10 at Missouri (L, 11-12) L - 1.0 5 4 4 0 1 0 4.56 2 5/5/17 #21 ALABAMA (W, 12-11) 0.1 2 4 4 0 1 0 6.00 1 5/18 #21 ALABAMA (W, 12-11) 0.0 0 0 0 0 0 0 0 0 0 0 0 0 0 5/18 #21 ALABAMA (W, 12-11) 1.0 0 0 0 0 1 1 0 0.00 1 2025 - SENIOR YEAR Date Opp (Res.) DEC QS IP H R ER BB SO HR ERA N 2/15 HOLY CROSS (L, 2-4) 1.0 0 0 0 0 1 1 0 0.00 1 2/19 NORTH ALABAMA (W, 6-2) S - 3.0 0 0 0 0 5 0 0.00 2 2/2/25 SAMFORD (W, 15-8) W - 2.2 2 1 1 1 0 3 0 1.35 3 3/1 vs. #8 Oregon State (W, 8-7) 2.0 2 2 2 0 3 1 3.12 3 3/1 st UAB (L, 5-6) L - 2.1 1 1 1 2 2 0 3.27 4 3/8 OLD DOMINION (L, 9-11) 1.1 1 1 1 0 3 1 3.65 2 3/16 #13 VANDERBILT (W, 7-6) - 0.2 3 1 1 1 0 0 0 4.15 1 5/2/2 at #24 Kentucky (W, 8-7) W - 1.1 0 0 0 0 0 0 3.377 1 5/2/2 at #24 Kentucky (W, 8-7) W - 1.1 0 0 0 0 0 0 3.375 1 3/19 at #11 Texas (L, 2-14 [7]) - 2.1 3 1 1 0 2 1 3.50 2	/28 at LSU (W, 7-5)				-									5
0.2 0 0 0 0 2 0 3.27 2 5/5 OLE MISS (L, 4-5) 0.2 0 0 0 0 2 0 3.27 2 5/5 OLE MISS (W, 10-9) W - 0.2 1 0 0 1 2 0 3.18 1 5/10 at Missouri (L, 11-12) L - 1.0 5 4 4 0 1 0 4.56 2 5/17 #21 ALABAMA (W, 12-11) 0.1 2 4 4 0 1 0 6.00 1 5/18 #21 ALABAMA (L, 5-12) 0.0 0 0 0 0 0 0 0 6.00 2025 - SENIOR YEAR Date Opp (Res.) DEC OS IP H R ER BB SO HR ERA N 2/15 HOLY CROSS (L, 2-4) 1.0 0 0 0 0 1 1 0 0.00 1 2/19 NORTH ALABAMA (W, 6-2) S - 3.0 0 0 0 0 5 0 0.00 1 2/2/19 NORTH ALABAMA (W, 6-2) S - 3.0 0 0 0 0 1 3 1 0 0.00 1 3/3/1 vs. #8 Oregon State (W, 8-7) W - 2.2 2 1 1 0 3 0 1.35 3 3/5 at UAB (L, 5-6) L - 2.1 1 1 1 2 2 0 3.27 4 3/8 OLD DOMINION (L, 9-11) - 1.1 1 1 1 0 3 1 3.65 2 3/8 #3 VANDERBILT(W, 7-6) - 0.2 3 1 1 0 0 0 0 4.15 1 3/8/2 at #24 Kentucky (W, 8-7) W - 1.1 0 0 0 0 0 3.377 1 3/8/2 at #24 Kentucky (W, 8-7) W - 1.1 0 0 0 0 0 3.377 1 3/8/2 at #24 Kentucky (W, 8-7) W - 1.1 0 0 0 0 0 3.35 1 3/8/2 at #24 Georgia (L, 7-11) - 2.1 3 1 1 0 2 1 3.50 2 4/19 at #1 Texas (L, 2-14 [7]) - 0.2 1 0 0 0 0 1 0 3.38 1	74 OLE MISS (L, 4-5) 0.2 0 0 0 0 2 0 3.27 2 1 0 0 0 0 0 2 0 3.27 2 1 0 0 0 0 0 0 0 0 0 0 0 0 0 0 0 0 0 0													9 42
5/5 OLE MISS (W, 10-9)	/5 OLE MISS (W, 10-9)													43 23
L - 1.0 5 4 4 0 1 0 4.56 2	10 at Missouri (L, 11-12)													14
5/17 #21 ALABAMA (W, 12-11) 0.1 2 4 4 0 1 0 6.00 1 5/18 #21 ALABAMA (L, 5-12) 0.0 0 0 0 0 0 0 0 0 0 0 0 0 0 0 0 0	/17 #21 ALABAMA (W, 12-11)	•												29
5/18 #21 ALABAMA (L, 5-12) 0.0 0 0 0 0 0 0 0 0 6.00 2025 - SENIOR YEAR Date Opp (Res.) DEC QS IP H R ER BB SO HR ERA N 2/15 HOLY CROSS (L, 2-4) 1.0 0 0 0 1 1 1 0 0.00 1 2/19 NORTH ALABAMA (W, 6-2) S - 3.0 0 0 0 0 5 0 0.00 2 2/25 SAMFORD (W, 15-8) W - 2.2 2 1 1 1 0 3 0 1.35 3 3/1 vs. #8 Oregon State (W, 8-7) 2.0 2 2 2 0 3 1 3.12 3 3/5 at UAB (L, 5-6) L - 2.1 1 1 1 2 2 0 3.27 4 3/8 OLD DOMINION (L, 9-11) 1.1 1 1 1 0 3 1 3.65 2 3/16 #13 VANDERBILT(W, 7-6) 0.2 3 1 1 0 0 0 0 4.15 1 5/21 at #24 Kentucky (W, 8-7) W - 1.1 0 0 0 0 0 3.47 1 3/29 at #24 Kentucky (W, 8-7 W - 1.1 0 0 0 0 0 3.45 1 3/29 at #2 Georgia (L, 7-11) 2.1 3 1 1 0 2 1 3.50 2 4/19 at #1 Texas (L, 2-14 [7]) 0.2 1 0 0 0 0 1 3.38 1	718 #21 ALABAMA (L, 5-12) 0.0 0 0 0 0 0 0 0 0 0 6.00 O O O O O O O O O													17
Date Opp (Res.) DEC QS IP H R ER BB SO HR ERA N 2/15 HOLY CROSS (L, 2-4) - - - 1.0 0 0 0 0 1 1 0 0.00 1 2/15 HORTH ALABAMA (W, 6-2) S - 3.0 0 0 0 0 5 0 0.00 2 2/25 SAMFORD (W, 15-8) W - 2.2 2 1 1 0 3 0 1.35 3 1 3.12 3 3 1 3.12 3 3 3.12 3 3 3.12 3 3 3.12 3 3 3.12 3 3 3.12 3 3 3.12 3 3 3.12 3 3 3.12 3 3 3.12 3 3 3.13 3.12 3 3 3.13 3.65 2	Atte Opp (Res.) DEC QS IP H R ER BB SO HR ERA N													-
2/15 HOLY CROSS (L, 2-4) 1.0 0 0 0 1 1 0 0.00 1 2/19 NORTH ALABAMA (W, 6-2) S - 3.0 0 0 0 0 5 0 0.00 2 2/25 SAMFORD (W, 15-8) W - 2.2 2 1 1 0 3 0 1.35 3 3/1 vs. #8 Oregon State (W, 8-7) 2.0 2 2 2 0 3 1 3.12 3 3/5 at UAB (L, 5-6) L - 2.1 1 1 1 2 2 0 3.27 4 3/8 OLD DOMINION (L, 9-11) 1.1 1 1 0 3 1 3.65 2 3/16 #13 VANDERBILT (W, 7-6) - 0.2 3 1 1 0 0 0 0 4.15 1 5/21 at #24 Kentucky (W, 8-7) W - 1.1 0 0 0 0 0 0 3.77 1 5/22 at #24 Kentucky (W, 8-7 [11]) W - 1.1 0 0 0 0 0 0 3.45 1 3/19 at #2 Georgia (L, 7-11) - 2.1 3 1 1 0 2 1 3.50 2 4/19 at #1 Texas (L, 2-14 [7]) - 0.2 1 0 0 0 0 3 3.88 1	/15 HOLY CROSS (L, 2-4) 1.0 0 0 0 1 1 1 0 0.00 1 /19 NORTH ALABAMA (W, 6-2)													
2/19 NORTH ALABAMA (W, 6-2) S - 3.0 0 0 0 0 5 0 0.00 2 2/25 SAMFORD (W, 15-8) W - 2.2 2 1 1 0 3 0 1.35 3 3/1 vs. #8 Oregon State (W, 8-7) - 2.0 2 2 2 0 3 1 3.12 3 3/5 at UAB (L, 5-6) L - 2.1 1 1 1 2 2 0 3.27 4 3/8 0LD DOMINION (L, 9-11) - 11 1 1 0 3 1 3.65 2 3/16 #13 VANDERBILT(W, 7-6) - 0.2 3 1 1 0 0 0 0 4.15 1 5/21 at #24 Kentucky (W, 8-7) W - 1.1 0 0 0 0 0 0 3.77 1 5/22 at #24 Kentucky (W, 8-7 [11]) W - 1.1 0 0 0 0 0 0 3.45 1 3/19 at #1 Texas (L, 2-14 [7]) - 0.2 1 0 0 0 1 0 3.38 1	/19 NORTH ALABAMA (W, 6-2)													NP
2/25 SAMFORD (W, 15-8) W - 2.2 2 1 1 1 0 3 0 1.35 3 3/1 vs. #8 Oregon State (W, 8-7) - 2.0 2 2 2 0 3 1 3.12 3 3/5 at UAB (L, 5-6) L - 2.1 1 1 1 2 2 0 3.27 4 3/8 OLD DOMINION (L, 9-11) - 1.1 1 1 0 3 1 3.65 2 3/8 AND OLD DOMINION (L, 9-11) - 1.1 1 1 0 0 0 0 0 4.15 1 5/21 at #24 Kentucky (W, 8-7) W - 1.1 0 0 0 0 0 0 3.77 1 5/22 at #24 Kentucky (W, 8-7[11]) W - 1.1 0 0 0 0 0 3.45 1 3/29 at #2 Georgia (L, 7-11) - 2.1 3 1 1 0 2 1 3.50 2 4/19 at #1 Texas (L, 2-14 [7]) - 0.2 1 0 0 0 1 0 3.38 1	/25 SAMFORD (W, 15-8)													13
3/1 vs. #8 Oregon State (W, 8-7) - 2.0 2 2 2 0 3 1 3.12 3 3/5 at UAB (L, 5-6) L - 2.1 1 1 1 2 2 0 3.27 4 3/8 OLD DOMINION (L, 9-11) - 1.1 1 1 0 3 1 3.65 2 3/16 #13 VANDERBILT(W, 7-6) - 0.2 3 1 1 0 0 0 0 4.15 1 5/21 at #24 Kentucky (W, 8-7) W - 1.1 0 0 0 0 0 3.77 1 5/22 at #24 Kentucky (W, 8-7) W - 1.1 0 0 0 0 0 3.45 1 3/29 at #2 Georgia (L, 7-11) - 2.1 3 1 1 0 2 1 3.50 2 4/19 at #1 Texas (L, 2-14 [7]) - 0.2 1 0 0 0 1 0 3.38 1	/1 vs. #8 Oregon State (W, 8-7) 2.0 2 2 2 2 0 3 1 3.12 3. /5 at UAB (L, 5-6) L - 2.1 1 1 1 2 2 0 3.27 4 /8 OLD DOMINION (L, 9-11) 1.1 1 1 1 0 3 1 3.65 2 /16 #13 VANDERBILT(W, 7-6) 0.2 3 1 1 0 0 0 0 4.15 1 /21 at #24 Kentucky (W, 8-7) W - 1.1 0 0 0 0 0 0 3.77 1 /22 at #24 Kentucky (W, 8-7 [11]) W - 1.1 0 0 0 0 0 0 3.45 1 /29 at #2 Georgia (L, 7-11) 2.1 3 1 1 0 2 1 3.50 2 /19 at #1 Texas (L, 2-14 [7]) 0.2 1 0 0 0 1 0 3.38 1 ABE CHANCELLOR'S AUBURN APPEARANCES 025 - REDSHIRT JUNIOR YEAR													27
3/5 at UAB (L, 5-6) L - 2.1 1 1 1 2 2 0 3.27 4 3/8 OLD DOMINION (L, 9-11) 1.1 1 1 1 0 3 1 3.65 2 3/16 #13 VANDERBILT(W, 7-6) 0.2 3 1 1 0 0 0 0 4.15 1 5/21 at #24 Kentucky (W, 8-7) W - 1.1 0 0 0 0 0 3.77 1 5/22 at #24 Kentucky (W, 8-7 W - 1.1 0 0 0 0 0 3.45 1 3/29 at #2 Georgia (L, 7-11) - 2.1 3 1 1 0 2 1 3.50 2 4/19 at #1 Texas (L, 2-14 [7]) - 0.2 1 0 0 0 1 0 3.38 1	/5 at UAB (L, 5-6) L - 2.1 1 1 1 2 2 0 3.27 4 /8 OLD DOMINION (L, 9-11) 1.1 1 1 1 0 3 1 3.65 2 /16 #13 VANDERBILT(W, 7-6) 0.2 3 1 1 0 0 0 0 4.15 1 /21 at #24 Kentucky (W, 8-7) W - 1.1 0 0 0 0 0 0 3.77 1 /22 at #24 Kentucky (W, 8-7 [11]) W - 1.1 0 0 0 0 0 0 3.45 1 /29 at #2 Georgia (L, 7-11) - 2.1 3 1 1 0 2 1 3.50 2 /19 at #1 Texas (L, 2-14 [7]) - 0.2 1 0 0 0 1 0 3.38 1 ABE CHANCELLOR'S AUBURN APPEARANCES 025 - REDSHIRT JUNIOR YEAR													32
3/8 OLD DOMINION (L, 9-11) 1.1 1 1 1 0 3 1 3.65 2 3/16 #13 VANDERBILT(W, 7-6) 0.2 3 1 1 1 0 0 0 4.15 1 5/21 at #24 Kentucky (W, 8-7) W - 1.1 0 0 0 0 0 0 3.77 1 5/22 at #24 Kentucky (W, 8-7 [11]) W - 1.1 0 0 0 0 0 0 3.45 1 3/29 at #2 Georgia (L, 7-11) - 2.1 3 1 1 0 2 1 3.50 2 4/19 at #1 Texas (L, 2-14 [7]) 0.2 1 0 0 0 1 0 3.38 1	/8 OLD DOMINION (L, 9-11) 1.1 1 1 1 0 3 1 3.65 2 /16 #13 VANDERBILT(W, 7-6) 0.2 3 1 1 0 0 0 4.15 1 /21 at #24 Kentucky (W, 8-7) W - 1.1 0 0 0 0 0 0 3.77 1 /22 at #24 Kentucky (W, 8-7 [11]) W - 1.1 0 0 0 0 0 0 0 3.45 1 /29 at #2 Georgia (L, 7-11) - 2.1 3 1 1 0 2 1 3.50 2 /19 at #1 Texas (L, 2-14 [7]) - 0.2 1 0 0 0 1 0 3.38 1 ABE CHANCELLOR'S AUBURN APPEARANCES 025 - REDSHIRT JUNIOR YEAR		2											31 ⊿n
3/16 #13 VANDERBILT(W, 7-6) 0.2 3 1 1 0 0 0 4.15 1 5/21 at #24 Kentucky (W, 8-7) W - 1.1 0 0 0 0 0 0 3.77 1 5/22 at #24 Kentucky (W, 8-7 [11]) W - 1.1 0 0 0 0 0 0 3.45 1 3/29 at #2 Georgia (L, 7-11) - 2.1 3 1 1 0 2 1 3.50 2 4/19 at #1 Texas (L, 2-14 [7]) - 0.2 1 0 0 0 1 0 3.38 1	/16 #13 VANDERBILT(W, 7-6) 0.2 3 1 1 0 0 0 4.15 1 /21 at #24 Kentucky (W, 8-7) W - 1.1 0 0 0 0 0 0 3.77 1 /22 at #24 Kentucky (W, 8-7 [11]) W - 1.1 0 0 0 0 0 0 0 3.45 1 /29 at #2 Georgia (L, 7-11) - 2.1 3 1 1 0 2 1 3.50 2 /19 at #1 Texas (L, 2-14 [7]) - 0.2 1 0 0 0 1 0 3.38 1 ABE CHANCELLOR'S AUBURN APPEARANCES 025 - REDSHIRT JUNIOR YEAR													40
5/21 at #24 Kentucky (W, 8-7) W - 1.1 0 0 0 0 0 0 3.77 1 5/22 at #24 Kentucky (W, 8-7 [11]) W - 1.1 0 0 0 0 0 0 3.45 1 3/29 at #2 Georgia (L, 7-11) - 2.1 3 1 1 0 2 1 3.50 2 4/19 at #1 Texas (L, 2-14 [7]) - 0.2 1 0 0 0 1 0 3.38 1	/21 at #24 Kentucky (W, 8-7) W - 1.1 0 0 0 0 0 0 3.77 1 /22 at #24 Kentucky (W, 8-7 [11]) W - 1.1 0 0 0 0 0 0 0 3.45 1 /29 at #2 Georgia (L, 7-11) - 2.1 3 1 1 0 2 1 3.50 2 /19 at #1 Texas (L, 2-14 [7]) - 0.2 1 0 0 0 1 0 3.38 1 ABE CHANCELLOR'S AUBURN APPEARANCES 025 - REDSHIRT JUNIOR YEAR				-									25 13
5/22 at #24 Kentucky (W, 8-7 [11]) W - 1.1 0 0 0 0 0 0 3.45 1 3/29 at #2 Georgia (L, 7-11) - 2.1 3 1 1 0 2 1 3.50 2 4/19 at #1 Texas (L, 2-14 [7]) - 0.2 1 0 0 0 1 0 3.38 1	/22 at #24 Kentucky (W, 8-7 [11]) W - 1.1 0 0 0 0 0 0 3.45 1 /29 at #2 Georgia (L, 7-11) - 2.1 3 1 1 0 2 1 3.50 2 /19 at #1 Texas (L, 2-14 [7]) - 0.2 1 0 0 0 1 0 3.38 1 ABE CHANCELLOR'S AUBURN APPEARANCES 025 - REDSHIRT JUNIOR YEAR				_									13
3/29 at #2 Georgia (l., 7-11) 2.1 3 1 1 0 2 1 3.50 2 4/19 at #1 Texas (L, 2-14 [7]) 0.2 1 0 0 0 1 0 3.38 1	/29 at #2 Georgia (L, 7-11) 2.1 3 1 1 0 2 1 3.50 2 /19 at #1 Texas (L, 2-14 [7]) 0.2 1 0 0 0 1 0 3.38 1 ABE CHANCELLOR'S AUBURN APPEARANCES 025 - REDSHIRT JUNIOR YEAR													10
4/19 at #1Texas (L, 2-14 [7]) 0.2 1 0 0 0 1 0 3.38 1	/19 at #1 Texas (L, 2-14 [7]) 0.2 1 0 0 0 1 0 3.38 1 ABE CHANCELLOR'S AUBURN APPEARANCES 025 - REDSHIRT JUNIOR YEAR				_									28
	ABE CHANCELLOR'S AUBURN APPEARANCES 025 - REDSHIRT JUNIOR YEAR				-									12
ADE CHANCELLODIC AUDURN APPEARANCES	025 - REDSHIRT JUNIOR YEAR													



 DEC
 QS
 IP
 H
 R
 ER
 BB
 SO
 HR
 ERA
 NP

 1.0
 0
 0
 2
 1
 0
 0.00
 31

 0
 1
 1
 1
 0
 0
 1
 6.75
 9

Date Opp (Res.)

3/25 vs. South Alabama (W, 13-5)

4/15 at Jacksonville State (W, 4-3)

<u>Date</u> 2/16 2/23 3/2 3/9	CHRISTIAN CHATTE	RTON	'S A	UBU	RN	AP	PE/	RAI	NCE:	<u> </u>		
2/16 2/23 3/2	FRESHMAN YEAR Opp (Res.)	DEC	ns	ΙP	н	D	ED	RR	sn	ΗD	ERA	NF
2/23 3/2	*HOLY CROSS (W, 14-6)	-	-	5.1		4	4	0	5	1	6.75	77
3/2	*WRIGHT STATE (W, 9-4)	_	_	4.1		1	1	3	3	0	4.66	7
	*vs. Baylor (W, 7-4)	W	_	5.0		1	1	2	9	1	3.68	70
	*OLD DOMINION (W, 7-3)	-	_	5.2		1	0	1	6	0	2.66	83
3/16	*#13 VANDERBILT (W, 7-6)	_	_	3.1		5	5	2	1	3	4.18	6
3/10	*at #24 Kentucky (L, 0-6)	Ĺ	_	0.1		5	5	2	0	0	6.00	28
3/23	*at #2 Georgia (L, 6-9 [10])	-	_	0.1		2	2	3	1	0	6.66	28
	*at #15 Georgia Tech (W, 9-8)	-	-	3.0		1	1	1	2	0	6.26	62
4/8 4/15	*at Jacksonville State (W, 4-3)	-	X	6.0		2	0	0	8	0	5.13	73
4/ 13	at Jacksonville State (VV, 4-5)	_	^	0.0		_	U	U	O	U	3.13	/.
	SAMUEL DUTTO	N'S A	UBL	JRN /	٩PF	PEA	RAI	NCES	5			
<u> 2025 -</u> Date	SENIOR YEAR Opp (Res.)	DEC	05	ΙP	Н	R	ER	ВВ	50	HR	ERA	NI
2/15	*HOLY CROSS (L, 1-4)	L	-	4.1		3	1	3	7	0	2.08	80
2/21	*WRIGHT STATE (W, 11-0 [7])	W	_	5.2			0	1	7	0	0.90	7
2/28	*vs. Ohio State (W, 13-0 [7])	W	Χ	6.0		0	0	0	9	0	0.56	8
3/7	*OLD DOMINION (W, 10-4)	-	_	4.2		2	2	1	5	1	1.31	89
3/14	*#13 VANDERBILT (W, 6-2)	W	Х	7.0		2	2	1	6	1	1.63	9:
3/21	*at #24 Kentucky (W, 8-7)	-	-	5.0		4	4	0	4	0	2.48	85
3/28	*at #2 Georgia (L, 1-4)	L	_	4.1		4	4	2	7	2	3.16	79
4/4	*#8 ALABAMA (W, 10-0 [7])	W	Х	7.0		0	0	2	6	0	2.66	9:
4/11	*#3 LSU (W, 8-4)	W	X	6.0		0	0	2	7	0	2.34	10
4/17	*at #1 Texas (L, 2-3)	-	-	5.2		2	2	0	6	0	2.43	80
1, 1,	ut 11 1 texus (E, 2 5)			5.2	Ü	-	-	Ü	Ü	Ü	2.15	0.
2025 -	CADE FISHER JUNIOR YEAR	'S AU	BUR	N AP	PE	AR	ANC	ES				
Date	Opp (Res.)	DEC	QS								ERA	NI
2/14	*HOLY CROSS (W, 4-1)	-	-	3.1		1	1	3	5	0	2.70	48
3/1	*vs. #8 Oregon State (W, 8-7)	-	-	1.2		2	2	3	3	1	5.40	39
3/8	*OLD DOMINION (L, 9-11)	-	-	2.0	2	1	1	1	4	0	5.14	38
3/15	*#13 VANDERBILT (L, 6-8)	-	-	2.1	2	3	3	2	4	0	6.75	50
3/22	*at #24 Kentucky (W, 8-7 [11])	-	-	4.0	2	1	1	1	1	1	5.40	56
3/29	*at #2 Georgia (L, 7-11)	-	-	4.0	1	0	0	5	4	0	4.15	75
4/5	*#8 ALABAMA (L, 5-6)	-	-	3.0	4	2	2	2	4	0	4.45	68
4/12	*#3 LSU (W, 4-2)	W	-	5.0	3	1	1	1	6	1	3.91	84
4/18	*at #1 Texas (L, 3-8)	L	-	3.1	6	4	4	1	6	0	4.71	69
	GRIFFIN GRAV	FS' ΔΙ	IRIII	ΟΝ Δ	DD	FΔE	ΔΝ	CES				
2024 -	FRESHMAN YEAR	LJ AC	,,,,,,,,,,,,,,,,,,,,,,,,,,,,,,,,,,,,,,,	KIV A		LAI	LANIN	CLJ				
Date	Opp (Res.)	DEC	QS	ΙP	Н	R	ER	BB	SO	HR	ERA	NF
2/20	UAB (W, 7-2)	W	-	2.0	1	0	0	0	2	0	0.00	26
2/27	SAMFORD (W, 12-3)	-	-	0.1	1	2	1	2	0	0	3.86	22
3/6	AIR FORCE (W, 8-4)	-	-	0.2	2	0	0	1	2	0	3.00	22
4/13	#8 KENTUCKY (L, 8-13)	-	-	1.1	1	2	2	2	3	1	6.23	28
4/19	at Mississippi State (L, 1-8)	-	-	0.0	2	3	3	1	0	0	12.46	12
5/18	#21 ALABAMA (L, 5-12)	-	-	1.0	0	0	0	0	3	0	10.12	17
2025 -	SOPHOMORE YEAR											
Date	Opp (Res.)	DEC	05	ΙP	Н	R	ER	ВВ	SO	HR	ERA	NF
2/16	HOLY CROSS (W, 14-6)	-	-	1.0		0	0	0	0	0	0.00	
2/19	NORTH ALABAMA (W, 6-2)	W	_	1.0		0	0	1	1	0	0.00	20
3/8	OLD DOMINION (L, 9-11)	L	_	0.2		3	3	1	1	0	10.12	25
3/23	at #24 Kentucky (L, 0-6)	-	_	2.0		1	1	0	3	0	7.71	27
4/1	UAB (L, 2-4)	_	_	3.0			0	0	3	0	4.70	40
	#8 ALABAMA (W, 7-5)	W	_	2.1		0	0	1	2	0		34
4/5 4/12	#3 LSU (W, 3-2)			3.1		2	2	4	3	0	3.60	
4/13 4/18	at #1 Texas (L, 3-8)	W	-	1.1		0	0	2	1	0	4.05 3.68	5°
+/ 10	at #1 16xa3 (L, 3-0)	_	_	1.1		U	U	2	٠	U	3.00	٦.
חסר	RYAN HETZLEI	R'S AI	JBU	RN A	PP	EAF	RAN	CES				
<u> 2025 -</u> Date	SOPHOMORE YEAR Opp (Res.)	DEC	QS	ΙP	Н	R	ER	ВВ	50	HR	ERA	NF
2/21	WRIGHT STATE (W, 11-0 [7])	-	-	1.0			0	0	0	0	0.00	10
	vs. Ohio State (W, 13-0 [7])	-	-	1.0	0	0	0	0	1	0	0.00	8
2/28	vs. Baylor (W, 7-4)	-	-	1.0		1	0	0	1	0	0.00	22
	OLD DOMINION (W, 10-4)	-	-	1.0		0	0	0	2	0	0.00	12
3/2		-	-	1.0		0	0	0	1	0	0.00	1
3/2 3/7	vs. UT Martin (W, 6-1)	S	-	1.0		0	0	0	3	0	0.00	17
3/2 3/7 3/11			_	1.0		0	0	0	1	0	0.00	13
3/2 3/7 3/11 3/16	#13 VANDERBILT(W, 7-6)	S				4	4	0	0	0	4.70	19
3/2 3/7 3/11 3/16 3/21	#13 VANDERBILT(W, 7-6) at #24 Kentucky (W, 8-7)			11.7				9	9		0	
3/2 3/7 3/11 3/16 3/21 3/22	#13 VANDERBILT(W, 7-6) at #24 Kentucky (W, 8-7) at #24 Kentucky (W, 8-7 [11])	S -	-	0.2 3 n				1	っ	n	3 30	Δſ
3/2 3/7 3/11 3/16 3/21 3/22 3/29	#13 VANDERBILT(W, 7-6) at #24 Kentucky (W, 8-7) at #24 Kentucky (W, 8-7 [11]) at #2 Georgia (L, 6-9 [10])	S - -	-	3.0	1	0	0	1	2	0 n	3.38 3.95	40
3/2 3/7 3/11 3/16 3/21 3/22 3/29 4/5	#13 VANDERBILT(W, 7-6) at #24 Kentucky (W, 8-7) at #24 Kentucky (W, 8-7 [11]) at #2 Georgia (L, 6-9 [10]) #8 ALABAMA (W, 7-5)	S - - S	-	3.0 3.0	1 2	0 2	0 2	1	1	0	3.95	48
3/2 3/7 3/11 3/16 3/21 3/22 3/29 4/5 4/12	#13 VANDERBILT(W, 7-6) at #24 Kentucky (W, 8-7) at #24 Kentucky (W, 8-7 [11]) at #2 Georgia (L, 6-9 [10])	S - -	-	3.0	1 2 3	0	0					48 3!
3/2 3/7 3/11 3/16 3/21 3/22 3/29 4/5 4/12	#13 VANDERBILT(W, 7-6) at #24 Kentucky (W, 8-7) at #24 Kentucky (W, 8-7 [11]) at #2 Georgia (L, 6-9 [10]) #8 ALABAMA (W, 7-5) #3 LSU (W, 4-20 at #1 Texas (L, 2-14 [7])	S - - S S	-	3.0 3.0 2.1 3.1	1 2 3 6	0 2 1 4	0 2 1 4	1 0 1	1 1	0	3.95 3.94	48 3!
3/2 3/7 3/11 3/16 3/21 3/22 3/29 4/5 4/12	#13 VANDERBILT(W, 7-6) at #24 Kentucky (W, 8-7) at #24 Kentucky (W, 8-7 [11]) at #2 Georgia (L, 6-9 [10]) #8 ALABAMA (W, 7-5) #3 LSU (W, 4-20	S - - S S	-	3.0 3.0 2.1 3.1	1 2 3 6	0 2 1 4	0 2 1 4	1 0 1	1 1	0	3.95 3.94	48 3!
3/2 3/7 3/11 3/16 3/21 3/22 3/29 4/5 4/12 4/19	#13 VANDERBILT(W, 7-6) at #24 Kentucky (W, 8-7) at #24 Kentucky (W, 8-7 [11]) at #2 Georgia (L, 6-9 [10]) #8 ALABAMA (W, 7-5) #3 LSU (W, 4-20 at #1 Texas (L, 2-14 [7])	S - - S - - N'S AL	- - - - - JBUI	3.0 3.0 2.1 3.1	1 2 3 6	0 2 1 4	0 2 1 4	1 0 1 CES	1 1 3	0 0 0	3.95 3.94	40 48 39 68
3/2 3/7 3/11 3/16 3/21 3/22 3/29 4/5 4/12 4/19	#13 VANDERBILT(W, 7-6) at #24 Kentucky (W, 8-7) at #24 Kentucky (W, 8-7 [11]) at #2 Georgia (L, 6-9 [10]) #8 ALABAMA (W, 7-5) #3 LSU (W, 4-20 at #1 Texas (L, 2-14 [7])	S - - S - - N'S AL	- - - - - JBUI	3.0 3.0 2.1 3.1	1 2 3 6	0 2 1 4	0 2 1 4	1 0 1 CES	1 1 3	0 0 0	3.95 3.94 5.12	48 35 68
3/2 3/7 3/11 3/16 3/21 3/22 3/29 4/5 4/12 4/19 2025 - Date 2/18	#13 VANDERBILT(W, 7-6) at #24 Kentucky (W, 8-7) at #24 Kentucky (W, 8-7) at #2 Georgia (L, 6-9 [10]) #8 ALABAMA (W, 7-5) #3 LSU (W, 4-20 at #1 Texas (L, 2-14 [7]) IETT JOHNSTO SOPHOMORE YEAR Opp (Res.)	S - - S S - - N'S AL	- - - - - JBUI	3.0 3.0 2.1 3.1 RN A	1 2 3 6 PPI	0 2 1 4 EAF	0 2 1 4 RAN ER	1 0 1 CES	1 1 3	0 0 0	3.95 3.94 5.12	48 35 68 NF
	#13 VANDERBILT(W, 7-6) at #24 Kentucky (W, 8-7) at #24 Kentucky (W, 8-7 [11]) at #2 Georgia (L, 6-9 [10]) #8 ALABAMA (W, 7-5) #3 LSU (W, 4-20 at #1 Texas (L, 2-14 [7]) IETT JOHNSTO SOPHOMORE YEAR Opp (Res.) #24 TROY (W, 7-6)	S S S	- - - - JBU I QS	3.0 3.0 2.1 3.1 RN A IP 2.0	1 2 3 6 PPI H	0 2 1 4 EAF 0	0 2 1 4 RAN ER 0	1 0 1 CES BB 0	1 1 3 50 4	0 0 0 HR	3.95 3.94 5.12 ERA 0.00	48 35 68 NF 28
3/2 3/7 3/11 3/16 3/21 3/22 3/29 4/5 4/12 4/19 2025 - Date 2/18 2/23	#13 VANDERBILT(W, 7-6) at #24 Kentucky (W, 8-7) at #24 Kentucky (W, 8-7 [11]) at #24 Georgia (L, 6-9 [10]) #8 ALABAMA (W, 7-5) #3 LSU (W, 4-20 at #1Texas (L, 2-14 [7])	S - S S - N'S AL DEC W	- - - - JBUI QS - -	3.0 3.0 2.1 3.1 RN A IP 2.0 2.0	1 2 3 6 PP I 1	0 2 1 4 EAF 0 0	0 2 1 4 RAN ER 0 0	1 0 1 CES BB 0 3	1 1 3 <u>50</u> 4 0	0 0 0 HR 0	3.95 3.94 5.12 ERA 0.00 0.00	48 35 68 NF 28 33

					@ <i>I</i>	١U	BUI	RNE	BAS	EB	ALL	
3/25	vs. South Alabama (W, 13-5)	W	-	2.0	0	0	0	2	2	0	1.93	33
3/29	at #2 Georgia (L, 6-9 [10])	-	-	0.0	1	2	2	0	0	1	3.86	5
4/8 4/15	at #15 Georgia Tech (W, 9-8) at Jacksonville State (W, 4-3)	-	-	1.0 0.1	2	2	2	1 2	0 1	1 0	5.23 5.06	29 17
4/15	at #1 Texas (L, 2-14 [7])	-	_	0.1		1	0	0	0	1	4.76	10
·												
2024 -	<u>CONNER McBRIE</u> - FRESHMAN YEAR	JE'S P	IORI	JKN /	API	PEA	IKA	NLES	2			
Date	Opp (Res.)	DEC	QS		Н		ER		SO	HR	ERA	NP
2/20	*UAB (W, 7-2) *SAMFORD (W. 12-3)	-	-	3.2	2	1	1	2	4	0	2.45	59
2/27 3/6	*AIR FORCE (W, 8-4)	W	-	5.0 5.0		1	1 2	0	5 4	0 1	2.08 2.63	63 70
3/12	*vs. Troy (W, 8-2)	W	-	5.0		1	1	2	2	1	2.41	70
3/21	*#1 ARKANSAS (L, 0-1)	L	-	4.0		1	1	2	4	1	2.25	70
3/28 4/6	*at #4 Texas A&M (L, 7-9) *#4 TENNESSEE (L, 2-12 [7])	- L	-	3.0 1.2		6 5	6 5	2	3	2 1	4.21 5.60	70 49
4/12	#8 KENTUCKY (L, 1-9)	-	-	4.2		2	2	2	7	1	5.34	75
4/19	at Mississippi State (L, 1-8)	-	-	1.1	1	3	1	4	1	0	5.40	40
4/27 5/5	at LSU (L, 2-3) OLE MISS (W, 10-9)	L -	-	0.2 1.1	2	1	1	1	1 0	0	5.56 6.11	13 28
5/17	#21 ALABAMA (L, 5-12)	-	-	1.1	2		0	1	2	0	5.89	33
	HAYDEN MURPH	IV'S A	IIRI	IDN /	۸DI	DΕΔ	DΔ	NCE				
2023 -	- FRESHMAN YEAR											
Date	Opp (Res.)	DEC		1P 0.2			ER n		50 n		ERA	<u>NP</u> 9
2/19 2/26	INDIANA (L, 2-11) USC (T, 12-12)	-	-	1.1	1	0	0	0	0	0	0.00	9 21
3/5	LIPSCOMB (W.4-3)	-	-	1.2		1	1	0	0	0	2.45	28
3/11	SOUTHEASTERN (L, 3-8)	-	-	0.2		0	0	0	0	0	2.08	12
3/21 4/2	vs. South Alabama (W, 6-5) at #2 Florida (L, 8-17)	-	-	2.0 1.0		2	2 5	1	0 2	1 2	4.26 9.82	32 22
4/2	TEXAS A&M (L, 6-12)	-	-	3.0		4	4	1	1	0	10.45	64
4/16	at Alabama (L, 1-6)	-	-	0.2		1	1	1	2	0	10.64	18
4/18	SAMFORD (W, 13-3 [8])	W	-	3.1		3	3	0	2	0	10.05	41
4/23 5/5	*TROY (L, 7-8) #1 LSU (L, 0-3)	-	-	2.0 1.0	0	5	5 0	2	2	2	11.57 10.90	57 11
5/13	at Ole Miss (W,13-5)	-	-	0.2	1	1	1	0	0	1	11.00	11
2024 -	- SOPHOMORE YEAR											
Date		DEC					ER		50		ERA	NP
2/20 2/24	UAB (W, 7-2) vs. Wichita State (W, 19-8 [7])	-	-	0.1 1.0	1	0	0	0	1 1	0	0.00	6 17
3/2	UCONN (L, 4-8)	-	-	1.0		0	0	0	1	0	0.00	18
3/9	AUSTIN PEAY (L, 6-15)	-	-	0.1		1	1	2	0	0	3.37	14
3/15	at #8 Vanderbilt (L, 1-11) at UAB (W, 10-4)	-	-	1.0 2.0		2	2	1	1	0	7.36	27
4/3 4/9	ALABAMA STATE (L, 2-3)	-	-	1.0	1	1	0	1	1	0	4.76 4.05	18 18
4/16	GEORGIA TECH (W, 12-8)	W	-	1.0	1	1	1	0	2	1	4.70	14
4/19	at Mississippi State (L, 1-8)	-	-	2.0		0	0	2	1	0	3.72	28
4/26 5/3	at LSU (L, 0-5) OLE MISS (L, 7-11)	-	-	1.0 2.0	1	0	0 1	1 0	0 1	0	3.37 3.55	16 27
5/7	at Georgia Tech (W, 7-2)	-	-	1.0		1	1	0	2	0	3.95	25
5/12	at Missouri (W, 9-7)	-	-	2.0		1	1	0	2	1	4.02	23
5/17	#21 ALABAMA (W, 12-11)	S	-	1.0	2	1	1	0	2	0	4.32	24
<u>2025 -</u> Date	- <u>JUNIOR YEAR</u> Opp (Res.)	DEC	ns	ΙP	Ц	D	ED	ВВ	sn	НΒ	ERA	NP
2/15	HOLY CROSS (L, 2-4)	-	-	1.0	1	1	1	1	1	0	9.00	18
2/23	WRIGHT STATE (W, 9-4)	-	-	1.0		0	0	1	1	0	4.50	17
3/1	vs. #8 Oregon State (W, 8-7) OLD DOMINION (L, 9-11)	-	-	0.1		2	1	1	0 2	0	7.71	24 18
3/8 3/15	#13 VANDERBILT (L, 6-8)	-	-	2.0		0	0	1	2	0	9.00 5.40	30
3/22	at #24 Kentucky (W, 8-7 [11])	-	-	0.2		0	0	0	1	0	4.76	19
3/25	vs. South Alabama (W, 13-5)	-	-	1.0		0	0	0	1	0	4.05	18
3/29 4/19	at #2 Georgia (L, 6-9 [10]) at #1 Texas (L, 2-14 [7])	L -	-	0.0	2	3 4	2	1 1	0	0 1	6.75 9.45	13 15
	CARSON MYER	ς, νι	IRIII	RN A	יסק	ΕΔΕ	ΙΔΝ	CFS				
	- JUNIOR YEAR											
Date	Opp (Res.)	DEC					ER		50		ERA	NP 7F
2/18 2/24	*EKU (W, 9-1) *vs. #10 Virginia (L, 4-6)	W L	X -	6.0 4.1	3	0	0 2	1 3	8 2	0	0.00 1.74	75 82
3/3	*UCONN (W, 8-2)	-	-	4.0	3	1	1	4	0	1	1.88	60
3/9	*AUSTIN PEAY (L, 6-15)	L	-	3.0	7	4	4	0	3	2	3.63	56
3/16 3/23	*at #8 Vanderbilt (L, 5-13) #1 ARKANSAS (W, 8-6)	L -	-	3.1 1.2	6 2	4	4	2	2 1	1 0	4.79 4.84	69 40
3/30	at #4 Texas A&M (L, 9-10 [12])	-	-	2.1	3	1	1	1	2	0	4.74	49
4/5	#4 TENNESSEE (W, 9-5)	W	-	3.2	3	0	0	3	4	0	4.13	63
4/11 4/21	#8 KENTCUKY (L, 5-6) *at Mississippi State (L, 3-4 [8])	L -	- X	4.1 6.0	5 4	2	2 1	2 1	2 5	1 0	4.13 3.72	72 89
4/21	*at LSU (W, 7-5)	-	-	4.0	5	4	4	1	э 1	1	4.22	72
5/5	*OLE MISS (W, 10-9)	-	-	0.2	4	5	5	2	0	2	5.19	28
5/11 5/17	at Missouri (W, 12-2 [8]) #21 ALABAMA (W, 12-11)	S -	-	3.0 1.0	2	1	1 0	3 1	4 1	0	5.05 4.94	55 28
/۱ / د	"ELALADAMA (VV, 12-11)	-	-	1.0		U	U	'	1	U	7.34	20



2025 -	- SENIOR YEAR											
Date	Opp (Res.)	DEC	QS	ΙP	Н	R	ER	BB	50	HR	ERA	NP
2/14	HOLY CROSS (W, 4-1)	S	-	3.0	1	0	0	0	3	0	0.00	32
2/18	*#24 TROY (W, 7-6)	-	-	1.2	7	5	5	1	1	0	9.64	53
3/1	vs. #8 Oregon State (W, 8-7)	-	-	2.0	1	0	0	1	2	0	6.75	23
3/5	at UAB (L, 5-6)	-	-	0.2	0	0	0	0	0	0	6.14	8
3/9	OLD DOMINION	S	-	3.1	3	2	2	1	4	1	5.91	55
3/14	#13 VANDERBILT (W, 6-2)	-	-	2.0	0	0	0	1	5	0	4.97	25
3/18	ALABAMA STATE (W, 13-9)	S	-	3.0	3	1	0	0	1	0	4.02	36
3/21	at #24 Kentucky (W, 8-7)	-	-	0.2	1	0	0	0	0	0	3.86	15
3/23	at #24 Kentucky (L, 0-6)	-	-	1.2	1	0	0	0	2	0	3.50	32
3/29	at #2 Georgia (L, 6-9 [10])	-	-	4.2	2	0	0	0	10	0	2.78	78
4/5	#8 ALABAMA (L, 5-6)	L	-	2.1	3	2	2	0	2	1	3.24	33
4/11	#3 LSU (W, 8-4)	-	-	2.2	3	1	1	0	4	0	3.25	45
4/17	at #1 Texas (L, 2-3)	L	-	0.2	1	1	1	1	1	1	3.49	20

ALEX PETROVIC'S AUBURN APPEARANCES

2024	- FRESHMAN YEAR											
Date	Opp (Res.)	DEC	QS	ΙP	Н	R	ER	BB	SO	HR	ERA	NP
3/9	AUSTIN PEAY (L, 6-15)	-	-	1.0	1	1	0	1	2	0	0.00	26
3/19	vs. South Alabama (W, 2-1)	-	-	3.0	1	1	1	0	4	1	2.25	37
3/26	JAX STATE (W, 13-3 [7]	-	-	1.0	2	0	0	1	3	0	1.80	30
3/29	at #4 Texas A&M (L, 8-12)	-	-	1.1	5	2	2	0	2	2	4.26	46
4/3	at UAB (W, 10-4)	-	-	1.1	0	0	0	0	2	0	3.52	21
4/7	#4 TENNESSEE (L, 5-19 [7])	-	-	1.2	4	3	3	0	2	2	5.79	32
4/13	#8 KENTUCKY (L, 8-13)	-	-	1.2	1	1	1	1	2	0	5.73	30

2025 -	SOPHOMORE YEAR											
Date	Opp (Res.)	DEC	QS	ΙP	Н	R	ER	ВВ	50	HR	ERA	NP
2/16	HOLY CROSS (W, 14-6)	-	-	1.2	0	0	0	1	1	0	0.00	36
2/22	*WRIGHT STATE (W, 11-1 [7])	-	-	2.2	2	1	1	1	5	0	2.08	34
3/5	at UAB (L, 5-6)	-	-	2.1	3	1	1	0	5	0	2.70	41
3/11	*vs. UT Martin (W, 6-1)	W	-	5.1	1	1	1	1	8	0	2.25	61
3/18	*ALABAMA STATE (W, 13-9)	-	-	3.2	5	5	5	0	2	1	4.60	45
3/25	*vs. South Alabama (W, 13-5)	-	-	1.0	1	2	1	0	1	1	4.86	20
4/1	*UAB (L, 2-4)	-	-	2.0	1	0	0	1	3	0	4.34	32

SAXON ROBERTS' AUBURN APPEARANCES

2025 -	- FRESHMAN YEAR											
Date	Opp (Res.)	DEC	QS	ΙP	Н	R	ER	BB	50	HR	ERA	NP
3/25	vs. South Alahama (W. 13-5)	-	_	N.2	1	3	2	3	2	n	27.00	35

JACKSON SANDERS' AUBURN APPEARANCES

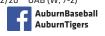
2025 -	JUNIOR YEAR											
Date	Opp (Res.)	DEC	QS	ΙP	Н	R	ER	BB	50	HR	ERA	NP
2/15	HOLY CROSS (L, 2-4)	-	-	2.0	0	0	0	2	2	0	0.00	26
2/18	#24 TROY (W, 7-6)	-	-	2.1	2	1	1	1	2	0	2.08	42
2/22	WRIGHT STATE (W, 11-1 [7])	W	-	2.1	3	0	0	0	1	0	1.35	21
2/25	SAMFORD (W, 15-8)	-	-	0.2	1	0	0	0	0	0	1.23	12
3/2	vs. Baylor (W, 7-4)	-	-	2.0	3	0	0	0	1	0	0.96	35
3/7	OLD DOMINION (W, 10-4)	-	-	0.2	2	2	2	2	0	0	2.70	26
3/15	#13 VANDERBILT(L, 6-8)	-	-	1.0	0	0	0	0	0	0	2.45	5
3/18	ALABAMA STATE (W, 13-9)	-	-	0.0	2	1	1	1	0	0	3.27	10
3/22	at #24 Kentucky (W, 8-7 [11])	-	-	0.1	0	0	0	1	0	0	3.18	14
3/25	vs. South Alabama (W, 13-5)	-	-	0.1	0	0	0	0	1	0	3.09	3
4/1	UAB (L, 2-4)	L	-	2.1	2	4	4	3	0	1	5.14	35
4/8	at #15 Georgia Tech (W, 9-8)	-	-	0.1	3	1	1	0	1	0	5.65	12
4/15	at Jacksonville State (W, 4-3)			0.2	0	0	0	1	1	0	5.40	13

BEN SCHORR'S AUBURN APPEARANCES 2024 - REDSHIRT IUNIOR YEAR

<u> 2024 -</u>	REDSHIRT JUNIUR YEAR												
Date	Opp (Res.)	DEC	QS	ΙP	Н	R	ER	BB	50	HR	ERA	NP	
3/10	AUSTIN PEAY (W, 24-5 [7])	-	-	0.1	0	0	0	0	1	0	0.00	3	
3/29	at #4 Texas A&M (L, 8-12)	-	-	0.2	0	0	0	0	0	0	0.00	5	
3/30	at #4 Texas A&M (L, 9-10 [12])	L	-	1.1	2	1	1	0	1	0	3.86	20	
4/6	#4 TENNESSEE (L, 2-12 [7])	-	-	0.1	0	0	0	0	0	0	3.37	5	
4/7	#4 TENNESSEE (L, 5-19 [7])	-	-	0.1	0	0	0	0	0	0	3.00	5	
4/12	#8 KENTUCKY (L, 1-9)	-	-	0.1	1	1	1	0	0	1	5.40	11	
4/13	#8 KENtUCKY (L, 8-13)	-	-	0.1	2	2	2	1	0	1	9.82	19	
5/7	at Georgia Tech (W, 7-2)	W	-	2.0	1	0	0	2	0	0	6.35	27	
5/12	at Missouri (W, 9-7)	-	-	1.0	2	1	1	0	0	0	6.75	12	
5/18	#21 ALABAMA (L, 5-12)	-	-	0.2	1	1	1	1	1	0	7.36	23	
2025 -	REDSHIRT SENIOR YEAR												
		DEC	0.5	ın		_				un	ED 4	NID	
Date	Opp (Res.)	DEC	QS	IP	Н	К	ER	BB	50	HR	ERA	NP	
3/25	vs. South Alabama (W, 13-5)	-	-	1.0	0	0	0	0	1	0	0.00	13	
4/1	UAB (L, 2-4)	-	-	1.2	3	0	0	0	2	0	0.00	23	
4/8	at #15 Georgia Tech (W, 9-8)	-	-	0.1	2	3	3	1	0	0	9.00	19	
4/15	at Jacksonville State (W, 4-3)	W	-	1.2	0	0	0	0	4	0	5.79	22	
4/18	at #1 Texas (L, 3-8)	-	-	0.1	0	0	0	0	1	0	5.40	4	

CAM TILLY'S AUBURN APPEARANCES

2024 -	- FRESHMAN YEAR										
Date	Opp (Res.)	DEC	QS	ΙP	Н	R EF	R BB	50	HR	ERA	NP
2/16	EKU (W, 17-6 [7])	-	-	1.0	2	1	1 0	0	0	9.00	10
2/20	IIAB (\M 7-2)	_	_	1 0	Π	n r	n n	1	Π	450	7



2(2) (40) (44) 75	20
2/23 vs. #18 lowa (W, 7-5) W - 2.0 1 0 0 0 3 0 2.25 3/3 UCONN (W, 8-2) W - 4.0 3 1 1 1 2 0 2.25	29 49
3/3 UCONN (W, 8-2) W - 4.0 3 1 1 1 2 0 2.25 3/10 AUSTIN PEAY (W, 24-5 [7]) W - 2.1 1 1 1 0 1 0 2.61	49 37
3/16 at #8 Vanderbilt (L, 5-13) 1.2 6 7 7 3 2 0 7.50	49
3/21 #1 ARKANSAS (I, 0-1) - 2.2 0 0 0 1 2 0 6.14	45
3/29 at #4 Texas AGM (L, 8-12) 0.1 2 4 3 1 0 1 7.80	21
3/30 at #4 Texas A6M (L, 9-10 [12]) 1.0 0 0 0 2 2 0 7.31	25
4/7 #4 TENNESSEE (L, 5-19 [7]) 1.0 1 0 0 1 2 0 6.88	31
4/13 #8 KENTUCKY (L, 8-13) 0.2 2 4 4 2 0 0 8.66	26
4/23 FLORIDA A&M (W, 11-1 [7]) 2.0 0 0 0 4 0 7.78	23
4/27 at LSU (L, 2-3) - 3.0 2 0 0 2 7 0 6.75	57
5/5 OLE MISS (W, 10-9) - 1.2 0 0 0 1 1 0 6.29	21
2025 - SOPHOMORE YEAR	
Date Opp (Res.) DEC QS IP H R ER BB SO HR ERA	NP
2/14 HOLY CROSS (W, 4-1) W - 2.2 1 0 0 0 2 0 0.00	25
4/18 #24 TROY (W, 7-6) 3.0 0 0 0 2 7 0 0.00	52
2/23 WRIGHT STATE (W, 9-4) 1.2 3 3 3 0 3 1 3.68	33
3/1 vs. #8 Oregon State (W, 8-7) W - 2.1 1 1 1 1 4 1 3.72	35
3/8 OLD DOMINION (L, 9-11) 3.0 1 1 1 3 3 0 3.55	54
3/15 #13 VANDERBILT(L, 6-8) L - 1.2 1 3 3 3 0 0 4.40	42
3/22 at #24 Kentucky (W, 8-7 [11]) 1.0 0 0 0 0 3 0 4.11	15
3/28 at #2 Georgia (L, 1-4) 3.2 2 0 0 1 7 0 3.32	68
4/5 #8 ALABAMA (L, 5-6) 3.2 3 2 2 0 2 0 3.57	55
4/11 #3 LSU (W, 8-4) 0.1 0 3 3 2 1 0 4.70	21
4/17 at #1 Texas (L, 2-3) 1.1 1 0 0 0 2 0 4.44	21
DVI AN MATTEL AUDUDNI ADDEAD ANCES	
DYLAN WATTS' AUBURN APPEARANCES	
2024 - SOPHOMORE YEAR Date Opp (Res.) DEC QS IP H R ER BB SO HR ERA	NP
2/20 UAB (W. 7-2) 1.0 2 1 1 1 0 0 9.00	16
2/27 SAMFORD (W, 12-3) 1.0 2 1 1 1 0 0 9.00 1.2 0 0 0 0 1 0 3.38	19
3/6 AIR FORCE (W, 8-4) - 1.0 1 1 1 0 2 0 4.91	22
3/9 AUSTIN PEAY (L, 6-15) - 2.1 6 3 0 0 4 0 3.00	45
3/16 at #8 Vanderbilt (L, 5-13) - 2.1 4 2 2 0 2 0 4.32	38
3/19 vs. South Alabama (W. 2-1) S - 1.0 1 0 0 0 1 0 3.86	12

1		DYLAN WAT	S' AUL	BURI	N AP	PE/	<u>AR</u>	ANL	<u>E5</u>				
	2024 -	SOPHOMORE YEAR											
	Date	Opp (Res.)	DEC	QS	ΙP	Н	R	ER	BB	50	HR	ERA	NP
	2/20	UAB (W, 7-2)	-	-	1.0	2	1	1	1	0	0	9.00	16
	2/27	SAMFORD (W, 12-3)	-	-	1.2	0	0	0	0	1	0	3.38	19
	3/6	AIR FORCE (W, 8-4)	-	-	1.0	1	1	1	0	2	0	4.91	22
	3/9	AUSTIN PEAY (L, 6-15)	-	-	2.1	6	3	0	0	4	0	3.00	45
	3/16	at #8 Vanderbilt (L, 5-13)	-	-	2.1	4	2	2	0	2	0	4.32	38
	3/19	vs. South Alabama (W, 2-1)	S	-	1.0	1	0	0	0	1	0	3.86	12
	3/26	JAX STATE (W, 13-3 [7]	-	-	1.0	0	0	0	0	2	0	3.48	15
	3/28	at #4 Texas A&M (L, 7-9)	-	-	2.2	1	0	0	0	3	0	2.77	31
	4/5	*#4 TENNESSEE (W, 9-5)	-	-	1.1	6	5	5	0	3	2	5.65	30
	4/11	*#8 KENTUCKY (L, 5-6)	-	-	2.1	5	4	2	1	1	0	5.94	63
	4/19	*at Mississippi State (L, 1-8)	L	-	4.0	5	2	2	1	1	1	5.66	45
	4/26	*at LSU (L, 0-5)	L	-	5.2	3	2	2	0	9	2	5.13	80
	5/3	*OLE MISS (L, 7-11)	L	-	3.0	6	5	5	1	2	2	6.14	54
	5/10	at Missouri (L, 11-12)	-	-	0.2	2	3	1	2	1	0	6.30	40
	5/18	#21 ALABAMA (L, 5-12)	L	-	0.1	3	3	3	0	1	0	7.12	14

ı	2025 -	IUNIOR YEAR											
ı	Date	Opp (Res.)	DEC	OS	ΙP	Н	R	ER	ВВ	รถ	HR	ERA	NP
ı	2/16	HOLY CROSS (W. 14-6)	W	-	1.0	1		2	3	2	0	18.00	32
ı	2/22	WRIGHT STATE (W, 11-1 [7])	-	_	2.0	0	0	0	0	2	0	6.00	25
ı	2/25	SAMFORD (W. 15-8)	_	_	2.0	1	0	0	0	5	0	3.60	25
ı	3/2	vs. Baylor (W, 7-4)	-	-	1.0	3	2	2	1	1	1	6.00	26
ı	3/8	OLD DOMINION (L, 9-11)	-	-	1.1	4	4	4	1	3	0	9.82	39
ı	3/15	#13 VANDERBILT(L, 6-8)	-	-	1.0	0	0	0	0	2	0	8.64	10
ı	3/18	ALABAMA STATE (W, 13-9)	-	-	0.0	1	2	2	2	0	0	10.80	15
ı	3/23	at #24 Kentucky (L, 0-6)	-	-	4.0	1	0	0	2	2	0	7.30	60
ı	3/29	at #2 Georgia (L, 6-9 [10])	-	-	1.0	3	2	2	0	1	0	8.10	19
ı	4/5	#8 ALABAMA (W, 7-5)	-	-	1.0	0	0	0	0	0	0	7.53	13
ı	4/8	at #15 Georgia Tech (W, 9-8)	W	-	3.1	4	1	1	0	1	0	6.62	52
ı	4/13	#3 LSU (W, 3-2)	S	-	1.2	1	0	0	0	2	0	6.05	24
ı	4/18	at #1 Texas (L. 3-8)	-	_	3.0	4	4	3	1	3	0	6.45	56



SUPERLATIVES AND MISCELLANEOUS NOTES

STARTS BY	DOCITI	ION
		OIV
STARTING PITCHE		
Samuel Dutton	10	7-3
Christian Chattert		7-2
Cade Fisher	9	4-5
Andreas Alvarez	6	4-2
Alex Petrovic	5	4-1
Carson Myers	1	1-0
CATCHER		
Chase Fralick	27	19-8
Ike Irish	10	7-3
Lucas Steele	2	1-1
Cale Stricklin	1	0-1
FIRST BASE		
Cooper McMurray	40	27-13
SECOND BASE		
Chris Rembert	26	16-10
Eric Snow	12	11-1
Deric Fabian	1	0-1
Addison Klepsch	1	0-1
THIRD BASE		
Eric Snow	25	14-11
Eric Guevara	14	12-2
Chase Fralick	1	1-0
SHORTSTOP		
Deric Fabian	39	27-12
Eric Snow	1	0-1
LEFT FIELD		
Bub Terrell	20	13-7
Bristol Carter	12	10-2
Cade Belyeu	7	4-3
Jett Johnston	1	0-1
jett jonnston		0 1
CENTER FIELD	21	1C F
Cade Belyeu		16-5
Bristol Carter	19	11-8
RIGHT FIELD		14.0
Ike Irish	23	14-9
Bub Terrell	9	7-2
Chris Rembert	4	4-0
Cole Edwards	2	1-1
Addison Klepsch	2	1-1
DESIGNATED HITT		
Lucas Steele	23	14-9
Chase Fralick	9	6-3
Chris Rembert	5	4-1
Eric Guevara	1	1-0
Ike Irish	1	1-0
Bub Terrell	1	1-0

	2025 AUBURN & OPPONENT	HIGHS
TEAM BATTING	AUBURN	OPPONENT
Runs in a game	15, vs. Samford (2/25)	14, Texas (4/19)
Runs in an inning	8, vs. Ohio State [2nd] (2/28)	6, two times
Most Hits in a game	16, vs. Holy Cross (2/16)	15, Texas (4/19)
Fewest Hits in a game	2, at Kentucky (3/23)	2, three times
Hits in an inning	6, at Jax State (4/15)	6, four times
2B in a game	6, vs. Alabama (4/4)	4, Vandy (3/15)
3B in a game	1, four times	1, six times
HR in a game	4, three times	4, Texas (4/19)
SB in a game	5, two times	4, Kentucky (3/21)
LOB in a game	13, two times	11, two times
K in a game	14, at Georgia (3/28)	16, Old Dominion (3/8)
BB in a game	10, at Georgia Tech (4/8)	8, South Alabama (3/25)
	_	, , ,
TEAM PITCHING	AUBURN (2.(2)	OPPONENT (2 (20)
K in a game	16, vs. Old Dominion (3/8)	14, Georgia (3/28)
BB in a game	8, vs. S. Alabama (3/25)	10, Georgia Tech (4/8)
Pitchers used	8, vs. S. Alabama (3/25)	9, Samford (2/25)
Total Quality Starts	5	1, Bowker [VU] (3/16)
TEAM FIELDING	AUBURN	OPPONENT
Errors in a game	5, vs. S. Alabama (3/25)	4, Holy Cross (2/16)
DP turned in a game	3, two times	3, UAB (4/1)
_		
IND. BATTING	AUBURN	OPPONENT (2.12)
Hits in a game	5, Irish at UK (3/22)	4, Jorge [ODU] (3/8)
Runs in a game	4, Belyeu vs. HC (2/16)	4, Jorge [ODU] (3/8)
2B in a game	2, two times	2, four times
3B in a game	1, four times	1, six times
HR in a game	2, four times	2, Schuessler [Texas] (4/19)
RBI in a game	5, Irish vs. S. Alabama (3/25)	8, Schuessler {Texas] (4/19)
XBH in a game	3, Irish [2B, 2 HR], two times	3, Schuessler [Texas] (4/19)
SB in a game	3, two times	2, Montoya [UK] (3/21)
BB in a game	3, three times	3, two times
HBP in a game	2, Belyeu, two times	2, three times
K in a game	5, McMurray at Georgia (3/28)	4, two times
Hitting Streak	11, Geuvara (2/14-4/11)	3, 20 times
Consec. G w/HR	3, Irish (current)	
IND. PITCHING	AUBURN	· ·
K by a starter	9, three times	6, four times
K by a reliever	10, Myers at Georgia (3/29)	8, Smith [UGA] (3/28)
BB by a starter	5, Fisher at Georgia (3/29)	5, Erdmann [OSU] (2/28)
BB by a reliever	4, Graves vs. LSU (4/13)	6, Colon [ASU] (3/18)
IP by a starter	7.0, Dutton, two times	7.0, Bowker [VU] (3/16)
IP by a reliever	4.2, Myers at Georgia (3/29)	5.0, Smith [UGA] (3/28)
MISCELLANEOUS	AUBURN	
Biggest comeback win	5, vs. Vandy (3/16)	
Biggest blown lead loss	7, vs. Old Dominion (3/8)	
Largest margin of victor		1
		l de la companya de
Largest margin of defeat		
Longest game, Time	4:13, at Kentucky (3/22)	
Longest game, Time (9 i		
Shortest game, Time (9		
Longest game, Innings	11, at Kentucky (3/22)	
Largest crowd, Home	7,231, vs. LSU (4/12)	
Largest crowd, Road	7,328, at Texas (4/19)	
Largest crowd, Neutral	5,433, vs. Oregon State [Ar	lington] (3/1)

STARTS BY	ORD	ER
LEADOFF		
Eric Snow	31	22-9
Bristol Carter Cade Belyeu	7 1	4-3 0-1
Chris Rembert	i	1-0
2ND SPOT Cade Belyeu	10	9-1
Cooper McMurray	10	8-2
Chris Rembert	10	6-4
lke Irish Eric Snow	8 1	3-5
Bub Terrell	1	0-1 1-0
3RD SPOT		
lke Irish Deric Fabian	22 5	16-6 3-2
Lucas Steele	5	1-4
Bub Terrell	4	4-0
Cooper McMurray	3 1	2-1 1-0
Eric Guevara	'	1-0
CLEANUP Cooper McMurray	25	16-9
Cade Belyeu ´	5 4 3 2	3-2
Chase Fralick	4	4-0
Lucas Steele Deric Fabian	3	1-2 2-0
lke Irish	1	1-0
sTH SPOT		
Bub Terrell	11	7-4
Deric Fabian Chase Fralick	7 5 3 2 2 1	7-0 3-2
Chris Rembert	5	3-2
Cade Belyeu	3	1-2
Eric Guevara	3	2-1
lke Irish	2	2-0 1-1
Cooper McMurray Eric Snow	1	0-1
Lucas Steele	1	1-0
6TH SPOT	9	7-2
Lucas Steele Chris Rembert	8	7-2 4-4
Bub Terrell	7	6-1
Chase Fralick	4	2-2
Eric Guevara	5	4-1 2-1
Deric Fabian Cade Belyeu	2	1-1
Bristol Carter	7 4 5 3 2	0-1
Cole Edwards	1	1-0
7TH SPOT Bristol Carter	9	6-3
Deric Fabian	7 7 6 4 3	5-2
Chris Rembert	7	6-1
Chase Fralick	6	3-3
Bub Terrell Lucas Steele	3	2-2 3-0
Eric Snow	2	1-1
Cade Belyeu Ike Irish	1 1	1-0 0-1
	'	0-1
8TH SPOT Chase Fralick	16	12-4
Cade Belyeu	6	5-1
Bub Terrell	6	3-3
Lucas Steele Addison Klepsch	6 3 2 2 2 1	2-1 1-1
Chris Rembert	2	2-0
Eric Snow	2	1-1
Deric Fabian	1	0-1
Eric Guevara	1 1	1-0
Jett Johnston	1	0-1
9TH SPOT Deric Fabian	15	8-7
Bristol Carter	11	9-2
Eric Guevara	5 2	5-0
Chase Fralick Chris Rembert	2	2-0 2-0
Cole Edwards	2 1	2-0 0-1
Addison Klepsch	1	0-1
Eric Snow	1	1-0
Lucas Steele Cale Stricklin	1 1	1-0 0-1
Care Jurunill	'	U-1







PITCHING NOTES

2025 BULLPEN BY N	UMBERS
Total App	127
Saves/Opp	10/13
IR/IRS	120/53
BA Against	.235
ERA	4.76

SAV	ES/OPF
Parker Carlson	1/2
Ryan Hetzler	4/4
Jett Johnston	1/1
Hayden Murphy	0/2
Carson Myers	3/3
Dylan Watts	1/1

INHERITED RUNNERS/S	CODER
INHERITED RUNNERS/S	LUKEL
John Armstrong	18/8
Parker Carlson	17/6
Griffin Graves	6/2
Ryan Hetzler	3/0
Jett Johnston	12/7
Hayden Murphy	4/4
Carson Myers	16/9
Alex Petrovic	3/1
Jackson Sanders	15/7
Ben Schorr	4/2
Cam Tilly	14/3
Dylan Watts	8/4

1ST BATTER FACED/RE	TIRED
Andreas Alvarez	3/0
John Armstrong	12/8
Parker Carlson	11/9
Abe Chancellor	2/2
Griffin Graves	8/5
Ryan Hetzler	12/8
Jett Johnston	11/8
Mason Koch	1/1
Hayden Murphy	9/4
Carson Myers	12/9
Alex Petrovic	2/1
Saxon Roberts	1/0
Jackson Sanders	13/9
Ben Schorr	5/4
Cam Tilly	11/8
Dylan Watts	13/8

RI	LIEF ERA
Mason Koch	. 0.00
Carson Myers	. 2.03
Alex Petrovic	. 2.25
Parker Carlson	. 3.38
Griffin Graves	. 3.68
Cam Tilly	. 4.44
Jett Johnston	. 4.76
John Armstrong	. 5.11
Ryan Hetzler	. 5.12
Jackson Sanders	. 5.40
Ben Schorr	. 5.40
Dylan Watts	. 6.45
Abe Chancellor	. 6.75
Andreas Alvarez	. 7.45
Hayden Murphy	. 9.45
Saxon Roberts	. 27.00

2025 Auburn Baseball Team Game-by-Game for Auburn (as of Apr 19, 2025) Pitching (All games)

Date	Opponent	ip	h	г	er	bb	S O	2b	3b	hr	w p	bk	hbp	dр	ibb	score	w-l	SV	ега
Feb 14	HOLY CROSS	9.0	2	1	1	3	10	1	0	0	2	0	3	1	0	4-1	1-0	1	1.00
Feb 15	HOLY CROSS	9.0	7	4	2	7	11	1	1	0	0	0	0	2	0	2-4	1-1	1	1.50
Feb 16	HOLY CROSS	9.0	7	6	6	4	8	3	0	1	2	0	3	0	0	14-6	2-1	1	3.00
Feb 18	TROY	9.0	9	6	6	4	14	3	1	0	0	0	0	0	0	7-6	3-1	1	3.75
Feb 19	NORTH ALABAMA	9.0	4	2	2	3	15	0	0	1	0	0	0	2	0	6-2	4-1	2	3.40
Feb 21	WRIGHT STATE	7.0	7	0	0	1	7	0	0	0	0	0	0	2	0	11-0	5-1	2	2.94
Feb 22	WRIGHT STATE	7.0	5	1	1	1	8	0	0	0	0	0	0	1	0	11-1	6-1	2	2.75
Feb 23	WRIGHT STATE	9.0	8	4	4	7	7	1	0	1	0	0	2	2	0	9-4	7-1	2	2.91
Feb 25	SAMFORD	9.0	11	8	6	1	11	3	0	0	3	1	2	0	0	15-8	8-1	2	3.27
Feb 28	vs Ohio State	7.0	2	0	0	0	10	0	0	0	0	0	1	0	0	13-0	9-1	2	3.00
Mar 01	vs Oregon State	9.0	9	7	6	6	13	1	0	3	1	0	1	3	0	8-7	10-1	3	3.29
Mar 02	vs Baylor	9.0	9	4	3	3	12	2	0	2	0	0	0	1	0	7-4	11-1	3	3.26
Mar 05	at UAB Blazers	8.2	11	6	6	5	10	2	0	0	2	0	1	0	0	5-6	11-2	3	3.50
Mar 07	OLD DOMINION	9.0	11	4	4	3	9	2	0	1	0	0	0	2	0	10-4	12-2	3	3.53
Mar 08	OLD DOMINION	9.0	12	11	11	6	16	2	0	1	1	1	1	1	0	9-11	12-3	3	4.06
Mar 09	OLD DOMINION	9.0	6	3	2	2	10	1	0	1	1	0	0	0	0	7-3	13-3	4	3.92
Mar 11	vs UT Martin	9.0	3	1	1	1	10	0	0	0	1	0	0	1	0	6-1	14-3	4	3.74
*Mar 14	VANDERBILT	9.0	6	2	2	2	11	0	0	1	0	0	0	1	0	6-2	15-3	4	3.64
*Mar 15	VANDERBILT	9.0	7	8	6	6	10	4	0	0	1	0	1	1	0	6-8	15-4	4	3.77
*Mar 16	VANDERBILT	9.0	10	6	6	2	6	1	1	3	0	0	1	0	0	7-6	16-4	5	3.89
Mar 18	ALABAMA STATE	9.0	11	9	8	3	5	3	0	1	0	0	0	0	0	13-9	17-4	6	4.09
*Mar 21	at Kentucky	9.0	13	7	7	0	8	2	0	1	2	1	2	0	0	8-7	18-4	7	4.23
*Mar 22	at Kentucky	11.0	10	7	7	3	7	3	0	1	4	0	5	0	0	8-7	19-4	7	4.31
*Mar 23	at Kentucky	8.0	6	6	6	4	7	1	0	0	2	0	3	0	0	0-6	19-5	7	4.40
Mar 25	vs South Alabama	9.0	3	5	3	8	12	0	0	1	0	0	0	0	0	13-5	20-5	7	4.34
*Mar 28	at Georgia Bulldogs	8.0	6	4	4	3	14	0	0	2	2	0	2	0	0	1-4	20-6	7	4.35
*Mar 29	at Georgia Bulldogs	8.0	14	11	10	6	8	1	0	2	1	0	2	2	0	7-11	20-7	7	4.58
*Mar 29	at Georgia Bulldogs	9.0	10	9	8	5	15	1	0	1	0	0	1	1	0	6-9	20-8	7	4.71
Apr 01	UAB BLAZERS	9.0	6	4	4	4	8	1	1	1	0	0	0	3	0	2-4	20-9	7	4.68
*Apr 04	ALABAMA	7.0	2	0	0	2	6	1	0	0	0	0	0	1	0	10-0	21-9	7	4.56
*Apr 05	ALABAMA	9.0	10	6	6	2	8	2	1	1	1	0	2	0	0	5-6	21-10	7	4.61
*Apr 05	ALABAMA	9.0	6	5	5	4	5	1	0	1	0	0	1	0	0	7-5	22-10	8	4.62
Apr 08	at Georgia Tech	9.0	13	8	8	4	6	3	1	1	2	0	1	2	0	9-8	23-10	8	4.72
*Apr 11	LSU	9.0	6	4	4	4	12	3	0	0	0	0	1	0	0	8-4	24-10	8	4.70
*Apr 12	LSU	9.0	8	2	2	2	7	0	0	1	0	0	3	1	0	4-2	25-10	9	4.62
*Apr 13	LSU	9.0	4	2	2	7	5	2	0	0	0	0	2	1	0	3-2	26-10	10	4.55
Apr 15	at Jacksonville Stat	9.0	2	3	1	3	14	0	0	1	1	0	0	0	0	4-3	27-10	10	4.45
*Apr 17	at Texas	8.0	8	3	3	1	9	1	0	1	1	0	1	1	0	2-3	27-11	10	4.42
*Apr 18	at Texas	8.0	11	8	7	4	11	3	0	0	3	0	2	2	0	3-8	27-12	10	4.50
*Apr 19	at Texas	6.2	15	14	10	3	6	3	0	4	0	0	1	0	0	2-14	27-13	10	4.68
Totals		346.1	310	201	180	139	381	58	6	35	33	3	45	34	0	278-201	27-13	10	4.68

AUBURN STARTING PITCHER BREAKDOWN

Starter	GS	Quality Starts	Run Support	RS/ Start	Auburn Record
Dutton	10	4	 55	5.5	7-3
Chatterton	9	1	28	3.1	7-2
Fisher	9		15	1.7	4-5
Alvarez	6		22	3.7	4-2
Petrovic	5		12	2.4	4-1
Myers	1		4	4.0	1-0

Auburn Ov	erall Ra	nkings	Auburn SEC-Only Rankings						
Category	Rank	No.	Category	Rank	No.				
ERA	11th	4.68	ERA	7th	5.53				
Opp BA	9th	.241	Орр ВА	8th	.256				
Hits Allowed	10th	310	Hits Allowed	l T-6th	152				
Walks	6th	139	Walks	6th	50				
Strikeouts	11th	381	Strikeouts	12th	155				

	AUBURN PITCHING BREAKDOWN																				
	W-L	ERA	IP	Н	R	ER	ВВ	K	HR	AVG	I	W-L	ERA	IP	Н	R	ER	ВВ	K	HR	AVG
STARTERS	9-5	4.58	153.1	141	87	78	60	175	18	.248	HOME	18-5	4.03	201.0	165	98	90	80	209	15	.226
RELIEVERS	18-8	4.76	193.0	169	114	102	79	206	17	.235	ROAD	4-8	6.77	102.1	119	86	77	41	115	14	.291
TOTALS	27-13	4.68	346.1	310	201	180	139	381	35	.241	NEUT.	5-0	2.72	43.0	26	17	13	18	57	6	.174







HITTING NOTES

	2025 N	1UL	JI-	HIT	GAMES
	2	3	4	5+	Total
Cooper McMu	rray 14	2	-	-	16
Chase Fralick	9	4	1	-	14
Eric Snow	9	4	-	-	13
lke Irish	8	2	1	1	12
Bub Terrell	7	5	-	-	12
Chris Rember	t 9	-	-	-	9
Cade Belyeu	6	2	-	-	8
Bristol Carter	8	-	-	-	8
Deric Fabian	5	3	-	-	8
Lucas Steele	3	1	-	-	4
Eric Guevara	2	-	-	-	2
Cole Edwards	1	-	-	-	1

N N	1UL	TI-	ніт	GAME
2	3	4	5+	Total
35	16	4	1	56
/29	7	1	-	37
12	7	-	-	19
9	4	1	-	14
9	4	-	-	13
9	3	-	-	12
7	5	-	-	12
9	-	-	-	9
8	-	-	-	8
3	1	-	-	4
3	1	-	-	4
1	1	-	-	2
1	-	-	-	1
	2 35 (29 12 9 9 7 9 8 3	2 3 35 16 /29 7 12 7 9 4 9 3 7 5 9 - 8 - 3 1	35 16 4 (29 7 1 12 7 - 9 4 1 9 4 - 9 3 - 7 5 - 9 - 8 - 3 1 -	35 16 4 1 (29 7 1 - 12 7 - 9 4 1 - 9 3 - 7 5 - 9 - 9 - 9 - 10 -

2025 MULTI-RBI GAMES											
	2	3	4	5+	Total						
lke Irish	7	2	-	1	10						
Cooper McMurray	5	1	3	-	9						
Deric Fabian	4	4	-	-	8						
Chase Fralick	5	2	1	-	8						
Lucas Steele	6	-	2	-	8						
Eric Snow	4	2	-	-	6						
Bub Terrell	3	2	-	-	5						
Cade Belyeu	2	1	1	-	4						
Chris Rembert	-	1	2	-	3						
Eric Guevara	2	-	-	-	2						
Bristol Carter	1	-	-	-	1						

CAREER AUBUR	NΝ	<u> 1UL</u>	<u>JI-</u>	RBL	GAMES
	2	3	4	5+	Total
Cooper McMurray	19	11	7	3	40
lke Irish	22	9	4	3	38
Deric Fabian	6	8	1	-	15
Cade Belyeu	4	3	2	-	9
Chase Fralick	5	2	1	-	8
Lucas Steele	6	-	2	-	8
Eric Snow	4	2	-	-	6
Eric Guevara	4	1	-	-	5
Bub Terrell	3	2	-	-	5
Chris Rembert	-	1	2	-	3
Cale Stricklin	2	-	-	-	2
Bristol Carter	1	-	-	-	1

CAR	EER AUBUI	RN STARTS
	Career	Consec.
lke Irish	137	19
Cooper McMuri	ay 133	48
Deric Fabian	75	44
Cade Belyeu	54	1
Eric Snow	38	7
Chase Fralick	37	16
Chris Rembert	35	13
Bub Terrell	33	13
Eric Guevara	31	-
Bristol Carter	28	3
Lucas Steele	25	-
Cale Stricklin	14	-
Cole Edwards	6	-
Addison Klepso	ch 3	-
Jett Johnston	1	-

ES al	TEAM NOTES						
6		Auburn Ov	erall SEC R	ankings	Auburn S	EC-Only Ra	nkings
4		Category	Rank	No.	Category	Rank	No.
ו כו		Avg.	8th	.294	Avg.	13th	.256
4		Hitc	T_Q+h	389	Hitc	12+h	150

Auburn Ov	erall SEC R	lankings	Auburn S	Auburn SEC-Only Rankings						
Category	Rank	No.	Category Rank		No.					
Avg.	8th	.294	Avg.	13th	.256					
Hits	T-8th	389	Hits	13th	150					
2B	7th	77	2B	T-6th	33					
HR	11th	52	HR	T-13th	19					
BB	12th	184	BB	T-12th	63					

		2025 AUBURN HOME R	UNS			
No.	Player (#)	Opponent (Date)	On		lnn.	Pitcher
1	Cade Belyeu (1)	Holy Cross (2/14)	0	0	6	Harnisch (R)
2	Chase Fralick (1)	Holy Cross (2/16)	0	0	6	Nesson (R)
3	Cooper McMurray (1)	Holy Cross (2/16)	2	2	6	Nesson (R)
4	Deric Fabian (1)	Troy (2/18)	2	2	1	Falinksi (R)
5	Chris Rembert (1)	North Alabama (2/19)	0	0	5	Scruggs (R)
6	Bub Terrell (1)	Wright State (2/21)	2	1	1	Paige (L)
7	Deric Fabian (2)	Wright State (2/22)	0	0	5	Grogan (R)
8	lke Irish (1)	Wright State (2/23)	1	0	1	Lax (L)
9	Bristol Carter (1)	Wright State (2/23)	1	1	4	Allen (R)
10	Bub Terrell (2)	Wright State (2/23)	0	2	7	Peters (L)
11	Cole Edwards (1)	Wright State (2/23)	0	2	7	Peters (L)
12	Cooper McMurray (2)	Samford (2/25)	0	0	2	Rice (R)
13	Chris Rembert (2)	Samford (2/25)	2	1	2	Rice (R)
14	Bub Terrell (3)	Samford (2/25)	1	1	3	Steckmesser (L)
15	Eric Snow (1)	Samford (2/25)	0	0	4	Horowicz (R)
16	Chris Rembert (3)	vs. Oregon State (3/1)	1	2	5	Queen (R)
17	Cade Belyeu (2)	vs. Baylor (3/2)	1	2	8	Bunch (R)
18	Eric Snow (2)	at UAB (3/5)	0	0	1	Shelton (R)
19	Cooper McMurray (3)	at UAB (3/5)	0	2	1	Shelton (R)
20	Cooper McMurray (4)	at UAB (3/5)	0	0	4	Shelton (R)
21	Deric Fabian (3)	Old Dominion (3/7)	0	1	6	Tostrup (R)
22	Cooper McMurray (5)	Old Dominion (3/8)	1	1	4	Brown (L)
23	Deric Fabian (4)	Old Dominion (3/9)	0	0	5	Morgan (L)
24	Cooper McMurray (6)	Old Dominion (3/9)	1	0	8	Ridley (R)
25	Eric Snow (3)	vs. UT Martin (3/11)	1	0	5	Wager (L)
26	Lucas Steele (1)	Vanderbilt (3/15)	1	0	2	McElvain (L)
27	Eric Guevara (1)	Vanderbilt (3/16)	0	0	5	Bowker (R)
28	Cade Belyeu (3)	Vanderbilt (3/16)	3	2	8	Green (L)
29	Lucas Steele (2)	Alabama State (3/18)	3	1	4	Christensen (R)
30	Eric Snow (4)	Alabama State (3/18)	0	1	5	Colon (L)
31	Lucas Steele (3)	Kentucky (3/21)	0	0	2	McCoy (R)
32	Ike Irish (2)	Kentucky (3/22)	0	0	9	Adcock (R)
33	lke Irish (3)	Kentucky (3/22)	0	1	11	Hentschel (L)
34	lke Irish (4)	vs. South Alabama (3/25)	1	0	1	Smith (R)
35	Cooper McMurray (7)	vs. South Alabama (3/25)	0	0	1	Smith (R)
36	Cade Belyeu (4)	vs. South Alabama (3/25)	1	0	2	Smith (R)
37	lke Irish (5)	vs. South Alabama (3/25)	0	0	7	Cooksey (R)
38	Bristol Carter (2)	at Georgia (3/29 - Game 1)	0	1	3	Curley (R)
39	Chase Fralick (2)	at Georgia (3/29 - Game 1)	2	1	6	McLoughlin (R)
40	Ike Irish (6)	at Georgia (3/29 - Game 1)	0	2	7	Quinn (R)
41	lke Irish (7)	at Georgia (3/29 - Game 2)	0	1	1	Finley (R)
42	Chase Fralick (3)	at Georgia (3/29 - Game 2)	0	0	2	Finley (R)
43	Bub Terrell (4)	at Georgia (3/29 - Game 2)	1	1	10	Radtke (R)
44	Chris Rembert (4)	Alabama (4/5 - Game 1)	0	0	7	Blackwood (R)
45	Eric Guevara (2)	Alabama (4/5 - Game 2)	0	2	6	Finateri (R)
46	Cooper McMurray (8)	at Georgia Tech (4/8)	3	0	1	Swygert (R)
47	Eric Snow (5)	LSU (4/12)	1	2	5	Eyanson (R)
48	Lucas Steele (4)	at Jacksonville State (4/15)	0	2	9	Sleeper (R)
49	Ike Irish (8)	at Texas (4/17)	1	2	3	Spencer (L)
50	Ike Irish (9)	at Texas (4/18)	1	2	5	Harrison (L)
51	lke Irish (10)	at Texas (4/18)	0	2	7	Burns (R)
52	lke Irish (11)	at Texas (4/19)	0	2	1	Riojas (R)
JŁ	c man (m)	at 10xa3 (¬1/13)	U	-		Mojas (N)

	AUBURN CAREER HOME RUN BREAKDOWN											
	1R	2R	3R	GS	Career	Home	Road	Last				
Belyeu	6	3	2	1	12	7	5	3/25/25				
Carter	1	1			2	1	1	3/29/25				
Edwards	1				1	1		2/23/25				
Fabian	5	2	2		9	8	1	3/9/25				
Fralick	2		1		3	1	2	3/29/25				
Guevara	4				4	3	1	4/5/25				
Irish	21	8	1	1	31	14	17	4/19/25				
McMurray	14	11	7	4	36	22	14	4/8/25				
Rembert	2	1	1		4	3	1	4/5/25				
Snow	3	2			5	3	2	4/12/25				
Steele	2	1		1	4	2	2	4/15/25				
Terrell	1	2	1		4	3	1	3/29/25				

AUBU	IRN HITT	ING S	TREAKS
	Current	'25	Career
Cade Belyeu	-	5	8
Bristol Carter	-	7	7
Cole Edwards	-	1	1
Deric Fabian	2	8	8
Chase Fralick	-	10	10
Eric Guevara	-	11	11
lke Irish	3	8	16
A. Klepsch	-	1	1
C. McMurray	1	10	10
Chris Rember	t -	7	7
Eric Snow	-	9	11
Lucas Steele	-	9	10
Cale Stricklin	-	-	2
Bub Terrell	1	4	4

AUBURN RE	<u>ACHED B</u>	<u>ASE S</u>	<u>TREAKS</u>
	Current	'25	Career
Cade Belyeu	11	16	21
Bristol Carter	-	8	8
Cole Edwards	-	2	2
Deric Fabian	2	19	19
Chase Fralick	1	10	10
Eric Guevara	2	12	12
lke Irish	3	21	25
Jett Johnston	1	1	1
A. Klepsch	-	1	1
C. McMurray	14	23	28
Chris Rember	t -	19	19
Eric Snow	-	16	16
Lucas Steele	6	16	16
Cale Stricklin	1	1	4
Bub Terrell	5	7	7

	BUNT HITS
Player	No.
Cade Belyeu	
Bristol Carter	2
Chase Fralick	1
Cooper McMurray	1
TOTAL	6


	SAC BUNTS
Plaver	No.
Bristol Carter	
Deric Fabian	
Eric Guevara	2
Cade Belyeu	1
Chase Fralick	1
Chris Rembert	1
TOTAL	11

	SAC FLIES
Player	No.
Bristol Carter	3
Deric Fabian	2
Chase Fralick	2
Cooper McMurray	2
Eric Snow	2
Lucas Steele	2
Bub Terrell	2
Cade Belyeu	
Eric Guevara	1
ke Irish	1
TOTAL	18

OUTFIELD A	ASSISTS
Player	No.
Cade Belyeu	2
Bristol Carter	2
TOTAL	4

	PINCH HITS
Plaver	No.
Lucas Steele	1
TOTAL	1

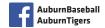






DATE	OPP	1	2		4	5	6	•		9	SP			
2/14	Holy Cross	Carter	Irish	Steele	McMurray	Guevara	Belyeu	Fabian	Terrell	Snow	Fisher			
2/15	Holy Cross	Carter	Irish	Steele	McMurray	Guevara	Belyeu	Fabian	Snow	Klepsch	Dutton			
2/16	Holy Cross	Carter	Belyeu	Guevara	Irish	McMurray	Fabian	Steele	Rembert	Fralick	Chatterton			
2/18	Troy	Carter	Belyeu	Irish	McMurray	Steele	Fabian	Fralick	Snow	Guevara	Myers			
2/19	North Alabama	Carter	Belyeu	Irish	McMurray	Fabian	Fralick	Snow	Terrell	Rembert	Alvarez			
2/21	Wright State	Snow	Belyeu	Irish	McMurray	Fabian	Terrell	Rembert	Fralick	Carter	Dutton			
2/22	Wright State	Snow	Belyeu	Irish	McMurray	Fabian	Terrell	Steele	Rembert	Fralick	Petrovic			
2/23	Wright State	Snow	Irish	McMurray	Fabian	Terrell	Edwards	Rembert	Fralick	Carter	Chatterton			
2/25	Samford	Snow	Belyeu	Irish	McMurray	Fabian	Terrell	Fralick	Steele	Rembert	Alvarez			
2/28	vs. Ohio State^	Snow	Belyeu	Irish	McMurray	Fabian	Terrell	Rembert	Fralick	Carter	Dutton			
3/1	vs. Oregon State [^]	Snow	Belyeu	Irish	McMurray	Fabian	Terrell	Rembert	Fralick	Carter	Fisher			
3/2	vs. Baylor^	Snow	Belyeu	Irish	McMurray	Fabian	Terrell	Rembert	Fralick	Carter	Chatterton			
3/5	at UAB	Snow	Belyeu	Irish	McMurray	Rembert	Terrell	Fabian	Fralick	Steele	Alvarez			
3/7	Old Dominion	Snow	McMurray	Irish	Fabian	Belyeu	Rembert	Fralick	Klepsch	Carter	Dutton			
3/8	Old Dominion	Snow	McMurray	Fabian	Belyeu	Fralick	Rembert	Irish	Johnston	Edwards	Fisher			
3/9	Old Dominion	Snow	McMurray	Fabian	Belyeu	Fralick	Rembert	Steele	Terrell	Carter	Chatterton			
3/11	vs. UT Martin	Snow	McMurray	Fabian	Belyeu	Fralick	Rembert	Terrell	Steele	Guevara	Petrovic			
3/14	Vanderbilt*	Snow	McMurray	Fabian	Belyeu	Fralick	Rembert	Terrell	Guevara	Carter	Dutton			
3/15	Vanderbilt*	Snow	McMurray	Fabian	Belyeu	Fralick	Rembert	Terrell	Steele	Carter	Fisher			
3/16	Vanderbilt*	Snow	McMurray	Terrell	Fralick	Rembert	Steele	Fabian	Belyeu	Guevara	Chatterton			
3/18	Alabama State	Snow	McMurray	Terrell	Fralick	Rembert	Steele	Fabian	Belyeu	Guevara	Petrovic			
3/21	at Kentucky*	Snow	McMurray	Terrell	Fralick	Irish	Steele	Fabian	Belveu	Guevara	Dutton			
3/22	at Kentucky*	Snow	McMurray	Terrell	Fralick	Irish	Steele	Rembert	Belyeu	Fabian	Fisher			
3/23	at Kentucky*	Snow	Irish	Steele	McMurray	Belveu	Rembert	Terrell	Fabian	Stricklin	Chatterton			
3/25	vs. South Alabama	Snow	Irish	McMurray	Steele	Rembert	Fralick	Fabian	Belyeu	Carter	Petrovic			
3/28	at Georgia*	Snow	Irish	McMurray	Steele	Belyeu	Rembert	Fralick	Terrell	Fabian	Dutton			
3/29	at Georgia*	Belyeu	Snow	Irish	Steele	McMurray	Fabian	Fralick	Klepsch	Carter	Fisher			
3/30	at Georgia*	Carter	Irish	Steele	McMurray	Snow	Fralick	Rembert	Terrell	Fabian	Chatterton			
4/1	UAB	Carter	Irish	Steele	McMurray	Rembert	Fralick	Snow	Terrell	Fabian	Petrovic			
4/4	Alabama*	Snow	Rembert	Irish	McMurray	Terrell	Steele	Carter	Fralick	Fabian	Dutton			
4/5	Alabama*	Snow	Rembert	Irish	McMurray	Terrell	Steele	Carter	Fralick	Fabian	Fisher			
4/6	Alabama*	Snow	Rembert	Irish	McMurray	Terrell	Steele	Carter	Fralick	Fabian	Alvarez			
4/8	at Georgia Tech	Rembert	Terrell	Irish	McMurray	Guevara	Steele	Carter	Fralick	Fabian	Chatterton			
4/11	LSU*	Snow	Rembert	Irish	McMurray	Terrell	Guevara	Carter	Fralick	Fabian	Dutton			
4/12	LSU*	Snow	Rembert	Irish	McMurray	Terrell	Guevara	Carter	Fralick	Fabian	Fisher			
4/13	LSU*	Snow	Rembert	Irish	McMurray	Terrell	Guevara	Carter	Fralick	Fabian	Alvarez			
					,									
4/15 4/17	at Jacksonville State at Texas*	Snow Snow	Rembert Rembert	Irish Irish	McMurray	Terrell Terrell	Guevara Guevara	Belyeu Carter	Fralick Fralick	Fabian Fabian	Chatterton Dutton			
,					McMurray									
4/18	at Texas*	Snow	Rembert	Irish	McMurray	Terrell	Steele	Carter	Fralick	Fabian	Fisher			
4/19	at Texas*	Snow	Rembert	Irish	McMurray	Terrell	Carter	Fralick	Belyeu	Fabian	Alvarez			
4/22	Georgia Tech													
4/25	Mississippi State*													
4/26	Mississinni State*													

^{4/26} Mississippi State*





^{4/27} Mississippi State*

^{4/29} vs. Samford

^{5/2} at Tennessee*

^{5/3} at Tennessee*

^{5/4} at Tennessee*

^{5/8} South Carolina*

^{5/9} South Carolina*

^{5/10} South Carolina*

^{5/13} Jacksonville State 5/15 at Ole Miss*

^{5/16} at Ole Miss*

^{5/17} at Ole Miss*

^{^ -} Amegy Bank College Baseball Series presented by Kubota

^{* -} SEC Game



			AU	BURN 202	5 GAME-B	Y-GAME ST	ARTERS				
DATE	OPP	SP	C	1B	2B	3B	SS	LF	CF	RF	DH
2/14	Holy Cross	Fisher	Irish	McMurray	Snow	Guevara	Fabian	Carter	Belyeu	Terrell	Steele
2/15	Holy Cross	Dutton	Irish	McMurray	Fabian	Guevara	Snow	Belyeu	Carter	Klepsch	Steele
2/16	Holy Cross	Chatterton	Fralick	McMurray	Rembert	Guevara	Fabian	Carter	Belyeu	Irish	Steele
2/18	Troy	Myers	Steele	McMurray	Snow	Fralick	Fabian	Carter	Belyeu	Irish	Guevara
2/19	North Alabama	Alvarez	Fralick	McMurray	Rembert	Snow	Fabian	Belyeu	Carter	Irish	Terrell
2/21	Wright State	Dutton	Fralick	McMurray	Rembert	Snow	Fabian	Carter	Belyeu	Terrell	Irish
2/22	Wright State	Petrovic	Fralick	McMurray	Rembert	Snow	Fabian	Terrell	Belyeu	Irish	Steele
2/23	Wright State	Chatterton	Irish	McMurray	Rembert	Snow	Fabian	Terrell	Carter	Edwards	Fralick
2/25	Samford	Alvarez	Fralick	McMurray	Rembert	Snow	Fabian	Terrell	Belyeu	Irish	Steele
2/28	vs. Ohio State^	Dutton	Irish	McMurray	Rembert	Snow	Fabian	Carter	Belyeu	Terrell	Fralick
3/1	vs. Oregon State [^]	Fisher	Irish	McMurray	Rembert	Snow	Fabian	Belyeu	Carter	Terrell	Fralick
3/2	vs. Baylor^	Chatterton	Irish	McMurray	Rembert	Snow	Fabian	Carter	Belyeu	Terrell	Fralick
3/5	at UAB	Alvarez	Fralick	McMurray	Rembert	Snow	Fabian	Terrell	Belyeu	Irish	Steele
3/7	Old Dominion	Dutton	Irish	McMurray	Rembert	Snow	Fabian	Belyeu	Carter	Klepsch	Fralick
3/8	Old Dominion	Fisher	Irish	McMurray	Rembert	Snow	Fabian	Johnston	Belyeu	Edwards	Fralick
3/9	Old Dominion	Chatterton	Fralick	McMurray	Rembert	Snow	Fabian	Carter	Belyeu	Terrell	Steele
3/11	vs. UT Martin	Petrovic	Fralick	McMurray	Snow	Guevara	Fabian	Terrell	Belyeu	Rembert	Steele
3/14	Vanderbilt*	Dutton	Fralick	McMurray	Snow	Guevara	Fabian	Belyeu	Carter	Terrell	Rembert
3/15	Vanderbilt*	Fisher	Fralick	McMurray	Rembert	Snow	Fabian	Belyeu	Carter	Terrell	Steele
3/16	Vanderbilt*	Chatterton	Fralick	McMurray	Snow	Guevara	Fabian	Terrell	Belyeu	Rembert	Steele
3/18	Alabama State	Petrovic	Fralick	McMurray	Snow	Guevara	Fabian	Terrell	Belyeu	Rembert	Steele
3/21	at Kentucky*	Dutton	Fralick	McMurray	Snow	Guevara	Fabian	Terrell	Belyeu	Irish	Steele
3/22	at Kentucky*	Fisher	Fralick	McMurray	Rembert	Snow	Fabian	Terrell	Belyeu	Irish	Steele
3/23	at Kentucky*	Chatterton	Stricklin	McMurray	Rembert	Snow	Fabian	Terrell	Belyeu	Irish	Steele
3/25	vs. South Alabama	Petrovic	Fralick	McMurray	Rembert	Snow	Fabian	Carter	Belyeu	Irish	Steele
3/28	at Georgia*	Dutton	Fralick	McMurray	Rembert	Snow	Fabian	Terrell	Belyeu	Irish	Steele
3/29	at Georgia*	Fisher	Steele	McMurray	Klepsch	Snow	Fabian	Carter	Belyeu	Irish	Fralick
3/30	at Georgia*	Chatterton	Fralick	McMurray	Rembert	Snow	Fabian	Terrell	Carter	Irish	Steele
4/1	UAB	Petrovic	Fralick	McMurray	Rembert	Snow	Fabian	Terrell	Carter	Irish	Steele
4/4	Alabama*	Dutton	Fralick	McMurray	Rembert	Snow	Fabian	Terrell	Carter	Irish	Steele
4/5	Alabama*	Fisher	Fralick	McMurray	Rembert	Snow	Fabian	Terrell	Carter	Irish	Steele
4/6	Alabama*	Alvarez	Fralick	McMurray	Rembert	Snow	Fabian	Terrell	Carter	Irish	Steele
4/8	at Georgia Tech	Chatterton	Fralick	McMurray	Rembert	Guevara	Fabian	Terrell	Carter	Irish	Steele
4/11	LSU*	Dutton	Fralick	McMurray	Snow	Guevara	Fabian	Terrell	Carter	Irish	Rembert
4/12	LSU*	Fisher	Fralick	McMurray	Snow	Guevara	Fabian	Terrell	Carter	Irish	Rembert
4/13	LSU*	Alvarez	Fralick	McMurray	Snow	Guevara	Fabian	Terrell	Carter	Irish	Rembert
4/15	at Jacksonville State	Chatterton	Irish	McMurray	Snow	Guevara	Fabian	Terrell	Belyeu	Rembert	Fralick
4/17	at Texas*	Dutton	Fralick	McMurray	Snow	Guevara	Fabian	Terrell	Carter	Irish	Rembert
4/18	at Texas*	Fisher	Fralick	McMurray	Rembert	Snow	Fabian	Terrell	Carter	Irish	Steele
4/19	at Texas*	Alvarez	Irish	McMurray	Rembert	Snow	Fabian	Balveu	Carter	Terrell	Fralick
4/22	Georgia Tech		· = · ·					, ,			
4/25	Mississippi State*										
4/26	Mississippi State*										
4/27	Mississippi State*										
,	vs. Samford										

^{4/29} vs. Samford





^{5/2} at Tennessee*

^{5/3} at Tennessee*

^{5/4} at Tennessee*

^{5/8} South Carolina* 5/9 South Carolina*

^{5/10} South Carolina*

^{5/13} Jacksonville State 5/15 at Ole Miss*

^{5/16} at Ole Miss*

^{5/17} at Ole Miss*

^{^ -} Amegy Bank College Baseball Series presented by Kubota

^{* -} SEC Game



OVERALL STATS



2025 Auburn Baseball Overall Statistics for Auburn (as of Apr 19, 2025) (All games Sorted by Batting avg)



Record: 27-13 Home: 18-5 Away: 4-8 Neutral: 5-0 SEC: 9-9

Player	avg	gp-gs	ab	r	h	2b	3b	hr	rbi	tb	slg%	bb	hp	so	gdp	ob%	sf	sh	sb-att	ро	а	е	fld%
18 Irish, Ike	.354	34-34	130	35	46	8	2	11	36	91	.700	19	6	25	2	.455	1	0	4-4	139	8	2	.987
44 Fralick, Chase	.333	38-37	141	19	47	9	0	3	30	65	.461	13	2	27	5	.392	2	1	0-0	240	18	4	.985
26 McMurray, Cooper	.331	40-40	148	30	49	11	0	8	35	84	.568	28	4	39	2	.445	2	0	0-0	292	17	1	.997
19 Terrell, Bub	.303	38-33	132	25	40	8	0	4	22	60	.455	14	3	23	1	.377	2	0	3-5	48	0	1	.980
2 Rembert, Chris	.297	36-35	118	25	35	7	0	4	21	54	.458	26	8	22	1	.454	0	1	4-7	47	55	3	.971
14 Belyeu, Cade	.295	29-28	95	26	28	4	1	4	16	46	.484	17	14	23	0	.465	1	1	11-13	62	2	1	.985
1 Snow, Eric	.284	39-38	155	38	44	10	0	5	23	69	.445	15	8	19	3	.372	2	0	1-2	35	60	7	.931
5 Carter, Bristol	.265	36-28	98	19	26	5	0	2	10	37	.378	12	3	14	2	.353	3	3	12-14	59	2	1	.984
7 Fabian, Deric	.259	40-40	139	28	36	4	1	4	28	54	.388	19	5	29	4	.364	2	3	8-8	52	104	3	.981
10 Steele, Lucas	.244	27-25	86	15	21	5	0	4	23	38	.442	17	6	20	2	.396	2	0	2-2	23	1	1	.960
8 Guevara, Eric	.259	17-15	54	10	14	6	0	2	10	26	.481	2	1	15	1	.293	1	2	0-1	6	22	2	.933
16 Edwards, Cole	.182	14-2	11	5	2	0	0	1	1	5	.455	0	1	5	1	.250	0	0	0-1	2	0	0	1.000
12 Klepsch, Addison	.100	7-3	10	2	1	0	0	0	0	1	.100	0	0	0	0	.100	0	0	0-0	4	2	0	1.000
6 Stricklin, Cale	.000	6-1	4	0	0	0	0	0	0	0	.000	1	1	0	0	.333	0	0	0-0	16	2	0	1.000
9 Johnston, Jett	.000	1-1	2	1	0	0	0	0	0	0	.000	1	0	2	0	.333	0	0	0-0	0	0	1	.000
Totals	.294	40	1323	278	389	77	4	52	255	630	.476	184	62	263	24	.400	18	11	45-57	1039	330	30	.979
Opponents	.241	40	1288	201	310	58	6	35	188	485	.377	139	45	381	26	.332	14	7	21-36	996	354	38	.973

LOB - Team (324), Opp (255). DPs turned - Team (34), Opp (30). CI - Team (2), Fralick, C. 2. IBB - Team (4), Irish, I. 2, Belyeu, C. 1, Carter, B. 1. Picked off - Terrell, B. 2, Rembert, C. 1, Snow, E. 1, Belyeu, C. 1, Carter, B. 1, Irish, I. 1.

(All games Sorted by Earned run avg)

Player	era	w-l	app gs	cg	sho	sv	ip	h	r	er	bb	so	2b	3b	hr I	b/avg	wp	hp	bk s	fa s	<u>ha</u>
17 Dutton, Samuel	2.43	5-2	10 10	1	1/2	0	55.2	51	17	15	12	64	6	1	4	.249	1	3	1	3	0
24 Myers, Carson	3.49	0-2	13 1	0	0/0	3	28.1	26	12	11	5	35	8	0	3	.243	3	2	0	3	0
3 Fisher, Cade	4.71	1-1	9 9	0	0/0	0	28.2	23	15	15	19	37	6	0	3	.225	5	11	0	0	2
27 Chatterton, Christian	5.13	2-1	9 9	0	0/0	0	33.1	27	22	19	14	35	6	1	5	.227	4	6	0	3	1
21 Alvarez, Andreas	7.45	1-1	10 6	0	0/0	0	29.0	35	27	24	13	23	6	0	4	.299	4	5	0	0	0
33 Koch, Mason	0.00	0-0	1 0	0	0/0	0	1.0	0	0	0	1	0	0	0	0	.000	0	0	0	0	0
23 Carlson, Parker	3.38	3-1	11 0	0	0/0	1	18.2	13	7	7	3	20	0	0	3	.197	1	0	0	0	1
32 Graves, Griffin	3.68	3-1	8 0	0	0/0	0	14.2	8	6	6	9	14	2	0	0	.170	1	0	1	0	0
43 Petrovic, Alex	4.34	1-0	7 5	0	0/0	0	18.2	13	10	9	4	25	2	0	2	.197	2	1	0	1	1
40 Tilly, Cam	4.44	2-1	11 0	0	0/0	0	24.1	13	13	12	12	34	2	1	2	.157	4	6	0	0	1
9 Johnston, Jett	4.76	4-0	11 0	0	0/0	1	11.1	7	7	6	8	11	1	0	4	.171	2	2	0	0	0
41 Armstrong, John	5.11	1-1	12 0	0	0/1	0	12.1	19	9	7	3	14	2	0	1	.345	2	1	0	1	0
28 Hetzler, Ryan	5.12	0-0	12 0	0	0/2	4	19.1	16	12	11	3	17	5	0	0	.219	1	2	0	1	0
36 Sanders, Jackson	5.40	1-1	13 0	0	0/0	0	15.0	18	9	9	11	9	3	2	1	.305	0	1	0	0	0
13 Schorr, Ben	5.40	1-0	5 0	0	0/0	0	5.0	5	3	3	1	8	1	1	0	.263	1	0	0	0	1
20 Watts, Dylan	6.45	2-0	13 0	0	0/0	1	22.1	23	17	16	10	24	4	0	1	.264	2	4	1	1	0
42 Chancellor, Abe	6.75	0-0	2 0	0	0/0	0	1.1	1	1	1	2	1	0	0	1	.200	0	0	0	0	0
22 Murphy, Hayden	9.45	0-1	9 0	0	0/0	0	6.2	11	11	7	6	8	4	0	1	.355	0	1	0	1	0
46 Roberts, Saxon	27.00	0-0	1 0	0	0/0	0	0.2	1	3	2	3	2	0	0	0	.333	0	0	0	0	0
Totals	4.68	27-13	40 40	1	3/2	10	346.1	310	201	180	139	381	58	6	35	.241	33	45	3	14	7
Opponents	6.99	13-27	40 40	0	1/1	9	332.0	389	278	258	184	263	77	4	52	.294	30	62	4	18	11

PB - Team (4), Fralick, C. 2, Stricklin, C 1, Irish, I. 1, Opp (4). Pickoffs - Team (3), Alvarez, A. 1, Watts, D. 1, Irish, I. 1, Opp (7). SBA/ATT - Fralick, C. (15-20), Dutton, S. (5-8), Irish, I. (2-8), Alvarez, A. (2-5), Tilly, C. (2-4), Stricklin, C (2-3), Carlson, P. (2-3), Graves, G. (0-3), Chatterton, C (0-3), Steele, L. (2-3), Johnston, J. (3-3), Myers, C. (2-2), Fisher, C. (2-2), Sanders, J. (1-1), Petrovic, A. (1-1), Watts, D. (1-1).







NON-CONFERENCE STATS



2025 Auburn Baseball Overall Statistics for Auburn (as of Apr 19, 2025) (Non-SEC games only Sorted by Batting avg)



Record: 18-4 Home: 11-3 Away: 2-1 Neutral: 5-0 SEC: 0-0

Player	avg	gp-gs	ab	r	h	2b	3b	hr	rbi	tb	slg%	bb	hp	so	gdp	ob%	sf	sh	sb-att	ро	а	е	fld%
26 McMurray, Cooper	.440	22-22	84	25	37	8	0	8	29	69	.821	18	1	15	1	.538	1	0	0-0	168	12	0	1.000
14 Belyeu, Cade	.364	19-19	66	22	24	3	0	3	12	36	.545	11	12	16	0	.522	1	1	10-12	39	0	1	.975
1 Snow, Eric	.356	21-20	87	29	31	6	0	4	17	49	.563	8	3	7	3	.420	2	0	0-1	15	37	5	.912
44 Fralick, Chase	.346	21-20	78	10	27	4	0	1	18	34	.436	8	1	13	3	.414	0	1	0-0	106	14	2	.984
7 Fabian, Deric	.325	22-22	80	23	26	3	1	4	22	43	.538	14	4	13	3	.444	1	0	8-8	27	54	2	.976
19 Terrell, Bub	.318	20-16	66	15	21	3	0	3	13	33	.500	11	2	12	1	.430	0	0	2-2	16	0	1	.941
18 Irish, Ike	.300	19-19	70	19	21	2	1	3	19	34	.486	15	3	14	1	.438	1	0	2-2	108	8	1	.991
2 Rembert, Chris	.290	20-19	62	14	18	5	0	3	15	32	.516	16	4	12	0	.463	0	1	2-3	31	36	3	.957
5 Carter, Bristol	.236	20-15	55	10	13	3	0	1	6	19	.345	7	2	6	1	.333	2	2	6-8	27	1	0	1.000
10 Steele, Lucas	.222	15-13	45	9	10	2	0	2	13	18	.400	11	2	10	1	.390	1	0	0-0	14	1	0	1.000
8 Guevara, Eric	.286	8-8	28	5	8	5	0	0	5	13	.464	1	0	8	0	.300	1	1	0-1	3	8	0	1.000
16 Edwards, Cole	.286	6-2	7	2	2	0	0	1	1	5	.714	0	1	3	1	.375	0	0	0-1	0	0	0	.000
12 Klepsch, Addison	.200	4-2	5	1	1	0	0	0	0	1	.200	0	0	0	0	.200	0	0	0-0	2	0	0	1.000
9 Johnston, Jett	.000	1-1	2	1	0	0	0	0	0	0	.000	1	0	2	0	.333	0	0	0-0	0	0	0	.000
6 Stricklin, Cale	.000	3-0	2	0	0	0	0	0	0	0	.000	0	1	0	0	.333	0	0	0-0	8	0	0	1.000
Totals	.324	22	737	185	239	44	2	33	170	386	.524	121	36	131	15	.438	10	6	30-38	575	194	17	.978
Opponents	.228	22	694	97	158	29	4	16	90	243	.350	79	15	226	18	.316	9	4	7-16	534	182	25	.966

LOB - Team (191), Opp (129). DPs turned - Team (23), Opp (18). IBB - Team (3), Belyeu, C. 1, Carter, B. 1, Irish, I. 1. Picked off - Snow, E. 1.

(Non-SEC games only Sorted by Earned run avg)

Player	era	w-l	app gs	сg	sho	sv	ip	h	r	er	bb	so	2b	3b	hr	b/avg	wp	hp	bk s	fa s	<u>ha</u>
17 Dutton, Samuel	1.31	2-1	4 4	0	0/2	0	20.2	22	5	3	5	28	2	1	1	.286	0	1	0	2	0
27 Chatterton, Christian	2.15	2-0	6 6	0	0/0	0	29.1	18	10	7	7	33	5	0	2	.180	3	4	0	1	1
43 Petrovic, Alex	4.34	1-0	7 5	0	0/0	0	18.2	13	10	9	4	25	2	0	2	.197	2	1	0	1	1
28 Hetzler, Ryan	0.00	0-0	5 0	0	0/2	0	5.0	1	1	0	0	5	1	0	0	.063	0	0	0	1	0
9 Johnston, Jett	1.74	4-0	8 0	0	0/0	1	10.1	4	2	2	8	10	1	0	1	.118	1	1	0	0	0
41 Armstrong, John	2.35	1-0	7 0	0	0/1	0	7.2	5	2	2	2	8	1	0	0	.179	1	1	0	1	0
40 Tilly, Cam	3.55	2-0	5 0	0	0/0	0	12.2	6	5	5	6	19	1	0	2	.150	2	3	0	0	1
23 Carlson, Parker	3.65	1-1	6 0	0	0/0	1	12.1	6	5	5	3	17	0	0	2	.143	1	0	0	0	0
24 Myers, Carson	4.61	0-0	6 1	0	0/0	3	13.2	15	8	7	3	11	4	0	1	.283	1	1	0	2	0
32 Graves, Griffin	4.76	1-1	4 0	0	0/0	0	5.2	2	3	3	2	5	0	0	0	.111	0	0	1	0	0
3 Fisher, Cade	5.14	0-0	3 3	0	0/0	0	7.0	5	4	4	7	12	0	0	1	.217	1	2	0	0	0
13 Schorr, Ben	5.79	1-0	4 0	0	0/0	0	4.2	5	3	3	1	7	1	1	0	.278	1	0	0	0	1
21 Alvarez, Andreas	5.93	0-0	4 3	0	0/0	0	13.2	16	11	9	6	15	2	0	1	.308	2	1	0	0	0
36 Sanders, Jackson	5.93	1-1	11 0	0	0/0	0	13.2	18	9	9	10	9	3	2	1	.321	0	0	0	0	0
22 Murphy, Hayden	6.75	0-0	5 0	0	0/0	0	4.0	6	4	3	3	5	3	0	0	.353	0	0	0	1	0
42 Chancellor, Abe	6.75	0-0	2 0	0	0/0	0	1.1	1	1	1	2	1	0	0	1	.200	0	0	0	0	0
20 Watts, Dylan	9.28	2-0	7 0	0	0/0	0	10.2	14	11	11	7	14	3	0	1	.304	1	0	1	0	0
46 Roberts, Saxon	27.00	0-0	1 0	0	0/0	0	0.2	1	3	2	3	2	0	0	0	.333	0	0	0	0	0
Totals	3.99	18-4	22 22	0	2/2	5	191.2	158	97	85	79	226	29	4	16	.228	16	15	2	9	4
Opponents	8.65	4-18	22 22	0	0/0	3	178.0	239	185	171	121	131	44	2	33	.324	18	36	4	10	6

PB - Team (3), Irish, I. 1, Stricklin, C 1, Fralick, C. 1, Opp (3). Pickoffs - Team (2), Irish, I. 1, Alvarez, A. 1, Opp (1). SBA/ATT - Irish, I. (1-7), Fralick, C. (5-7), Alvarez, A. (1-3), Chatterton,C (0-3), Dutton, S. (0-2), Tilly, C. (0-2), Johnston, J. (2-2), Fisher, C. (1-1), Myers, C. (1-1), Petrovic, A. (1-1), Sanders, J. (1-1), Steele, L. (0-1), Stricklin, C (1-1).







GAME SUMMARY



2025 Auburn Baseball Games Summary for Auburn (as of Apr 19, 2025) (All games)



Score by innings	1	2	3	4	5	6	7	8	9	EX	Total
Auburn	40	44	33	29	37	41	21	23	7	3	278
Opponents	23	24	16	25	20	29	30	14	15	5	201

Record when			
Necord When Overall Conference Non-Conference Home games Away games Neutral site Day games	27-13 9-9 18-4 18-5 4-8 5-0 12-8	After 6 leading trailing tied After 7 leading trailing tied After 8 leading	23-2 2-9 2-2 19-1 3-10 1-1 20-1
Night games vs Left starter vs Right starter	15-5 10-7 17-6	trailing tied	1-10 2-1
1-Run games 2-Run games 5+Run games Extra innings	8-3 2-4 10-3 1-1	Hit 0 home runs 1 home run 2+ home runs	5-4 14-5 8-4
Shutouts Scoring 0-2 runs 3-5 runs	3-1 0-6	Opponent 0 home runs 1 home run 2+ HRs	10-5 14-5 3-3
6-9 runs 10+ runs	4-3 14-4 9-0	Made 0 errors 1 error 2+ errors	15-5 9-5 3-3
Opponent 0-2 runs 3-5 runs 6-9 runs 10+ runs	10-0 8-4 9-6 0-3	Opp. made 0 errors 1 error 2+ errors	8-8 11-4 8-1
Scored in 1st inning Opp. scored in 1st Scores first Opp. scores first	13-6 5-4 17-9 10-4	Out-hit opponent Out-hit by opponent Hits are tied	21-2 5-10 1-1

Record when team scores:

Runs W-L	0 0-1	1 0-1	2 0-4	3 1-1	4 3-0	5 0-2	6 3-2	-	8 4-0	9 2-1	10+ 9-0
Record	d when	орроі	nent sc	ores:							
Runs	0	1	2	3	4	5	6	7	8	9	10+
W-L	3-0	3-0	4-0	2-1	4-3	2-0	3-3	3-0	2-2	1-1	0-3

Runs	0	1	2	3	4	5	6	7	8	9	10
W-L	3-0	3-0	4-0	2-1	4-3	2-0	3-3	3-0	2-2	1-1	0-

Record when leading after:

Inn.	1	2	3	4	5	6	/	8
W-L	12-3	16-3	20-6	23-5	22-3	23-2	19-1	20-1

Record when trailing after:

			~					
Inn.	1	2	3	4	5	6	7	8
W-I	4-4	5-4	5-6	4-6	4-9	2-9	3-10	1-10

Record when tied after:

Inn.	1	2	3	4	5	6	7	8
W-L	11-6	6-6	2-1	0-2	1-1	2-2	1-1	2-1

Current losing streak: 3 Longest winning streak: 10 Longest losing streak: 4

Home attendance : 118117 (23 dates avg = 5135) Away attendance : 64018 (17 dates avg = 3765) Total attendance: 182135 (40 dates avg = 4553)







APR. 8 at GEORGIA TECH



2025 Auburn Baseball #9 Auburn at #15 Georgia Tech



Apr 08, 2025 at Atlanta, Ga. (Mac Nease Baseball P)

Auburn 9 (23-10)

Georgia Tech 8 (26-7)

Player	ab	r	h	rbi	bb	so	ро	а	lob	Player
Rembert, Chris 2b	3	2	0	0	1	2	5	2	0	Daniel, C If
Terrell, Bub If	4	2	2	1	1	1	1	0	0	Burress, D cf
Irish, Ike rf	3	2	2	1	2	1	1	0	1	Hernandez, A 2b
McMurray, Cooper 1b	3	1	1	4	2	0	10	2	1	Lackey, V c
Guevara, Eric 3b	4	0	1	2	0	2	0	0	0	Kerce, C ss
Steele, Lucas dh	4	0	0	0	1	0	0	0	3	Neises, T dh
Edwards, Cole pr	0	0	0	0	0	0	0	0	0	Giesler, J 1b
Carter, Bristol cf	4	1	1	0	1	1	3	0	1	Evans, J pr
Fralick, Chase c	4	0	0	0	1	1	6	2	1	Baker, W 3b
Fabian, Deric ss	4	1	1	1	1	2	1	3	2	Brosius, P rf
Chatterton, Christian p	0	0	0	0	0	0	0	0	0	Swygert, S p
Armstrong, John p	0	0	0	0	0	0	0	0	0	Barfield, B p
Johnston, Jett p	0	0	0	0	0	0	0	0	0	Stanford, R p
Schorr, Ben p	0	0	0	0	0	0	0	0	0	Ballard, C p
Sanders, Jackson p	0	0	0	0	0	0	0	0	0	Campbell, K p
Watts, Dylan p	0	0	0	0	0	0	0	2	0	Chicoli, C p
Totals	33	9	8	9	10	10	27	11	9	Lankie, J p
										0 1 11 0

Player	ab	r		rbi	bb	so	ро	а	lob
Daniel, C If	5	0	1	0	0	3	1	0	0
Burress, D cf	4	1	2	3	1	1	3	0	0
Hernandez, A 2b	4	0	2	1	1	0	0	4	2
Lackey, V c	4	1	1	0	0	1	10	0	0
Kerce, C ss	4	2	2	2	1	0	2	4	4
Neises, T dh	5	1	2	0	0	1	0	0	0
Giesler, J 1b	5	1	2	1	0	0	10	1	2
Evans, J pr	0	0	0	0	0	0	0	0	0
Baker, W 3b	4	0	0	0	1	0	0	1	1
Brosius, P rf	4	2	1	1	0	0	1	0	0
Swygert, S p	0	0	0	0	0	0	0	0	0
Barfield, B p	0	0	0	0	0	0	0	0	0
Stanford, R p	0	0	0	0	0	0	0	1	0
Ballard, C p	0	0	0	0	0	0	0	0	0
Campbell, K p	0	0	0	0	0	0	0	0	0
Chicoli, C p	0	0	0	0	0	0	0	1	0
Lankie, J p	0	0	0	0	0	0	0	0	0
Gaudette, C p	0	0	0	0	0	0	0	0	0
Totals	39	8	13	8	4	6	27	12	9

Score by Innings	1	2	3	4	5	6	7	8	9	R	Н	<u>E</u>
Auburn	4	0	0	0	1	0	1	3	0	9	8	1
Georgia Tech	0	1	0	0	0	6	0	1	0	8	13	0

E - Terrell, B.(1). DP - AUBURN 2; GT 1. LOB - AUBURN 9; GT 9. 2B - Carter, B.(5); Fabian, D.(4); Daniel, C(11); Burress, D(18); Lackey, V(8). 3B - Burress, D(1). HR - McMurray, C.(8); Kerce, C(1). HBP - Rembert, C.; Lackey, V. SF - Guevara, E.(1). SB - Carter, B.(10); Fabian, D.(8); Lackey, V(11).

Auburn	ip	<u>h</u>	r	er	<u>bb</u>	SO	<u>ab</u>	bf	np	Georgia Tech	ip	<u>h</u>	r	er	bb	SO	ab	bf	np
Chatterton, Christian	3.0	2	1	1	1	2	11	12	62	Swygert, S	1.0	3	4	4	1	0	6	8	31
Armstrong, John	1.0	0	0	0	1	2	3	4	15	Barfield, B	1.0	0	0	0	2	2	3	5	21
Johnston, Jett	1.0	2	2	2	1	0	5	7	29	Stanford, R	1.0	0	0	0	0	1	3	3	13
Schorr, Ben	0.1	2	3	3	1	0	3	4	19	Ballard, C	3.0	1	1	1	1	3	9	11	41
Sanders, Jackson	0.1	3	1	1	0	1	4	4	12	Campbell, K	0.2	0	1	1	2	1	2	4	24
Watts, Dylan	3.1	4	1	1	0	1	13	13	52	Chicoli, C	0.2	2	2	2	1	0	4	5	21
										Lankie, J	0.2	2	1	1	1	0	3	4	16
										Gaudette, C	1.0	0	0	0	2	3	3	5	27

Win - Watts, D. (2-0). Loss - Lankie, J (0-1). Save - None.

 $WP - Chatterton, C(4); \ Schorr, \ B.(1). \ HBP - by \ Swygert, \ S \ (Rembert, \ C.); \ by \ Johnston, \ J. \ (Lackey, \ V).$

Pitches/strikes: Chatterton, C 62/37; Armstrong, J 15/8; Johnston, J. 29/15; Schorr, B. 19/11; Sanders, J. 12/9;

Watts, D. 52/35; Swygert, S 31/17; Barfield, B 21/8; Stanford, R 13/8; Ballard, C 41/24; Campbell, K 24/11;

Chicoli, C 21/11; Lankie, J 16/7; Gaudette, C 27/16.

Umpires - HP: Ryan Clark 1B: Barry Chambers 2B: Kenneth Fitts 3B: Will Prestwood

Start: 6:03 PM Time: 3:49 Attendance: 3486

Weather: Lil Chilly, Lil Chippy Barfield, B faced 1 batter in the 3rd. Chatterton,C faced 1 batter in the 4th. Johnston, J. faced 2 batters in the 6th.







TV/RADIO ROSTER



1 ERIC SNOW



2 CHRIS REMBERT



3 CADE FISHER



4 ANDREW DUTTON



5 BRISTOL CARTER



6 CALE STRICKLIN



7 DERIC FABIAN



8 ERIC GUEVARA




9 JETT JOHNSTON



10 LUCAS STEELE



12 ADDISON KLEPSCH



13 BEN SCHORR



14 CADE BELYEU



16 COLE EDWARDS



17 SAMUEL DUTTON



18 IKE IRISH



19 BUB TERRELL



20 DYLAN WATTS



21 ANDREAS ALVAREZ



22 HAYDEN MURPHY



23 PARKER CARLSON



24 CARSON MYERS



25 CONNOR GATWOOD



26 COOPER McMURRAY



27 CHRISTIAN CHATTERTON




28 RYAN HETZLER



32 GRIFFIN GRAVES



33 MASON KOCH



36 JACKSON SANDERS




37 TREVOR BOOTON



38 CONNER McBRIDE



40 CAM TILLY



41 JOHN ARMSTRONG




42 ABE CHANCELLOR



43 ALEX PETROVIC



44 CHASE FRALICK




46 SAXON ROBERTS



48 CLINTON HARRIS



50 BRANDON McCRAINE



52 TANNER WALDROP





39 GABE GROSS



15 EVERETT TEAFORD

