

GEORGIA TECH BASKETBALL 2024-25

ACC Champions 1985, 1990, 1993, 2021 · Final Four 1990, 2004 · 17 NCAA Tournament appearances

2024-25 Schedule/Results

| | _ | | |
|------------|---------------------------|-------------|-----------|
| Date | Opponent | TV | Time |
| N6 | WEST GEORGIA | ACCNX | W, 85-62 |
| N10 | NORTH FLORIDA | ACCNX | L, 93-105 |
| N12 | TEXAS SOUTHERN | ACCNX | W, 81-62 |
| N15 | GEORGIA | ACCNX | L, 69-77 |
| N23 | CINCINNATI (18/16) | ACCNX | L, 58-81 |
| N27 | CHARLESTON SOUTHER | N ACCNX | W, 91-67 |
| N30 | CENTRAL ARKANSAS | ACCNX | W, 87-68 |
| D3 | at Oklahoma* (21/21) | ESPNU | L, 61-76 |
| D7 | at North Carolina (20/22) | ACC Network | L, 65-68 |
| D15 | vs. Northwestern+ | B1G Network | L, 60-71 |
| D18 | UMBC | ACCNX | W, 91-82 |
| D21 | DUKE (5/5) | ACC Network | L, 56-82 |
| D28 | ALABAMA A&M | ACC Network | W, 92-49 |
| D31 | NOTRE DAME | ACC Network | W, 86-75 |
| J4 | BOSTON COLLEGE | ESPNU | W, 85-64 |
| J7 | at Syracuse | ACC Network | L, 55-62 |
| J11 | at SMU | ESPN2 | L, 71-93 |
| <u>J14</u> | CLEMSON (rv) | ACC Network | L, 59-70 |
| J18 | at Florida State | ESPNU | L, 78-91 |
| J22 | VIRGINIA TECH | ESPNU | W, 71-64 |
| J28 | at Notre Dame | ACC Network | L, 68-71 |
| <u>F1</u> | LOUISVILLE (21/22) | The CW | 3:45 p.m. |
| F4 | at Clemson (rv/25) | ACC Network | 9 p.m. |
| F8 | at Virginia | The CW | 5:30 p.m. |
| F12 | STANFORD | ACC Network | 7 p.m. |
| F15 | CALIFORNIA | ACC Network | 4 p.m. |
| F22 | at Boston College | ACC Network | 2 p.m. |
| F25 | at Pittsburgh | ACC Network | 7 p.m. |
| M1 | NC STATE | ACC Network | 3 p.m. |
| M4 | MIAMI | ACC Network | 7 p.m. |
| M8 | at Wake Forest (rv) | The CW | 12 p.m. |
| M11-1 | 5 ACC Tournament% | | |

*SEC/ACC Challenge; +MKE Tip-Off (Fiserve Forum, Milwaukee, Wis.); %ACC Tournament (Charlotte, N.C.)

All times Eastern; home games in ALL CAPS

RADIO: Georgia Tech Sports Network by Legends Sports

| Announcers | Andy Demetra, Randy Waters |
|----------------------|-------------------------------|
| Producer/Engineer | Isiah Stewart |
| Network station in A | Atlanta 680 AM / 93.7 FM |
| Satellite Radio | SiriusXM Ch. 385 (app 975) |
| Online GT G | Sameday App, Ramblinwreck.com |
| Tuneln | buzz.gt/LiveTuneIn |

Television The CW Network

Announcers Thom Brennaman, Brian Oliver

Communications

| GTMBB contact | Mike Stamus |
|---------------|------------------------------|
| Phone | 404-218-9723 (cell) |
| F-mail | mstamus@athletics.gatech.edu |

Social Media: #StingEm

| Official Twitter | @GTMBB |
|------------------|------------------|
| Facebook | gtmensbasketball |
| Instagram | gtmensbasketball |

GEORGIA TECH (9-12, 3-7 ACC) vs. #21/22 **LOUISVILLE (16-5, 9-1 ACC)** Game 22 • February 1, 2025

Jackets Deal With #21 Cards

Back home after playing four road games in the last six, Georgia Tech faces its first top-25 team in more than a month Saturday when it hosts No. 21/22 Louisville at 3:45 p.m. at McCamish Pavilion.

Georgia Tech (9-12, 3-7 ACC) opens the month of February having gone 2-5 in the month of January with wins over Boston College and Virginia Tech, both at home. The Yellow Jackets, coming off a 71-68 defeat at Notre Dame Tuesday, are 9-5 overall at home this season, 3-2 on conference play.

Louisville (16-5, 9-1 ACC) comes to Atlanta riding a 10game winning streak, the last eight of which were conference games, and is one game behind Duke in second place in the ACC standings. The Cardinals, 5-0 on the road in ACC games this season, won seven of those eight by double digits.

Saturday's game will be televised live on The CW Network, which is available on Atlanta on Peachtree TV. Radio coverage is on the Georgia Tech Sports Network by Legends Sports and flagship station 680 the Fan (680 AM/93.7 FM). The Tech broadcast is also available on Sirius XM channel 385 and the SiriusXM app.

The Tip-Off

- · Louisville is the fifth top-25 team Tech has faced this season and the first since Duke back on Dec. 21. The Yellow Jackets are 0-4 against top-25 teams this season after going 3-1 against them in 2023-24.
 - · A win Saturday would also be Tech's first against

| EVENT INFORMA | ATION |
|-----------------------|---|
| Site | McCamish Pavilion, Atkanta Ga. |
| Series vs. Louisville | Tech trails, 15-28 |
| At home | Tech leads, 9-8 |
| Last meeting | Tech lost at Louisville, 79-67, 2/10/2024 |
| Trend | UL has won 14 of the last 16 meetings |

GEORGIA TECH YELLOW JACKETS

| Rankings (AP/Coaches/ł | KenPom/NET) nr nr 111 146 |
|---------------------------|-----------------------------------|
| Record breakdown | 9-5 home 0-6 road 0-1 neutral |
| Head coach | Damon Stoudamire (Arizona, 1995) |
| Career record/at GT | 94-107 (7th yr) 23-30 (2nd yr) |
| Stoudamire vs. Louisville | 0-1 |
| Next game | Feb. 4 at Clemson |

LOUISVILLE CARDINALS

| Rankings (AP/Coaches/k | (enPom/NET |) 21 | 1 22 | 1 25 | | 25 |
|-----------------------------|------------|--------|----------|---------|-------|-------|
| Record breakdown | 9-3 home I | 5-1 | road l | 2-1 : | neu | ıtral |
| Head coach | | Pat Ke | elsey (X | avier, | 199 | 98) |
| Career record/at Louisville | 277-12 | 8 (13t | n yr) | 16-5 | (1st | t yr) |
| Tech vs. Kelsey | | | | | (| 0-0 |
| Next game | | Feb. | 5 at Bo | oston (| Colle | ege |
| | | | | | | |

| | Naithan George# |
|------------------|--|
| | Javian McCollum# |
| | Jaeden Mustaf 6-5 210 Fr. Bowie, Md 9.1 ppg 1.8 > Four-star prospect; last 3 games (foot); started 7 games; 7.0 ppg, 39.1% FG vs. ACC |
| | Ryan Mutombo |
| | Baye Ndongo# |
| 5 | Emmer Nichols |
|) | Luke O'Brien |
| 5 | Doryan Onwuchekwa C6-11240Fr Dallas, Texas |
| | > 3-star center prospect, No. 112 nationally; started 8 games (3.5 ppg, 5.1 rpg); DNP last 11 (personal) |
| | > 3-star center prospect, No. 112 nationally; started 8 games (3.5 ppg, 5.1 rpg); DNP last 11 (personal) Duncan Powell |
| - | Duncan Powell |
| 1 1 3 | Duncan Powell F 6-8 235 r-Jr Dallas, Texas 9.9 ppg 5. > Transfer from Sacramento St.; started 2 of last 4 games; avg 29.2 min vs. ACC (13.3 ppg, 5.3 rpg, 39.5% Kowacie Reeves, Jr G 6-7 205 Sr Macon, Ga 9.3 ppg 2. |
| 1 1 3 0 | Duncan Powell |
| 1 4 3 0 | Duncan Powell F 6-8 235 r-Jr. Dallas, Texas 9.9 ppg 5. > Transfer from Sacramento St.; started 2 of last 4 games; avg 29.2 min vs. ACC (13.3 ppg, 5.3 rpg, 39.5% Kowacie Reeves, Jr G 6-7 205 Sr Macon, Ga 9.3 ppg 2. > Started all 38 games as a Yellow Jacket until missing last 15 (foot); double figures 3 games this season Marcos San Miguel 64 203 So Smyrna, Ga 4.0 ppg 0. > Non-scholarship player in 2nd year in the program, played in 1 game this season (4 pts vs. AAMU) Ibrahim Souare# 6-9 225 r-Fr Conakry, Guinea 2.2 ppg 3. |
| 1 3 0 | Duncan Powell F 6-8 235 r-Jr. Dallas, Texas 9.9 ppg 5. > Transfer from Sacramento St.; started 2 of last 4 games; avg 29.2 min vs. ACC (13.3 ppg, 5.3 rpg, 39.5% Kowacie Reeves, Jr G 6-7 205 Sr Macon, Ga 9.3 ppg 2. > Started all 38 games as a Yellow Jacket until missing last 15 (foot); double figures 3 games this season Marcos San Miguel G 6-4 203 So Smyrna, Ga 4.0 ppg 0. > Non-scholarship player in 2nd year in the program, played in 1 game this season (4 pts vs. AAMU) Ibrahim Souare# F 6-9 225 r-Fr. Conakry, Guinea 2.2 ppg 3. > Red-shirted in 2023-24; averaging 19.2 mins, 3.3 rpg, team-high 11 blocks in ACC gms (started last 4 gr. Darrion Sutton F 6-8 205 Fr St. Louis, Mo 1.3 ppg 1. |



| Tech Team Sta | atistic | S | |
|-----------------------------------|---------|-----|------|
| Category | 2024-25 | ACC | NCAA |
| Scoring offense | 74.4 | 12 | 188 |
| Scoring defense | 73.3 | 13 | 234 |
| Scoring margin | +1.0 | 12 | 214 |
| Field goal pct. | .444 | 11 | 210 |
| Effective FG pct. | .506 | 13 | 220 |
| Field goal pct. def. | .424 | 7 | 122 |
| 3-pt FG pct. | .340 | 10 | 178 |
| 3-pt FG per game | 7.5 | 11 | 201 |
| 3-pt FG att. per game | 22.1 | 9 | 206 |
| 3-pt FG pct. def. | .357 | 15 | 304 |
| 3-pt FG allowed per game | 8.5 | - | - |
| Free throw pct. | .676 | 18 | 297 |
| FT made per game | 13.4 | 13 | 204 |
| FT attempts per game | 19.9 | 7 | 155 |
| Rebounds per game | 36.8 | 7 | 132 |
| Rebound margin | +0.7 | 12 | 212 |
| O-Reb per game | 10.3 | 12 | 213 |
| D-Reb per game | 26.4 | 5 | 72 |
| Assists per game | 15.4 | 3 | 83 |
| Assist/TO ratio | 1.28 | 10 | 107 |
| Turnover margin | -0.5 | 11 | 233 |
| Turnovers per game | 12.0 | 15 | 192 |
| Turnovers forced per game | | 10 | 239 |
| Blocks per game | 3.8 | 7 | 104 |
| Steals per game | 6.3 | 11 | 248 |
| Fouls per game | 17.0 | 13 | 187 |
| Bench points per game | 23.7 | 5 | 106 |
| Fast break points per game | 10.1 | 7 | 176 |
| Rankings through games of January | 29 | | |

Games Started/Finished

| Player | 2024-25 | Conf. | Career | *Finished | | | |
|---|---------|-------|--------|------------------|--|--|--|
| Naithan George | 21 | 10 | 49 | 16 | | | |
| Javian McCollum | 9 | 4 | 66 | 12 | | | |
| Jaeden Mustaf | 7 | 6 | 7 | 12 | | | |
| Ryan Mutombo | 7 | 5 | 8 | 1 | | | |
| Baye Ndongo | 21 | 10 | 50 | 9 | | | |
| Emmer Nichols | - | - | - | 9 2 3 1 | | | |
| Luke O'Brien | 6 | 1 | 35 | 3 | | | |
| Doryan Onwuchek | va 8 | 1 | 8 | 1 | | | |
| Duncan Powell | 2 | 2 | 29 | 16 | | | |
| Kowacie Reeves, J | r. 6 | - | 55 | 2 | | | |
| Marcos San Migue | - | - | - | 1 | | | |
| Ibrahim Souare | 4 | 4 | 4 | 10 | | | |
| Darrion Sutton | - | - | - | 4 | | | |
| Lance Terry | 14 | 8 | 72 | 16 | | | |
| Dyllan Thompson | - | - | - | - | | | |
| *Includes starts at previous school and in conference tournaments | | | | | | | |

Non-Conference Breakdown

| Team | Conf. | Record | Conf. | KP | NET | | | |
|--|---------------------------------|-----------|---------|-----|-----|--|--|--|
| Alabama A&M | SWAC | 7-13 | 3-4 | 355 | 358 | | | |
| Central Arkansas | A-Sun | 6-16 | 2-7 | 335 | 342 | | | |
| Char. Southern | Big South | 7-16 | 3-5 | 284 | 282 | | | |
| Cincinnati | Big 12 | 12-8 | 2-7 | 56 | 49 | | | |
| Georgia | SEC | 15-6 | 3-5 | 37 | 35 | | | |
| North Florida | A-Sun | 11-11 | 4-5 | 238 | 240 | | | |
| Northwestern | Big Ten | 12-9 | 3-7 | 50 | 55 | | | |
| Oklahoma | SEC | 15-5 | 2-5 | 41 | 45 | | | |
| Texas Southern | SWAC | 9-11 | 6-1 | 285 | 289 | | | |
| UMBC | Am-East | 11-10 | 3-3 | 240 | 248 | | | |
| West Georgia | A-Sun | 4-18 | 2-7 | 331 | 335 | | | |
| GT strength of | schedule | e rank | | 90 | 76 | | | |
| GT NC strengt | h of sche | dule ranl | < | 343 | 204 | | | |
| vs. Quad 1: 0 | -5 | vs. Qua | d 2: 0- | 5 | | | | |
| vs. Quad 3: 1 | vs. Quad 3: 1-1 vs. Quad 4: 8-1 | | | | | | | |
| KP - KenPom.com, NET - NCAA NET rankings | | | | | | | | |
| Through games of January 29 | | | | | | | | |

a Quad 1 opponent in the NCAA's NET rankings this season (Louisville is No. 25). The Yellow Jackets are 0-5 against Quad 1 opponents this season after going 4-7 against such teams last year. Two more Quad 1 opportunities exist on Tech's schedule, Clemson (30) and Wake Forest (69), both on the road.

- Tech is 2-5 against Louisville at home since the Cardinals joined the ACC, including an 83-67 win two seasons ago (Feb. 25, 2023).
- Tech is 7-11 against Louisville all-time when the Cardinals have been ranked. Most recently, Tech defeated No. 5 U of L, 64-58, on Feb. 12, 2020.
- Unlike last season, when 14 of Georgia Tech's 20 ACC games were decided by less than 10 points, only four of the Yellow Jackets' first 10 conference games this season have been decided by single digits, and two of those have occurred in Tech's last two games (71-64 win over Virginia Tech, 71-68 loss at Notre Dame).
- Five Yellow Jackets have averages in double-digits for ACC games Lance Terry (15.1), Javian McCollum (14.1), Duncan Powell (13.3), Naithan George (11.5) and Baye Ndongo (11.0).
- Tech has utilized 7 different starting lineups through its first 21 games this season, all because of injury. Ibrahim Souare and Javian McCollum have each started Tech's last four games, and Duncan Powell has started two of the last four.
- Tech rotation players have missed a total of 36 games this season because of injury or illness. Kowacie Reeves, Jr., has missed the last 15 games (foot injury), Luke O'Brien missed the last 10 games (toe injury), Jaeden Mustaf has missed the last 3 (foot) and Lance Terry has missed 2 of the last 4 (hand/illness). Javian McCollum missed 4 games earlier in December with a concussion. Reeves, Jr., has not played in an ACC game this season, while O'Brien has played in only one.
- Despite Tech's shorter rotation the last three weeks, the Yellow Jackets' bench remains one of the more productive in the ACC, ranking fifth in points per game (23.7), and 106th nationally.

Series Notes vs. Louisville

- Of the four teams added in the 2013 expansion of the ACC, Tech had the longest history with Louisville, meeting 28 times prior to the Cardinals joining the conference.
- ◆ Louisville has won 14 of the last 16 games in the series and is 12-2 against Tech since becoming a member of the ACC. Tech's only wins were a 64-58 triumph over a Cardinals' team ranked No. 5 in the nation at home on Feb. 12, 2020, and an 83-67 home win on Feb. 25, 2023.
- That win snapped a four-game Cardinal win streak in the series and earned Tech a split of the regular-season series in 2022-23
- Tech went 3-6 against the Cardinals with Whack Hyder as its head coach, all of those games between 1958 and 1965.
- After a 12-year hiatus, Tech was 2-2 vs. Louisville when both teams were members of the Metro Conference in the late 1970s. Dwane Morrison was the Yellow Jackets' head coach for all those games, and Denny Crum was on the Cardinals' bench.
- After another long break, the teams met 13 times between 1988 and 1999, with Bobby Cremins and Crum on the opposing benches in all those games. The Yellow Jackets went 8-5 against the Cardinals during this time. Three of the meetings took place at Alexander Memorial Coliseum, and six at Freedom Hall.
- The other four were played at the Georgia Dome, which was demolished in 2017 following the opening of Mercedes-Benz Stadium. Tech won three of those, including the first-ever college basketball game played in the facility, and before the largest crowd ever to witness a college game in the state of Georgia at the time (28,885). That game will be forever remembered in Tech lore after James Forrest launched a half-court heave on an inbounds play that dropped through the net at the buzzer for an 87-85 Yellow Jacket victory,
 - Tech was 10-7 against Louisville teams coached by the

Series vs. Louisville (15-27)

| Home: | 9-8, | Away: | 4-15, | Neutral: | 2-4 |
|----------|-------|-------|-------|----------|-----|
| All Home | Games | : 9-8 | | | |

| All Home dames. 5-0 |
|--|
| At McCamish Pavilion: 2-5 |
| At Alexander Memorial Coliseum: 4-2 |
| In Atlanta: 9-8 |
| All Road Games: 4-15 |
| At KFC Yum! Center: 0-6 |
| At Freedom Hall: 3-8 |
| At Louisville Convention Center: 1-1 |
| As ACC members: 2-12 |
| In the ACC Tournament: 0-1 |
| As Metro Conference members: 2-2 |
| All Neutral Games: 2-3 |
| Under Roy McArthur: 0-1 |
| Under Whack Hyder: 3-6 |
| Under Dwane Morrison: 2-2 |
| Under Bobby Cremins: 8-5 |
| Under Paul Hewitt: 0-1 |
| Under Brian Gregory: 0-3 |
| Under Josh Pastner: 2-8 |
| Under Damon Stoudamire: 0-1 |
| Vs. Kenny Payne: 1-2 |
| Vs. Mike Pegues: 0-1 |
| Vs. Chris Mack: 1-4 |
| Vs. David Padgett: 0-1 |
| Vs. Rick Pitino: 0-5 at Louisville (1-8 overall) |
| Vs. Denny Crum: 10-7 |
| Longest Winning Streak: 4 games (1990-92) |
| Longest Losing Streak: 9 games (2014-20) |
| Most Points Scored: 94 on 2-10-1990 and 12-20-1997 |
| Fewest Points Scored: 48 on 12-27-1965 |
| Most Points Allowed: 91 on 2-25-1977 |
| Fewest Points Allowed: 50 on 2-17-1962 |
| Largest Margin of Victory: 13 on 2-24-1991 |
| Largest Margin of Defeat: 28 on 1-19-2019 |
| |

Series Results

| 12-18-1950 | | | a | L | 57- 79 |
|--------------------------|---------|-------|------|---------|---------|
| 12-6-1958 | | | a | L | 57- 71 |
| 12-5-1959 | | | h10 | W | 68- 56 |
| 12-12-1960 | | | a1 | L | 65- 74 |
| 2-17-1962 | | | | W | 59- 50 |
| 2-16-1963 | 10/9 | | h10 | 1 | 73- 78 |
| 1-18-1964 | | | | Ī | 59- 68 |
| 12-29-1964 | | | | Ī | 71- 77 |
| 1-16-1965 | | | | W | 66- 63 |
| 12-27-1965 | | | | ï | 48- 54 |
| 2-25-1977 | | | | ī | 80- 91 |
| 3-4-1977 | | | | W | 56- 55 |
| 1-14-1978 | | | | ï | 84- 90 |
| 2-14-1978 | | | | W | 69- 59 |
| 1-6-1988 | | | | W | 62- 61 |
| 1-15-1989 | | | | ï | 65- 67 |
| 2-10-1990 | | | | W | 94- 84 |
| 2-24-1991 | | | | W | 82- 69 |
| 1-25-1992 | . 18/17 | 20/21 | a2 | W | 73- 65 |
| 12-19-1992 | | | | W | 87- 85 |
| 1-15-1994 | | | | ï | 68- 88 |
| 12-17-1994 | | | | Ī | 72- 77 |
| 12-16-1995 | . 19/20 | 20/19 | *h12 | W | 88- 77 |
| 1-11-1997 | | | | ï | 56- 60 |
| 11-29-1997 | | | | W | 73- 69 |
| 12-20-1997 | | | *h12 | W | 94- 86 |
| 2-14-1999 | | | a2 | L | 58- 78 |
| 3-20-2005 | . 25/25 | 4/4 | n6 | L | 54- 76 |
| 2-23-2015 | | 17/15 | h15 | L | 51- 52 |
| 1-23-2016 | | | | L | 71- 75 |
| 3-1-2016 | | 11/x | a3 | L | 53- 56 |
| 1-7-2017 | | | | L | 50- 65 |
| 2-8-2018 | | | | L | 54- 77 |
| 1-19-2019 | | | | L | 51- 79 |
| 1-22-2020 | | | | L | 64- 68 |
| 2-12-2020 | | | | W | 64- 58 |
| 2-1-2021 | | | a3 | L | 58- 74 |
| 1-2-2022 | | | | L | 64- 67 |
| 3-8-2022 | | | | Ĺ | 74- 84 |
| 2-1-2023 | | | | Ĺ | 58- 68 |
| 2-25-2023 | | | | W | 83- 67 |
| 2-10-2024 | | | | Ĺ | 67- 79 |
| *h12-Holiday Classic (| | | | Freedor | n Hall; |
| a2-Louisville Convention | | | | | |

a2-Louisville Convention Center, a3-KFC Yuml Center, n1-Sugar Bowl Tournament (New Orleans, La.); n2-Hurricane Classic (Miami, Fla.); n3-Metro Tournament (Mid-South Coliseum, Memphis, Tenn.); n5-Puerto Rico Strootout (Eugenio Guerra Sports Complex, Bayamon, P.R.); n6-NCAA Tournament second round (Gaylord Entertainment Center, Nashville, Tenn.); n7-ACC Tournament (Barclays Center, Brooklyn, N.Y.)

Georgia Tech Quick Facts

Official Name: Georgia Institute of Technology Location: Atlanta, Ga.

Enrollment: 47,946 Founded: 1885 Colors: Old Gold and White

Nickname: Yellow Jackets, Ramblin' Wreck

Mascot: Buzz (Yellow Jacket)

Fight Songs: Ramblin' Wreck, White and Gold Conference: Atlantic Coast (ACC)

Home Arena: McCamish Pavilion (capacity 8,600)

President: Dr. Angel Cabrera Director of Athletics: J Batt

Faculty Rep. for Athletics: Dr. Jenna Jordan

Head Coach: Damon Stoudamire (Arizona, 1995)

Record at Tech: 9-12 (2nd season) Overall: 94-107 (7th season) ACC Regular Season: 10-20 ACC Tournament: 0-1 NCAA Tournament: 0-0

Associate Head Coach: Karl Hobbs (Connecticut, 1984), 2nd season Assistant Coach: B.J. Elder (Georgia Tech, 2014), 6th season Assistant Coach: Pershin Williams (North Florida, 2005), 2nd season

Assistant Coach: Nate Babcock (Wisconsin-Eau Claire, 2009), 2nd

Assistant Coach: Bonzi Wells (Ball State, 1998), 2nd season Quality Control Specalist: Greg Gary (Tulane, 1992), 1st season Director of Player Personnel: Matt Holt (Northeastern, 2011), 2nd

Director of Scouting: Hayden Sheridan (Arizona, 2016), 7th season Assistant Director of Operations: Taylor Ann Hendricks (Iowa State, 2020). 3rd season

Special Assistant to the Head Coach: James Forrest (Georgia Tech. 1995). 1st season

Associate Director of Sports Medicine: Richard Stewart (Salisbury, 2005). 18th season

Director of Strength and Conditioning: Justin Landry (Cal State East

Recruiting and Operations Coordinator: Jake Alburtus (Western

Basketball History

110th season: 1st game, Feb. 17, 1906 vs. Auburn

All-time Record: 1,460-1,335!

Winning/Losing/.500 Seasons: 55 / 50 / 4

NCAA Appearances (17): 23-17 record 1960, 1985, 1986, 1987, 1988, 1989, 1990, 1991, 1992, 1993, 1996, 2001, 2004, 2005, 2007, 2010, 2021

Final Fours (2): 1990, 2004

NIT Appearances (8): 10-8 record 1970, 1971, 1984, 1994, 1998, 1999, 2003, 2016

ACC Championships (4): 1985, 1990, 1993, 2021

ACC Regular-Season Titles (2): 1985 (tie), 1996

ACC Regular-Season Record (46th season): 297-443

ACC Tournament Record: 29-40

SEC Championships (1): 1938 SEC Regular-Season Titles (1): 1937

SEC Regular-Season Record (1932-64): 201-207

Metro Conference Regular-Season Record (1975-78): 9-10

Metro Conference Tournament Record: 4-3

Record at McCamish Pavilion: 140-80! (12 seasons)

Record at Alexander Memorial Coliseum:

556-194 (55 seasons, 1956-2011)

Record at State Farm Arena: 8-12

Record at Gas South Arena: 4-1 Record at Georgia Dome: 9-5

All-Time Head Coaches: 14

ACC Head Coaches: 5

All-America Selections: 14 (12 players)

Consensus All-Americans: 2 First-Team All-Americans: 5

National Players of the Year: 1

All-ACC Selections: 57 times (34 players)

ACC Players of the Year: 2 ACC Rookies of the Year: 11

ACC Coaches of the Year: 5 (3 coaches)

ACC Tournament MVPs: 4 ACC All-Freshman Team: 15

! On-court record (Georgia Tech had 22 wins and one loss during the 2016-17 and 2017-18 seasons vacated by the NCAA's Committee on Infractions.) legendary Denny Crum, but are just 2-13 since.

• The teams have met seven times when both were ranked among the nation's top 25 teams, and Tech has won four of those meetings.

Last Meeting: Cards Deal Loss to Tech

February 10, 2024 (Louisville): Miles Kelly scored a career-high 36 points, almost single-handedly giving Georgia Tech a chance to win, but Louisville outscored the Yellow Jackets 28-7 over the final 8:15 and pulled away for a 79-67 victory.

Kelly scored 15 of his points during a 23-13 run in the second half that staked the Yellow Jackets to a 60-51 advantage. Freshman Ibrahima Sacko started the rally with a pair of layups, and the Jackets went to the free throw line 10 times during that stretch.

Louisville turned the tables, however, scoring seven straight points to cut its deficit to two, and after Carter Murphy's layup made it 62-58, the Cardinals scored 11 in a row to take a 69-62 lead. The Jackets were unable to recover. Kelly scored just one more point, while the Cardinals went 10-for-10 from the free throw line and made seven of their last 12 shots from the floor to pull away.

Jackets Fall at Notre Dame on Late Rally

Georgia Tech led or tied for the first 38 minutes, but went scoreless for a 5-minute stretch late in the game and succumbed to Notre Dame in a 71-68 decision Tuesday night at

Looking for first win in South Bend since the Fighting Irish joined the ACC, Tech opened the second half scoring the first six points to break a 37-all tie and led by as many as seven at 62-55 after Naithan George made a pull-up jumper at the 5:35 mark. George led the Jackets with 20 points and five assists.

But the Jackets missed their next eight shots from the floor, and the Fighting Irish (9-10, 4-5 ACC) scored 13 straight points to grab the lead and steal the win. Braeden Shrewsberry started the rally with a three-point basket, and Notre Dame's leading scorer, Markus Burton, drained a pair of three-pointers on the Fighting Irish's next two possessions to put the home team ahead for good, 64-62, with 1:49 to go.

After Kebba Njie scored a layup with 37 seconds left, the Irish sealed the game at the free throw line, making 5-of-6, sending the Yellow Jackets to their 11th consecutive loss at Purcell Pavilion.

Tech Bytes

- Tech has shot 48.1% from the floor in its last 2 games (47.1% vs. Virginia Tech, 49.1% at Notre Dame. The Jackets connected on an aggregate 40.2% during their 4-game losing
- Tech has played 7, 6, 7 and 7 players in its last four games. The Jackets had played 8 or more in every game prior to Clemson, 9 or more in 11 games.
- Tech has had fewer than 10 turnovers five times this season, twice against Notre Dame (8 each time). The Jackets' starting 5 committed only 2 between them against the Fighting
- Sophomores Baye Ndongo and Naithan George are the only Yellow Jackets to have appeared in every game this season, and also the only ones to start every game this season. No one else has started more than 14. Ndongo has started 50 consecutive games, George 49, dating back to last season.
- Tech has attempted 39 more free throws than its opponents in ACC play. The Yellow Jackets have finished a season with more free throw attempts than their opponents since the 2016-17 season, and only once since 2000. Tech's percentage of free throw attempts to field goal attempts in ACC play (34.7%) ranks 4th in the league.
- Tech has assisted on 57.6% of its made field goals this season, 55,4% in ACC games (5th highest in the conference).
 - Tech's 57.6% assist rate is the 6th highest of any

Just Georgia Tech, please...

The Georgia Institute of Technology is the official title, but Georgia Tech will work fine, or just Tech (unless you're in Virginia or Texas). We would appreciate it if you would use our name in those ways. Georgia Tech University is incorrect. Thank you.

Georgia Tech By the Numbers

| 1 | SEC Championships |
|---|---|
| 1 | NCAA Post-Graduate Scholar |
| 1 | Naismith Award winner |
| 2 | Final Four appearances |
| 2 | ACC regular-season titles |
| 2 | ACC Players of the Year |
| 2 | National Freshmen of the Year |
| 3 | Years a Member of the Metro Conference |
| 4 | ACC Championships |
| 5 | First-team All-America players |
| 1 1 2 2 2 2 3 4 5 6 6 7 8 | Jersey numbers retired |
| 6 | Academic All-Americans |
| 7 | NCAA Sweet 16 appearances |
| 8 | Wins over teams ranked No. 1 |
| 8 | NBA lottery picks |
| 12 | ACC Rookie of the Year honorees |
| 14 | Head coaches in program history |
| 17 | NCAA Tournament berths |
| 19 | NBA first-round draft picks |
| 25 | Total postseason berths (NCAA and NIT) |
| 32 | Years a Member of the SEC |
| 45 | Years a Member of the ACC |
| 47 | Players taken in the NBA Draft |
| 51 | Players selected All-ACC (1st/2nd/3rd team) |
| 228 | Weeks ranked in either AP or Coaches Poll |
| | |

Head Coaches Who Played in NBA

In NCAA Division I Coach School Steve Alford Nevada Speedy Claxton Hofstra **Hubert Davis** North Carolina Central Florida Johnny Dawkins Bryce Drew Grand Canyon Kim English Providence Penny Hardaway Memphis Fred Hoiberg Nebraska Bobby Hurley Arizona State Mark Madsen California Cuonzo Martin Missouri State Mark Pope Kentucky Roger Powell Jr. Valparaiso **Damon Stoudamire** Georgia Tech Rod Strickland Long Island Reggie Theus Bethune-Cookman Darrell Walker Little Rock Mo Williams Jackson State Mike Woodson Indiana



| ALI | 2024-25 | 2023-24 |
|---|-------------|--------------|
| At home On the road | 9-5 | 8-7 |
| | 0-6 | 4-9 |
| At neutral sites | 0-1 | 2-2 |
| Vs. top-10 opponents | 0-1 | 2-0 |
| Vs. top-25 opponents | 0-4 | 3-1 |
| Vs. teams over .500 Vs. teams under .500 | 3-10 6-2 | 10-13 |
| | 0-2 | 2-4 |
| Vs. teams at .500 | | 0-0 |
| While in the top 25 | | U-C |
| In November | 4-3 | 3-2 |
| In December | 3-4 | 5-2 |
| In January | 2-5 | 2-7 |
| In February | - | 2-5 |
| In March/April | - | 2-2 |
| Managara and the conference | 0.0 | 7 (|
| Wearing white uniforms | 6-3 3-4 | 7-6 |
| Wearing gold uniforms Wearing navy uniforms | | 3-6 2-2 |
| | 0-2 | |
| Wearing gray uniforms | 0-3 | 2-3 |
| Wearing HBE uniforms | - | 0-1 |
| Game is decided by 5 pts./fewer or OT | 0-2 | 10-4 |
| Game is decided by 10/fewer or OT | 2-4 | 12-10 |
| | | |
| Leading at the half | 9-2 | 10-4 |
| Trailing at the half | 0-10 | 3-13 |
| Tied at the half | - | 1-1 |
| Leading with 5:00 to play | 9-1 | 11-0 |
| Trailing with 5:00 to play | 0-11 | 3-18 |
| Tied with 5:00 to play | - | 0-0 |
| In overtime games | - | 1-1 |
| After a bye in the ACC schedule | - | 1-(|
| | | |
| Tech scores 100 or more points | - | 0-0 |
| Tech scores 70 or more points | 9-3 | 12-6 |
| Tech scores fewer than 70 points | 0-9 | 2-12 |
| Opponent scores 100 or more points | 0-1 | 0-0 |
| Opponent scores 70 or more | 2-10 | 7-17 |
| Opponent scores fewer than 70 Opponent scores fewer than 50 | 7-2 | 7-1 0-0 |
| Opportent scores fewer than 50 | - | 0-0 |
| Tech shoots 50 pct. or better | 5-0 | 3-3 |
| Opponent shoots 50 pct. or better | 1-5 | 1-6 |
| Opponent shoots under 40 pct. | 6-4 | 7-4 |
| Tech has a higher FG% than opponent | 9-2 | 12-4 |
| Tech has a lower FG% than opponent | 0-10 | 1-14 |
| FG percentage is even | - | 0-0 |
| | | |
| Tech has more 3-point FGs | 4-3 | 10-4 |
| Tech has fewer 3-point FGs | 5-7 | 4-10 |
| 3-point FGs are even | 0-2 | 0-3 |
| Tech attempts more FT than opponent | 6-4 | 6-9 |
| Tech attempts fewer FT than opponent | 2-8 | 7-9 |
| Free throw attempts are even | 2-0 | 1-0 |
| h | | |
| Tech outrebounds opponent | 8-2 | 11-7 |
| Opponent outrebounds Tech | 1-9 | 2-10 |
| Rebounds are even | 0-1 | 1-1 |
| Took has fawar turnayara than apparent | E 0 | 2 - |
| Tech has fewer turnovers than opponent Tech has more turnovers than opponent | 5-3 3-7 | 3-7 11-11 |
| Turnovers are even | 1-2 | 0-0 |
| Tech has more assists than turnovers | 7-5 | 8-10 |
| .co nao moro addidio man tumovolo | 1-0 | U-10 |
| Committing more fouls | 3-7 | 6-10 |
| Committing fewer fouls | 5-4 | 6-8 |
| Fouls are even | 1-1 | 2-(|
| | | |
| 4/more Jackets score in double figures | 8-3 | 5-2 |
| A Jacket scores 20 or more | 5-6 | 11-8 |
| A Jacket scores 30 or more | - | 0-1 |
| | 7-8 | 7-11 |
| Cooring more bonch points | | |
| Scoring more bench points Scoring fewer bench points | 2-4 | 5-7 |

Yellow Jacket team since the inception of KenPom.com metrics in 1997 – 2016-17 (62.4%), 2000-01 (62.9%), 1999-2000 (62.9%), 1998-99 (58.1%) and 2001-02 (57.7%).

- Tech has exceeded a point per possession in each of its last three games (1.08 vs. Florida State, 1.07 vs. Virginia Tech and 1.09 at Notre Dame) after falling below that standard in three straight games. Tech's efficiency rating at FSU and Notre Dame are its two highest in road games this season. The Jackets have scored over a point per possession in all 9 of their wins this season, and in 3 of their 12 losses.
- Tech's adjusted offensive tempo, according to KenPom.
 com, has improved more than 100 spots nationally (69.4 possessions ranked No. 65 over 67.6 possessions ranked No. 168). The Jackets' tempo of 69.7 possessions in ACC games ranks No. 2.
- Tech's defense inside the three-point arc has improved nearly spots nationally over last year. The current Yellow Jackets yield 46.7% within the arc, ranked No. 40 nationally by KenPom. com, compared to 49.5% in 2023-24 (137th).

Player Notes

- Senior guards Lance Terry and Javian McCollum have failed to reach double-figure points in the same game just 3 times this season Cincinnati on Nov. 23, Duke on Dec. 21, and Notre Dame on Jan. 28.
- Sophomore guard **Naithan George** has scored in double digits in 8 straight games, averaging 12.4 points and 6.4 assists per game. He has shot 45.3% (29-of-86) from the floor, 33.3% (13-of-39) from 3-point range, during that stretch.
- George has posted two double-doubles in points and assists in ACC games, and three total this season after scoring. He had 11 points with 10 assists at SMU, and 10 points with 10 assists Jan. 4 against Boston College, as well as 16 points with a career-high-matching 11 dimes back on Nov. 30 vs. Central Arkansas.
- George is the ACC's No. 2 assist dealer with 6.2 per game, and ranks No. 4 in assist/turnover ratio at 2.55 per game.
 He has posted 10 games of 7 or more assists this season.
- George's assist average is the highest rate for a Tech played since Drew Berry averaged 6.6 in 1995-96 (and 6.7 in 1994-95). It is also the 6th- highest average in Tech history behind those two Barry seasons.
- George has reached 100 assists for the second straight season after finishing his freshman year with 135. He is the first Tech player since Iman Shumpert (154 in 2008-09, 120 in 2009-10) to reach the milestone in his first two seasons.
- George's 265 career assists are the 7th most all-time in Tech annals through a Yellow Jackets' first two seasons, and most since Shumpert's 274 from 2008-10.
- Junior forward **Duncan Powell** has averaged 14.6 points and 5.8 rebounds over his last 8 games, including three games of 20 points or more. The Sacramento State transfer has hit 46.5% (41-of-88) from the floor, 42.9% (18-of-42) from three-point range and 70.7% (29-of-41) from the foul line in that stretch.
- Powell has shot a team-high 39.5% on 43 3-point attempts in ACC play, and has been to the foul line a team-high 50 times (72%).
- Powell has scored in double figures 9 times this season, all vs. Power 4 opponents, 7 vs. ACC teams. He is averaging 13.3 ppg vs. ACC teams, 12.3 vs. P4 teams.
- Powell has two double-doubles this season, both in road games (13 points/11 boards at SMU and 11 points/12 boards at Oklahoma.
- Senior guard **Javian McCollum** has averaged 15.0 points over his last 9 games, scoring 20 in four of those games. He has connected on 42.2% (46-for-109) from the floor, 35.3% (18-of-51) from three-point range and 29-of-32 from the free throw line. He has added 36 assists (4.0 per game) and 14 steels
- In ACC games, **McCollum** is averaging 14.1 points and 4.1 assists, hitting 44.0% from the floor, 35.4% from three-

A Make-or-Miss Game

Georgia Tech's offensive rankings vs. the ACC last 8+ seasons (ACC regular season games only)

| Year | PPG | FG Pct. | 3pt FG Pct. |
|---------|-----------|-----------|-------------|
| 2024-25 | 69.4 (14) | .435 (14) | .338 (11) |
| 2023-24 | 70.2 (12) | .427 (13) | .349 (7) |
| 2022-23 | 66.8 (13) | .413 (15) | .341 (9) |
| 2021-22 | 66.0 (12) | .428 (10) | .325 (11) |
| 2020-21 | 71.8 (6) | .482 (2) | .360 (3) |
| 2019-20 | 69.9 (9) | .462 (2) | .341 (6) |
| 2018-19 | 60.7 (15) | .426 (8) | .306 (12) |
| 2017-18 | 63.6 (14) | .419 (12) | .312 (15) |
| 2016-17 | 65.1 (14) | .434 (14) | .309 (15) |
| | | | |

point range, and is 88.5% from the foul line. He also has 37 assists and just 14 turnovers with a team-high 13 steals.

- McCollum ranks No. 4 in the ACC in free throw percentage (88.2%), and is No. 7 (88.9%) in ACC games.
- Sophomore forward Baye Ndongo has four doubledoubles this season (10 for his career) after scoring 14 points with 12 rebounds against Clemson. He has two in ACC games (19 points, 12 rebounds at North Carolina).
- Ndongo has scored in double digits in 15 games this season. He has connected on 50.6% of his shots from the floor in ACC games.
- Senior guard **Lance Terry** has scored 20-plus points in 6 games this season, 3 times in ACC games. The senior guard, who missed the Clemson game with a hand injury, has averaged 16.3 points in his last 7 games, hitting 43-of-83 (51.8%) from the floor, 15-of-38 from three-point range (39.5%).
- In ACC games, **Terry** leads the Jackets at 15.1 points per game while connecting on 44.3% from the floor and 34.0% from bonus land.
- Tech has two 1,000-point career scorers on its team **McCollum** with 1,207 and **Terry** with 1,184. Both passed the milestone this season.
- Luke O'Brien has appeared in the most games in his career of any Yellow Jacket (121). Terry has played 103 games in his college career and has made 72 starts, most among the Yellow Jackets. McCollum is next with 98 games played and 66 starts.

Lance-Scores-A-Lot

Lance Terry is proving that his decision to sit out the 2023-24 season and play a full season for Damon Stoudamire was justified. The only Tech player remaining from Josh Pastner's last Yellow Jacket team, Terry came back fully healed from a leg injury and has demonstrated the athleticism, basketball savvy and scoring ability Tech missed last season.

The fifth-year senior leads the Jackets in scoring in all games (15.4 ppg) and in ACC games (15.4), and ranks among the ACC's top 10 in all the three-point metrics - percentage, makes and attempts. His season numbers are career highs almost across the board - points per game, field goal percentage (46.8%), three-point percentage (.391), assists per game (1.63) and steals per game (1.26). He has scored 20 or more points six times this season, and led the Jackets in scoring seven times.

The College Park, Ga., native, who played three seasons at Gardner-Webb before transferring to Tech, surpassed 1,000 career points on Dec. 3 at Oklahoma. He had higher averages only in his second year at Gardner-Webb, when he played only 9 games due to injury.

McCollum on Call

One of the top transfers in the portal (No. 31) following last season, **Javian McCollum** has become the dependable scorer and shooter head coach **Damon Stoudamire** was

Tech Highs and Lows Under Damon Stoudamire

Longest winning streak: 4 games (2023-24 Longest ACC winning streak: 3 games (2023-24 Longest ACC home winning streak: 1 game (2023-

Longest losing streak: 5 games (2023-24)

Longest ACC losing streak: 4 games (2023-24, 2024-25)

Most points scored in a game: 93 vs. Clemson, 1/16/2024; vs. North

Most points scored in a game (regulation): 93 vs. North Florida,

Most points scored - ACC game: 93 vs. Clemson, 1/16/2024 Fewest points scored in a game: 51 vs. Wake Forest, 2/6/202 Fewest points scored - ACC game: 51 vs. Wake Forest, 2/6/2024 Most points allowed in a game: 105 vs. North Florida, 11/10/2024 Most points allowed in a game (regulation): 105 vs. North Florida,

Most points allowed - ACC game: 95 vs. Boston College, 1/6/2024 Fewest points allowed in a game: 49 vs. Alabama A&M, 12/9/2023; Alabama A&M, 12/28/2024

Fewest points allowed - ACC game: 58 at Notre Dame, 2/14/2023 Largest margin of victory: 43 vs. Alabama A&M (92-49), 12/28/2024 Largest margin of victory - ACC game: 21 vs. Boston College (85-64),

Largest margin of victory - road game: 5 at Hawai'i (73-68),

Largest margin of victory - ACC road game: 3 at Clemson (93-90),

Largest losing margin: 35 at Cincinnati (89-54), 11/22/2 Largest losing margin at home: 29 vs. Wake Forest (80-51).

Largest losing margin - ACC game: 29 vs. Wake Forest (80-51),

Most points allowed in a win: 90 vs. Clemson, 1/16/2024 Most points scored in a loss: 93 vs. North Georgia, 11/10/2024

Fewest points scored in a win: 65 vs. Syracuse, 2/17/2024 Fewest points allowed in a loss: 58 vs. Notre Dame, 2/14/2024 Largest lead: 43 points vs. Alabama A&M (2nd half), 12/28/2024

Largest deficit: 41 points vs. Cincinnati (2nd half), 11/22/2023 Largest deficit overcome to win a game: 14 points vs. Howard (2nd half-16:55), 11/9/2023

Largest 2nd-half deficit overcome to win a game: 14 points vs.

Largest deficit overcome to win a road game: 11 points (2nd half 3:14) vs. Massachusetts. 12/21/23

Largest lead given up in a loss: 16 points vs. Boston College (2nd

Largest 2nd-half lead given up in a loss: 16 points vs. Boston College (2nd half-19:36), 1/6/2024 **Highest FG pct.**: 58.5 (31-53) vs. Boston College, 1/4/2025

Highest FG pct. - ACC game: 58.5 (31-53) vs. Boston College,

Lowest FG pct.: 28.5 (17-60) vs. Wake Forest, 2/6/2024 Lowest FG pct. - ACC game: 28.5 (17-60) vs. Wake Forest, 2/6/2024) (11-20) at Duke, 1/13/2024

Highest 3-pt pct. - ACC game: 55.0 (11-20) at Duke, 1/13/2024 Most 3-pt FG: 15 at Clemson, 1/16/2024

Most 3-pt FG - ACC game: 15 at Clemson, 1/16/2024

Lowest 3-pt pct.: 12.5 (3-24) vs. Wake Forest, 2/6/2024

Lowest 3-pt pct. - ACC game: 12.5 (3-24) vs. Wake Forest, 2/6/2024 Highest FG pct. allowed: 56.4 (31-55) vs. Duke, 12/21/2024 Highest FG pct. allowed - ACC game: 56.4 (31-55) vs. Duke

Lowest FG pct. allowed: 27.6 (16-58) vs. Alabama A&M, 12/9/2023 Lowest FG pct. allowed - ACC game: 31.6 (18-57) at Notre Dame,

Highest 3-pt pct. allowed: 52.2 (12-23) vs. Notre Dame, 3/12/2024 Highest 3-pt pct. allowed - ACC game: 52.2 (12-23) vs. Notre Dame,

Lowest 3-pt pct. allowed: 10.0 (2-20) vs. Alabama A&M, 12/9/2023 Lowest 3-pt pct. allowed - ACC game: 14.3 (3-21) at Clemson,

Highest FT pct.: 90.5 (19-21) vs. Clemson, 2/21/2024

Highest FT pct. - ACC game: 90.5 (19-21) vs. Clemson, 2/21/2024 Lowest FT pct.: 27.3 (3-11) at Syracuse, 1/7/2025

Most free throws made: 26 vs. Texas Southern, 11/12/2024 Most free throws attempted: 35 vs. Charleston Southern,

Fewest free throws made: 2 at Wake Forest, 3/5/2024 Most assists: 27 vs. Alabama A&M, 12/28/2024

Most assists - ACC game: 22 at Miami, 2/24/2024; at SMU,

Fewest assists: 6 vs. Clemson, 2/21/2024 Most turnovers: 22 at SMU, 1/11/20254

Fewest turnovers: 5 at Virginia Tech, 1/27/2024; vs. Central Arkansas,

Most blocked shots: 10 at Cincinnati, 11/22/2023 Most steals: 13 vs. Alabama A&M, 12/28/2024

looking for to complement fellow guards Lance Terry and Naithan George.

McCollum started the season fast, averaging nearly 15 points in Tech's first four games before suffering a concusssion Nov. 23 vs. Cincinnati. He missed four games, then came back slowly when he returned to the court Dec. 15 in Milwaukee vs.

But in the last nine games, McCollum has nearly matched Terry point for point, missing double figures just twice while producing four games of 20 or more points. He ranks second behind Terry in scoring in all games and conference games, and is one of the ACC's top free throw shooters at nearly 90 percent.

McCollum's shooting numbers are on par or better on average than his junior season at Oklahoma, when he was the Sooners' leading scorer at 13.3 points per game.

Baye One, Get One

Leading Georgia Tech in rebounding and No. 2 in scoring in ACC games, Baye Ndongo put together the finest season for a freshman since Josh Okogie in 2016-17.

The 6-9 forward averaged 12.6 points and 7.7 rebounds in conference play in 2023-24, 12.4 points and 8.2 rebounds overall. He connected on 55.4 percent of his field goals vs. ACC teams, 55.8 percent in all games.

Despite battling foul trouble and more intense focus from opposing defenses. Ndongo has maintained his averages close to his freshman numbers into his sophomore season, adding four double-doubles to his six as a freshman. He is averaging 11.0 points and 7.8 rebounds (5th in the ACC) while hitting 50.6% of his field goals in ACC play.

Last season, Ndongo ranked No. 4 among freshmen in the ACC in scoring, led in rebound average, field goal percentage and blocked shots. He ranked No. 2 among the nation's freshmen in field goal percentage, and No. 3 in rebound average.

Only two freshmen in Tech history, Chris Bosh in 2002-03 and Derrick Favors in 2009-10 have exceeded Ndongo's numbers in scoring rebounding, blocks and field goal percentage.

Curious About George

Baye Ndongo was not the only freshman who came up big for Georgia Tech in 2023-24. Naithan George, who signed with Tech barely a week before the start of fall semester and did not play in the Yellow Jackets' first three games, became a dependable and sometimes clutch performer at point guard.

The Toronto native has continued his steady and solid play in his sophomore season, starting every game and ranking among the top two all season the Atlantic Coast Conference in assists while ranking in the top five in assist-turnover ratio. He also has become a more consistent scorer while remaining a pass-first point guard, averaging over 10 points a game overall and in ACC games.

George has scored in double digits in Tech's last 9 games, averaging 12.3 points per game while averging 6.4 assists.

The 6-3 guard made his collegiate debut off the bench Nov. 22 of his freshman year in a 34-point loss at Cincinnati before head coach Damon Stoudamire inserted him into the starting lineup, and he helped lift the Jackets to a 67-59 win over No. 21 Mississippi State and a 72-68 win over No. 7 Duke

George remained in the starting lineup, ranking among the ACC top three in assists (4.7 per game, 5.0 in ACC games) and assist/turnover ratio (2.25-1 overall, 2.38-1 in conference games) while averaging 9.8 points a game.

At Clemson on Jan. 16, George made two three-point field goals in the final 20 seconds of regulation, and made two more field goals in the final minute of the second overtime (10 of his 20 points) of a 93-90 victory. His driving layup over 6-11 Armando Bacot with seven seconds remaining lifted Tech to a 73-72 victory over North Carolina.

Offense/Defense Last 8 Years

Source: KenPom.com (Nat'l rank in parentheses)

| Year | Tempo | Off. Eff. | Def. Eff. |
|---------|------------|-------------|-------------|
| 2024-25 | 69.4 (65) | 106.9 (167) | 102.5 (98) |
| 2023-24 | 67.6 (168) | 109.4 (111) | 105.0 (148) |
| 2022-23 | 66.6 (212) | 104.4 (182) | 103.9 (149) |
| 2021-22 | 68.0 (117) | 100.4 (225) | 99.2 (110) |
| 2020-21 | 67.3 (223) | 113.7 (22) | 96.2 (68) |
| 2019-20 | 70.0 (88) | 103.0 (171) | 91.8 (16) |
| 2018-19 | 66.8 (225) | 101.7 (228) | 96.5 (43) |
| 2017-18 | 66.1 (227) | 103.6 (197) | 98.7 (61) |
| 2016-17 | 68.2 (179) | 100.0 (259) | 91.0 (6) |
| | | | |

General Storylines for 2024-25

- 110th season Georgia Tech is playing its 110th season of basketball in 2024-25, having compiled an all-time on-court record of 1,460-1,335 (22 wins and one loss from the 2016-17 and 2017-18 seasons were vacated by the NCAA Committee on Infractions).
- Tech in the ACC Tech is playing its 46th season as a member of the Atlantic Coast Conference, having won the conference championship in 1985, 1990, 1993 and 2021. Prior to that, Tech competed in the Metro Conference for three seasons from 1975-78, was an independent from 1964-75, and was a member of the Southeastern Conference for 32 years from 1932-64, winning one title in 1938.
- Tech was projected to finish 12th in the ACC standings this season by a vote of the conference's official media panel. Tech has finished ahead of its media projection seven of the last eight seasons.
- Tech has a total of seven scholarship newcomers on its roster, including three freshmen who were judged the nation's 20th-best recruiting class (247Sports composite), and four transfers in a class ranked 53rd.
- Tech opened the 2024-25 season with seven consecutive home games, its longest homestand to open a season since 1980-81. After three straight games away from home (Oklahoma, North Carolina, Northwestern), the Jackets had five more in a row at McCamish Pavilion, including conference tilts against Duke, Notre Dame and Boston College.
- Tech will play 19 regular-season games at McCamish Pavilion, the most since the 2016-17 season, when the Jackets played 21 total home games, including two on the NIT.
- Of the three new members of the ACC, Tech had faced SMU the most (8-6 all-time, last meeting in 1986). The Jackets are 0-3 vs. California (last meeting 2012) and 1-2 vs. Stanford (last meeting 2000).
- Damon Stoudamire is one of 19 head coaches at the NCAA Division I level that played in the NBA. (courtesy of Stephen Gorchov at Hofstra)

Tech At A Glance

Second-year head coach Damon Stoudamire began a re-build the Tech roster last season and guided the team to 14 victories (seven ACC wins), including big wins over top-25 teams Mississippi State, Duke, Clemson and North Carolina, all of whom played in the NCAA Tournament.

Tech returned a strong core of four players, including 6-3 senior guard Lance Terry (College Park, Ga.), who redshirted last season with an injury after averaging in double figures for the Yellow Jackets in 2022-23. Also back are three of Tech's top four scorers from last season, 6-7 senior wing Kowacie Reeves, Jr., 6-3 sophomore point guard Naithan George and 6-9 sophomore forward Baye Ndongo.

The three returnees from the 2023-24 team accounted for 42 percent of that team's points, 40 percent of its shots taken and 56 percent of games started. If Terry's numbers are added, those percentages become 55 percent of the points, 53



The Last Time a Jacket...

Scored 30 or more points: Led Tech in scoring off the bench:

Grabbed 15 or more rebounds:

ldongo, 19 vs. Penn State, 12/16/2023

Had 10 or more assists: Naithan George, 10 at SMU, 1/11/2025

Had a point/assist double-double:

Naithan George, 11 points/10 assists at SMU, 1/11/2025
Had a point/rebound double-double:

uncan Powell, 13 points/11 rebounds at SMU, 1/11/2025

Had a triple-double:

14 pts/15 reb/10 ast at Syracuse, 2/28/2023

Played 40 minutes in regulation:

Played every minute of an overtime game:

Played every minute of a multiple-OT game:

Matt Harpring (50 minutes/2 OT) vs. North

The Last Time the Jackets...

Scored 100 or more points:

Scored 100 or more points in regulation:

Scored 100 or more points in consecutive games

vs. Jackson State (100-70) on 11/13/2006, Georgia State (103-74) on

Scored 100 or more points twice in one season:

/13/2015, Green Bay (107-77) on 11/19/2015

Allowed 100 or more points: vs. North Florida (lost 105-93), 11/12/2024

Allowed 100 or more points in regulation:

North Florida (lost 105-93), 11/12/2024

Shot 60 percent or better: .607 (34-56) at Georgia, 11/19/2021

Failed to make a three-point basket: 0-for-12 vs. Virginia, 1/22/2015

Did not allow a three-point basket: 0-for-11 vs. Pittsburgh, 3/5/2016

Failed to make a free throw:

Grabbed 50 or more rebounds:

Multiple players had a double-double:

an Powell (13 pts/11 reb), Naithan George (11 pts/10 ast) at SMU, 1/2025

Multiple players had 10 or more rebounds: Baye Ndongo (14), Tyzhaun Claude (10) and Tafara Gapare (10) vs. Florida State. 3/2/2024

Had 25 or more assists:

vs. Alabama A&M, 12/28/2024

Blocked 10 or more shots:

Had 15 or more steals:

Had fewer than 10 turnovers:

Had 5 or more players in double-figures in points:

Lance Terry (20), Javian McCollum (20), Baye Ndongo (14), Duncan Powell (11), Naithan George (10) vs. Boston College, 1/4/2025

Had 6 players in double-figures in points: Tristan Maxwell (18), Jalon Moore (15), Kyle Sturdivant (13), Lance Terry (13), Rodney Howard (11), Miles Kelly (10) vs. Alabama State,

Had two or more players score 20 points:

Lance Terry (20), Javian McCollum (20) vs. Boston College, 1/4/2025

Had three or more players score 20 points:
Lance Terry (23), Javian McCollum (20), Duncan Powell (20) at Florida

Had no player score 10+ points:

Allowed no player to score 10+ points:

Had no player play 30 minutes 11/23/2024

Won by 30 or more points:

Alabama A&M (92-49), 12/28/2024 Won by 40 or more points:

Won by 50 or more points:

Lost by 30 or more points:

Played an overtime game: at Clemson (won 93-90), 1/16/2024

Defeated a Top 10 team:

Defeated a Top 25 team: olina (74-73) 1/30/2024

Defeated a Top 10 team on the road:

Defeated a Top 25 team on the road:

Had a game postponed (subsequently rescheduled and played):

racuse, 12/29/2021 (COVID), played on 2/21/202

Had a game cancelled: Alabama A&M, 12/23/20

percent of the shots taken and 69 percent of the starts.

Stoudamire and his staff built around those four by signing the 20th-ranked recruiting class in the nation (247Sports composite) - 6-5 guard Jaeden Mustaf, 6-11 center Doryan Onwuchekwa and 6-8 forward Darrion Sutton.

They also brought in four transfers who were expected to be key contributors in 6-2 guard Javian McCollum (Oklahoma), the 31st-ranked player in the portal, 6-8 forward Luke O'Brien (Colorado), 6-8 forward Duncan Powell (Sacramento State) and 7-2 center Ryan Mutombo (Georgetown).

Quick Look Back at 2023-24

Despite a four-point loss to Notre Dame in the first round of the ACC Tournament, Georgia Tech finished its first year under Damon Stoudamire strong, winning four of its last six regularseason games, and the season had its share of highlights.

Tech knocked off three teams ranked in the top 25 at the time, No. 21 Mississippi State in November, No. 7 Duke in December and No. 3 North Carolina in late January. The Jackets scored a road win at Clemson, giving the team three wins over teams that advanced to the Sweet 16 of the NCAA Tournament.

Also deserving mention were a runner-up finish in the Diamond Head Classic, where Tech defeated Massachusetts and Hawai'i, and a neutral court win over Penn State at Madison

In conference play, the Jackets also defeated Syracuse and Florida State at home, and earned road wins at Miami and Wake Forest.

All in all, Tech had four wins against Quad 1 teams and four against Quad 2 teams in the NCAA's NET ranking.

- Tech started two freshmen Baye Ndongo and point guard Naithan George - in its final 28 games. The Jackets had not had two freshmen in its regular starting lineup since the 2018-19 season (Michael Devoe, Khalid Moore), and had not had a freshman regularly start at point guard since Jose Alvarado in 2017-18.
- Two Tech players completed their eligibility in 2023-24 - point guard Kyle Sturdivant and forward Tyzhaun Claude (NCAA granted him another year of eligibility and he transferred to North Carolina). Six other scholarship players elected to transfer - wing guards Miles Kelly (to Auburn) and Dallan "Deebo" Coleman (to UCF), forward Tafara Gapare (to Maryland), guard Amaree Abram (to Louisiana Tech), forward Ibrahima Sacko (to New Mexico) and center Ebenezer Dowuona (to James Madison).

Jackets' Class of 2025 Ranked High

Four-star 6-4 guard Akai Fleming from Marietta, Ga. and three-star 6-5 guard/forward Brandon Stores, Jr., from the Bronx, N.Y., highlight a four-player class of basketball prospects who signed grant-in-aid papers on Nov. 15 to join Georgia Tech's men's basketball program. Cole Kirouac, a 6-11 center from Cumming, Ga., and 5-11 point guard Eric Chatfield, Jr., from Atlanta also signed scholarship documents to attend Tech.

Fleming and Stores have been nominated for the McDonald's All-America team.

Tech's class is ranked No. 23 in the nation in the 247 Sports Composite listing, and No. 4 among Atlantic Coast Conference teams, and No. 15 in the team rankings compiled by Rivals. It comes on the heels of the Yellow Jackets' current freshman class, which was rated 20th-best in the nation.

Fleming, ranked No. 56 nationally by 247Sports, is playing the 2024-25 season at Overtime Elite after starring at Osborne High School in Marietta, Ga. As a junior at Osborne, Fleming scored 22 points per game to go with seven rebounds, four assists, two steals and one block per contest.

Considered a three-star big guard/small forward prospect by the 247Sports Composite and the sixth-best player in the state of New York at the time of his commitment last February, Stores, Jr., averaged 19.8 points per game as a sophomore and scored 18.2 points per game in 25 games last season at St. Raymond High School for Boys.

Kirouac, a three-star prospect last year and now, originally signed a letter-of-intent to attend Tech last fall while attending Brewster Academy in New Hampshire, but re-classified and decided to attend Overtime Elite in 2024-25.

As a junior at Pace Academy, Chatfield scored 15.2 points per game to go along with four assists and 3.2 steals per contest. During the summer, he competed at the NBPA Top 100 camp and the Adidas 3SSB Championships.

ACC Slate for 2024-25

New Atlantic Coast Conference members California and Stanford will visit McCamish Pavilion in the 2024-25 season, while the Yellow Jackets will travel to face SMU, the ACC determined as part of its conference-wide schedule model for this season accommodating the league's three new members.

Tech maintains its two permanent home-and-away partners, Clemson and Notre Dame, and also will take on Boston College home and away.

Along with Cal and Stanford, Tech hosts Duke, Louisville, Miami, NC State and Virginia Tech at McCamish Pavilion. The Yellow Jackets travel to Florida State, North Carolina, Pittsburgh,

| Opponent | Overall | in ACC | Tourney | In McCamish Pavilion | In Opponent Current Venue | Current Streak |
|----------------|---------|--------|---------|----------------------|---------------------------|----------------|
| Boston College | 20-13 | 16-12 | 1-3 | 5-2 | 6-6 | Won 1 |
| California | 0-3 | 0-0 | 0-0 | 0-0 | 0-0 | Lost 3 |
| Clemson | 68-79 | 40-56 | 4-1 | 6-7 | 10-42 | Lose 2 |
| Duke | 25-79 | 21-67 | 3-7 | 2-6 | 5-39 | Lost 2 |
| Florida State | 34-47 | 24-33 | 2-2 | 4-3 | 8-20 | Lost 1 |
| Louisville | 15-27 | 2-11 | 0-1 | 2-4 | 0-6 | Loss 1 |
| Miami | 14-16 | 12-15 | 1-1 | 3-4 | 5-7 | Won 2 |
| North Carolina | 28-73 | 26-59 | 5-4 | 3-5 | 5-28 | Lost 1 |
| NC State | 44-61 | 36-47 | 3-3 | 2-5 | 7-13 | Lost 4 |
| Notre Dame | 14-19 | 8-17 | 0-2 | 8-4 | 1-12 | Lost 1 |
| Pittsburgh | 12-9 | 7-9 | 0-2 | 5-3 | 2-4 | Lost 4 |
| SMU | 8-7 | 0-1 | 0-0 | 0-0 | 1-7 | Lost 1 |
| Stanford | 1-2 | 0-0 | 0-0 | 0-0 | 0-1 | Lost 2 |
| Syracuse | 9-9 | 7-8 | 0-0 | 4-3 | 3-5 | Won 2 |
| Virginia | 40-49 | 38-48 | 5-5 | 2-6 | 1-11 | Lost 12 |
| Virginia Tech | 10-23 | 8-19 | 1-1 | 4-5 | 2-12 | Won 1 |
| Wake Forest | 47-43 | 46-41 | 0-4 | 6-2 | 11-21 | Won 1 |

@GTME

TECH NOTEBOOK

Tech in the NBA / G League

| Player (years at Tech) | Current/Most Recent Team |
|--------------------------|--------------------------|
| Jose Alvarado (2017-21) | New Orleans Pelicans |
| Josh Okogie (2016-18) | Charlotte Hornets |
| Thaddeus Young (2006-07) | free agent |

Tech Alumni Elsewhere

| Player (years at Tech) | Current/Most Recent Team |
|-----------------------------|---|
| Brandon Alston (2017-19) | Esgueira (Portuguese Liga) |
| Alade Aminu (2005-09) | Gigantes de Carolina (Puerto Rican BSN) |
| James Banks III (2018-20) | Aris Midea (Greece) |
| Demarco Cox (2014-15) | Quimper (France) |
| Michael Devoe (2018-22) | Syntainics MBC (Germany) |
| Mouhammad Faye (2006-08) | Promithias (Greece) |
| Ja'von Franklin (2022-23) | Yukatel Merkezefendi (Turkish BSL) |
| Marcus Georges-Hunt (2012- | 16) Sichuan (Chinese CBA) |
| Trae Golden (2013-14) | Fujian (Chinese CBA) |
| Abdoulaye Gueye (2014-19) | TED Ankara (Turkish TBL) |
| Josh Heath (2014-17) | Kangoeroes Basket Mechelen (Belgium) |
| Rodney Howard (2020-23) | Craiova (Romanian Liga Nationale) |
| Ben Lammers (2014-18) | MoraBank Andorra (Spanish Liga) |
| Gani Lawal (2007-10) | Toros Del Valle (Columbian Liga WPlay) |
| Daniel Miller (2009-14) | Levanga Hokkaido Sapporo (Japan) |
| Charles Mitchell (2014-16) | Dorados de Chihuahua (Mexican LNBP) |
| Khalid Moore (2018-22) | Saint-Quentin (France) |
| Zachery Peacock (2006-10) | FOS Provence (France) |
| Shembari Phillips (2018-20) | Baskets Koblenz (Germany) |
| Glen Rice, Jr. (2009-12) | Power (Big3) |
| Robert Sampson (2013-15) | Nhatrang Dolphins (Vietnam) |
| Avi Schafer (2017-19) | Mikawa (Japan) |
| Adam Smith (2015-16) | Surne Bilbao Basket (Spain) |
| Jordan Usher (2019-22) | JL Bourg (France) |
| James White (2015-16) | Mauricio Baez (Dominican Republic) |
| Moses Wright (2017-21) | Olympiacos (Greece) |

Former Tech Players in Coaching

| Player (years at Tech) | Current Position |
|--------------------------|--------------------------------|
| Tysor Anderson (2006-09) | Wofford AC |
| Rod Balanis (1990-94) | Howard AC |
| Anthony Byrd (1981-84) | Knightdale (N.C.) HS HC |
| Shaun Fein (1999-2001) | Los Angeles Clippers AC |
| Jarrett Jack (2002-05) | Detroit Pistons AC |
| Maurice Miller (2008-11) | Memphis East HS HC |
| Craig Neal (1984-88) | Nevada AHC |
| Winston Neal (1999-01) | Columbia State (Tenn.) HC |
| Willie Reese (1985-89) | Jones County (Ga.) HS HC |
| Fred Vinson (1992-94) | Detroit Pistons AC |
| Mfon Udofia (2009-13) | Long Island Nets (G League) HC |

Former Tech Coaches in Coaching

| Coach (years at Tech) | Current Position |
|------------------------------|--------------------------------------|
| Sherman Dillard (1988-94) | Iowa AC |
| Chad Dollar (2011-16) | Cincinnati AHC |
| Brian Eskildsen (2022-23) | UC Santa Barbara AC |
| Bruce Evans (2012-16) | North Florida AC |
| Brian Gregory (2011-16) | Phoenix Suns (VP player programming) |
| Tavaras Hardy (2016-18) | |
| Paul Hewitt (2000-11) | San Diego Clippers (G League) HC |
| Chris Kreider (2007-09) | Rice AC |
| Darryl LaBarrie (2010-11, 20 | 16-18) |
| Robert McCullum (2010-11) | |
| Mamadou N'Diaye (2014-16) | Central Florida AC |
| Billy Schmidt (2011-14) | Chicago Bulls AC |
| Julian Swartz (2016-23) | |
| Cliff Warren (2000-05) | |
| Anthony Wilkins (2018-23) | UTRGV AC |
| Charlton Young (2005-09) | Missouri AC |

Syracuse, Virginia and Wake Forest in addition to SMU.

Tech also had non-conference games scheduled at home against Cincinnati and Georgia.

The ACC's scheduling model for 2024-25 for all teams breaks down as follows:

- Each school plays home and away, versus each of the school's two current partners (Cal/SMU/Stanford will be partners with each other)
- Each team plays one of the remaining 15 teams twice, both home and away.
- Each team will play the remaining 14 conference opponents once, seven at home only, the other seven away only.

Two Jackets on 2024-25 NBA Rosters

Since 1982, Georgia Tech has produced 19 first-round NBA draft picks and 46 draft picks overall. A total of 42 Georgia Tech alumni have played in the NBA.

Two former Georgia Tech players are on NBA rosters for 2024-25 - **Jose Alvarado** in his fourth season with the New Orleans Pelicans, **and Josh Okogie** in his seventh season in the NBA, having recently been traded from Phoenix to Charlotte after two-and-a-half seasons with the Suns. He played his first four years in Minnesota.

Winning Starts at Home

Georgia Tech has compiled a 140-80 record at home in 13 seasons in McCamish Pavilion. Tech is 53-55 on its home court in ACC games, 40-32 over the past eight seasons.

Tech set a program record for wins at home (17) in 2016-17, including a 7-2 ACC record and two NIT victories.

McCamish Pavilion was essentially brand new when it opened for the 2012-13 season. The only physical elements of McCamish Pavilion that remain from the venerable Alexander Memorial Coliseum are the roof and the 32 steel ribs that support it.

The capacity of McCamish Pavilion is 8,600, including 1,665 seats in the new balcony level and 6,935 seats in the lower seating bowl. There are no suites, but there is a club area that seats 500. Alexander Memorial Coliseum seated 9,191 spectators in its final configuration.

The most impressive features of McCamish Pavilion are its grand entrance, which fronts 10th and Fowler Streets, the ability for patrons to view the court from the main concourse all the way around, and the theatrical lighting system, which concentrates light on the court while leaving the seating areas dark, modeled after the Staples Center in Los Angeles and Madison Square Garden in New York.

Prior to the opening of McCamish Pavilion, Tech played 55 seasons in Alexander Memorial Coliseum, compiling a record of 556-194 (.741). Miami was the last team to play Tech in Alexander Memorial Coliseum, a game Tech won, and was the first ACC team to play in McCamish Pavilion on Jan. 5, which Miami won. For the 2011-12 season, Tech played its home games at State Farm Arena and Gas South Arena.

| Career Games | With | |
|----------------------|---------|--------|
| Led Tech in Points | 2024-25 | Career |
| Naithan George | 4 | 7 |
| Javian McCollum | 4 | 4 |
| Jaeden Mustaf | 1 | 1 |
| Baye Ndongo | 5 | 15 |
| Duncan Powell | 2 | 2 |
| Kowacie Reeves, Jr. | - | 3 |
| Lance Terry | 8 | 13 |
| | | |
| Led Tech in Rebounds | 2024-25 | Career |
| Naithan George | 1 | 1 |

| Led Tech in Rebounds | 2024-25 | Career |
|----------------------|---------|--------|
| Naithan George | 1 | 1 |
| Jaeden Mustaf | 1 | 1 |
| Ryan Mutombo | 3 | 3 |
| Baye Ndongo | 16 | 29 |
| Luke O'Brien | 2 | 2 |
| Doryan Onwuchekwa | 1 | 1 |
| Duncan Powell | 4 | 4 |
| Ibrahim Souare | 1 | 1 |
| Kowacie Reeves, Jr. | - | 4 |

| Double-Figure Points | 2024-25 | Career |
|----------------------|---------|--------|
| Naithan George | 13 | 25 |
| Javian McCollum | 11 | 56 |
| Jaeden Mustaf | 7 | 7 |
| Ryan Mutombo | 1 | 2 |
| Baye Ndongo | 15 | 34 |
| Luke O'Brien | 1 | 19 |
| Duncan Powell | 9 | 39 |
| Kowacie Reeves, Jr. | 3 | 35 |
| Lance Terry | 15 | 61 |
| | | |

| 20-plus Points | 2024-25 | Career |
|---------------------|---------|--------|
| Naithan George | 1 | 3 |
| Javian McCollum | 4 | 21 |
| Baye Ndongo | 1 | 6 |
| Duncan Powell | 3 | 7 |
| Kowacie Reeves, Jr. | - | 3 |
| Lance Terry | 6 | 12 |

| 30-plus Points | 2024-25 | Career |
|------------------|---------|--------|
| Javian McCollum | - | 1 |
| 10 plus Pahounda | 2024 25 | Caroar |

| 10-plus Rebounds | 2024-25 | Career |
|---------------------|---------|--------|
| Ryan Mutombo | - | 1 |
| Baye Ndongo | 4 | 12 |
| Luke O'Brien | 1 | 6 |
| Doryan Onwuchekwa | 1 | 1 |
| Duncan Powell | - | 9 |
| Kowacie Reeves, Jr. | - | 1 |

| Double-Doubles | 2024-25 | Career |
|-------------------------------|---------|--------|
| Naithan George (pts/ast) | 3 | 3 |
| Ryan Mutombo (pts/reb) | 1 | 1 |
| Baye Ndongo (pts/reb) | 10 | 10 |
| Duncan Powell (pts/reb) | 2 | 10 |
| Kowacie Reeves, Jr. (pts/reb) | 1 | 1 |

Tech Among Top 10 ACC Leaders

| All Games | Player | # | Rank |
|---------------------|-----------------|------|------|
| Assists per game | Naithan George | 6.2 | 2 |
| Assists | Naithan George | 130 | 3 |
| Assist/TO ratio | Naithan George | 2.55 | 3 |
| Double-doubles | Baye Ndongo | 4 | 10 |
| Free throw pct. | Javian McCollum | 88.2 | 3 |
| Rebounds | Baye Ndongo | 157 | 8 |
| Deb. reb. per game | Baye Ndongo | 5.48 | 7 |
| Rebounds per game | Baye Ndongo | 7.5 | 9 |
| 3pt FG per game | Lance Terry | 2.26 | 6 |
| 3pt FG made (total) | Lance Terry | 43 | 7 |



McCamish Pavilion 411

Name: McCamish Pavilion (mc-KAM-ish), named for Atlanta insurance executive Hank McCamish who gave the lead gift for the facility

Capacity: 8,600 (6935 court level, 1665 balcony level)

Cost: \$50 million

Contractor: Whiting-Turner

Architect: Populous

Cremins Court: the court remains named for the former Tech head coach

Alexander Courtyard: located at the Fowler Street entrance, honors the former Tech director of athletics and the history of the former Tech home arena named for him

Grand entrance: 10th and Fowler Streets, foyer includes graphic representations of retired jerseys and Tech's two Final Four appearances

Other entrances: West entrance off Fowler Street (students and media), East entrance from main arena parking (for club patrons)

Features: center-hung scoreboard and video boards, mezzanine fascia ribbon boards, theatrical lighting, primarily chairback seating, club area

Facts and Dates

- 2,500 cubic yards of concrete removed
- 3,000 cubic yards of concrete installed
- 500 tons of new steel installed
- Over 1 mile of new railing installed
- 20,000 gallons of paint used
- 2,000 feet of new mechanical piping
- 2,500 feet of new ductwork
- \$4M in new audio-visual and scoreboards
- 50 TV's throughout the concourse and Callaway Club
- Farthest distance material traveled to site: 4,835 miles
- Shortest distance material traveled to site: 1 mile
- Number of Tech alumni involved in the project: over
- Number of days construction took: 520
- Number of 1950's old style Coke bottles found while installing the underground foundations: 11
- Number of new staircases: 13
- Number of new sports lights for the competition floor: Over 300
- · 270-degree court view from concourse

Groundbreaking: May 5, 2011

Opening: October, 2012

First public event: Oct. 21, 2012 - Jacket Jam (men's and women's scrimmages)

First men's game: Nov. 9, 2012 vs. Tulane

Head coaches: Brian Gregory of Georgia Tech, Ed Conroy of Tulane

Officiating crew: Karl Hess, Gary Maxwell, Raymond Styons

TV announce crew: Tom Werme, Cory Alexander (ACC Network, syndicated over-the-air iteration)

First Tech points: Marcus Georges-Hunt (2 FT, 18:13, 1st half)

First basket: Tulane's Josh Davis (18:44, 1st half)

Attendance: 8,600 (sellout)

First women's game: Nov. 11, 2012 vs. Tennessee

Tech played 55 seasons in Alexander Memorial Coliseum, compiling a record of 556-194 (.741). Miami was the last team to play Tech there, a game Tech won, and was the first ACC team to play in McCamish Pavilion, which Miami won. For the 2011-12 season, Tech played its home games at Philips Arena and the Arena at Gwinnett

Tech's ACC Tournament History

Georgia Tech has played in 44 ACC Tournaments and has a 29-40 all-time record in the event. The Yellow Jackets have won four championships, in 1985 (Atlanta), 1990 (Charlotte), 1993 (Charlotte) and 2021 (Greensboro).

Tech has been a runner-up four times (1986, 1996, 2005, 2010). The 1986, 1996 and 2010 runs to the finals occurred in Greensboro. Tech also made the finals in 2005 at the Verizon Center in Washington, D.C.

Tech was 0-2 in the ACC Tournament under coach Dwane Morrison, 15-16 under Bobby Cremins (including all three titles), 9-11 under Paul Hewitt (runner-up in 2005 and 2010), 2-5 under Brian Gregory. 3-5 under Josh Pastner and 0-1 under Damon Stoudamire.

Tech did not play in the 2020 tournament while serving an NCAA postseason ban.

Tech's NCAA Tournament History

Georgia Tech has played in the NCAA Tournament 17 times in its history. Sixteen of those appearances have occurred from 1985 to the present, 10 under Bobby Cremins and five under Paul Hewitt.

The most recent was 2021, when the Yellow Jackets won the ACC Championship and earned an automatic bid, then fell 71-60 to Loyola Chicago in the opening round of the

That ended an 11-year hiatus from the NCAA Tournament that dated back to 2010, when the Yellow Jackets defeated Oklahoma State in the first round before losing to Ohio State in the round of 32 of the Midwest Regional.

Tech has a record of 23-17 in NCAA Tournament play, highlighted by its 2004 trip to the NCAA title game as well as a Final Four berth in 1990. The Yellow Jackets have reached the NCAA Sweet 16 seven times (1960, 1985, 1986, 1990, 1992, 1996, 2004).

The 2004 and 2005 appearances were Tech's first backto-back appearances since Bobby Cremins led the Institute to the Big Dance nine straight years from 1985-93.

Georgia Tech has won at least one game in 11 of its 17 NCAA Tournament appearances.

200+ Assists 1st 2 Seasons

| Kenny Anderson (1989-91) | 454 |
|--|-------------------|
| Jarrett Jack (2002-04) | 398 |
| Travis Best (1991-93) | 374 |
| Jon Barry (1990-92) | 317 |
| Drew Barry (1993-95) | 305 |
| Iman Shumpert (2008-10) | 274 |
| Naithan Cassa (0000 OF) | 005 |
| Naithan George (2023-25) | 265 |
| Tony Akins (1998-2000) | 2 5 5 |
| | |
| Tony Akins (1998-2000) | 256 |
| Tony Akins (1998-2000) Jim Thorne (1968-70) | 256 251 |
| Tony Akins (1998-2000) Jim Thorne (1968-70) Dennis Scott (1987-89) | 256 251 214 |

Top Bench Scorers Since 2000

| Date | Player (pts) | Opponent/Site |
|----------------|-------------------------|-------------------------------|
| 1/11/2025 | Javian McCollum (20) | at SMU |
| 1/4/2025 | Javian McCollum (20) | Boston College |
| 12/31/2024 | Duncan Powell (21) | Notre Dame |
| 12/31/2024 | Javian McCollum (21) | Notre Dame |
| 3.2.2024 | Kyle Sturdivant (20) | Florida State |
| 12/21/2023 | Kyle Sturdivant (21) | Massachusetts (Honolulu) |
| 12/16/2023 | Tafara Gapare (20) | Penn State (MSG) |
| 11/14/2023 | Dallan Coleman (24) | UMass Lowell |
| 1/12/2022 | Tristan Maxwell (22) | at Boston College |
| 11/26/2021 | Michael Devoe (26) | Georgia Southern |
| 3/4/2020 | Jose Alvarado (23) | Pittsburgh |
| 2/20/2017 | Tadric Jackson (20) ! | at Notre Dame |
| 2/19/2017 | Tadric Jackson (20) ! | Syracuse |
| 2/11/2017 | Tadric Jackson (29) ! | Boston College |
| 1/28/2017 | Tadric Jackson (25) ! | Notre Dame |
| 12/7/2016 | Tadric Jackson (24) ! | at VCU |
| 11/14/2016 | Tadric Jackson (20) ! | Southern |
| 11/29/2013 | Solomon Poole (24) | Mississippi (Barclays Center) |
| 3/3/2012 | Jason Morris (22) | Wake Forest (Philips Arena) |
| 1/11/2012 | Glen Rice, Jr. (22) | at NC State |
| 1/7/2012 | Glen Rice, Jr. (28) | Duke (Philips Arena) |
| 11/29/2011 | Jason Morris (21) | Northwestern (Philips Arena) |
| 11/23/2011 | Glen Rice, Jr. (23) | Siena (Arena at Gwinnett) |
| 1/25/2011 | Brian Oliver (28) | Virginia Tech |
| 2/6/2010 | Zachery Peacock (22) | NC State |
| 1/24/2010 | Brian Oliver (20) | at Florida State |
| 11/22/2009 | Zachery Peacock (22) | Boston U. (Puerto Rico) |
| 3/3/2008 | Zachery Peacock (23) | Virginia |
| 2/17/2008 | Matt Causey (20) | Miami |
| 1/19/2008 | Matt Causey (30) | Virginia Tech |
| 1/3/2007 | Anthony Morrow (21) | Winston-Salem State |
| 2/12/2006 | Zam Fredrick (22) | NC State |
| 12/28/2004 | Anthony Morrow (20) | Lafayette |
| 12/18/2004 | Will Bynum (28) | Gonzaga (Las Vegas, Nev.) |
| 1/20/2004 | Will Bynum (25) | at Wake Forest |
| 11/26/2003 | Ismai'l Muhammad (22) | Connecticut (New York, N.Y.) |
| 2/27/2002 | B.J. Elder (25) | Wake Forest |
| 11/27/2002 | B.J. Elder (24) | Georgia |
| 1/13/2001 | Halston Lane (21) | Wake Forest |
| 12/9/2000 | Halston Lane (23) | Kentucky (Philips Arena) |
| (Games of 20-p | lus points) | |
| ! Performances | vacated by NCAA Committ | ee on Infractions |

! Performances vacated by NCAA Committee on Infractions

BIO UPDATES

Head Coach Damon Stoudamire • 2nd season at Tech

Well-known throughout the basketball world for his success as a player and coach at the collegiate and professional levels, Damon Stoudamire became the 15th head coach in Georgia Tech men's basketball history on March 14, 2023.

In his first year on The Flats, the former collegiate All-American and NBA standout remade the Tech roster and guided the Yellow Jackets to three victories over top-25 teams and and wins over three ACC teams that advanced to the Sweet 16 of the NCAA Tournament - Duke, North Carolina and Clemson.

Stoudamire came to Georgia Tech after most recently serving as an assistant coach of the Boston Celtics, who sat atop the NBA's Atlantic Division standings at the time of his hiring at Tech. He was with the Celtics for nearly two seasons (2021-22 and 2022-23), after a successful five-season stint as the head coach at Pacific (2016-21). At Pacific, he was named West Coast Conference Coach of the Year in 2020 after leading the Tigers to a 23-10 record in 2019-20, good for the program's best winning percentage (.697) in 15 years, and a third-place finish in the powerful WCC (behind only national powers Gonzaga and St. Mary's). He also was honored with the Ben Jobe Award, given annually to the nation's top minority head coach.

Stoudamire established himself as one of his generation's premier players when he was a three-time all-conference performer, the 1995 Pac 10 co-Player of the Year and a consensus first-team All-American at Arizona, where he played for four seasons from 1991-95. After helping lead the Wildcats to the Final Four as a junior in 1994, he capped his collegiate career by averaging 22.8 points per game, en route to the co-conference Player of the Year and consensus first-team All-America recognition in 1995. He was a finalist for 1995 Wooden Award (National Player of the Year).

At the conclusion of his Arizona career, Stoudamire was the Wildcats' all-time leader in 3-pointers made (272) and ranked second in points (1,849) and fourth in assists (663). He was the only player in Arizona history with two 40-point games.

His amateur career also included helping lead the United States to the gold medal in the 1993 World University Games (where he led the team in assists and steals despite being the youngest player on the roster) and the bronze at the 1994 Goodwill Games.

Stoudamire was selected by the Toronto Raptors with the seventh overall pick in the 1995 NBA Draft and averaged 13.4 points and 6.1 assists per game over the course of a 13-year professional playing career that included stints with the Raptors (1995-98), Portland Trail Blazers (1998-05), Memphis Grizzlies (2005-08) and San Antonio Spurs (2008). He was named the 1996 NBA Rookie of the Year after averaging 19 points and 9.3 assists per game in his first NBA campaign, the first of four-straight seasons that he averaged at least 17 points and eight assists per contest.

Following the conclusion of his NBA playing career in 2008, Stoudamire immediately embarked on his coaching career, beginning as director of player development at Rice in 2008-09. He then went on to serve as an assistant coach with the Memphis Grizzlies for two seasons (2009-11), before getting back into the college game with stints as an assistant at Memphis (2011-13), his alma mater Arizona (2013-15) and again at Memphis (2015-16).

After helping lead Memphis and Arizona to four conference championships (two Conference USA titles at Memphis, two Pac-12 crowns at Arizona) and four NCAA Tournament berths (including back-to-back Elite Eight appearances at Arizona) in six seasons, Stoudamire was hired as the head coach at Pacific in 2016. He inherited a program coming off an 8-20 campaign and quickly built it into a WCC contender, highlighted by the 23-10 campaign in 2019-20. The Tigers' 11-5 conference record that season remains their most-ever wins in WCC play. Combined with a 9-9 record in league play in 2017-18, Stoudamire led Pacific to its only two .500-or-better conference records since the Tigers joined the WCC in 2013-14.

After posting a 9-9 overall record during the Covid-shortened 2020-21 season, Stoudamire returned to the NBA as an assistant coach for the Celtics. In his first season in Boston, he helped lead the Celtics to the 2022 NBA Finals. The Celtics stood in first place in the Atlantic Division and in second both in the Eastern Conference and in the NBA's overall league standings at the time he took the Tech position. With Boston, he coached a pair of metro-Atlanta natives in Malcolm Brogdon (Norcross, Ga.) and Jaylen Brown (Alpharetta, Ga.).

A Portland, Ore. native, Stoudamire, 50, graduated from Woodrow Wilson High School in 1991 and earned his bachelor's degree from Arizona in 2008. He has a daughter, Kemeco, and two sons, Damon and Brandon.

Stoudamire as a Head Coach

| Season | School | Overall | Conference | Postseason |
|-----------------|--------------|---------|-------------|------------------|
| 2016-17 | Pacific | *11-22 | *4-14 / 9th | *on-court record |
| 2017-18 | Pacific | 14-18 | 9-9 / t4th | |
| 2018-19 | Pacific | 14-18 | 4-12 / 9th | |
| 2019-20 | Pacific | 23-10 | 11-5 / t3rd | |
| 2020-21 | Pacific | 9-9 | 6-7 / 5th | |
| at Pacific | 5 years | 71-77 | 34-47 | |
| 2023-24 | Georgia Tech | 14-18 | 7-13 | |
| 2024-25 | Georgia Tech | 9-12 | 3-7 | |
| at Georgia Tech | 2nd year | 23-30 | 10-20 | |
| CAREER | 7th year | 94-107 | 44-67 | |

Stoudamire Coaching Resume

- · Georgia Tech, head coach (2023-present)
- Boston Celtics, assistant coach (2021-23)
- Pacific, head coach (2016-21)
- Memphis, assistant coach (2015-16)
- Arizona, assistant coach (2013-15)
- Rice, director of player development (2008-09)
- Memphis, assistant coach (2011-13)
- Memphis Grizzlies, assistant coach (2009-11)

Honors: All-Pac-10 Conference (1993, 1994, 1995), Pac-10 Co-Player of the Year (1995), Consensus first-team All-American (1995), finalist for the Wooden Award (1995), West Coast Conference Coach of the Year (2020), Ben Jobe Award (2020)

Playing Experience: Lettered four years at Arizona (1991-95), Toronto Raptors (1995-98), Portland Trail Blazers (1998-2005), Memphis Grizzlies (2005-08), San Antonio Spurs (2008)

Coaching Staff

KARL HOBBS

Associate Head Coach • 2nd season at Tech

Karl Hobbs, who directed George Washington to three straight NCAA Tournament appearances as a head coach, captured two national titles as an assistant at Connecticut and helped Rutgers to three post-season appearances in his most recent stop, joined the Georgia Tech men's basketball staff as associate head coach in April of 2023.

Hobbs has 36 seasons of Division I coaching experience and 21 post-season appearances on his resume, and comes to The Flats following seven seasons as associate head coach at Rutgers. He helped guide the Scarlet Knights to post-season appearances each of the past three seasons, including back-to-back appearances in the NCAA Tournament in 2021 and 2022, marking the first time RU made the big dance in consecutive seasons since 1976. Hobbs helped Rutgers snap a 30-year NCAA Tournament drought when the Scarlet Knights earned a berth in the 2021 the NCAA Tournament, their first appearance since 1991.

B.J. ELDER

Assistant Coach • 6th season at Tech

A standout member of the Yellow Jackets' 2004 NCAA runner-up team, B.J. Elder joined the men's basketball staff in July of 2019 as associate director of player personnel. He was elevated to assistant coach in December 2023.

A veteran of 10 years in European professional basketball following his stellar Tech career, Elder, 38, came to Tech following three seasons as assistant boys' basketball coach at Clarkston High School. He has served as the basketball staff's liaison with academic services, campus housing and dining, media and marketing, as well as spearheading outreach to former Tech players.

PERSHIN WILLIAMS

Assistant Coach • 2nd season at Tech

A former graduate assistant with the Georgia Tech men's basketball program, Pershin Williams joined the Yellow Jackets' men's basketball staff as assistant coach in April of 2023 following four seasons on the bench at Kennesaw State.

Now with 12 years of full-time college coaching experience, Williams helped head coach Amir Abdur-Rahim build the KSU program into a championship team in the Atlantic Sun Conference and an NCAA Tournament team in 2023. KSU went 26-9 last season, 15-3 in the A-Sun, and three Owls earned all-conference recognition after being picked to finish eighth in the pre-season conference poll.

NATE BABCOCK

Assistant Coach • 2nd season at Tech

After two seasons as an assistant coach with the Grand Rapids Gold in the G League, Nate Babcock joined the Georgia Tech men's basketball staff as quality control coach in June of 2023. He returns to the collegiate ranks after nine years on the professional level.

Prior to his time in Grand Rapids, the G League affiliate of the Denver Nuggets, Babcock spent seven years in various support roles in the NBA and G League. He joined the Gold after three years as the special assistant to the head coach with the Atlanta Hawks organization where he assisted with player development as well as opponent scouting and game preparation.

BONZI WELLS

Assistant Coach • 2nd season at Tech

A 12-year veteran of professional basketball, including 10 in the National Basketball Association, Bonzi Wells joined the Georgia Tech men's basketball staff as an assistant coach in August of 2023. Wells will concentrate his efforts on player development and on-court coaching.

Wells, 46, came to Tech following two seasons as the head coach at Division II LeMoyne-Owen College in Memphis, Tenn., where he led the Magicians to a 34-23 record across his two years, including an 18-11 mark in 2022-23.



1 • Naithan George • G • 6-3 • 185 • So.

- Tech's top point guard in his second season on The Flats ... Has started the Yellow Jackets' last 49 games, dating back to Tech's Nov. 28 win over Mississippi State Nov. 28, 2023
- Has played most minutes on the team (33.2 mpg) this season, 36.0 in ACC games (6th-most in the league)
- Averaging 10.9 ppg, 4th on the team, hitting 39.4% from the floor, 31.0% from three-point range, 78.4% from the foul line
- No. 2 in ACC (17th in NCAA) in assist average (6.2 apg) and ACC in assist/turnover ratio (2.55-1)
- Assist average is highest since 1995-96 (Drew Barry, 6.6 apg) and would be 6th highest ever at Tech if season ended today
- Averaging 11.5 points, 5.9 assists (No. 2 in ACC), 4.5 rebounds in ACC games
- Has scored in double digits in 8 straight games (12.3 ppg), averaged 6.4 assists with a pair of double-doubles vs. Boston College (10/10) and SMU (11/10).
- 14 games in double-digit points this season, including a season-high 20 at Notre Dame (1/28) ... Scored 18 vs. UMBC, 13 vs. Cincinnati, 13 vs. Syracuse, 12 vs. North Carolina, 13 vs. Clemson
- Posted his first career double-double with 16 points and 11 assists (tied career high) vs. Central Arkansas
- Has had 22 games of six or more assists in his career, including 12 this season
- Scored in double digits 26 times in his Tech career, including a career-high of 24 in an ACC Tournament loss to Notre Dame last March
- Started Tech's final 28 games in 2023-24, averaging 29.8 minutes and playing well in Tech's ACC wins (10.6 ppg, 4.8 rpg, 47.4 pct. FG) ... Averaged 9.3 points and 4.6 assists (No. 2 in the ACC) in all games; 9.8 points and 5.0 assists (No. 2 in the ACC) in conference games
- Posted Tech's highest assist average (4.66) for a freshman since Javaris Crittenton in 2006-07 (5.75), and was Tech's first freshman since 2008-09 (Iman Shumpert) to have 100 or more assists (135)
- Finished his freshman year with a flurry, scoring a season-high 24 points (8-13 FG, 5-8 3-pt FG, 3-3 FT) with seven assists in Tech's ACC Tournament loss to Notre Dame ... Averaged 15.8 points (24-44 FG, 7-14 3-pt FG) and 4.8 assists over the final four games
- Scored 10 of his 20 points in the final 22 seconds of regulation and final minute of second OT to lift Tech over Clemson ... Scored the winning basket vs. North Carolina with a left-handed layup over Armando Bacot

2 • Javian McCollum • G • 6-2 • 175 • Sr. (TR)

- Name pronounced "JAY-vee-un muh-CALL-um"
- Transfer from Oklahoma who has become a worthy scoring partner with Lance Terry
- Started Tech's last 4 games, playing more than 34 minutes in each
- Averaged 14.1 ppg and 4.1 apg in Tech's last 9 games, including four games of 20+ points (21 vs. Notre Dame, 20 vs. Boston College, SMU, FSU) ... 43% FG, 35.4% 3pt FG, 28-31 FT, adding 36 assists and 14 steals
- In ACC games 15.0 ppg (2nd on team), 4.1 apg (9th ACC), 42.6% FG (15th ACC), 32.7% 3pt FG, 88.9% FT (9th ACC) ... Ranks 9th in ACC in steals (1.4 pg)
- McCollum's 3 20-point games off the bench this season are the most for a Tech player since 2016-17 (Tadric Jackson had 6)
- Started Tech's first 5 games this season, then missed the next 4 after sustaining a concussion Nov. 23 vs. Cincinnati
- Returned to action Dec. 15 vs. Northwestern and has been an offensive force off the bench in the last 8 games
- Reached double-figures in Tech's first 4 games before his injury and is No. 2 on Tech's scoring chart at 12.8 points per game overall
- Overall, has connected on 43.3% of his shots from the floor, 35.3% from three-point range (No. 3 on the team) and 88.2% from the foul line (4th in ACC, 41st NCAA)
- Passed the 1,000-career-point milestone in the Jackets' season opener against West Georgia, when he scored 18 points ... Now has 1,207 career points
- Career has connected on 42.7% of his shots from the floor, 34.8% from three-point range and 89.8% from the free throw line in his career (including Tech)
- Played one season at Oklahoma (2023-24) after competing for two years at Siena in Albany, N.Y.
 ... Has one season of eligibility at Tech
- No. 31 in ESPN's transfer portal ranking, and 247Sports deemed him No. 2 among transfers into ACC programs
- Averaged 12.2 points and 3.1 assists per game over his college career prior to Tech over 81 games (57 starts)
- Earned 2023-24 All-Big 12 honorable mention honors in 2023-24
- Appeared in 30 games (30 starts) last year at OU, averaging 13.3 points, 3.4 assists, 2.6 rebounds and 0.8 steals per outing
- Shot 40.4 percent (132-327) from the field, 31.4 percent (54-172) from deep and a schoolrecord 94.3 percent (82-87) from the free throw line ... Made a program record 39 consecutive free throws

3 • Jaeden Mustaf • G • 6-5 • 210 • Fr.

- Consensus four-star combo guard with excellent size, court vision, play-making and shooting abilities... Name pronounced "JAY-dun MOO-stoff"
- Started 7 games as injuries have thinned Tech's rotation, but he missed the last 3 games with a foot injury of his own
- Scored in double digits 7 times, including 1st in an ACC game vs. Clemson (12 pts) ... 3 of them came in consecutive games vs. Charleston Southern (16), Central Arkansas (season-high 18) and Oklahboma (16)
- Sixth on Tech's scoring chart at 9.1 ppg while hitting 41.3% from the floor, 38.9% from 3-point range and 70.4% from the charity stripe
- Struggled in Tech's last 4 games before Clemson (6.5 ppg, 3.3 rpg, 2 assists, 5 turnovers) ... Hit 50% from the floor, but did not attempted a 3-ponter and was 4-of-11 from the foul line
- Played in Tech's first game against West Georgia, missed the next two with a thumb injury before returning to play limited minutes vs. Georgia and Cincinnati
- Ranked No. 58 nationally overall and No. 7 at his position in the 247Sports Composite ranking coming out of high school
- Picked Tech over a top-six list that also included NC State, Maryland, Florida State, Indiana and Arkansas
- Attended Overtime Elite in Atlanta for his senior year after spending his junior season at Carmel Christian School in Matthews, N.C.
- Averaged 10.2 points, 5.6 assists and 3.8 rebounds over 16 games with the City Reapers team
 Improved to 11.1 points, 6.1 assists and 4.3 rebounds over eight games in the City Reapers' run to the finals, where they defeated RWE to win the OTE title
- Earned all-state honors at Carmel Christian and led his team to a 28-4 record and a berth in the state championship game ... Averaged 15.9 points, 5.8 rebounds and 3.8 assists per game at Carmel in 2022-23
- Prior to that, attended DeMatha Catholic High School in Hyattsville, Md.
- Son of the late Jerrod Mustaf, former Maryland star and first-round NBA draft pick

12 • Ryan Mutombo • C • 7-2 • 255 • Gr. (TR)

- Atlanta high school star who returned home to play at Georgia Tech following three seasons at Georgetown ... Has one season of eligibility at Tech ... Last name pronounced "moo-TOM-bo"
- Played in 11 games (started 7 straight at one point) after sitting out the first 9 due to considerable time missed in the pre-season following the passing of his father Dikembe
- Averaging 2.9 points, 3.4 rebounds, and blocked 8 shots while averaging 12.1 minutes ... Led Tech in rebounds in 3 games
- In ACC games, has averaged 1.8 ppg, 2.6 rpg, blocked 4 shots and hit 7-of-19 from the floor
- Over 3 seasons at Georgetown, played a total of 54 games, making one start ... Averaged 8.1 minutes per game, 3.3 points and 2.3 rebounds ... Connected on 51.8 percent of his shots from the floor
- Appeared in 15 games last season, playing a total of 55 minutes ... Scored 11 points on the season and contributed 18 rebounds, a steal and a block ... Recorded a season-high four points and three rebounds in win over Le Moyne (Nov. 7)
- A product out of the Lovett School in Atlanta, was named All-State first team at center by the Atlanta Journal Constitution his senior season
- Surpassed the 1,500-point milestone at the Lovett School ... Was a 4-star prospect in the class of 2021 ranked No. 112 nationally by 247Sports, No. 17 among centers
- Son of the late Georgetown and Atlanta Hawks star Dikembe Mutombo

11 • Baye Ndongo • F • 6-9 • 240 • So.

- Name pronounced "BYE NDONG-go" ... Pronounce the "N" sound with no vowel before or after
- Voted second-team pre-season All-ACC for 2024-25
- Started Tech's last 50 games, dating back to Cincinnati early in the 2023-24 season ... Frequent
 foul trouble this season has limited him to 26.7 minutes per game (28.9 in ACC games) ... Has
 fouled out of 5 games (including 1 DQ), finished 5 others with 4 fouls
- Has made 52% of his shots from the floor, which would rank among the ACC's top 5 had he made enough field goals per game, and his rebound average of 7.5 ranks 9th
- In ACC games, averaging 11.0 points (50.6% FG) and 7.8 rebounds (No. 6 in ACC) in ACC games, including a pair of double-doubles vs. Clemson (14 pts/12 reb) and North Carolina (19 points/12 rebounds)
- Had 14 points (6-8 FG) and 9 boards in season-high 38:21 vs. Virginia Tech, and has averaged 10.0 rebounds over his last 4 games
- Scored in double digits 15 times, also posting double-doubles vs. North Florida (20 pts/10 reb) and Texas Southern (19/11) ... Missed 3 others by a single rebound
- Went 8-of-10 from the floor for 17 points and grabbed eight rebounds vs. Charleston Southern, scored 13 points (5-9 FG, 3-4 FT) with 9 rebounds vs. Central Arkansas
- Has 10 career double-doubles, including six as a freshman
- Made the ACC's All-Freshman team in 2024, first Jacket to do so since Josh Okogie in 2017 ... Finalist for the Kyle Macy Award (top freshman in Division I)
- Played and started final 29 games in 2023-24 after missing the first three and most of the preseason with a hand injury
- Tech's top rebounder at 8.2 per game and No. 2 scorer at 12.4 points per game ... Ranked No. 7 in the ACC in rebound average, No. 6 in offensive rebounds (2.55 per game), No. 2 in field goal percentage (55.8) and No. 12 in blocked shots (1.10 per game)
- Finished No. 3 among freshmen nationally in rebound average and No. 2 in field goal percentage
- One of two freshmen in the nation (JT Toppin of New Mexico was the other) to average at least 12.4 points, 8.2 rebounds, 1.1 blocks and hit 55 percent from the floor
- Only Chris Bosh and Derrick Favors exceeded Ndongo's numbers in those categories as freshmen at Tech
- Averaged 12.6 points and 7.7 rebounds in ACC games and hit 55.4 percent from the floor
- Named ACC Rookie of the Week three times ... Made the all-tournament team at the Diamond Head Classic (18.0 ppg, 9.3 rpg, 23-26 FG, 8-9 FT)
- Has a 7-foot, 2-inch wingspan ... Grew up in a soccer family, but an older sister persuaded him to try basketball at age 14

35 • Emmer Nichols • F • 6-6 • 223 • r-So.

- \bullet Non-scholarship player who joined the Tech program for the fall, 2022 semester ... Redshirted the 2022-23 season
- Played in 4 games in his career, 2 of those in Tech's games against Cincinnati last year and this year ... Scored his only points of this season against Alabama A&M Dec. 28
- Suffered a broken leg on Jan. 19 of last season and was sidelined the remainder of the season
- Versatile player and left-handed shooter who is skilled in all facets of the game
- No. 42-ranked player in the state of California according to Max Preps
- Played four years at Sacred Heart Preparatory School, serving two years as team captain
- Helped Sacred Heart to a pair of league championships, including a Central Coast Section title in 2021
- As a senior, led SHP to a 25-5 record overall as a senior and 14-0 mark in its league
- Earned second-team Central Coast Section WBAL all-league, first-team all-league in 2020 and 2022 (MVP and defensive player of the year in 2022)

9 • Luke O'Brien • F • 6-8 • 225 • Sr. (TR)

- Transfer from Colorado who played four seasons and was a key rotation player the last three for the Buffaloes ... Steadily improved and saw more playing time with each season
- Started Tech's first 2 games, getting 8 points and 10 rebounds against West Georgia, 15 points and eight boards against North Florida
- Missed the Texas Southern game with an ankle injury, and the last 10 games with a foot injury ... Has played in only 1 ACC game
- Started 4 games after Kowacie Reeves, Jr., was sidelined with a foot injury before sustaining his own injury ... Best game was 7 points (3-3 FG, 1-1-3pt FG) with 4 rebounds at Oklahoma
- Averaged 21.1 minutes in games he has played ... Has hit 47.1% of his shots from the floor for the season, No. 3 on the team, 9-of-28 on threes ... Good on a team-high 65.2% of his shots from inside the 3-point arc
- Played in 111 games and made 29 career starts at Colorado, 19 of those last season ...
 Averaged 4.8 points and 3.7 rebounds for this career, hitting 44 percent of his shots from the floor and 35 percent from three-point range
- Helped Colorado reach the NCAA Tournament twice in his time as a Buffalo
- Helped lead Colorado to the NCAA Tournament, the championship game of the Pac-12 Tournament and a program-record 26 victories in 2023-24
- Averaged a career-best 6.7 points and 3.8 rebounds per game in 2023-24 ... Played 35 games, starting 19, and averaged 23.6 minutes
- Connected on 45.6 percent of his shots from the floor, 37.6 percent from three-point range and 65.8 percent from the foul line
- Scored in double digits 10 times, two of those against Pac-12 teams and one in Colorado's second-round NCAA Tournament win over Florida, when he went 5-for-5 from the floor and scored 12 points

45 • Doryan Onwuchekwa • C • 6-11 • 240 • Fr.

- Name pronounced "DOR-ee-un ON-woo-CHECK-wuh" ... Teammates call him "D.O."
- Played in 10 games, starting 8 in the post ... Averaged 18.2 minutes per game, high of 27:03 vs. Texas Southern
- Has not played since Dec. 15 for personal reasons
- Averaged 3.5 ppg and 5.1 rpg in his 8 starts (3.5 ppg, 4.9 rpg for the season)
- Set season highs of seven points and 11 boards vs. Georgia
- Turned the ball over just 4 times all season, and has the team's best turnover rate (ranks No. 142 nationally) ... 2nd on the team with 6 blocked shots
- Three-star center prospect who attended the Faith Family Academy of Oak Cliff in Dallas, Texas
- Ranked No. 112 nationally by 247Sports Composite, No. 19 at his position and No. 7 overall in the state of Texas
- Helped Faith Family Academy at Oak Cliff to a 118-24 record over four years under head coach Brandon Thomas, and a perfect 34-0 mark in district play
- The Eagles won University Interscholastic League 4A state titles in 2022, 2023 and 2024, and lost in the state semifinals his freshman year
- Earned all-state honors by the Texas Association of Basketball Coaches, and was named to the all-Dallas metro team (2nd-team in 2023, 1st-team in 2024) by the Dallas Morning News ... Selected to the 4A Boys all-tournament team in 2023 and 2024
- Was a McDonald's All-American game nominee
- In the final two games of Faith Family Academy's 2023 title run, he scored 34 points and had 28 rebounds, seven assists and five blocks



31 • Duncan Powell • F • 6-8 • 235 • r-Jr. (TR)

- Former top-100 high school prospect who transferred to Tech from Sacramento State
- Steady performer in the frontcourt in 20 games (started vs. Clemson, Virginia Tech), averaging 24.0 minutes, 9.9 points with 5.5 rebounds per game (2nd on the team)
- Emerged as a top bench performer since late December games, reaching double figures 7 times in Tech's last 10 games
- Last 3 games: 20.3 ppg, 5.0 rpg, 17-32 FG, 7-16 3pt FG, 20-25 FT
- Had his best game of the season vs. Virginia Tech (career-high 23 points, 7-11 FG, 3-4 3pt FG, 6-9 FT, 6 rebounds in 40 minutes) ... Made 1st start of the season vs. Clemson (9 pts/7 reb), then scored 20 (11-12 FT) with 6 boards at FSU
- Scored 21 points (then a career-high) vs. Notre Dame (3-8 3pt FG), 11 vs. Boston College in back-to-back games
- Also scored 13 with 11 rebounds at SMU and 13 with 5 rebounds vs. Duke
- In ACC games: averaging 13.3 ppg (3rd on team), 5.3 rpg (2nd on team) in ACC games, hitting 39.5% of his 3-point tries
- Has 9 games with double-digit points, all vs. Power 4 teams (10 vs. Cincinnati, 11 vs. Oklahoma, 13 vs. Duke, 21 vs. Notre Dame, 11 vs. Boston College, 13 at SMU, 20 at FSU, 23 vs. Virginia Tech, 18 at Notre Dame)
- Posted first double-double as a Yellow Jacket and 9th of his career with 11 points and a season-high 12 rebounds at Oklahoma
- Has two years of Division I collegiate experience, having spent two years (red-shirted one year) at North Carolina A&T
- Played in 29 games, including 23 starts last season at Sac State ... Missed the final five games of the season with injury
- Was the Hornets' leading scorer (12.1 ppg) and rebounder (7.0 rpg) ... The rebounds ranked sixth in the Big Sky Conference
- Also averaged 26.5 minutes while shooting 49 percent from the field and 69 percent from the free throw line ... Averaged 3.8 trips to the free throw line per game
- Scored in double figures 21 times, pulled 10-plus rebounds six times, and had 5 double-doubles
- Played in 30 games for North Carolina A&T in 2022-23, including four starts ... Named to the CAA all-Rookie team ... Averaged 8.0 points, 5.7 rebounds, 0.7 steals, 0.7 blocked shots and 22.5 minutes per game
- Born in Conover, N.C., but went to high school at DeSoto High School in DeSoto, Texas ... Sidelined his senior year of HS and freshman year at NC A&T due to injury
- Ranked No. 84 overall in the 2021 class according to ESPN

14 • Kowacie Reeves, Jr. • F • 6-7 • 205 • Sr.

- First name prnounced "ko-WAY-see" ... Teammates and coaches call him "WAY-see
- Published his first book in June of 2024, a self-help book entitled "I Am Not Your Doctrine," and has a second book set to publish at the end of January ... Set to graduate this May
- Steady player on both ends of the floor who started all 38 games as a Yellow Jacket since transferring from Florida, including the first six this season, until suffering a foot injury and missing the last 15 games
- Averaged 9.3 points, 6th on the team, with just 3 turnovers
- Reached double-digits in Tech's first three games this season, averaging 15.7 points per game (No. 2 on Tech's scoring chart), before going just 4-for-15 for 9 points total in Tech's last 3 games
- Reliable three-point shooter who led the Jackets last season, and has hit 28.1 percent prior to his injury.
- Blocked team-high seven shots and averaged 2.5 rebounds per game
- No. 3 in Tech's scoring column at 9.8 points per game in 2023-24, hitting double digits in 13 games
- Established career highs for himself in every statistical category except free throws made and attempted
- Connected on 41.7 percent of his shots from the floor, No. 2 on the team in three-point rate (38.3 pct.) and No. 2 in free throw percentage (84.0 pct.)
- No. 3 on the team blocked shots (16) and fourth in steals (16)
- Averaged 9.2 points and 3.7 rebounds in ACC games, while connecting on 40.7 percent from the floor and team-high 41.3 percent on threes
- Has 126 three-point field goals in his college career, including 60 in 38 games at Tech (68 in his first two full seasons in college)
- Surpassed 700 points for his career at Miami, now at 792
- ullet Tallied 14 points (5-7 FG, 4-5 3pt FG) with four rebounds in his ACC debut vs. Duke ... Scored 15 with five boards vs. Penn State ... Had 18 points with six boards at Florida State ... Had 15 points on five three-pointers at Clemson
- Former four- and five-star-rated recruit from Georgia who played two seasons at Florida before transferring to Georgia Tech ... Helped lead Florida to appearances in the NIT both of his seasons in Gainesville ... Averaged 7.1 points and 2.1 rebounds in 60 games (17 starts), averaging 17.5 minutes per game

33 • Marcos San Miguel • G • 6-4 • 203 • So.

- Second-year non-scholarship student-athlete from Campbell High School in Smyrna
- Has action in two games in his career (both vs. Alabama A&M) ... Scored the first points of his college career in the most recent meeting on Dec. 28, hitting 2-of-5 shots from the floor
- Four-year varsity letterwinner in basketball at Campbell High School, serving as team captain three years ... Helped the Spartans to a 17-12 overall record as a senior
- Graduated from Campbell with a 4.77 weighted GPA ... Also served in IB Leadership Core Team, Human Rights Club (Vice President), Interact Service Club, Chess Club, Academic Quiz Bowl, National Honor Society, Spanish Honor Society, Campbell Fellowship
- Gold Scholar at Georgia Tech enrolled in computer science with a minor in Spanish
- Officiates youth basketball in his spare time for East Marietta Basketball, Inc. . . . Founded and leads organization called Take a Charge National Fundraising Campaign, in which he seeks donations for each charge he takes in basketball games, originating to raise funds for a friend who suffered a traumatic brain injury playing football, with additional funds directed toward people in need

30 • Ibrahim Souare • F • 6-9 • 225 • r-Fr.

- Name pronounced "EE-bruh-HEEM SWAR-ay (rhymes with soiree)"
- Energetic power forward prospect from Guinea who was recruited out of Canyon International Academy in Glendale, Ariz.
- Played in 18 games, starting the last 4 as injuries have ravaged the Jackets' rotation ... Averaged
 26.3 minutes, scoring 11 points with 19 rebounds and 5 blocked shots
- Scored 9 points (4-7 FG, 4 blocks) with 10 rebounds in Tech's last 2 games
- Averaged 19.2 minutes in ACC play (14.3 overall), giving the Jackets great activity around the basket at both ends of the floor
- Played more than 13 minutes in each of Tech's last 10 games, with a season-high 31 vs. Virginia
 Tech (5 pts, 5 reb) ... Also started vs. Clemson and FSU (49 minutes, 8 rebounds) ... Hit 12-of-18
 FG, averaged 2.8 ppg, 3.8 rpg and blocked 10 shots
- \bullet Set season highs of 8 points, 6 rebounds and 2 blocks Dec. 28 vs. Alabama A&M ... Led Tech with 6 rebounds and 4 blocks vs. Boston College
- Enrolled for fall semester and eligible to play in 2023-24 ... Took a red-shirt year and did not see action in 2023-24
- Measured 7-2 wingspan, 30-inch vertical leap ... Listed at 6-foot-7 for the FIBA 2022 U18 Championship, grown two inches since then
- Averaged 11.7 points, 7.7 rebounds and 1.7 assists for Guinea in the 2022 FIBA U18 African Championship in Madagascar ... Averaged 29.3 minutes over six games

10 • Darrion Sutton • F • 6-8 • 205 • Fr.

- Four-star forward prospect from the St. Louis, Mo., area who spent his senior year at Overtime Elite
 in Atlanta after his game and his recruitment took off over the summer of 2023
- Left-handed shooter ... First name pronounced "DARE-ee-on"
- Saw more court time in the 3 games prior to Notre Dame due to Tech's injury situation, averaging around 12 minutes, scoring 8 points with 7 rebounds ... Has played in just 1 game since Dec. 28 (4 minutes vs. Virginia Tech)
- Played in the opener against West Georgia, missed 8 games with an injury, returned to play 3 minutes vs. Northwestern
- Ranked No. 98 nationally in the 247Sports Composite rankings, No. 24 among small forwards and No. 11 overall in the state of Georgia
- Chose the Yellow Jackets over Michigan and Missouri
- Averaged 10.6 points, 8.2 rebounds and 3.5 assists over a 17-game schedule for Team RWE at Overtime Elite in 2023-24, hitting 58.4 percent of his shots from the floor
- Helped RWE advance to the championship series of the OTE playoff, averaging 3.7 points, 4.0 rebounds and 2.3 assists over seven games
- Played his junior year at Denver (Colo.) Accelerated Way ... Participated in the NBPA Top 100 Camp and Pangos All-American Camp in the summer of 2023

0 • Lance Terry • G • 6-3 • 200 • Sr.

- Experienced and versatile guard who returned from a red-shirt year in 2023-24 ... Recovered from a pre-season injury that forced him to miss the first eight games of last season, but elected to red-shirt and return to action in 2024-25
- Missed 2 of Tech's last 4 games (Clemson/hand, Virginia Tech/illness) ... Scored 23 points at FSU (1/18) and 7 at Notre Dame (1/28) in between
- Tech's top outside threat who also attacks the basket with authority
- Averaging a career-high 15.4 points while hitting 46.8% of his shots from the floor (12th in the ACC), 39.1% from 3-point range and 73.2% from the foul line ... Also tops the team in steals (24)
- Averaging team-high 15.1 points in ACC games, including a game-high 22 points in Tech's ACC opener at North Carolina and 23 at Florida State, 20 vs. Boston College
- Prolific and accurate 3-point shooter who has made 5 threes in a game 3 times this season, and ranks among the ACC's top 10 in percentage, 3-pointers made per game (2.26), total 3-pointers made (43) and attempted (110)
- Scored 20 or more points 6 times, including 22 at North Carolina, 20 vs. Georgia, 20 vs. Boston College, 20 at Florida State
- Set career high in a Tech uniform with 25 points against Central Arkansas, which included 5
 3-point field goals and a perfect 4-of-4 from the foul line
- 3-point field goals and a perfect 4-of-4 from the foul line
 Scored in double digits in all but 4 games this season and has led the Jackets in scoring 8 times
- Surpassed the 1,000-point milestone for his career at Oklahoma (now has 1,184) and has 178 career three-point field goals
- Career 37.6% shooter from 3-point range, 39.0% at Georgia Tech
- Atlanta-area high school product who played three seasons at Gardner-Webb University before transferring to Georgia Tech prior to the 2022-23 season
- No. 2 on the team in scoring at 10.1 points per game in 2022-23 while hitting 42.1 percent of his shots from the floor, 38.8 from three-point range (top percentage on the team) and 81.4 percent from the foul line
- Averaged 11.4 points in ACC games (No. 2 on the team), connecting on 41.3 percent from the floor, a team-high 42.1 from three-point distance and 79.4 percent from the free throw stripe
- Was a key figure both as a starter and a reserve offensively, and his best offensive games occurred in Tech's seven ACC wins (tournament win included)
- In those seven wins, averaged 17.7 points, connected on 47.3 percent of his field goals, and 52.1 percent of his threes, playing the full 40 minutes in all but the Syracuse game, in which he was subbed out with 56 seconds left when the Jackets emptied the bench
- Started 21 of the 29 games he played, including 15 ACC games (regular season plus tournament)
- Thirteen double-figure scoring games altogether in 2022-23, eight in ACC games

32 • Dyllan Thompson • G/F • 6-7 • 215 • Fr.

- Non-scholarship wing player who committed to the Yellow Jackets in June of 2024 and enrolled for the fall semester as a freshman
- Attended Second Baptist School in Houston his junior and senior years
- Led his team in scoring at 18 points per game, and averaged 7.3 rebounds and 2.5 assists per game as a senior, helping the Eagles post a 29-9 overall record and a 13-1 mark in their district
- Also connected on 35 percent of his three-point tries (175 attempts) and 80 percent of his free throws
- Made the all-tournament team for the Texas Association of Private and Parochial Schools postseason tournament
- Selected second-team all-state and first-team all-district as a junior
- · Also competed in the high jump for Second Baptist's track and field team
- Played for John Lucas' Nike EYBL team, JL3 ... Participated in the 2023 NBPA Top 100 camp in Orlando. Fla.
- Prior to Second Baptist, attended St. Anne's Belfield in Charlottesville, Va., where he averaged 3.2 points and 2.7 rebounds over 25 games in 2021-22
- Son of former USC All-American and 9-time WNBA all-star Tina Thompson

2024-25 SEASON STATISTICS AND RESULTS

Game Records

Overall Neutral Record Home Away ALL GAMES 9-12 9-5 0-6 0-1 CONFERENCE NON-CONFERENCE 3-7 3-2 0-5 0-0 6-5 6-3 0-1 0-1

Score by Periods

| Team | 1st | 2nd | ОТ | тот |
|--------------|-----|-----|----|------|
| Georgia Tech | 776 | 786 | 0 | 1562 |
| Opponents | 716 | 824 | 0 | 1540 |

Team Box Score

| NI - | lo. Player | | Total | | | I | 3-Poir | F-Thre | ow | | Rebo | unds | | | | | | | | | | |
|------|---------------------|-------|--------|------|----------|------|----------|--------|---------|------|------|------|-----|------|-----|----|-----|-----|-----|-----|------|------|
| NO. | Player | GP-GS | MIN | AVG | FG-FGA | FG% | 3FG-3FGA | 3FG% | FT-FTA | FT% | OFF | DEF | TOT | AVG | PF | DQ | Α | то | BLK | STL | PTS | AVG |
| 0 | TERRY, Lance | 19-14 | 611:22 | 32.2 | 104-222 | .468 | 43-110 | .391 | 41-56 | .732 | 11 | 38 | 49 | 2.6 | 38 | 0 | 31 | 28 | 5 | 24 | 292 | 15.4 |
| 2 | MCCOLLUM, Javian | 17-9 | 481:52 | 28.3 | 71-164 | .433 | 30-85 | .353 | 45-51 | .882 | 3 | 42 | 45 | 2.6 | 25 | 1 | 61 | 31 | 2 | 21 | 217 | 12.8 |
| 11 | NDONGO, Baye | 21-21 | 564:06 | 26.9 | 93-179 | .520 | 4-10 | .400 | 53-87 | .609 | 42 | 115 | 157 | 7.5 | 69 | 4 | 33 | 49 | 14 | 22 | 243 | 11.6 |
| 1 | GEORGE, Naithan | 21-21 | 696:59 | 33.2 | 84-213 | .394 | 31-100 | .310 | 29-37 | .784 | 7 | 72 | 79 | 3.8 | 35 | 0 | 130 | 51 | 10 | 20 | 228 | 10.9 |
| 31 | POWELL, Duncan | 20-2 | 480:12 | 24.0 | 62-138 | .449 | 22-61 | .361 | 51-75 | .680 | 35 | 75 | 110 | 5.5 | 30 | 1 | 15 | 21 | 9 | 13 | 197 | 9.9 |
| 14 | REEVES JR., Kowacie | 6-6 | 143:11 | 23.9 | 22-57 | .386 | 9-32 | .281 | 3-5 | .600 | 6 | 9 | 15 | 2.5 | 12 | 0 | 6 | 3 | 7 | 4 | 56 | 9.3 |
| 3 | MUSTAF, Jaeden | 16-7 | 381:06 | 23.8 | 50-121 | .413 | 7-18 | .389 | 38-54 | .704 | 16 | 37 | 53 | 3.3 | 42 | 1 | 27 | 24 | 1 | 15 | 145 | 9.1 |
| 9 | O'BRIEN, Luke | 10-6 | 211:27 | 21.1 | 24-51 | .471 | 9-28 | .321 | 7-9 | .778 | 12 | 32 | 44 | 4.4 | 23 | 1 | 6 | 8 | 2 | 2 | 64 | 6.4 |
| 33 | SAN MIGUEL, Marcos | 1-0 | 03:26 | 3.4 | 2-5 | .400 | 0-0 | .000 | 0-0 | .000 | 0 | 0 | 0 | 0.0 | 0 | 0 | 0 | 1 | 0 | 0 | 4 | 4.0 |
| 45 | ONWUCHEKWA, Doryan | 10-8 | 181:46 | 18.2 | 15-45 | .333 | 3-18 | .167 | 2-10 | .200 | 18 | 31 | 49 | 4.9 | 32 | 2 | 8 | 4 | 6 | 4 | 35 | 3.5 |
| 12 | MUTOMBO, Ryan | 11-7 | 133:03 | 12.1 | 15-33 | .455 | 0-0 | .000 | 2-5 | .400 | 13 | 24 | 37 | 3.4 | 8 | 0 | 3 | 5 | 8 | 1 | 32 | 2.9 |
| 30 | SOUARE, Ibrahim | 18-4 | 256:35 | 14.3 | 17-28 | .607 | 0-1 | .000 | 5-18 | .278 | 17 | 38 | 55 | 3.1 | 40 | 0 | 3 | 10 | 13 | 3 | 39 | 2.2 |
| 10 | SUTTON, Darrion | 6-0 | 50:37 | 8.4 | 1-6 | .167 | 0-2 | .000 | 6-10 | .600 | 1 | 6 | 7 | 1.2 | 3 | 0 | 1 | 1 | 2 | 3 | 8 | 1.3 |
| 35 | NICHOLS, Emmer | 2-0 | 04:19 | 2.2 | 1-2 | .500 | 0-0 | .000 | 0-0 | .000 | 1 | 1 | 2 | 1.0 | 0 | 0 | 0 | 1 | 1 | 0 | 2 | 1.0 |
| Tea | am | | | | | | | | | | 35 | 35 | 70 | | | | | 16 | | | | |
| To | tal | 21 | 4200 | | 561-1264 | .444 | 158-465 | .340 | 282-417 | .676 | 217 | 555 | 772 | 36.8 | 357 | 10 | 324 | 253 | 80 | 132 | 1562 | 74.4 |
| Op | ponents | 21 | 4200 | | 541-1276 | .424 | 177-496 | .357 | 281-395 | .711 | 218 | 539 | 757 | 36.0 | 357 | 5 | 294 | 243 | 63 | 136 | 1540 | 73.3 |

Team Statistics

| | GATECH | OPF |
|------------------------|----------|----------|
| Scoring | 1562 | 1540 |
| Points per game | 74.4 | 73.3 |
| Scoring margin | +1.0 | - |
| Field goals-att | 561-1264 | 541-1276 |
| Field goal pct | .444 | .424 |
| 3 point fg-att | 158-465 | 177-496 |
| 3-point FG pct | .340 | .357 |
| 3-pt FG made per game | 7.5 | 8.4 |
| Free throws-att | 282-417 | 281-395 |
| Free throw pct | .676 | .711 |
| F-Throws made per game | 13.4 | 13.4 |
| Rebounds | 772 | 757 |
| Rebounds per game | 36.8 | 36.0 |
| Rebounding margin | +0.7 | - |
| Assists | 324 | 294 |
| Assists per game | 15.4 | 14.0 |
| Turnovers | 253 | 243 |
| Turnovers per game | 12.0 | 11.6 |
| Turnover margin | -0.5 | - |
| Assist/turnover ratio | 1.3 | 1.2 |
| Steals | 132 | 136 |
| Steals per game | 6.3 | 6.5 |
| Blocks | 80 | 63 |
| Blocks per game | 3.8 | 3.0 |
| Winning streak | 0 | - |
| Home win streak | 1 | - |
| Attendance | 61394 | 57219 |
| Home games-Avg/Game | 14-4385 | 6-9537 |
| Neutral site-Avg/Game | - | 1-0 |

Team Results

| Date | Opponent | | Score | Att. |
|------------|-------------------|---|--------|-------|
| 11/06/2024 | West Ga. | W | 85-62 | 3530 |
| 11/10/2024 | North Florida | L | 93-105 | 3553 |
| 11/12/2024 | Texas Southern | W | 81-62 | 3384 |
| 11/15/2024 | Georgia | L | 69-77 | 6622 |
| 11/23/2024 | Cincinnati | L | 58-81 | 4970 |
| 11/27/2024 | Charleston So. | W | 91-67 | 3414 |
| 11/30/2024 | Central Ark. | W | 87-68 | 3414 |
| 12/03/2024 | at Oklahoma | L | 61-76 | 7725 |
| 12/07/2024 | at North Carolina | L | 65-68 | 19020 |
| 12/15/2024 | vs Northwestern | L | 60-71 | 0 |
| 12/18/2024 | UMBC | W | 91-82 | 3494 |
| 12/21/2024 | Duke | L | 56-82 | 8005 |
| 12/28/2024 | Alabama A&M | W | 92-49 | 4430 |
| 12/31/2024 | Notre Dame | w | 86-75 | 4914 |
| 01/04/2025 | Boston College | w | 85-64 | 3949 |
| 01/07/2025 | at Syracuse | L | 55-62 | 13935 |
| 01/11/2025 | at SMU | L | 71-93 | 5526 |
| 01/14/2025 | Clemson | L | 59-70 | 4047 |
| 01/18/2025 | at Florida St. | L | 78-91 | 6751 |
| 01/22/2025 | Virginia Tech | W | 71-64 | 3668 |
| 01/28/2025 | at Notre Dame | L | 68-71 | 4262 |

2024-25 SEASON STATISTICS AND RESULTS - ACC ONLY

| Game Records | | | | |
|----------------|---------|------|------|---------|
| Record | Overall | Home | Away | Neutral |
| ALL GAMES | 3-7 | 3-2 | 0-5 | 0-0 |
| CONFERENCE | 3-7 | 3-2 | 0-5 | 0-0 |
| NON-CONFERENCE | 0-0 | 0-0 | 0-0 | 0-0 |

Score by Periods

| Team | 1st | 2nd | ОТ | тот |
|--------------|-----|-----|----|-----|
| Georgia Tech | 321 | 373 | 0 | 694 |
| Opponents | 347 | 393 | 0 | 740 |

Team Box Score

| Na | Diavar | | | | Tota | I | 3-Poi | nt | F-Thre | ow | | Rebo | unds | ; | | | | | | | | |
|-----|--------------------|-------|--------|------|---------|------|----------|------|---------|------|-----|------|------|------|-----|----|-----|-----|-----|-----|-----|------|
| NO. | Player | GP-GS | MIN | AVG | FG-FGA | FG% | 3FG-3FGA | 3FG% | FT-FTA | FT% | OFF | DEF | TOT | AVG | PF | DQ | Α | то | BLK | STL | PTS | AVG |
| 0 | TERRY, Lance | 8-8 | 273:41 | 34.2 | 43-97 | .443 | 16-47 | .340 | 19-28 | .679 | 4 | 12 | 16 | 2.0 | 16 | 0 | 13 | 11 | 3 | 11 | 121 | 15.1 |
| 2 | MCCOLLUM, Javian | 9-4 | 285:12 | 31.7 | 43-101 | .426 | 17-52 | .327 | 24-27 | .889 | 2 | 21 | 23 | 2.6 | 10 | 0 | 37 | 14 | 1 | 13 | 127 | 14.1 |
| 31 | POWELL, Duncan | 10-2 | 292:05 | 29.2 | 40-90 | .444 | 17-43 | .395 | 36-50 | .720 | 20 | 33 | 53 | 5.3 | 19 | 1 | 6 | 13 | 4 | 10 | 133 | 13.3 |
| 1 | GEORGE, Naithan | 10-10 | 359:37 | 36.0 | 45-110 | .409 | 15-48 | .313 | 10-15 | .667 | 4 | 41 | 45 | 4.5 | 14 | 0 | 59 | 28 | 8 | 11 | 115 | 11.5 |
| 11 | NDONGO, Baye | 10-10 | 290:42 | 29.1 | 42-83 | .506 | 2-7 | .286 | 24-40 | .600 | 19 | 59 | 78 | 7.8 | 34 | 3 | 15 | 23 | 7 | 13 | 110 | 11.0 |
| 3 | MUSTAF, Jaeden | 7-5 | 171:31 | 24.5 | 18-46 | .391 | 2-5 | .400 | 11-20 | .550 | 5 | 15 | 20 | 2.9 | 20 | 1 | 4 | 14 | 1 | 5 | 49 | 7.0 |
| 45 | ONWUCHEKWA, Doryan | 1-1 | 18:43 | 18.7 | 1-5 | .200 | 1-2 | .500 | 0-0 | .000 | 1 | 3 | 4 | 4.0 | 4 | 0 | 1 | 0 | 1 | 0 | 3 | 3.0 |
| 30 | SOUARE, Ibrahim | 10-4 | 191:32 | 19.2 | 10-17 | .588 | 0-0 | .000 | 1-8 | .125 | 7 | 26 | 33 | 3.3 | 25 | 0 | 3 | 7 | 11 | 3 | 21 | 2.1 |
| 12 | MUTOMBO, Ryan | 8-5 | 87:25 | 10.9 | 7-19 | .368 | 0-0 | .000 | 0-1 | .000 | 7 | 14 | 21 | 2.6 | 6 | 0 | 1 | 1 | 4 | 1 | 14 | 1.8 |
| 10 | SUTTON, Darrion | 2-0 | 16:04 | 8.0 | 0-3 | .000 | 0-1 | .000 | 1-2 | .500 | 0 | 0 | 0 | 0.0 | 0 | 0 | 0 | 0 | 0 | 1 | 1 | 0.5 |
| 9 | O'BRIEN, Luke | 1-1 | 13:28 | 13.5 | 0-2 | .000 | 0-2 | .000 | 0-0 | .000 | 0 | 0 | 0 | 0.0 | 3 | 0 | 0 | 1 | 0 | 0 | 0 | 0.0 |
| Tea | am | | | | | | | | | | 22 | 11 | 33 | | | | | 8 | | | | |
| To | tal | 10 | 2000 | | 249-573 | .435 | 70-207 | .338 | 126-191 | .660 | 91 | 235 | 326 | 32.6 | 151 | 5 | 139 | 120 | 40 | 68 | 694 | 69.4 |
| Op | ponents | 10 | 2000 | | 272-599 | .454 | 85-232 | .366 | 111-152 | .730 | 108 | 263 | 371 | 37.1 | 164 | 1 | 155 | 123 | 29 | 66 | 740 | 74.0 |

Team Statistics

| | GATECH | OPI |
|------------------------|---------|---------|
| Scoring | 694 | 740 |
| Points per game | 69.4 | 74.0 |
| Scoring margin | -4.6 | |
| Field goals-att | 249-573 | 272-599 |
| Field goal pct | .435 | .454 |
| 3 point fg-att | 70-207 | 85-232 |
| 3-point FG pct | .338 | .366 |
| 3-pt FG made per game | 7.0 | 8.5 |
| Free throws-att | 126-191 | 111-152 |
| Free throw pct | .660 | .730 |
| F-Throws made per game | 12.6 | 11.1 |
| Rebounds | 326 | 371 |
| Rebounds per game | 32.6 | 37.1 |
| Rebounding margin | -4.5 | |
| Assists | 139 | 155 |
| Assists per game | 13.9 | 15.5 |
| Turnovers | 120 | 123 |
| Turnovers per game | 12.0 | 12.3 |
| Turnover margin | +0.3 | |
| Assist/turnover ratio | 1.2 | 1.3 |
| Steals | 68 | 66 |
| Steals per game | 6.8 | 6.6 |
| Blocks | 40 | 29 |
| Blocks per game | 4.0 | 2.9 |
| Winning streak | 0 | |
| Home win streak | 1 | |
| Attendance | 24583 | 49494 |
| Home games-Avg/Game | 5-4917 | 5-9899 |
| Neutral site-Avg/Game | - | 0-0 |

Team Results

| Date | Opponent | | Score | Att. |
|------------|-------------------|---|-------|-------|
| 12/07/2024 | at North Carolina | L | 65-68 | 19020 |
| 12/21/2024 | Duke | L | 56-82 | 8005 |
| 12/31/2024 | Notre Dame | W | 86-75 | 4914 |
| 01/04/2025 | Boston College | W | 85-64 | 3949 |
| 01/07/2025 | at Syracuse | L | 55-62 | 13935 |
| 01/11/2025 | at SMU | L | 71-93 | 5526 |
| 01/14/2025 | Clemson | L | 59-70 | 4047 |
| 01/18/2025 | at Florida St. | L | 78-91 | 6751 |
| 01/22/2025 | Virginia Tech | W | 71-64 | 3668 |
| 01/28/2025 | at Notre Dame | L | 68-71 | 4262 |



2024-25 SEASON STATISTICS - POINTS/REBOUNDS/ASSISTS

| at | | | | 0 | 1 | 2 | 3 | 9 | 10 | 11 | 12 | 14 | 30 | 31 |
|-------------------|------------|--------|---|------------|-------------|------------|------------|------------|------------|------------|------------|------------|------------|-------------|
| Opponent | Date | Score | | TERRY,LANC | GEORGE, NAI | MCCOLLUM,J | MUSTAF,JAE | O'BRIEN,LU | SUTTON,DAR | NDONGO,BAY | MUTOMBO,RY | REEVES JR. | SOUARE,IBR | POWELL, DUN |
| West Ga. | 11/06/2024 | 85-62 | W | 9-3-1 | 7-1-7 | 18-4-5 | 4-2-2 | 8-10-1 | 0-0-0 | 10-7-4 | DNP | 15-4-0 | 1-3-0 | 9-1-0 |
| North Florida | 11/10/2024 | 93-105 | L | 14-3-1 | 5-6-7 | 14-3-6 | DNP | 15-8-1 | DNP | 20-10-3 | DNP | 17-1-3 | DNP | 4-6-1 |
| Texas Southern | 11/12/2024 | 81-62 | W | 13-1-2 | 16-3-6 | 14-5-1 | DNP | DNP | DNP | 19-11-1 | DNP | 15-7-3 | 0-5-0 | 4-2-0 |
| Georgia | 11/15/2024 | 69-77 | L | 20-3-2 | 6-0-3 | 13-4-3 | 1-3-1 | 6-6-0 | DNP | 14-4-0 | DNP | 2-0-0 | 0-0-0 | DNP |
| Cincinnati | 11/23/2024 | 58-81 | L | 7-1-0 | 13-0-1 | 5-2-2 | 2-1-3 | 4-5-0 | DNP | 5-6-1 | DNP | 3-1-0 | 3-1-0 | 10-3-0 |
| Charleston So. | 11/27/2024 | 91-67 | W | 15-5-4 | 17-4-7 | DNP | 16-3-2 | 3-3-1 | DNP | 17-8-1 | DNP | 4-2-0 | 6-4-0 | 7-8-1 |
| Central Ark. | 11/30/2024 | 87-68 | W | 25-2-1 | 16-4-11 | DNP | 18-4-2 | 8-2-1 | DNP | 13-9-0 | DNP | DNP | 0-3-0 | 3-9-2 |
| at Oklahoma | 12/03/2024 | 61-76 | L | 14-3-0 | 8-0-5 | DNP | 16-2-2 | 7-4-1 | DNP | 4-4-0 | DNP | DNP | 0-0-0 | 11-12-1 |
| at North Carolina | 12/07/2024 | 65-68 | L | 22-4-2 | 12-8-4 | DNP | 6-4-1 | 0-0-0 | DNP | 19-12-1 | DNP | DNP | 0-0-0 | 3-2-0 |
| vs Northwestern | 12/15/2024 | 60-71 | L | 17-4-2 | 3-7-7 | 3-2-2 | 11-6-0 | 6-2-0 | 0-0-0 | 4-5-0 | 10-7-1 | DNP | DNP | 6-5-2 |
| UMBC | 12/18/2024 | 91-82 | W | 15-5-3 | 18-3-8 | 5-1-3 | 15-5-5 | 7-4-1 | 4-3-0 | 17-9-4 | 6-7-0 | DNP | DNP | 4-4-0 |
| Duke | 12/21/2024 | 56-82 | L | 7-0-0 | 4-3-4 | 6-0-3 | 5-1-1 | DNP | 1-0-0 | 14-1-4 | 2-6-0 | DNP | 4-4-0 | 13-5-0 |
| Alabama A&M | 12/28/2024 | 92-49 | W | 22-3-2 | 4-6-9 | 18-1-2 | 13-7-6 | DNP | 3-4-1 | 10-6-4 | 2-2-1 | DNP | 8-6-0 | 6-7-2 |
| Notre Dame | 12/31/2024 | 86-75 | W | 14-2-0 | 11-5-6 | 21-1-6 | 5-5-2 | DNP | DNP | 10-6-1 | 2-3-0 | DNP | 2-1-0 | 21-3-2 |
| Boston College | 01/04/2025 | 85-64 | W | 20-2-3 | 10-3-10 | 20-5-4 | 8-2-0 | DNP | DNP | 14-4-1 | 0-4-0 | DNP | 2-6-1 | 11-5-0 |
| at Syracuse | 01/07/2025 | 55-62 | L | 18-1-1 | 13-5-5 | 6-4-2 | 8-6-0 | DNP | DNP | 6-8-0 | 2-3-0 | DNP | 0-4-0 | 2-5-0 |
| at SMU | 01/11/2025 | 71-93 | L | 10-4-4 | 11-5-10 | 20-4-5 | 5-0-0 | DNP | DNP | 6-7-1 | 4-2-0 | DNP | 2-0-1 | 13-11-1 |
| Clemson | 01/14/2025 | 59-70 | L | DNP | 13-3-4 | 11-0-5 | 12-2-0 | DNP | DNP | 14-12-1 | 0-2-0 | DNP | 0-6-0 | 9-7-0 |
| at Florida St. | 01/18/2025 | 78-91 | L | 23-1-2 | 10-3-4 | 20-2-4 | DNP | DNP | DNP | 3-12-1 | DNP | DNP | 2-2-0 | 20-6-2 |
| Virginia Tech | 01/22/2025 | 71-64 | W | DNP | 11-4-7 | 16-3-4 | DNP | DNP | 0-0-0 | 14-9-4 | 2-0-1 | DNP | 5-5-1 | 23-6-1 |
| at Notre Dame | 01/28/2025 | 68-71 | L | 7-2-1 | 20-6-5 | 7-4-4 | DNP | DNP | DNP | 10-7-1 | 2-1-0 | DNP | 4-5-0 | 18-3-0 |

| Opponent | Date | Score | | 33 | 35 | 45 |
|-------------------|------------|--------|---|------------|------------|------------|
| Орроненс | Date | Score | | SAN MIGUEL | NICHOLS,EM | ONWUCHEKWA |
| West Ga. | 11/06/2024 | 85-62 | W | DNP | DNP | 4-7-0 |
| North Florida | 11/10/2024 | 93-105 | L | DNP | DNP | 4-1-0 |
| Texas Southern | 11/12/2024 | 81-62 | W | DNP | DNP | 0-9-1 |
| Georgia | 11/15/2024 | 69-77 | L | DNP | DNP | 7-11-2 |
| Cincinnati | 11/23/2024 | 58-81 | L | DNP | 0-0-0 | 6-4-1 |
| Charleston So. | 11/27/2024 | 91-67 | W | DNP | DNP | 6-2-2 |
| Central Ark. | 11/30/2024 | 87-68 | W | DNP | DNP | 4-6-1 |
| at Oklahoma | 12/03/2024 | 61-76 | L | DNP | DNP | 1-5-0 |
| at North Carolina | 12/07/2024 | 65-68 | L | DNP | DNP | 3-4-1 |
| vs Northwestern | 12/15/2024 | 60-71 | L | DNP | DNP | 0-0-0 |
| UMBC | 12/18/2024 | 91-82 | W | DNP | DNP | DNP |
| Duke | 12/21/2024 | 56-82 | L | DNP | DNP | DNP |
| Alabama A&M | 12/28/2024 | 92-49 | W | 4-0-0 | 2-2-0 | DNP |
| Notre Dame | 12/31/2024 | 86-75 | W | DNP | DNP | DNP |
| Boston College | 01/04/2025 | 85-64 | W | DNP | DNP | DNP |
| at Syracuse | 01/07/2025 | 55-62 | L | DNP | DNP | DNP |
| at SMU | 01/11/2025 | 71-93 | L | DNP | DNP | DNP |
| Clemson | 01/14/2025 | 59-70 | L | DNP | DNP | DNP |
| at Florida St. | 01/18/2025 | 78-91 | L | DNP | DNP | DNP |
| Virginia Tech | 01/22/2025 | 71-64 | W | DNP | DNP | DNP |
| at Notre Dame | 01/28/2025 | 68-71 | L | DNP | DNP | DNP |

2024-25 SEASON STATISTICS - GEORGIA TECH GAME-BY-GAME

| | | | | Total | | 3-Pointe | ers | Free thi | rows | | Rebo | unds | ; | | | | | | | |
|-------------------|------------|--------|---|----------|------|----------|------|----------|------|-----|------|------|------|-----|-----|-----|-----|-----|------|------|
| Opponent | Date | Score | | FG-FGA | PCT | 3FG-3FGA | PCT | FT-FTA | PCT | OFF | DEF | TOT | AVG | PF | Α | то | BLK | STL | PTS | AVG |
| West Ga. | 11/06/2024 | 85-62 | W | 33-68 | .485 | 7-27 | .259 | 12-17 | .706 | 13 | 36 | 49 | 49.0 | 16 | 20 | 12 | 6 | 5 | 85 | 85.0 |
| North Florida | 11/10/2024 | 93-105 | L | 37-79 | .468 | 13-29 | .448 | 6-12 | .500 | 13 | 25 | 38 | 43.5 | 20 | 22 | 10 | 2 | 4 | 93 | 89.0 |
| Texas Southern | 11/12/2024 | 81-62 | W | 22-58 | .379 | 11-36 | .306 | 26-34 | .765 | 14 | 35 | 49 | 45.3 | 19 | 14 | 14 | 5 | 3 | 81 | 86.3 |
| Georgia | 11/15/2024 | 69-77 | L | 23-63 | .365 | 6-23 | .261 | 17-22 | .773 | 10 | 24 | 34 | 42.5 | 28 | 11 | 13 | 3 | 5 | 69 | 82.0 |
| Cincinnati | 11/23/2024 | 58-81 | L | 21-59 | .356 | 5-20 | .250 | 11-20 | .550 | 12 | 17 | 29 | 39.8 | 14 | 8 | 12 | 1 | 5 | 58 | 77.2 |
| Charleston So. | 11/27/2024 | 91-67 | W | 38-72 | .528 | 3-11 | .273 | 12-20 | .600 | 13 | 29 | 42 | 40.2 | 26 | 18 | 7 | 1 | 10 | 91 | 79.5 |
| Central Ark. | 11/30/2024 | 87-68 | W | 29-61 | .475 | 13-32 | .406 | 16-20 | .800 | 12 | 29 | 41 | 40.3 | 15 | 18 | 5 | 1 | 7 | 87 | 80.6 |
| at Oklahoma | 12/03/2024 | 61-76 | L | 22-53 | .415 | 5-19 | .263 | 12-18 | .667 | 7 | 26 | 33 | 39.4 | 21 | 9 | 11 | 4 | 4 | 61 | 78.1 |
| at North Carolina | 12/07/2024 | 65-68 | L | 20-64 | .313 | 8-27 | .296 | 17-24 | .708 | 11 | 26 | 37 | 39.1 | 20 | 9 | 14 | 4 | 5 | 65 | 76.7 |
| vs Northwestern | 12/15/2024 | 60-71 | L | 22-56 | .393 | 7-24 | .292 | 9-13 | .692 | 8 | 34 | 42 | 39.4 | 15 | 14 | 16 | 4 | 1 | 60 | 75.0 |
| UMBC | 12/18/2024 | 91-82 | W | 32-61 | .525 | 8-16 | .500 | 19-29 | .655 | 14 | 28 | 42 | 39.6 | 15 | 24 | 14 | 5 | 7 | 91 | 76.5 |
| Duke | 12/21/2024 | 56-82 | L | 21-58 | .362 | 6-17 | .353 | 8-10 | .800 | 9 | 16 | 25 | 38.4 | 15 | 12 | 10 | 5 | 5 | 56 | 74.8 |
| Alabama A&M | 12/28/2024 | 92-49 | W | 33-61 | .541 | 10-21 | .476 | 16-21 | .762 | 10 | 37 | 47 | 39.1 | 17 | 27 | 19 | 8 | 13 | 92 | 76.1 |
| Notre Dame | 12/31/2024 | 86-75 | W | 30-53 | .566 | 8-20 | .400 | 18-25 | .720 | 9 | 21 | 30 | 38.4 | 14 | 17 | 8 | 4 | 5 | 86 | 76.8 |
| Boston College | 01/04/2025 | 85-64 | W | 31-53 | .585 | 8-17 | .471 | 15-27 | .556 | 4 | 28 | 32 | 38.0 | 15 | 19 | 9 | 5 | 8 | 85 | 77.3 |
| at Syracuse | 01/07/2025 | 55-62 | L | 24-66 | .364 | 4-21 | .190 | 3-11 | .273 | 12 | 27 | 39 | 38.1 | 13 | 8 | 13 | 5 | 12 | 55 | 75.9 |
| at SMU | 01/11/2025 | 71-93 | L | 27-59 | .458 | 9-23 | .391 | 8-14 | .571 | 11 | 26 | 37 | 38.0 | 16 | 22 | 22 | 5 | 2 | 71 | 75.6 |
| Clemson | 01/14/2025 | 59-70 | L | 19-54 | .352 | 7-20 | .350 | 14-19 | .737 | 12 | 24 | 36 | 37.9 | 17 | 10 | 14 | 2 | 6 | 59 | 74.7 |
| at Florida St. | 01/18/2025 | 78-91 | L | 26-60 | .433 | 9-29 | .310 | 17-24 | .708 | 10 | 22 | 32 | 37.6 | 17 | 13 | 12 | 1 | 6 | 78 | 74.9 |
| Virginia Tech | 01/22/2025 | 71-64 | W | 24-51 | .471 | 6-17 | .353 | 17-26 | .654 | 7 | 22 | 29 | 37.2 | 6 | 18 | 10 | 3 | 11 | 71 | 74.7 |
| at Notre Dame | 01/28/2025 | 68-71 | L | 27-55 | .491 | 5-16 | .313 | 9-11 | .818 | 6 | 23 | 29 | 36.8 | 18 | 11 | 8 | 6 | 8 | 68 | 74.4 |
| Total | | 1562 | | 561-1264 | .444 | 158-465 | .340 | 282-417 | .676 | 217 | 555 | 772 | 36.8 | 357 | 324 | 253 | 80 | 132 | 1562 | 74.4 |
| Opponents | | 1540 | | 541-1276 | .424 | 177-496 | .357 | 281-395 | .711 | 218 | 539 | 757 | 36.0 | 357 | 294 | 243 | 63 | 136 | 1540 | 73.3 |

Georgia Tech Averages

| Games Played | Points/ game | FG Pct | 3FG Pct | FT Pct | Rebounds/ game | Assists/ game | Turnovers/ game | Assist/Turnover ratio | Steals/ game | Blocks/ game |
|-----------------|-----------------|--------|------------|--------|-------------------|------------------|--------------------|-----------------------|-----------------|-----------------|
| 21 | 74.4 | 44.4 | 34.0 | 67.6 | 36.8 | 15.4 | 12.0 | 1.3 | 6.3 | 3.8 |



2024-25 SEASON STATISTICS - OPPONENTS GAME-BY-GAME

| Opponent | Date | Score | | FG-FGA | PCT | 3FG-3FGA | PCT | FT-FTA | PCT | OFF | DEF | TOT | AVG | PF | Α | то | BLK | STL | PTS | AVG |
|-------------------|------------|--------|---|----------|------|----------|------|---------|------|-----|-----|-----|------|-----|-----|-----|-----|-----|------|------|
| West Ga. | 11/06/2024 | 85-62 | W | 23-64 | .359 | 6-15 | .400 | 10-18 | .556 | 6 | 19 | 25 | 25.0 | 15 | 10 | 8 | 6 | 6 | 62 | 62.0 |
| North Florida | 11/10/2024 | 93-105 | L | 37-69 | .536 | 9-31 | .290 | 22-29 | .759 | 10 | 31 | 41 | 33.0 | 14 | 12 | 9 | 4 | 3 | 105 | 83.5 |
| Texas Southern | 11/12/2024 | 81-62 | W | 22-66 | .333 | 6-14 | .429 | 12-22 | .545 | 14 | 27 | 41 | 35.7 | 24 | 12 | 12 | 2 | 8 | 62 | 76.3 |
| Georgia | 11/15/2024 | 69-77 | L | 26-56 | .464 | 3-18 | .167 | 22-31 | .710 | 9 | 31 | 40 | 36.8 | 24 | 10 | 12 | 4 | 5 | 77 | 76.5 |
| Cincinnati | 11/23/2024 | 58-81 | L | 32-62 | .516 | 9-22 | .409 | 8-12 | .667 | 9 | 27 | 36 | 36.6 | 20 | 16 | 12 | 5 | 4 | 81 | 77.4 |
| Charleston So. | 11/27/2024 | 91-67 | W | 17-56 | .304 | 8-24 | .333 | 25-35 | .714 | 13 | 24 | 37 | 36.7 | 17 | 13 | 14 | 3 | 4 | 67 | 75.7 |
| Central Ark. | 11/30/2024 | 87-68 | W | 21-57 | .368 | 14-32 | .438 | 12-14 | .857 | 6 | 22 | 28 | 35.4 | 13 | 12 | 8 | 3 | 3 | 68 | 74.6 |
| at Oklahoma | 12/03/2024 | 61-76 | L | 20-52 | .385 | 10-28 | .357 | 26-30 | .867 | 9 | 28 | 37 | 35.6 | 16 | 7 | 7 | 1 | 8 | 76 | 74.8 |
| at North Carolina | 12/07/2024 | 65-68 | L | 23-59 | .390 | 5-24 | .208 | 17-21 | .810 | 13 | 35 | 48 | 37.0 | 18 | 10 | 18 | 2 | 11 | 68 | 74.0 |
| vs Northwestern | 12/15/2024 | 60-71 | L | 26-65 | .400 | 9-22 | .409 | 10-16 | .625 | 9 | 27 | 36 | 36.9 | 14 | 18 | 6 | 4 | 9 | 71 | 73.7 |
| UMBC | 12/18/2024 | 91-82 | W | 30-58 | .517 | 10-25 | .400 | 12-19 | .632 | 5 | 21 | 26 | 35.9 | 19 | 18 | 13 | 0 | 9 | 82 | 74.5 |
| Duke | 12/21/2024 | 56-82 | L | 31-55 | .564 | 10-25 | .400 | 10-15 | .667 | 8 | 28 | 36 | 35.9 | 13 | 20 | 10 | 3 | 5 | 82 | 75.1 |
| Alabama A&M | 12/28/2024 | 92-49 | W | 15-72 | .208 | 8-33 | .242 | 11-17 | .647 | 20 | 19 | 39 | 36.2 | 17 | 11 | 19 | 2 | 11 | 49 | 73.1 |
| Notre Dame | 12/31/2024 | 86-75 | W | 27-62 | .435 | 9-21 | .429 | 12-14 | .857 | 14 | 15 | 29 | 35.6 | 17 | 17 | 10 | 2 | 3 | 75 | 73.2 |
| Boston College | 01/04/2025 | 85-64 | W | 25-59 | .424 | 5-15 | .333 | 9-15 | .600 | 8 | 23 | 31 | 35.3 | 21 | 14 | 13 | 2 | 3 | 64 | 72.6 |
| at Syracuse | 01/07/2025 | 55-62 | L | 26-63 | .413 | 4-20 | .200 | 6-9 | .667 | 13 | 35 | 48 | 36.1 | 12 | 11 | 18 | 6 | 4 | 62 | 71.9 |
| at SMU | 01/11/2025 | 71-93 | L | 35-70 | .500 | 14-28 | .500 | 9-15 | .600 | 13 | 24 | 37 | 36.2 | 17 | 25 | 10 | 5 | 15 | 93 | 73.2 |
| Clemson | 01/14/2025 | 59-70 | L | 23-52 | .442 | 8-23 | .348 | 16-20 | .800 | 5 | 27 | 32 | 35.9 | 18 | 16 | 9 | 4 | 8 | 70 | 73.0 |
| at Florida St. | 01/18/2025 | 78-91 | L | 35-67 | .522 | 9-27 | .333 | 12-17 | .706 | 12 | 27 | 39 | 36.1 | 18 | 19 | 8 | 5 | 8 | 91 | 73.9 |
| Virginia Tech | 01/22/2025 | 71-64 | W | 22-59 | .373 | 11-26 | .423 | 9-10 | .900 | 14 | 25 | 39 | 36.3 | 17 | 13 | 17 | 0 | 5 | 64 | 73.5 |
| at Notre Dame | 01/28/2025 | 68-71 | L | 25-53 | .472 | 10-23 | .435 | 11-16 | .688 | 8 | 24 | 32 | 36.0 | 13 | 10 | 10 | 0 | 4 | 71 | 73.3 |
| Total | | 1540 | | 541-1276 | .424 | 177-496 | .357 | 281-395 | .711 | 218 | 539 | 757 | 36.0 | 357 | 294 | 243 | 63 | 136 | 1540 | 73.3 |
| Georgia Tech | | 1562 | | 561-1264 | .444 | 158-465 | .340 | 282-417 | .676 | 217 | 555 | 772 | 36.8 | 357 | 324 | 253 | 80 | 132 | 1562 | 74.4 |

Opponents Averages

| C P P C C | 15 / 17 6 1 4 | | | | | | | | | |
|-----------------|-----------------|--------|------------|--------|-------------------|------------------|--------------------|-----------------------|-----------------|-----------------|
| Games Played | Points/ game | FG Pct | 3FG Pct | FT Pct | Rebounds/ game | Assists/ game | Turnovers/ game | Assist/Turnover ratio | Steals/ game | Blocks/ game |
| 21 | 73.3 | 42.4 | 35.7 | 71.1 | 36.0 | 14.0 | 11.6 | 1.2 | 6.5 | 3.0 |



#0 TERRY, Lance

| | | | | Tota | I | 3-Pointe | ers | Free th | rows | ı | Rebo | unds | 5 | | | | | | | |
|-------------------|------------|----|--------|---------|------|----------|------|---------|-------|-----|------|------|-----|----|----|----|-----|-----|-----|------|
| Opponent | Date | GS | MIN | FG-FGA | PCT | 3FG-3FGA | PCT | FT-FTA | PCT | OFF | DEF | тот | AVG | PF | Α | то | BLK | STL | PTS | AVG |
| West Ga. | 11/06/2024 | | 23:32 | 4-7 | .571 | 1-3 | .333 | 0-0 | .000 | 1 | 2 | 3 | 3.0 | 3 | 1 | 1 | 0 | 0 | 9 | 9.0 |
| North Florida | 11/10/2024 | | 25:01 | 5-10 | .500 | 4-7 | .571 | 0-0 | .000 | 0 | 3 | 3 | 3.0 | 2 | 1 | 3 | 0 | 1 | 14 | 11.5 |
| Texas Southern | 11/12/2024 | | 24:38 | 3-8 | .375 | 2-7 | .286 | 5-6 | .833 | 1 | 0 | 1 | 2.3 | 2 | 2 | 1 | 0 | 0 | 13 | 12.0 |
| Georgia | 11/15/2024 | | 24:49 | 7-11 | .636 | 2-5 | .400 | 4-4 | 1.000 | 0 | 3 | 3 | 2.5 | 4 | 2 | 0 | 0 | 0 | 20 | 14.0 |
| Cincinnati | 11/23/2024 | | 29:06 | 2-11 | .182 | 0-4 | .000 | 3-4 | .750 | 1 | 0 | 1 | 2.2 | 0 | 0 | 2 | 0 | 2 | 7 | 12.6 |
| Charleston So. | 11/27/2024 | * | 36:40 | 7-10 | .700 | 0-0 | .000 | 1-3 | .333 | 0 | 5 | 5 | 2.7 | 4 | 4 | 0 | 0 | 5 | 15 | 13.0 |
| Central Ark. | 11/30/2024 | * | 35:51 | 8-14 | .571 | 5-10 | .500 | 4-4 | 1.000 | 1 | 1 | 2 | 2.6 | 3 | 1 | 0 | 1 | 3 | 25 | 14.7 |
| at Oklahoma | 12/03/2024 | * | 37:07 | 5-14 | .357 | 3-7 | .429 | 1-1 | 1.000 | 1 | 2 | 3 | 2.6 | 1 | 0 | 2 | 0 | 0 | 14 | 14.6 |
| at North Carolina | 12/07/2024 | * | 38:11 | 5-19 | .263 | 5-13 | .385 | 7-8 | .875 | 1 | 3 | 4 | 2.8 | 4 | 2 | 2 | 0 | 1 | 22 | 15.4 |
| vs Northwestern | 12/15/2024 | * | 34:28 | 7-16 | .438 | 2-7 | .286 | 1-2 | .500 | 1 | 3 | 4 | 2.9 | 0 | 2 | 3 | 1 | 0 | 17 | 15.6 |
| UMBC | 12/18/2024 | * | 34:12 | 5-10 | .500 | 3-5 | .600 | 2-2 | 1.000 | 1 | 4 | 5 | 3.1 | 3 | 3 | 4 | 0 | 1 | 15 | 15.5 |
| Duke | 12/21/2024 | * | 31:36 | 3-9 | .333 | 1-4 | .250 | 0-0 | .000 | 0 | 0 | 0 | 2.8 | 1 | 0 | 0 | 0 | 1 | 7 | 14.8 |
| Alabama A&M | 12/28/2024 | * | 32:17 | 8-14 | .571 | 5-8 | .625 | 1-2 | .500 | 0 | 3 | 3 | 2.8 | 0 | 2 | 1 | 0 | 1 | 22 | 15.4 |
| Notre Dame | 12/31/2024 | * | 31:38 | 5-6 | .833 | 2-3 | .667 | 2-4 | .500 | 1 | 1 | 2 | 2.8 | 0 | 0 | 0 | 0 | 2 | 14 | 15.3 |
| Boston College | 01/04/2025 | * | 32:34 | 7-12 | .583 | 2-5 | .400 | 4-8 | .500 | 1 | 1 | 2 | 2.7 | 2 | 3 | 1 | 0 | 4 | 20 | 15.6 |
| at Syracuse | 01/07/2025 | * | 34:48 | 6-13 | .462 | 3-8 | .375 | 3-4 | .750 | 0 | 1 | 1 | 2.6 | 0 | 1 | 3 | 2 | 1 | 18 | 15.8 |
| at SMU | 01/11/2025 | * | 30:11 | 5-15 | .333 | 0-6 | .000 | 0-0 | .000 | 1 | 3 | 4 | 2.7 | 4 | 4 | 3 | 1 | 0 | 10 | 15.4 |
| at Florida St. | 01/18/2025 | * | 38:33 | 9-17 | .529 | 2-6 | .333 | 3-4 | .750 | 0 | 1 | 1 | 2.6 | 1 | 2 | 2 | 0 | 1 | 23 | 15.8 |
| at Notre Dame | 01/28/2025 | * | 36:11 | 3-6 | .500 | 1-2 | .500 | 0-0 | .000 | 0 | 2 | 2 | 2.6 | 4 | 1 | 0 | 0 | 1 | 7 | 15.4 |
| Totals | | 14 | 611:22 | 104-222 | .468 | 43-110 | .391 | 41-56 | .732 | 11 | 38 | 49 | 2.6 | 38 | 31 | 28 | 5 | 24 | 292 | 15.4 |

Player Averages

| Games Played | Minutes/ game | Points/ game | FG Pct | 3FG Pct | FT Pct | Rebounds/ game | Assists/ game | Turnovers/ game | Assist/Turnover ratio | Steals/ game | Blocks/ game |
|-----------------|------------------|-----------------|--------|------------|--------|-------------------|------------------|--------------------|-----------------------|-----------------|-----------------|
| 19 | 32.2 | 15.4 | 46.8 | 39.1 | 73.2 | 2.6 | 1.6 | 1.5 | 1.1 | 1.3 | 0.3 |

#1 GEORGE, Naithan

| | | | | Tota | al | 3-Point | ers | Free t | hrows | F | Rebo | unds | 5 | | | | | | | |
|-------------------|------------|----|--------|--------|------|----------|-------|--------|-------|-----|------|------|-----|----|-----|----|-----|-----|-----|------|
| Opponent | Date | GS | MIN | FG-FGA | PCT | 3FG-3FGA | PCT | FT-FTA | PCT | OFF | DEF | тот | AVG | PF | Α | то | BLK | STL | PTS | AVG |
| West Ga. | 11/06/2024 | * | 23:04 | 2-6 | .333 | 1-3 | .333 | 2-3 | .667 | 0 | 1 | 1 | 1.0 | 1 | 7 | 1 | 0 | 0 | 7 | 7.0 |
| North Florida | 11/10/2024 | * | 35:27 | 2-5 | .400 | 1-3 | .333 | 0-0 | .000 | 0 | 6 | 6 | 3.5 | 3 | 7 | 1 | 0 | 1 | 5 | 6.0 |
| Texas Southern | 11/12/2024 | * | 36:34 | 3-9 | .333 | 3-8 | .375 | 7-8 | .875 | 1 | 2 | 3 | 3.3 | 0 | 6 | 3 | 0 | 1 | 16 | 9.3 |
| Georgia | 11/15/2024 | * | 27:54 | 3-14 | .214 | 0-5 | .000 | 0-0 | .000 | 0 | 0 | 0 | 2.5 | 2 | 3 | 4 | 1 | 1 | 6 | 8.5 |
| Cincinnati | 11/23/2024 | * | 27:14 | 5-9 | .556 | 3-6 | .500 | 0-0 | .000 | 0 | 0 | 0 | 2.0 | 1 | 1 | 2 | 0 | 0 | 13 | 9.4 |
| Charleston So. | 11/27/2024 | * | 24:24 | 8-14 | .571 | 1-1 | 1.000 | 0-0 | .000 | 1 | 3 | 4 | 2.3 | 4 | 7 | 0 | 0 | 2 | 17 | 10.7 |
| Central Ark. | 11/30/2024 | * | 34:07 | 5-15 | .333 | 4-10 | .400 | 2-2 | 1.000 | 0 | 4 | 4 | 2.6 | 0 | 11 | 1 | 0 | 1 | 16 | 11.4 |
| at Oklahoma | 12/03/2024 | * | 37:37 | 3-8 | .375 | 0-4 | .000 | 2-3 | .667 | 0 | 0 | 0 | 2.3 | 3 | 5 | 2 | 0 | 0 | 8 | 11.0 |
| at North Carolina | 12/07/2024 | * | 39:02 | 4-14 | .286 | 2-6 | .333 | 2-2 | 1.000 | 1 | 7 | 8 | 2.9 | 1 | 4 | 5 | 1 | 2 | 12 | 11.1 |
| vs Northwestern | 12/15/2024 | * | 30:00 | 1-6 | .167 | 1-3 | .333 | 0-0 | .000 | 0 | 7 | 7 | 3.3 | 2 | 7 | 3 | 0 | 0 | 3 | 10.3 |
| UMBC | 12/18/2024 | * | 28:29 | 5-9 | .556 | 2-5 | .400 | 6-6 | 1.000 | 0 | 3 | 3 | 3.3 | 2 | 8 | 3 | 0 | 2 | 18 | 11.0 |
| Duke | 12/21/2024 | * | 26:09 | 2-10 | .200 | 0-3 | .000 | 0-0 | .000 | 0 | 3 | 3 | 3.3 | 2 | 4 | 1 | 0 | 0 | 4 | 10.4 |
| Alabama A&M | 12/28/2024 | * | 32:31 | 2-8 | .250 | 0-4 | .000 | 0-0 | .000 | 1 | 5 | 6 | 3.5 | 3 | 9 | 3 | 1 | 1 | 4 | 9.9 |
| Notre Dame | 12/31/2024 | * | 36:43 | 5-9 | .556 | 1-3 | .333 | 0-0 | .000 | 0 | 5 | 5 | 3.6 | 1 | 6 | 2 | 1 | 0 | 11 | 10.0 |
| Boston College | 01/04/2025 | * | 34:56 | 3-9 | .333 | 1-3 | .333 | 3-4 | .750 | 0 | 3 | 3 | 3.5 | 2 | 10 | 2 | 0 | 2 | 10 | 10.0 |
| at Syracuse | 01/07/2025 | * | 35:29 | 6-15 | .400 | 1-7 | .143 | 0-0 | .000 | 1 | 4 | 5 | 3.6 | 1 | 5 | 2 | 2 | 0 | 13 | 10.2 |
| at SMU | 01/11/2025 | * | 35:20 | 4-10 | .400 | 2-5 | .400 | 1-1 | 1.000 | 1 | 4 | 5 | 3.7 | 0 | 10 | 7 | 1 | 0 | 11 | 10.2 |
| Clemson | 01/14/2025 | * | 37:27 | 5-11 | .455 | 3-6 | .500 | 0-1 | .000 | 1 | 2 | 3 | 3.7 | 3 | 4 | 5 | 0 | 0 | 13 | 10.4 |
| at Florida St. | 01/18/2025 | * | 38:26 | 4-12 | .333 | 2-7 | .286 | 0-2 | .000 | 0 | 3 | 3 | 3.6 | 2 | 4 | 1 | 1 | 1 | 10 | 10.4 |
| Virginia Tech | 01/22/2025 | * | 38:18 | 3-9 | .333 | 2-6 | .333 | 3-4 | .750 | 0 | 4 | 4 | 3.7 | 1 | 7 | 3 | 0 | 3 | 11 | 10.4 |
| at Notre Dame | 01/28/2025 | * | 37:47 | 9-11 | .818 | 1-2 | .500 | 1-1 | 1.000 | 0 | 6 | 6 | 3.8 | 1 | 5 | 0 | 2 | 3 | 20 | 10.9 |
| Totals | | 21 | 696:59 | 84-213 | .394 | 31-100 | .310 | 29-37 | .784 | 7 | 72 | 79 | 3.8 | 35 | 130 | 51 | 10 | 20 | 228 | 10.9 |

| Games Played | Minutes/ game | Points/ game | FG Pct | 3FG Pct | FT Pct | Rebounds/ game | Assists/ game | Turnovers/ game | Assist/Turnover ratio | Steals/ game | Blocks/ game |
|-----------------|------------------|-----------------|--------|------------|--------|-------------------|------------------|--------------------|-----------------------|-----------------|-----------------|
| 21 | 33.2 | 10.9 | 39.4 | 31.0 | 78.4 | 3.8 | 6.2 | 2.4 | 2.5 | 1.0 | 0.5 |



#2 MCCOLLUM, Javian

| | | | | Tota | al | 3-Pointe | ers | Free ti | hrows | ı | Rebo | unds | 5 | | | | | | | |
|-----------------|------------|----|--------|--------|------|----------|------|---------|-------|-----|------|------|-----|----|----|----|-----|-----|-----|------|
| Opponent | Date | GS | MIN | FG-FGA | PCT | 3FG-3FGA | PCT | FT-FTA | PCT | OFF | DEF | тот | AVG | PF | A | то | BLK | STL | PTS | AVG |
| West Ga. | 11/06/2024 | * | 30:05 | 7-12 | .583 | 3-6 | .500 | 1-1 | 1.000 | 1 | 3 | 4 | 4.0 | 0 | 5 | 3 | 0 | 4 | 18 | 18.0 |
| North Florida | 11/10/2024 | * | 33:22 | 5-9 | .556 | 2-4 | .500 | 2-2 | 1.000 | 0 | 3 | 3 | 3.5 | 3 | 6 | 3 | 0 | 0 | 14 | 16.0 |
| Texas Southern | 11/12/2024 | * | 30:23 | 4-9 | .444 | 2-5 | .400 | 4-5 | .800 | 0 | 5 | 5 | 4.0 | 2 | 1 | 4 | 1 | 0 | 14 | 15.3 |
| Georgia | 11/15/2024 | * | 31:36 | 3-9 | .333 | 1-5 | .200 | 6-7 | .857 | 0 | 4 | 4 | 4.0 | 5 | 3 | 2 | 0 | 2 | 13 | 14.8 |
| Cincinnati | 11/23/2024 | * | 14:03 | 2-5 | .400 | 1-2 | .500 | 0-0 | .000 | 0 | 2 | 2 | 3.6 | 0 | 2 | 2 | 0 | 0 | 5 | 12.8 |
| vs Northwestern | 12/15/2024 | | 23:08 | 1-5 | .200 | 1-4 | .250 | 0-0 | .000 | 0 | 2 | 2 | 3.3 | 2 | 2 | 1 | 0 | 1 | 3 | 11.2 |
| UMBC | 12/18/2024 | | 18:08 | 1-3 | .333 | 0-1 | .000 | 3-4 | .750 | 0 | 1 | 1 | 3.0 | 1 | 3 | 0 | 0 | 0 | 5 | 10.3 |
| Duke | 12/21/2024 | | 14:09 | 2-3 | .667 | 2-3 | .667 | 0-0 | .000 | 0 | 0 | 0 | 2.6 | 1 | 3 | 1 | 0 | 0 | 6 | 9.8 |
| Alabama A&M | 12/28/2024 | | 15:54 | 5-11 | .455 | 3-6 | .500 | 5-5 | 1.000 | 0 | 1 | 1 | 2.4 | 2 | 2 | 2 | 0 | 1 | 18 | 10.7 |
| Notre Dame | 12/31/2024 | | 34:35 | 7-13 | .538 | 2-6 | .333 | 5-5 | 1.000 | 0 | 1 | 1 | 2.3 | 0 | 6 | 1 | 0 | 3 | 21 | 11.7 |
| Boston College | 01/04/2025 | | 30:16 | 6-9 | .667 | 2-5 | .400 | 6-6 | 1.000 | 0 | 5 | 5 | 2.5 | 2 | 4 | 0 | 0 | 2 | 20 | 12.5 |
| at Syracuse | 01/07/2025 | | 26:50 | 3-13 | .231 | 0-4 | .000 | 0-0 | .000 | 1 | 3 | 4 | 2.7 | 1 | 2 | 2 | 0 | 3 | 6 | 11.9 |
| at SMU | 01/11/2025 | | 32:20 | 7-11 | .636 | 5-8 | .625 | 1-2 | .500 | 1 | 3 | 4 | 2.8 | 0 | 5 | 2 | 1 | 0 | 20 | 12.5 |
| Clemson | 01/14/2025 | * | 37:59 | 3-11 | .273 | 1-4 | .250 | 4-4 | 1.000 | 0 | 0 | 0 | 2.6 | 1 | 5 | 2 | 0 | 1 | 11 | 12.4 |
| at Florida St. | 01/18/2025 | * | 36:51 | 7-17 | .412 | 4-11 | .364 | 2-3 | .667 | 0 | 2 | 2 | 2.5 | 1 | 4 | 3 | 0 | 3 | 20 | 12.9 |
| Virginia Tech | 01/22/2025 | * | 37:27 | 5-16 | .313 | 1-7 | .143 | 5-6 | .833 | 0 | 3 | 3 | 2.6 | 0 | 4 | 3 | 0 | 0 | 16 | 13.1 |
| at Notre Dame | 01/28/2025 | * | 34:46 | 3-8 | .375 | 0-4 | .000 | 1-1 | 1.000 | 0 | 4 | 4 | 2.6 | 4 | 4 | 0 | 0 | 1 | 7 | 12.8 |
| Totals | | 9 | 481:52 | 71-164 | .433 | 30-85 | .353 | 45-51 | .882 | 3 | 42 | 45 | 2.6 | 25 | 61 | 31 | 2 | 21 | 217 | 12.8 |

Player Averages

| Games Played | Minutes/ game | Points/ game | FG Pct | 3FG Pct | FT Pct | Rebounds/ game | Assists/ game | Turnovers/ game | Assist/Turnover ratio | Steals/ game | Blocks/ game |
|-----------------|------------------|-----------------|--------|------------|--------|-------------------|------------------|--------------------|-----------------------|-----------------|-----------------|
| 17 | 28.3 | 12.8 | 43.3 | 35.3 | 88.2 | 2.6 | 3.6 | 1.8 | 2.0 | 1.2 | 0.1 |

#3 MUSTAF, Jaeden

| | | | | Tota | al | 3-Point | ers | Free t | hrows | | Rebo | und | 5 | | | | | | | |
|-------------------|------------|----|--------|--------|------|----------|-------|--------|-------|-----|------|-----|-----|----|----|----|-----|-----|-----|-----|
| Opponent | Date | GS | MIN | FG-FGA | PCT | 3FG-3FGA | PCT | FT-FTA | PCT | OFF | DEF | тот | AVG | PF | Α | то | BLK | STL | PTS | AVG |
| West Ga. | 11/06/2024 | | 14:50 | 2-5 | .400 | 0-0 | .000 | 0-0 | .000 | 1 | 1 | 2 | 2.0 | 0 | 2 | 0 | 0 | 0 | 4 | 4.0 |
| Georgia | 11/15/2024 | | 10:48 | 0-3 | .000 | 0-1 | .000 | 1-2 | .500 | 1 | 2 | 3 | 2.5 | 2 | 1 | 1 | 0 | 0 | 1 | 2.5 |
| Cincinnati | 11/23/2024 | | 14:13 | 0-5 | .000 | 0-0 | .000 | 2-2 | 1.000 | 1 | 0 | 1 | 2.0 | 0 | 3 | 1 | 0 | 0 | 2 | 2.3 |
| Charleston So. | 11/27/2024 | | 24:25 | 6-14 | .429 | 0-0 | .000 | 4-4 | 1.000 | 1 | 2 | 3 | 2.3 | 2 | 2 | 1 | 0 | 2 | 16 | 5.8 |
| Central Ark. | 11/30/2024 | | 28:28 | 5-8 | .625 | 1-2 | .500 | 7-8 | .875 | 2 | 2 | 4 | 2.6 | 3 | 2 | 1 | 0 | 2 | 18 | 8.2 |
| at Oklahoma | 12/03/2024 | | 29:30 | 5-11 | .455 | 1-2 | .500 | 5-8 | .625 | 1 | 1 | 2 | 2.5 | 4 | 2 | 2 | 0 | 0 | 16 | 9.5 |
| at North Carolina | 12/07/2024 | | 31:32 | 2-7 | .286 | 0-1 | .000 | 2-2 | 1.000 | 2 | 2 | 4 | 2.7 | 4 | 1 | 4 | 0 | 0 | 6 | 9.0 |
| vs Northwestern | 12/15/2024 | | 26:30 | 3-8 | .375 | 1-3 | .333 | 4-4 | 1.000 | 2 | 4 | 6 | 3.1 | 4 | 0 | 1 | 0 | 0 | 11 | 9.3 |
| UMBC | 12/18/2024 | * | 34:04 | 7-14 | .500 | 1-3 | .333 | 0-2 | .000 | 1 | 4 | 5 | 3.3 | 4 | 5 | 1 | 0 | 1 | 15 | 9.9 |
| Duke | 12/21/2024 | * | 32:05 | 2-9 | .222 | 1-1 | 1.000 | 0-0 | .000 | 0 | 1 | 1 | 3.1 | 4 | 1 | 2 | 0 | 0 | 5 | 9.4 |
| Alabama A&M | 12/28/2024 | * | 26:47 | 4-7 | .571 | 1-2 | .500 | 4-4 | 1.000 | 1 | 6 | 7 | 3.5 | 3 | 6 | 2 | 0 | 5 | 13 | 9.7 |
| Notre Dame | 12/31/2024 | * | 23:45 | 1-5 | .200 | 0-0 | .000 | 3-4 | .750 | 1 | 4 | 5 | 3.6 | 3 | 2 | 0 | 0 | 0 | 5 | 9.3 |
| Boston College | 01/04/2025 | * | 21:24 | 4-6 | .667 | 0-0 | .000 | 0-2 | .000 | 0 | 2 | 2 | 3.5 | 1 | 0 | 1 | 0 | 0 | 8 | 9.2 |
| at Syracuse | 01/07/2025 | * | 23:01 | 4-8 | .500 | 0-0 | .000 | 0-3 | .000 | 2 | 4 | 6 | 3.6 | 2 | 0 | 1 | 0 | 4 | 8 | 9.1 |
| at SMU | 01/11/2025 | * | 13:52 | 2-3 | .667 | 0-0 | .000 | 1-2 | .500 | 0 | 0 | 0 | 3.4 | 5 | 0 | 3 | 1 | 0 | 5 | 8.9 |
| Clemson | 01/14/2025 | | 25:51 | 3-8 | .375 | 1-3 | .333 | 5-7 | .714 | 0 | 2 | 2 | 3.3 | 1 | 0 | 3 | 0 | 1 | 12 | 9.1 |
| Totals | | 7 | 381:06 | 50-121 | .413 | 7-18 | .389 | 38-54 | .704 | 16 | 37 | 53 | 3.3 | 42 | 27 | 24 | 1 | 15 | 145 | 9.1 |

| Games Played | Minutes/ game | Points/ game | FG Pct | 3FG Pct | FT Pct | Rebounds/ game | Assists/ game | Turnovers/ game | Assist/Turnover ratio | Steals/ game | Blocks/ game |
|-----------------|------------------|-----------------|--------|------------|--------|-------------------|------------------|--------------------|-----------------------|-----------------|-----------------|
| 16 | 23.8 | 9.1 | 41.3 | 38.9 | 70.4 | 3.3 | 1.7 | 1.5 | 1.1 | 0.9 | 0.1 |



#9 O'BRIEN, Luke

| | | | | Tot | al | 3-Point | ers | Free ti | hrows | | Rebo | und | S | | | | | | |
|-------------------|------------|----|--------|--------|-------|----------|-------|---------|-------|-----|------|-----|------|----|-----|-------|-----|-----|------|
| Opponent | Date | GS | MIN | FG-FGA | PCT | 3FG-3FGA | PCT | FT-FTA | PCT | OFF | DEF | тот | AVG | PF | A T | O BLI | STL | PTS | AVG |
| West Ga. | 11/06/2024 | * | 21:46 | 4-9 | .444 | 0-4 | .000 | 0-1 | .000 | 1 | 9 | 10 | 10.0 | 1 | 1 2 | 2 0 | 0 | 8 | 8.0 |
| North Florida | 11/10/2024 | * | 27:35 | 6-10 | .600 | 1-3 | .333 | 2-2 | 1.000 | 3 | 5 | 8 | 9.0 | 3 | 1 | 1 0 | 0 | 15 | 11.5 |
| Georgia | 11/15/2024 | | 23:24 | 2-4 | .500 | 2-3 | .667 | 0-0 | .000 | 3 | 3 | 6 | 8.0 | 5 | 0 | 1 1 | 0 | 6 | 9.7 |
| Cincinnati | 11/23/2024 | | 22:43 | 2-5 | .400 | 0-1 | .000 | 0-0 | .000 | 2 | 3 | 5 | 7.3 | 2 | 0 (| 0 1 | 0 | 4 | 8.3 |
| Charleston So. | 11/27/2024 | | 18:13 | 1-3 | .333 | 1-2 | .500 | 0-0 | .000 | 0 | 3 | 3 | 6.4 | 1 | 1 | 1 0 | 1 | 3 | 7.2 |
| Central Ark. | 11/30/2024 | * | 17:05 | 3-7 | .429 | 2-6 | .333 | 0-0 | .000 | 1 | 1 | 2 | 5.7 | 3 | 1 (| 0 0 | 0 | 8 | 7.3 |
| at Oklahoma | 12/03/2024 | * | 26:28 | 3-3 | 1.000 | 1-1 | 1.000 | 0-0 | .000 | 0 | 4 | 4 | 5.4 | 2 | 1 | 1 0 | 1 | 7 | 7.3 |
| at North Carolina | 12/07/2024 | * | 13:28 | 0-2 | .000 | 0-2 | .000 | 0-0 | .000 | 0 | 0 | 0 | 4.8 | 3 | 0 | 1 0 | 0 | 0 | 6.4 |
| vs Northwestern | 12/15/2024 | * | 22:00 | 1-6 | .167 | 0-4 | .000 | 4-4 | 1.000 | 1 | 1 | 2 | 4.4 | 1 | 0 | 1 0 | 0 | 6 | 6.3 |
| UMBC | 12/18/2024 | | 18:45 | 2-2 | 1.000 | 2-2 | 1.000 | 1-2 | .500 | 1 | 3 | 4 | 4.4 | 2 | 1 (| 0 0 | 0 | 7 | 6.4 |
| Totals | | 6 | 211:27 | 24-51 | .471 | 9-28 | .321 | 7-9 | .778 | 12 | 32 | 44 | 4.4 | 23 | 6 8 | 3 2 | 2 | 64 | 6.4 |

Player Averages

| Games Played | Minutes/ game | Points/ game | FG Pct | 3FG Pct | FT Pct | Rebounds/ game | Assists/ game | Turnovers/ game | Assist/Turnover ratio | Steals/ game | Blocks/ game |
|-----------------|------------------|-----------------|--------|------------|--------|-------------------|------------------|--------------------|-----------------------|-----------------|-----------------|
| 10 | 21.1 | 6.4 | 47.1 | 32.1 | 77.8 | 4.4 | 0.6 | 0.8 | 0.8 | 0.2 | 0.2 |

#10 SUTTON, Darrion

| | | | | Tot | al | 3-Point | ers | Free th | rows | ı | Rebo | unds | , | | | | | | |
|-----------------|------------|----|-------|--------|-------|----------|------|---------|------|-----|------|------|-----|------|----|-----|-----|-------|-----|
| Opponent | Date | GS | MIN | FG-FGA | PCT | 3FG-3FGA | PCT | FT-FTA | PCT | OFF | DEF | TOT | AVG | PF A | TO | BLK | STL | PTS A | ٩VG |
| West Ga. | 11/06/2024 | | 06:33 | 0-1 | .000 | 0-1 | .000 | 0-0 | .000 | 0 | 0 | 0 | 0.0 | 2 0 | 1 | 0 | 0 | 0 | 0.0 |
| vs Northwestern | 12/15/2024 | | 03:15 | 0-0 | .000 | 0-0 | .000 | 0-0 | .000 | 0 | 0 | 0 | 0.0 | 0 0 | 0 | 0 | 0 | 0 | 0.0 |
| UMBC | 12/18/2024 | | 11:20 | 1-1 | 1.000 | 0-0 | .000 | 2-4 | .500 | 1 | 2 | 3 | 1.0 | 1 0 | 0 | 1 | 0 | 4 | 1.3 |
| Duke | 12/21/2024 | | 11:52 | 0-1 | .000 | 0-1 | .000 | 1-2 | .500 | 0 | 0 | 0 | 8.0 | 0 0 | 0 | 0 | 0 | 1 | 1.3 |
| Alabama A&M | 12/28/2024 | | 13:25 | 0-1 | .000 | 0-0 | .000 | 3-4 | .750 | 0 | 4 | 4 | 1.4 | 0 1 | 0 | 1 | 2 | 3 | 1.6 |
| Virginia Tech | 01/22/2025 | | 04:12 | 0-2 | .000 | 0-0 | .000 | 0-0 | .000 | 0 | 0 | 0 | 1.2 | 0 0 | 0 | 0 | 1 | 0 | 1.3 |
| Totals | | 0 | 50:37 | 1-6 | .167 | 0-2 | .000 | 6-10 | .600 | 1 | 6 | 7 | 1.2 | 3 1 | 1 | 2 | 3 | 8 | 1.3 |

| Games Played | Minutes/ game | Points/ game | FG Pct | 3FG Pct | FT Pct | Rebounds/ game | Assists/ game | Turnovers/ game | Assist/Turnover ratio | Steals/ game | Blocks/ game |
|-----------------|------------------|-----------------|--------|------------|--------|-------------------|------------------|--------------------|-----------------------|-----------------|-----------------|
| 6 | 8.4 | 1.3 | 16.7 | 0.0 | 60.0 | 1.2 | 0.2 | 0.2 | 1.0 | 0.5 | 0.3 |



#11 NDONGO, Baye

| | | | | Tot | al | 3-Point | ers | Free t | hrows | | Rebo | unds | | | | | | | | |
|-------------------|------------|----|--------|--------|-------|----------|-------|--------|-------|-----|------|------|-----|----|----|----|-----|-----|-----|------|
| Opponent | Date | GS | MIN | FG-FGA | PCT | 3FG-3FGA | PCT | FT-FTA | PCT | OFF | DEF | TOT | AVG | PF | A | то | BLK | STL | PTS | AVG |
| West Ga. | 11/06/2024 | * | 23:32 | 3-5 | .600 | 0-0 | .000 | 4-6 | .667 | 1 | 6 | 7 | 7.0 | 2 | 4 | 2 | 3 | 0 | 10 | 10.0 |
| North Florida | 11/10/2024 | * | 28:50 | 9-18 | .500 | 1-1 | 1.000 | 1-3 | .333 | 3 | 7 | 10 | 8.5 | 4 | 3 | 1 | 0 | 1 | 20 | 15.0 |
| Texas Southern | 11/12/2024 | * | 32:51 | 5-10 | .500 | 1-1 | 1.000 | 8-10 | .800 | 4 | 7 | 11 | 9.3 | 4 | 1 | 2 | 0 | 1 | 19 | 16.3 |
| Georgia | 11/15/2024 | * | 36:27 | 4-11 | .364 | 0-0 | .000 | 6-6 | 1.000 | 0 | 4 | 4 | 8.0 | 3 | 0 | 1 | 1 | 1 | 14 | 15.8 |
| Cincinnati | 11/23/2024 | * | 24:03 | 2-4 | .500 | 0-0 | .000 | 1-4 | .250 | 1 | 5 | 6 | 7.6 | 3 | 1 | 3 | 0 | 0 | 5 | 13.6 |
| Charleston So. | 11/27/2024 | * | 18:47 | 8-10 | .800 | 0-1 | .000 | 1-3 | .333 | 3 | 5 | 8 | 7.7 | 4 | 1 | 3 | 0 | 0 | 17 | 14.2 |
| Central Ark. | 11/30/2024 | * | 28:08 | 5-9 | .556 | 0-0 | .000 | 3-4 | .750 | 2 | 7 | 9 | 7.9 | 3 | 0 | 0 | 0 | 0 | 13 | 14.0 |
| at Oklahoma | 12/03/2024 | * | 13:42 | 2-5 | .400 | 0-0 | .000 | 0-0 | .000 | 0 | 4 | 4 | 7.4 | 5 | 0 | 2 | 0 | 0 | 4 | 12.8 |
| at North Carolina | 12/07/2024 | * | 34:36 | 7-13 | .538 | 0-1 | .000 | 5-10 | .500 | 3 | 9 | 12 | 7.9 | 2 | 1 | 1 | 1 | 0 | 19 | 13.4 |
| vs Northwestern | 12/15/2024 | * | 18:51 | 2-4 | .500 | 0-0 | .000 | 0-2 | .000 | 1 | 4 | 5 | 7.6 | 2 | 0 | 3 | 1 | 0 | 4 | 12.5 |
| UMBC | 12/18/2024 | * | 29:25 | 7-15 | .467 | 0-0 | .000 | 3-5 | .600 | 6 | 3 | 9 | 7.7 | 1 | 4 | 3 | 1 | 3 | 17 | 12.9 |
| Duke | 12/21/2024 | * | 31:24 | 6-11 | .545 | 1-2 | .500 | 1-1 | 1.000 | 0 | 1 | 1 | 7.2 | 3 | 4 | 3 | 2 | 1 | 14 | 13.0 |
| Alabama A&M | 12/28/2024 | * | 18:49 | 4-5 | .800 | 0-0 | .000 | 2-4 | .500 | 2 | 4 | 6 | 7.1 | 4 | 4 | 6 | 1 | 3 | 10 | 12.8 |
| Notre Dame | 12/31/2024 | * | 20:19 | 4-4 | 1.000 | 0-0 | .000 | 2-4 | .500 | 2 | 4 | 6 | 7.0 | 5 | 1 | 3 | 1 | 0 | 10 | 12.6 |
| Boston College | 01/04/2025 | * | 20:55 | 6-9 | .667 | 0-0 | .000 | 2-3 | .667 | 2 | 2 | 4 | 6.8 | 4 | 1 | 3 | 1 | 0 | 14 | 12.7 |
| at Syracuse | 01/07/2025 | * | 28:14 | 3-9 | .333 | 0-1 | .000 | 0-1 | .000 | 2 | 6 | 8 | 6.9 | 2 | 0 | 2 | 0 | 3 | 6 | 12.3 |
| at SMU | 01/11/2025 | * | 22:42 | 1-3 | .333 | 0-0 | .000 | 4-5 | .800 | 1 | 6 | 7 | 6.9 | 2 | 1 | 3 | 0 | 0 | 6 | 11.9 |
| Clemson | 01/14/2025 | * | 37:49 | 5-11 | .455 | 1-2 | .500 | 3-5 | .600 | 4 | 8 | 12 | 7.2 | 3 | 1 | 2 | 1 | 3 | 14 | 12.0 |
| at Florida St. | 01/18/2025 | * | 26:13 | 1-3 | .333 | 0-0 | .000 | 1-1 | 1.000 | 2 | 10 | 12 | 7.4 | 5 | 1 | 2 | 0 | 0 | 3 | 11.5 |
| Virginia Tech | 01/22/2025 | * | 38:21 | 6-8 | .750 | 0-0 | .000 | 2-5 | .400 | 2 | 7 | 9 | 7.5 | 3 | 4 | 3 | 1 | 5 | 14 | 11.7 |
| at Notre Dame | 01/28/2025 | * | 30:09 | 3-12 | .250 | 0-1 | .000 | 4-5 | .800 | 1 | 6 | 7 | 7.5 | 5 | 1 | 1 | 0 | 1 | 10 | 11.6 |
| Totals | | 21 | 564:06 | 93-179 | .520 | 4-10 | .400 | 53-87 | .609 | 42 | 115 | 157 | 7.5 | 69 | 33 | 49 | 14 | 22 | 243 | 11.6 |

Player Averages

| Games Played | Minutes/ game | Points/ game | FG Pct | 3FG Pct | FT Pct | Rebounds/ game | Assists/ game | Turnovers/ game | Assist/Turnover ratio | Steals/ game | Blocks/ game |
|-----------------|------------------|-----------------|--------|------------|--------|-------------------|------------------|--------------------|-----------------------|-----------------|-----------------|
| 21 | 26.9 | 11.6 | 52.0 | 40.0 | 60.9 | 7.5 | 1.6 | 2.3 | 0.7 | 1.0 | 0.7 |

#12 MUTOMBO, Ryan

| | | | | Tot | al | 3-Pointe | ers | Free th | rows | F | Rebo | unds | ; | | | | | | | |
|-----------------|------------|----|--------|--------|-------|----------|------|---------|------|-----|------|------|-----|----|---|----|-----|-----|-----|------|
| Opponent | Date | GS | MIN | FG-FGA | PCT | 3FG-3FGA | PCT | FT-FTA | PCT | OFF | DEF | тот | AVG | PF | Α | то | BLK | STL | PTS | AVG |
| vs Northwestern | 12/15/2024 | | 21:33 | 5-8 | .625 | 0-0 | .000 | 0-1 | .000 | 1 | 6 | 7 | 7.0 | 1 | 1 | 1 | 2 | 0 | 10 | 10.0 |
| UMBC | 12/18/2024 | * | 13:09 | 2-5 | .400 | 0-0 | .000 | 2-3 | .667 | 3 | 4 | 7 | 7.0 | 1 | 0 | 2 | 2 | 0 | 6 | 8.0 |
| Duke | 12/21/2024 | * | 14:40 | 1-3 | .333 | 0-0 | .000 | 0-0 | .000 | 3 | 3 | 6 | 6.7 | 2 | 0 | 1 | 2 | 0 | 2 | 6.0 |
| Alabama A&M | 12/28/2024 | * | 10:56 | 1-1 | 1.000 | 0-0 | .000 | 0-0 | .000 | 2 | 0 | 2 | 5.5 | 0 | 1 | 1 | 0 | 0 | 2 | 5.0 |
| Notre Dame | 12/31/2024 | * | 12:09 | 1-1 | 1.000 | 0-0 | .000 | 0-0 | .000 | 1 | 2 | 3 | 5.0 | 1 | 0 | 0 | 0 | 0 | 2 | 4.4 |
| Boston College | 01/04/2025 | * | 11:56 | 0-1 | .000 | 0-0 | .000 | 0-0 | .000 | 0 | 4 | 4 | 4.8 | 0 | 0 | 0 | 0 | 0 | 0 | 3.7 |
| at Syracuse | 01/07/2025 | * | 14:46 | 1-3 | .333 | 0-0 | .000 | 0-1 | .000 | 1 | 2 | 3 | 4.6 | 1 | 0 | 0 | 1 | 0 | 2 | 3.4 |
| at SMU | 01/11/2025 | * | 16:25 | 2-6 | .333 | 0-0 | .000 | 0-0 | .000 | 1 | 1 | 2 | 4.3 | 1 | 0 | 0 | 0 | 0 | 4 | 3.5 |
| Clemson | 01/14/2025 | | 04:53 | 0-0 | .000 | 0-0 | .000 | 0-0 | .000 | 0 | 2 | 2 | 4.0 | 0 | 0 | 0 | 0 | 1 | 0 | 3.1 |
| Virginia Tech | 01/22/2025 | | 09:53 | 1-2 | .500 | 0-0 | .000 | 0-0 | .000 | 0 | 0 | 0 | 3.6 | 1 | 1 | 0 | 1 | 0 | 2 | 3.0 |
| at Notre Dame | 01/28/2025 | | 02:43 | 1-3 | .333 | 0-0 | .000 | 0-0 | .000 | 1 | 0 | 1 | 3.4 | 0 | 0 | 0 | 0 | 0 | 2 | 2.9 |
| Totals | | 7 | 133:03 | 15-33 | .455 | 0-0 | .000 | 2-5 | .400 | 13 | 24 | 37 | 3.4 | 8 | 3 | 5 | 8 | 1 | 32 | 2.9 |

| Games Played | Minutes/ game | Points/ game | FG Pct | 3FG Pct | FT Pct | Rebounds/ game | Assists/ game | Turnovers/ game | Assist/Turnover ratio | Steals/ game | Blocks/ game |
|-----------------|------------------|-----------------|--------|------------|--------|-------------------|------------------|--------------------|-----------------------|-----------------|-----------------|
| 11 | 12.1 | 2.9 | 45.5 | 0.0 | 40.0 | 3.4 | 0.3 | 0.5 | 0.6 | 0.1 | 0.7 |



#14 REEVES JR., Kowacie

| | | | | Tota | al | 3-Pointe | ers | Free ti | hrows | I | Rebo | und | S | | | | | | | |
|----------------|------------|----|--------|--------|------|----------|------|---------|-------|-----|------|-----|-----|----|---|----|-----|-----|-----|------|
| Opponent | Date | GS | MIN | FG-FGA | PCT | 3FG-3FGA | PCT | FT-FTA | PCT | OFF | DEF | TOT | AVG | PF | Α | TO | BLK | STL | PTS | AVG |
| West Ga. | 11/06/2024 | * | 25:28 | 6-13 | .462 | 1-5 | .200 | 2-2 | 1.000 | 1 | 3 | 4 | 4.0 | 1 | 0 | 0 | 3 | 1 | 15 | 15.0 |
| North Florida | 11/10/2024 | * | 30:49 | 6-12 | .500 | 4-9 | .444 | 1-2 | .500 | 1 | 0 | 1 | 2.5 | 4 | 3 | 0 | 2 | 1 | 17 | 16.0 |
| Texas Southern | 11/12/2024 | * | 32:30 | 6-17 | .353 | 3-11 | .273 | 0-0 | .000 | 2 | 5 | 7 | 4.0 | 2 | 3 | 2 | 2 | 1 | 15 | 15.7 |
| Georgia | 11/15/2024 | * | 19:27 | 1-6 | .167 | 0-2 | .000 | 0-0 | .000 | 0 | 0 | 0 | 3.0 | 2 | 0 | 0 | 0 | 0 | 2 | 12.3 |
| Cincinnati | 11/23/2024 | * | 21:08 | 1-6 | .167 | 1-4 | .250 | 0-1 | .000 | 0 | 1 | 1 | 2.6 | 2 | 0 | 1 | 0 | 1 | 3 | 10.4 |
| Charleston So. | 11/27/2024 | * | 13:49 | 2-3 | .667 | 0-1 | .000 | 0-0 | .000 | 2 | 0 | 2 | 2.5 | 1 | 0 | 0 | 0 | 0 | 4 | 9.3 |
| Totals | | 6 | 143:11 | 22-57 | .386 | 9-32 | .281 | 3-5 | .600 | 6 | 9 | 15 | 2.5 | 12 | 6 | 3 | 7 | 4 | 56 | 9.3 |

Player Averages

| Games Played | Minutes/ game | Points/ game | FG Pct | 3FG Pct | FT Pct | Rebounds/ game | Assists/ game | Turnovers/ game | Assist/Turnover ratio | Steals/ game | Blocks/ game |
|-----------------|------------------|-----------------|--------|------------|--------|-------------------|------------------|--------------------|-----------------------|-----------------|-----------------|
| 6 | 23.9 | 9.3 | 38.6 | 28.1 | 60.0 | 2.5 | 1.0 | 0.5 | 2.0 | 0.7 | 1.2 |

#30 SOUARE, Ibrahim

| | | | | Tot | al | 3-Pointe | ers | Free th | rows | | Rebo | unds | 5 | | | | | | | |
|-------------------|------------|----|--------|--------|-------|----------|------|---------|------|-----|------|------|-----|----|---|----|-----|-----|-----|-----|
| Opponent | Date | GS | MIN | FG-FGA | PCT | 3FG-3FGA | PCT | FT-FTA | PCT | OFF | DEF | тот | AVG | PF | Α | то | BLK | STL | PTS | AVG |
| West Ga. | 11/06/2024 | | 04:02 | 0-0 | .000 | 0-0 | .000 | 1-2 | .500 | 0 | 3 | 3 | 3.0 | 0 | 0 | 0 | 0 | 0 | 1 | 1.0 |
| Texas Southern | 11/12/2024 | | 06:48 | 0-0 | .000 | 0-0 | .000 | 0-0 | .000 | 3 | 2 | 5 | 4.0 | 4 | 0 | 2 | 0 | 0 | 0 | 0.5 |
| Georgia | 11/15/2024 | | 00:42 | 0-0 | .000 | 0-0 | .000 | 0-0 | .000 | 0 | 0 | 0 | 2.7 | 2 | 0 | 0 | 0 | 0 | 0 | 0.3 |
| Cincinnati | 11/23/2024 | | 03:24 | 1-1 | 1.000 | 0-0 | .000 | 1-4 | .250 | 1 | 0 | 1 | 2.3 | 0 | 0 | 0 | 0 | 0 | 3 | 1.0 |
| Charleston So. | 11/27/2024 | | 17:01 | 2-4 | .500 | 0-0 | .000 | 2-4 | .500 | 2 | 2 | 4 | 2.6 | 4 | 0 | 1 | 0 | 0 | 6 | 2.0 |
| Central Ark. | 11/30/2024 | | 13:37 | 0-1 | .000 | 0-1 | .000 | 0-0 | .000 | 1 | 2 | 3 | 2.7 | 2 | 0 | 0 | 0 | 0 | 0 | 1.7 |
| at Oklahoma | 12/03/2024 | | 00:30 | 0-0 | .000 | 0-0 | .000 | 0-0 | .000 | 0 | 0 | 0 | 2.3 | 0 | 0 | 0 | 0 | 0 | 0 | 1.4 |
| at North Carolina | 12/07/2024 | | 03:25 | 0-0 | .000 | 0-0 | .000 | 0-0 | .000 | 0 | 0 | 0 | 2.0 | 0 | 0 | 0 | 0 | 0 | 0 | 1.3 |
| Duke | 12/21/2024 | | 13:55 | 2-2 | 1.000 | 0-0 | .000 | 0-0 | .000 | 0 | 4 | 4 | 2.2 | 2 | 0 | 1 | 1 | 1 | 4 | 1.6 |
| Alabama A&M | 12/28/2024 | | 18:60 | 4-5 | .800 | 0-0 | .000 | 0-0 | .000 | 3 | 3 | 6 | 2.6 | 3 | 0 | 0 | 2 | 0 | 8 | 2.2 |
| Notre Dame | 12/31/2024 | | 13:44 | 1-2 | .500 | 0-0 | .000 | 0-0 | .000 | 0 | 1 | 1 | 2.5 | 1 | 0 | 0 | 1 | 0 | 2 | 2.2 |
| Boston College | 01/04/2025 | | 23:13 | 1-2 | .500 | 0-0 | .000 | 0-4 | .000 | 0 | 6 | 6 | 2.8 | 3 | 1 | 1 | 4 | 0 | 2 | 2.2 |
| at Syracuse | 01/07/2025 | | 16:42 | 0-1 | .000 | 0-0 | .000 | 0-0 | .000 | 1 | 3 | 4 | 2.8 | 3 | 0 | 0 | 0 | 1 | 0 | 2.0 |
| at SMU | 01/11/2025 | | 15:43 | 1-1 | 1.000 | 0-0 | .000 | 0-0 | .000 | 0 | 0 | 0 | 2.6 | 4 | 1 | 1 | 0 | 0 | 2 | 2.0 |
| Clemson | 01/14/2025 | * | 21:29 | 0-1 | .000 | 0-0 | .000 | 0-0 | .000 | 2 | 4 | 6 | 2.9 | 4 | 0 | 0 | 1 | 0 | 0 | 1.9 |
| at Florida St. | 01/18/2025 | * | 27:15 | 1-1 | 1.000 | 0-0 | .000 | 0-2 | .000 | 1 | 1 | 2 | 2.8 | 4 | 0 | 2 | 0 | 0 | 2 | 1.9 |
| Virginia Tech | 01/22/2025 | * | 31:49 | 2-3 | .667 | 0-0 | .000 | 1-2 | .500 | 1 | 4 | 5 | 2.9 | 1 | 1 | 1 | 1 | 0 | 5 | 2.1 |
| at Notre Dame | 01/28/2025 | * | 24:17 | 2-4 | .500 | 0-0 | .000 | 0-0 | .000 | 2 | 3 | 5 | 3.1 | 3 | 0 | 1 | 3 | 1 | 4 | 2.2 |
| Totals | | 4 | 256:35 | 17-28 | .607 | 0-1 | .000 | 5-18 | .278 | 17 | 38 | 55 | 3.1 | 40 | 3 | 10 | 13 | 3 | 39 | 2.2 |

| _ | _ | | | | | | | | | | | |
|---|----------------|------------------|-----------------|--------|------------|--------|-------------------|------------------|--------------------|-----------------------|-----------------|-----------------|
| | iames layed | Minutes/ game | Points/ game | FG Pct | 3FG Pct | FT Pct | Rebounds/ game | Assists/ game | Turnovers/ game | Assist/Turnover ratio | Steals/ game | Blocks/ game |
| | 18 | 14.3 | 2.2 | 60.7 | 0.0 | 27.8 | 3.1 | 0.2 | 0.6 | 0.3 | 0.2 | 0.7 |



#31 POWELL, Duncan

| | | | | Tot | al | 3-Point | ers | Free ti | hrows | | Rebo | unds | ; | | | | | | | |
|-------------------|------------|----|--------|--------|-------|----------|-------|---------|-------|-----|------|------|-----|----|----|----|-----|-----|-----|-----|
| Opponent | Date | GS | MIN | FG-FGA | PCT | 3FG-3FGA | PCT | FT-FTA | PCT | OFF | DEF | TOT | AVG | PF | A | то | BLK | STL | PTS | AVG |
| West Ga. | 11/06/2024 | | 16:07 | 3-5 | .600 | 1-3 | .333 | 2-2 | 1.000 | 1 | 0 | 1 | 1.0 | 3 | 0 | 0 | 0 | 0 | 9 | 9.0 |
| North Florida | 11/10/2024 | | 12:26 | 2-10 | .200 | 0-2 | .000 | 0-3 | .000 | 5 | 1 | 6 | 3.5 | 1 | 1 | 1 | 0 | 0 | 4 | 6.5 |
| Texas Southern | 11/12/2024 | | 09:13 | 1-3 | .333 | 0-2 | .000 | 2-2 | 1.000 | 0 | 2 | 2 | 3.0 | 1 | 0 | 0 | 0 | 0 | 4 | 5.7 |
| Cincinnati | 11/23/2024 | | 22:39 | 3-6 | .500 | 0-1 | .000 | 4-5 | .800 | 1 | 2 | 3 | 3.0 | 1 | 0 | 0 | 0 | 1 | 10 | 6.8 |
| Charleston So. | 11/27/2024 | | 25:14 | 2-6 | .333 | 0-3 | .000 | 3-4 | .750 | 2 | 6 | 8 | 4.0 | 1 | 1 | 1 | 1 | 0 | 7 | 6.8 |
| Central Ark. | 11/30/2024 | | 23:24 | 1-3 | .333 | 1-2 | .500 | 0-2 | .000 | 2 | 7 | 9 | 4.8 | 0 | 2 | 2 | 0 | 1 | 3 | 6.2 |
| at Oklahoma | 12/03/2024 | | 30:45 | 4-9 | .444 | 0-2 | .000 | 3-4 | .750 | 3 | 9 | 12 | 5.9 | 2 | 1 | 0 | 1 | 1 | 11 | 6.9 |
| at North Carolina | 12/07/2024 | | 21:03 | 1-4 | .250 | 0-2 | .000 | 1-2 | .500 | 1 | 1 | 2 | 5.4 | 2 | 0 | 1 | 1 | 2 | 3 | 6.4 |
| vs Northwestern | 12/15/2024 | | 12:22 | 2-2 | 1.000 | 2-2 | 1.000 | 0-0 | .000 | 0 | 5 | 5 | 5.3 | 0 | 2 | 2 | 0 | 0 | 6 | 6.3 |
| UMBC | 12/18/2024 | | 12:28 | 2-2 | 1.000 | 0-0 | .000 | 0-1 | .000 | 1 | 3 | 4 | 5.2 | 0 | 0 | 1 | 1 | 0 | 4 | 6.1 |
| Duke | 12/21/2024 | | 24:10 | 3-10 | .300 | 1-3 | .333 | 6-7 | .857 | 2 | 3 | 5 | 5.2 | 0 | 0 | 0 | 0 | 2 | 13 | 6.7 |
| Alabama A&M | 12/28/2024 | | 23:29 | 2-2 | 1.000 | 1-1 | 1.000 | 1-2 | .500 | 0 | 7 | 7 | 5.3 | 2 | 2 | 1 | 2 | 0 | 6 | 6.7 |
| Notre Dame | 12/31/2024 | | 27:07 | 6-13 | .462 | 3-8 | .375 | 6-8 | .750 | 1 | 2 | 3 | 5.2 | 3 | 2 | 1 | 1 | 0 | 21 | 7.8 |
| Boston College | 01/04/2025 | | 24:46 | 4-5 | .800 | 3-4 | .750 | 0-0 | .000 | 1 | 4 | 5 | 5.1 | 1 | 0 | 0 | 0 | 0 | 11 | 8.0 |
| at Syracuse | 01/07/2025 | | 20:10 | 1-4 | .250 | 0-1 | .000 | 0-2 | .000 | 3 | 2 | 5 | 5.1 | 3 | 0 | 2 | 0 | 0 | 2 | 7.6 |
| at SMU | 01/11/2025 | | 33:27 | 5-10 | .500 | 2-4 | .500 | 1-4 | .250 | 3 | 8 | 11 | 5.5 | 0 | 1 | 1 | 1 | 2 | 13 | 7.9 |
| Clemson | 01/14/2025 | * | 34:33 | 3-12 | .250 | 1-5 | .200 | 2-2 | 1.000 | 2 | 5 | 7 | 5.6 | 5 | 0 | 1 | 0 | 0 | 9 | 8.0 |
| at Florida St. | 01/18/2025 | | 32:42 | 4-10 | .400 | 1-5 | .200 | 11-12 | .917 | 3 | 3 | 6 | 5.6 | 4 | 2 | 2 | 0 | 1 | 20 | 8.7 |
| Virginia Tech | 01/22/2025 | * | 40:00 | 7-11 | .636 | 3-4 | .750 | 6-9 | .667 | 3 | 3 | 6 | 5.6 | 0 | 1 | 0 | 0 | 2 | 23 | 9.4 |
| at Notre Dame | 01/28/2025 | | 34:07 | 6-11 | .545 | 3-7 | .429 | 3-4 | .750 | 1 | 2 | 3 | 5.5 | 1 | 0 | 5 | 1 | 1 | 18 | 9.9 |
| Totals | | 2 | 480:12 | 62-138 | .449 | 22-61 | .361 | 51-75 | .680 | 35 | 75 | 110 | 5.5 | 30 | 15 | 21 | 9 | 13 | 197 | 9.9 |

Player Averages

| Games Played | Minutes/ game | Points/ game | FG Pct | 3FG Pct | FT Pct | Rebounds/ game | Assists/ game | Turnovers/ game | Assist/Turnover ratio | Steals/ game | Blocks/ game |
|-----------------|------------------|-----------------|--------|------------|--------|-------------------|------------------|--------------------|-----------------------|-----------------|-----------------|
| 20 | 24.0 | 9.9 | 44.9 | 36.1 | 68.0 | 5.5 | 0.8 | 1.1 | 0.7 | 0.7 | 0.5 |

#33 SAN MIGUEL, Marcos

| | | | | To | tal | 3-Point | ers | Free t | hrows | Rel | bounds | | | | | |
|-------------|------------|----|-------|--------|-------|----------|------|--------|-------|--------|-----------|------|------|-------|------|--------|
| Opponent | Date | GS | MIN | FG-FG/ | A PCT | 3FG-3FGA | PCT | FT-FTA | PCT | OFF DE | F TOT AVG | PF A | TO I | 3LK S | TL P | TS AVG |
| Alabama A&M | 12/28/2024 | | 03:26 | 2-5 | .400 | 0-0 | .000 | 0-0 | .000 | 0 | 0.0 | 0 0 | 1 | 0 | 0 | 4 4.0 |
| Totals | | 0 | 03:26 | 2-5 | .400 | 0-0 | .000 | 0-0 | .000 | 0 | 0 0 0.0 | 0 0 | 1 | 0 | 0 | 4 4.0 |

| | Games | Minutes/ | Points/ | FG Pct | 3FG | FT | Rebounds/ | Assists/ | Turnovers/ | Assist/Turnover | Steals/ | Blocks/ |
|---|--------|----------|---------|--------|-----|-----|-----------|----------|------------|-----------------|---------|---------|
| ı | Played | game | game | 10 100 | Pct | Pct | game | game | game | ratio | game | game |
| | 1 | 3.4 | 4.0 | 40.0 | 0.0 | 0.0 | 0.0 | 0.0 | 1.0 | 0.0 | 0.0 | 0.0 |



#35 NICHOLS, Emmer

| | | | | Tota | al | 3-Point | ers | Free th | rows | F | Rebo | unds | | | | | |
|-------------|------------|----|-------|--------|------|----------|------|---------|------|-----|------|---------|------|------|-----|-----|---------|
| Opponent | Date | GS | MIN | FG-FGA | PCT | 3FG-3FGA | PCT | FT-FTA | PCT | OFF | DEF | TOT AVG | PF . | А ТО | BLK | STL | PTS AVG |
| Cincinnati | 11/23/2024 | | 00:53 | 0-0 | .000 | 0-0 | .000 | 0-0 | .000 | 0 | 0 | 0.0 | 0 | 0 0 | 0 | 0 | 0.0 |
| Alabama A&M | 12/28/2024 | | 03:26 | 1-2 | .500 | 0-0 | .000 | 0-0 | .000 | 1 | 1 | 2 1.0 | 0 | 0 1 | 1 | 0 | 2 1.0 |
| Totals | | 0 | 04:19 | 1-2 | .500 | 0-0 | .000 | 0-0 | .000 | 1 | 1 | 2 1.0 | 0 | 0 1 | 1 | 0 | 2 1.0 |

Player Averages

| Games Played | Minutes/ game | Points/ game | FG Pct | 3FG Pct | FT Pct | Rebounds/ game | Assists/ game | Turnovers/ game | Assist/Turnover ratio | Steals/ game | Blocks/ game |
|-----------------|------------------|-----------------|--------|------------|-----------|-------------------|------------------|--------------------|-----------------------|-----------------|-----------------|
| 2 | 2.2 | 1.0 | 50.0 | 0.0 | 0.0 | 1.0 | 0.0 | 0.5 | 0.0 | 0.0 | 0.5 |

#45 ONWUCHEKWA, Doryan

| | | | | Tota | al | 3-Point | ers | Free th | rows | | Rebo | unds | 5 | | | | | | |
|-------------------|------------|----|--------|--------|------|----------|------|---------|------|-----|------|------|-----|------|----|-----|-----|-----|-----|
| Opponent | Date | GS | MIN | FG-FGA | PCT | 3FG-3FGA | PCT | FT-FTA | PCT | OFF | DEF | тот | AVG | PF A | то | BLK | STL | PTS | AVG |
| West Ga. | 11/06/2024 | | 11:01 | 2-5 | .400 | 0-2 | .000 | 0-0 | .000 | 3 | 4 | 7 | 7.0 | 3 0 | 0 | 0 | 0 | 4 | 4.0 |
| North Florida | 11/10/2024 | | 06:30 | 2-5 | .400 | 0-0 | .000 | 0-0 | .000 | 1 | 0 | 1 | 4.0 | 0 0 | 0 | 0 | 0 | 4 | 4.0 |
| Texas Southern | 11/12/2024 | * | 27:03 | 0-2 | .000 | 0-2 | .000 | 0-3 | .000 | 2 | 7 | 9 | 5.7 | 4 1 | 0 | 2 | 0 | 0 | 2.7 |
| Georgia | 11/15/2024 | * | 24:54 | 3-5 | .600 | 1-2 | .500 | 0-3 | .000 | 4 | 7 | 11 | 7.0 | 3 2 | 2 | 0 | 1 | 7 | 3.8 |
| Cincinnati | 11/23/2024 | * | 20:34 | 3-7 | .429 | 0-2 | .000 | 0-0 | .000 | 2 | 2 | 4 | 6.4 | 5 1 | 0 | 0 | 1 | 6 | 4.2 |
| Charleston So. | 11/27/2024 | * | 21:27 | 2-8 | .250 | 1-3 | .333 | 1-2 | .500 | 1 | 1 | 2 | 5.7 | 5 2 | 0 | 0 | 0 | 6 | 4.5 |
| Central Ark. | 11/30/2024 | * | 19:20 | 2-4 | .500 | 0-1 | .000 | 0-0 | .000 | 2 | 4 | 6 | 5.7 | 1 1 | 1 | 0 | 0 | 4 | 4.4 |
| at Oklahoma | 12/03/2024 | * | 24:21 | 0-3 | .000 | 0-3 | .000 | 1-2 | .500 | 2 | 3 | 5 | 5.6 | 4 0 | 1 | 3 | 2 | 1 | 4.0 |
| at North Carolina | 12/07/2024 | * | 18:43 | 1-5 | .200 | 1-2 | .500 | 0-0 | .000 | 1 | 3 | 4 | 5.4 | 4 1 | 0 | 1 | 0 | 3 | 3.9 |
| vs Northwestern | 12/15/2024 | * | 07:53 | 0-1 | .000 | 0-1 | .000 | 0-0 | .000 | 0 | 0 | 0 | 4.9 | 3 0 | 0 | 0 | 0 | 0 | 3.5 |
| Totals | | 8 | 181:46 | 15-45 | .333 | 3-18 | .167 | 2-10 | .200 | 18 | 31 | 49 | 4.9 | 32 8 | 4 | 6 | 4 | 35 | 3.5 |

| Games Played | Minutes/ game | Points/ game | FG Pct | 3FG Pct | FT Pct | Rebounds/ game | Assists/ game | Turnovers/ game | Assist/Turnover ratio | Steals/ game | Blocks/ game |
|-----------------|------------------|-----------------|--------|------------|--------|-------------------|------------------|--------------------|-----------------------|-----------------|-----------------|
| 10 | 18.2 | 3.5 | 33.3 | 16.7 | 20.0 | 4.9 | 0.8 | 0.4 | 2.0 | 0.4 | 0.6 |



2024-25 TEAM HIGHS & LOWS

| Georgia Tech - Game Highs | | | |
|---------------------------|------|---------|-----------------------------|
| POINTS | 93 | | North Florida (11/10/2024) |
| | 92 | | Alabama A&M (12/28/2024) |
| | 91 | | UMBC (12/18/2024) |
| | 91 | | Charleston So. (11/27/2024) |
| | 87 | | Central Ark. (11/30/2024) |
| FIELD GOALS MADE | 38 | | Charleston So. (11/27/2024) |
| | 37 | | North Florida (11/10/2024) |
| FIELD GOAL ATTEMPTS | 79 | | North Florida (11/10/2024) |
| | 72 | | Charleston So. (11/27/2024) |
| FIELD GOAL PERCENTAGE | .585 | (31-53) | Boston College (01/04/2025) |
| | .566 | (30-53) | Notre Dame (12/31/2024) |
| 3 PT FG MADE | 13 | | Central Ark. (11/30/2024) |
| | 13 | | North Florida (11/10/2024) |
| 3 PT FG ATTEMPTS | 36 | | Texas Southern (11/12/2024) |
| | 32 | | Central Ark. (11/30/2024) |
| 3 PT FG PERCENTAGE | .500 | (8-16) | UMBC (12/18/2024) |
| | .476 | (10-21) | Alabama A&M (12/28/2024) |
| FREE THROWS MADE | 26 | | Texas Southern (11/12/2024) |
| | 19 | | UMBC (12/18/2024) |
| FREE THROW ATTEMPTS | 34 | | Texas Southern (11/12/2024) |
| | 29 | | UMBC (12/18/2024) |
| FREE THROW PERCENTAGE | .818 | (9-11) | at Notre Dame (01/28/2025) |
| | .800 | (16-20) | Central Ark. (11/30/2024) |
| | .800 | (8-10) | Duke (12/21/2024) |
| REBOUNDS | 49 | | Texas Southern (11/12/2024) |
| | 49 | | West Ga. (11/06/2024) |
| ASSISTS | 27 | | Alabama A&M (12/28/2024) |
| | 24 | | UMBC (12/18/2024) |
| STEALS | 13 | | Alabama A&M (12/28/2024) |
| | 12 | | at Syracuse (01/07/2025) |
| BLOCKED SHOTS | 8 | | Alabama A&M (12/28/2024) |
| | 6 | | at Notre Dame (01/28/2025) |
| | 6 | | West Ga. (11/06/2024) |
| TURNOVERS | 22 | | at SMU (01/11/2025) |
| | 19 | | Alabama A&M (12/28/2024) |
| FOULS | 28 | | Georgia (11/15/2024) |
| | 26 | | Charleston So. (11/27/2024) |

| POINTS | 105 | | North Florida (11/10/2024) |
|-----------------------|------|---------|--------------------------------|
| | 93 | | at SMU (01/11/2025) |
| | 91 | | at Florida St. (01/18/2025) |
| | 82 | | Duke (12/21/2024) |
| | 82 | | UMBC (12/18/2024) |
| FIELD GOALS MADE | 37 | | North Florida (11/10/2024) |
| | 35 | | at Florida St. (01/18/2025) |
| | 35 | | at SMU (01/11/2025) |
| FIELD GOAL ATTEMPTS | 72 | | Alabama A&M (12/28/2024) |
| | 70 | | at SMU (01/11/2025) |
| FIELD GOAL PERCENTAGE | .564 | (31-55) | Duke (12/21/2024) |
| | .536 | (37-69) | North Florida (11/10/2024) |
| 3 PT FG MADE | 14 | | at SMU (01/11/2025) |
| | 14 | | Central Ark. (11/30/2024) |
| 3 PT FG ATTEMPTS | 33 | | Alabama A&M (12/28/2024) |
| | 32 | | Central Ark. (11/30/2024) |
| 3 PT FG PERCENTAGE | .500 | (14-28) | at SMU (01/11/2025) |
| | .438 | (14-32) | Central Ark. (11/30/2024) |
| FREE THROWS MADE | 26 | | at Oklahoma (12/03/2024) |
| | 25 | | Charleston So. (11/27/2024) |
| FREE THROW ATTEMPTS | 35 | | Charleston So. (11/27/2024) |
| | 31 | | Georgia (11/15/2024) |
| FREE THROW PERCENTAGE | .900 | (9-10) | Virginia Tech (01/22/2025) |
| | .867 | (26-30) | at Oklahoma (12/03/2024) |
| REBOUNDS | 48 | | at Syracuse (01/07/2025) |
| | 48 | | at North Carolina (12/07/2024) |
| ASSISTS | 25 | | at SMU (01/11/2025) |
| | 20 | | Duke (12/21/2024) |
| STEALS | 15 | | at SMU (01/11/2025) |
| | 11 | | Alabama A&M (12/28/2024) |
| | 11 | | at North Carolina (12/07/2024) |
| BLOCKED SHOTS | 6 | | at Syracuse (01/07/2025) |
| | 6 | | West Ga. (11/06/2024) |
| TURNOVERS | 19 | | Alabama A&M (12/28/2024) |
| | 18 | | at Syracuse (01/07/2025) |
| | 18 | | at North Carolina (12/07/2024) |
| FOULS | 24 | | Georgia (11/15/2024) |
| | 24 | | Texas Southern (11/12/2024) |

| Georgia Tech - Game Lows | | | |
|--------------------------|----------|---------|--|
| POINTS | 55 | | at Syracuse (01/07/2025) |
| | 56 | | Duke (12/21/2024) |
| | 58 | | Cincinnati (11/23/2024) |
| | 59 | | Clemson (01/14/2025) |
| | 60 | | vs Northwestern (N) (12/15/2024) |
| FIELD GOALS MADE | 19 | | Clemson (01/14/2025) |
| | 20 | | at North Carolina (12/07/2024) |
| FIELD GOAL ATTEMPTS | 51 | | Virginia Tech (01/22/2025) |
| | 53 | | Boston College (01/04/2025) |
| | 53 | | Notre Dame (12/31/2024) |
| | 53 | | at Oklahoma (12/03/2024) |
| FIELD GOAL PERCENTAGE | .313 | | |
| | .352 | (19-54) | |
| 3 PT FG MADE | 3 | | Charleston So. (11/27/2024) |
| | 4 | | at Syracuse (01/07/2025) |
| 3 PT FG ATTEMPTS | 11 | | Charleston So. (11/27/2024) |
| | 16 | | at Notre Dame (01/28/2025) |
| | 16 | | UMBC (12/18/2024) |
| 3 PT FG PERCENTAGE | .190 | (4-21) | at Syracuse (01/07/2025) |
| | .250 | (5-20) | Cincinnati (11/23/2024) |
| FREE THROWS MADE | 3 6 | | at Syracuse (01/07/2025) |
| | | | North Florida (11/10/2024) |
| FREE THROW ATTEMPTS | 10 11 | | Duke (12/21/2024) |
| | 11 | | at Notre Dame (01/28/2025) at Syracuse (01/07/2025) |
| FREE THROW PERCENTAGE | .273 | (3-11) | at Syracuse (01/07/2025) |
| FREE THROW PERCENTAGE | .500 | (6-12) | North Florida (11/10/2024) |
| REBOUNDS | 25 | (0-12) | Duke (12/21/2024) |
| REDOUNDS | 29 | | at Notre Dame (01/28/2025) |
| | 29 | | Virginia Tech (01/22/2025) |
| | 29 | | Cincinnati (11/23/2024) |
| ASSISTS | 8 | | at Syracuse (01/07/2025) |
| | 8 | | Cincinnati (11/23/2024) |
| STEALS | 1 | | vs Northwestern (N) (12/15/2024) |
| | 2 | | at SMU (01/11/2025) |
| BLOCKED SHOTS | 1 | | at Florida St. (01/18/2025) |
| | 1 | | Central Ark. (11/30/2024) |
| | 1 | | Charleston So. (11/27/2024) |
| | 1 | | Cincinnati (11/23/2024) |
| TURNOVERS | 5 | | Central Ark. (11/30/2024) |
| | 7 | | Charleston So. (11/27/2024) |
| FOULS | 6 | | Virginia Tech (01/22/2025) |
| | 13 | | at Syracuse (01/07/2025) |
| | | | |

| POINTS | 49 | | Alabama A&M (12/28/2024) |
|-----------------------|------|---------|----------------------------------|
| | 62 | | at Syracuse (01/07/2025) |
| | 62 | | Texas Southern (11/12/2024) |
| | 62 | | West Ga. (11/06/2024) |
| | 64 | | Virginia Tech (01/22/2025) |
| | 64 | | Boston College (01/04/2025) |
| FIELD GOALS MADE | 15 | | Alabama A&M (12/28/2024) |
| | 17 | | Charleston So. (11/27/2024) |
| FIELD GOAL ATTEMPTS | 52 | | Clemson (01/14/2025) |
| | 52 | | at Oklahoma (12/03/2024) |
| FIELD GOAL PERCENTAGE | .208 | | Alabama A&M (12/28/2024) |
| | .304 | (17-56) | |
| 3 PT FG MADE | 3 | | Georgia (11/15/2024) |
| | 4 | | at Syracuse (01/07/2025) |
| 3 PT FG ATTEMPTS | 14 | | Texas Southern (11/12/2024) |
| | 15 | | Boston College (01/04/2025) |
| | 15 | | West Ga. (11/06/2024) |
| 3 PT FG PERCENTAGE | .167 | | Georgia (11/15/2024) |
| | .200 | (4-20) | at Syracuse (01/07/2025) |
| FREE THROWS MADE | 6 | | at Syracuse (01/07/2025) |
| | 8 | | Cincinnati (11/23/2024) |
| FREE THROW ATTEMPTS | 9 | | at Syracuse (01/07/2025) |
| | 10 | | Virginia Tech (01/22/2025) |
| FREE THROW PERCENTAGE | | | Texas Southern (11/12/2024) |
| | .556 | (10-18) | West Ga. (11/06/2024) |
| REBOUNDS | 25 | | West Ga. (11/06/2024) |
| | 26 | | UMBC (12/18/2024) |
| ASSISTS | 7 | | at Oklahoma (12/03/2024) |
| | 10 | | at Notre Dame (01/28/2025) |
| | 10 | | at North Carolina (12/07/2024) |
| | 10 | | Georgia (11/15/2024) |
| | 10 | | West Ga. (11/06/2024) |
| STEALS | 3 | | Boston College (01/04/2025) |
| | 3 | | Notre Dame (12/31/2024) |
| | 3 | | Central Ark. (11/30/2024) |
| | 3 | | North Florida (11/10/2024) |
| BLOCKED SHOTS | 0 | | at Notre Dame (01/28/2025) |
| | 0 | | Virginia Tech (01/22/2025) |
| | 0 | | UMBC (12/18/2024) |
| TURNOVERS | 6 | | vs Northwestern (N) (12/15/2024) |
| | 7 | | at Oklahoma (12/03/2024) |
| FOULS | 12 | | at Syracuse (01/07/2025) |
| | 13 | | at Notre Dame (01/28/2025) |
| | 13 | | Duke (12/21/2024) |
| | 13 | | Central Ark. (11/30/2024) |

2024-25 INDIVIDUAL HIGHS

| Georgia Tech - Individual Game Highs | | | |
|--------------------------------------|----------|--------|--|
| POINTS | 25 | | Lance Terry vs Central Ark. (11/30/2024) |
| | 23 | | Duncan Powell vs Virginia Tech (01/22/2025) |
| | 23 | | Lance Terry at Florida St. (01/18/2025) |
| | 22 | | Lance Terry vs Alabama A&M (12/28/2024) |
| | 22 | | Lance Terry at North Carolina (12/07/2024) |
| FIELD GOALS MADE | 9 | | Naithan George at Notre Dame (01/28/2025) |
| | 9 | | Lance Terry at Florida St. (01/18/2025) |
| | 9 | | Baye Ndongo vs North Florida (11/10/2024) |
| FIELD GOAL ATTEMPTS | 19 | | Lance Terry at North Carolina (12/07/2024) |
| | 18 | | Baye Ndongo vs North Florida (11/10/2024) |
| FIELD GOAL PERCENTAGE (min 5 made) | .833 | (5-6) | Lance Terry vs Notre Dame (12/31/2024) |
| | .818 | (9-11) | Naithan George at Notre Dame (01/28/2025) |
| 3 PT FG MADE | 5 | | Javian McCollum at SMU (01/11/2025) |
| | 5 | | Lance Terry vs Alabama A&M (12/28/2024) |
| | 5 | | Lance Terry at North Carolina (12/07/2024) |
| | 5 | | Lance Terry vs Central Ark. (11/30/2024) |
| 3 PT FG ATTEMPTS | 13 | | Lance Terry at North Carolina (12/07/2024) |
| | 11 | | Javian McCollum at Florida St. (01/18/2025) |
| | 11 | | Kowacie Reeves Jr. vs Texas Southern (11/12/2024) |
| 3 PT FG PERCENTAGE (min 2 made) | 1.000 | (2-2) | Luke O'Brien vs UMBC (12/18/2024) |
| | 1.000 | (2-2) | Duncan Powell vs Northwestern (N) (12/15/2024) |
| FREE THROWS MADE | 11 | | Duncan Powell at Florida St. (01/18/2025) |
| | 8 | | Baye Ndongo vs Texas Southern (11/12/2024) |
| FREE THROW ATTEMPTS | 12 | | Duncan Powell at Florida St. (01/18/2025) |
| | 10 10 | | Baye Ndongo at North Carolina (12/07/2024) |
| FREE THROW PERCENTAGE (min 3 made) | 1.000 | (6-6) | Baye Ndongo vs Texas Southern (11/12/2024) Javian McCollum vs Boston College (01/04/2025) |
| PREE THROW PERCENTAGE (min 3 made) | 1.000 | (6-6) | Naithan George vs UMBC (12/18/2024) |
| | 1.000 | (6-6) | Bave Ndongo vs Georgia (11/15/2024) |
| | 1.000 | (5-5) | lavian McCollum vs Notre Dame (12/31/2024) |
| | 1.000 | (5-5) | lavian McCollum vs Alabama A&M (12/28/2024) |
| | 1.000 | (4-4) | Javian McCollum vs Clemson (01/14/2025) |
| | 1.000 | (4-4) | Jaeden Mustaf vs Alabama A&M (12/28/2024) |
| | 1.000 | (4-4) | Luke O'Brien vs Northwestern (N) (12/15/2024) |
| | 1.000 | (4-4) | laeden Mustaf vs Northwestern (N) (12/15/2024) |
| | 1.000 | (4-4) | Lance Terry vs Central Ark. (11/30/2024) |
| | 1.000 | (4-4) | Jaeden Mustaf vs Charleston So. (11/27/2024) |
| | 1.000 | (4-4) | Lance Terry vs Georgia (11/15/2024) |
| REBOUNDS | 12 | | Baye Ndongo at Florida St. (01/18/2025) |
| | 12 | | Baye Ndongo vs Clemson (01/14/2025) |
| | 12 | | Baye Ndongo at North Carolina (12/07/2024) |
| | 12 | | Duncan Powell at Oklahoma (12/03/2024) |
| ASSISTS | 11 | | Naithan George vs Central Ark. (11/30/2024) |
| | 10 | | Naithan George at SMU (01/11/2025) |
| | 10 | | Naithan George vs Boston College (01/04/2025) |
| STEALS | 5 | | Baye Ndongo vs Virginia Tech (01/22/2025) |
| | 5 | | Jaeden Mustaf vs Alabama A&M (12/28/2024) |
| | 5 | | Lance Terry vs Charleston So. (11/27/2024) |
| BLOCKED SHOTS | 4 | | Ibrahim Souare vs Boston College (01/04/2025) |
| | 3 | | Ibrahim Souare at Notre Dame (01/28/2025) |
| | 3 | | Doryan Onwuchekwa at Oklahoma (12/03/2024) |
| | 3 | | Kowacie Reeves Jr. vs West Ga. (11/06/2024) |
| TURNOVERS | 3 | | Baye Ndongo vs West Ga. (11/06/2024) |
| TURNOVERS | 7 | | Naithan George at SMU (01/11/2025) |
| | 6 | | Baye Ndongo vs Alabama A&M (12/28/2024) |

| Georgia Tech - Individual G | ame Highs | |
|-----------------------------|-----------|--|
| FOULS | 5 | Baye Ndongo at Notre Dame (01/28/2025) |
| | 5 | Baye Ndongo at Florida St. (01/18/2025) |
| | 5 | Duncan Powell vs Clemson (01/14/2025) |
| | 5 | Jaeden Mustaf at SMU (01/11/2025) |
| | 5 | Baye Ndongo vs Notre Dame (12/31/2024) |
| | 5 | Baye Ndongo at Oklahoma (12/03/2024) |
| | 5 | Doryan Onwuchekwa vs Charleston So. (11/27/2024) |
| | 5 | Doryan Onwuchekwa vs Cincinnati (11/23/2024) |
| | 5 | Luke O'Brien vs Georgia (11/15/2024) |
| | 5 | Javian McCollum vs Georgia (11/15/2024) |

| POINTS | 27 | | Tae Davis vs Notre Dame (12/31/2024) |
|------------------------------------|-------|-------|---|
| | 26 | | Markus Burton at Notre Dame (01/28/2025) |
| | 22 | | Josh Harris vs North Florida (11/10/2024) |
| | 21 | | laeden Zackery vs Clemson (01/14/2025) |
| | 21 | | Chuck Harris at SMU (01/11/2025) |
| | 21 | | Starling at Syracuse (01/07/2025) |
| | 21 | | Bryce Johnson vs UMBC (12/18/2024) |
| FIELD GOALS MADE | 9 | | Markus Burton at Notre Dame (01/28/2025) |
| | 9 | | Starling at Syracuse (01/07/2025) |
| | 9 | | Tae Davis vs Notre Dame (12/31/2024) |
| FIELD GOAL ATTEMPTS | 18 | | Brooks Barnhizer vs Northwestern (N) (12/15/2024) |
| | 17 | | Markus Burton at Notre Dame (01/28/2025) |
| | 17 | | Taje' Kelly vs Charleston So. (11/27/2024) |
| FIELD GOAL PERCENTAGE (min 5 made) | 1.000 | (5-5) | Khaman Maluach vs Duke (12/21/2024) |
| | .833 | (5-6) | Seth Trimble at North Carolina (12/07/2024) |
| PT FG MADE | 5 | | Louie Iordan vs UMBC (12/18/2024) |
| | 5 | | Layne Taylor vs Central Ark. (11/30/2024) |
| PT FG ATTEMPTS | 13 | | Layne Taylor vs Central Ark. (11/30/2024) |
| | 10 | | Louie Jordan vs UMBC (12/18/2024) |
| PT FG PERCENTAGE (min 2 made) | 1.000 | (3-3) | Yohan Traore at SMU (01/11/2025) |
| | 1.000 | (2-2) | Rodney Brown Jr. vs Virginia Tech (01/22/2025) |
| | 1.000 | (2-2) | B.J. Edwards at SMU (01/11/2025) |
| | 1.000 | (2-2) | Tyler Betsey vs Cincinnati (11/23/2024) |
| REE THROWS MADE | 10 | | Jeremiah Fears at Oklahoma (12/03/2024) |
| | 9 | | Tae Davis vs Notre Dame (12/31/2024) |
| | 9 | | Jalon Moore at Oklahoma (12/03/2024) |
| REE THROW ATTEMPTS | 12 | | Taje' Kelly vs Charleston So. (11/27/2024) |
| | 11 | | Jeremiah Fears at Oklahoma (12/03/2024) |
| REE THROW PERCENTAGE (min 3 made) | 1.000 | (6-6) | Chase Hunter vs Clemson (01/14/2025) |
| | 1.000 | (5-5) | Layne Taylor vs Central Ark. (11/30/2024) |
| | 1.000 | (5-5) | Silas Demary Jr. vs Georgia (11/15/2024) |
| | 1.000 | (4-4) | Markus Burton at Notre Dame (01/28/2025) |
| | 1.000 | (4-4) | Mylyjael Poteat vs Virginia Tech (01/22/2025) |
| | 1.000 | (4-4) | Jaeden Zackery vs Clemson (01/14/2025) |
| | 1.000 | (4-4) | Jalen Leach vs Northwestern (N) (12/15/2024) |
| | 1.000 | (4-4) | Ian Jackson at North Carolina (12/07/2024) |
| | 1.000 | (4-4) | Aziz Bandaogo vs Cincinnati (11/23/2024) |
| REBOUNDS | 12 | | Eddie Lampkin at Syracuse (01/07/2025) |
| | 11 | | Malique Ewin at Florida St. (01/18/2025) |
| | 11 | | Jalon Moore at Oklahoma (12/03/2024) |
| | 11 | | Dillon Mitchell vs Cincinnati (11/23/2024) |
| | 11 | | Jasai Miles vs North Florida (11/10/2024) |
| ASSISTS | 9 | | Boopie Miller at SMU (01/11/2025) |
| | 7 | | Matt Allocco vs Notre Dame (12/31/2024) |
| | 7 | | Jizzle James vs Cincinnati (11/23/2024) |
| STEALS | 6 | | B.J. Edwards at SMU (01/11/2025) |
| | 4 | | Ian Schieffelin vs Clemson (01/14/2025) |
| | 4 | | Seth Trimble at North Carolina (12/07/2024) |
| BLOCKED SHOTS | 3 | | Brooks Barnhizer vs Northwestern (N) (12/15/2024) |
| | 3 | | RJ Godfrey vs Georgia (11/15/2024) |
| | 3 | | Michael Griffin vs West Ga. (11/06/2024) |
| TURNOVERS | 7 | | Elliot Cadeau at North Carolina (12/07/2024) |
| | 5 | | Brandon Rechsteiner vs Virginia Tech (01/22/2025) |
| | 5 | | Daylen Berry vs Charleston So. (11/27/2024) |

| Opponent - Individual Game I | Highs | |
|------------------------------|-------|--|
| FOULS | 5 | Ven-Allen Lubin at North Carolina (12/07/2024) |
| | 5 | Taje' Kelly vs Charleston So. (11/27/2024) |
| | 5 | Arrinten Page vs Cincinnati (11/23/2024) |
| | 5 | Duane Posey vs Texas Southern (11/12/2024) |
| | 5 | Jacai Miles vs North Florida (11/10/2024) |



GEORGE, Naithan

| | | | | Field Go | oals | 3-Poir | nt | F-Thro | ws | | Rebo | unds | | | | | | | Sco | ring |
|---------|--------|-------|-----------|----------|------|----------|------|--------|------|-----|------|------|-----|-------|-----|-----|-----|-----|-----|------|
| SEASON | TEAM | GP-GS | MIN/AVG | FG-FGA | FG% | 3FG-3FGA | 3FG% | FT-FTA | FT% | OFF | DEF | TOT | AVG | PF-FO | Α | то | BLK | STL | PTS | AVG |
| 2023-24 | GaTech | 29-28 | 863/29.8 | 102-242 | .421 | 32-102 | .314 | 49-71 | .690 | 12 | 57 | 69 | 2.4 | 47-0 | 135 | 60 | 3 | 10 | 285 | 9.8 |
| 2024-25 | GaTech | 21-21 | 697/33.2 | 84-213 | .394 | 31-100 | .310 | 29-37 | .784 | 7 | 72 | 79 | 3.8 | 35-0 | 130 | 51 | 10 | 20 | 228 | 10.9 |
| TO | ΓAL | 50-49 | 1560/31.2 | 186-455 | .409 | 63-202 | .312 | 78-108 | .722 | 19 | 129 | 148 | 3.0 | 82-0 | 265 | 111 | 13 | 30 | 513 | 10.3 |

Single Game Highs

| Statistic | Value | |
|--------------|-------|---|
| Points | 24 | vs Notre Dame 03/12/24 |
| Rebounds | 8 | at North Carolina 12/07/24 |
| Assists | 11 | vs Notre Dame 01/09/24, vs Central Ark. 11/30/24 |
| Steals | 3 | vs Virginia Tech 01/22/25, at Notre Dame 01/28/25 |
| Blocks | 2 | at Notre Dame 01/28/25, at Syracuse 01/07/25 |
| FG Made | 9 | at Notre Dame 01/28/25 |
| FG Attempts | 15 | vs Central Ark. 11/30/24, at Syracuse 01/07/25 |
| 3FG Made | 5 | vs Notre Dame 03/12/24 |
| 3FG Attempts | 10 | vs Central Ark. 11/30/24 |
| FT Made | 8 | vs North Carolina 01/30/24 |
| FT Attempts | 10 | vs North Carolina 01/30/24 |

MCCOLLUM, Javian

| | | | | Field G | Field Goals | | 3-Point | | ws | | Rebo | unds | | | | | | | Sco | ring |
|----------|----------|-------|-----------|---------|-------------|----------|---------|---------|------|-----|------|------|-----|-------|-----|-----|-----|-----|------|------|
| SEASON | TEAM | GP-GS | MIN/AVG | FG-FGA | FG% | 3FG-3FGA | 3FG% | FT-FTA | FT% | OFF | DEF | TOT | AVG | PF-FO | Α | то | BLK | STL | PTS | AVG |
| 2021-22 | Siena | 24-2 | 436/18.2 | 53-110 | .482 | 23-54 | .426 | 32-38 | .842 | 2 | 19 | 21 | 0.9 | 31-0 | 43 | 29 | 2 | 9 | 161 | 6.7 |
| 2022-23 | Siena | 27-25 | 832/30.8 | 136-316 | .430 | 52-146 | .356 | 105-118 | .890 | 11 | 47 | 58 | 2.1 | 49-0 | 106 | 84 | 8 | 30 | 429 | 15.9 |
| 2023-24 | OK | 30-30 | 932/31.1 | 132-327 | .404 | 54-172 | .314 | 82-87 | .943 | 4 | 73 | 77 | 2.6 | 45-1 | 101 | 61 | 2 | 25 | 400 | 13.3 |
| 2024-25 | GaTech | 17-9 | 482/28.3 | 71-164 | .433 | 30-85 | .353 | 45-51 | .882 | 3 | 42 | 45 | 2.6 | 25-1 | 61 | 31 | 2 | 21 | 217 | 12.8 |
| TOTAL FO | R GaTech | 17-9 | 482/28.3 | 71-164 | .433 | 30-85 | .353 | 45-51 | .882 | 3 | 42 | 45 | 2.6 | 25-1 | 61 | 31 | 2 | 21 | 217 | 12.8 |
| тот | AL | 98-66 | 2682/27.4 | 392-917 | .427 | 159-457 | .348 | 264-294 | .898 | 20 | 181 | 201 | 2.1 | 150-2 | 311 | 205 | 14 | 85 | 1207 | 12.3 |

| Statistic | Value | |
|--------------|-------|--|
| Points | 30 | vs Manhattan 03/02/23 |
| Rebounds | 7 | vs Providence 12/05/23 |
| Assists | 9 | vs Niagara 03/09/23 |
| Steals | 4 | vs West Ga. 11/06/24 |
| Blocks | 2 | vs Seton Hall 11/27/22 |
| FG Made | 10 | vs Manhattan 03/02/23 |
| FG Attempts | 22 | vs Niagara 03/09/23 |
| 3FG Made | 5 | 4 times |
| 3FG Attempts | 11 | vs Niagara 03/09/23, at Florida St. 01/18/25 |
| FT Made | 10 | at Mount St. Mary's 02/10/23 |
| FT Attempts | 12 | at Niagara 01/13/23 |



MUSTAF, Jaeden

| | | | | Field Goals 3-Point | | | ows | R | ebound | s | | | Scoring | | | | |
|----------------|---------------|----------|------|---------------------|------|--------|------|-------|---------|-----|-------|----|---------|-----|-----|-----|-----|
| SEASON TEAM | GP-GS MIN/AVG | FG-FGA F | FG% | 3FG-3FGA | 3FG% | FT-FTA | FT% | OFF [| DEF TOT | AVG | PF-FO | Α | то | BLK | STL | PTS | AVG |
| 2024-25 GaTech | 16-7 381/23.8 | 50-121 | .413 | 7-18 | .389 | 38-54 | .704 | 16 | 37 53 | 3.3 | 42-1 | 27 | 24 | 1 | 15 | 145 | 9.1 |
| TOTAL | 16-7 381/23.8 | 50-121 . | 413 | 7-18 | .389 | 38-54 | .704 | 16 | 37 53 | 3.3 | 42-1 | 27 | 24 | 1 | 15 | 145 | 9.1 |

Single Game Highs

| Statistic | Value | |
|--------------|-------|---|
| Points | 18 | vs Central Ark. 11/30/24 |
| Rebounds | 7 | vs Alabama A&M 12/28/24 |
| Assists | 6 | vs Alabama A&M 12/28/24 |
| Steals | 5 | vs Alabama A&M 12/28/24 |
| Blocks | 1 | at SMU 01/11/25 |
| FG Made | 7 | vs UMBC 12/18/24 |
| FG Attempts | 14 | vs Charleston So. 11/27/24, vs UMBC 12/18/24 |
| 3FG Made | 1 | 7 times |
| 3FG Attempts | 3 | vs Northwestern 12/15/24, vs UMBC 12/18/24, vs Clemson 01/14/25 |
| FT Made | 7 | vs Central Ark. 11/30/24 |
| FT Attempts | 8 | vs Central Ark. 11/30/24, at Oklahoma 12/03/24 |

MUTOMBO, Ryan

| | | | | Field G | oals | oals 3-Point | | nt F-Throws | | | Rebo | ounds | 5 | | | | | | Sco | ring |
|----------|----------|-------|----------|---------|------|--------------|------|-------------|------|-----|------|-------|-----|-------|---|----|-----|-----|-----|------|
| SEASON | TEAM | GP-GS | MIN/AVG | FG-FGA | FG% | 3FG-3FGA | 3FG% | FT-FTA | FT% | OFF | DEF | TOT | AVG | PF-FO | Α | то | BLK | STL | PTS | AVG |
| 2021-22 | GTown | 27-1 | 317/11.7 | 56-113 | .496 | 1-4 | .250 | 24-33 | .727 | 43 | 39 | 82 | 3.0 | 36-0 | 3 | 13 | 23 | 6 | 137 | 5.1 |
| 2022-23 | GTown | 12-0 | 64/5.3 | 12-16 | .750 | 0-0 | .000 | 6-8 | .750 | 9 | 14 | 23 | 1.9 | 9-0 | 0 | 3 | 4 | 3 | 30 | 2.5 |
| 2023-24 | GTown | 15-0 | 55/3.7 | 3-8 | .375 | 0-0 | .000 | 5-9 | .556 | 8 | 10 | 18 | 1.2 | 4-0 | 0 | 1 | 1 | 1 | 11 | 0.7 |
| 2024-25 | GaTech | 11-7 | 133/12.1 | 15-33 | .455 | 0-0 | .000 | 2-5 | .400 | 13 | 24 | 37 | 3.4 | 8-0 | 3 | 5 | 8 | 1 | 32 | 2.9 |
| TOTAL FO | R GaTech | 11-7 | 133/12.1 | 15-33 | .455 | 0-0 | .000 | 2-5 | .400 | 13 | 24 | 37 | 3.4 | 8-0 | 3 | 5 | 8 | 1 | 32 | 2.9 |
| ТОТ | TAL | 65-8 | 569/8.8 | 86-170 | .506 | 1-4 | .250 | 37-55 | .673 | 73 | 87 | 160 | 2.5 | 57-0 | 6 | 22 | 36 | 11 | 210 | 3.2 |

| Statistic | Value | |
|--------------|-------|---|
| Statistic | Value | |
| Points | 15 | vs UMBC 12/08/21 |
| Rebounds | 11 | vs UMBC 12/08/21 |
| Assists | 2 | vs Butler 01/13/22 |
| Steals | 2 | vs Creighton 02/12/22, vs Providence 02/26/23 |
| Blocks | 4 | vs UMBC 12/08/21 |
| FG Made | 7 | vs UMBC 12/08/21 |
| FG Attempts | 15 | vs UMBC 12/08/21 |
| 3FG Made | 1 | vs Saint Joseph's 11/26/21 |
| 3FG Attempts | 1 | 4 times |
| FT Made | 5 | at St. John's (NY) 01/16/22 |
| FT Attempts | 5 | at St. John's (NY) 01/16/22 |



NDONGO, Baye

| | | | | Field G | oals 3-Point | | | F-Thro | | Rebo | unds | | | | | Scoring | | | | |
|---------|--------|-------|-----------|---------|--------------|----------|------|---------|------|------|------|-----|-----|-------|----|---------|-----|-----|-----|------|
| SEASON | TEAM | GP-GS | MIN/AVG | FG-FGA | FG% | 3FG-3FGA | 3FG% | FT-FTA | FT% | OFF | DEF | TOT | AVG | PF-FO | Α | то | BLK | STL | PTS | AVG |
| 2023-24 | GaTech | 29-29 | 805/27.8 | 148-265 | .558 | 4-12 | .333 | 59-88 | .670 | 74 | 164 | 238 | 8.2 | 81-5 | 28 | 74 | 32 | 22 | 359 | 12.4 |
| 2024-25 | GaTech | 21-21 | 564/26.9 | 93-179 | .520 | 4-10 | .400 | 53-87 | .609 | 42 | 115 | 157 | 7.5 | 69-4 | 33 | 49 | 14 | 22 | 243 | 11.6 |
| TO | ΓAL | 50-50 | 1369/27.4 | 241-444 | .543 | 8-22 | .364 | 112-175 | .640 | 116 | 279 | 395 | 7.9 | 150-9 | 61 | 123 | 46 | 44 | 602 | 12.0 |

Single Game Highs

| Statistic | Value | |
|--------------|-------|--|
| Points | 22 | at Hawaii 12/22/23, vs Notre Dame 03/12/24 |
| Rebounds | 19 | vs Penn St. 12/16/23 |
| Assists | 4 | 5 times |
| Steals | 5 | vs Virginia Tech 01/22/25 |
| Blocks | 4 | vs Duke 12/02/23 |
| FG Made | 10 | at Hawaii 12/22/23 |
| FG Attempts | 18 | vs North Florida 11/10/24 |
| 3FG Made | 1 | 8 times |
| 3FG Attempts | 2 | 4 times |
| FT Made | 8 | vs Texas Southern 11/12/24 |
| FT Attempts | 10 | vs Texas Southern 11/12/24, at North Carolina 12/07/24 |

NICHOLS, Emmer

| | | | | Field G | ioals | 3-Poii | 3-Point | | | I | Rebo | und | 5 | | | Scoring | | | | |
|---------|--------|-------|---------|---------|-------|----------|---------|--------|------|-----|------|-----|-----|-------|---|---------|-----|-----|-----|-----|
| SEASON | TEAM | GP-GS | MIN/AVG | FG-FGA | FG% | 3FG-3FGA | 3FG% | FT-FTA | FT% | OFF | DEF | тот | AVG | PF-FO | A | το ι | BLK | STL | PTS | AVG |
| 2023-24 | GaTech | 2-0 | 4/2.0 | 0-0 | .000 | 0-0 | .000 | 0-0 | .000 | 1 | 3 | 4 | 2.0 | 0-0 | 0 | 0 | 0 | 0 | 0 | 0.0 |
| 2024-25 | GaTech | 2-0 | 4/2.2 | 1-2 | .500 | 0-0 | .000 | 0-0 | .000 | 1 | 1 | 2 | 1.0 | 0-0 | 0 | 1 | 1 | 0 | 2 | 1.0 |
| ТОТ | AL | 4-0 | 8/2.1 | 1-2 | .500 | 0-0 | .000 | 0-0 | .000 | 2 | 4 | 6 | 1.5 | 0-0 | 0 | 1 | 1 | 0 | 2 | 0.5 |

| Statistic | Value | |
|-------------|-------|-------------------------|
| Points | 2 | vs Alabama A&M 12/28/24 |
| Rebounds | 3 | vs Alabama A&M 12/09/23 |
| Blocks | 1 | vs Alabama A&M 12/28/24 |
| FG Made | 1 | vs Alabama A&M 12/28/24 |
| FG Attempts | 2 | vs Alabama A&M 12/28/24 |



O'BRIEN, Luke

| | | | | Field G | oals | 3-Poi | nt | F-Thre | ows | | Rebo | unds | | | | | | | Sco | ring |
|----------|----------|--------|-----------|---------|------|----------|------|--------|------|-----|------|------|-----|-------|-----|----|-----|-----|-----|------|
| SEASON | TEAM | GP-GS | MIN/AVG | FG-FGA | FG% | 3FG-3FGA | 3FG% | FT-FTA | FT% | OFF | DEF | TOT | AVG | PF-FO | Α | то | BLK | STL | PTS | AVG |
| 2020-21 | CU | 10-0 | 46/4.6 | 6-14 | .429 | 2-7 | .286 | 1-4 | .250 | 3 | 4 | 7 | 0.7 | 4-0 | 2 | 0 | 0 | 1 | 15 | 1.5 |
| 2021-22 | CU | 33-0 | 466/14.1 | 33-75 | .440 | 12-26 | .462 | 9-17 | .529 | 30 | 61 | 91 | 2.8 | 45-0 | 25 | 19 | 3 | 13 | 87 | 2.6 |
| 2022-23 | CU | 33-10 | 750/22.7 | 76-179 | .425 | 23-79 | .291 | 28-40 | .700 | 56 | 129 | 185 | 5.6 | 72-1 | 34 | 28 | 16 | 22 | 203 | 6.2 |
| 2023-24 | CU | 35-19 | 827/23.6 | 88-193 | .456 | 32-85 | .376 | 25-38 | .658 | 37 | 96 | 133 | 3.8 | 76-2 | 44 | 24 | 14 | 25 | 233 | 6.7 |
| 2024-25 | GaTech | 10-6 | 211/21.1 | 24-51 | .471 | 9-28 | .321 | 7-9 | .778 | 12 | 32 | 44 | 4.4 | 23-1 | 6 | 8 | 2 | 2 | 64 | 6.4 |
| TOTAL FO | R GaTech | 10-6 | 211/21.1 | 24-51 | .471 | 9-28 | .321 | 7-9 | .778 | 12 | 32 | 44 | 4.4 | 23-1 | 6 | 8 | 2 | 2 | 64 | 6.4 |
| тот | AL | 121-35 | 2301/19.0 | 227-512 | .443 | 78-225 | .347 | 70-108 | .648 | 138 | 322 | 460 | 3.8 | 220-4 | 111 | 79 | 35 | 63 | 602 | 5.0 |

Single Game Highs

| St. 1: 1: | \ | |
|--------------|-------|--|
| Statistic | Value | |
| Points | 18 | vs Utah Tech 12/21/23 |
| Rebounds | 14 | vs Seton Hall 03/14/23 |
| Assists | 4 | 6 times |
| Steals | 4 | vs Maine 11/15/21 |
| Blocks | 3 | vs Utah Valley 03/19/23 |
| FG Made | 8 | vs Utah Tech 12/21/23 |
| FG Attempts | 14 | vs Northern Colo. 12/15/23 |
| 3FG Made | 4 | vs Northern Colo. 12/15/23 |
| 3FG Attempts | 8 | vs Northern Colo. 12/15/23 |
| FT Made | 4 | vs California 02/02/23, vs Northwestern 12/15/24 |
| FT Attempts | 6 | vs UCLA 02/26/23 |

ONWUCHEKWA, Doryan

| | | | D CC MINIANG | | ioals | 3-Poi | nt | F-Thr | ows | F | Rebo | unds | 5 | | | | | | Sco | ring |
|---------------|--------|-------|--------------|--------|-------|----------|------|--------|------|-----|------|------|-----|-------|----|------|-----|-----|-----|------|
| SEASON | TEAM | GP-GS | MIN/AVG | FG-FGA | FG% | 3FG-3FGA | 3FG% | FT-FTA | FT% | OFF | DEF | TOT | AVG | PF-FO | ΑT | ΓO I | BLK | STL | PTS | AVG |
| 2024-25 | GaTech | 10-8 | 182/18.2 | 15-45 | .333 | 3-18 | .167 | 2-10 | .200 | 18 | 31 | 49 | 4.9 | 32-2 | 8 | 4 | 6 | 4 | 35 | 3.5 |
| TOT | ΓAL | 10-8 | 182/18.2 | 15-45 | .333 | 3-18 | .167 | 2-10 | .200 | 18 | 31 | 49 | 4.9 | 32-2 | 8 | 4 | 6 | 4 | 35 | 3.5 |

| Single Game Hig | IIS . | |
|-----------------|-------|---|
| Statistic | Value | |
| Points | 7 | vs Georgia 11/15/24 |
| Rebounds | 11 | vs Georgia 11/15/24 |
| Assists | 2 | vs Georgia 11/15/24, vs Charleston So. 11/27/24 |
| Steals | 2 | at Oklahoma 12/03/24 |
| Blocks | 3 | at Oklahoma 12/03/24 |
| FG Made | 3 | vs Georgia 11/15/24, vs Cincinnati 11/23/24 |
| FG Attempts | 8 | vs Charleston So. 11/27/24 |
| 3FG Made | 1 | vs Georgia 11/15/24, vs Charleston So. 11/27/24, at North Carolina 12/07/24 |
| 3FG Attempts | 3 | vs Charleston So. 11/27/24, at Oklahoma 12/03/24 |
| FT Made | 1 | vs Charleston So. 11/27/24, at Oklahoma 12/03/24 |
| FT Attempts | 3 | vs Texas Southern 11/12/24, vs Georgia 11/15/24 |



POWELL, Duncan

| | | | | Field G | oals | 3-Poir | nt | F-Thro | ws | | Rebo | unds | | | | | | | Sco | ring |
|----------|----------|-------|-----------|---------|------|----------|------|---------|------|-----|------|------|-----|-------|----|-----|-----|-----|-----|------|
| SEASON | TEAM | GP-GS | MIN/AVG | FG-FGA | FG% | 3FG-3FGA | 3FG% | FT-FTA | FT% | OFF | DEF | TOT | AVG | PF-FO | Α | то | BLK | STL | PTS | AVG |
| 2021-22 | NCA&T | 1-0 | 0/0.0 | 0-0 | .000 | 0-0 | .000 | 0-0 | .000 | 0 | 0 | 0 | 0.0 | 1-0 | 0 | 0 | 0 | 0 | 0 | 0.0 |
| 2022-23 | NCA&T | 30-4 | 675/22.5 | 84-199 | .422 | 11-49 | .224 | 60-96 | .625 | 46 | 126 | 172 | 5.7 | 50-0 | 23 | 35 | 20 | 21 | 239 | 8.0 |
| 2023-24 | SacSt | 29-23 | 768/26.5 | 130-264 | .492 | 14-49 | .286 | 76-111 | .685 | 81 | 122 | 203 | 7.0 | 56-0 | 58 | 50 | 10 | 14 | 350 | 12.1 |
| 2024-25 | GaTech | 20-2 | 480/24.0 | 62-138 | .449 | 22-61 | .361 | 51-75 | .680 | 35 | 75 | 110 | 5.5 | 30-1 | 15 | 21 | 9 | 13 | 197 | 9.9 |
| TOTAL FO | R GaTech | 20-2 | 480/24.0 | 62-138 | .449 | 22-61 | .361 | 51-75 | .680 | 35 | 75 | 110 | 5.5 | 30-1 | 15 | 21 | 9 | 13 | 197 | 9.9 |
| тот | AL | 80-29 | 1923/24.0 | 276-601 | .459 | 47-159 | .296 | 187-282 | .663 | 162 | 323 | 485 | 6.1 | 137-1 | 96 | 106 | 39 | 48 | 786 | 9.8 |

| Single dame mgms | | |
|------------------|-------|--|
| Statistic | Value | |
| Points | 23 | vs Virginia Tech 01/22/25 |
| Rebounds | 15 | vs Hampton 02/25/23, vs Bethesda (CA) 12/21/23 |
| Assists | 10 | vs Bethesda (CA) 12/21/23 |
| Steals | 3 | vs Greensboro 11/26/22, vs UNCW 01/07/23 |
| Blocks | 2 | 6 times |
| FG Made | 9 | vs Northern Colo. 02/17/24 |
| FG Attempts | 23 | at Towson 02/18/23 |
| 3FG Made | 3 | 5 times |
| 3FG Attempts | 8 | vs Notre Dame 12/31/24 |
| FT Made | 11 | at Florida St. 01/18/25 |
| FT Attempts | 12 | at Florida St. 01/18/25 |



REEVES JR., Kowacie

| | | | | Field G | oals | 3-Poi | nt | F-Thro | ws | | Rebo | unds | 5 | | | | | | Sco | ring |
|----------|----------|-------|-----------|---------|------|----------|------|---------|------|-----|------|------|-----|-------|----|----|-----|-----|-----|------|
| SEASON | TEAM | GP-GS | MIN/AVG | FG-FGA | FG% | 3FG-3FGA | 3FG% | FT-FTA | FT% | OFF | DEF | TOT | AVG | PF-FO | Α | то | BLK | STL | PTS | AVG |
| 2021-22 | UF | 29-10 | 451/15.6 | 50-132 | .379 | 32-96 | .333 | 27-36 | .750 | 14 | 28 | 42 | 1.4 | 25-0 | 11 | 18 | 4 | 14 | 159 | 5.5 |
| 2022-23 | UF | 31-7 | 599/19.3 | 93-247 | .377 | 34-130 | .262 | 44-62 | .710 | 12 | 70 | 82 | 2.6 | 42-1 | 17 | 34 | 6 | 17 | 264 | 8.5 |
| 2023-24 | GaTech | 32-32 | 922/28.8 | 110-264 | .417 | 51-133 | .383 | 42-50 | .840 | 33 | 93 | 126 | 3.9 | 41-0 | 28 | 37 | 16 | 16 | 313 | 9.8 |
| 2024-25 | GaTech | 6-6 | 143/23.9 | 22-57 | .386 | 9-32 | .281 | 3-5 | .600 | 6 | 9 | 15 | 2.5 | 12-0 | 6 | 3 | 7 | 4 | 56 | 9.3 |
| TOTAL FO | R GaTech | 38-38 | 1065/28.0 | 132-321 | .411 | 60-165 | .364 | 45-55 | .818 | 39 | 102 | 141 | 3.7 | 53-0 | 34 | 40 | 23 | 20 | 369 | 9.7 |
| ТОТ | ΓAL | 98-55 | 2116/21.6 | 275-700 | .393 | 126-391 | .322 | 116-153 | .758 | 65 | 200 | 265 | 2.7 | 120-1 | 62 | 92 | 33 | 51 | 792 | 8.1 |

Single Game Highs

| Single Gaine Highs | | |
|--------------------|-------|--|
| Statistic | Value | |
| Points | 21 | vs Texas A&M 03/10/22 |
| Rebounds | 10 | vs Alabama A&M 12/09/23 |
| Assists | 3 | 6 times |
| Steals | 3 | at Xavier 03/20/22, vs Ga. Southern 11/06/23 |
| Blocks | 3 | at Cincinnati 11/22/23, vs West Ga. 11/06/24 |
| FG Made | 8 | vs Florida A&M 11/30/22 |
| FG Attempts | 17 | vs Texas Southern 11/12/24 |
| 3FG Made | 5 | at Clemson 01/16/24 |
| 3FG Attempts | 11 | vs Texas Southern 11/12/24 |
| FT Made | 6 | vs Texas A&M 03/10/22, vs Alabama A&M 12/09/23 |
| FT Attempts | 8 | vs Texas A&M 03/10/22 |

SAN MIGUEL, Marcos

| | | | | Field G | ioals | 3-Poi | nt | F-Thr | ows | I | Rebo | unds | 5 | | | | | | Sco | ring |
|---------|--------|-------|---------|---------|-------|----------|------|--------|------|-----|------|------|-----|-------|---|------|-----|-----|-----|------|
| SEASON | TEAM | GP-GS | MIN/AVG | FG-FGA | FG% | 3FG-3FGA | 3FG% | FT-FTA | FT% | OFF | DEF | тот | AVG | PF-FO | Α | το ι | BLK | STL | PTS | AVG |
| 2023-24 | GaTech | 1-0 | 2/1.9 | 0-2 | .000 | 0-1 | .000 | 0-0 | .000 | 1 | 0 | 1 | 1.0 | 0-0 | 0 | 1 | 0 | 0 | 0 | 0.0 |
| 2024-25 | GaTech | 1-0 | 3/3.4 | 2-5 | .400 | 0-0 | .000 | 0-0 | .000 | 0 | 0 | 0 | 0.0 | 0-0 | 0 | 1 | 0 | 0 | 4 | 4.0 |
| ТОТ | TAL . | 2-0 | 5/2.7 | 2-7 | .286 | 0-1 | .000 | 0-0 | .000 | 1 | 0 | 1 | 0.5 | 0-0 | 0 | 2 | 0 | 0 | 4 | 2.0 |

| | _ | |
|--------------|-------|-------------------------|
| Statistic | Value | |
| Points | 4 | vs Alabama A&M 12/28/24 |
| Rebounds | 1 | vs Alabama A&M 12/09/23 |
| FG Made | 2 | vs Alabama A&M 12/28/24 |
| FG Attempts | 5 | vs Alabama A&M 12/28/24 |
| 3FG Attempts | 1 | vs Alabama A&M 12/09/23 |



TERRY, Lance

| | | | | Field G | oals | 3-Poir | nt | F-Thro | ws | | Rebo | unds | | | | | | | Sco | ring |
|----------|----------|--------|-----------|---------|------|----------|------|---------|------|-----|------|------|-----|-------|-----|-----|-----|-----|------|------|
| SEASON | TEAM | GP-GS | MIN/AVG | FG-FGA | FG% | 3FG-3FGA | 3FG% | FT-FTA | FT% | OFF | DEF | TOT | AVG | PF-FO | Α | то | BLK | STL | PTS | AVG |
| 2019-20 | GW | 15-0 | 161/10.7 | 18-49 | .367 | 13-38 | .342 | 4-7 | .571 | 0 | 22 | 22 | 1.5 | 21-0 | 5 | 13 | 3 | 7 | 53 | 3.5 |
| 2020-21 | GW | 9-6 | 201/22.4 | 31-64 | .484 | 18-41 | .439 | 23-25 | .920 | 3 | 15 | 18 | 2.0 | 22-0 | 5 | 8 | 1 | 5 | 103 | 11.4 |
| 2021-22 | GW | 31-31 | 972/31.4 | 158-344 | .459 | 57-163 | .350 | 69-85 | .812 | 26 | 80 | 106 | 3.4 | 69-1 | 37 | 44 | 12 | 32 | 442 | 14.3 |
| 2022-23 | GaTech | 29-21 | 857/29.6 | 106-252 | .421 | 47-121 | .388 | 35-43 | .814 | 15 | 67 | 82 | 2.8 | 59-2 | 36 | 27 | 6 | 18 | 294 | 10.1 |
| 2024-25 | GaTech | 19-14 | 611/32.2 | 104-222 | .468 | 43-110 | .391 | 41-56 | .732 | 11 | 38 | 49 | 2.6 | 38-0 | 31 | 28 | 5 | 24 | 292 | 15.4 |
| TOTAL FO | R GaTech | 48-35 | 1469/30.6 | 210-474 | .443 | 90-231 | .390 | 76-99 | .768 | 26 | 105 | 131 | 2.7 | 97-2 | 67 | 55 | 11 | 42 | 586 | 12.2 |
| тот | AL | 103-72 | 2803/27.2 | 417-931 | .448 | 178-473 | .376 | 172-216 | .796 | 55 | 222 | 277 | 2.7 | 209-3 | 114 | 120 | 27 | 86 | 1184 | 11.5 |

| Single dame riighs | | |
|--------------------|-------|--|
| Statistic | Value | |
| Points | 26 | at Hampton 12/30/20 |
| Rebounds | 7 | 4 times |
| Assists | 4 | vs Charleston So. 11/27/24, at USC Upstate 02/26/22, at SMU 01/11/25 |
| Steals | 5 | vs Charleston So. 11/27/24 |
| Blocks | 2 | 4 times |
| FG Made | 9 | at Florida St. 01/18/25 |
| FG Attempts | 19 | at North Carolina 12/07/24, at Florida St. 12/21/20 |
| 3FG Made | 7 | at Syracuse 02/28/23 |
| 3FG Attempts | 13 | at North Carolina 12/07/24 |
| FT Made | 9 | at Hampton 12/30/20 |
| FT Attempts | 9 | at Campbell 02/09/22, at Hampton 12/30/20 |

2024-25 BOX SCORES

West Ga. at Georgia Tech 11/06/24 McCarnish Pavilion, Atlanta 2024-25 Men's Basketball West Ga. - 62 FG 3P Min M-A M-A FT Rebounds Fouls TP AS TO ST Blocks BS BA \$\text{shooting By Per}\$
\$18\text{ FG%} 12-31
\$\text{ 3PT%} 1-6
\$\text{ FT%} 4-8
\$\text{ 2nd FG%} 11-33
\$\text{ 3PT%} 5-9
\$\text{ FT%} 6-10
\$\text{ GMFG%} 23-64
\$\text{ 3PT%} 6-15
\$\text{ FT%} 10-18
\$\text{ Deat Beathus all Beathus }\$\text{ 2nd Beathus }\$\text{ NO. Name 38.7% 16.7% 50% 33.3% 55.6% 60% 35.9% 40.0% 55.6% Shelton Williams-Dryde 5-11 3-4 1 2 2 3 5 0 0 28:05 0-0 2 3 5 1 2 0 3 3 2 1 1 1 2 1 0 1 3 4 0 3 0 1 1 1 3 0 3 3 2 0 2 2 4 3 4 0 1 1 4 1 0 0 0 0 1 2 2-2 0-0 4-6 1-4 0-0 0-0 11 Kolten Griffin F 34:28 4-11 1-3 0-0 0-4 1-1 1-3 0-0 2-3 G 20:35 3-10 0-0 G 29:15 1-11 0-4 G 23:36 2-3 1-1 24:38 2-4 1-3 11:55 2-6 0-0 17:13 3-7 2-3 10:15 1-1 1-1 0 Kyric Davis 2 Demetrus Johns 2 Demetrus Johnsor 10 Michael Griffin 1 Brady Hardewig 24 Tamaury Releford 4 Rickey Ballard 21 Tauris Watson

| | | | | | | | | | | | | | Te | chni | ical | Foul | s: N | ONE | | | |
|------|--------------------|---|-------|----------|------|-------|----|-----|------|----|-----|----|----|------|------|------|------|-----|---------------------|-----------|----------|
| Geor | gia Tech - 85 | | R | ecord: 1 | 1-0 | | | | | | | | | | | | | | | | |
| | | | | FG | 3P | FT | Re | bοι | ınds | Fo | uls | Ŧ | 40 | то | СТ | Blo | cks | +/- | Shoot | ing By P | eriod |
| NO. | Name | | Min | M-A | M-A | M-A | OR | DR | TOT | PF | FD | 11 | AS | 10 | 31 | BS | BA | T/- | 1st FG% | 21-37 | 56.8% |
| 11 | Baye Ndongo | F | 23:32 | 3-5 | 0-0 | 4-6 | 1 | 6 | 7 | 2 | 6 | 10 | 4 | 2 | 0 | 3 | 1 | 16 | 3PT% | | 30.8% |
| 1 | Naithan George | G | 23:04 | 2-6 | 1-3 | 2-3 | 0 | 1 | 1 | 1 | 2 | 7 | 7 | 1 | 0 | 0 | 0 | 23 | FT% | 4-6 | 66.79 |
| 2 | Javian McCollum | G | 30:05 | 7-12 | 3-6 | 1-1 | 1 | 3 | 4 | 0 | 1 | 18 | 5 | 3 | 4 | 0 | 1 | 32 | 2 nd FG% | | 38.79 |
| 9 | Luke O'Brien | G | 21:46 | 4-9 | 0-4 | 0-1 | 1 | 9 | 10 | 1 | 1 | 8 | 1 | 2 | 0 | 0 | 1 | 21 | 3PT% | | 21.4% |
| 14 | Kowacie Reeves Jr. | G | 25:28 | 6-13 | 1-5 | 2-2 | 1 | 3 | 4 | 1 | 1 | 15 | 0 | 0 | 1 | 3 | 0 | 17 | FT% | 8-11 | 72.7% |
| 0 | Lance Terry | | 23:32 | 4-7 | 1-3 | 0-0 | 1 | 2 | 3 | 3 | 2 | 9 | 1 | 1 | 0 | 0 | 1 | -1 | GMFG% | | 48.59 |
| 3 | Jaeden Mustaf | | 14:50 | 2-5 | 0-0 | 0-0 | 1 | 1 | 2 | 0 | 0 | 4 | 2 | 0 | 0 | 0 | 2 | -2 | 3PT% | | 25.9% |
| 31 | Duncan Powell | | 16:07 | 3-5 | 1-3 | 2-2 | 1 | 0 | 1 | 3 | 1 | 9 | 0 | 0 | 0 | 0 | 0 | 6 | FT% | 12-17 | 70.6% |
| 45 | Doryan Onwuchekwa | | 11:01 | 2-5 | 0-2 | 0-0 | 3 | 4 | 7 | 3 | 0 | 4 | 0 | 0 | 0 | 0 | 0 | 6 | Dead | Ball Rebo | unds: 7, |
| 10 | Darrion Sutton | | 06:33 | 0-1 | 0-1 | 0-0 | 0 | 0 | 0 | 2 | 0 | 0 | 0 | 1 | 0 | 0 | 0 | -2 | | | |
| 30 | Ibrahim Souare | | 04:02 | 0-0 | 0-0 | 1-2 | 0 | 3 | 3 | 0 | 1 | 1 | 0 | 0 | 0 | 0 | 0 | -1 | | | |
| Tea | m | | • | • | | • | 3 | 4 | 7 | | | 0 | | 2 | | • | | | | | |
| Tota | als | | | 33-68 | 7-27 | 12-17 | 13 | 36 | 49 | 16 | 15 | 85 | 20 | 12 | 5 | 6 | 6 | 23 | | | |
| | | | | | | | • | | | • | | | Te | chni | ical | Foul | s: N | ONE | | | |

| | WestGa | GaTech |
|------------------|----------------|-----------------|
| Biggest lead | 0 (1 st 20:00) | 30 (2 nd 12:23) |
| Best Scoring Run | 5 (1 st 14:49) | 7 (1 st 12:29) |
| Lead Changes | | 0 |
| Times Tied | | 0 |
| Time with Lead | 00:00 | 39:35 |

| Points from | WestGa | GaTech | Period by | Peri | iod Sc | coring |
|---------------|--------|--------|-----------|------|--------|--------|
| Turnovers | 5 | 9 | | 1st | 2nd | TOT |
| Paint | 24 | 48 | | | | |
| Second Chance | 10 | 22 | WestGa | 29 | 33 | 62 |
| Fast Breaks | 7 | 17 | GaTech | 50 | 35 | 85 |
| Bench | 20 | 27 | Galech | 50 | ან | 65 |

| Tex | as Southern - 62 | Re | ecord: | 1-3 | Texa | 11/1 | 2/24 2/22/ | McCan 4-25 M | n at nish F len's I | Ge Pavilio Baska | eorg in, Atla etball | ia T enta | ech | | | Of | ficials: | Roger Ayers, E | Game D Atten | Time: 7:30 Pl Duration: 2:2 Idance: 3,38 K, Clare Aubr | 34 |
|-----|------------------------|-------|--------|-----|------|------|-----------------|-----------------|---------------------------|------------------------|----------------------------|--------------|-----|----|-----|-----|----------|---------------------|-----------------|---|----|
| | | | FG | 3P | FT | Re | bou | ınds TOT | Fo | uls | ΤP | ΔS | τo | ST | Blo | cks | +/- | Shootin | | | |
| NC | . Name | Min | M-A | M-A | M-A | OR | DR | TOT | PF | FD | | ~ | | ٠. | BS | BA | .,- | 1st FG% | 9-34 | 26.5% | |
| 1 | Kenny Hunter F | 29:20 | 3-10 | 0-0 | 0-0 | 2 | 7 | 9 | 1 | 1 | 6 | 1 | 2 | 0 | 0 | 1 | -16 | 3PT% | 3-4 | 75.0% | |
| 25 | Grayson Carter F | 16:49 | 3-6 | 2-4 | 0-0 | 1 | 0 | 1 | 4 | 2 | 8 | 1 | 1 | 0 | 1 | 0 | 0 | FT% | 4-9 | 44.4% | |
| 0 | Jaylin Jackson-Posey G | 10:47 | 0-2 | 0-0 | 0-0 | 0 | 1 | 1 | 1 | 0 | 0 | 0 | 0 | 2 | 0 | 0 | -8 | 2 nd FG% | 13-32 | 40.6% | |
| 2 | Kavion McClain G | 32:32 | 2-9 | 1-1 | 0-1 | 1 | 3 | 4 | 1 | 3 | 5 | 5 | 3 | 1 | 0 | 1 | -20 | 3PT% | 3-10 | 30.0% | |
| 8 | Alex Anderson G | 21:02 | 0-3 | 0-0 | 0-4 | 3 | 2 | 5 | 3 | 2 | 0 | 2 | 3 | 0 | 0 | 0 | -9 | FT% | 8-13 | 61.5% | |
| 14 | Kolby Granger | 19:27 | 0-2 | 0-1 | 5-6 | 0 | 2 | 2 | 0 | 2 | 5 | 1 | 0 | 2 | 0 | 0 | 2 | GMFG% | 22-66 | 33.3% | |
| 4 | Josh Farmer | 11:10 | 2-8 | 0-0 | 2-5 | 0 | 3 | 3 | 1 | 4 | 6 | 0 | 0 | 1 | 1 | 1 | -11 | 3PT% | 6-14 | 42.9% | |
| 5 | Jaylen Wysinger | 18:47 | 2-8 | 0-4 | 2-2 | 1 | 2 | 3 | 3 | 1 | 6 | 0 | 1 | 0 | 0 | 0 | -16 | FT% | 12-22 | 54.5% | |
| 7 | Zaire Hayes | 11:47 | 3-7 | 2-3 | 0-0 | 0 | 0 | 0 | 4 | 0 | 8 | 2 | 1 | 0 | 0 | 1 | 7 | Dead B | all Rebo | unds: 5, 0 | |
| 23 | Duane Posey | 18:13 | 6-9 | 0-0 | 3-4 | 4 | 2 | 6 | 5 | 3 | 15 | 0 | 1 | 2 | 0 | 0 | -6 | | | | |
| 3 | Oumar Koureissi | 01:55 | 0-0 | 0-0 | 0-0 | 0 | 0 | 0 | 0 | 0 | 0 | 0 | 0 | 0 | 0 | 0 | -5 | | | | |
| 32 | Kehlin Faroog | 08:11 | 1-2 | 1-1 | 0-0 | 1 | 1 | 2 | 1 | 0 | 3 | 0 | 0 | 0 | 0 | 1 | -13 | | | | |

| rgia Tech - 81 | F | Record: | 2-1 | | | | | | | | | | | | | | | | |
|--------------------|--|------------|-------|------------------|---------------------|---|------|---|------------------------------|------|------|------|------|------|--|-----------------|---------|---|--|
| | | FG | 3P | FT | Re | bou | ınds | Fo | uls | TD | 40 | τ0 | ет | Blo | cks | ., | Shooti | ng By P | eriod |
| . Name | Min | M-A | M-A | M-A | OR | DR | TOT | PF | FD | IP | AS | 10 | 31 | BS | BA | - /- | 1st FG% | 14-34 | 41.2% |
| Baye Ndongo | F 32:51 | 5-10 | 1-1 | 8-10 | 4 | 7 | 11 | 4 | 6 | 19 | 1 | 2 | 1 | 0 | 1 | 30 | 3PT% | 7-19 | 36.8% |
| Doryan Onwuchekwa | C 27:03 | 0-2 | 0-2 | 0-3 | 2 | 7 | 9 | 4 | 3 | 0 | 1 | 0 | 0 | 2 | 0 | 17 | | | 77.8% |
| Naithan George | G 36:34 | 3-9 | 3-8 | 7-8 | 1 | 2 | 3 | 0 | 4 | 16 | 6 | 3 | 1 | 0 | 0 | 11 | | 8-24 | 33.3% |
| Javian McCollum | G 30:23 | 4-9 | 2-5 | 4-5 | 0 | 5 | 5 | 2 | 6 | 14 | 1 | 4 | 0 | 1 | 0 | 7 | | 4-17 | 23.5% |
| Kowacie Reeves Jr. | G 32:30 | 6-17 | 3-11 | 0-0 | 2 | 5 | 7 | 2 | 0 | 15 | 3 | 2 | 1 | 2 | 1 | 20 | | | 75% |
| Lance Terry | 24:38 | 3-8 | 2-7 | 5-6 | 1 | 0 | 1 | 2 | 3 | 13 | 2 | 1 | 0 | 0 | 0 | 21 | | | 37.9% |
| Ibrahim Souare | 06:48 | 0-0 | 0-0 | 0-0 | 3 | 2 | 5 | 4 | 0 | 0 | 0 | 2 | 0 | 0 | 0 | 0 | | | 30.6% |
| Duncan Powell | 09:13 | 1-3 | 0-2 | 2-2 | 0 | 2 | 2 | 1 | 1 | 4 | 0 | 0 | 0 | 0 | 0 | -11 | | | 76.5% |
| m | | | | | 1 | 5 | 6 | | | 0 | | 0 | | | | | Dead E | Sall Rebo | unds: 3, |
| als | | 22-58 | 11-36 | 26-34 | 14 | 35 | 49 | 19 | 23 | 81 | 14 | 14 | 3 | 5 | 2 | 19 | | | |
| | Javian McCollum Kowacie Reeves Jr. Lance Terry | Name Min | Name | Name Min M-A | Name FG 3P FT | Name Min MA MA MA MA MA MA MA M | Name | Name Min Ma Ma Ma Ma Ma Ma Ma M | FG 3P FT Rebounds FO | Name | Name | Name | Name | Name | Name Min Fo 3P FT Reburnds Fouls Fouls | Name | Name | Shooting Shooting | Name Min K-4 M-4 M-4 |

22-66 6-14 12-22 14 27 41 24 18 62 12 12 8 2 5 -19

| Technical | Fouls: | Souare | 1 st 10:2 |
|-----------|--------|--------|-----------|

Technical Fouls: Anderson 1 st 10:28

| | TSU | GaTech | Points from | теп | GaTech | Desired by | D | 1 0 | |
|------------------|---------------|----------------------------|---------------|-----|--------|------------|------|-------|--------|
| Biggest lead | et | an in pd in any | | 130 | Garecn | Period by | Peri | od So | coring |
| | | 30 (2 nd 12:20) | | 10 | 17 | | 1st | 2nd | TOT |
| Best Scoring Run | 6 (2 nd 4:55) | 12 (1 st 3:41) | Paint | 20 | 12 | | | | |
| Lead Changes | | 6 | Second Chance | 10 | 18 | TSU | 25 | 37 | 62 |
| Times Tied | | 1 | Fast Breaks | 12 | 6 | GaTech | 49 | 32 | 81 |
| Time with Lead | 02:35 | 36:02 | Bench | 43 | 17 | Garecii | 49 | 32 | 01 |



Official Basketball Box Score - Final North Florida at Georgia Tech 11/10/24 McCarrish Pavilion, Atlanta 2004 36 More Revietball

Game Duration: 2:13 Attendance: 3,55

Officials: Ted Valentine, Bill Covington Jr., Mark Schn

| North | Florida - 105 | R | ecord: | 3-0 | | | | | | | | | | | | | | | | |
|-------|-----------------|-------|--------|------|-------|----|-----|-----|----|-----|-----|----|----|-----|-----|-----|------------|---------------------|-----------|------------|
| | | | FG | 3P | FT | Re | bou | nds | Fo | uls | TP | 40 | то | -20 | Blo | cks | +/- | Shootin | ng By Pe | riod |
| NO. | Name | Min | M-A | M-A | M-A | OR | DR | TOT | PF | FD | IP | AS | 10 | 31 | BS | BA | +/- | 1st FG% | 20-36 | 55.6% |
| 10 | Josh Harris F | 28:15 | 8-10 | 0-0 | 6-8 | 4 | 3 | 7 | 3 | 5 | 22 | 1 | 0 | 1 | 0 | 0 | 8 | 3PT% | 5-18 | 27.8% |
| 0 | Jasai Miles G | 32:45 | 5-12 | 2-8 | 6-7 | 1 | 10 | 11 | 5 | 4 | 18 | 4 | 2 | 0 | 1 | 1 | 9 | FT% | 8-9 | 88.9% |
| 2 | Nate Lliteras G | 31:21 | 7-11 | 2-4 | 2-3 | 1 | 4 | 5 | 1 | 2 | 18 | 1 | 1 | 0 | 2 | 0 | 5 | 2 nd FG% | 17-33 | 51.5% |
| 4 | Jaylen Smith G | 28:48 | 6-14 | 3-8 | 0-0 | 0 | 6 | 6 | 2 | 1 | 15 | 5 | 2 | 0 | 1 | 0 | 8 | 3PT% | 4-13 | 30.8% |
| 33 | Oscar Berry G | 18:41 | 0-2 | 0-2 | 0-0 | 0 | 3 | 3 | 0 | 1 | 0 | 0 | 0 | 0 | 0 | 0 | 0 | FT% | 14-20 | 70% |
| 7 | Liam Murphy | 21:14 | 3-6 | 2-4 | 2-2 | 2 | 0 | 2 | 1 | 1 | 10 | 0 | 2 | 0 | 0 | 1 | 13 | GMFG% | 37-69 | 53.6% |
| 11 | Kamrin Oriol | 21:42 | 4-8 | 0-4 | 4-6 | 0 | 2 | 2 | 2 | 3 | 12 | 0 | 0 | 1 | 0 | 0 | 10 | 3PT% | 9-31 | 29.0% |
| 5 | Dante Oliver | 04:06 | 1-1 | 0-0 | 1-1 | 0 | 1 | 1 | 0 | 1 | 3 | 0 | 1 | 0 | 0 | 0 | 2 | FT% | 22-29 | 75.9% |
| 55 | Ametri Moss | 13:08 | 3-5 | 0-1 | 1-2 | 1 | 0 | 1 | 0 | 2 | 7 | 1 | 0 | 1 | 0 | 0 | 5 | Dead B | all Rebou | ınds: 4, 2 |
| Tear | n | | | | • | 1 | 2 | 3 | | | 0 | | 1 | | | | | | | |
| Tota | als | | 37-69 | 9-31 | 22-29 | 10 | 31 | 41 | 14 | 20 | 105 | 12 | 9 | 3 | 4 | 2 | 12 | | | |

| | | | - 4 | |
|------------------|--------|-------|------|------|
| Fechnical | Fouls: | Miles | 2 na | 1:30 |

Technical Fouls: NONE

| Geor | gia Tech - 93 | | R | ecord: | 1-1 | | | | | | | | | | | | | |
|------|--------------------|---|-------|--------|-------|------|----|-----|------|----|-----|-----|----|----|----|-----|-----|----|
| | | | | FG | 3P | FT | Re | bοι | ınds | Fo | uls | Ē | 40 | то | -5 | Blo | cks | +/ |
| NO. | Name | | Min | M-A | M-A | M-A | OR | DR | TOT | PF | FD | 112 | AS | 10 | 31 | BS | BA | Τ, |
| 11 | Baye Ndongo | F | 28:50 | 9-18 | 1-1 | 1-3 | 3 | 7 | 10 | 4 | 4 | 20 | 3 | 1 | 1 | 0 | 0 | -1 |
| 1 | Naithan George | G | 35:27 | 2-5 | 1-3 | 0-0 | 0 | 6 | 6 | 3 | 1 | 5 | 7 | 1 | 1 | 0 | 0 | -8 |
| 2 | Javian McCollum | G | 33:22 | 5-9 | 2-4 | 2-2 | 0 | 3 | 3 | 3 | 3 | 14 | 6 | 3 | 0 | 0 | 1 | -4 |
| 9 | Luke O'Brien | G | 27:35 | 6-10 | 1-3 | 2-2 | 3 | 5 | 8 | 3 | 1 | 15 | 1 | 1 | 0 | 0 | 0 | -3 |
| 14 | Kowacie Reeves Jr. | G | 30:49 | 6-12 | 4-9 | 1-2 | 1 | 0 | 1 | 4 | 1 | 17 | 3 | 0 | 1 | 2 | 0 | -1 |
| 0 | Lance Terry | | 25:01 | 5-10 | 4-7 | 0-0 | 0 | 3 | 3 | 2 | 0 | 14 | 1 | 3 | 1 | 0 | 0 | -1 |
| 31 | Duncan Powell | | 12:26 | 2-10 | 0-2 | 0-3 | 5 | 1 | 6 | 1 | 2 | 4 | 1 | 1 | 0 | 0 | 3 | -1 |
| 45 | Doryan Onwuchekwa | | 06:30 | 2-5 | 0-0 | 0-0 | 1 | 0 | 1 | 0 | 1 | 4 | 0 | 0 | 0 | 0 | 0 | -6 |
| Tear | eam | | | | | | | | 0 | | | 0 | | 0 | | | | Τ |
| Tota | als | | | 37-79 | 13-29 | 6-12 | 13 | 25 | 38 | 20 | 13 | 93 | 22 | 10 | 4 | 2 | 4 | -1 |

| lc | cks | | lΓ | Shootin | ng By Po | eriod |
|----|-----|-----|----|---------|----------|------------|
| S | BA | +/- | 15 | t FG% | 21-38 | 55.3% |
| 1 | 0 | -1 | Ш | 3PT% | 6-14 | 42.9% |
| 1 | 0 | -8 | П | FT% | 1-6 | 16.7% |
| | 1 | -4 | 21 | nd FG% | 16-41 | 39.0% |
| | 0 | -7 | Ш | 3PT% | 7-15 | 46.7% |
| | 0 | -13 | Ш | FT% | 5-6 | 83.3% |
| , | 0 | -11 | G | MFG% | 37-79 | 46.8% |
| | 3 | -10 | П | 3PT% | 13-29 | 44.8% |
| | 0 | -6 | ١L | FT% | 6-12 | 50.0% |
| _ | - | -0 | | Dead B | all Rebo | unds: 2, 0 |
| | | | | | | |

| | UNF GaTech | | | | | | | |
|------------------|---------------------------|----------------|--|--|--|--|--|--|
| Biggest lead | 21 (2 nd 6:14) | 9 (1 st 14:42) | | | | | | |
| Best Scoring Run | 14 (2 nd 11:08) | 10 (2 nd 2:50) | | | | | | |
| Lead Changes | 7 | | | | | | | |
| Times Tied | 7 | | | | | | | |
| Time with Lead | 23:28 | 13:25 | | | | | | |

| Points from | UNF | GaTech | Period by Period Scoring | | | | | | |
|---------------|-----|--------|--------------------------|-----|-----|-----|--|--|--|
| Turnovers | 13 | 17 | | 1st | 2nd | TOT | | | |
| Paint | 52 | 46 | | | | | | | |
| Second Chance | 16 | 10 | UNF | 53 | 52 | 105 | | | |
| Fast Breaks | 14 | 15 | | | | | | | |
| Bench | 32 | 22 | GaTech | 49 | 44 | 93 | | | |

| NC44 | |
|------|--|
| | |

Georgia at Georgia Tech 11/15/24 McCamish Pavilion, Atlanta 2024-25 Men's Basketball

Attendance: 6,6

| NO. Name | MIn | MaA |

| | | Shooti | ng By Pe | eriod |
|---|-----------------|--------|-----------|------------|
| - | 1 st | FG% | 10-30 | 33.3% |
| : | | 3PT% | 0-10 | 0.0% |
| | П | FT% | 7-11 | 63.6% |
|) | 2 nd | FG% | 16-26 | 61.5% |
| ı | | 3PT% | 3-8 | 37.5% |
| 3 | | FT% | 15-20 | 75% |
| | GN | IFG% | 26-56 | 46.4% |
| | | 3PT% | 3-18 | 16.7% |
| | | FT% | 22-31 | 71.0% |
| | | Dead | Ball Rebo | unds: 4. 1 |

Technical Fouls:Lawrence 2nd19:13

| Georg | Georgia Tech - 69 Record: 2-2 | | | | | | | | | | | | | | | | | |
|--------|-------------------------------|---|-------|-------|------|-------|------|-----|-------|----|----------|-----|-------|------|------|------|-----|------|
| | | | | FG | 3P | FT | Re | bou | ınds | Fo | uls | ΤP | AS | то | от | Blo | cks | +/- |
| NO. | Name | | Min | M-A | M-A | M-A | OR | DR | TOT | PF | FD | 11- | AS | 10 | 31 | BS | BA | +/- |
| 11 | Baye Ndongo | F | 36:27 | 4-11 | 0-0 | 6-6 | 0 | 4 | 4 | 3 | 4 | 14 | 0 | 1 | 1 | 1 | 0 | -7 |
| 45 | Doryan Onwuchekwa | С | 24:54 | 3-5 | 1-2 | 0-3 | 4 | 7 | 11 | 3 | 4 | 7 | 2 | 2 | 1 | 0 | 1 | -2 |
| 1 | Naithan George | G | 27:54 | 3-14 | 0-5 | 0-0 | 0 | 0 | 0 | 2 | 2 | 6 | 3 | 4 | 1 | 1 | 1 | -5 |
| 2 | Javian McCollum | G | 31:36 | 3-9 | 1-5 | 6-7 | 0 | 4 | 4 | 5 | 6 | 13 | 3 | 2 | 2 | 0 | 0 | 4 |
| 14 | Kowacie Reeves Jr. | G | 19:27 | 1-6 | 0-2 | 0-0 | 0 | 0 | 0 | 2 | 0 | 2 | 0 | 0 | 0 | 0 | 0 | -8 |
| 0 | Lance Terry | | 24:49 | 7-11 | 2-5 | 4-4 | 0 | 3 | 3 | 4 | 4 | 20 | 2 | 0 | 0 | 0 | 0 | -9 |
| 9 | Luke O'Brien | | 23:24 | 2-4 | 2-3 | 0-0 | 3 | 3 | 6 | 5 | 0 | 6 | 0 | 1 | 0 | 1 | 0 | -8 |
| 3 | Jaeden Mustaf | | 10:48 | 0-3 | 0-1 | 1-2 | 1 | 2 | 3 | 2 | 3 | 1 | 1 | 1 | 0 | 0 | 2 | -6 |
| 30 | Ibrahim Souare | | 00:42 | 0-0 | 0-0 | 0-0 | 0 | 0 | 0 | 2 | 0 | 0 | 0 | 0 | 0 | 0 | 0 | 1 |
| Team | | | | | | | 2 | 1 | 3 | | | 0 | | 2 | | | | |
| Totals | | | | 23-63 | 6-23 | 17-22 | 10 | 24 | 34 | 28 | 23 | 69 | 11 | 13 | 5 | 3 | 4 | -8 |
| | | | | | | Toobn | امما | Ear | .lo.M | ~~ | .ll. con | and | 10:11 | 2On: | uuob | olou | and | 0:14 |

| | | Shooti | ng By Pe | |
|---|-----------------|--------|-----------|-------|
| - | 1 st | FG% | 7-34 | 20.6% |
| , | | 3PT% | 1-9 | 11.1% |
| 2 | | FT% | 4-7 | 57.1% |
| 5 | 2 nd | FG% | 16-29 | 55.2% |
| | | 3PT% | 5-14 | 35.7% |
| 3 | | FT% | 13-15 | 86.7% |
| 9 | GM | FG% | 23-63 | 36.5% |
| 3 | | 3PT% | 6-23 | 26.1% |
| 3 | | FT% | 17-22 | 77.3% |
| | | 0 | Dall Dake | |

| Technical Fouls:McCollum 2 nd 19:13Onwuchekwa 2 nd 9: |
|---|
|---|

| | UGA | GaTech | | | | | | | | | |
|------------------|---------------------------|--------------------------|---------------|-----|--------|--------------------------|-----|-----|----|--|--|
| m: | | | Points from | UGA | GaTech | Period by Period Scoring | | | | | |
| | 15 (2 nd 2:00) | | Turnovers | 18 | 12 | | 1st | 2nd | TO | | |
| Best Scoring Run | 14(2 nd 7:23) | 8(2 nd 12:58) | Paint | 46 | 28 | | 07 | | | | |
| Lead Changes | 4 | + | Second Chance | 10 | 8 | UGA | 27 | 50 | 77 | | |
| Times Tied | 3 | | Fast Breaks | 13 | 1 | GaTech | 19 | 50 | 69 | | |
| Time with Lead | 29:40 | 07:17 | Bench | 22 | 27 | Garecn | 19 | 50 | 69 | | |



2024-25 BOX SCORES

Cincinnati at Georgia Tech 11/23/24 McCarrish Pavilion, Atlanta 2024-25 Men's Basketball | Foundaries | Fou Shooting By Pe 1st FG% 18-30 3PT% 48 FT% 5-6 2nd FG% 14-32 3PT% 5-14 FT% 3-6 GM FG% 32-62 3PT% 9-22 FT% 8-12 Deed FBH Rebbus NO. Name
23 Dillon Mitchell
41 Simas Lukosius,
55 Aziz Bandago
2 Jizzle James
8 Connor Hickman
14 Tyler Betsey
22 Arrinten Page
1 Day Day Thomas
10 Josh Reed
3 Rayyon Griffith
65 Halvine Dzellat
Team 60.0% 50.0% 83.3% 43.8% 35.7% 50% 51.6% 40.9% 66.7% 32-62 9-22 8-12 9 27 36 20 14 81 16 12 4 5 1 23

Technical Fouls: NONE

| Geor | gia Tech - 58 | | Re | ecord: 2 | 2-3 | | | | | | | | | | | | | | | | |
|------|--------------------|---|-------|----------|------|-------|----|-----|------|----|-----|----|----|-----|------|-----|-------|-----|---------------------|-----------|------------|
| | | | | FG | 3P | FT | Re | bοι | ınds | Fo | uls | į | 40 | то | ОТ. | Blo | cks | +/- | Shootin | ng By Pe | eriod |
| NO | Name | | Min | M-A | M-A | M-A | OR | DR | TOT | PF | FD | IP | AS | 10 | 51 | BS | BA | +/- | 1st FG% | 11-33 | 33.3% |
| 11 | Baye Ndongo | F | 24:03 | 2-4 | 0-0 | 1-4 | 1 | 5 | 6 | 3 | 4 | 5 | 1 | 3 | 0 | 0 | 1 | -18 | 3PT% | 2-11 | 18.2% |
| 45 | Doryan Onwuchekwa | C | 20:34 | 3-7 | 0-2 | 0-0 | 2 | 2 | 4 | 5 | 0 | 6 | 1 | 0 | 1 | 0 | 0 | -6 | FT% | 5-7 | 71.4% |
| 1 | Naithan George | G | 27:14 | 5-9 | 3-6 | 0-0 | 0 | 0 | 0 | 1 | 1 | 13 | 1 | 2 | 0 | 0 | 0 | -27 | 2 nd FG% | 10-26 | 38.5% |
| 2 | Javian McCollum | G | 14:03 | 2-5 | 1-2 | 0-0 | 0 | 2 | 2 | 0 | 1 | 5 | 2 | 2 | 0 | 0 | 0 | -8 | 3PT% | 3-9 | 33.3% |
| 14 | Kowacie Reeves Jr. | G | 21:08 | 1-6 | 1-4 | 0-1 | 0 | 1 | 1 | 2 | 1 | 3 | 0 | 1 | 1 | 0 | 1 | -11 | FT% | 6-13 | 46.2% |
| 0 | Lance Terry | | 29:06 | 2-11 | 0-4 | 3-4 | 1 | 0 | 1 | 0 | 3 | 7 | 0 | 2 | 2 | 0 | 0 | -14 | GMFG% | 21-59 | 35.6% |
| 3 | Jaeden Mustaf | | 14:13 | 0-5 | 0-0 | 2-2 | 1 | 0 | 1 | 0 | 3 | 2 | 3 | 1 | 0 | 0 | 3 | -9 | 3PT% | 5-20 | 25.0% |
| 9 | Luke O'Brien | | 22:43 | 2-5 | 0-1 | 0-0 | 2 | 3 | 5 | 2 | 1 | 4 | 0 | 0 | 0 | 1 | 0 | -16 | FT% | 11-20 | 55.0% |
| 31 | Duncan Powell | | 22:39 | 3-6 | 0-1 | 4-5 | 1 | 2 | 3 | 1 | 4 | 10 | 0 | 0 | 1 | 0 | 0 | -6 | Dead B | Sall Rebo | unds: 7, 4 |
| 30 | Ibrahim Souare | | 03:24 | 1-1 | 0-0 | 1-4 | 1 | 0 | 1 | 0 | 2 | 3 | 0 | 0 | 0 | 0 | 0 | -3 | | | |
| 35 | Emmer Nichols | | 00:53 | 0-0 | 0-0 | 0-0 | 0 | 0 | 0 | 0 | 0 | 0 | 0 | 0 | 0 | 0 | 0 | 3 | | | |
| Tea | m | | | | | | 3 | 2 | 5 | | | 0 | | 1 | | | | | | | |
| Tot | als | | | 21-59 | 5-20 | 11-20 | 12 | 17 | 29 | 14 | 20 | 58 | 8 | 12 | 5 | 1 | 5 | -23 | | | |
| | | | | | | | | | | | | | Te | chn | ical | Fou | ls: N | ONE | | | |

| | Cinci | GaTech |
|------------------|---------------------------|----------------|
| Biggest lead | 26 (2 nd 0:57) | 2 (1 st 18:56) |
| Best Scoring Run | 10 (1 st 16:06) | 4 (1 st 3:17) |
| Lead Changes | 1 | |
| Times Tied | 1 | |
| Time with Lead | 38:15 | 00:25 |
| | | |

| Points from | Cinci | GaTech | l |
|---------------|-------|--------|----|
| Turnovers | 16 | 12 | li |
| Paint | 44 | 28 | li |
| Second Chance | 6 | 12 | |
| Fast Breaks | 16 | 7 | li |
| Bench | 19 | 26 | |

| s from | Cinci | GaTech | Period by Period Scoring | | | | | | | | | |
|-----------|-------|--------|--------------------------|-----|-----|-----|--|--|--|--|--|--|
| overs | 16 | 12 | | 1st | 2nd | TOT | | | | | | |
| | 44 | 28 | Cinci | , | 36 | 81 | | | | | | |
| nd Chance | 6 | 12 | Cinci | 45 | 36 | 81 | | | | | | |
| 3reaks | 16 | 7 | GaTech | 20 | 20 | 58 | | | | | | |
| h | 19 | 26 | Garecii | 29 | 29 | 20 | | | | | | |

| | entral Ark 68 Record: 2-5 | | | | | | | | | | | | | icials: | Fed Valentine, T | Game D Atten | uration: 2:0 dance: 3,41 erty, Ben Sti | | | |
|------|--|-------|-----------|-----------|-----------|---|----|-------------|----|----|----|----|----|---------|------------------|-----------------|--|---------------------|----------|----------------|
| Cent | ral Ark 68 | F | | | | | | | _ | _ | | _ | | | | | | | | |
| NO. | Name | Min | FG M-A | 3P M-A | FT M-A | | | Inds TOT | | | | AS | то | ST | | cks BA | +/- | Shootin 1st FG% | 13-28 | eriod 46.4% |
| 23 | Diogo Seixas F | 22:32 | 0-3 | 0-3 | 0-0 | 0 | 3 | 3 | 0 | 0 | 0 | 1 | 2 | 0 | 0 | 0 | -18 | 3PT% | 8-16 | 50.0% |
| 3 | Brayden Fagbemi (| 37:43 | 5-11 | 3-7 | 2-2 | 0 | 6 | 6 | 1 | 2 | 15 | 3 | 2 | 1 | 0 | 1 | -20 | FT% | 4-5 | 80% |
| 15 | Michael Evbagharu (| 32:47 | 3-5 | 1-1 | 1-2 | 1 | 4 | 5 | 2 | 1 | 8 | 1 | 2 | 0 | 0 | 0 | -9 | 2 nd FG% | 8-29 | 27.6% |
| 25 | Elias Cato (| 34:00 | 5-13 | 3-5 | 4-5 | 1 | 3 | 4 | 2 | 7 | 17 | 1 | 1 | 0 | 2 | 0 | -18 | 3PT% | 6-16 | 37.5% |
| 32 | Layne Taylor (| 35:41 | 5-15 | 5-13 | 5-5 | 1 | 2 | 3 | 2 | 3 | 20 | 5 | 1 | 0 | 0 | 0 | -18 | FT% | 8-9 | 88.9% |
| 0 | Ubong Abasi Etim | 11:36 | 0-0 | 0-0 | 0-0 | 0 | 1 | 1 | 2 | 0 | 0 | 0 | 0 | 1 | 0 | 0 | 2 | GMFG% | 21-57 | 36.8% |
| 4 | Nehemiah Turner | 11:52 | 0-4 | 0-0 | 0-0 | 1 | 1 | 2 | 4 | 0 | 0 | 1 | 0 | 0 | 0 | 0 | -4 | 3PT% | 14-32 | 43.8% |
| 13 | Ben Fox | 12:55 | 3-6 | 2-3 | 0-0 | 2 | 0 | 2 | 0 | 2 | 8 | 0 | 0 | 1 | 1 | 0 | -7 | FT% | 12-14 | 85.7% |
| 10 | Owen Derhmann | 00:54 | 0-0 | 0-0 | 0-0 | 0 | 0 | 0 | 0 | 0 | 0 | 0 | 0 | 0 | 0 | 0 | -3 | Dead B | all Kebo | unds: 3, 0 |
| Tea | m | • | | • | • | 0 | 2 | 2 | | | 0 | | 0 | | • | | | | | |
| Tota | als | | 21-57 | 14-32 | 12-14 | 6 | 22 | 28 | 13 | 15 | 68 | 12 | 8 | 3 | 3 | 1 | -19 | | | |
| | tals 21-57 14-32 12-14 6 22 28 13 15 68 12 8 3 3 Technical Fouls: | | | | | | | | | | | | | ls: N | ONE | | | | | |

| Georg | gia Tech - 87 | | R | ecord: | 4-3 | | | | | | | | | | | | | | | | |
|-------|-------------------|---|-------|--------|-------|-------|----|-----|------|----|-----|----|----|------|------|------|------|-----|---------|----------|----------|
| | | | | FG | 3P | FT | Re | bοι | ınds | Fo | uls | | 40 | то | от. | Blo | cks | ., | Shootin | ng By Po | eriod |
| NO. | Name | | Min | M-A | M-A | M-A | OR | DR | TOT | PF | FD | IP | AS | 10 | 51 | BS | BA | +/- | 1st FG% | 18-34 | 52.9% |
| 11 | Baye Ndongo | F | 28:08 | 5-9 | 0-0 | 3-4 | 2 | 7 | 9 | 3 | 4 | 13 | 0 | 0 | 0 | 0 | 2 | 20 | 3PT% | 9-18 | 50.0% |
| 45 | Doryan Onwuchekwa | С | 19:20 | 2-4 | 0-1 | 0-0 | 2 | 4 | 6 | 1 | 0 | 4 | 1 | 1 | 0 | 0 | 0 | 4 | FT% | 4-4 | 100% |
| 0 | Lance Terry | G | 35:51 | 8-14 | 5-10 | 4-4 | 1 | 1 | 2 | 3 | 2 | 25 | 1 | 0 | 3 | 1 | 0 | 21 | 2nd FG% | 11-27 | 40.7% |
| 1 | Naithan George | G | 34:07 | 5-15 | 4-10 | 2-2 | 0 | 4 | 4 | 0 | 1 | 16 | 11 | 1 | 1 | 0 | 0 | 14 | 3PT% | 4-14 | 28.6% |
| 9 | Luke O'Brien | G | 17:05 | 3-7 | 2-6 | 0-0 | 1 | 1 | 2 | 3 | 0 | 8 | 1 | 0 | 0 | 0 | 0 | -8 | FT% | 12-16 | 75% |
| 3 | Jaeden Mustaf | | 28:28 | 5-8 | 1-2 | 7-8 | 2 | 2 | 4 | 3 | 5 | 18 | 2 | 1 | 2 | 0 | 1 | 23 | GMFG% | 29-61 | 47.5% |
| 30 | Ibrahim Souare | | 13:37 | 0-1 | 0-1 | 0-0 | 1 | 2 | 3 | 2 | 0 | 0 | 0 | 0 | 0 | 0 | 0 | 8 | 3PT% | | 40.6% |
| 31 | Duncan Powell | | 23:24 | 1-3 | 1-2 | 0-2 | 2 | 7 | 9 | 0 | 1 | 3 | 2 | 2 | 1 | 0 | 0 | 13 | FT% | 16-20 | 80.0% |
| Tear | n | | | | | | 1 | 1 | 2 | | | 0 | | 0 | | | | | Dead B | all Rebo | unds: 2, |
| Tota | ıls | | | 29-61 | 13-32 | 16-20 | 12 | 29 | 41 | 15 | 13 | 87 | 18 | 5 | 7 | 1 | 3 | 19 | | | |
| | | | | | | | | | | | | | Te | chni | ical | Foul | s: N | ONE | | | |

| | UCA | GaTech |
|------------------|----------------|-----------------|
| Biggest lead | 0 (1 st 20:00) | 19 (2 nd 0:30) |
| Best Scoring Run | 8 (1 st 3:14) | 10 (1 st 17:25) |
| Lead Changes | | 0 |
| Times Tied | | 0 |
| Time with Lead | 00:00 | 39:41 |
| | | |

| Points from | UCA | GaTech | Period by | Peri | iod Sc | coring |
|---------------|-----|--------|-----------|------|--------|--------|
| Turnovers | 10 | 10 | | 1st | 2nd | TOT |
| Paint | 12 | 30 | | | | |
| Second Chance | 1 | 13 | UCA | 38 | 30 | 68 |
| Fast Breaks | 10 | 6 | GaTech | 49 | 38 | 87 |
| Bench | 8 | 21 | Garecn | 49 | 38 | 87 |

| NC | 44 | | | | | | rles | I Baske ston S 7/24 Mc/ 2024-25 | o. a | t Ge Pavil | orgi on, Atl | a Te | | | | | | | Game T Game D Atten | |
|--|--|--------------------------------------|---|---|---|--|---------------------------------------|--|---|--|--|-----------------------------|---|-------------------------------------|---|---|--|---------------------------------------|--------------------------------|--------------------------------------|
| | | | _ | | | | | | | | | | | • | Officia | ıls: Cı | arence | Armstrong, Ma | ırk Schnur, | , Conn |
| Charle | eston So 67 | | К | ecord: | 1-/ 3P | FT | D۵ | bound | ic E | oule | | | | | Blo | oke | | Shooti | ng By P | ariad |
| NO | Name | | Min | M-A | M-A | | | DR TO | | ouis F FC | | AS | то | ST | BS | BA | +/- | 1st FG% | 8-27 | 29 |
| | Taje' Kelly | | 35:40 | 6-17 | 1-4 | | 0 | 5 5 | | | 20 | 3 | 2 | 0 | 0 | 0 | -12 | 3PT% | | 23 |
| | Reis Jones | F | | 1-1 | 0-0 | | 2 | | | | 5 | 0 | 0 | 0 | 1 | 0 | -13 | FT% | 13-19 | 68 |
| | Thompson Car | | | | 4-7 | | 2 | | | | 14 | 0 | 0 | 1 | 0 | 0 | -21 | 2nd FG% | 9-29 | 31 |
| | Derrick Harris | | | 0-4 | 0-0 | | 1 | | | | 0 | 2 | 2 | 1 | 0 | 0 | -10 | 3PT% | 5-11 | 45 |
| | Davlen Berry | G G | | 0-6 | 0-3 | | 0 | | 3 2 | | 8 | 6 | 5 | 2 | 1 | 0 | -24 | FT% | 12-16 | |
| | Lamar Oden J | | 21:32 | | 2-5 | | 2 | | | | 8 | 0 | 2 | 0 | 0 | 1 | -14 | GMFG% | 17-56 | 30 |
| | Javlon Gibson | | 21:53 | 2-6 | 0-0 | | 3 | | | 1 3 | 7 | 1 | 1 | 0 | 1 | 0 | -8 | 3PT% | | 33 |
| | Keenan Wilkin | s | 20:50 | 1-6 | 1-5 | 2-2 | 0 | 3 3 | 3 0 |) 2 | 5 | 1 | 2 | 0 | 0 | 0 | -15 | FT% | 25-35 | 71 |
| | Lase Olalere | | 02:09 | 0-0 | 0-0 | | 0 | | | | 0 | 0 | 0 | 0 | 0 | 0 | -3 | Dead E | Ball Rebo | unds |
| Team | | | 02.00 | | 100 | 100 | 3 | 1 4 | | , , | 0 | Ŭ | 0 | Ü | | | Ŭ | | | |
| Tota | ls | | | 17-56 | 8-24 | 25-35 | 13 | 24 3 | 7 1 | 7 26 | 67 | 13 | 14 | 4 | 3 | 1 | -24 | | | |
| | | | | | | | | | - 1: | | | | chn | | Foul | s. M | | | | |
| Georg | gia Tech - 91 | | R | ecord: | 3-3 | | | | | | | | | | | | O | | | |
| | , | | | FG | 3P | FT | Re | bound | ds F | ouls | s | | | | Blo | cks | | Shooti | ng By P | erio |
| NO. | Name | | Min | M-A | M-A | M-A | OR | DR TO | OT F | FF | TP | AS | 10 | ST | BS | ВА | +/- | 1st FG% | 21-38 | 55 |
| 11 | Bave Ndongo | F | 18:47 | 8-10 | 0-1 | 1-3 | 3 | 5 8 | 3 4 | 1 3 | 17 | 1 | 3 | 0 | 0 | 0 | 17 | 3PT% | 1-5 | 20 |
| 45 | Doryan Onwuc | chekwa C | 21:27 | 2-8 | 1-3 | 1-2 | 1 | 1 : | 2 ! | 5 1 | 6 | 2 | 0 | 0 | 0 | 0 | 9 | FT% | 4-6 | 66 |
| | Lance Terry | G | 36:40 | 7-10 | 0-0 | 1-3 | 0 | 5 5 | | 4 3 | 15 | 4 | 0 | 5 | 0 | 0 | 19 | 2 nd FG% | 17-34 | 50 |
| 0 | | | | | | | | | | | | | | | | | | | | |
| | Naithan George | | | 8-14 | 1-1 | 0-0 | 1 | | | | 17 | 7 | 0 | 2 | 0 | 1 | 18 | 3PT% | | |
| 1 | | e G | 24:24 | | 1-1 | | _ | 3 4 | 4 4 | | | 7 | 0 | 2 | | | 18 -2 | FT% | 8-14 | 57 |
| 1 14 | Naithan Georg | e G es Jr. G | 24:24 | | | 0-0 | 1 | 3 4 | 4 4 | 4 1 | 17 | | - | | 0 | 1 | | FT% GMFG% | 8-14 38-72 | 57 52 |
| 1 14 30 | Naithan Georgi Kowacie Reev | e G res.Jr. G | 24:24 13:49 | 2-3 | 0-1 | 0-0 2-4 | 1 2 | 3 4 | 1 4 | 4 1 1 1 | 17 4 6 | 0 | 0 | 0 0 | 0 | 1 | -2 | FT% GMFG% 3PT% | 8-14 38-72 3-11 | 57 52 27 |
| 1 14 30 31 3 | Naithan Georgi Kowacie Reev Ibrahim Souare Duncan Powel Jaeden Mustaf | e G es Jr. G e | 24:24 13:49 17:01 25:14 24:25 | 2-3 2-4 2-6 6-14 | 0-1 0-0 0-3 0-0 | 0-0 2-4 3-4 4-4 | 1 2 2 | 3 4 0 2 2 4 6 8 2 3 | 4 4 2 4 4 4 8 3 | 4 1 1 1 4 2 1 3 2 3 | 17 4 6 7 16 | 0 0 1 2 | 0 | 0 | 0 0 | 1 0 1 0 1 | -2 10 25 15 | FT% GMFG% 3PT% FT% | 8-14 38-72 3-11 12-20 | 50 50 20 60 |
| 1 14 30 31 3 | Naithan Georgi Kowacie Reev Ibrahim Souare Duncan Powel | e G es Jr. G e | 24:24 13:49 17:01 25:14 | 2-3 2-4 2-6 | 0-1 0-0 0-3 | 0-0 2-4 3-4 4-4 | 1 2 2 2 | 3 4 0 2 4 6 8 2 3 3 3 | 4 4 2 · 4 4 8 · 3 2 | 4 1 1 1 4 2 1 3 | 17 4 6 7 16 3 | 0 0 1 | 0 1 1 1 1 | 0 0 | 0 0 0 1 | 1 0 1 0 | -2 10 25 | FT% GMFG% 3PT% FT% | 8-14 38-72 3-11 | 57 52 27 60 |
| 1 14 30 31 3 | Naithan Georgi Kowacie Reev Ibrahim Souare Duncan Powel Jaeden Mustaf Luke O'Brien | e G es Jr. G e | 24:24 13:49 17:01 25:14 24:25 | 2-3 2-4 2-6 6-14 | 0-1 0-0 0-3 0-0 | 0-0 2-4 3-4 4-4 | 1 2 2 2 | 3 4 0 2 4 6 8 2 3 3 3 | 4 4 2 4 4 4 8 5 | 4 1 1 1 4 2 1 3 2 3 | 17 4 6 7 16 | 0 0 1 2 | 0 1 1 | 0 0 0 2 | 0 0 0 1 0 | 1 0 1 0 1 | -2 10 25 15 | FT% GMFG% 3PT% FT% | 8-14 38-72 3-11 12-20 | 57 52 27 60 |
| 1 14 30 31 3 9 Team | Naithan Georgi Kowacie Reev Ibrahim Souare Duncan Powel Jaeden Mustaf Luke O'Brien | e G es Jr. G e | 24:24 13:49 17:01 25:14 24:25 | 2-3 2-4 2-6 6-14 | 0-1 0-0 0-3 0-0 1-2 | 0-0 2-4 3-4 4-4 0-0 | 1 2 2 2 1 0 | 3 4 0 2 6 8 2 3 3 3 | 44 4 22 5 44 4 88 5 33 2 33 5 | 4 1 1 1 4 2 1 3 2 3 | 17 4 6 7 16 3 | 0 0 1 2 | 0 1 1 1 1 | 0 0 0 2 | 0 0 0 1 0 | 1 0 1 0 1 | -2 10 25 15 | FT% GMFG% 3PT% FT% | 8-14 38-72 3-11 12-20 | 57 52 27 60 |
| 1 14 30 31 3 9 Team | Naithan Georgi Kowacie Reev Ibrahim Souare Duncan Powel Jaeden Mustaf Luke O'Brien | e G es Jr. G e | 24:24 13:49 17:01 25:14 24:25 | 2-3 2-4 2-6 6-14 1-3 | 0-1 0-0 0-3 0-0 1-2 | 0-0 2-4 3-4 4-4 0-0 | 1 2 2 2 1 0 | 3 4 0 2 6 8 2 3 3 3 | 44 4 22 5 44 4 88 5 33 2 33 5 | 4 1 1 1 4 2 1 3 2 3 | 17 4 6 7 16 3 | 0 0 1 2 1 | 0 1 1 1 1 1 0 | 0 0 0 2 1 | 0 0 0 1 0 0 | 1 0 1 0 1 0 | -2 10 25 15 9 | FT% GMFG% 3PT% FT% Dead E | 8-14 38-72 3-11 12-20 | 57 52 27 60 |
| 1 14 30 31 3 9 Team | Naithan Georgi Kowacie Reev Ibrahim Souare Duncan Powel Jaeden Mustaf Luke O'Brien | e G es Jr. G e | 24:24 13:49 17:01 25:14 24:25 18:13 | 2-3 2-4 2-6 6-14 1-3 | 0-1 0-0 0-3 0-0 1-2 | 0-0 2-4 3-4 4-4 0-0 | 1 2 2 2 1 0 1 | 3 4 0 2 6 1 2 3 3 3 2 3 | 4 4 2 4 4 4 8 3 3 2 3 3 | 4 1 1 1 4 2 1 3 2 3 1 0 | 17 4 6 7 16 3 0 | 0 0 1 2 1 18 | 0 1 1 1 1 0 7 | 0 0 0 2 1 | 0 0 0 1 0 0 | 1 0 1 0 1 0 | -2 10 25 15 9 24 ONE | FT% GMFG% 3PT% FT% Dead E | 8-14 38-72 3-11 12-20 | 57 52 27 60 |
| 1 14 30 31 3 9 Team | Naithan Georgi Kowacie Reev Ibrahim Souare Duncan Powel Jaeden Mustaf Luke O'Brien n | e Ges Jr. Ges II | 24:24 13:49 17:01 25:14 24:25 18:13 | 2-3 2-4 2-6 6-14 1-3 38-72 | 0-1 0-0 0-3 0-0 1-2 | 0-0 2-4 3-4 4-4 0-0 | 1 2 2 2 1 0 1 13 | 3 4 0 2 6 1 2 3 3 3 2 3 | 4 4 4 8 3 3 3 3 3 2 2 2 CSU | 4 1 1 1 4 2 1 3 2 3 1 0 | 17 4 6 7 16 3 0 7 91 | 0 0 1 2 1 18 | 0 1 1 1 1 0 7 | 0 0 0 2 1 | 0 0 0 1 0 0 Foul | 1 0 1 0 1 0 3 s: N | -2 10 25 15 9 24 ONE | FT% GMFG% 3PT% FT% Dead E | 8-14 38-72 3-11 12-20 | 57 52 27 60 |
| 1 14 30 31 3 9 Team Total | Naithan Georgi Kowacie Reev Ibrahim Souare Duncan Powel Jaeden Mustaf Luke O'Brien n Is | e G es Jr. G e II CSU 2 (1 st 18:52 | 24:24 13:49 17:01 25:14 24:25 18:13 | 2-3 2-4 2-6 6-14 1-3 38-72 | 0-1 0-0 0-3 0-0 1-2 3-11 | 0-0 2-4 3-4 4-4 0-0 Points 1 | 1 2 2 2 1 0 1 13 | 3 4 0 2 6 1 2 3 3 3 2 3 | 4 4 4 8 3 3 3 3 3 3 3 2 2 2 2 2 2 2 2 2 2 2 2 | 4 1 1 1 1 4 2 1 3 1 0 6 1 1 Ga | 17 4 6 7 16 3 0 7 91 | 0 0 1 2 1 18 | 0 1 1 1 1 0 7 | 0 0 0 2 1 | 0 0 0 1 0 0 | 1 0 1 0 1 0 3 s: N | -2 10 25 15 9 24 ONE | FT% GMFG% 3PT% FT% Dead E | 8-14 38-72 3-11 12-20 | 57 52 27 60 |
| 1 14 30 31 3 9 Team Total Bigg | Naithan Georgi Kowacie Reev Ibrahim Souare Duncan Powel Jaeden Mustaf Luke O'Brien n Is | e G es Jr. G e II CSU 2 (1 st 18:52 | 24:24 13:49 17:01 25:14 24:25 18:13 Ga | 2-3 2-4 2-6 6-14 1-3 38-72 | 0-1 0-0 0-3 0-0 1-2 3-11 | 0-0 2-4 3-4 4-4 0-0 12-20 Points 1 Turnov | 1 2 2 2 1 0 1 13 from | 3 4 0 2 4 6 1 2 3 3 2 3 2 9 4 | 44 4 4 4 4 4 4 4 4 4 4 4 4 4 4 4 4 4 4 | 4 1 1 1 1 1 4 2 3 1 1 0 Ga | 17 4 6 7 16 3 0 7 91 Tech | 0 0 1 2 1 18 | 0 1 1 1 1 0 7 echn | 0 0 0 2 1 | 0 0 0 1 0 0 Foul | 1 0 1 0 1 0 3 s: N | -2 10 25 15 9 24 ONE | FT% GMFG% 3PT% FT% Dead E | 8-14 38-72 3-11 12-20 | 57 52 27 60 |
| 1 14 30 31 3 9 Team Total Bigg | Naithan Georg Kowacie Reev Ibrahim Souare Duncan Powel Jaeden Mustaf Luke O'Brien n Is est lead Scoring Run | e G es Jr. G e II CSU 2 (1 st 18:52 | 24:24 13:49 17:01 25:14 24:25 18:13 Ga | 2-3 2-4 2-6 6-14 1-3 38-72 | 0-1 0-0 0-3 0-0 1-2 3-11 | 0-0 2-4 3-4 4-4 0-0 Points 1 Turnov Paint Second | 1 2 2 2 1 0 1 13 13 I Ch | 3 4 0 2 4 6 8 2 3 3 2 2 3 2 9 4 | 4 4 4 4 4 4 4 4 4 4 4 4 4 4 4 4 4 4 4 | 4 1 1 1 1 1 4 2 3 1 1 0 Ga | 17 4 6 7 16 3 0 7 91 Tech | 0 0 1 2 1 18 | 0 1 1 1 1 0 7 echn | 0 0 0 2 1 10 ical | 0 0 0 1 0 0 1 Foul | 1 0 1 0 1 0 3 s: N | -2 10 25 15 9 24 ONE | FT% GMFG% 3PT% FT% Dead E | 8-14 38-72 3-11 12-20 | 57 52 27 60 |
| 1 14 30 31 3 9 Team Total Bigg Best Lead Time | Naithan Georgi Kowacie Reev Ibrahim Souare Duncan Powel Jaeden Mustaf Luke O'Brien n Is | e G es Jr. G e II CSU 2 (1 st 18:52 | 24:24 13:49 17:01 25:14 24:25 18:13 Ga) 24 (2 9 (2 1 | 2-3 2-4 2-6 6-14 1-3 38-72 | 0-1 0-0 0-3 0-0 1-2 3-11 | 0-0 2-4 3-4 4-4 0-0 12-20 Points 1 Turnov | 1 2 2 2 1 0 1 13 13 I Ch | 3 4 0 2 4 6 8 2 3 3 2 2 3 2 9 4 | 44 4 4 4 4 4 4 4 4 4 4 4 4 4 4 4 4 4 4 | 4 1 1 1 1 1 1 1 1 1 1 1 1 1 1 1 1 1 1 1 | 17 4 6 7 16 3 0 7 91 Tech | 0 0 1 2 1 18 | 0 1 1 1 1 1 0 7 | 0 0 0 2 1 10 ical | 0 0 0 1 0 0 1 Foul | 1 0 1 0 1 0 3 ss: N | -2 10 25 15 9 24 ONE | FT% GMFG% 3PT% FT% Dead E | 8-14 38-72 3-11 12-20 | 333 57 52 27 60 uunds |

| vc | 44 | | | | | G | eor 2/03 | gia 124 Lik | ketball Tech oyd Nob | at (| Okla | ahoi Norm | ma | | | | | | | Game I Game I Atter | |
|-------|-------------------|---|-------|-------------|------------|-------|-------------|----------------|-----------------------------------|--------|-------|--------------|------|------|-------|-------|----------------|-------------------|---------------------|---------------------------|---------|
| | nia Tech - 61 | | Re | cord: 4- | 4 | | | 2024- | 25 Men | 's Bas | sketb | all | | | | | 0 | fficials: | Don Daily, Or | landis Poole | , Jasor |
| | | | | FG | 3P | FT | | | | Fou | | TP | AS | то | ST | Bloc | | +/- | | ing By Pe | |
| | Name | F | Min | M-A | M-A | M-A | | DR | | PF | | | | _ | | | BA | 40 | 1 st FG% | 14-31 | 45.2 |
| 11 | Baye Ndongo | | 10.12 | 2-5 | 0-0 | 0-0 | 0 | 4 | 4 | 5 | 0 | 4 | 0 | 2 | 0 | 0 | 0 | 10 | 3PT% | | 40.0 |
| 45 | Doryan Onwuchekwa | | 24:21 | 0-3 5-14 | 0-3 3-7 | 1-2 | 2 | 3 | 5 | 4 | 1 | 1 | 0 | 1 2 | 2 | 3 | 0 | -14 | FT% | 2-3 | 66. |
| 0 | Lance Terry | | 37:07 | 3-8 | 0-4 | 2-3 | 0 | 0 | 0 | 3 | 2 | 14 | 5 | 2 | 0 | 0 | • | -15 -10 | 2 nd FG% | 8-22 | 36. |
| 1 | Naithan George | | 26:28 | 3-8 | 1-1 | 0-0 | 0 | 4 | | | | 7 | 5 | 2 | 0 | 0 | 0 | | 3PT% | | 11.1 |
| 9 | Duncan Powell | G | 30:45 | 4-9 | 0-2 | 3-4 | | | 4 | 2 | 0 | 11 | 1 | 1 | 1 | 0 | 0 | -12 | FT% | 10-15 | 66.7 |
| 31 | Jaeden Mustaf | | 29:30 | 5-11 | 1-2 | 5-8 | 3 | 9 | 12 | 2 | 6 | 16 | 2 | 0 | 0 | 0 | 0 | -19 -12 | GM FG% | 22-53 | 41.5 |
| 3 | | | | | 1 | | 1 | | - 1 | | - | | - 1 | _ | ٠ | - | - | | 3PT% | | 26. |
| 30 | Ibrahim Souare | | 00:30 | 0-0 | 0-0 | 0-0 | 0 | 0 | 0 | 0 | 0 | 0 | 0 | 0 | 0 | 0 | 0 | -3 | FT% | 12-18 | 66. |
| Tear | | | | | | | 0 | 3 | 3 | | | 0 | | 1 | | | | _ | Dea | Ball Rebo | ounds: |
| Tota | ıls | | | 22-53 | 5-19 | 12-18 | 7 | 26 | 33 | 22 | 16 | 61 | 9 | 11 | 4 | 4 | 1 | -15 | | | |
| | | | | | | | | | | | | Tech | nica | l Fo | uls:l | Bench | 2 ⁿ | ¹ 6:03 | | | |
| Oklah | ioma - 76 | | Re | cord: 8- | 0 | | | | | | | | | | | | | | | | |
| | | | | FG | 3P | FT | | | unds | | uls | | ۸۹ | то | ет | Blo | cks | +/- | Shoo | ing By Pe | eriod |
| NO. | Name | | Min | M-A | M-A | M-A | 0 | R DF | R TOT | PF | FD | | 73 | | ٥. | BS | ВА | T /- | 1st FG% | 8-25 | 32.0 |
| | Sam Godwin | F | 18:28 | 0-2 | 0-0 | 2-2 | 1 | 3 | 4 | 4 | 2 | 2 | 0 | 3 | 0 | 0 | 0 | 7 | 3PT% | 5-14 | 35. |
| 14 | Jalon Moore | F | 36:16 | 3-10 | 0-3 | 9-10 | 4 | 7 | 11 | 2 | 6 | 15 | 1 | 2 | 1 | 0 | 1 | 12 | FT% | 9-11 | 81.8 |
| 0 | Jeremiah Fears | G | 24:27 | 4-11 | 0-3 | 10-11 | 1 2 | 2 3 | - 5 | 2 | 6 | 18 | 3 | 2 | 2 | 0 | 1 | 14 | 2 nd FG% | 12-27 | 44. |

| | | | FG | 3P | FT | Re | bou | ınds | Fo | uls | ТР | ۸. | то | от | Blo | cks | +/- |
|------|-------------------|-------|-------|-------|-------|----|-----|------|----|-----|----|----|------|------|------|--------|-----|
| NO. | Name | Min | M-A | M-A | M-A | OR | DR | TOT | PF | FD | IP | AS | 10 | 51 | BS | BA | +/- |
| 10 | Sam Godwin F | 18:28 | 0-2 | 0-0 | 2-2 | 1 | 3 | 4 | 4 | 2 | 2 | 0 | 3 | 0 | 0 | 0 | 7 |
| 14 | Jalon Moore F | 36:16 | 3-10 | 0-3 | 9-10 | 4 | 7 | 11 | 2 | 6 | 15 | 1 | 2 | 1 | 0 | 1 | 12 |
| 0 | Jeremiah Fears G | 24:27 | 4-11 | 0-3 | 10-11 | 2 | 3 | 5 | 2 | 6 | 18 | 3 | 2 | 2 | 0 | 1 | 14 |
| 1 | Kobe Elvis G | 30:17 | 4-8 | 4-8 | 0-0 | 0 | 4 | 4 | 2 | 1 | 12 | 2 | 0 | 3 | 0 | 0 | 10 |
| 15 | Duke Miles G | 20:31 | 4-7 | 2-4 | 1-2 | 0 | 0 | 0 | 3 | 2 | 11 | 0 | 0 | 1 | 0 | 0 | 11 |
| 35 | Glenn Taylor Jr. | 28:05 | 1-5 | 0-2 | 1-1 | 0 | 4 | 4 | 1 | 1 | 3 | 1 | 0 | 0 | 0 | 2 | 7 |
| 2 | Brycen Goodine | 19:21 | 3-7 | 3-6 | 2-2 | 0 | 0 | 0 | 1 | 2 | 11 | 0 | 0 | 0 | 0 | 0 | 6 |
| 45 | Luke Northweather | 20:33 | 1-2 | 1-2 | 1-2 | 0 | 2 | 2 | 0 | 1 | 4 | 0 | 0 | 1 | 1 | 0 | 10 |
| 5 | Mohamed Wague | 01:38 | 0-0 | 0-0 | 0-0 | 0 | 0 | 0 | 1 | 0 | 0 | 0 | 0 | 0 | 0 | 0 | -2 |
| 7 | Dayton Forsythe | 00:24 | 0-0 | 0-0 | 0-0 | 0 | 0 | 0 | 0 | 0 | 0 | 0 | 0 | 0 | 0 | 0 | 0 |
| Tea | m | | | • | | 2 | 5 | 7 | | | 0 | | 0 | | | | |
| Tota | nis | | 20-52 | 10-28 | 26-30 | 9 | 28 | 37 | 16 | 21 | 76 | 7 | 7 | 8 | 1 | 4 | 15 |
| | | | | • | • | | | | | | | т | ohni | loo! | Eard | ou:NI/ | ONE |

| | GT | OU | Points from | GT | OU | | | | |
|-----------------|----------------------------|---------------------------|---------------|----|----|-------|--------|-----|----------------|
| ggest lead | 11 (1 st 12:40) | 15 (2 nd 1:33) | Turnovers | 10 | 13 | Perio | a by F | 2nd | Scoring TOT |
| est Scoring Run | 6(1 st 14:33) | 14(2 nd 16:25) | | 30 | 16 | - | | | |
| ad Changes | | 3 | Second Chance | 4 | 4 | GT | 34 | 27 | 61 |
| mes Tied | | 1 | Fast Breaks | 3 | 13 | OU | 30 | 46 | 76 |
| me with Lead | 21:50 | 17:10 | Bench | 27 | 18 | 00 | 30 | 40 | /6 |
| | | | | | | | | | |

| FT% | 9-11 | 81.8% |
|---------------------|-----------|------------|
| 2 nd FG% | 12-27 | 44.4% |
| 3PT% | 5-14 | 35.7% |
| FT% | 17-19 | 89.5% |
| GM FG% | 20-52 | 38.5% |
| 3PT% | 10-28 | 35.7% |
| FT% | 26-30 | 86.7% |
| Dead | Ball Rebo | unds: 1, 0 |
| | | |

NC44

2024-25 BOX SCORES

Georgia Tech at North Carolina 12/07/24 Dean Smith Center, Chapel Hill 2024-25 Men's Basketball NC44 | Record: 4-5 (0-1) | Reco Georgia Tech - 65 \$hooting By Period | 14 FG% | 12.35 | 34.3% | 3PT% | 4-11 | 36.4% | FF% | 2-4 | 50% | 3PT% | 4-16 | 25.0% | FF% | 15-20 | 75% | GM FG% | 20-64 | 31.3% | 3PT% | 8-27 | 29.6% | FF% | 17-24 | 70.8% | Dead Ball Behanders | 4.00 | 4.00 | 4.00 | 4.00 | 4.00 | 4.00 | 4.00 | 4.00 | 4.00 | 4.00 | 4.00 | 4.00 | 4.00 | 4.00 | 4.00 | 4.00 | 4.00 | 4.00 | 4.00 | 4.00 | 4.00 | 4.00 | 4.00 | 4.00 | 4.00 | 4.00 | 4.00 | 4.00 | 4.00 | 4.00 | 4.00 | 4.00 | 4.00 | 4.00 | 4.00 | 4.00 | 4.00 | 4.00 | 4.00 | 4.00 | 4.00 | 4.00 | 4.00 | 4.00 | 4.00 | 4.00 | 4.00 | 4.00 | 4.00 | 4.00 | 4.00 | 4.00 | 4.00 | 4.00 | 4.00 | 4.00 | 4.00 | 4.00 | 4.00 | 4.00 | 4.00 | 4.00 | 4.00 | 4.00 | 4.00 | 4.00 | 4.00 | 4.00 | 4.00 | 4.00 | 4.00 | 4.00 | 4.00 | 4.00 | 4.00 | 4.00 | 4.00 | 4.00 | 4.00 | 4.00 | 4.00 | 4.00 | 4.00 | 4.00 | 4.00 | 4.00 | 4.00 | 4.00 | 4.00 | 4.00 | 4.00 | 4.00 | 4.00 | 4.00 | 4.00 | 4.00 | 4.00 | 4.00 | 4.00 | 4.00 | 4.00 | 4.00 | 4.00 | 4.00 | 4.00 | 4.00 | 4.00 | 4.00 | 4.00 | 4.00 | 4.00 | 4.00 | 4.00 | 4.00 | 4.00 | 4.00 | 4.00 | 4.00 | 4.00 | 4.00 | 4.00 | 4.00 | 4.00 | 4.00 | 4.00 | 4.00 | 4.00 | 4.00 | 4.00 | 4.00 | 4.00 | 4.00 | 4.00 | 4.00 | 4.00 | 4.00 | 4.00 | 4.00 | 4.00 | 4.00 | 4.00 | 4.00 | 4.00 | 4.00 | 4.00 | 4.00 | 4.00 | 4.00 | 4.00 | 4.00 | 4.00 | 4.00 | 4.00 | 4.00 | 4.00 | 4.00 | 4.00 | 4.00 | 4.00 | 4.00 | 4.00 | 4.00 | 4.00 | 4.00 | 4.00 | 4.00 | 4.00 | 4.00 | 4.00 | 4.00 | 4.00 | 4.00 | 4.00 | 4.00 | 4.00 | 4.00 | 4.00 | 4.00 | 4.00 | 4.00 | 4.00 | 4.00 | 4.00 | 4.00 | 4.00 | 4.00 | 4.00 | 4.00 | 4.00 | 4.00 | 4.00 | 4.00 | 4.00 | 4.00 | 4.00 | 4.00 | 4.00 | 4.00 | 4.00 | 4.00 | 4.00 | 4.00 | 4.00 | 4.00 | 4.00 | 4.00 | 4.00 | 4.00 | 4.00 | 4.00 | 4.00 | 4.00 | 4.00 | 4.00 | 4.00 | 4.00 | 4.00 | 4.00 | 4.00 | 4.00 | 4.00 | 4.00 | 4.00 | 4.00 | 4.00 | 4.00 | 4.00 | 4.00 | 4.00 | 4.00 | 4.00 | 4.00 | 4.00 | 4.00 | 4.00 | 4.00 | 4.00 | 4.00 | 4.00 | 4.00 | 4.00 | 4.00 | 4.00 | 4.00 | 4.00 | 4.00 | 4.00 | 4.00 | 4.00 | 4.00 | 4.00 | 4.00 | 4.00 | 4.00 | 4.00 | 4.00 | 4.00 | 4.00 | 4.00 | 4.00 | 4.00 | NO. Name NO. Name

11 Baye Ndongo

45 Doryan Onwuchekwa

0 Lance Terry

1 Naithan George

9 Luke O'Brien

3 Jaeden Mustaf

31 Duncan Powell

30 Ibrahim Souare 20-64 8-27 17-24 11 26 37 20 18 65 9 14 5 4

| North | Carolina - 68 | | Re | cord: 5- | 4 (1-0) | | | | | | | | | | | | | |
|-------|------------------|---|-------|----------|---------|-------|----|-----|-----|----|-----|----|----|------|------|-----|-------|-----|
| | | | | FG | 3P | FT | Re | bοι | nds | Fo | uls | TD | AS | τ0 | ОТ. | Blo | ocks | +/- |
| NO. | Name | | Min | M-A | M-A | M-A | OR | DR | TOT | PF | FD | IP | AS | 10 | 51 | BS | BA | +/- |
| 22 | Ven-Allen Lubin | F | 16:06 | 2-2 | 0-0 | 1-3 | 2 | 6 | 8 | 5 | 2 | 5 | 0 | 1 | 1 | 1 | 0 | 3 |
| 3 | Elliot Cadeau | G | 28:28 | 4-13 | 1-6 | 0-0 | 1 | 5 | 6 | 2 | 3 | 9 | 4 | 7 | 3 | 1 | 0 | 8 |
| 4 | RJ Davis | G | 37:59 | 5-15 | 2-8 | 4-5 | 1 | 6 | 7 | 3 | 3 | 16 | 3 | 2 | 2 | 0 | 2 | 2 |
| 7 | Seth Trimble | G | 33:37 | 5-6 | 1-1 | 8-9 | 3 | 4 | 7 | 2 | 6 | 19 | 0 | 0 | 4 | 0 | 0 | 9 |
| 9 | Drake Powell | G | 14:37 | 0-2 | 0-2 | 0-0 | 0 | 1 | 1 | 2 | 1 | 0 | 1 | 2 | 0 | 0 | 0 | -7 |
| 13 | Jalen Washington | | 19:50 | 1-2 | 0-0 | 0-0 | 1 | 5 | 6 | 1 | 1 | 2 | 0 | 2 | 1 | 0 | 0 | 6 |
| 11 | lan Jackson | | 26:42 | 5-14 | 1-4 | 4-4 | 1 | 1 | 2 | 1 | 2 | 15 | 1 | 1 | 0 | 0 | 2 | -2 |
| 24 | Jae'Lyn Withers | | 16:29 | 1-4 | 0-2 | 0-0 | 0 | 6 | 6 | 2 | 2 | 2 | 1 | 3 | 0 | 0 | 0 | -9 |
| 5 | Cade Tyson | | 04:55 | 0-1 | 0-1 | 0-0 | 0 | 0 | 0 | 0 | 0 | 0 | 0 | 0 | 0 | 0 | 0 | 9 |
| 2 | James Brown | | 01:16 | 0-0 | 0-0 | 0-0 | 0 | 0 | 0 | 0 | 0 | 0 | 0 | 0 | 0 | 0 | 0 | -4 |
| Tear | n | | | | | | 4 | 1 | 5 | | | 0 | | 0 | | | | |
| Tota | ıls | | | 23-59 | 5-24 | 17-21 | 13 | 35 | 48 | 18 | 20 | 68 | 10 | 18 | 11 | 2 | 4 | 3 |
| | | | | | | | | | | | | | Te | echn | ical | Fou | ls::N | ONE |

| +/- | Shooti | ng By Pe | eriod |
|-----|---------------------|-----------|------------|
| +/- | 1st FG% | 12-27 | 44.4% |
| 3 | 3PT% | 3-13 | 23.1% |
| 8 | FT% | 4-6 | 66.7% |
| 2 | 2 nd FG% | 11-32 | 34.4% |
| 9 | 3PT% | 2-11 | 18.2% |
| -7 | FT% | 13-15 | 86.7% |
| 6 | GM FG% | 23-59 | 39.0% |
| -2 | 3PT% | 5-24 | 20.8% |
| -9 | FT% | 17-21 | 81.0% |
| 9 | Dead | Ball Rebo | unds: 1, 1 |
| -4 | | | |

| | GT | UNC | Poi |
|------------------|---------------------------|--------------------------|------|
| Biggest lead | 8 (1 st 12:00) | 7 (2 nd 1:11) | Tur |
| Best Scoring Run | 6(2 nd 12:29) | 13(1st 6:39) | Pair |
| Lead Changes | 9 |) | Sec |
| Times Tied | 10 | 2 | Fas |
| Time with Lead | 13:57 | 22:17 | Ber |
| | | | |

| Points from | GT | UNC | Period | by Pe | eriod S | Scoring |
|---------------|----|-----|--------|-------|---------|---------|
| Turnovers | 15 | 17 | | 1st | 2nd | TOT |
| Paint | 22 | 34 | | | 0.5 | 05 |
| Second Chance | 15 | 11 | GT | 30 | 35 | 65 |
| Fast Breaks | 5 | 16 | UNC | 31 | 37 | 68 |
| Bench | 9 | 19 | UNC | 31 | 3/ | 66 |

| 45 Dor 0 Lan 1 Nai | | | | | FG | 3P | FT | Re | bou | nds | Fo | uls | | | | | Blo | cks | | Shootii | ng By P | eriod |
|------------------------------------|--------------|---------------------------|---|----------------------|---------|--------|-------|------|-----------|-------|----|-----|-----------|------|-------|-------|------|-------|------|---------------------|----------|--------|
| 11 Bay 45 Dor 0 Lan 1 Nai | ma | | | Min | M-A | M-A | M-A | | DOU DR | | PF | FD | ΤP | AS | то | ST | BS | BA | +/- | 1st FG% | 9-28 | 32.1 |
| 45 Dor 0 Lan 1 Nai | ye Ndongo | | F | 18:51 | 2-4 | 0-0 | 0-2 | 1 | 4 | 5 | 2 | 2 | 4 | 0 | 3 | 0 | 1 | 0 | -20 | 3PT% | 4-13 | 30.8 |
| 0 Lan 1 Nai | | chokwa | | 07:53 | 0-1 | 0-1 | 0-0 | 0 | 0 | 0 | 3 | 0 | 0 | 0 | 0 | 0 | 0 | 0 | 1 | FT% | 4-4 | 10 |
| 1 Nai | nce Terry | | G | 34:28 | 7-16 | 2-7 | 1-2 | 1 | 3 | 4 | 0 | 3 | 17 | 2 | 3 | 0 | 1 | 0 | -10 | and FG% | 13-28 | 46.4 |
| | ithan Georg | | | 30:00 | 1-6 | 1-3 | 0-0 | 0 | 7 | 7 | 2 | 1 | 3 | 7 | 3 | 0 | 0 | 1 | -1 | 3PT% | 3-11 | 27. |
| | ke O'Brien | | G | 22:00 | 1-6 | 0-4 | 4-4 | 1 | 1 | 2 | 1 | 2 | 6 | 0 | 1 | 0 | 0 | 0 | -17 | FT% | 5-9 | 55.6 |
| 2 Jav | ian McCol | lum | | 23:08 | 1-5 | 1-4 | 0-0 | 0 | 2 | 2 | 2 | 0 | 3 | 2 | 1 | 1 | 0 | 1 | -22 | GM FG% | 22-56 | 39. |
| 31 Dur | ncan Powe | ı | | 12:22 | 2-2 | 2-2 | 0-0 | 0 | 5 | 5 | 0 | 0 | 6 | 2 | 2 | 0 | 0 | 0 | 4 | 3PT% | 7-24 | 29.2 |
| 12 Rya | an Mutomb | 0 | | 21:33 | 5-8 | 0-0 | 0-1 | 1 | 6 | 7 | 1 | 2 | 10 | 1 | 1 | 0 | 2 | 2 | 2 | FT% | 9-13 | 69.2 |
| 3 Jae | eden Musta | f | | 26:30 | 3-8 | 1-3 | 4-4 | 2 | 4 | 6 | 4 | 4 | 11 | 0 | 1 | 0 | 0 | 0 | 1 | Dead | Ball Reb | ounds: |
| 10 Dar | rrion Suttor | 1 | | 03:15 | 0-0 | 0-0 | 0-0 | 0 | 0 | 0 | 0 | 0 | 0 | 0 | 0 | 0 | 0 | 0 | 7 | | | |
| eam | | | | | | | | 2 | 2 | 4 | | | 0 | | 1 | | | | | 1 | | |
| otals | | | | | 22-56 | 7-24 | 9-13 | 8 | 34 | 42 | 15 | 14 | 60 | 14 | 16 | 1 | 4 | 4 | -11 | 1 | | |
| | | | | | | | | | | | _ | | | Т | echr | ical | Fou | ls::N | ONE | | | |
| orthwest | torn - 71 | | | Do. | cord: 8 | | | | | | | | | - | | | | | | | | |
| DIGIWES | cent - 71 | | | ne | FG | 3P | FT | R | ehoi | ınds | Fo | uls | | | | | Ric | cks | | Shooti | ng By P | eriod |
| IO. Nar | me | | | Min | M-A | M-A | M-A | | | тот | | FD | TP | AS | то | ST | BS | BA | +/- | 1 st FG% | 10-31 | 32. |
| | k Martinelli | | F | 38:15 | 7-12 | 2-3 | 0-0 | 0 | 3 | 3 | 2 | 0 | 16 | 3 | 1 | 1 | 0 | 0 | 12 | 3PT% | 5-12 | 41.7 |
| | tthew Nich | | | 21:36 | 2-4 | 0-0 | 0-2 | 3 | | 8 | 4 | 3 | 4 | 3 | 1 | 0 | 0 | 1 | 14 | FT% | 6-8 | 7 |
| | en Leach | | | 29:43 | 5-16 | 2-7 | 4-4 | 0 | 1 | 1 | 3 | 4 | 16 | 2 | 2 | 1 | 1 | 0 | 18 | 2nd FG% | 16-34 | 47. |
| | Berry | | G | 36:15 | 4-8 | 3-5 | 0-0 | 0 | 5 | 5 | 0 | 2 | 11 | 2 | 0 | 3 | 0 | 1 | 9 | 3PT% | 4-10 | 40.0 |
| | ooks Barnhi | | | 37:12 | 6-18 | 2-5 | 6-10 | 1 | 9 | 10 | 1 | 6 | 20 | 3 | 1 | 3 | 3 | 1 | 13 | FT% | 4-8 | 51 |
| 20 Jus | stin Mullins | | i | 19:35 | 1-3 | 0-1 | 0-0 | 1 | 1 | 2 | 1 | 0 | 2 | 0 | 0 | 0 | 0 | 0 | -10 | GM FG% | 26-65 | 40.0 |
| 33 Luk | ke Hunger | | | 17:25 | 1-4 | 0-1 | 0-0 | 1 | 0 | 1 | 3 | 0 | 2 | 5 | 1 | 1 | 0 | 1 | -1 | 3PT% | 9-22 | 40.5 |
| eam | | | | | | | | 3 | 3 | 6 | | | 0 | | 0 | | | | | FT% | 10-16 | 62.5 |
| otals | | | | | 26-65 | 9-22 | 10-16 | 9 | 27 | 36 | 14 | 15 | 71 | 18 | 6 | 9 | 4 | 4 | 11 | Dead | Ball Reb | ounds: |
| | | | | | | | | _ | | | | | _ | т | echr | ical | Fou | le··N | ONE | | | |
| | | GAT | _ | NTV | | | | | | | | | | | CCIII | licai | . 00 | 13 | CIVE | - | | |
| | | _ | + | _ | _ | Points | from | | G.A | TN | TW | Pe | rioc | by l | Perio | d S | cori | na | | | | |
| liggest | | 0 (1 st 20:00) | | 2 (2 nd 6 | | Turno | vers | | 6 | 1 | 11 | Ħ | | 1s | | nd | TO | | | | | |
| est Sco | oring Run | 7(2 nd 10:45 | 1 | 1(1 st 14 | 1:50) | Paint | | | 28 | 3 2 | 28 | t. | | 1. | 1 | | | | | | | |
| ead Ch | anges | | 0 | | | Secor | d Cha | ince | 4 | | 6 | 0 | TA | 26 | 5 3 | 34 | 60 | ١ | | | | |
| imes Ti | ied | | 0 | | | Fast E | reaks | | 0 | 1 | 19 | 1. | TW | 31 | | 10 | 71 | | | | | |
| | th Lead | 00:00 | т | | | | | | | | | | | | | | | | | | | |
| | | | 1 | 39:4 | 2 | Bench | 1 | | 30 |) . | 4 | 1 | • • • • • | " | | .~ | ′ ' | | | | | |

Georgia Tech at Northwestern

| (| 21C | | | | | _ | UN | IBC 8/24 N | at G | eor | gia | Te | ch | | | | | | | Game D | ime: 7:30 Juration: 2 Idance: 3, |
|------|-------------------|---|-------|-----------|-----------|-----------|----------|---------------|-------------|----------|-----------|----|----|-----|------|-----------|------------|--------|---------------------|-------------------|--|
| JMB | C - 82 | | R | ecord: | 7-6 | | | | | | | | | | | | Clare | nce Ar | mstrong, Chuc | k Jones, Ci | ourtney Gr |
| NO. | Name | | Min | FG M-A | 3P M-A | FT M-A | Re OR | bou DR | ınds тот | Fo PF | uls FD | ΤP | AS | то | ST | Blo BS | cks BA | +/- | Shoot 1st FG% | ing By P 13-30 | eriod 43.3% |
| 2 | Josh Odunowo | F | 21:19 | 1-5 | 0-0 | 0-0 | 2 | 2 | 4 | 2 | 0 | 2 | 1 | 4 | 1 | 0 | 2 | -19 | 3PT% | | 31.3% |
| 6 | Louie Jordan | F | 31:17 | 5-10 | 5-10 | 2-4 | 0 | 4 | 4 | 1 | 3 | 17 | 3 | 1 | 0 | 0 | 0 | -4 | FT% | 3-6 | 50% |
| 1 | Ace Valentine | G | 37:06 | 7-10 | 1-2 | 1-2 | 0 | 3 | 3 | 4 | 2 | 16 | 4 | 4 | 3 | 0 | 1 | -3 | 2 nd FG% | 17-28 | 60.79 |
| 23 | Bryce Johnson | G | 35:25 | 8-15 | 2-5 | 3-4 | 0 | 5 | 5 | 1 | 4 | 21 | 4 | 1 | 2 | 0 | 1 | -5 | 3PT% | | 55.69 |
| 24 | Marcus Banks | G | 22:26 | 3-8 | 2-6 | 0-0 | 0 | 2 | 2 | 2 | 0 | 8 | 0 | 2 | 1 | 0 | 0 | -11 | FT% | 9-13 | 69.29 |
| 10 | Devan Sapp | | 10:54 | 1-4 | 0-2 | 0-0 | 0 | 1 | 1 | 1 | 0 | 2 | 0 | 0 | 0 | 0 | 0 | 3 | GMFG% | 30-58 | 51.79 |
| 20 | JC Harris | | 04:30 | 1-1 | 0-0 | 0-0 | 0 | 0 | 0 | 0 | 0 | 2 | 0 | 0 | 0 | 0 | 0 | -7 | 3PT% | | 40.09 |
| 4 | Marlon Short | | 19:13 | 1-2 | 0-0 | 4-6 | 0 | 1 | 1 | 3 | 4 | 6 | 5 | 0 | 0 | 0 | 1 | 3 | FT% | 12-19 | 63.29 |
| 0 | Regimantas Ciunys | | 14:40 | 3-3 | 0-0 | 2-3 | 0 | 2 | 2 | 4 | 2 | 8 | 1 | 0 | 2 | 0 | 0 | 3 | Dead | Ball Rebo | unds: 2 |
| 3 | Chaydon Stone | | 02:56 | 0-0 | 0-0 | 0-0 | 0 | 0 | 0 | 1 | 0 | 0 | 0 | 1 | 0 | 0 | 0 | -5 | | | |
| 5 | Daylon Dickerson | | 00:14 | 0-0 | 0-0 | 0-0 | 0 | 0 | 0 | 0 | 0 | 0 | 0 | 0 | 0 | 0 | 0 | 0 | | | |
| ea | m | | | | | | 3 | 1 | 4 | | | 0 | | 0 | | | | | | | |
| Γota | als | | | 30-58 | 10-25 | 12-19 | 5 | 21 | 26 | 19 | 15 | 82 | 18 | 13 | 9 | 0 | 5 | -9 | | | |
| eor | gia Tech - 91 | | R | ecord: | 5-6 | | | | | | | | Te | chn | ical | Fou | ls: N | ONE | | | |
| NO. | Name | | Min | FG M-A | 3P M-A | | | | nds TOT | | | | AS | то | ST | Blo | ocks BA | +/- | Shoot | ing By P 21-34 | eriod 61.89 |

| Georgia Tech - 91 | F | Record: | 5-6 | | | | | | | | | | | | | | | | |
|-------------------|---------|---------|------|-------|----|-----|-----|----|-----|----|----|----|-----|-----|-----|-----|---------|----------|----------|
| | | FG | 3P | FT | Re | bou | nds | Fo | uls | Ŧ | 40 | то | от. | Blo | cks | +/- | Shootin | ng By Po | eriod |
| NO. Name | Min | M-A | M-A | M-A | OR | DR | TOT | PF | FD | IP | AS | 10 | 51 | BS | BA | +/- | 1st FG% | 21-34 | 61.8% |
| 11 Baye Ndongo | F 29:25 | 7-15 | 0-0 | 3-5 | 6 | 3 | 9 | 1 | 3 | 17 | 4 | 3 | 3 | 1 | 0 | 3 | 3PT% | 4-6 | 66.7% |
| 12 Ryan Mutombo | C 13:09 | 2-5 | 0-0 | 2-3 | 3 | 4 | 7 | 1 | 3 | 6 | 0 | 2 | 0 | 2 | 0 | -2 | FT% | 7-10 | 70% |
| Lance Terry | G 34:12 | 5-10 | 3-5 | 2-2 | 1 | 4 | 5 | 3 | 3 | 15 | 3 | 4 | 1 | 0 | 0 | 6 | 2nd FG% | 11-27 | 40.7% |
| Naithan George | G 28:29 | 5-9 | 2-5 | 6-6 | 0 | 3 | 3 | 2 | 3 | 18 | 8 | 3 | 2 | 0 | 0 | 1 | 3PT% | 4-10 | 40.0% |
| 3 Jaeden Mustaf | G 34:04 | 7-14 | 1-3 | 0-2 | 1 | 4 | 5 | 4 | 1 | 15 | 5 | 1 | 1 | 0 | 0 | 1 | FT% | 12-19 | 63.2% |
| 9 Luke O'Brien | 18:45 | 2-2 | 2-2 | 1-2 | 1 | 3 | 4 | 2 | 1 | 7 | 1 | 0 | 0 | 0 | 0 | 20 | GMFG% | 32-61 | 52.5% |
| 2 Javian McCollum | 18:08 | 1-3 | 0-1 | 3-4 | 0 | 1 | 1 | 1 | 2 | 5 | 3 | 0 | 0 | 0 | 0 | 11 | 3PT% | 8-16 | 50.0% |
| 31 Duncan Powell | 12:28 | 3 2-2 | 0-0 | 0-1 | 1 | 3 | 4 | 0 | 1 | 4 | 0 | 1 | 0 | 1 | 0 | 2 | FT% | 19-29 | 65.5% |
| 10 Darrion Sutton | 11:20 | 1-1 | 0-0 | 2-4 | 1 | 2 | 3 | 1 | 2 | 4 | 0 | 0 | 0 | 1 | 0 | 3 | Dead B | all Rebo | unds: 4, |
| Team | • | | | | 0 | 1 | 1 | | | 0 | | 0 | | | | | | | |
| Totals | | 32-61 | 8-16 | 19-29 | 14 | 28 | 42 | 15 | 19 | 91 | 24 | 14 | 7 | 5 | 0 | 9 | | | |
| | | • | | | _ | | | | | | _ | | _ | _ | | | | | |

| | | | | | rec | fiffical Foul | s: IVC | INE | |
|------------------|-----------------|----------------------------|---------------|-------|--------|---------------|--------|-----|-----|
| | UMBC | GaTech | Points from | LIMBC | GaTech | Period by | Davi | -46 | |
| Biggest lead | 9 (1 st 16:34) | 22 (2 nd 14:50) | Turnovers | 16 | 25 | Period by | | 2nd | TOT |
| Best Scoring Run | 11 (1 st 16:34) | 19 (1 st 12:24) | Paint | 32 | 42 | | | | |
| Lead Changes | | 2 | Second Chance | 3 | 5 | UMBC | 34 | 48 | 82 |
| Times Tied | | 0 | Fast Breaks | 32 | 12 | GaTech | 53 | 38 | 91 |
| Time with Lead | 03:52 | 34:25 | Bench | 18 | 20 | Garecn | 53 | 30 | 91 |
| | | | | | | | | | |

| _ | | | | | | | | | | | | | | | | | | | | | |
|---|---|---|--|---|---|---|---|---|---|---|--|---|--|--------------------------------|---|--|--|---|---|---|--|
| Duke | e - 82 | | R | ecord: 1 | | | | | | | | | | | | | | | | | |
| | | | | FG | 3P | FT | | bou | | | | РΙΑ | STO | ST | | ocks | +/- | | | ng By P | |
| | . Name | | Min | M-A | M-A | M-A | _ | DR | | PF | FD | | | | BS | | | 1 st F | | 15-24 | 62.5 |
| 2 | Cooper Flagg | F | 28:24 | 5-11 | 1-3 | 2-4 | 0 | 4 | 4 | 3 | 6 1 | | 2 3 | 0 | 0 | 1 | 22 | | °T% | 6-13 | 46.2 |
| 9 | Khaman Malua | | 20:37 | 5-5 | 0-0 | 5-6 | 6 | 2 | 8 | 2 | | 5 | 2 3 | 0 | 1 | 0 | 20 | - | ۲% | 5-9 | 55.6 |
| 5 | Tyrese Procto | r G | 28:26 | 4-7 | 1-4 | 1-3 | 0 | 2 | 2 | 2 | | 0 : | 2 2 | 1 | 0 | 0 | 17 | 2 nd F | | 16-31 | 51.6 |
| 7 | Kon Knueppel | G | 32:22 | 7-11 | 4-8 | 0-0 | 0 | 4 | 4 | 2 | | | 5 0 | 1 | 1 | 0 | 19 | | РΤ% | 4-12 | 33.3 |
| 14 | Sion James | G | 24:06 | 3-6 | 1-1 | 0-0 | 1 | 4 | 5 | 0 | | | 4 0 | 1 | 0 | 3 | 8 | | ۳% | 5-6 | 83.3 |
| 3 | Isaiah Evans | | 18:51 | 2-4 | 2-3 | 2-2 | 0 | 0 | 0 | 2 | 1 | 3 1 | 0 0 | 0 | 0 | 1 | 21 | GMF | | 31-55 | 56.4 |
| 6 | Maliq Brown | | 18:09 | 1-2 | 0-1 | 0-0 | 0 | 2 | 2 | 0 | 0 | 2 : | 2 0 | 1 | 1 | 0 | 1 | | ντ% Γ% | 10-25 10-15 | 40.0 66.7 |
| 1 | Caleb Foster | | 13:06 | 2-4 | 1-2 | 0-0 | 0 | 4 | 4 | 1 | 0 | 5 | 1 2 | 0 | 0 | 0 | 10 | | | all Rebo | |
| 18 | Mason Gillis | | 08:27 | 2-4 | 0-2 | 0-0 | 1 | 2 | 3 | 1 | 0 | 1 | 1 0 | 1 | 0 | 0 | 1 | D | ead E | all Rebo | unds: 3 |
| 8 | Darren Harris | | 03:09 | 0-1 | 0-1 | 0-0 | 0 | 0 | 0 | 0 | 0 |) (| 0 0 | 0 | 0 | 0 | 3 | | | | |
| 21 | Patrick Ngongl | oa | 03:09 | 0-0 | 0-0 | 0-0 | 0 | 2 | 2 | 0 | 0 |) (| 0 0 | 0 | 0 | 0 | 3 | | | | |
| 13 | Cameron Shel | ffield | 01:14 | 0-0 | 0-0 | 0-0 | 0 | 0 | 0 | 0 | 0 |) | 1 0 | 0 | 0 | 0 | 5 | | | | |
| Tea | ım | | | | | | 0 | 2 | 2 | | - 1 |) | 0 | | | | | | | | |
| | | | | 31-55 | 10-25 | 10-15 | 5 8 | 28 | 36 | 13 | | 2 2 | 0 10 |) 5 | 3 | 5 | 26 | | | | |
| Tot | als | | | 0.00 | 10-20 | 10-10 | 0 | 20 | 00 | 13 | 15 8 | _ | | | _ | _ | | | | | |
| | | | | | | | 0 0 | 20 | 50 | 13 | 15 8 | _ | echi | | _ | _ | | | | | |
| | als rgia Tech - 56 | | | ecord: | | 2) | | | | | la l | , | echi | nical | Fou | ıls: N | ONE | Sh | ootir | na Bv P | eriod |
| Seoi | | | | ecord: 5 | 5-7 (0-2 | 2) | Reb | ooun | ds | | ls _{TI} | , | echi | nical | Fou | _ | | Sh 1st Fe | | ng By P 14-30 | |
| Seoi NO | rgia Tech - 56 | F | Min | ecord: | 5-7 (0-2 3P |) FT | Reb | oun DR T | ds | Fou PF I | ls _{TI} | AS | echi TO | nical | Fou | ils: N | ONE | 1 st F | | | 46.7 |
| NO | rgia Tech - 56 Name Baye Ndongo | | Min 31:24 | FG M-A 6-11 | 5-7 (0-2 3P M-A | FT M-A | Reb OR I | oun DR T | ds ot | Fou PF I | Is D | AS | TO 3 | ST 1 | For Blo | ils: N | +/- -12 | 1 st Fe | 3% | 14-30 | 46.7 42.9 |
| NO | rgia Tech - 56 Name Baye Ndongo Ryan Mutombo | | Min 31:24 14:40 | FG M-A | 5-7 (0-2 3P M-A 1-2 0-0 | FT M-A | Relation 0 | ooun DR T | ds ot | Fou PF I | ls D | AS 4 | TO 3 1 | ST | Blo BS | Ils: Nocks BA | +/- -12 -13 | 1 st Fe | 3% PT% F% | 14-30 3-7 | 46.7 42.9 83.3 |
| NO 11 12 | ngia Tech - 56 Name Baye Ndongo Ryan Mutombo Lance Terry | o C | Min 31:24 14:40 31:36 | FG M-A 6-11 1-3 3-9 | 5-7 (0-2 3P M-A 1-2 | FT M-A 1-1 0-0 | Reb OR 1 0 3 | DR T | ds ot 1 | Fou PF I 3 2 | Is TI 3 14 0 2 | AS 4 0 | TO 3 1 0 | ST 1 0 1 | Blo BS 2 2 0 | ocks BA 0 | +/- -12 -13 -18 | 1 st Fi 3F 2 nd Fi | 3% PT% F% | 14-30 3-7 5-6 | 46.7 42.9 83.3 25.0 |
| NO 11 12 0 | rgia Tech - 56 Name Baye Ndongo Ryan Mutombo | o C G e G | Min 31:24 14:40 31:36 26:09 | FG M-A 6-11 1-3 | 5-7 (0-2 3P M-A 1-2 0-0 1-4 | FT M-A 1-1 0-0 0-0 | Reb OR I | DR T | dis or 1 | Fou PF I 3 2 1 | Is TI 3 14 0 2 7 | AS 4 0 0 | 3 1 0 1 | ST 1 0 | Blo BS 2 2 | ocks BA 0 1 | +/- -12 -13 -18 | 1 st F(3F 2 nd F(3F | 3% PT% F% 3% | 14-30 3-7 5-6 7-28 | 46.7 42.9 83.3 25.0 30.0 |
| NO 11 12 0 | rgia Tech - 56 Name Baye Ndongo Ryan Mutombi Lance Terry Naithan Georg | G G e G | Min 31:24 14:40 31:36 26:09 | FG M-A 6-11 1-3 3-9 2-10 | 5-7 (0-2 3P M-A 1-2 0-0 1-4 0-3 | FT M-A 1-1 0-0 0-0 0-0 | Rel: 0R I 0 3 0 0 | DR TO | dis OT 1 6 0 | Fou PF I 3 2 1 2 4 | Is TI 3 14 0 2 2 7 1 4 | AS 4 0 0 4 1 | 3 1 0 1 2 | ST 1 0 1 0 0 | Blo BS 2 2 0 0 | ocks BA 0 1 1 | +/- -12 -13 -18 -18 | 1 st Fi 3F 2 nd Fi 3F F GM Fi | 3% PT% F% 3% PT% F% 3% | 14-30 3-7 5-6 7-28 3-10 3-4 21-58 | 46.7 42.9 83.3 25.0 30.0 75 36.2 |
| NO 11 12 0 1 3 | rgia Tech - 56 Name Baye Ndongo Ryan Mutombe Lance Terry Naithan Georg Jaeden Mustai | e G f G | Min 31:24 14:40 31:36 26:09 32:05 | FG M-A 6-11 1-3 3-9 2-10 2-9 2-3 | 3P M-A 1-2 0-0 1-4 0-3 1-1 | FT M-A 1-1 0-0 0-0 0-0 0-0 | Rel: 0R 1 0 3 0 0 0 | 00uni 0R T 1 3 0 3 1 | ds от 1 6 0 3 | Fou PF I 3 2 1 2 4 1 | Is TI 3 14 0 2 2 7 1 4 1 5 | AS 4 0 0 4 1 3 | 3 1 0 1 2 | ST 1 0 1 0 | Blo BS 2 2 0 0 | DCKS BA 0 1 1 0 | +/- -12 -13 -18 | 1 st Fi 3F 2 nd Fi 3F GM Fi 3F | 3% PT% F% 3% PT% F% 3% PT% | 14-30 3-7 5-6 7-28 3-10 3-4 21-58 6-17 | 46.7 42.9 83.3 25.0 30.0 75 36.2 35.3 |
| NO 11 12 0 1 3 2 | rgia Tech - 56 . Name Baye Ndongo Ryan Mutombi Lance Terry Naithan Georg Jaeden Mustal Javian McColli Duncan Powe | o C G e G f G um | Min 31:24 14:40 31:36 26:09 32:05 14:09 24:10 | FG M-A 6-11 1-3 3-9 2-10 2-9 | 3P M-A 1-2 0-0 1-4 0-3 1-1 2-3 | FT M-A 1-1 0-0 0-0 0-0 0-0 0-0 | Rel: 0R 1 0 3 0 0 0 0 | 00Uni 1 3 0 3 1 0 3 | tis 1 6 0 3 1 0 | Fou PF I 3 2 1 2 4 1 0 | Is TI 3 14 0 2 2 7 1 4 1 5 0 6 | AS 4 0 0 4 1 3 | 3 1 0 1 2 1 0 | ST 1 0 1 0 0 0 | Bic BS 2 2 0 0 0 0 0 | 0 1 1 0 1 0 | +/- -12 -13 -18 -18 -27 -10 | 1 st F(3F 2 nd F(3F GM F(3F | 3% PT% F% 3% PT% F% PT% | 14-30 3-7 5-6 7-28 3-10 3-4 21-58 6-17 8-10 | 46.7 42.9 83.3 25.0 30.0 75 36.2 35.3 80.0 |
| NO 11 12 0 1 3 2 31 30 | rgia Tech - 56 . Name Baye Ndongo Ryan Mutombi Lance Terry Naithan Georg Jaeden Mustal Javian McColli Duncan Powe | e G f G um II | Min 31:24 14:40 31:36 26:09 32:05 14:09 24:10 13:55 | FG M-A 6-11 1-3 3-9 2-10 2-9 2-3 3-10 2-2 | 5-7 (0-2 3P M-A 1-2 0-0 1-4 0-3 1-1 2-3 1-3 | PT M-A 1-1 0-0 0-0 0-0 0-0 0-0 6-7 0-0 | Reb 0R 1 0 3 0 0 0 0 0 2 | 00uni 0R T 1 3 0 3 1 0 3 4 | hds 11 | Fou 3 2 1 2 4 1 0 2 | Is TI 3 14 0 2 2 7 1 4 1 5 0 6 5 1: | AS 4 0 0 4 1 3 3 0 | 3 1 0 1 2 1 0 | ST 1 0 1 0 0 0 2 | Bic BS 2 2 0 0 0 0 | 0 1 1 0 1 0 0 | +/- -12 -13 -18 -18 -27 -10 -15 | 1 st F(3F 2 nd F(3F GM F(3F | 3% PT% F% 3% PT% F% PT% | 14-30 3-7 5-6 7-28 3-10 3-4 21-58 6-17 | 46.7 42.9 83.3 25.0 30.0 75 36.2 35.3 80.0 |
| NO 11 12 0 1 3 2 31 | rgia Tech - 56 Name Baye Ndongo Ryan Mutombi Lance Terry Naithan Georg Jaeden Mustal Javian McColli Duncan Powe brahim Souar Darrion Sutton | e G f G um II | Min 31:24 14:40 31:36 26:09 32:05 14:09 24:10 | FG M-A 6-11 1-3 3-9 2-10 2-9 2-3 3-10 | 5-7 (0-2 3P M-A 1-2 0-0 1-4 0-3 1-1 2-3 1-3 0-0 | FT M-A 1-1 0-0 0-0 0-0 0-0 0-0 0-0 6-7 | Ret: 0R I 0 3 0 0 0 0 0 2 0 | 0 1 3 1 0 3 4 0 0 | 11 1 66 0 1 1 1 1 1 1 1 1 1 1 1 1 1 1 1 | Fou 3 2 1 2 4 1 0 2 | Is TI 3 14 0 2 2 7 1 4 1 5 0 6 5 1: | AS A | 3 1 0 1 2 1 0 | ST 1 0 1 0 0 0 2 1 | Bld BS 2 2 0 0 0 0 0 1 1 | 0 1 1 0 1 0 0 0 | +/- -12 -13 -18 -18 -27 -10 -15 -9 | 1 st F(3F 2 nd F(3F GM F(3F | 3% PT% F% 3% PT% F% PT% | 14-30 3-7 5-6 7-28 3-10 3-4 21-58 6-17 8-10 | 46.7 42.9 83.3 25.0 30.0 75 36.2 35.3 80.0 |
| NO 11 12 0 1 3 2 31 30 10 | rgia Tech - 56 . Name Baye Ndongo Ryan Mutombe Lance Terry Naithan Georg Jaeden Mustal Javian McColle Duncan Powe brahim Souar Darrion Sutton | e G f G um II | Min 31:24 14:40 31:36 26:09 32:05 14:09 24:10 13:55 | FG M-A 6-11 1-3 3-9 2-10 2-9 2-3 3-10 2-2 | 3P M-A 1-2 0-0 1-4 0-3 1-1 2-3 1-3 0-0 0-1 | PT M-A 1-1 0-0 0-0 0-0 0-0 0-0 6-7 0-0 1-2 | Reb 00 3 0 0 0 0 2 0 0 0 4 | 00000000000000000000000000000000000000 | tis 11 15 15 15 15 15 15 1 | Fou 3 2 1 2 4 1 0 2 | Time | AS A | 3 1 0 1 2 1 0 1 0 1 0 1 1 | ST 1 0 1 0 0 0 2 1 | Bld BS 2 2 0 0 0 0 0 1 1 | 0 1 1 0 1 0 0 0 | +/- -12 -13 -18 -18 -27 -10 -15 -9 | 1 st F(3F 2 nd F(3F GM F(3F | 3% PT% F% 3% PT% F% PT% | 14-30 3-7 5-6 7-28 3-10 3-4 21-58 6-17 8-10 | 46.7° 42.9° 83.3° 25.0° 30.0° 75° 36.2° 35.3° 80.0° |
| NO 11 12 0 1 3 2 31 30 10 Tea | rgia Tech - 56 . Name Baye Ndongo Ryan Mutombe Lance Terry Naithan Georg Jaeden Mustal Javian McColle Duncan Powe brahim Souar Darrion Sutton | e G f G um II | Min 31:24 14:40 31:36 26:09 32:05 14:09 24:10 13:55 | ecord: \$ FG M-A 6-11 1-3 3-9 2-10 2-9 2-3 3-10 2-2 0-1 | 3P M-A 1-2 0-0 1-4 0-3 1-1 2-3 1-3 0-0 0-1 | PT M-A 1-1 0-0 0-0 0-0 0-0 0-0 6-7 0-0 1-2 | Reb 00 3 0 0 0 0 2 0 0 0 4 | 00000000000000000000000000000000000000 | tis 11 15 15 15 15 15 15 1 | Fou PF 1 3 2 1 2 4 1 0 2 0 | Time | AS A | 3 1 0 1 2 1 0 1 0 1 0 1 1 | ST 1 0 1 0 0 0 2 1 0 5 | Blc 88 2 2 0 0 0 0 0 1 0 0 5 | DCKS BA 0 1 1 0 0 0 0 0 0 3 | +/12 -13 -18 -18 -27 -10 -15 -9 -8 | 1 st F(3F 2 nd F(3F GM F(3F | 3% PT% F% 3% PT% F% PT% | 14-30 3-7 5-6 7-28 3-10 3-4 21-58 6-17 8-10 | 46.7 42.9 83.3 25.0 30.0 75 36.2 35.3 80.0 |
| NO 11 12 0 1 3 2 31 30 10 Tea | rgia Tech - 56 . Name Baye Ndongo Ryan Mutombe Lance Terry Naithan Georg Jaeden Mustat Javian McColle Duncan Powe brahim Souar Darrion Sutton m als | e G f G um II | Min 31:24 14:40 31:36 26:09 32:05 14:09 24:10 13:55 11:52 | ecord: \$ FG M-A 6-11 1-3 3-9 2-10 2-9 2-3 3-10 2-2 0-1 | 5-7 (0-2 3P M-A 1-2 0-0 1-4 0-3 1-1 2-3 1-3 0-0 0-1 | FT M-A 1-1 0-0 0-0 0-0 0-0 0-0 6-7 0-0 1-2 8-10 | Ret: 0R 1 0 3 0 0 0 0 2 0 0 0 4 9 | 00uni 00uni 11 13 00 33 11 00 33 44 00 11 | dis 1 | Fou PF 1 3 2 1 2 4 1 0 2 0 | TI TI TI TI TI TI TI TI TI TI | A\$ 4 4 0 0 0 4 1 1 3 3 0 0 0 0 0 0 1 1 1 1 1 1 1 1 1 1 | 3 TO 3 1 0 1 2 1 0 1 0 1 0 Technology | ST 1 0 1 0 0 0 2 1 0 0 5 mical | Bid BS 2 2 0 0 0 0 0 1 0 0 5 Fou | 0 0 0 0 0 0 0 0 0 0 0 0 0 0 0 0 0 0 0 | +/12 -13 -18 -18 -27 -10 -15 -9 -8 -26 ONE | 1st Ff 3F Ff 2nd Ff 3F GM Ff 3F D | 3% PT% F% 3% PT% F% PT% | 14-30 3-7 5-6 7-28 3-10 3-4 21-58 6-17 8-10 | 46.7 42.9 83.3 25.0 30.0 75 36.2 35.3 80.0 |
| NO 11 12 0 1 3 2 31 30 10 Tea | rgia Tech - 56 . Name Baye Ndongo Ryan Mutombe Lance Terry Naithan Georg Jaeden Mustal Javian McColle Duncan Powe brahim Souar Darrion Sutton | o C G e G f G um II e | Min 31:24 14:40 31:36 26:09 32:05 14:09 24:10 13:55 11:52 | FG M-A 6-11 1-3 3-9 2-10 2-9 2-3 3-10 2-2 0-1 | 5-7 (0-2 3P M-A 1-2 0-0 1-4 0-3 1-1 2-3 1-3 0-0 0-1 | PT M-A 1-1 0-0 0-0 0-0 0-0 0-0 6-7 0-0 1-2 | Ret 0 3 0 0 0 0 0 0 0 0 4 9 0 0 0 0 0 0 0 0 0 0 | 00000000000000000000000000000000000000 | dis 1 1 6 6 6 6 6 6 6 6 | Fou PF 1 3 2 1 2 4 1 0 2 0 | Time | AS A | 3 TO 3 1 0 1 2 1 0 1 0 1 0 Technology | ST 1 0 1 0 0 0 2 1 0 0 5 mical | Bid BS 2 2 0 0 0 0 1 0 5 Fou | 0 cks BA 0 1 1 0 0 0 0 0 3 alls: N | +/12 -13 -18 -18 -27 -10 -15 -9 -8 -26 ONE | 1 st F ^d 3F 2 nd F ^d 3F GM F ^d 3F D ^d | 3% PT% F% 3% PT% F% PT% | 14-30 3-7 5-6 7-28 3-10 3-4 21-58 6-17 8-10 | 46.7 42.9 83.3 25.0 30.0 75 36.2 35.3 80.0 |
| NO 11 12 0 1 3 2 31 30 10 Tea | rgia Tech - 56 . Name Baye Ndongo Ryan Mutombe Lance Terry Naithan Georg Jaeden Mustat Javian McColle Duncan Powe brahim Souar Darrion Sutton m als | e G f G um II e Duke | Min 31:24 14:40 31:36 26:09 32:05 14:09 24:10 13:55 11:52 | ecord: \$ FG M-A 6-11 1-3 3-9 2-10 2-9 2-3 3-10 2-2 0-1 21-58 CaTech | 5-7 (0-2 3P M-A 1-2 0-0 1-4 0-3 1-1 2-3 1-3 0-0 0-1 | Points | Ret 0 3 0 0 0 0 0 0 0 0 4 9 0 0 0 0 0 0 0 0 0 0 | 00000000000000000000000000000000000000 | Di | Fou PF 1 3 2 1 2 4 1 0 2 0 15 1 | Ti | AS AS O O O O O O O O O O O O O O O O O | 3 1 0 1 2 1 0 0 1 1 0 0 Technical Pechnical Pe | ST 1 0 1 0 0 0 2 1 0 0 5 mical | Bic Bic | 0 1 1 0 0 0 0 0 0 0 0 1 st 1 2 1 2 1 2 1 2 1 2 1 2 1 2 1 2 1 2 1 | +/12 -13 -18 -18 -27 -10 -15 -9 -8 -26 ONE | 1st Fi 3F 2nd Fi 3F GM Fi 3F Do | 3% PT% F% 3% PT% F% PT% | 14-30 3-7 5-6 7-28 3-10 3-4 21-58 6-17 8-10 | 46.7 42.9 83.3 25.0 30.0 75 36.2 35.3 80.0 |
| NO 11 12 0 1 3 2 31 30 10 Tea Tot | rgia Tech - 56 Name Baye Ndongo Ryan Mutombi Lance Terry Naithan Georgia Jaeden Mustan Javian McCollo Duncan Powe brahim Souar Darrion Sutton m als gest lead tt Scoring Run d Changes | e G f G um II e Duke | Min 31:24 14:40 31:36 26:09 32:05 14:09 24:10 13:55 11:52 | ecord: \$ FG M-A 6-11 1-3 3-9 2-10 2-9 2-3 3-10 2-2 0-1 21-58 CaTech | 5-7 (0-2 3P M-A 1-2 0-0 0-1 1-4 0-3 1-1 2-3 1-3 0-0 0-1 | Points Turno | Rel: 0 0 0 0 0 0 0 0 0 0 0 0 0 0 0 0 0 0 0 | 00000000000000000000000000000000000000 | DI DI | Fou PF 1 3 2 1 2 4 1 0 2 0 15 1 1 1 1 1 1 1 1 1 1 1 1 1 1 1 1 1 | Section Time Time | AS AS O O O O O O O O O O O O O O O O O | 3 1 0 1 2 1 0 0 1 1 0 0 Technical Pechnical Pe | ST 1 0 1 0 0 0 2 1 0 0 5 mical | Bic Bic | 0 1 1 0 0 0 0 0 0 0 0 1 st 1 2 1 2 1 2 1 2 1 2 1 2 1 2 1 2 1 2 1 | +/12 -13 -18 -18 -27 -10 -15 -9 -8 -26 ONE | 1 st F ^d 3F 2 nd F ^d 3F GM F ^d 3F D ^d | 3% PT% F% 3% PT% F% PT% | 14-30 3-7 5-6 7-28 3-10 3-4 21-58 6-17 8-10 | 46.7 42.9 83.3 25.0 30.0 75 36.2 35.3 80.0 |
| NO 11 12 0 1 3 2 31 30 10 Tea Tot | rgia Tech - 56 . Name Baye Nidongo Baye Nidongo Ryan Mutombi Lance Terry Naithan Georg Jaeden Mustal Javian McColil Duncan Powe brahim Souar Darrion Suttor als gest lead | e G f G um II e Duke | Min 31:24 14:40 31:36 26:09 32:05 14:09 24:10 13:55 11:52 | ecord: \$ FG M-A 6-11 1-3 3-9 2-10 2-9 2-3 3-10 2-2 0-1 21-58 CaTech | 5-7 (0-2 3P M-A 1-2 0-0 1-4 0-3 1-1 2-3 1-3 0-0 0-1 | Points Turno Paint | Rel: 0 3 0 0 0 0 2 0 0 4 9 9 1 1 1 1 1 1 1 1 1 1 1 1 1 1 1 1 1 | DOUNT TO THE TO | Do D | Fou PF 1 3 2 1 2 4 1 0 2 0 15 1 1 1 1 2 1 2 1 2 1 2 1 2 1 2 3 8 | S T T T T T T T T T | AS AS O O O O O O O O O O O O O O O O O | 3 1 0 1 1 2 1 1 0 0 1 1 1 1 1 1 1 1 1 1 1 | ST 1 0 1 0 0 0 2 1 0 0 5 mical | Bid BS 2 2 0 0 0 0 1 0 5 Four by F | 0 1 1 0 0 0 0 0 0 0 0 1 st 1 2 1 2 1 2 1 2 1 2 1 2 1 2 1 2 1 2 1 | +/12 -13 -18 -18 -27 -10 -15 -9 -8 -26 ONE | 1st Fi 3F 2nd Fi 3F GM Fi 3F Do | 3% PT% F% 3% PT% F% PT% | 14-30 3-7 5-6 7-28 3-10 3-4 21-58 6-17 8-10 | 46.7 42.9 83.3 25.0 30.0 75 36.2 35.3 80.0 |

Official Basketball Box Score - Final Duke at Georgia Tech



2024-25 BOX SCORES

| | | | | | | ban | na / | sketba A&M McCan I-25 M | at i | Geo | orgia n, Atl | Te | | | | ~ | | on Groover, Ma | Game E Atter | Time: 2:00 Ouration: 2 Indance: 4,4 |
|----------------------|---|-------|----------|------|-------|-----|------|---|------|-----|-----------------|----|-----|------|-----|-------|---------|---------------------|-----------------|---|
| Alabama A&M - 49 | | Re | ecord: 4 | 1-9 | | | | | | | | | | | | Omic | aais: N | | | |
| | | | FG | 3P | FT | | | ınds | | | TP | AS | то | ST | | cks | +/- | Shootin | | |
| NO. Name | | Min | M-A | M-A | M-A | OR | | TOT | | | | | | | BS | BA | | 1st FG% | 9-35 | 25.7% |
| 7 Saliou Seye | | 10:25 | 1-3 | 0-1 | 0-0 | 1 | 0 | 1 | 2 | 3 | 2 | 0 | 2 | 0 | 0 | 0 | -13 | 3PT% | 4-14 3-5 | 28.6% |
| 23 Chad Moodie | - | 23:05 | 0-8 | 0-0 | 1-4 | 3 | 1 | 4 | 2 | 3 | 1 | 0 | 2 | 0 | 1 | 3 | -18 | FT% | | ,- |
| 0 AC Bryant | _ | 19:15 | | 2-6 | 1-2 | 1 | 4 | 5 | 1 | 2 | 11 | 0 | 2 | 1 | 0 | 1 | -20 | 2 nd FG% | 6-37 | 16.2% |
| 4 Quincy McGriff | G | 21:28 | 3-10 | 1-5 | 0-0 | 0 | 2 | 2 | 0 | 0 | 7 | 2 | 3 | 0 | 0 | 1 | -34 | 3PT% | 4-19 8-12 | 21.1% |
| 22 Lorenzo Downey | G | 18:04 | 0-5 | 0-3 | 0-0 | 1 | 0 | 1 | 0 | 0 | 0 | 1 | 1 | 2 | 1 | 0 | -21 | FT% | 8-12 15-72 | 66.7% |
| 5 London Riley | | 21:08 | | 3-6 | 0-0 | 0 | 1 | 1 | 1 | 0 | 9 | 1 | 0 | 2 | 0 | 0 | -9 | GMFG% 3PT% | 8-33 | 20.8% |
| 55 Aaron Smith | | 16:02 | 0-5 | 0-1 | 0-0 | 2 | 4 | 6 | 3 | 1 | 0 | 0 | 1 | 1 | 0 | 2 | -19 | 5P1% FT% | 11-17 | 64.7% |
| 2 Bilal Abdur-Rahman | | 15:54 | 2-8 | 1-4 | 6-7 | 0 | 2 | 2 | 1 | 3 | 11 | 4 | 1 | 1 | 0 | 1 | -16 | | | |
| 30 Darius Ford | | 13:17 | 1-3 | 0-2 | 0-0 | 0 | 1 | 1 | 0 | 1 | 2 | 1 | 2 | 1 | 0 | 0 | -14 | Dead E | all Rebo | unds: 6, |
| 13 Angok Anyang | | 11:35 | 0-3 | 0-0 | 2-2 | 3 | 1 | 4 | 3 | 2 | 2 | 1 | 0 | 1 | 0 | 0 | -4 | | | |
| 34 Bol Kuir | | 05:54 | 0-2 | 0-0 | 0-0 | 2 | 0 | 2 | 1 | 0 | 0 | 0 | 1 | 0 | 0 | 0 | -8 | | | |
| 10 Clance Crosby | | 09:20 | 0-3 | 0-0 | 1-2 | 4 | 0 | 4 | 2 | 1 | 1 | 1 | 2 | 1 | 0 | 0 | -20 | | | |
| 12 Warren Yeh | | 07:42 | 0-2 | 0-2 | 0-0 | 0 | 0 | 0 | 1 | 0 | 0 | 0 | 1 | 0 | 0 | 0 | -10 | | | |
| 6 Jaylen Colon | | 06:02 | 1-3 | 1-3 | 0-0 | 0 | 0 | 0 | 0 | 1 | 3 | 0 | 0 | 1 | 0 | 0 | -7 | | | |
| 14 Ademola Oladipo | | 00:49 | 0-0 | 0-0 | 0-0 | 0 | 1 | 1 | 0 | 0 | 0 | 0 | 0 | 0 | 0 | 0 | -2 | | | |
| Team | | | | | | 3 | 2 | 5 | | | 0 | | 1 | | | | | | | |
| Totals | | | 15-72 | 8-33 | 11-17 | 20 | 19 | 39 | 17 | 17 | 49 | 11 | 19 | 11 | 2 | 8 | -43 | | | |
| | | | | | | | | | | | | Τe | chn | ical | Fou | ls: N | ONE | | | |

| Geor | gia Tech - 92 | | R | ecord: | 6-7 | | | | | | | | | | | | | | _ |
|------|-------------------|---|-------|--------|-------|-------|----|-----|------------|----|-----|-----|----|------|-----|------|------|-----|-------------------|
| | | | | FG | 3P | FT | Re | bοι | nds TOT | Fo | uls | ΤD | 40 | τ0 | СТ | Blo | cks | +/- | S |
| NO. | Name | | Min | M-A | M-A | M-A | OR | DR | TOT | PF | FD | 110 | AS | 10 | 31 | BS | BA | T/- | 1st I |
| 11 | Baye Ndongo | F | 18:49 | 4-5 | 0-0 | 2-4 | 2 | 4 | 6 | 4 | 3 | 10 | 4 | 6 | 3 | 1 | 0 | 16 | 3 |
| 12 | Ryan Mutombo | С | 10:56 | 1-1 | 0-0 | 0-0 | 2 | 0 | 2 | 0 | 0 | 2 | 1 | 1 | 0 | 0 | 0 | 7 | F |
| 0 | Lance Terry | G | 32:17 | 8-14 | 5-8 | 1-2 | 0 | 3 | 3 | 0 | 1 | 22 | 2 | 1 | 1 | 0 | 0 | 39 | 2 nd F |
| 1 | Naithan George | G | 32:31 | 2-8 | 0-4 | 0-0 | 1 | 5 | 6 | 3 | 1 | 4 | 9 | 3 | 1 | 1 | 0 | 39 | 3 |
| 3 | Jaeden Mustaf | G | 26:47 | 4-7 | 1-2 | 4-4 | 1 | 6 | 7 | 3 | 3 | 13 | 6 | 2 | 5 | 0 | 0 | 27 | F |
| 31 | Duncan Powell | | 23:29 | 2-2 | 1-1 | 1-2 | 0 | 7 | 7 | 2 | 1 | 6 | 2 | 1 | 0 | 2 | 0 | 29 | GMF |
| 2 | Javian McCollum | | 15:54 | 5-11 | 3-6 | 5-5 | 0 | 1 | 1 | 2 | 4 | 18 | 2 | 2 | 1 | 0 | 1 | 27 | 3 |
| 30 | Ibrahim Souare | | 19:00 | 4-5 | 0-0 | 0-0 | 3 | 3 | 6 | 3 | 2 | 8 | 0 | 0 | 0 | 2 | 1 | 21 | F |
| 10 | Darrion Sutton | | 13:25 | 0-1 | 0-0 | 3-4 | 0 | 4 | 4 | 0 | 2 | 3 | 1 | 0 | 2 | 1 | 0 | 4 | |
| 33 | Marcos San Miguel | | 03:26 | 2-5 | 0-0 | 0-0 | 0 | 0 | 0 | 0 | 0 | 4 | 0 | 1 | 0 | 0 | 0 | 3 | |
| 35 | Emmer Nichols | | 03:26 | 1-2 | 0-0 | 0-0 | 1 | 1 | 2 | 0 | 0 | 2 | 0 | 1 | 0 | 1 | 0 | 3 | |
| Tea | m | | | • | • | • | 0 | 3 | 3 | | | 0 | | 1 | | | | | |
| Tot | als | | | 33-61 | 10-21 | 16-21 | 10 | 37 | 47 | 17 | 17 | 92 | 27 | 19 | 13 | 8 | 2 | 43 | |
| | | | | | | | | | | • | | | Te | chni | cal | Foul | s: N | ONE | |
| | | | | | | | | | | | | | | | | | | | |

| BA | T/- | Н | st FG% | 18-30 | 6 |
|----|------------|----|--------|----------|-----|
| 0 | 16 | Ш | 3PT% | 6-13 | 4 |
| 0 | 7 | Ш | FT% | 8-11 | 7 |
| 0 | 39 | 1 | nd FG% | 15-31 | 4 |
| 0 | 39 | Ш | 3PT% | 4-8 | 5 |
| 0 | 27 | Ш | FT% | 8-10 | |
| 0 | 29 | ŀ | GMFG% | 33-61 | 5 |
| 1 | 27 | Ш | 3PT% | 10-21 | 4 |
| 1 | 21 | ΙL | FT% | 16-21 | 7 |
| 0 | 4 | - | Dead B | all Rebo | und |
| | | | | | |
| 0 | 3 | | | | |
| | | | | | |

| | AAMU | GaTech |
|------------------|---------------------------|---------------------------|
| Biggest lead | 2 (1 st 17:08) | 43 (2 nd 1:59) |
| Best Scoring Run | 6 (2 nd 13:49) | 12 (1 st 5:30) |
| Lead Changes | | 4 |
| Times Tied | | 3 |
| Time with Lead | 00:33 | 36:59 |

| Points from | aamu | GaTec |
|---------------|------|-------|
| Turnovers | 13 | 20 |
| Paint | 10 | 42 |
| Second Chance | 13 | 14 |
| Fast Breaks | 14 | 20 |
| Bench | 28 | 41 |

| Period by | Peri | od So | coring |
|-----------|------|-------|--------|
| | 1st | 2nd | TOT |
| AAMU | 25 | 24 | 49 |
| GaTech | 50 | 42 | 92 |

| | 7 | | | | | stor | 1 Co | olleg McCar M-25 N | e at | t G e Pavili | org | ia T | | | | Offi | cials: | Tony Henderson | Game D Atten | me: 12:00 F Juration: 20 Idance: 3,9 Bater, Jeff R | 03 49 |
|-----|-------------------|-------|-----------|-----------|-----------|------|------|--------------------------|------|------------------------|-----|------|----|----|-----------|-----------|--------|---------------------|-------------------|---|----------|
| ste | on College - 64 | R | ecord: 9 | | | _ | _ | | - | | | | | | | | | | | | |
| Ю. | . Name | Min | FG M-A | 3P M-A | FT M-A | | | Inds TOT | | uls FD | TP | AS | то | ST | Blo BS | CKS BA | +/- | Shootii 1st FG% | ng By Pe 13-31 | eriod 41.9% | |
| 31 | Elijah Strong F | 32:21 | 6-14 | 2-5 | 2-4 | 3 | 3 | 6 | 4 | 3 | 16 | 0 | 4 | 0 | 0 | 0 | -19 | 3PT% | 3-7 | 42.9% | |
| 32 | Chad Venning F | 30:39 | 8-15 | 0-0 | 3-5 | 3 | 5 | 8 | 3 | 4 | 19 | 1 | 2 | 0 | 1 | 1 | -8 | FT% | 2-3 | 66.7% | |
| 1 | Dion Brown G | 15:56 | 1-3 | 0-0 | 0-0 | 0 | 1 | 1 | 2 | 0 | 2 | 3 | 1 | 0 | 0 | 0 | -16 | 2 nd FG% | 12-28 | 42.9% | |
| 7 | Joshua Beadle G | 19:57 | 2-3 | 1-1 | 0-1 | 0 | 2 | 2 | 1 | 2 | 5 | 3 | 2 | 1 | 0 | 1 | -10 | 3PT% | 2-8 | 25.0% | |
| 13 | Donald Hand Jr. G | 30:35 | 2-7 | 0-2 | 2-2 | 1 | 5 | 6 | 2 | 1 | 6 | 0 | 3 | 2 | 1 | 0 | -6 | FT% | 7-12 | 58.3% | |
| 5 | Fred Payne | 19:51 | 1-5 | 1-2 | 2-2 | 0 | 1 | 1 | 1 | 2 | 5 | 2 | 0 | 0 | 0 | 2 | -11 | GMFG% | 25-59 | 42.4% | |
| 00 | Chas Kelley III | 10:53 | 1-3 | 0-2 | 0-0 | 0 | 0 | 0 | 3 | 1 | 2 | 1 | 0 | 0 | 0 | 0 | -10 | 3PT% | 5-15 | 33.3% | |
| 3 | Roger McFarlane | 17:44 | 3-5 | 1-3 | 0-0 | 1 | 2 | 3 | 1 | 0 | 7 | 0 | 1 | 0 | 0 | 0 | -14 | FT% | 9-15 | 60.0% | |
| 22 | Jayden Hastings | 09:21 | 0-1 | 0-0 | 0-0 | 0 | 2 | 2 | 1 | 1 | 0 | 0 | 0 | 0 | 0 | 0 | -13 | Dead E | all Rebo | unds: 4, 1 | |
| | | | | | | | | | | | | | | | | | | | | | |

| | | | | | | | | | | | | Te | chni | ical | Foul | s: N | ONE | | | |
|------|------------------|-------|----------|---------|-------|----|-----|------|----|-----|----|----|------|------|------|------|-----|---------|----------|------------|
| Geor | gia Tech - 85 | R | ecord: 8 | 3-7 (2- | 2) | | | | | | | | | | | | | | | |
| | | | FG | 3P | FT | Re | bοι | ınds | Fo | uls | Ŧ | 40 | τ0 | от. | Blo | cks | ., | Shootin | ng By Pr | eriod |
| NO. | Name | Min | M-A | M-A | M-A | OR | DR | TOT | PF | FD | IP | AS | то | 51 | BS | BA | +/- | 1st FG% | 17-28 | 60.7% |
| 11 | Baye Ndongo F | 20:55 | 6-9 | 0-0 | 2-3 | 2 | 2 | 4 | 4 | 3 | 14 | 1 | 3 | 0 | 1 | 1 | 5 | 3PT% | 7-11 | 63.6% |
| 12 | Ryan Mutombo C | 11:56 | 0-1 | 0-0 | 0-0 | 0 | 4 | 4 | 0 | 1 | 0 | 0 | 0 | 0 | 0 | 0 | -1 | FT% | 3-6 | 50% |
| 0 | Lance Terry G | 32:34 | 7-12 | 2-5 | 4-8 | 1 | 1 | 2 | 2 | 7 | 20 | 3 | 1 | 4 | 0 | 0 | 12 | 2nd FG% | 14-25 | 56.0% |
| 1 | Naithan George G | 34:56 | 3-9 | 1-3 | 3-4 | 0 | 3 | 3 | 2 | 2 | 10 | 10 | 2 | 2 | 0 | 0 | 16 | 3PT% | 1-6 | 16.7% |
| 3 | Jaeden Mustaf G | 21:24 | 4-6 | 0-0 | 0-2 | 0 | 2 | 2 | 1 | 1 | 8 | 0 | 1 | 0 | 0 | 0 | 17 | FT% | 12-21 | 57.1% |
| 2 | Javian McCollum | 30:16 | 6-9 | 2-5 | 6-6 | 0 | 5 | 5 | 2 | 4 | 20 | 4 | 0 | 2 | 0 | 1 | 18 | GMFG% | 31-53 | 58.5% |
| 30 | Ibrahim Souare | 23:13 | 1-2 | 0-0 | 0-4 | 0 | 6 | 6 | 3 | 3 | 2 | 1 | 1 | 0 | 4 | 0 | 13 | 3PT% | 8-17 | 47.1% |
| 31 | Duncan Powell | 24:46 | 4-5 | 3-4 | 0-0 | 1 | 4 | 5 | 1 | 0 | 11 | 0 | 0 | 0 | 0 | 0 | 25 | FT% | 15-27 | 55.6% |
| Tea | m | | | | | 0 | 1 | 1 | | | 0 | | 1 | | | | | Dead B | all Rebo | unds: 6, 0 |
| Tota | als | | 31-53 | 8-17 | 15-27 | 4 | 28 | 32 | 15 | 21 | 85 | 19 | 9 | 8 | 5 | 2 | 21 | | | |

| | BC | GaTech |
|------------------|----------------|---------------------------|
| Biggest lead | 4 (1 st 16:37) | 27 (2 nd 8:10) |
| Best Scoring Run | 5 (1 st 18:36) | 10 (1 st 3:53) |
| Lead Changes | | 4 |
| Times Tied | | 4 |
| Time with Lead | 02:55 | 35:18 |

| oints from | ВС | GaTech | Period by | Peri | od Sc | coring |
|---------------|----|--------|-----------|------|-------|--------|
| urnovers | 6 | 18 | | 1st | 2nd | TOT |
| Paint | 32 | 44 | ВС | - 1 | -00 | 0.4 |
| Second Chance | 5 | 4 | BC | 31 | 33 | 64 |
| ast Breaks | 12 | 16 | GaTech | 44 | 41 | 85 |
| Bench | 16 | 33 | Garecii | 44 | 41 | 00 |
| | | | | | | |

| | | | | | | otre | Da 1/24 | me a McCan | at G nish F | eoi avilio | rgia on, Atl | Tec | | | | | | | | Game T Game D Atten | ur |
|---|--|---|--|---|--|--------------------------------------|---|---|--|---------------------------------|--|---------------------------------|--|---------------------------------|---|--|---|---|-------------------------|--|-----|
| Notre Dame - 75 | | _ | ecord: 7 | 7.0.4 | 41 | | | | | | | | | | Of | ficials | s:Lee | Cassell, Lan | nar Sir | mpson, 1 | lim |
| Notre Dame - 75 | | K | FG. | 7-6 (1- 3P | FT | Re | bou | ınds | Fo | uls | | | | | Blo | cks | | Sho | otino | g By P | er |
| NO. Name | | Min | M-A | M-A | M-A | | | TOT | | FD | TP | AS | то | ST | BS | BA | +/- | 1st FG | | 9-32 | |
| 7 Tae Davis | - | 34:09 | 9-16 | 0-2 | 9-10 | 4 | 3 | 7 | 3 | 8 | 27 | 3 | 1 | 0 | 0 | 3 | -5 | 3P1 | ۲% | 4-13 | |
| 14 Kebba Niie | | 20:24 | 1-3 | 0-0 | 2-2 | 3 | 1 | 4 | | 3 | 4 | 0 | 3 | 0 | 0 | 0 | -11 | FT9 | % | 2-3 | |
| 1 Julian Roper I | | 21:53 | 1-5 | 0-2 | 0-0 | 5 | 1 | 6 | 2 | 0 | 2 | 2 | 0 | 0 | 0 | 0 | -14 | 2nd FG | % | 18-30 | |
| 11 Braeden Shre | | 33:59 | 4-11 | 4-6 | 0-0 | 0 | 2 | 2 | 1 | 0 | 12 | 2 | 1 | 1 | 0 | 0 | -8 | 3P1 | | 5-8 | |
| 41 Matt Allocco | , | 37:05 | 6-13 | 2-4 | 1-2 | 1 | 1 | 2 | 4 | 2 | 15 | 7 | 2 | 1 | 1 | 1 | -5 | FT9 | | 10-11 | |
| 20 J.R. Konieczn | ıy | 29:50 | 2-6 | 2-5 | 0-0 | 1 | 4 | 5 | 3 | 1 | 6 | 2 | 1 | 1 | 1 | 0 | 5 | GMFG | | 27-62 | |
| 25 Nikita Konstar | ntynovskyi | 10:15 | 3-4 | 0-0 | 0-0 | 0 | 2 | 2 | 1 | 0 | 6 | 0 | 0 | 0 | 0 | 0 | -7 | 3PT | | 9-21 | |
| 2 Logan Imes | | 06:34 | 0-3 | 0-1 | 0-0 | 0 | 0 | 0 | 0 | 0 | 0 | 0 | 1 | 0 | 0 | 0 | -4 | FT% | | 12-14 | |
| 21 Burke Chebuh | nar | 02:55 | 0-0 | 0-0 | 0-0 | 0 | 0 | 0 | 1 | 0 | 0 | 1 | 0 | 0 | 0 | 0 | -6 | Dea | id Ba | II Rebo | ur |
| 4 Sir Mohamme | d | 02:56 | 1-1 | 1-1 | 0-0 | 0 | 0 | 0 | 0 | 0 | 3 | 0 | 1 | 0 | 0 | 0 | 0 | | | | |
| Team | | | | | | 0 | 1 | 1 | | | 0 | | 0 | | | | | | | | |
| Totals | | | 27-62 | 9-21 | 12-14 | 14 | 15 | 29 | 17 | 14 | 75 | 17 | 10 | 3 | 2 | 4 | -11 | | | | |
| | | | | | | | | | | | | Te | chn | ical | Foul | s: N | ONE | | | | |
| Georgia Tech - 86 | | R | ecord: 7 | 7-7 (1- | 2) | | | | | | | | | | | | | | | | |
| | | | FG | 3P | FT | Re | bou | ınds | Fo | ouls | | | | | Blo | cks | | Sho | otino | g By P | 19 |
| NO. Name | | Min | M-A | M-A | M-A | OR | DR | TOT | PF | FD | TP | AS | то | ST | BS | BA | +/- | 1 st FG | | 17-28 | |
| 11 Baye Ndongo | - | 20:19 | 4-4 | 0-0 | 2-4 | 2 | 4 | 6 | 5 | 2 | 10 | 1 | _ | - | _ | 0 | 7 | 3P1 | r% | 4-9 | |
| | | | | | | | | | | | | | | Ω | 1 | | | | | | |
| | 0 (| | 1-1 | | 0-0 | | 2 | 3 | | | | 0 | 3 | | 0 | 0 | | FT9 | | 5-7 | |
| 12 Ryan Mutomb | | 12:09 | 1-1 | 0-0 | 0-0 | 1 | 2 | | 1 | 0 | 2 | 0 | 0 | 0 | | - | 9 | | % | 5-7 13-25 | |
| 12 Ryan Mutomb | (| 12:09 31:38 | | | | | | 3 | | 0 | 2 | | | | 0 | 0 | | FT% 2 nd FG | % | | |
| 12 Ryan Mutomb 0 Lance Terry | je (| 12:09 31:38 36:43 | 1-1 5-6 | 0-0 2-3 | 0-0 2-4 | 1 | 2 | 3 | 1 | 0 2 1 | 2 14 | 0 | 0 | 0 | 0 | 0 | 9 17 | 2 nd FG ⁹ 3P1 FT ⁹ | % P% F% K | 13-25 4-11 13-18 | |
| 12 Ryan Mutomb 0 Lance Terry 1 Naithan Georg | ge (| 12:09 31:38 36:43 | 1-1 5-6 5-9 1-5 | 0-0 2-3 1-3 | 0-0 2-4 0-0 | 1 1 0 | 2 1 5 | 3 2 5 | 1 0 1 | 0 2 1 | 2 14 11 | 0 0 6 | 0 0 2 | 0 2 0 | 0 0 1 | 0 0 | 9 17 2 | 2 nd FG ⁹ 3P1 FT ⁹ GMFG ⁹ | % F% F% % | 13-25 4-11 13-18 30-53 | |
| 12 Ryan Mutomb 0 Lance Terry 1 Naithan Georg 3 Jaeden Musta | ge (f (um | 12:09 31:38 36:43 23:45 | 1-1 5-6 5-9 1-5 | 0-0 2-3 1-3 0-0 | 0-0 2-4 0-0 3-4 | 1 1 0 1 | 2 1 5 4 | 3 2 5 5 | 1 0 1 3 | 0 2 1 4 | 2 14 11 5 | 0 0 6 2 | 0 0 2 0 | 0 2 0 0 | 0 0 1 0 | 0 0 0 | 9 17 2 1 | 2 nd FG ⁹ 3P1 FT ⁹ GMFG ⁹ 3P1 | % F% % % | 13-25 4-11 13-18 30-53 8-20 | |
| 12 Ryan Mutomb 0 Lance Terry 1 Naithan Georg 3 Jaeden Musta 2 Javian McColl | ge (f (um | 12:09 31:38 36:43 23:45 34:35 | 1-1 5-6 5-9 1-5 7-13 | 0-0 2-3 1-3 0-0 2-6 | 0-0 2-4 0-0 3-4 5-5 | 1 1 0 1 0 | 2 1 5 4 1 | 3 2 5 5 | 1 0 1 3 0 | 0 2 1 4 2 | 2 14 11 5 21 | 0 0 6 2 6 | 0 0 2 0 | 0 2 0 0 3 | 0 0 1 0 | 0 0 0 0 | 9 17 2 1 9 | 2 nd FG ⁹ 3P1 FT ⁹ GMFG ⁹ 3P1 FT ⁹ | % F% % % F% | 13-25 4-11 13-18 30-53 8-20 18-25 | |
| 12 Ryan Mutomb 0 Lance Terry 1 Naithan Georg 3 Jaeden Musta 2 Javian McColl 30 Ibrahim Souar | ge (f (um | 12:09 31:38 36:43 23:45 34:35 13:44 | 1-1 5-6 5-9 1-5 7-13 1-2 | 0-0 2-3 1-3 0-0 2-6 0-0 | 0-0 2-4 0-0 3-4 5-5 0-0 | 1 0 1 0 0 | 2 1 5 4 1 | 3 2 5 5 1 | 1 0 1 3 0 | 0 2 1 4 2 | 2 14 11 5 21 2 | 0 0 6 2 6 | 0 0 2 0 1 | 0 2 0 0 3 0 | 0 0 1 0 0 | 0 0 0 0 1 | 9 17 2 1 9 -1 | 2 nd FG ⁹ 3P1 FT ⁹ GMFG ⁹ 3P1 FT ⁹ | % F% % % F% | 13-25 4-11 13-18 30-53 8-20 | |
| 12 Ryan Mutomb 0 Lance Terry 1 Naithan Georg 3 Jaeden Musta 2 Javian McColl 30 Ibrahim Souar 31 Duncan Powe | ge (f (um | 12:09 31:38 36:43 23:45 34:35 13:44 | 1-1 5-6 5-9 1-5 7-13 1-2 | 0-0 2-3 1-3 0-0 2-6 0-0 3-8 | 0-0 2-4 0-0 3-4 5-5 0-0 6-8 | 1 0 1 0 0 1 | 2 1 5 4 1 1 2 | 3 2 5 5 1 1 3 | 1 0 1 3 0 1 3 | 0 2 1 4 2 | 2 14 11 5 21 2 21 | 0 0 6 2 6 | 0 0 2 0 1 0 | 0 2 0 0 3 0 | 0 0 1 0 0 | 0 0 0 0 1 | 9 17 2 1 9 -1 | 2 nd FG ⁹ 3P1 FT ⁹ GMFG ⁹ 3P1 FT ⁹ | % F% % % F% | 13-25 4-11 13-18 30-53 8-20 18-25 | |
| 12 Ryan Mutomb 0 Lance Terry 1 Naithan Georg 3 Jaeden Musta 2 Javian McColl 30 Ibrahim Soua 31 Duncan Powe | ge (f (um | 12:09 31:38 36:43 23:45 34:35 13:44 | 1-1 5-6 5-9 1-5 7-13 1-2 6-13 | 0-0 2-3 1-3 0-0 2-6 0-0 3-8 | 0-0 2-4 0-0 3-4 5-5 0-0 6-8 | 1 0 1 0 0 1 3 | 2 1 5 4 1 1 2 | 3 2 5 5 1 1 3 4 | 1 0 1 3 0 1 3 | 0 2 1 4 2 1 5 | 2 14 11 5 21 2 21 0 | 0 0 6 2 6 0 2 | 0 0 2 0 1 0 1 1 | 0 2 0 0 3 0 0 | 0 0 1 0 0 1 1 | 0 0 0 0 1 0 1 | 9 17 2 1 9 -1 11 | 2nd FG ^o 3P1 FT ^o GM FG ^o 3P1 FT ^o Dea | % F% % % F% | 13-25 4-11 13-18 30-53 8-20 18-25 | |
| 12 Ryan Mutomb 0 Lance Terry 1 Naithan Georg 3 Jaeden Musta 2 Javian McColl 30 Ibrahim Soua 31 Duncan Powe | ge (f (um | 12:09 31:38 3 36:43 5 23:45 34:35 13:44 27:07 | 1-1 5-6 5-9 1-5 7-13 1-2 6-13 | 0-0 2-3 1-3 0-0 2-6 0-0 3-8 | 0-0 2-4 0-0 3-4 5-5 0-0 6-8 | 1 1 0 1 0 1 3 | 2 1 5 4 1 1 2 1 21 | 3 2 5 5 1 1 3 4 30 | 1 0 1 3 0 1 3 | 0 2 1 4 2 1 5 | 2 14 11 5 21 2 21 0 86 | 0 0 6 2 6 0 2 | 0 0 2 0 1 0 1 1 8 | 0 2 0 0 3 0 0 | 0 0 1 0 0 1 1 | 0 0 0 0 1 0 1 | 9 17 2 1 9 -1 11 | 2 nd FG ⁹ 3P1 FT ⁹ GMFG ⁹ 3P1 FT ⁹ Dea | % F% % % F% | 13-25 4-11 13-18 30-53 8-20 18-25 | |
| 12 Ryan Mutomb 0 Lance Terry 1 Naithan Georg 3 Jaeden Musta 2 Javian McColl 30 Ibrahim Soua 31 Duncan Powe | ge (f (uum ee | 2 12:09 31:38 3 36:43 5 23:45 34:35 13:44 27:07 | 1-1 5-6 5-9 1-5 7-13 1-2 6-13 | 0-0 2-3 1-3 0-0 2-6 0-0 3-8 | 0-0 2-4 0-0 3-4 5-5 0-0 6-8 | 1 1 0 1 0 1 3 9 | 2 1 5 4 1 1 2 1 21 | 3 2 5 5 1 1 3 4 30 | 1 0 1 3 0 1 3 | 0 2 1 4 2 1 5 | 2 14 11 5 21 2 21 0 86 | 0 0 6 2 6 0 2 | 0 0 2 0 1 0 1 1 8 | 0 2 0 0 3 0 0 | 0 0 1 0 1 1 4 Foul | 0 0 0 0 1 0 1 2 s: N | 9 17 2 1 9 -1 11 ONE | 2nd FG* 2nd FG* 3P1 FT* GMFG* 3P1 FT* Dea | % F% % % F% | 13-25 4-11 13-18 30-53 8-20 18-25 | |
| 12 Ryan Mutomb 0 Lance Terry 1 Naithan Georg 3 Jaeden Musta 2 Javian McColl 30 Ibrahim Souar 31 Duncan Power Team Totals Biggest lead | ge (c) f (c) | 2 12:09 31:38 36:43 6 23:45 34:35 13:44 27:07 | 1-1 5-6 5-9 1-5 7-13 1-2 6-13 30-53 | 0-0 2-3 1-3 0-0 2-6 0-0 3-8 8-20 | 0-0 2-4 0-0 3-4 5-5 0-0 6-8 18-25 | 1 1 0 1 0 1 3 9 | 2 1 5 4 1 1 2 1 21 | 3 2 5 5 1 1 3 4 30 | 1 0 1 3 0 1 3 14 ND | 0 2 1 4 2 1 5 | 2 14 11 5 21 2 21 0 86 | 0 0 6 2 6 0 2 | 0 0 2 0 1 0 1 1 8 | 0 2 0 0 3 0 0 | 0 0 1 0 1 1 4 Foul | 0 0 0 0 1 0 1 2 s: N | 9 17 2 1 9 -1 11 | 2nd FG* 2nd FG* 3P1 FT* GMFG* 3P1 FT* Dea | % F% % % F% | 13-25 4-11 13-18 30-53 8-20 18-25 | |
| 12 Ryan Mutomb 0 Lance Terry 1 Naithan Georg 3 Jaeden Musta 2 Javian McColl 30 Ibrahim Soua 31 Duncan Powe Team Totals Biggest lead Best Scoring Run | ge (c) f (c) | 2 12:09 3 31:38 3 36:43 2 23:45 3 4:35 1 3:44 2 7:07 | 1-1 5-6 5-9 1-5 7-13 1-2 6-13 30-53 | 0-0 2-3 1-3 0-0 2-6 0-0 3-8 8-20 | 0-0 2-4 0-0 3-4 5-5 0-0 6-8 18-25 | 1 0 1 0 0 1 3 9 | 2 1 5 4 1 1 2 1 21 | 3 2 5 5 5 1 1 3 4 30 | 1 0 1 3 0 1 3 14 ND 4 36 | 0 2 1 4 2 1 5 | 2 14 11 5 21 2 21 0 86 | 0 0 6 2 6 0 2 | 0 0 2 0 1 0 1 1 8 chn | 0 2 0 0 3 0 0 | 0 0 1 0 0 1 1 1 | 0 0 0 0 1 0 1 2 s: N | 9 17 2 1 9 -1 11 ONE | 2nd FG* 2nd FG* 3P1 FT* GMFG* 3P1 FT* Dea | % F% % % F% | 13-25 4-11 13-18 30-53 8-20 18-25 | |
| 12. Ryan Mutomb O Lance Terry I Naithan Georg 3. Jaeden Musta 2. Javian McColl 30. Ibrahim Soua 31. Duncan Powe Team Totals Biggest lead Best Scoring Run Lead Changes | ge (c) f (c) | 2 12:09 3 31:38 3 36:43 2 23:45 3 4:35 1 3:44 2 7:07 2 5) 19 3 2) 8 (| 1-1 5-6 5-9 1-5 7-13 1-2 6-13 30-53 | 0-0 2-3 1-3 0-0 2-6 0-0 3-8 8-20 | 0-0 2-4 0-0 3-4 5-5 0-0 6-8 18-25 | 1 0 1 0 1 3 9 | 2 1 5 4 1 1 2 1 21 m | 3 2 5 5 5 1 1 3 4 30 | 1 0 1 3 0 1 3 14 MD 4 36 15 | 0 2 1 4 2 1 5 | 2 14 11 5 21 2 21 0 86 | 0 0 6 2 6 0 2 | 0 0 2 0 1 0 1 1 8 chn | 0 2 0 0 3 0 0 0 5 ical | 0 0 1 0 0 1 1 1 | 0 0 0 0 1 0 1 2 s: N | 9 17 2 1 9 -1 11 ONE | 2nd FG* 3P1 FT* GMFG* 3P1 FT* Dea | % F% % % F% | 13-25 4-11 13-18 30-53 8-20 18-25 | |
| 12 Ryan Mutomb 0 Lance Terry 1 Naithan Georg 3 Jaeden Musta 2 Javian McColl 30 Ibrahim Soua 31 Duncan Powe Team Totals Biggest lead Best Scoring Run | ge (c) f (c) | 2 12:09 3 31:38 3 36:43 2 23:45 3 4:35 1 3:44 2 7:07 | 1-1 5-6 5-9 1-5 7-13 1-2 6-13 30-53 | 0-0 2-3 1-3 0-0 2-6 0-0 3-8 8-20 | 0-0 2-4 0-0 3-4 5-5 0-0 6-8 18-25 | 1 0 1 0 1 3 9 | 2 1 5 4 1 1 2 1 21 m | 3 2 5 5 1 1 3 4 30 | 1 0 1 3 0 1 3 14 ND 4 36 | 0 2 1 4 2 1 5 | 2 14 11 5 21 2 21 0 86 | 0 0 6 2 6 0 2 | 0 0 2 0 1 0 1 1 8 chn | 0 2 0 0 3 0 0 0 5 ical | 0 0 1 0 0 1 1 1 4 Foul | 0 0 0 0 1 0 1 2 s: N | 9 17 2 1 9 -1 11 ONE | 2nd FG* 3P1 FT* GMFG* 3P1 FT* Dea | % F% % % F% | 13-25 4-11 13-18 30-53 8-20 18-25 | |

| | | | | - | Official Basketba | II Box Sco | re - Fl | nal | | | | _ |
|---------------|-----|----------|---------|-----|--------------------------------|------------|---------|-----|----|-----|------------|-----|
| | | | | (| Georgia Tec | h at Syı | racu | se | | | | |
| 44 | | | | 0 | 1/07/25 JMA Wire 2024-25 Me | | | use | | Of | licials: C | Yes |
| gia Tech - 55 | Rec | ord: 8-8 | 3 (2-3) | | | | | | | | | - |
| | | FG | 3P | FT | Rebounds | Fouls | Ť | 40 | τ0 | ОТ. | Block | KS |
| . Name | Min | M-A | M-A | M-A | OR DR TOT | PF FD | IP | AS | 10 | 31 | BS E | SΛ |

| s: Clare | nce A | rmstrong, Breni | Hampton, F | CB. Burdett J |
|----------|-------|---------------------|------------|---------------|
| ocks | ., | Shoo | ting By Pe | eriod |
| BA | +/- | 1 st FG% | 11-37 | 29.7% |
| 1 | 0 | 3PT% | 2-10 | 20.0% |
| 0 | 1 | FT% | 0-1 | 0% |
| 1 | -4 | 2 nd FG% | 13-29 | 44.8% |
| 1 | -3 | 3PT% | 2-11 | 18.2% |
| 1 | -8 | FT% | 3-10 | 30% |
| 1 | -6 | GM FG% | 24.66 | 36.4% |

| 11 | Baye Ndongo | F | 28:14 | 3-9 | 0-1 | 0-1 | 2 | 6 | 8 | 2 | 2 | 6 | 0 | 2 | 3 | 0 | 1 | 0 | 3PT% | 2-10 | 20.0% |
|------|-----------------|---|-------|-------|------|------|----|----|----|----|----|----|----|------|------|------|------|-----|---------------------|-----------|------------|
| 12 | Ryan Mutombo | С | 14:46 | 1-3 | 0-0 | 0-1 | 1 | 2 | 3 | 1 | 1 | 2 | 0 | 0 | 0 | 1 | 0 | 1 | FT% | 0-1 | 0% |
| 0 | Lance Terry | G | 34:48 | 6-13 | 3-8 | 3-4 | 0 | 1 | 1 | 0 | 4 | 18 | 1 | 3 | 1 | 2 | 1 | -4 | 2 nd FG% | 13-29 | 44.8% |
| 1 | Naithan George | G | 35:29 | 6-15 | 1-7 | 0-0 | 1 | 4 | 5 | 1 | 1 | 13 | 5 | 2 | 0 | 2 | 1 | -3 | 3PT% | 2-11 | 18.2% |
| 3 | Jaeden Mustaf | G | 23:01 | 4-8 | 0-0 | 0-3 | 2 | 4 | 6 | 2 | 3 | 8 | 0 | 1 | 4 | 0 | 1 | -8 | FT% | 3-10 | 30% |
| 2 | Javian McCollum | | 26:50 | 3-13 | 0-4 | 0-0 | 1 | 3 | 4 | 1 | 0 | 6 | 2 | 2 | 3 | 0 | 1 | -6 | GM FG% | 24-66 | 36.4% |
| 30 | Ibrahim Souare | | 16:42 | 0-1 | 0-0 | 0-0 | 1 | 3 | 4 | 3 | 0 | 0 | 0 | 0 | 1 | 0 | 0 | -9 | 3PT% | 4-21 | 19.0% |
| 31 | Duncan Powell | | 20:10 | 1-4 | 0-1 | 0-2 | 3 | 2 | 5 | 3 | 1 | 2 | 0 | 2 | 0 | 0 | 1 | -6 | FT% | 3-11 | 27.3% |
| Tear | n | | | | | | 1 | 2 | 3 | | | 0 | | 1 | | | | | Dead | Ball Rebo | unds: 3, 0 |
| Tota | ils | | | 24-66 | 4-21 | 3-11 | 12 | 27 | 39 | 13 | 12 | 55 | 8 | 13 | 12 | 5 | 6 | -7 | | | |
| | | | | | | | | | | | | | Te | echn | ical | Foul | s::N | ONE | | | |
| | | | - | | | | | | | | | | | | | | | | | | |

| Syrac | use - 62 | | Rec | ord: 7-8 | (1-3) | | | | | | | | | | | | | | |
|-------|-------------------|---|-------|----------|-------|-----|----|-----|-----|----|-----|-----|----|------|-------|-----|-------|-----|---|
| | | | | FG | 3P | FT | Re | bou | nds | Fo | uls | TP | AS | то | ст | Blo | cks | +/- | ı |
| NO. | Name | | Min | M-A | M-A | M-A | OR | DR | TOT | PF | FD | 11- | АЗ | 10 | 31 | BS | BA | +/- | ı |
| 13 | Jyare Davis | T | 32:06 | 4-10 | 0-1 | 0-0 | 2 | 7 | 9 | 2 | 3 | 8 | 4 | 4 | 1 | 0 | 1 | -1 | i |
| 44 | Eddie Lampkin | С | 35:17 | 4-11 | 0-1 | 2-3 | 5 | 7 | 12 | 3 | 3 | 10 | 2 | 4 | 0 | 2 | 1 | 10 | i |
| 2 | JJ Starling | G | 36:47 | 9-16 | 1-3 | 2-3 | 1 | 4 | 5 | 0 | 3 | 21 | 1 | 4 | 1 | 2 | 1 | 6 | i |
| 3 | Lucas Taylor | G | 29:45 | 4-7 | 2-5 | 0-0 | 0 | 5 | 5 | 2 | 0 | 10 | 0 | 3 | 0 | 0 | 0 | 2 | ı |
| 8 | Elijah Moore | G | 16:52 | 0-3 | 0-3 | 0-0 | 0 | 2 | 2 | 0 | 0 | 0 | 0 | 0 | 0 | 0 | 0 | 4 | i |
| 6 | Petar Majstorovic | | 12:28 | 0-1 | 0-1 | 0-0 | 1 | 5 | 6 | 4 | 1 | 0 | 1 | 0 | 1 | 2 | 0 | 5 | ı |
| 0 | Kyle Cuffe, Jr. | | 03:32 | 0-1 | 0-1 | 0-0 | 1 | 1 | 2 | 0 | 0 | 0 | 1 | 2 | 0 | 0 | 0 | 0 | i |
| 4 | Chris Bell | | 23:09 | 5-13 | 1-5 | 2-3 | 1 | 2 | 3 | 1 | 2 | 13 | 0 | 1 | 0 | 0 | 2 | 3 | ı |
| 5 | Jaquan Carlos | | 10:04 | 0-1 | 0-0 | 0-0 | 0 | 1 | 1 | 0 | 1 | 0 | 2 | 0 | 1 | 0 | 0 | 6 | i |
| Tear | n | | | | • | • | 2 | 1 | 3 | | | 0 | | 0 | | | | | ı |
| Tota | ls | | | 26-63 | 4-20 | 6-9 | 13 | 35 | 48 | 12 | 13 | 62 | 11 | 18 | 4 | 6 | 5 | 7 | ı |
| | | | | | | | | | | | | | Т | echr | nical | Fou | ls::N | ONE | |

| . / | Shoot | ing By Pe | eriod |
|-----|---------------------|-----------|------------|
| +/- | 1 st FG% | 11-30 | 36.7% |
| -1 | 3PT% | 3-13 | 23.1% |
| 10 | FT% | 0-2 | 0% |
| 6 | 2nd FG% | 15-33 | 45.5% |
| 2 | 3PT% | 1-7 | 14.3% |
| 4 | FT% | 6-7 | 85.7% |
| 5 | GM FG% | 26-63 | 41.3% |
| 0 | 3PT% | 4-20 | 20.0% |
| 3 | FT% | 6-9 | 66.7% |
| 6 | Dead | Ball Rebo | unds: 0, 0 |
| | | | |

| GTECH | CVD | | | | | | | |
|---------------------------|-------------------------------|--|---|--|--|--|---|--|
| | - | Points from | GTECH | SYR | Period by | Per | ind Sc | oring |
| 3 (2 nd 11:05) | 8 (2 nd 4:14) | Turnovers | 12 | 11 | · crica by | | | TOT |
| 8(2 nd 11:05) | 7(2 nd 8:29) | Paint | 32 | 34 | | | | |
| 4 | | Second Chance | 7 | 10 | GTECH | 24 | 31 | 55 |
| 3 | | Fast Breaks | 8 | 9 | CVD | 0.5 | 07 | 62 |
| 00:57 | 36:16 | Bench | 8 | 13 | STR | 25 | 3/ | 62 |
| | 8(2 nd 11:05) 4 | 3 (2 nd 11:05) 8 (2 nd 4:14) 8(2 nd 11:05) 7(2 nd 8:29) 4 3 | 3 (2 nd 11:05) 8 (2 nd 4:14) Turnovers 8(2 nd 11:05) 7(2 nd 8:29) Paint 4 Second Chance 3 Fast Breaks | 3 (2 nd 11:05) 8 (2 nd 4:14) 8(2 nd 11:05) 7(2 nd 8:29) 8(2 nd 11:05) 7(2 nd 8:29) Paint 32 Second Chance 7 Fast Breaks 8 | 3 (2 nd 11:05) 8 (2 nd 4:14) Turnovers 12 11 8(2 nd 11:05) 7(2 nd 8:29) 4 4 3 Second Chance 7 10 Fast Breaks 8 9 | 3 (2 nd 11.05) 8 (2 nd 41.14) 8(2 nd 11.05) 7(2 nd 8.29) 4 4 Second Chance 7 10 3 Fast Breaks 8 9 Syp | 3 (2 nd 11.05) 8 (2 nd 4:14) 8(2 nd 11.05) 7(2 nd 8:29) 4 Second Chance 7 10 3 Fast Breaks 8 9 9 | 3 (2 nd 11.05) 8 (2 nd 4.14) 8(2 nd 11.05) 7(2 nd 8.29) 4 Second Chance 7 10 GTECH 1978 3 Fast Breaks 8 9 9 |

Game Time: 9:00 PM Game Duration: 2:06 Attendance: 4,047

2024-25 BOX SCORES

Georgia Tech at SMU NC44 Georgia Tech - 71 | Nation | \$\text{Shooting By Pe}\$

1st FG% 7-24

3PT% 1-7

FT% 4-4

2nd FG% 20-35

3PT% 8-16

FT% 4-10

GM FG% 27-59

3PT% 9-23

FT% 8-14

Dead Ball Rebo NO. Name 29.2% 14.3% 100% 57.1% 50.0% 40% 45.8% 39.1% 57.1% NO. Name

11 Baye Ndongo
12 Ryan Mutombo
0 Lance Terry
1 Naithan George
3 Jaeden Mustaf
2 Javian McCollum
30 Ibrahim Souare
31 Duncan Powell Totals

| SMU | - 93 | | Re | cord: 12 | -4 (3-2) | | | | | | | | | | | | | |
|------|---------------------|---|-------|----------|----------|------|----|-----|------|----|-----|-----|----|------|------|------|------|-----|
| | | | | FG | 3P | FT | Re | bou | ınds | Fo | uls | Ť | 2 | то | от. | Blo | cks | +/- |
| NO. | Name | | Min | M-A | M-A | M-A | OR | DR | TOT | PF | FD | 11- | АЗ | 10 | 31 | BS | BA | +/- |
| 33 | Matt Cross | F | 31:53 | 4-10 | 2-6 | 1-2 | 2 | 5 | 7 | 2 | 3 | 11 | 4 | 2 | 3 | 2 | 0 | 23 |
| 24 | Samet Yigitoglu | С | 26:03 | 2-7 | 0-1 | 3-5 | 3 | 6 | 9 | 4 | 3 | 7 | 1 | 3 | 3 | 2 | 0 | 27 |
| 0 | B.J. Edwards | G | 29:15 | 8-11 | 2-2 | 1-2 | 1 | 2 | 3 | 2 | 3 | 19 | 6 | 1 | 6 | 0 | 1 | 26 |
| 2 | Boopie Miller | G | 21:17 | 2-7 | 0-3 | 0-0 | 0 | 1 | 1 | 2 | 1 | 4 | 9 | 1 | 2 | 0 | 0 | 7 |
| 3 | Chuck Harris | G | 29:33 | 7-11 | 4-6 | 3-4 | 2 | 1 | 3 | 3 | 2 | 21 | 2 | 1 | 0 | 0 | 1 | 19 |
| 8 | Kario Oquendo | | 21:07 | 4-8 | 3-5 | 1-2 | 0 | 1 | 1 | 0 | 3 | 12 | 3 | 0 | 1 | 1 | 0 | 14 |
| 5 | Tibet Gorener | | 10:16 | 1-1 | 0-0 | 0-0 | 0 | 1 | 1 | 2 | 0 | 2 | 0 | 0 | 0 | 0 | 0 | 1 |
| 21 | Yohan Traore | | 14:55 | 5-9 | 3-3 | 0-0 | 1 | 3 | 4 | 1 | 1 | 13 | 0 | 0 | 0 | 0 | 3 | -4 |
| 22 | Keon Ambrose-Hylton | | 10:18 | 2-5 | 0-1 | 0-0 | 1 | 1 | 2 | 1 | 0 | 4 | 0 | 1 | 0 | 0 | 0 | 8 |
| 20 | Jerrell Colbert | | 02:34 | 0-0 | 0-0 | 0-0 | 0 | 0 | 0 | 0 | 0 | 0 | 0 | 1 | 0 | 0 | 0 | -3 |
| 10 | AJ George | | 02:02 | 0-0 | 0-0 | 0-0 | 0 | 2 | 2 | 0 | 0 | 0 | 0 | 0 | 0 | 0 | 0 | -6 |
| 35 | Jackson Young | | 00:47 | 0-1 | 0-1 | 0-0 | 0 | 0 | 0 | 0 | 0 | 0 | 0 | 0 | 0 | 0 | 0 | -2 |
| Tear | n | | | | | | 3 | 1 | 4 | | | 0 | | 0 | | | | |
| Tota | ls | | | 35-70 | 14-28 | 9-15 | 13 | 24 | 37 | 17 | 16 | 93 | 25 | 10 | 15 | 5 | 5 | 22 |
| | | | | | | | | | | | | | Te | echn | ical | Foul | s::N | ONE |

GT SMU

2 (1st 19:46) 37 (2nd 16:45)

| Best Scoring Run | 6(1st 12:13) | 14(1st 4:35) |
| Lead Changes | 1 |
| Times Tied | 0

Time with Lead 00:17

Biggest lead

| +/- | Shoo | ting By P | eriod |
|-----|---------------------|------------|-------------|
| | 1st FG% | 19-34 | 55.9% |
| 23 | 3PT9 | 6 8-14 | 57.1% |
| 27 | FT% | 4-7 | 57.1% |
| 26 | 2 nd FG% | 16-36 | 44.4% |
| 7 | 3PT9 | 6 6-14 | 42.9% |
| 19 | FT% | 5-8 | 62.5% |
| 14 | GM FG% | 35-70 | 50.0% |
| 1 | 3PT9 | 6 14-28 | 50.0% |
| -4 | FT% | 9-15 | 60.0% |
| 8 | Dea | d Ball Reb | ounds: 2, 1 |
| -3 | | | |

| -70 | 14-28 9-15 | 13 : | 24 3 | 7 | 17 | 16 | 93 | 25 | 10 | 15 | 5 | 5 |
|-----|-------------|------|------|---|----|-------|-------|------|------|------|------|------|
| | | | | | | | | Te | chn | ical | Foul | s::l |
| _ | | | | _ | | | | | | | | |
| 45) | Points from | | GT | | ИU | Р | erioc | i by | Peri | od S | cori | ng |
| 15) | Turnovers | | 7 | 2 | 27 | Г | | 15 | t 2 | 2nd | TO | T |
| 5) | Paint | | 32 | 3 | 4 | F | ~- | 19 | | | 71 | _ |
| | Second Char | nce | 7 | 1 | 1 | | GT | 13 | 1 | 52 | /1 | |
| | Fast Breaks | | 15 | 1 | 8 | Τ. | SMU | 5 | , | 43 | 93 | _ |
| | Bench | 35 | 3 | 1 | 1 | SIVIU | 0 | 1 | 43 | 93 | | |
| | | | | | | | | | | | | |

| lemson | | | | | | | Clei | msc 14/25 | sketba on at McCan 4-25 M | Ge ish F | org avilio | ia T n, Atk | ech | | | | | | | | Game D | ime: 9: Juration Idance: |
|----------|--------------------------|---------------|----------------|------------|---------|---------|------|--------------|------------------------------------|-------------|---------------|----------------|------|-------|------|-------|---------|--------|-----------------|--------------|---------------|--------------------------------|
| | - 70 | | D. | ecord: | 14.4 (6 | E41) | | | . 2011 | | | | | | | Offic | ials: 1 | Tony H | lenders | son, Brian | O'Connel | l, Jerry H |
| NO N- | 1-70 | | - 10 | FG | 3P | FT | Re | bou | ınds | Fo | uls | | | | | Blo | cks | | | Shootir | ng By P | eriod |
| NO. Na | ime | | Min | M-A | M-A | M-A | OR | DR | TOT | PF | FD | TP | AS | то | SI | BS | BA | +/- | 1 st | FG% | 14-31 | 45.2 |
| 0 Vik | tor Lakhin | F | 35:27 | 4-9 | 0-4 | 2-4 | 0 | 6 | 6 | 1 | 5 | 10 | 4 | 3 | 0 | 1 | 0 | 13 | | 3PT% | 3-10 | 30.0 |
| | Schieffelin | F | 36:02 | 5-8 | 2-4 | 4-6 | 2 | 5 | 7 | 2 | 4 | 16 | 6 | 0 | 4 | 1 | 0 | 8 | | FT% | 5-6 | 83.0 |
| | auncey Wig | | 25:22 | 3-5 | 1-1 | 0-0 | 1 | | 3 | 3 | 1 | 7 | 0 | 3 | 0 | 0 | 1 | 5 | 2 ^{nc} | FG% 3PT% | 9-21 | 42.9 |
| | ase Hunter | G | 35:46 | 3-9 | 2-5 | 6-6 | 0 | 1 | 1 | 3 | 4 | 14 | 3 | 1 | 1 | 1 | 0 | 9 | | 3P1% FT% | 5-13 11-14 | 78. |
| | eden Zacker | y G | 33:01 | 7-12 | 3-5 | 4-4 | 0 | 6 | 6 | 3 | 2 | 21 | 1 | 2 | 3 | 0 | 1 | 10 | GM | IFG% | 23-52 | 44.: |
| | Ion Hunter | | 20:03 06:59 | 1-5 0-3 | 0-3 | 0-0 | 1 | 3 | 4 | 3 | 1 | 2 | 0 | 0 | 0 | 0 | 0 | 13 | 0 | 3PT% | | 34. |
| | n Jones nristian Reev | 00 | 03:22 | 0-3 | 0-0 | 0-0 | | 2 | 2 | 0 | 0 | 0 | 0 | 0 | 0 | 1 | 0 | -5 | | FT% | 16-20 | 80. |
| | | | 03:58 | 0-0 | 0-0 | 0-0 | 0 | 0 | 0 | 1 | 0 | 0 | 0 | 0 | 0 | 0 | 0 | 1 | | Dead B | all Rebo | unds: |
| | | | | | | | 1 | _ | U | C | U | 0 | U | U | U | _ | ŀ | | | | | |
| Totals | | | 23-52 | 8-23 | 16-20 | 5 | 27 | 32 | 10 | 17 | 70 | 16 | 9 | 8 | 4 | 2 | 11 | ŀ | | | | |
| l Utais | | | | 23-32 | 0-23 | 10-20 | J | 21 | 32 | 10 | 17 | 70 | | | | Foul | | | L | | | |
| eorgia ' | Tech - 59 | | R | ecord: 8 | R-10 (2 | 2-5) | | | | | | | | Cilli | icai | · oui | 3. IV | OINL | | | | |
| | | | | FG | 3P | FT | Re | bou | ınds | Fo | uls | | | | | Blo | cks | | | Shootin | ng By P | eriod |
| NO. Na | ime | | Min | M-A | M-A | M-A | OR | DR | TOT | PF | FD | TP | AS | то | ST | BS | ВА | +/- | 1 st | FG% | 7-23 | 30. |
| 11 Ba | ye Ndongo | F | 37:49 | 5-11 | 1-2 | 3-5 | 4 | 8 | 12 | 3 | 3 | 14 | 1 | 2 | 3 | 1 | 0 | -11 | | 3РТ% | | 20. |
| | ahim Souare | F | 21:29 | 0-1 | 0-0 | 0-0 | 2 | 4 | 6 | 4 | 0 | 0 | 0 | 0 | 0 | 1 | 0 | -8 | | FT% | 9-11 | 81. |
| 31 Du | incan Powel | l F | 34:33 | 3-12 | 1-5 | 2-2 | 2 | 5 | 7 | 5 | 2 | 9 | 0 | 1 | 0 | 0 | 1 | -13 | 2 nd | FG% | 12-31 | 38. |
| 1 Nai | ithan George | e G | 37:27 | 5-11 | 3-6 | 0-1 | 1 | 2 | 3 | 3 | 4 | 13 | 4 | 5 | 0 | 0 | 0 | -12 | | 3PT% | | 50. |
| | vian McCollu | m G | 37:59 | 3-11 | 1-4 | 4-4 | 0 | 0 | 0 | 1 | 3 | 11 | 5 | 2 | 1 | 0 | 1 | -13 | l I | FT% | 5-8 | 62. |
| | eden Mustaf | | 25:51 | 3-8 | 1-3 | 5-7 | 0 | 2 | 2 | 1 | 6 | 12 | 0 | 3 | 1 | 0 | 2 | -1 | GM | MFG% 3PT% | 19-54 | 35. |
| | an Mutombo |) | 04:53 | 0-0 | 0-0 | 0-0 | 0 | 2 | 2 | 0 | 0 | 0 | 0 | 0 | 1 | 0 | 0 | 3 | | FT% | 14-19 | 73.7 |
| Team | | | | | | | 3 | 1 | 4 | | | 0 | | 1 | | | | | - | | all Rebo | |
| Totals | | | | 19-54 | 7-20 | 14-19 | 12 | 24 | 36 | 17 | 18 | 59 | 10 | 14 | 6 | 2 | 4 | -11 | | | | |
| | | | | | _ | | | | | | | | Te | chn | ical | Foul | s:N | ONE | | | | |
| | | CL | | Tech | I IP | oints t | fron | n | С | L | GaT | ech | 1 16 | Pario | nd h | y Pe | riod | Sco | ring | | | |
| Biggest | t lead | 19 (2 nd 8:2) | 7) 0 (1 | st 20:00 | | urnov | | | 1 | _ | | 1 | 1 1 | enc | JU D | 1s | | | TOT | | | |
| Best Sc | coring Run | 8 (1 st 14:20 |) 9 (2 | nd 2:30 | | aint | 0.0 | | 2 | | | 0 | 1 + | | | 15 | L 21 | ia i | 101 | | | |
| ead Cl | hanges | 0(1 11.20 | 0 | 2.00 | | econd | ICH | anc | | | | 3 | 11 | С | L | 36 | 3 | 4 | 70 | | | |
| Times 1 | | | 0 | | | ast Br | | | 6 | | | 3 | 1 + | | | ╁ | + | + | | | | |
| | ith Lead | 39:36 | _ | 0:00 | | Bench | - | _ | 1 2 | | | 2 | 11 | GaT | ech | 25 | 3 | 4 | 59 | | | |
| illik Wi | itii Leau | 35.30 | " | 0.00 | | Jenen | | | | <u> </u> | | | J L | | | | | | | | | |

| C | an _e | | | | | Ge | org 25 D | ia To | ketball ech a L. Tuck FSU M | at F | orio enter | da S Tala | tate | | | | | | | Atter | Ouration: |
|--|---|---|---|---|---|--|---------------------------------|----------------------------|--------------------------------------|--------------------------------------|---------------------------------|---------------------------------|---------------------------------|---------------------------------|---------------------------------|---------------------------------|---------------------------------|--|------------------------------|---------------------------------|--------------------------------------|
| Georg | ia Tech - 78 | | Re | cord: 8- | 11 (2-6 |) | | | | | | | | | | | Offic | ials: A | J. Desai, Jemel | Spearmar | , Michae |
| | | | | FG | 3P | FT | Re | bou | nds | Fo | uls | TP | AS | то | ет | Blo | cks | +/- | Shootii | ng By Pe | riod |
| NO. | Name | | Min | M-A | M-A | M-A | OR | DR | TOT | PF | FD | 11- | АЗ | 10 | 31 | BS | ВА | +/- | 1st FG% | 7-27 | 25.9 |
| 11 | Baye Ndongo | F | 26:13 | 1-3 | 0-0 | 1-1 | 2 | 10 | 12 | 5 | 3 | 3 | 1 | 2 | 0 | 0 | 1 | 1 | 3PT% | 2-14 | 14.3 |
| 30 | Ibrahim Souare | F | 27:15 | 1-1 | 0-0 | 0-2 | 1 | 1 | 2 | 4 | 2 | 2 | 0 | 2 | 0 | 0 | 0 | -10 | FT% | 8-10 | 80 |
| 0 | Lance Terry | G | 38:33 | 9-17 | 2-6 | 3-4 | 0 | 1 | 1 | 1 | 2 | 23 | 2 | 2 | 1 | 0 | 2 | -15 | 2 nd FG% | 19-33 | 57.6 |
| 1 | Naithan George | G | 38:26 | 4-12 | 2-7 | 0-2 | 0 | 3 | 3 | 2 | 1 | 10 | 4 | 1 | 1 | 1 | 0 | -9 | 3PT% | 7-15 | 46.7 |
| 2 | Javian McCollum | G | 36:51 | 7-17 | 4-11 | 2-3 | 0 | 2 | 2 | 1 | 3 | 20 | 4 | 3 | 3 | 0 | 1 | -17 | FT% | 9-14 | 64.3 |
| 31 | Duncan Powell | | 32:42 | 4-10 | 1-5 | 11-12 | 3 | 3 | 6 | 4 | 6 | 20 | 2 | 2 | 1 | 0 | 1 | -15 | GM FG% | 26-60 | 43.3 |
| ean | n | | | | • | | 4 | 2 | 6 | | | 0 | | 0 | | | | | 3PT% | 9-29 | 31.0 |
| ota | ls | | | 26-60 | 9-29 | 17-24 | 10 | 22 | 32 | 17 | 17 | 78 | 13 | 12 | 6 | 1 | 5 | -13 | FT% | 17-24 | 70.8 |
| | | | | FG | 3P | FT | Re | bou | ınds | Fo | uls | ΤP | AS | то | ST | Blo | cks | +/- | Shootii | ng By Pe | riod |
| NO. | Name | | Min | M-A | M-A | M-A | OR | DR | TOT | PF | FD | | АЗ | 10 | 31 | BS | BA | +/- | 1st FG% | 15-34 | 44. |
| 1 | Jamir Watkins | F | 31:24 | 6-12 | 3-7 | 2-3 | 1 | 4 | 5 | 3 | 6 | 17 | 3 | 1 | 2 | 1 | 0 | 14 | 3PT% | 5-17 | 29.4 |
| 10 | Taylor Bol Bowen | F | 28:17 | 7-9 | 3-5 | 3-5 | 1 | 3 | 4 | 1 | 3 | 20 | 0 | 1 | 0 | 0 | 0 | 7 | FT% | 2-4 | 50 |
| 12 | Malique Ewin | F | 26:11 | 6-9 | 0-0 | 5-6 | 5 | 6 | 11 | 3 | 3 | 17 | 4 | 2 | 1 | 2 | 0 | 16 | 2 nd FG% | 20-33 | 60.6 |
| 0 | Chandler Jackson | G | 20:15 | 4-9 | 0-2 | 0-0 | 0 | 1 | 1 | 1 | 0 | 8 | 1 | 1 | 1 | 0 | 0 | | | | 00.1 |
| U | | | | | | 0-0 | U | | | 1 | U | | | | | 0 | U | 4 | 3PT% | 4-10 | |
| 5 | Daquan Davis | G | 21:20 | 3-8 | 0-3 | 1-1 | 0 | 1 | 1 | 2 | 1 | 7 | 3 | 0 | 0 | 1 | 1 | 19 | 3PT% FT% | 4-10 10-13 | 40.0 |
| - | Jerry Deng | G | 11:10 | 3-5 | 2-3 | 1-1 | 0 | 1 | 1 | 2 | 1 | 7 | 3 | 0 | 0 | 1 0 | 1 | | | | 40.0 76.9 |
| - | Jerry Deng Justin Thomas | G | 11:10 23:11 | 3-5 0-2 | 2-3 0-2 | 1-1 | 0 0 2 | 1 | 1 1 8 | 2 2 3 | 1 1 3 | 7 9 0 | 3 | 0 0 | 0 | 1 0 0 | 0 0 | 19 | FT% | 10-13 | 40.0 76.1 |
| 5 7 25 3 | Jerry Deng Justin Thomas Bostyn Holt | G | 11:10 23:11 19:52 | 3-5 0-2 3-7 | 2-3 0-2 0-2 | 1-1 1-2 0-0 0-0 | 0 0 2 0 | 1 6 2 | 1 1 8 2 | 2 3 1 | 1 3 0 | 7 9 0 6 | 3 0 5 | 0 0 0 3 | 0 0 3 1 | 1 0 0 | 1 0 0 | 19 6 11 -1 | FT% GM FG% | 10-13 35-67 | 40.0 76.9 52.2 33.3 |
| 5 7 25 3 21 | Jerry Deng Justin Thomas Bostyn Holt Alier Maluk | G | 11:10 23:11 19:52 08:30 | 3-5 0-2 3-7 0-1 | 2-3 0-2 0-2 0-1 | 1-1 1-2 0-0 0-0 0-0 | 0 0 2 0 1 | 1 6 2 1 | 1 1 8 2 2 | 2 3 1 1 | 1 1 3 0 0 | 7 9 0 6 0 | 3 0 5 1 2 | 0 0 0 3 0 | 0 0 3 1 0 | 1 0 0 0 | 1 0 0 0 | 19 6 11 -1 0 | FT% GM FG% 3PT% FT% | 10-13 35-67 9-27 | 40.1 76.1 52.1 33.1 70.1 |
| 5 7 25 3 21 | Jerry Deng Justin Thomas Bostyn Holt Alier Maluk Christian Nitu | G | 11:10 23:11 19:52 08:30 05:19 | 3-5 0-2 3-7 0-1 1-3 | 2-3 0-2 0-2 0-1 0-1 | 1-1 1-2 0-0 0-0 0-0 0-0 | 0 0 2 0 1 | 1 6 2 1 0 | 1 1 8 2 | 2 3 1 1 1 | 1 1 3 0 0 | 7 9 0 6 0 2 | 3 0 5 1 2 | 0 0 0 3 0 | 0 0 3 1 0 | 1 0 0 0 0 | 1 0 0 0 0 | 19 6 11 -1 0 -3 | FT% GM FG% 3PT% FT% | 10-13 35-67 9-27 12-17 | 40.1 76.1 52.1 33.1 70.1 |
| 5 7 25 3 21 11 9 | Jerry Deng Justin Thomas Bostyn Holt Alier Maluk Christian Nitu Anastasios Rozakeas | G | 11:10 23:11 19:52 08:30 05:19 01:59 | 3-5 0-2 3-7 0-1 1-3 2-2 | 2-3 0-2 0-2 0-1 0-1 1-1 | 1-1 1-2 0-0 0-0 0-0 0-0 0-0 | 0 0 2 0 1 0 | 1 6 2 1 0 | 1 1 8 2 2 0 | 2 2 3 1 1 1 0 | 1 1 3 0 0 0 | 7 9 0 6 0 2 5 | 3 0 5 1 2 0 | 0 0 0 3 0 0 | 0 0 3 1 0 0 | 1 0 0 0 0 1 | 1 0 0 0 0 0 | 19 6 11 -1 0 -3 -4 | FT% GM FG% 3PT% FT% | 10-13 35-67 9-27 12-17 | 40.1 76.1 52.1 33.1 70.1 |
| 5 7 25 3 21 11 9 43 | Jerry Deng Justin Thomas Bostyn Holt Alier Maluk Christian Nitu Anastasios Rozakeas Jesse Jones | G | 11:10 23:11 19:52 08:30 05:19 01:59 01:59 | 3-5 0-2 3-7 0-1 1-3 2-2 0-0 | 2-3 0-2 0-2 0-1 0-1 1-1 0-0 | 1-1 1-2 0-0 0-0 0-0 0-0 0-0 0-0 | 0 0 2 0 1 0 1 | 1 6 2 1 0 0 | 1 1 8 2 2 0 1 | 2 2 3 1 1 1 0 0 | 1 1 3 0 0 0 0 | 7 9 0 6 0 2 5 | 3 0 5 1 2 0 0 | 0 0 0 3 0 0 0 | 0 0 3 1 0 0 0 | 1 0 0 0 0 1 0 | 1 0 0 0 0 0 0 | 19 6 11 -1 0 -3 -4 -4 | FT% GM FG% 3PT% FT% | 10-13 35-67 9-27 12-17 | 40.1 76.1 52.1 33.1 70.1 |
| 5 7 25 3 21 11 9 | Jerry Deng Justin Thomas Bostyn Holt Alier Maluk Christian Nitu Anastasios Rozakeas | G | 11:10 23:11 19:52 08:30 05:19 01:59 | 3-5 0-2 3-7 0-1 1-3 2-2 | 2-3 0-2 0-2 0-1 0-1 1-1 | 1-1 1-2 0-0 0-0 0-0 0-0 0-0 | 0 0 2 0 1 0 | 1 6 2 1 0 | 1 1 8 2 2 0 | 2 2 3 1 1 1 0 | 1 1 3 0 0 0 | 7 9 0 6 0 2 5 | 3 0 5 1 2 0 | 0 0 0 3 0 0 | 0 0 3 1 0 0 | 1 0 0 0 0 1 | 1 0 0 0 0 0 | 19 6 11 -1 0 -3 -4 | FT% GM FG% 3PT% FT% | 10-13 35-67 9-27 12-17 | 40. 76. 52. 33. 70. |

| 9 Anastasios Hi | | 01:59 | 2-2 | 1-1 | 0-0 | | U | - 1 | U | U | 5 | U | U | U | U | U |
|------------------|---------------------------|---------------------|--------------------|------|---------|------|----|------|------|----|-------|------|-------------------|------|--------|-------------------|
| 43 Jesse Jones | | 01:59 | 0-0 | 0-0 | 0-0 | 0 | 0 | 0 | 0 | 0 | 0 | 0 | 0 | 0 | 0 | 0 |
| 15 Jalen Crawfor | rd | 00:33 | 0-0 | 0-0 | 0-0 | 0 | 0 | 0 | 0 | 0 | 0 | 0 | 0 | 0 | 0 | 0 |
| Team | | | | | | 1 | 2 | 3 | | | 0 | | 0 | | | |
| Totals | | | 35-67 | 9-27 | 12-17 | 12 | 27 | 39 | 18 | 17 | 91 | 19 | 8 | 8 | 5 | 1 |
| | | | | | | | Te | echn | ical | Fo | ıls:C | avis | 1 st 7 | :58E | Bower | ı 2 nd |
| | GT | FS | U | Poin | ts from | _ | G. | TE | SU | - | | | D | | Scorin | _ |
| Biggest lead | 0 (1st 20:00) | 17 (2 nd | ^d 1:59) | _ | overs | _ | 19 | _ | 22 | P | erio | 1s | | oa e | TO | |
| Reet Scoring Run | 13(2 nd 18:06) | 9(2 nd | 1:59) | Pain | | | 28 | | 44 | H | | | | _ | | _ |
| Dest Scoring Hun | | | | Seco | ond Ch | ance | 12 | 2 | 20 | | GΤ | 24 | | 54 | 78 | 1 |
| Lead Changes | (| , | | | | | | | | | | | | | | |
| | (|) | | Fast | Breaks | ; | 9 | | 23 | Ι. | FSU | 37 | | 54 | 91 | ╗ |

| CAA | | | | | | | | cCami: | | | | | | | | | | | Atter |
|-----------------------|---|-------|----------|----------|-------|----|-------|--------|-------|-------|-----|----|------|------|-----|-------|----------|-------------------|-----------|
| | | | | | | | 2024- | 25 Mer | 's Ba | skett | all | | | | | 041 | | e Cassell. Bill C | |
| ginia Tech - 64 | | Do. | cord: 8- | 11 /2-5 | | | | | | | | | | | | Ome | aais: Le | e Cassell, bill C | ovington, |
| gilla recii - 04 | | 110 | FG | 3P | FT | Re | bou | nds | Fo | uls | | | | | Blo | cks | | Shootii | ng By P |
| O. Name | | Min | M-A | M-A | M-A | OR | DR | тот | _ | FD | TP | AS | то | ST | BS | ВА | +/- | 1st FG% | 11-34 |
| 1 Tobi Lawal | F | 32:07 | 5-13 | 3-7 | 0-0 | 1 | 5 | 6 | 2 | 0 | 13 | 1 | 2 | 0 | 0 | 1 | -17 | 3PT% | 7-16 |
| 4 Mylyjael Poteat | F | 30:02 | 2-7 | 0-0 | 4-4 | 2 | 3 | 5 | 2 | 2 | 8 | 1 | 1 | 3 | 0 | 0 | -5 | FT% | 6-6 |
| 2 Jaden Schutt | G | 29:04 | 2-6 | 2-4 | 0-0 | 0 | 4 | 4 | 2 | 1 | 6 | 1 | 0 | 0 | 0 | 1 | -5 | and FG% | 11-25 |
| Tyler Johnson | G | 23:38 | 5-7 | 2-4 | 2-2 | 3 | 2 | 5 | 3 | 1 | 14 | 0 | 3 | 1 | 0 | 0 | -11 | 3PT% | 4-10 |
| 1 Ben Hammond | G | 16:16 | 1-6 | 0-2 | 0-0 | 1 | 1 | 2 | 1 | 0 | 2 | 2 | 0 | 0 | 0 | 0 | 2 | FT% | 3-4 |
| 7 Brandon Rechsteiner | | 24:15 | 3-6 | 1-4 | 0-0 | 1 | 0 | 1 | 1 | 0 | 7 | 6 | 5 | 1 | 0 | 0 | -10 | GM FG% | 22-59 |
| 3 Jaydon Young | | 15:51 | 1-4 | 1-2 | 0-0 | 0 | 3 | 3 | 2 | 0 | 3 | 1 | 1 | 0 | 0 | 0 | 5 | 3PT% | 11-26 |
| 4 Rodney Brown Jr. | | 10:56 | 3-7 | 2-2 | 2-2 | 2 | 3 | 5 | 0 | 1 | 10 | 1 | 3 | 0 | 0 | 0 | -2 | FT% | 9-10 |
| 5 Patrick Wessler | | 09:40 | 0-1 | 0-0 | 1-2 | 1 | 3 | 4 | 2 | 1 | 1 | 0 | 2 | 0 | 0 | 0 | -1 | Dead | Rall Reb |
| 3 Ben Burnham | | 08:11 | 0-2 | 0-1 | 0-0 | 1 | 1 | 2 | 2 | 0 | 0 | 0 | 0 | 0 | 0 | 1 | 9 | | |
| eam | | | | | | 2 | 0 | 2 | | | 0 | | 0 | | | | | | |
| otals | | | 22-59 | 11-26 | 9-10 | 14 | 25 | 39 | 17 | 6 | 64 | 13 | 17 | 5 | 0 | 3 | -7 | | |
| | | | | | | | | | | | | Te | echn | ical | Fou | ls::N | ONE | | |
| orgia Tech - 71 | | Re | cord: 9- | 11 (3-6) | | | | | | | | | | | | | | | |
| | | | FG | 3P | FT | Re | ebou | ınds | Fo | uls | ΤP | AS | то | ST | Blo | ocks | | Shootii | ng By Pe |
| O. Name | | Min | M-A | M-A | M-A | OR | DR | тот | PF | FD | IP | AS | 10 | 51 | BS | BA | +/- | 1st FG% | 15-28 |
| 1 Baye Ndongo | F | 38:21 | 6-8 | 0-0 | 2-5 | 2 | 7 | 9 | 3 | 2 | 14 | 4 | 3 | 5 | 1 | 0 | 8 | 3PT% | 5-10 |
| 80 Ibrahim Souare | F | 31:49 | 2-3 | 0-0 | 1-2 | 1 | 4 | 5 | 1 | 1 | 5 | 1 | 1 | 0 | 1 | 0 | 8 | FT% | 4-6 |
| 1 Duncan Powell | F | 40:00 | 7-11 | 3-4 | 6-9 | 3 | 3 | 6 | 0 | 7 | 23 | 1 | 0 | 2 | 0 | 0 | 7 | and FG% | 9-23 |
| Naithan George | G | 38:18 | 3-9 | 2-6 | 3-4 | 0 | 4 | 4 | 1 | 4 | 11 | 7 | 3 | 3 | 0 | 0 | 8 | 3PT% | 1-7 |
| 2 Javian McCollum | G | 37:27 | 5-16 | 1-7 | 5-6 | 0 | 3 | 3 | 0 | 3 | 16 | 4 | 3 | 0 | 0 | 0 | 13 | FT% | 13-20 |
| 2 Ryan Mutombo | | 09:53 | 1-2 | 0-0 | 0-0 | 0 | 0 | 0 | 1 | 0 | 2 | 1 | 0 | 0 | 1 | 0 | -2 | GM FG% | 24-51 |
| Darrion Sutton | | 04:12 | 0-2 | 0-0 | 0-0 | 0 | 0 | 0 | 0 | 0 | 0 | 0 | 0 | 1 | 0 | 0 | -7 | 3PT% | 6-17 |
| eam | | | | | | 1 | 1 | 2 | | | 0 | | 0 | | | | | FT% | 17-26 |
| otals | | | 24-51 | 6-17 | 17-26 | 7 | 22 | 29 | 6 | 17 | 71 | 18 | 10 | 11 | 3 | 0 | 7 | Dead | Ball Reb |

| | | | | | | Tec | nnıc | al Fou | IIS::N |
|-----------------|--------------------------|---------------------------|---------------|--------|--------|-----------|------|--|--------|
| | VaTech | GaTech | Points from | VaToob | GaTech | | _ | | - |
| ggest lead | 2 (1 st 4:28) | 9 (1 st 16:58) | Turnovers | 12 | 20 | Period by | _ | | |
| est Scoring Run | , , | , , | Paint | 18 | 28 | | 1st | 2nd | TOT |
| ead Changes | , , | 6 | Second Chance | | 5 | VaTech | 35 | 29 | 64 |
| mes Tied | | 5 | Fast Breaks | 8 | 14 | | | | |
| me with Lead | 02:53 | 33:09 | Bench | 21 | 2 | GaTech | 39 | 32 | 71 |
| ine with Lead | 02.50 | 00.00 | Denon | | - | | | | |
| | | | | | | | | | |
| | | | | | | | | | |



2024-25 BOX SCORES

| | | ech at Notre Dame | Game Time: 9:00 PN Game Duration: 2:05 |
|--|---|---|--|
| NCAA, | 01/28/25 Purcell Pavilio | on at the Joyce Center, Notre Dame 25 Men's Basketball | Attendance: 4,262 |
| Georgia Tech - 68 | Record: 9-12 (3-7) | | ficials: AJ Desai, Eric Lewis, Doug Shows |
| | FG 3P FT Reboun | nds Fouls TP AS TO ST Blocks +/- | Shooting By Period |
| NO. Name 11 Baye Ndongo F | | 7 5 4 10 1 1 1 0 0 0 | 1 st FG% 13-26 50.0% 3PT% 4-10 40.0% |
| 30 Ibrahim Souare F | 24:17 2-4 0-0 0-0 2 3 | 5 3 0 4 0 1 1 3 0 0 | FT% 7-7 100% |
| | | 2 4 2 7 1 0 1 0 0 -8 6 1 2 20 5 0 3 2 0 -3 | |
| 2 Javian McCollum G | 34:46 3-8 0-4 1-1 0 4 | 4 4 1 7 4 0 1 0 0 1 | FT% 2-4 50% |
| | 34:07 6-11 3-7 3-4 1 2 02:43 1-3 0-0 0-0 1 0 | 3 1 3 18 0 5 1 1 0 -2 1 0 1 2 0 0 0 0 0 -3 | GM FG% 27-55 49.1% 3PT% 5-16 31.3% |
| Team | 1 0 | 1 0 1 | FT% 9-11 81.8% |
| Totals | 27-55 5-16 9-11 6 23 | 29 18 13 68 11 8 8 6 0 -3 Technical Fouls::NON | Dead Ball Rebounds: 0, 0 |
| Notre Dame - 71 | Record: 10-10 (4-5) | recriffical FoulsNON | _ |
| NO. Name | FG 3P FT Rebou | TOT PF FD TP AS TO ST Blocks BS BA +/- | Shooting By Period 1st FG% 14-27 51.9% |
| 7 Tae Davis F | 27:19 1-9 0-3 2-2 1 5 | 6 0 3 4 1 4 0 0 1 0 | 3PT% 7-14 50.0% |
| | 28:52 2-3 1-1 1-3 2 7 33:15 9-17 4-5 4-4 1 2 | | |
| 11 Braeden Shrewsberry G | 35:17 5-11 2-7 3-4 0 0 | 0 3 2 15 0 0 0 0 0 -3 | 3PT% 3-9 33.3% |
| | 29:23 1-1 1-1 1-2 0 3 09:15 0-1 0-1 0-0 0 0 | | |
| 1 Julian Roper II | 14:55 2-4 1-2 0-0 1 2 | 3 2 0 5 0 0 0 0 0 7 | 3PT% 10-23 43.5% |
| | 10:36 3-3 0-0 0-1 2 2 11:09 2-4 1-3 0-0 0 1 | | |
| Team | 1 2 | | |
| Totals | 25-53 10-23 11-16 8 24 | 32 13 18 71 10 10 4 0 6 3 Technical Fouls::NON | |
| GT | ND Points from GT | ND Period by Period Scoring | |
| Biggest lead 7 (1st 4:31) 6 | 6 (2 nd 0:18) Turnovers 11 | 8 1st 2nd TOT | |
| Best Scoring Run 6(2 nd 17:35) 1: Lead Changes 1 | 3(2 nd 0:18) Paint 32 Second Chance 8 | | |
| Times Tied 2 | Fast Breaks 6 | 0 ND 27 24 71 | |
| Time with Lead 36:53 | 01:49 Bench 20 | 16 16 37 34 71 | |
| | | | |
| | | | |
| | | | |
| | | | |
| | | | |
| | | | |
| | | | |
| | | | |
| | | | |
| | | | |
| | | | |
| | | | |
| | | | |
| LIVESTATS | | | |
| LIVEDIAID | | | |
| | | | |
| | | | |
| | | | |
| | | | |





MISCELLANEOUS

| St | arting Lineu | ps | | | | | | | |
|------|---------------------|-----------|------------|---------|------------|----------|--------|---------|--------|
| Date | Opponent | Result | F | F | С | G | G | Lineup# | Record |
| V6 | WEST GEORGIA | W, 85-62 | Reeves Jr. | O'Brien | Ndongo | McCollum | George | 1 | 1-0 |
| V10 | NORTH FLORIDA | L, 93-105 | Reeves Jr. | O'Brien | Ndongo | McCollum | George | 1 | 1-1 |
| 112 | TEXAS SOUTHERN | W, 81-62 | Reeves Jr. | Ndongo | Onwuchekwa | McCollum | George | 2 | 1-0 |
| 115 | GEORGIA | L, 69-77 | Reeves Jr. | Ndongo | Onwuchekwa | McCollum | George | 2 | 1-1 |
| 123 | CINCINNATI | L, 58-81 | Reeves Jr. | Ndongo | Onwuchekwa | McCollum | George | 2 | 1-2 |
| 27 | CHARLESTON SOUTHERN | W, 91-67 | Reeves Jr. | Ndongo | Onwuchekwa | Terry | George | 3 | 1-0 |
| 30 | CENTRAL ARKANSAS | W, 87-68 | O'Brien | Ndongo | Onwuchekwa | Terry | George | 4 | 1-0 |
| 13 | at Oklahoma | L, 61-76 | O'Brien | Ndongo | Onwuchekwa | Terry | George | 4 | 1-1 |
| 7 | at North Carolina | L, 65-68 | O'Brien | Ndongo | Onwuchekwa | Terry | George | 4 | 1-2 |
| 15 | vs. Northwestern | L, 60-71 | O'Brien | Ndongo | Onwuchekwa | Terry | George | 4 | 1-3 |
|)18 | UMBC | W, 91-82 | Mustaf | Ndongo | Mutombo | Terry | George | 5 | 1-0 |
|)21 | DUKE | L, 56-82 | Mustaf | Ndongo | Mutombo | Terry | George | 5 | 1-1 |
| 28 | ALABAMA A&M | W, 92-49 | Mustaf | Ndongo | Mutombo | Terry | George | 5 | 2-1 |
| 31 | NOTRE DAME | W, 86-75 | Mustaf | Ndongo | Mutombo | Terry | George | 5 | 3-1 |
| 4 | BOSTON COLLEGE | W, 85-64 | Mustaf | Ndongo | Mutombo | Terry | George | 5 | 4-1 |
| 7 | at Syracuse | L, 55-62 | Mustaf | Ndongo | Mutombo | Terry | George | 5 | 4-2 |
| 11 | at SMU | L, 71-93 | Mustaf | Ndongo | Mutombo | Terry | George | 5 | 4-3 |
| 14 | CLEMSON | L, 59-70 | Powell | Ndongo | Souare | McCollum | George | 6 | 0-1 |
| 18 | at Florida State | L, 78-91 | Terry | Ndongo | Souare | McCollum | George | 7 | 0-1 |
| 22 | VIRGINIA TECH | W, 71-64 | Powell | Ndongo | Souare | McCollum | George | 6 | 0-2 |
| 28 | at Notre Dame | L, 68-71 | Terry | Ndongo | Souare | McCollum | George | 7 | 0-2 |
| 1 | LOUISVILLE | | | | | | | | |
| 4 | at Clemson | | | | | | | | |
| 8 | at Virginia | | | | | | | | |
| 12 | STANFORD | | | | | | | | |
| 15 | CALIFORNIA | | | | | | | | |
| 22 | at Boston College | | | | | | | | |
| 25 | at Pittsburgh | | | | | | | | |
| 11 | NC STATE | | | | | | | | |
| 14 | MIAMI | | | | | | | | |
| 18 | at Wake Forest | | | | | | | | |

| S | ecialty Stats | (GT/ | Opp) | | | |
|------|---------------------|-------|-------|-------|--------|-------|
| Date | Opponent | Paint | OffT0 | 2ndCh | FBreak | Bench |
| N6 | WEST GEORGIA | 48/24 | 9/5 | 22/10 | 17/7 | 27/20 |
| N10 | NORTH FLORIDA | 46/52 | 17/13 | 10/16 | 15/14 | 22/32 |
| N12 | TEXAS SOUTHERN | 12/20 | 17/10 | 18/10 | 6/12 | 17/43 |
| N15 | GEORGIA | 28/46 | 12/18 | 8/10 | 1/13 | 27/22 |
| N23 | CINCINNATI | 28/44 | 12/16 | 12/6 | 7/16 | 26/19 |
| N27 | CHARLESTON SOUTHERN | 52/18 | 17/4 | 17/11 | 23/9 | 32/20 |
| N30 | CENTRAL ARKANSAS | 30/12 | 10/10 | 13/1 | 6/10 | 21/8 |
| D3 | at Oklahoma | 30/16 | 10/13 | 4/4 | 3/13 | 27/18 |
| D7 | at North Carolina | 22/34 | 15/17 | 15/11 | 5/16 | 9/19 |
| D15 | vs. Northwestern | 28/28 | 6/11 | 4/6 | 0/19 | 30/4 |
| D18 | UMBC | 42/32 | 25/16 | 5/3 | 12/32 | 20/18 |
| D21 | DUKE | 30/38 | 10/12 | 8/8 | 8/10 | 24/19 |
| D28 | ALABAMA A&M | 42/10 | 20/13 | 14/13 | 20/14 | 41/28 |
| D31 | NOTRE DAME | 38/36 | 17/4 | 13/15 | 12/3 | 44/15 |
| J4 | BOSTON COLLEGE | 44/32 | 18/6 | 4/5 | 16/12 | 33/16 |
| J7 | at Syracuse | 32/34 | 12/11 | 7/10 | 8/9 | 8/13 |
| J11 | at SMU | 32/34 | 7/27 | 7/11 | 15/18 | 35/31 |
| J14 | CLEMSON | 20/28 | 11/15 | 6/7 | 8/6 | 12/2 |
| J18 | at Florida State | 28/44 | 19/22 | 12/20 | 9/23 | 20/22 |
| J22 | VIRGINIA TECH | 28/18 | 20/12 | 5/8 | 14/8 | 2/21 |
| J28 | at Notre Dame | 32/20 | 11/8 | 8/13 | 6/0 | 20/16 |
| F1 | LOUISVILLE | | | | | |
| F4 | at Clemson | | | | | |
| F8 | at Virginia | | | | | |
| F12 | STANFORD | | | | | |
| F15 | CALIFORNIA | | | | | |
| F22 | at Boston College | | | | | |
| F25 | at Pittsburgh | | | | | |
| M1 | NC STATE | | | | | |
| M4 | MIAMI | | | | | |
| M8 | at Wake Forest | | | | | |

| | Uniform | | Large | Large | | Lead | GT | Opp | Game | | |
|---------------------------------|---------|------|-------|---------|------|---------|-------|-------|------|-----------------|---|
| ate Opponent | Color | Tip | Lead | Deficit | Ties | Changes | Led | Led | Tied | #Players Played | On the Floor at the End |
| 6 WEST GEORGIA | White | UWG | 30 | - | - | - | 39:35 | - | 0:25 | 11 | McCollum, Terry, Sutton, Souare, Powell |
| 110 NORTH FLORIDA | Gold | GT | 9 | 21 | 7 | 7 | 13:25 | 23:28 | 3:07 | 8 | George, McCollum, Ndongo, Reeves Jr., Terry |
| 12 TEXAS SOUTHERN | White | GT | 30 | 2 | 1 | 6 | 36:02 | 2:35 | 1:23 | 8 | George, McCollum, Terry, Souare, Powell |
| 115 GEORGIA | White | GT | 3 | 15 | 3 | 4 | 7:17 | 29:40 | 3:03 | 9 | George, Reeves Jr., Ndongo, Onwuchekwa, Terry |
| 23 CINCINNATI | Gold | UC | 2 | 26 | 1 | 1 | 0:25 | 38:15 | 1:20 | 11 | Terry, Mustaf, Souare, Powell, Nichols |
| 27 CHARLESTON SOUTHERN | Gold | GT | 24 | 2 | 2 | 4 | 38:01 | 1:02 | 0:57 | 9 | Mustaf, Terry, George, Ndongo, Powell |
| 30 CENTRAL ARKANSAS | White | GT | 19 | - | - | - | 39:41 | - | 0:19 | 8 | Terry, George, Mustaf, Ndongo, Powell |
| 3 at Oklahoma | Gray | OU | 11 | 15 | 1 | 3 | 21:50 | 17:10 | 1:00 | 8 | Terry, George, Mustaf, O'Brien, Powell |
| 7 at North Carolina | Gold | GT | 8 | 7 | 12 | 9 | 13:57 | 22:17 | 3:46 | 8 | Terry, George, O'Brien, Mustaf, Powell |
| 15 vs. Northwestern | Navy | NU | - | 22 | - | - | - | 39:42 | 0:18 | 10 | Terry, Mustaf, Sutton, Ndongo, Powell |
| 18 UMBC | White | GT | 22 | 9 | - | 2 | 34:25 | 3:52 | 1:43 | 9 | Terry, George, McCollum, Mustaf, O'Brien |
| 21 DUKE | White | DU | 3 | 26 | 1 | 1 | 3:34 | 35:36 | 1:00 | 9 | Mustaf, McCollum, Sutton, Powell, Souare |
| 28 ALABAMA A&M | Gold | AAMU | 43 | 2 | 3 | 4 | 36:59 | 0:33 | 2:28 | 11 | Mustaf, Sutton, Souare, Nichols, San Miguel |
| 31 NOTRE DAME | White | ND | 19 | 1 | 1 | 2 | 38:07 | 0:21 | 1:32 | 8 | Terry, George, McCollum, Mustaf, Powell |
| 4 BOSTON COLLEGE | White | BC | 27 | 4 | 4 | 4 | 35:18 | 2:55 | 1:47 | 8 | George, Mustaf, Ndongo, Souare, Powell |
| 7 at Syracuse | Gray | SYR | 3 | 8 | 3 | 4 | 0:57 | 36:16 | 2:47 | 8 | Terry, George, McCollum, Ndongo, Powell |
| 11 at SMU | Gold | GT | 2 | 37 | - | 1 | 0:17 | 39:29 | 0:14 | 8 | Terry, George, McCollum, Ndongo, Powell |
| 14 CLEMSON | White | CL | - | 19 | - | - | - | 39:36 | 0:24 | 7 | George, McCollum, Mustaf, Ndongo, Souare |
| 18 at Florida State | Navy | FSU | - | 17 | - | - | - | 39:38 | 0:22 | 6 | Terry, George, McCollum, Souare, Powell |
| 22 VIRGINIA TECH | Gold | GT | 9 | 2 | 5 | 6 | 33:09 | 2:53 | 3:58 | 7 | Ndongo, Souare, Powell, George, McCollum |
| 28 at Notre Dame | Gray | GT | 7 | 6 | 2 | 1 | 36:53 | 1:49 | 2:18 | 7 | Terry, George, McCollum, Souare, Powell |
| 1 LOUISVILLE | | | | | | | | | | | |
| 4 at Clemson | | | | | | | | | | | |
| 8 at Virginia | | | | | | | | | | | |
| 12 STANFORD | | | | | | | | | | | |
| 15 CALIFORNIA | | | | | | | | | | | |
| 22 at Boston College | | | | | | | | | | | |
| 25 at Pittsburgh | | | | | | | | | | | |
| 11 NC STATE | | | | | | | | | | | |
| 14 MIAMI | | | | | | | | | | | |
| 18 at Wake Forest | | | | | | | | | | | |
| alternate gold or white uniform | | | | | | | | | | | |

ROSTER AT-A-GLANCE

NUMERICAL

| No. | Name | Pos. | Ht. | Wt. | CI. | Exp. | Hometown | High School/College |
|-----|---------------------|------|------|-----|-------|------|-------------------|--|
| 0 | Lance Terry | G | 6-3 | 200 | r-Sr. | 1VL | College Park, Ga. | The Heritage School (Ga.) / Gardner-Webb |
| 1 | Naithan George | G | 6-3 | 185 | So. | 1VL | Toronto, Ontario | Canyon International Academy (Glendale, Ariz.) |
| 2 | Javian McCollum | G | 6-2 | 175 | Sr. | TR | Fort Myers, Fla. | Fort Myers HS/Siena/Oklahoma |
| 3 | Jaeden Mustaf | G | 6-5 | 210 | Fr. | HS | Bowie, Md. | Overtime Elite (Atlanta, Ga.) |
| 9 | Luke O'Brien | F | 6-8 | 225 | Gr. | TR | Littleton, Colo. | Columbine HS/Colorado |
| 10 | Darrion Sutton | F | 6-8 | 205 | Fr. | HS | St. Charles, Mo. | Overtime Elite (Atlanta, Ga.) |
| 11 | Baye Ndongo | F | 6-9 | 240 | So. | 1VL | Mboro, Senegal | Putnam (Conn.) Science Academy |
| 12 | Ryan Mutombo | С | 7-2 | 255 | Gr. | TR | Atlanta, Ga. | The Lovett School/Georgetown |
| 14 | Kowacie Reeves, Jr. | G | 6-7 | 205 | Sr. | 1VL | Macon, Ga. | Westside HS / Florida |
| 30 | Ibrahim Souare | F | 6-9 | 225 | r-Fr. | RS | Conakry, Guinea | Canyon International Academy (Glendale, Ariz.) |
| 31 | Duncan Powell | F | 6-8 | 235 | rOJr. | TR | Dallas, Texas | DeSoto HS/North Carolina A&T/Sacramento State |
| 32 | Dyllan Thompson | G/F | 6-7 | 215 | Fr. | HS | Sugar Land, Texas | Second Baptist HS |
| 33 | Marcos San Miguel | G | 6-4 | 203 | So. | 1VL | Atlanta, Ga. | Campbell HS |
| 35 | Emmer Nichols | F | 6-6 | 223 | r-So. | 1VL | Woodside, Calif. | Sacred Heart Preparatory School |
| 45 | Doryan Onwuchekwa | С | 6-11 | 240 | Fr. | HS | Dallas, Texas | Faith Family Academy of Oak Cliff |

ALPHABETICAL

| No. | Name | Pos. | Ht. | Wt. | CI. | Exp. | Hometown | High School/College |
|-----|---------------------|------|------|-----|-------|------|-------------------|--|
| 1 | Naithan George | G | 6-3 | 185 | So. | 1VL | Toronto, Ontario | Canyon International Academy (Glendale, Ariz.) |
| 2 | Javian McCollum | G | 6-2 | 175 | Sr. | TR | Fort Myers, Fla. | Fort Myers HS/Siena/Oklahoma |
| 3 | Jaeden Mustaf | G | 6-5 | 210 | Fr. | HS | Bowie, Md. | Overtime Elite (Atlanta, Ga.) |
| 12 | Ryan Mutombo | С | 7-2 | 255 | Gr. | TR | Atlanta, Ga. | The Lovett School/Georgetown |
| 11 | Baye Ndongo | F | 6-9 | 240 | So. | 1VL | Mboro, Senegal | Putnam (Conn.) Science Academy |
| 35 | Emmer Nichols | F | 6-6 | 223 | r-So. | 1VL | Woodside, Calif. | Sacred Heart Preparatory School |
| 9 | Luke O'Brien | F | 6-8 | 225 | Gr. | TR | Littleton, Colo. | Columbine HS/Colorado |
| 45 | Doryan Onwuchekwa | С | 6-11 | 240 | Fr. | HS | Dallas, Texas | Faith Family Academy of Oak Cliff |
| 31 | Duncan Powell | F | 6-8 | 235 | r-Jr. | TR | Dallas, Texas | DeSoto HS/North Carolina A&T/Sacramento State |
| 14 | Kowacie Reeves, Jr. | G | 6-7 | 205 | Sr. | 1VL | Macon, Ga. | Westside HS / Florida |
| 33 | Marcos San Miguel | G | 6-4 | 203 | So. | 1VL | Atlanta, Ga. | Campbell HS |
| 30 | Ibrahim Souare | F | 6-9 | 225 | r-Fr. | RS | Conakry, Guinea | Canyon International Academy (Glendale, Ariz.) |
| 10 | Darrion Sutton | F | 6-8 | 205 | Fr. | HS | St. Charles, Mo. | Overtime Elite (Atlanta, Ga.) |
| 0 | Lance Terry | G | 6-3 | 200 | r-Sr. | 1VL | College Park, Ga. | The Heritage School (Ga.) / Gardner-Webb |
| 32 | Dyllan Thompson | G/F | 6-7 | 215 | Fr. | HS | Sugar Land, Texas | Second Baptist HS |

Head Coach: Damon Stoudamire (Arizona, 1995), 2nd season

Associate Head Coach: Karl Hobbs (Connecticut, 1984), 2nd season

Assistant Coach: B.J. Elder (Georgia Tech, 2014), 6th season

Assistant Coach: Pershin Williams (North Florida, 2005), 2nd season

Assistant Coach: Nate Babcock (Wisconsin-Eau Claire, 2009), 2nd season

Assistant Coach: Bonzi Wells (Ball State, 1998), 2nd season Quality Control Analyst: Greg Gary (Tulane, 1992), 1st season

Director of Player Personnel: Matt Holt (Northeastern, 2011), 2nd season

Director of Scouting: Hayden Sheridan (Arizona, 2016), 7th season

Assistant Director of Operations: Taylor Ann Hendricks (Iowa State, 2020), 3rd season

Special Assistant to the Head Coach: James Forrest (Georgia Tech, 1995), 1st season

Associate Director of Sports Medicine/Men's Basketball: Richard Stewart (Salisbury, 2005), 18th season Director of Strength and Conditioning/Men's Basketball: Justin Landry (Cal State East Bay, 2012), 2nd season

Recruiting and Operations Coordinator: Jake Alburtus (Western Michigan, 2020), 2nd season

BY CLASS

Graduates: Ryan Mutombo, Luke O'Brien
Seniors: Javian McCollum, Kowacie Reeves, Jr.,

Lance Terry (r)

Juniors: Duncan Powell

Sophomores: Naithan George, Baye Ndongo, Emmer Nichols (r), Marcos San Miguel

Freshman: Jaeden Mustaf, Doryan Onwuchekwa, Ibrahim Souare (r), Darrion Sutton, Dyllan

Thompson

BY STATE/COUNTRY

California: Emmer Nichols
Canada: Naithan George
Colorado: Luke O'Brien
Florida: Javian McCollum

Georgia: Ryan Mutombo, Kowacie Reeves, Jr.,

Marcos San Miguel, Lance Terry

Guinea: Ibrahim Souare

Maryland: Jaeden Mustaf

Missouri: Darrion Sutton

Senegal: Baye Ndongo

Texas: Doryan Onwuchekwa, Duncan Powell, Dyllan Thompson

BY MAJOR

Applied Language and Intercultural Studies:

Javian McCollum, Duncan Powell

Business Administration: Naithan George, Jaeden Mustaf, Dorian Onwuchekwa, Ibrahim Souare, Darrion Sutton

Computer Science: Marcos San Miguel

Ecomomics: Luke O'Brien

Economics/International Affairs: Emmer Nichols
History, Technology & Society: Kowacie
Reeves, Jr., Lance Terry

Literature, Media & Communication: Baye Ndongo

Management (MS): Ryan Mutombo

BY HEIGHT

| 6-2 | Javian McCollum |
|------|---|
| 6-3 | Naithan George, Lance Terry |
| 6-4 | Marcos San Miguel |
| 6-5 | Jaeden Mustaf |
| 6-6 | Dallan "Deebo" Coleman, Miles Kelly, |
| | Emmer Nichols, Ibrahima Sacko |
| 6-7 | Kowacie Reeves, Jr., Dyllan Thompson |
| 6-8 | Luke O'Brien, Duncan Powell, Darrion Sutton |
| 6-9 | Baye Ndongo, Ibrahima Souare |
| 6-11 | Doryan Onwuchekwa |
| 7-2 | Ryan Mutombo |
| | |

PRONUNCIATION GUIDE

| McCamish Pavilion | Muh-CAM-ish (like CAM Newton) |
|---------------------|-------------------------------|
| Javian McCollum | JAY-vee-un muh-CALL-um |
| Jaeden Mustaf | JAY-dun MOO-stoff |
| Ryan Mutombo | moo-TOM-bo |
| Baye Ndongo | BYE nDON-go |
| | (NOT en-dongo or nuh-dongo) |
| Doryan Onwuchekwa | DOR-ee-un ON-woo-CHECK-wuh |
| Kowacie Reeves, Jr. | ko-WAY-see |
| Ibraham Souare | EE-bruh-HEEM SWAR-ay |
| | (rhymes with soiree) |
| Darrion Sutton | DARR-ee-on |

BANIN/TV



Naithan George



McCollum G • 42 • Sr.



Jaeden MustafG • 6-5 • Fr.



Nytombo CV7-2 Gr.




Baye Ndongo F • 6 4 • So.



Nichols F • 6



Luke O'BrienF • 6-8 • Gr.



Doryan Onwuchekwa C/F • 6-11 • Fr.



Duncan PowellF • 6-8 • Jr.



Kowacie Reeves, Jr.G • 6-7 • Sr.



Marcos San Miguel G • 6-4 • So.



Ibrahim SouareF • 6-9 • r-Fr.



Darrion SuttonF • 6-8 • Fr.



Lance TerryG • 6-3 • Sr.



Dyllan ThompsonG/F • 6-7 • Fr.





Damon Stoudamire Head Coach



Karl Hobbs Associate Head Coach



B.J. Elder Assistant Coach



Pershin Williams Assistant Coach



Nate Babcock Assistant Coach



Bonzi Wells Assistant Coach

RADIO/TV CHEAT SHEET

LANCE TERRY

| Guard • 6-3 | 3 • 200 • | 5th-yr. | Senior | Coll | ege Par | k, Ga. | |
|--------------|------------------|----------------|--------|--------------------------|---------|--------|-------|
| Year | GP/GS | PPG | RPG | APG | FG% | 3FG% | FT% |
| 2024-25 | 19/14 | 15.4 | 2.6 | 1.6 | .468 | .391 | .732 |
| Season High | s P | ts : 25 | Reb: | 5 | Ast: 4 | Min: | 38:33 |
| Career Highs | F P | ts : 26 | Reb: | 7 | Ast: 4 | Min: | 40:00 |







Season Highs

Season Highs

Career Highs

Season Highs

Career Highs

Season Highs

Career Highs

Season Highs

Career Highs

Season Highs

Season Highs

Career Highs **DUNCAN POWELL**

Season Highs

Career Highs


Year

Year

Year


LUKE O'BRIEN

10/6 6.4 44









Pts: 21

Pts: 18

Pts: 15

Pts: 18

Pts: 4

Pts: 4

Pts: _20

Pts: 22

Pts: 21

Pts: 8

Pts: 8

Forward • 6-8 • 235 • RS-Junior • Dallas, Texas

9.9

Pts: 23

IBRAHIM SOUARE (EE-bruh-heem SWAR-ay)

Forward • 6-9 • 225 • RS-Sophomore • Conakry, Guinea

RYAN MUTOMBO (moo-TOM-bo) Center • 7-2 • 255 • Grad. Senior • Atlanta, Ga.

Forward • 6-9 • 240 • Sophomore • Mboro, Senegal

DARRION SUTTON (DARE-ee-on) Forward • 6-8 • 205 • Freshman • St. Louis, Mo.

BAYE NDONGO (BYE NDON-go)

| Career High | ns P | ts: 30 | Reb: | 7 | Ast: 9 | M | lin: 38 |
|---------------|------------|----------------|----------|---------|--------|------|---------|
| | | | | | | | |
| JAEDEN | I MUST/ | AF (JAY | -dun M | 00-sto | off) | | |
| Guard • 6- | -5 • 210 • | Freshr | nan • Bo | owie, I | Md. | | |
| Year | GP/GS | PPG | RPG | APG | FG% | 3FG% | FT% |
| 2024-25 | 16/7 | 9.1 | 3.3 | 1.7 | .413 | .389 | .704 |

Reb:

Reb:

GP/GS PPG RPG APG FG% 3FG%

Reb: 10

Reh: 14

Reb: 4

Reb: 4

GP/GS PPG RPG BPG FG% 3FG%

Reb: 12

Reb: 19

Pts: 10 Reb: 7

Pts: 15 Reb: 11 KOWACIE REEVES, JR. (ko-WAY-see) Forward • 6-7 • 205 • Senior • Macon, Ga.

GP/GS PPG RPG BPG FG% 3FG% FT%

GP/GS PPG RPG APG FG% 3FG% FT%

GP/GS PPG RPG BPG FG% 3FG% FT%

GP/GS PPG RPG APG FG% 3FG% FT%

0.8

Reb:

Reb: 10

Reb: 6

Reb: 6

Reb: 12

Pts: 21 Reb: 15 Ast: 10

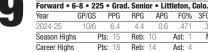
GP/GS PPG RPG APG FG% 3FG% FT%

Reb: 5































DORYAN ONWUCHEKWA (DORIAN ON-WU-CHECK-WUh)

| OCHILCE . O. | 11 - 240 | , , 11691 | IIIIaii ° | Dallas, | ICAGS | | |
|--------------|----------|-----------|-----------|---------|--------|------|-------|
| Year | GP/GS | PPG | RPG | BPG | FG% | 3FG% | FT% |
| 2024-25 | 10/8 | 3.5 | 4.9 | 0.6 | .333 | .167 | .200 |
| Season High | าร | Pts: 7 | Reb: | 11 | Blk: 2 | Min: | 27:03 |
| Career High | S | Pts: 7 | Reb: | 11 | Blk: 2 | Min: | 27:03 |
| | | | | | | | |

- Currently Tech's top scorer, No. 6 in ACC in 3pt FG per game (2.26), No. 7 in total 3-pt FG made (43)
- Averaging 15.1 ppg vs. ACC, 44.3% FG, 34.0% 3pt FG, 67.9% FT (missed CL/hand, VT/illness)
- Surpassed 1,100 career points vs. Notre Dame; scored 20+ 6 times this season (4X vs. ACC teams)
- Did not play in 2023-24 due to injury, elected to red-shirt and return in 2024-25

- No. 2 in the ACC, No. 17 in NCAA in assist average; No. 3 in ACC in assist/turnover ratio (2.55-1)
- Averaging 11.5 ppg, 5.9 apg vs. ACC; double-digit points in 8 straight games (12.3 ppg)
- His 265 assists over his first 2 seasons are most since Iman Shumpert (274 from 2008-10)
- Has 3 double-doubles this season (16 pts/11 ast vs. Central Ark., 10/10 vs. BC, 11/10 at SMU)

Notes • HM All-Big 12 in 2023-24

- 15.0 ppg in Tech's last 9 games, 4 games of 20+ pts (42.2% FG, 35.3% 3pt FG, 29-32 FT, 36 ast, 14 stl)
- Vs. ACC: 15.1 ppg, 4.1 apg, 43.0% FG, 35.4% 3pt FG, 23-26 FT (21 pts vs. ND, 20 vs. BC, SMU, FSU)
- 4th in ACC in FT percentage, No. 12 in assist average
- Transfer from Oklahoma, No. 31 in ESPN's transfer portal ranking, No. 2 among transfers into ACC (247Sports)

FT%

.882

Min: 37:59

Min: 34:04

Min: 34:04

Min: 27:35

Min: 36

.600

Min: 13:25

Min: 13:25

Min: 38:21

Min: 41:57

Min: 21:33

Min: 32:30

Min: 42:46

Min: 31:49

Min: 19:00

FT%

.433

Ast: 6

Ast: 6

471

Ast: 1

Ast: 4

Blk: 1

Blk: 4

Blk: 4

Blk: 2

.386

Blk: 4

Blk· 4

Ast: 2

Blk: 4

- 7 games w/ double-digit points this season, scored 12 pts vs. Clemson (missed last 3 games foot)
- Started 7 games 25 mpg, 8.4 ppg, 44.9% FG, 3-6 3pt FG
- Missed UNF/TSU games with inj, played limited minutes vs. Georgia, Cincinnati
- Overtime Elite product ranked No. 58 nationally and No. 7 at his position

- Started 6 of 10 games played, played just 1 ACC game, missed last 10 games with toe injury
- Solid rotation player who is No. 3 on team in FG%, season-high 10 rebs vs. West Ga., 15 pts vs. North Fla.
- Transfer from Colorado, where he played with 3 2024 NBA draft picks; key rotation player/part-time starter
- Played in 111 games (29 starts) over 4 seasons, career-best 6.7 ppg, 3.8 rpg, 37.6% 3FG in 2023-24

- Played in opener vs West GA, then missed 8 with inj; returned to action vs. Northwestern
- Only action since 12/28 Alabama A&M was 4 minutes vs. Virginia Tech)
- Overtime Elite product ranked No. 98 nationally and No. 24 at his position
- Averaged 10.6 ppg, 8.2 rpg, 3.5 apg in 17 games for Team RWE, advancing to OTE championship series

Notes • ACC All-Freshman team in 2023-24 / Preseason 2nd-team All-ACC

- 10+ points in 15 games, double-doubles in 4 (North Florida, Texas Southern, North Carolina, Clemson)
- Tech's No. 4 scorer and top rebounder; would be top 5 in ACC in FG% but not enough FGM to qualify
- Averaging 11.0 ppg (5th on team), 7.8 rpg, 50.6% FG vs. ACC (10.3 ppg, 10.0 rpg last 4 games)
- Hit 50% from the floor or better in 13 games; led Tech in scoring in 5 games

- DNP 1st 9 games, played in 11 games since, led Tech in rebounds 3 games
- Scored 16 points with 14 rebounds in 1st 2 games played (Northwestern/UMBC); 1.8 ppg/2.6 rpg since
- Graduate transfer from Georgetown; son of late Hoya and NBA star Dikembe Mutombo
- Played in 54 games, making 1 start, for the Hoyas over 3 years; averaged 3.3 ppg, 2.3 rpg

- Started all 38 games as a Yellow Jacket until missing the last 15 games with a foot injury
- Double-figure points in first 3 games this season (13 last season), 9 total points, 3 rebounds last 3 games
- Led team in 3pt pct. (38.3). No. 2 in FT pct. (84.0) in 2023-24
- Averaged 9.2 ppg, 3.7 rpg, 40.7% FG, 41.3% 3pt FG in ACC games

Notes

- Power forward prospect from Guinea who redshirted in 2023-24, played all 10 ACC games (19.2 mpg)
- · Started last 4 games, playing 26.3 mpg, 11 pts, 18 reb, 5 blocks
- Scored 5 pts with 5 reb, 2-3 FG in season-high 31:49 vs. VT
- Attended Canyon International Academy, where he was a teammate of Naithan George in 2022-23

- Transfer from Sacramento State, played in 20 games, avg 23.5 min off the bench (29.2 in ACC games)
- Avg 20.3 ppg in Tech's last 3 games (17-32 FG, 7-16 3pt, 20-24 FT); 13.3 ppg, 5.3 rpg, 39.5% 3pt FG vs. ACC
- 7 double-digit games in last 10 games for Tech (23 vs. VT, 20 vs. FSU, 21 vs. ND)
- Two double-doubles this season (13 pts/11 reb at SMU, 11 pts/12 reb at Oklahoma)

- Played in 10 games, started 8 (3.5 ppg, 5.1 rpg, 11-33 FG); has not played since Dec. 15 (personal)
- 3-star prospect from Faith Family Academy in Dallas; No. 112 nationally (247Sports Comp) and No. 17 center
- Helped Faith Family Academy to a 118-24 record over 4 years with 3 UIL 4A state titles
- Earned all-state honors as a senior, all-Dallas Metro team in 2023 and 2024

Freshman Scoring at Georgia Tech

| Double-digit scoring games by Tec | h freshmen in the ACC Era | a | |
|-----------------------------------|---------------------------|--------|------|
| Player (Year) | Opening Streak | Season | Avg. |
| Marcus Georges-Hunt (2012-13) | 7 of 1st 8 games | 19/31 | 10.8 |
| Derrick Favors (2009-10) | 11 of 1st 13 games | 26/36 | 12.4 |
| Iman Shumpert (2008-09) | 5 of 1st 6 games | 16/31 | 10.6 |
| Chris Bosh (2002-03) | 14 of 1st 15 games | 28/31 | 15.6 |
| Jarrett Jack (2002-03) | 4 of 1st 7 games | 14/31 | 9.5 |
| Tony Akins (1998-99) | 9 of 1st 10 games | 17/31 | 11.3 |
| Dion Glover (1997-98) | 1st 18 games | 32/33 | 18.4 |
| Stephon Marbury (1995-96) | 1st 26 games | 34/36 | 18.9 |
| Matt Harpring (1994-95) | 8 of 1st 14 games | 18/36 | 12.1 |
| Michael Maddox (1994-95) | 7 of 1st 8 games | 16/36 | 9.1 |
| James Forrest (1991-92) | 5 of 1st 7 games | 25/35 | 13.3 |
| Travis Best (1991-92) | 10 of 1st 13 games | 25/35 | 12.3 |
| Kenny Anderson (1989-90) | 1st 17 games | 33/35 | 20.6 |
| Dennis Scott (1987-88) | 12 of 1st 13 games | 28/32 | 15.5 |
| Tom Hammonds (1985-86) | 14 of 1st 15 games | 26/34 | 12.2 |
| Duane Ferrell (1984-85) | 5 of 1st 8 games | 16/35 | 9.1 |
| Bruce Dalrymple (1983-84) | 1st 19 games | 28/29 | 13.6 |
| Mark Price (1982-83) | 1st 6 games | 27/28 | 20.3 |
| John Salley (1982-83) | 7 of 1st 11 games | 16/28 | 11.5 |

Games With No 3-Point Field Goals

| Date | Opponent (site) | 3P-3PA | Result |
|----------|---|--------|--------------|
| 2/23/05 | Duke | 0-5 | L 56-60 |
| 12/11/04 | vs. Air Force (Philips Arena, Atlanta, Ga.) | 0-2 | W 64-42 |
| 3/6/87 | Virginia (ACC Tournament, Landover, Md.) | 0-3 | L 54-55 |
| 2/1/87 | Maryland | 0-1 | W 76-72 |
| 1/29/87 | Duke | 0-3 | W 75-66 |
| 1/24/87 | at North Carolina | 0-1 | L 55-92 |
| 1/14/87 | North Carolina A&T | 0-4 | W 83-67 |
| 1/12/87 | at Old Dominion | 0-0 | W 81-64 |
| 12/27/86 | vs. Rutgers (Madison Square Garden) | 0-0 | W 79-61 |
| 12/20/86 | vs. SMU (Tokyo, Japan) | 0-0 | W 63-54 |
| 12/19/86 | vs. Boston College (Tokyo, Japan) | 0-0 | W 65-62 (ot) |
| 12/1/86 | Pennsylvania | 0-3 | W 84-57 |
| | | | |

List does not include games during the 1982-83 season, when the three-point shot was in experimental use at a distance of 17 feet, 9 inches

| CAREER HIGHS |
|---|
| Points: 29, Pittsburgh 2/20/19 |
| Rebounds: 9, at Arkansas 12/19/18 |
| Assists: 7, Wake Forest 1/5/19; Florida A&M 12/17/17 |
| Steals: 4, 5 times |
| Blocks: 1, East Carolina 11/16/18; at Northwestern 11/28/18; Pittsburgh 2/20/19 |
| FG made: 9, at Arkansas 12/19/18 ; Pittsburgh 2/20/19 |
| FG attempts: 20, Georgia 12/22/18 |
| 3FG made: 4, 6 times |
| 3FG attempts: 10, Grambling State 12/1/17 |
| FT made: 9, Pittsburgh 2/20/19 |
| FT attempts: 10, 4 times |
| Minutes: 45 (ot), at Boston College 2/4/18; 40 (regulation), 12 times |

| 2018-19 GAI | //: | -В | Y- (| G A | W= | S 1 | /411 | IS | TIC. | S | | | | | | | | | | | | |
|-------------------------|-----|------|-------------|------------|------|------------|------|------|------|------|------|----|----|-----|-----|-----|-------|----|-----|-----|-----|------|
| OpponentDate | GS | Min | | FGA | | | FGA | | FT | | Pct | OR | DR | | Avg | PFF | | T0 | Blk | Stl | Pts | Avg |
| LAMAR11/9/18 | * | 34 | 6 | 12 | .500 | 2 | | .286 | 0 | 0 | .000 | 1 | 2 | 3 | 3.0 | 3 | | 3 | 0 | 2 | 14 | 14.0 |
| at Tennessee11/13/18 | * | 30 | 3 | 11 | .273 | 2 | 6 | .333 | 0 | 0 | .000 | 0 | 1 | 1 | 2.0 | 5 | 1 1 | 1 | 0 | 0 | 8 | 11.0 |
| EAST CAROLINA11/16/18 | * | 27 | 4 | 7 | .571 | - 1 | 3 | .333 | 0 | 0 | .000 | 1 | 3 | 4 | 2.7 | 1 | 0 6 | 3 | 1 | 3 | 9 | 10.3 |
| UTRGV11/21/18 | | 19 | 3 | - | .375 | 3 | - | .500 | 3 | - | .500 | 0 | 3 | 3 | 2.8 | - | 0 3 | 1 | 0 | 2 | 12 | 10.8 |
| PRAIRIE VIEW11/23/18 | * | 36 | 6 | | .545 | - 1 | - | .200 | 2 | - | .667 | 1 | 2 | 3 | 2.8 | 2 | | 1 | 0 | 4 | 15 | 11.6 |
| at Northwestern11/28/18 | * | 34 | 7 | | .467 | 2 | 5 | .400 | 8 | - | .889 | 2 | 1 | 3 | 2.8 | 3 | | 4 | 1 | 2 | 24 | 13.7 |
| vs St. John's12/1/18 | * | 38 | 5 | 15 | .333 | 0 | 6 | .000 | 7 | 8 | .875 | 0 | 3 | 3 | 2.9 | 4 | 0 4 | 2 | 0 | 1 | 17 | 14.1 |
| FLORIDA A&M12/9/18 | * | 20 | 2 | 5 | .400 | 0 | 2 | .000 | 0 | 0 | .000 | 0 | 2 | 2 | 2.8 | 2 | 0 1 | 2 | 0 | 1 | 4 | 12.9 |
| GARDNER-WEBB12/17/18 | * | 40 | 8 | 16 | .500 | 2 | 9 | .222 | 1 | - 11 | .000 | 0 | 3 | 3 | 2.8 | 4 | 0 1 | 2 | 0 | 1 | 19 | 13.6 |
| at Arkansas12/19/18 | * | 40 | 9 | 15 | .600 | 2 | 5 | .400 | 0 | 1 | .000 | 0 | 9 | 9 | 3.4 | 1 | 0 1 | 4 | 0 | 2 | 20 | 14.2 |
| GEORGIA12/22/18 | * | 40 | 3 | 20 | .150 | 0 | 6 | .000 | 5 | 7 | .714 | 2 | 6 | 8 | 3.8 | 3 | 0 5 | 4 | 0 | 4 | 11 | 13.9 |
| KENNESAW STATE12/28/18 | * | 23 | 4 | 7 | .571 | 2 | 5 | .400 | 0 | 0 | .000 | 0 | 3 | 3 | 3.8 | 1 | 0 2 | 1 | 0 | 2 | 10 | 13.6 |
| USC UPSTATE1/2/19 | * | 26 | 3 | 6 | .500 | 0 | 2 | .000 | 2 | 3 | .667 | 0 | 5 | 5 | 3.8 | 0 | 0 4 | 2 | 0 | 0 | 8 | 13.2 |
| WAKE FOREST1/5/19 | * | 37 | 3 | 9 | .333 | - 1 | 6 | .167 | 6 | 61 | .000 | 0 | 4 | 4 | 3.9 | 2 | 0 7 | 0 | 0 | 2 | 13 | 13.1 |
| VIRGINIA TECH | * | 39 | 6 | -11 | .545 | 3 | 5 | .600 | 5 | 8 | .625 | 0 | 1 | -1 | 3.7 | 4 | 0 4 | 4 | 0 | 2 | 20 | 13.6 |
| at Syracuse1/12/19 | * | 38 | 5 | 6 | .833 | 3 | 31 | .000 | 6 | 7 | .857 | 0 | 3 | 3 | 3.6 | 2 | 0 2 | 4 | 0 | 3 | 19 | 13.9 |
| at Clemson | * | 35 | 3 | 9 | .333 | 2 | 4 | .500 | 2 | 4 | .500 | 0 | 5 | 5 | 3.7 | 3 | 0 3 | 2 | 0 | 0 | 10 | 13.7 |
| LOUISVILLE1/19/19 | | DNP | | | | | | | | | | | | | | | | | | | | |
| NOTRE DAME1/22/19 | * | 38 | 4 | 12 | .333 | 2 | 7 | .286 | 6 | 61 | .000 | 0 | 3 | 3 | 3.7 | 1 | 0 2 | 4 | 0 | 3 | 16 | 13.8 |
| at Duke1/26/19 | * | 39 | 3 | 10 | .300 | 0 | 3 | .000 | 1 | 2 | .500 | 2 | 5 | 7 | 3.8 | 3 | 0 6 | 5 | 0 | 1 | 7 | 13.5 |
| NORTH CAROLINA1/29/19 | * | 28 | 2 | 9 | .222 | - 1 | 4 | .250 | 0 | 0 | .000 | 1 | 4 | 5 | 3.9 | 0 | 0 5 | 3 | 0 | 4 | 5 | 13.1 |
| at Florida State2/2/19 | * | 24 | 0 | 10 | .000 | 0 | 5 | .000 | 0 | 0 | .000 | 0 | 3 | 3 | 3.9 | 5 | 1 2 | 1 | 0 | 0 | 0 | 12.4 |
| CLEMSON2/6/19 | * | 28 | 1 | 10 | .100 | - 1 | 2 | .500 | 0 | 0 | .000 | 2 | 2 | 4 | 3.9 | 1 | 0 4 | 2 | 0 | 2 | 3 | 12.0 |
| at Notre Dame02/10/19 | * | 40 | 2 | 10 | .200 | - 1 | 6 | .167 | 0 | 0 | .000 | 1 | 1 | 2 | 3.8 | 2 | 0 1 | 0 | 0 | 2 | 5 | 11.7 |
| at Virginia Tech2/13/19 | * | 31 | 2 | 10 | .200 | 0 | 6 | .000 | 0 | 0 | .000 | 0 | 1 | 1 | 3.7 | 2 | 0 1 | 0 | 0 | 0 | 4 | 11.4 |
| FLORIDA STATE2/16/19 | * | 38 | 6 | 11 | .545 | 3 | 7 | .429 | 2 | 21 | .000 | 1 | 4 | 5 | 3.7 | 2 | 0 3 | 2 | 0 | 2 | 17 | 11.6 |
| PITTSBURGH2/20/19 | * | 40 | 9 | 13 | .692 | 2 | 5 | .400 | 9 | 10 | .900 | 2 | 4 | 6 | 3.8 | 2 | 0 5 | 1 | 1 | 2 | 29 | 12.3 |
| at Miami2/23/19 | * | 40 | 6 | | .429 | 2 | | .333 | 6 | 9 | .667 | 2 | 5 | 7 | 3.9 | 4 | | 2 | 0 | 2 | 20 | 12.6 |
| at Virginia2/27/19 | * | 37 | 5 | 11 | .455 | 2 | 4 | .500 | 0 | 0 | .000 | 0 | 0 | 0 | 3.8 | 3 | 0 4 | 0 | 0 | 1 | 12 | 12.5 |
| BOSTON COLLEGE3/3/19 | * | 44 | 6 | 14 | .429 | 3 | 6 | .500 | 6 | 10 | .600 | 3 | 2 | 5 | 3.8 | 4 | 0 4 | 1 | 0 | 2 | 21 | 12.8 |
| at NC State3/6/19 | * | 40 | 5 | 12 | .417 | 0 | 2 | .000 | 1 | - 11 | .000 | 0 | 6 | 6 | 3.9 | 3 | 0 4 | 2 | 0 | 3 | -11 | 12.8 |
| vs. Notre Dame3/12/19 | * | 39 | - 1 | 8 | .125 | - 1 | 6 | .167 | 0 | 2 | .000 | 0 | 3 | 3 | 3.9 | 4 | 0 5 | 1 | 0 | 1 | 3 | 12.5 |
| Totals | 30 | 1062 | 132 | 337 | .392 | 44 | 154 | .286 | 78 | 105 | .743 | 21 | 99 | 120 | 3.9 | 79 | 2 105 | 64 | 3 | 56 | 386 | 12.5 |

Stat Comparison

A quick look at some areas where the 2013-14 Yellow Jackets exhibited improvement over the last three seasons, using NCAA statistical rankings

| (IIIIai ibi cacii scasori) | | | |
|----------------------------|--------------|--------------|--------------|
| Stat (NCAA rank) | 2011-12 | 2012-13 | 2013-14 |
| Record (non-conf) | 11-20 (4-12) | 16-15 (6-12) | 16-17 (6-12) |
| Points per game | 60.2 (313) | 64.3 (254) | 66.7 (276) |
| Scoring defense | 62.6 (59) | 62.4 (63) | 66.8 (83) |
| Scoring margin | -2.4 (239) | 1.9 (140) | -0.1 (200) |
| Field Goal Pct. | .427 (203) | .419 (244) | .431 (230) |
| Free Throw Pct. | .654 (281) | .635 (320) | .684 (224) |
| FT made per game | 9.9 (n/a) | 10.3 (n/a) | 13.2 (279) |
| Field Goal Pct. Def. | .403 (35) | .401 (50) | .419 (88) |
| 3-pt. FG Pct. Def. | .347 (194) | .323 (96) | .332 (113) |
| Rebound Margin | 3.5 (60) | 2.8 (96) | 2.7 (97) |
| Assists per game | 11.0 (298) | 12.7 (168) | 13.2 (126) |
| Assist/turnover ratio | 0.76 (300) | 0.99 (155) | 1.09 (127) |
| Turnovers per game | 14.5 (243) | 12.9 (140) | 12.1 (152) |
| Turnover margin | -3.2 (321) | -0.26 (201) | -2.0 (302) |


Third Time's the Charm

In 2013-14, Boston College became the 10th ACC team that Georgia Tech has defeated three times in the same season - that is, both regular-season meetings and a game in the ACC Tournament.

| Boston College | 2014 |
|------------------------|-------|
| North Carolina | 2010 |
| Virginia | 2001 |
| NC State | 1996_ |
| Virginia | 1992 |
| NC State | 1990_ |
| Clemson | 1986 |
| Maryland | 1986 |
| North Carolina* | 1985 |
| *ACC Championship game | |
| | |

Tech at Non-Power 5 Venues Since 2000

| Date | Opponent | Conference | e Result |
|----------|------------------|-------------|---------------|
| 12/6/17 | Wofford | SoCon | L, 60-63 |
| 12/7/16 | VCU | A-10 W | /, 76-73 (ot) |
| 12/5/15 | Tulane | AAC | W, 76-68 |
| 12/23/14 | Dayton | Atlantic-10 | L, 61-75 |
| 12/29/13 | Charlotte | C-USA | W, 58-55 |
| 12/29/11 | Fordham | A-10 | L 66-72 |
| 12/3/11 | Tulane | C-USA | L 52-57 |
| 12/22/10 | Siena | MAAC | L 57-62 |
| 11/15/10 | Kennesaw State | A-Sun | L 63-80 |
| 1/2/10 | Charlotte | A-10 | W 76-67 |
| 12/14/09 | Chattanooga | SoCon | W 95-64 |
| 11/22/08 | Mercer | A-Sun V | / 82-76 (ot) |
| 11/11/07 | Tennessee State | OVC | W 99-85 |
| 1/10/06 | Centenary | Summit | W 85-69 |
| 12/28/05 | Air Force | Mt. West | L 46-54 |
| 11/22/04 | Illinois-Chicago | Horizon | W 60-59 |
| 11/23/03 | Cornell | lvy | W 90-69 |
| 1/2/03 | Tulane | C-USA | L 66-80 |
| 2/16/02 | Saint Louis | C-USA | W 60-40 |



Whack Hyder - Kentucky Killer

Perhaps the most amazing statistic of Whack Hyder's tenure at Georgia Tech is his record against the powerful Kentucky teams coached by the Baron, Adolph Rupp.

From 1951, when he took over the Tech program, through 1964, when the Yellow Jackets left the Southeastern Conference, Hyder's teams posted a 9-16 record against the mighty Wildcats.

To put that in perspective, Hyder's nine victories against Kentucky were twice as many as any other SEC school during that period. The next best record was by Vanderbilt at 5-20. Three SEC schools—Georgia, Florida, and Mississippi—did not record a single victory against the Wildcats during that time, and four others had two or fewer wins.

Hyder's most famous win over the Wildcats was his first one, on Jan. 8, 1955, when a Tech team that would finish with a 12-13 record went into Memorial Coliseum and knocked off No. 1-ranked Kentucky, ending a 129-game home winning streak. That was the first of three victories over top-ranked Kentucky squads.

In 1963, Hyder again took his team to Lexington and downed the 'Cats in double overtime, becoming the first coach to defeat Rupp three times on his home court.

| Hvd | er's V | lins ov | <i>r</i> er Kei | ntucky |
|-----|--------|---------|-----------------|--------|
| | | | | |

| Date | Site | UK Rank | Score |
|---------|------|---------|--------------|
| 1-8-55 | Away | 1 | 59-58 |
| 1-31-55 | Home | 1 | 65-59 |
| 1-27-58 | Home | 9 | 71-52 |
| 1-2-60 | Away | 13 | 62-54 |
| 1-25-60 | Home | 16 | 65-44 |
| 1-30-61 | Home | NR | 62-60 |
| 1-5-63 | Away | 6 | 86-85 (2 ot) |
| 1-28-63 | Home | NR | 66-62 |
| 1-4-64 | Home | 1 | 76-67 |
| | | | |

Tech Freshmen Scoring Leaders

Following is a list of Tech freshmen who have led the Yellow Jackets in scoring for the season, and in two instances, freshmen who ranked 1-2 on the team in scoring.

| 2012-13 | Marcus Georges-Hunt (10.8), Robert Carter, Jr. (9.9) |
|----------|---|
| 2006-07 | Javaris Crittenton (14.4), Thaddeus Young (14.4) |
| 2002-03 | Chris Bosh (15.6) |
| 1995-96 | Stephon Marbury (18.9) |
| 1982-83 | Mark Price (20.3*), |
| | John Salley (11.5) |
| 1973-74 | Jim Wood (11.1) |
| *led ACC | |
| | |

One-Two Punch

ACC teams who have had freshmen rank 1-2 on their teams in scoring.

2012-13 - Georgia Tech

Marcus Georges-Hunt (10.8), Robert Carter, Jr. (9.9)

2010-11 - Wake Forest

Travis McKie (13.0), J.T. Terrell (11.1)

2007-08 - Wake Forest

James Johnson (14.6), Jeff Teague (13.9)

2006-07 - Georgia Tech

Javaris Crittenton (14.4), Thaddeus Young (14.4)

1982-83 - Georgia Tech

Mark Price (20.3), John Salley (11.5)

1982-83 - Duke

Johnny Dawkins (18.1), Mark Alarie (13.0)

Fewest Three-Pointers Per Game

| Year | G | 3P-3PA | Pct. | 3PG |
|---------|----|----------|-------|------|
| Ισαι | u | JI -JI A | ı Ul. | JI U |
| 1991-92 | 35 | 118-512 | .367 | 3.37 |
| 2014-15 | 11 | 44-183 | .240 | 4.00 |
| 1988-89 | 32 | 154-411 | .375 | 4.81 |
| 1987-88 | 32 | 154-364 | .423 | 4.81 |
| 1992-93 | 30 | 147-382 | .385 | 4.90 |

Lowest Three-Point Percentage

| Year | G | 3P-3PA | Pct. |
|---------|----|---------|------|
| 2014-15 | 11 | 44-183 | .240 |
| 1996-97 | 27 | 168-579 | .290 |
| 2010-11 | 31 | 192-643 | .299 |
| 2011-12 | 31 | 158-507 | .312 |
| 2013-14 | 33 | 173-549 | .315 |
| 2012-13 | 31 | 173-544 | .318 |
| | | | |