GEORGIA TECH WOMEN'S BASKETBALL

12 NCAA Tournament appearances /// NCAA Sweet 16 - 2021, 2012

2024-25 SCHEDULE

Oct. 31	ANDERSON UNIVERSITY	(Exh.) 7 p.m.	W, 109-53
Nov. 4	WINTHROP	10:30 a.m.	W, 85-39
Nov. 8	GEORGIA STATE	7 p.m.	W, 67-47
Nov. 14	WEST GEORGIA	7 p.m.	W, 88-53
Nov. 17	GEORGIA	2 p.m.	W, 83-67
Nov. 23	vs. South Dakota State&	8 p.m.	W, 71-57
Nov. 25	vs. No. 21 Oregon&	7 p.m.	W, 74-58
Dec. 1	FLORIDA A&M	2 p.m.	ACCNX
Dec. 4	MISSISSIPPI STATE#	7:15 p.m.	ACCN
Dec. 8	at Mercer	2 p.m.	ESPN+
Dec. 11	LOUISIANA MONROE	1 p.m.	ACCNX
Dec. 15	at North Carolina*	2 p.m.	ACCN
Dec. 18	RICE	2 p.m.	ACCNX
Dec. 21	NEBRASKA	5:30 p.m.	ACCNX
Dec. 29	PITT*	2 p.m.	ACCNX
Jan. 2	SYRACUSE*	7 p.m.	ACCNX
Jan. 9	VIRGINIA TECH*	7 p.m.	ACCNX
Jan. 12	at Louisville*	4 p.m.	ACCN
Jan. 16	at Notre Dame*	6 p.m.	ACCN
Jan. 19	CLEMSON*	2 p.m.	ACCNX
Jan. 23	at Virginia*	7 p.m.	ACCNX
Jan. 26	DUKE*	2 p.m.	ACCNX
Feb. 2	at Miami*	2 p.m.	ACCN
Feb. 6	SMU*	7 p.m.	ACCNX
Feb. 9	at Boston College*	2 p.m.	ACCNX
Feb. 13	at Clemson*	7 p.m.	ACCNX
Feb. 16	WAKE FOREST*	12 p.m.	ACCN
Feb. 20	NC STATE*	7 p.m.	ACCNX
Feb. 23	FLORIDA STATE*	2 p.m.	ACCNX
Feb. 27	at Cal*	10 p.m.	ACCNX
March 2	at Stanford*	5 p.m.	ACCNX
March 5-9	at ACC Tournament!		

Home games in BOLD

- * ACC Conference Game
- ! ACC Tournament (Greensboro, N.C.)
- &- Hawaii North Shore Showcase, Laie, Hawaii
- # SEC/ACC Challenge All times Eastern

TODAY'S GAME INFORMATION

RADIO

Announcer Richard Musterer Listen Live Georgia Tech Yellow Jackets App

WATCH

- ACC Network Extra
- PxP: Wiley Ballard Analyst: Fallon Stokes

Georgia Tech (6-0) vs. Florida A&M (0-7)

Record at FAMU: 9-27 (2nd year)

Career Record: 9-27 (2nd year)

Game No. 7 | Dec. 1 | 2 p.m. EST | Atlanta, Ga. | McCamish Pavilion

YELLOW JACKETS | RATTLERS Head Coach: Nell Fortner | Head Coach: Bridgette Gordon

Head Coach: Nell Fortner Record at GT: 94-64 (6th year) Career Record: 256-181 (15th year)



STORYLINES

Georgia Tech returns home to open a two-game homestand on Sunday welcoming Florida A&M for the third meeting in program history. Tip is slated for 2 p.m. on the ACC Network Extra with Wiley Ballard and Fallon Stokes on the call.

• The Yellow Jackets took home the Hawaii North Shore Showcase trophy when it defeated No. 21 Oregon, 74-58. Four Yellow Jackets finished in double-figure scoring totals paced by Ariadna Termis with 13 points behind a trio of three-pointers. Oregon finished with just one player in double digits and narrowly shot better from the field, but a strong fourth quarter from the Jackets solidified the win. The ranked win marked the first since a 68-62 victory over No. 15 NC State on Feb. 2, 2023. It was the 10th win over a ranked opponent in the Nell Fortner era.

• A couple Yellow Jackets brought home some hardware from Hawai'i. Tonie Morgan was named the Tournament MVP, marking the second consecutive year she was named to an all-tournament team having earned a spot on the Cancun Challenge last season. Meanwhile, Ariadna Termis was named to the All-Star Team.

• Through Nov. 28 games, Georgia Tech ranks fourth in scoring defense in the ACC, limiting its opponents to a 53.5 points per game average. North Carolina slid into first, holding its opponents to 49.43 points per game, while Clemson and Wake Forest come in second and third, respectively. The Yellow Jackets were the only team in the ACC to not allow a three-pointer in its season-opener and have surrendered 20 on the season, as Tech moved back into first in three-point field goal percentage defense (.208) in the league.

• Georgia Tech's freshmen class is making immediate impact through the first six games and is leading the freshmen class in the Atlantic Coast Conference in several categories. Amongst all freshmen in the ACC, Dani Carnegie leads all freshmen in scoring, averaging 14.30 points per game (ranks 20th overall), three-point field goal percentage (.410, 6th overall) and three-point field goals made (2.67 per game, 6th overall). Nationally, Carnegie ranks 14th amongst all freshmen scorers.

• The Jackets bring back two second team all-ACC performers from last season - Kara Dunn and Tonie Morgan. In addition to earning all-ACC accolades, Morgan was selected to the ACC all-tournament second team after averaging 21.5 points, 9.5 rebounds, 6.0 assists and 1.5 steals per game to help Georgia Tech reach second round action. Meanwhile, Dunn collected an ACC Player of the Week nod in December after the Jacket dropped 39 points against Georgia State.

• Homegrown talent: Georgia Tech's 12th-ranked recruiting class that joined the roster this season features four student-athletes from the Atlanta metro region - Chazadi 'Chit-Chat' Wright (Atlanta, Ga./Wesleyan School), Dani Carnegie (Mount Vernon, N.Y./Grayson (Ga.)), Gabbie Grooms (Sharpsburg, Ga./Trinity Christian School) and Tianna Thompson (Mableton, Ga./The Galloway School). In addition to its four-member freshmen class, fifth-year transfer, Zoe Smith, hails from Brunswick, Ga., and Kara Dunn calls Dallas, Ga., home.

• Among Tech's five-member newcomer class, fifth-year transfer Zoe Smith joined the roster after playing four seasons at Georgia. A Georgia native, Smith appeared in 74 games while at Georgia, while averaging 5.8 points and 3.5 rebounds per game in Athens. She shot 46.8 percent from the field in her four-years before a season-ending injury cut her senior season short last year. She scored a career-high 21 points as a junior against Georgia Tech.

PR	OBA	BLE STARTERS (BASED OFF LAST GAME)	GP-GS	PPG	RPG	MPG	NOTES
0	G/F	Zoesha 'Zoe' Smith (5th, 6-1, Brunswick, Ga.)	6-6	7.8	5.3	22.5	Earned her first start as a Yellow Jacket in season-opener
5	G	Tonie Morgan (Jr., 5-9, Tallahassee, Fla.)	6-6	11.8	6.2	27.0	2024 Hawaii North Shore Showcase Tournament MVP
20	С	Ariadna Termis (So., 6-6, Zaragoza, Spain)	6-6	9.3	5.0	26.2	2024 Hawaii North Shore Showcase all-star team
22	G	Inés Noguero (Jr., 5-11, Gijón, Spain)	6-6	5.8	2.2	15.4	Primary starter last season in 32 games; season-high 16 points at Rice
25	G	Kara Dunn (Jr., 5-11, Dallas, Ga.)	6-6	10.8	7.8	27.5	Registered first collegiate double-double against Georgia State
OF	TH	E BENCH					
1	G	Chazadi 'Chit-Chat' Wright (Fr., 5-4, Atlanta, Ga.)	6-0	7.0	2.5	23.4	Added six points on a pair of triples in first collegiate outing
3	G	Dani Carnegie (Fr., 5-9, Mount Vernon, N.Y.)	6-0	14.3	4.3	23.1	ACC Co-Rookie of the Week - Nov. 18
13	F	Kayla Blackshear (Sr., 6-1, Orlando, Fla.)	6-0	6.8	6.0	19.0	Team's second leading rebounder last season
23	G	Rusne Augustinaite (So., 6-0, Šiauliai, Lithuania)	4-0	3.3	1.3	10.2	ACC Freshman of the Week last year after scoring 30 against Florida
27	G	Gabbie Grooms (Fr., 5-9, Sharpsburg, Ga.)	4-0	1.3	0.5	5.2	Chipped in five points, including a triple, in season-opener
32	G/F	D'Asia Thomas-Harris (So., 6-2, Katy, Texas)	0-0	0.0	0.0	0.0	Took the floor in 28 games as a freshman last season
35	G	Tianna Thompson (Fr., 5-10, Mableton, Ga.)	4-0	1.8	0.5	8.3	Came off the bench for 13 minutes and added four points in opener

QUICK FACTS

GENERAL	
Full Name:	Georgia Institute of Technology
Location:	Atlanta, Ga.
Founded:	
Enrollment:	
Nicknames:	Ramblin' Wreck, Yellow Jackets
Colors:	Old Gold and White
Arena (Cap.):	McCamish Pavilion (8,600)
President:	Dr. Ángel Cabrera
Athletics Director:	J Batt
Faculty Ath. Representative: .	Dr. Jenna Jordan
Sport Administrator:	Joeleen Akin

COACHING STAFF

Head Coach:	Nell Fortner
Years at Tech:	6th
Twitter:	@NellOnWheels
Career Record:	256-181 (.580)
Record at Tech:	.94-64 (.579)/5 years
Alma Mater:	Texas, 1982
Associate Head Coach	Blanche Alverson
Assistant Coach:	LaSondra Barrett
Assistant Coach:	Michael Scruggs
Asst. Coach/Dir. of Scouting and Video	OpsGreg Callan
Asst. Coach/Dir. of Recruiting Ops:	Caleb Currier
Director of WBB Ops:	Ashlee Villarreal

TEAM INFORMATION

2023-24 Overall Record:	17-16
2023-24 ACC Record:	7-11
2023-24 Home Record:	
2023-24 Road Record:	6-7
2023-24 Neutral Record	2-2
Letterwinners R/L:	7/6
Starters R/L:	
Newcomers	5

HISTORY

First Year:	1974-75 (51st season)
Overall Record:	
ACC Record:	
ACC Tournament Record:	
Postseason Record:23-27	(NCAA, WBIT, WNIT & AIAW)
NCAA Appearances/Last:	
NCAA Tournament Record:	7-11
WBIT Record/Appearances	0-1/1
WNIT Record:	
All-Time Home Record:	
All-Time Road Record:	
All-Time Neutral Record:	

ATHLETIC COMMUNICATIONS & PUBLIC RELATIONS

WBB Contact:	Liz Ryan
Email:	Iryan@athletics.gatech.edu
Cell Phone:	
Press Row:	
Website:	www.ramblinwreck.com

It is incorrect to call it "Georgia Tech University."

Officially, it's The Georgia Institute of Technology. But just call us "Georgia Tech."

2024-25 GEORGIA TECH WOMEN'S BASKETBALL ROSTER

Nun	nerical					
No.	Name	YR	HT	POS	Hometown	High School/Previous School
0	Zoesha 'Zoe' Smith	5th	6-1	G/F	Brunswick, Ga.	Glynn Academy/Georgia
1	Chazadi 'Chit-Chat' Wright	Fr.	5-4	G	Atlanta, Ga.	Wesleyan School
3	Dani Carnegie	Fr.	5-9	G	Mount Vernon, N.Y.	Grayson (Ga.)
5	Tonie Morgan	Jr.	5-9	G	Tallahassee, Fla.	Florida State University Schools
13	Kayla Blackshear	Sr.	6-1	F	Orlando, Fla.	Lake Highland Prep/Alabama
20	Ariadna Termis	So.	6-6	С	Zaragoza, Spain	IES Joaquim Blume Barcelona
22	Inés Noguero	Jr.	5-11	G	Gijón, Spain	IES Joaquim Blume
23	Rusne Augustinaite	So.	6-0	G	Šiauliai,Lithuania	Montverde Academy (Fla.)
25	Kara Dunn	Jr.	5-11	G	Dallas, Ga.	Mount Paran Christian School
27	Gabbie Grooms	Fr.	5-9	G	Sharpsburg, Ga.	Trinity Christian School
32	D'Asia Thomas-Harris	So.	6-2	G/F	Katy, Texas	Houston Christian
35	Tianna Thompson	Fr.	5-10	G	Mableton, Ga.	The Galloway School

Alphabetical

...

No.	Name	YR	HT	POS	Hometown	High School/Previous School
23	Rusne Augustinaite	So.	6-0	G	Šiauliai, Lithuania	Montverde Academy (Fla.)
13	Kayla Blackshear	Sr.	6-1	F	Orlando, Fla.	Lake Highland Prep/Alabama
3	Dani Carnegie	Fr.	5-9	G	Mount Vernon, N.Y.	Grayson (Ga.)
25	Kara Dunn	Jr.	5-11	G	Dallas, Ga.	Mount Paran Christian School
27	Gabbie Grooms	Fr.	5-9	G	Sharpsburg, Ga.	Trinity Christian School
5	Tonie Morgan	Jr.	5-9	G	Tallahassee, Fla.	Florida State University Schools
22	Inés Noguero	Jr.	5-11	G	Gijón, Spain	IES Joaquim Blume
0	Zoesha 'Zoe' Smith	5th	6-1	G/F	Brunswick, Ga.	Glynn Academy/Georgia
20	Ariadna Termis	So.	6-6	С	Zaragoza, Spain	IES Joaquim Blume Barcelona
32	D'Asia Thomas-Harris	So.	6-2	G/F	Katy, Texas	Houston Christian
35	Tianna Thompson	Fr.	5-10	G	Mableton, Ga.	The Galloway School
1	Chazadi 'Chit-Chat' Wright	Fr.	5-4	G	Atlanta, Ga.	Wesleyan School

Head Coach: Nell Fortner (Texas, 1982), 6th season

Associate Head Coach: Blanche Alverson (Auburn, 2013), 6th season

Assistant Coach: LaSondra Barrett (LSU, 2011), 3rd season

Assistant Coach: Michael Scruggs (Tennessee, 2008), 2nd season

Asst. Coach/Dir. of Scouting and Video Ops: Greg Callan (Colorado, 2020), 1st season as AC, 3rd overall Asst. Coach/Dir. of Recruiting Operations: Caleb Currier (Tennessee, 2019), 2nd season as AC, 3rd overall Director of Operations: Ashlee Villarreal (Texas Tech, 2017), 6th season

Director of External Operations/NIL Liaison: Becca Bornhorst (Butler, 2013), 3rd season

Graduate Manager: Brandon Brown (Clemson, 2020), 1st season

Athletic Trainer: Rachel Stewart (NCCU, 2013), 8th season

Player Development Coach: Shannon Jackson (Auburn, 2013), 4th season

-	IT D-goose-ti-nigh-te ez no-RAY-doh Zoh-ee-shuh ari-AH-dna CHAZ-uh-dee	
BY CLASS: Super Seniors (1): Zoe Smith Seniors (1): Kayla Blackshear Juniors (3): Kara Dunn, Tonie Morgan, Inés Noguero Sophomores (3): Rusne Augustinaite, Ariadna Termis, D'Asia Thomas-Harris Freshmen (4): Dani Carnegie, Gabbie Grooms, Tianna Thompson, Chit-Chat Wright	BY STATE/COUNTRY: Georgia (5): Kara Dunn, Gabbie Grooms, Zoe Smith, Tianna Thompson, Chit-Chat Wright Florida (2): Kayla Blackshear, Tonie Morgan Lithuania (1): Rusne Augustinaite New York (1): Dani Carnegie Spain (2): Inés Noguero, Ariadna Termis Texas (1): D'Asia Thomas-Harris	BY POSITION: Guards (8): Rusne Augustinaite, Dani Carnegie, Kara Dunn, Gabbie Grooms, Tonie Morgan, Inés Noguero, Tianna Thompson, Chit-Chat Wright Forwards (1): Kayla Blackshear Center (1): Ariadna Termis Guard/Forward (2): D'Asia Thomas- Harris, Zoe Smith

SERIES HISTORY

Overall: Georgia Tech leads 2-0 Current Streak: Georgia Tech, W2 Home Games: Georgia Tech leads 2-0 Last: Georgia Tech 77, FAMU 42 (12/30/08) Away Games: N/A Last: N/A Neutral Sites: N/A Last Meeting: Georgia Tech 77, FAMU 42 (12/30/08)

LAST MEETINGS VS. FLORIDA A&M

Dec. 30, 2008	h	W	77-42
Dec. 31, 2003	h	W	84-45

EAM COMPARISON





Record6-0	Record0-7
Conference Record 0-0	Conference Record 0-0
Points per game 78.0	Points per game 57.1
Scoring Margin+24.5	Scoring Margin22.3
FG Percentage	FG Percentage
3-pt FG Percentage 302	3-pt FG Percentage315
3-pt FG Made Per Game . 8.2	3-pt FG Made Per Game . 4.1
FT Percentage	FT Percentage
Rebounds per game 45.0	Rebounds per game 34.7
Rebounding Margin +12.0	Rebounding Margin1.4
Assists Per Game 16.2	Assists Per Game 7.7
Turnovers Per Game 12.3	Turnovers Per Game 23.0
Turnover Margin +5.0	Turnover Margin6.6
Steals Per Game 8.5	Steals Per Game 7.1
Blocks Per Game 3.8	Blocks Per Game 2.6

GEORGIA TECH'S LAST 13 POSTSEASONS

YEAR	OVERALL	ACC TOURN.	POSTSEASON
2023-24	17-16	1-1 (R2)	WBIT
2022-23	13-17	0-1 (R1)	N/A
2021-22	21-11	1-1 (QF)	NCAA
2020-21	17-9	1-1 (SF)	NCAA Sweet 16
2019-20	20-11	1-1 (QF)	Canceled
2018-19	17-13	0-1 (R2)	Declined WNIT
2017-18	20-14	1-1 (R2)	WNIT 3rd Round
2016-17	22-15	1-1 (R2)	WNIT Runners-Up
2015-16	20-13	1-1 (QF)	WNIT 2nd Round
2014-15	19-15	1-1 (R2)	WNIT 2nd Round
2013-14	20-12	1-1 (QF)	NCAA 1st Round
2012-13	14-16	0-1 (R1)	N/A
2011-12	26-9	2-1 (CG)	NCAA Sweet 16

OFF TO A STRONG START

Coming into Sunday's contest with a perfect 6-0 mark, the Yellow Jackets are off the best start since 2017-18 when Tech opened the season 6-0. It also marks the best start in the Nell Fortner era, having surpassed the previous best of 5-0 in Fortner's first season, 2019-20.

A win on Sunday would push Georgia Tech to 7-0 on the season and mark the best start to a season since 1995-96 when the Yellow Jackets opened 8-0 under head coach Agnus Berenato.

Georgia Tech is currently one of only 31 teams still undefeated in the nation, and one of only two in the ACC still undefeated (Miami is also 6-0).

HAWAI'I CHAMPIONS

Collecting two wins in Hawai'i, Georgia Tech was crowned the 2024 Hawaii North Shore Showcase Champions with wins over South Dakota State and No. 21 Oregon. Tonie Morgan was tabbed the Tournament MVP after averaging a team-high 15.5 points and 9.0 rebounds per game, while tying for team-high in assists with seven. Ariadna Termis also took home some hardware being named to the All-Star Team. Termis finished second on the team in scoring, averaing 10.5 points per game and hit a team-high five three-pointers between the two games.

The win over No. 21 Oregon marked the first ranked win since Tech defeated No. 15 NC State, 68-62, on Feb. 2, 2023. It was the 10th win over a ranked opponent in the Nell Fortner era.

WHAT'S NEW TERMIS?

Having spent the summer in Atlanta working on the court and in the weight room, sophomore Ariadna Termis has seen much improvement on the floor this season. Termis scored a career-best 13 points in Tech's win over No. 21 Oregon, leading the Yellow Jackets offensively in the victory. Termis reached 13 points hitting five field goals, including three triples to match her personal-best.

Termis has hit two or more three-pointers in three-straight games now. In two years, the sophomore has connected on multiple three-pointers in a game in six outings. On the young season, Termis has increased her scoring average by nearly seven points since last year.

LENDING A HAND

Having logged 15 or more assists in every game but two games in the Hawaii North Shore Showcase thus far this season, Georgia Tech currently ranks 10th in the ACC in assists, averaging 16.17 per game. Tech recorded a season-high 25 in its opener against Winthrop and has dished out 20 or more assists twice this season. Virginia leads the ACC at 18.57 assists per game. Tech was held to a season-low three asssists against South Dakota State in the opening game of the Hawaii North Shore Showcase.

ACC ROOKIE OF THE WEEK

Freshman Dani Carnegie picked up ACC honors on Nov. 18, earning ACC Co-Rookie of the Week accolades. The newcomer averaged 17.5 points per game, helping lift Georgia Tech to a pair of wins over West Georgia and Georgia. She led Tech from three-point distance, hitting seven between the two games, and shot 46.4 percent from the field. Carnegie led Tech against West Georgia with 15 points before logging her first collegiate 20-point outing, dropping 20 against Georgia. It marked the first weekly honor for the Yellow Jacket.

SPREADING THE OFFENSE

Five different Yellow Jackets finished in double-figures against West Georgia, marking the second time this season four or more players posted double-figures. Four led the way offensively in Tech's season-opener against Winthrop.

Freshman Dani Carnegie has led Tech offensively in three outings to open the season. She currently leads all freshmen in scoring in the ACC.

ACC PRESEASON PREDICTIONS

2024-25 Predicted Order of Finish **Blue Bibbon Panel**

- 1.Notre Dame
- 2. NC State
- 3. Duke
- 4. Louisville
- 5. Florida State
- 6. North Carolina 7. Stanford
- 8. Miami
- 9. Virginia

10. Georgia Tech

- 11. Syracuse
- 12. Virginia Tech
- 13. Clemson
- 14. California
- 15. Boston College
- 16. SMU 17. Wake Forest
- 18. Pitt

Blue Ribbon Panel Preseason Player of the Year Hannah Hidalgo - So., G, Notre Dame

2024-25 Blue Ribbon Panel Preseason All-ACC Team

Hannah Hidalgo - So., G. Notre Dame Ta'Niya Latson - Jr., G, Florida State Saniya Rivers - Sr., G, NC State Aziaha James - Sr., G, NC State Olivia Miles -Jr., G, Notre Dame Sonia Citron - Jr., G, Notre Dame Makayla Timpson - Sr., F, Florida State Alyssa Ustby - Gr., G/F, North Carolina Reigan Richardson - Sr., G, Duke Kymore Johnson - So., G, Virginia

2024-25 Blue Ribbon Panel Newcomer Watch List

Toby Fournier - Fr., F. Duke Imari Berry - Fr., G, Louisville Kate Koval - Fr., F, Notre Dame Zamareva Jones - Fr., G. NC State Liza Karlen - Gr., Fr, Notre Dame

25 DOLLC

	IOP 25 PULLS		
AS	SOCIATED PRESS	US	A TODAY COACHES
(No	ov. 25)	(N	ov. 26)
1	UCLA	1	UConn
2	UConn	2	UCLA
3	Notre Dame	3	Notre Dame
4	South Carolina	4	Texas
5	Texas	5	South Carolina
	USC	6	USC
7	LSU	7	LSU
8	Oklahoma	8	Oklahoma
9	Kansas State	9	Ohio State
10	Maryland	10	West Virginia
11	Ohio State	11	Maryland
12	West Virginia	12	Kansas State
13	Duke		Duke
	Kentucky	14	North Carolina
	Iowa State	15	Iowa State
	North Carolina		Kentucky
	TCU		NC State
	Ole Miss	18	Ole Miss
19	Illinois	19	Illinois
	NC State	20	Alabama
21	Oregon	21	TCU
	lowa		Baylor
	Alabama	23	Louisville
	Louisville		Iowa
25	Nebraska	25	Nebraska
	Bold = 2024-2	25 Op	oponent

WINS AGAINST RANKED FOES

WIND AU	AINST NANKE	ΡΓU	
Jan. 6, 1987	#13 Maryland	Н	81-80 (OT)
Jan. 21, 1989	#13 Virginia	Н	105-80
Jan. 2, 1990	#6 NC State	Н	79-78
Jan. 18, 1990	#15 Maryland	Н	70-68
Jan. 17, 1992	#16 NC State	Н	83-72
Feb. 4, 1992	at #18 Clemson	А	59-57
March 7, 1992	vs. #4 Maryland	Ν	68-67
March 8, 1992	vs. #18 Clemson	Ν	74-73
Jan. 15, 1993	#15 North Carolina	Н	73-63
Jan. 25, 1996	#18 Clemson	Н	55-38
Feb. 25, 1996	at #17 Clemson	А	72-62
Jan. 5, 1997	#7 NC State	Н	73-72
Feb. 13, 1997	#9 Virginia	Н	72-60
Dec. 6, 1997	#9 Virginia	Н	84-65
Dec. 5, 1998	at #17/14 NC State	А	74-73
Jan. 24, 1999	#7/6 North Carolina	Н	91-84
Jan. 13, 2000	#15/12 North Carolina	Н	55-44
Feb. 24, 2000	at #14/t11 NC State	А	69-52
March 4, 2000	vs. #15/14 NC State	Ν	71-62
Jan. 7, 2001	#25 Virginia	Н	70-65
Feb. 8, 2001	at #24 Virginia	А	87-70
Jan. 17, 2002	at #17/15 North Carolina	А	81-62
Dec. 27, 2002	vs. #24/22 Georgia	Ν	55-49
Dec. 3, 2004	#6/6 Georgia	Н	55-49
Feb. 1, 2007	#4/4 Maryland	Н	77-72
Dec. 3, 2008	#21/24 Michigan St.	Н	70-57
Jan. 22, 2009	#2/3 North Carolina	Н	66-62
March 1, 2009	#22/19 Virginia	Н	74-66
Dec. 5, 2010	#21/22 Georgia	Н	69-53
Jan. 6, 2011	#8/8 North Carolina	Н	71-70
Feb. 24, 2011	at #13/16 North Carolina	А	64-57
March 4, 2011	vs. #13/15 Maryland	Ν	70-64
Feb. 12, 2012	at #23/RV North Carolina	А	56-64
March 20, 2012	vs. #17/16 Georgetown	Ν	76-64
Feb. 6, 2014	#13/11 North Carolina	Н	94-91
Feb. 26, 2015	#16/17 Duke	Н	71-62
Jan. 15, 2017	#24 Syracuse	Н	75-66
Nov. 18, 2018	#14 Georgia	Н	63-53
Jan. 20, 2019	#12/12 Syracuse	Н	65-55
Jan. 2, 2020	#23/RV Miami	Н	61-54
Jan. 9, 2020	#11/11 Florida State	А	67-52
Feb. 16, 2020	#4/4 NC State	А	65-61
Feb. 23, 2020	#17/18 Florida State	Н	65-62
March 23, 2021	#17/20 West Virginia	Ν	73-56
Dec. 5, 2021	#20/19 Georgia	А	55-54
Dec. 9, 2021	#3/2 UConn	Н	57-44
Jan. 23, 2022	#20 North Carolina	Н	55-38
Feb. 2, 2023	#15/13 NC State	Н	68-62
Nov. 26, 2024	#21/25 Oregon	Ν	74-58

In addition to spreading its offense, the Yellow Jackets are sharing the ball and have recorded 15 or more assists in four games with a season-high of 25 coming against Winthrop.

THERE'S ALWAYS A FIRST

Junior guard Kara Dunn recorded her first collegiate double-double in Tech's win against Georgia State. logging 11 points and a career-high 13 rebounds. Dunn led Tech in rebounding on the night with her personal-high. She has led the Jackets in rebounding in four games this season.

Dunn flirted with a double-double multiple times in her career, but never surpassed the mark. Her 13 rebounds against Georgia State topped her previous career-high of nine, set three times last season.

CARNEGIE CAN

Freshman Dani Carnegie has made an immediate impact after her first six games, leading the Yellow Jackets offensively in three. She opened her collegiate career with a 17-point performance against Winthrop (Nov. 4) before following with 14 points against Georgia State (Nov. 8). Carnegie then tallied 15 points in the win against West Georgia (No. 14) before logging her first 20-point outing against Georgia (Nov. 17) with a new career-high of 20 points.

Carnegie became the first freshman Yellow Jacket to post back-to-back double-figure games to open their freshman season since 2018-19. Additionally, her 17 points in her collegiate debut marked the most by a freshman since Kaela Davis scored 20 points in her debut against Coppin State on Nov. 8, 2013. Davis would go on to score in double-figures her first eight games that season.

SEASON OPENING DOMINANCE

Georgia Tech opened the 2024-25 collegiate basketball season across the country, playing the first game of the year. Tech welcomed Winthrop for "Education Day" on Nov. 4 and collected a dominating win to improve to 6-0 in season-openers under head coach Nell Fortner. The Jackets collected an 85-39 victory over the Eagles behind a 53.8 percent shooting effort, paced by four in double figures.

Tech's highly-touted freshmen class combined for 32 points and 11 rebounds led by Dani Carnegie's team-high 17-point performance. Three of the four freshmen connected at least once from three-point distance - Carnegie, Grooms and Wright - while all four contributed offensively.

The Jackets distributed the ball well its in opener, tallving 25 assists on 35 made field goals. Three different Jackets - Morgan, Termis and Wright - led the way, all with six assists each.

PRESEASON TUNE-UP

Georgia Tech held its final preseason tune-up against Anderson University in an exhibition game on Halloween. A total of 11 Yellow Jackets took the floor and all 11 contributed offensively in the 109-53 victory. Zoe Smith and Kara Dunn led Tech offensively, each chipping in 18 points, as five Jackets finished in double-figures. Four of Tech's five starters finished in double-figures, including Arianda Termis who tallied 12 points and a team-best seven rebounds.

Tech's 12th-ranked freshmen class saw promising minutes in exhibition play, tallying a combined 31 points, 15 rebounds, eight assists, four steals and three blocks. Tianna Thompson paced the freshmen class with 13 points, going 5-for-7 from the field, including a 2-for-3 effort from three-point range.

RETURNING A CORE NUCLEUS

Tech returns a core nucleus of seven letterwinners, therefore

CAREER DOUBLE-DOUBLES

KARA DUNN - 1 11 pts, 13 rebs vs. Georgia State - 11/8/24

KAYLA BLACKSHEAR - 4

12 pts, 10 rebs vs. Clemson - 1/11/24 10 pts, 11 rebs vs. Georgia State - 12/10/23 18 pts, 11 rebs vs. Miami - 1/12/23 16 pts, 13 rebs at Wake Forest - 1/8/23

TONIE MORGAN - 12

24 pts, 11 rebs vs. Pitt - 3/6/24 16 pts, 10 rebs at Miami - 3/3/24 23 pts, 11 assts at NC State - 2/18/24 15 pts, 10 assts vs. Boston College - 1/21/24 15 pts, 12 rebs at Pitt - 1/7/24 18 pts, 12 rebs vs. Virginia - 1/4/24 11 pts, 12 rebs at Georgia - 12/16/23 13 pts, 12 rebs vs. New Mexico - 11/24/23 17 pts, 10 assts vs. NC State - 2/2/23 13 pts, 12 assts vs. Clemson - 1/26/23 16 pts, 15 rebs vs. Syracuse - 1/19/23 11 pts, 10 rebs vs. Furman - 12/21/22

INÉS NOGUERO - 2

11 pts, 10 rebs at Clemson - 2/15/24 10 pts, 12 rebs vs. Mercer - 12/5/23

D'ASIA THOMAS-HARRIS - 1

12 pts. 13 rebs at Rice - 11/16/23

LARGEST HOME CROWDS

1.	11/21/10	#1/1 UConn	L, 71-51	7,325
2.	2/8/95	#11/11 UNC	L, 84-62	6,621
3.	12/5/08	Georgia	W, 57-42	6,212
4.	2/7/99	#9/11 Duke	L, 74-73	6,058
5.	11/11/12	#20/16 Tenn.	L, 54-71	5,517
6.	11/6/23	Coastal Carolina	W, 83-53	4,963
7.	12/9/21	#3/2 UConn	W, 57-44	4,587
8.	1/23/93	#10 Virginia	L, 107-81	4,158
9.	2/21/93	Wake Forest	W, 85-72	4,136
10.	2/16/03	Virginia	L, 56-54	4,044
11.	1/26/02	Clemson	W, 83-78	3,965
12.	12/13/09	MVSU	W, 89-41	3,864
13.	1/20/96	#7/7 Virginia	L, 79-58	3,849
14.	1/8/04	#1/2 Duke	L, 45-77	3,833
15.	2/11/96	Wake Forest	W, 75-65	3,827
16.	2/18/99	#17/17 Virginia	L, 73-86	3,812
17.	11/4/24	Winthrop	W, 85-39	3,611
18.	1/13/03	#1/1 Duke	L, 59-79	3,592
19.	1/9/00	#14/10 Duke	L, 45-64	3,512
20.	2/27/94	Duke	W, 64-56	3,385
21.	2/10/08	#3/3 UNC	L, 61-75	3,257
*M	cCamish Pav	ilion record		

bringing back 92% of its scoring and 87% of its rebounding from last season. In addition, the seven letterwinners accounted for 88.6 percent of the shots taken and 95.7 percent the free throws attempted.

In addition to its scoring and rebounding returning, Georgia Tech brings back the majority of production from last season. The Yellow Jackets return solid production in blocks (89.8%), three-pointers (87.9%), steals (81.5%), minutes (80.5%) and assists (79.1%).

STRENGTH OF SCHEDULE

Georgia Tech will face a competitive schedule this year with 16 opponents on the slate having reached postseason play last season. Of those 16 postseason teams, 13 participated in the NCAA Tournament and three reached the Sweet 16. The Yellow Jackets will spend part of their Thanksgiving break in Hawai'i, opening the North Shore Showcase against Summit League defending champions, South Dakota State.

BACK FOR YEAR SIX

Georgia Tech returns for its sixth season under head coach Nell Fortner in 2024-25, looking to improve upon last season's 17-16 overall record and 7-11 mark in league action.



ACC POSTSEASON HONORS

2023-24 Postseason Awards

Player of the Year: Elizabeth Kitley, Gr., C, Virginia Tech Defensive Player of the Year: Hannah Hidalgo, Fr., G, Notre Dame

Rookie of the Year:Hannah Hidalgo, Fr., G, Notre Dame Coach of the Year: Felisha Legette-Jack, Syracuse Sixth Player of the Year: Oluchi Okananwa, Fr., G, Duke Most Improved Player: Liatu King, Sr., F, Pitt

All-ACC First Team

Elizabeth Kitley, Gr., C, Virginia Tech Dyaisha Fair, Gr., G, Syracuse Hannah Hidalgo, Fr., G, Notre Dame Georgia Amoore, Sr., G, Notre Dame Ta'Niya Latson, So., G, Florida State Deja Kelly, Sr., G, North Carolina Aziaha James, Jr., G, NC State Saniya Rivers, Jr., G, NC State Makayla Timpson, Jr., F, Florida State Liatu King, Sr., F, Pitt

All-ACC Second Team

Maddy Westbeld, Jr., F, Notre Dame Amari Robinson, Gr., F, Clemson Sonia Citron, Jr., G, Notre Dame Alyssa Utsby, Sr., G/F, North Carolina Kiki Jefferson, Gr., G, Louisville Kymora Johnson, Fr., G, Virginia **Tonie Morgan, So., G, Georgia Tech Kara Dunn, So., G, Georgia Tech** Reigan Richardson, Jr., G, Duke Olivia Cochran, Sr., G, Louisville

All-Defensive Team

Hannah Hidalgo, Fr., G, Notre Dame Makayla Timpson, Jr., F, Florida State Elizabeth Kitley, Gr., C, Virginia Tech Saniya Rivers, Jr., G, NC State Dontavia Waggoner, Sr., G, Boston College

All-Freshman Team

Hannah Hidalgo, G, Notre Dame Kymora Johnson, G, Virginia Zoe Brooks, G, NC State Oluchi Okananwa, G, Duke Alyssa Latham, F, Syracuse

Tech reached postseason play last year, participating in the inaugural WBIT.

In five years with Nell Fortner at the helm, the Yellow Jackets have reached postseason play three times (while qualifying a fourth time before Covid-19), including back-to-back appearances in the NCAA Tournament (2022 and 2021). In 2021, Tech reached the Sweet 16 for just the second time in program history. Last season, the Yellow Jackets earned a bid to the inaugural Women's Basketball Invitation Tournament (WBIT).

50TH ANNIVERSARY

Georgia Tech will celebrate the 50th anniversary of women's basketball on The Flats during the 2024-25 season. Tech's first varsity female sports team, women's basketball started in 1974-75 and has amassed 779 wins since. In 50 seasons, Georgia Tech has made 11 NCAA Tournament appearances, eight WNIT appearances, and seven GAIAW State Tournaments. The Yellow Jackets made their first postseason appearance in school history in 1992 and won the NWIT in Amarillo, Texas. The win also marked the first NWIT title for an ACC school.

Tech made its first NCAA Tournament appearance in 1992-93. The Jackets didn't return for 10 years, making its next trip in 2003, but then participated in every Big Dance from 2007-2012. In 2012, Tech made its first-ever run to the Sweet 16. The Jackets would return to the Sweet 16 in 2021 with Nell Fortner at the helm.

VERSATILE MORGAN

Tonie Morgan has put together quite the collegiate career on The Flats thus far. After earning ACC All-Freshman Team honors and two ACC Rookie of the Week nods in 2022-23, the Jacket continued her impressive ways as a sophomore last season. Morgan received all-ACC second team honors after leading the Jackets with 15.6 points and 6.8 rebounds per game. She added to her resume with ACC All-Tournament second team honors and a Cancun Challenge all-tournament team selection.

Morgan finished last year with eight double-doubles and posted double-figure scoring totals in 29 games. Morgan also led the Jackets in assists (170) and steals (55). Nationally, she finished the season ranked 33rd in assists (170) and 35th in assists per game (5.2).

The junior is approaching the 1,000-career points mark, currently owning 880 points through three seasons. Morgan will become the 35th player in program history to surpass the 1,000-career points mark.

GETTING IT DUNN

Kara Dunn narrowly finished outside the top spot on the team in scoring as a sophomore last season, averaging 15.5 points per game (Tonie Morgan averaged 15.6 ppg). She led the team in free throw percentage (.782), while finishing second in three-pointers made with 39 to earn her all-ACC second team honors. In ACC games only, Dunn finished 10th in scoring, dropping 16.72 points per game on average.

Among her accolades last season, Dunn had some impressive outings. In Tech's game at NC State, Dunn hit a remarkable three-pointer as time expired in regulation to force overtime, while also earning her a spot on ESPN SportsCenter Top 10.

Against Georgia State (Dec. 10, 2023), Dunn dropped a career-high 39 points to become the first Yellow Jacket since 1999 to score that many points in a game, earning her ACC Player of the Week honors.

STEADY ON THE BOARDS

Kayla Blackshear has been a steady producer on the boards for Georgia Tech since she arrived on The Flats. Last season, Blackshear secured 6.3 rebounds per game to finish second on the team. She led the team in rebounding in nine games and recorded four outings with double-figure rebounding totals. In her three seasons on The Flats to date, Blackshear has led Georgia Tech in rebounding in 21 games dating back to the 2022-23 season.

TECH LEGACY

Freshman Tianna Thompson is no stranger to Georgia Tech, as her father, Rich, ran track and field for the White and Gold from 1988-91. An All-American and Olympic Trials finalist, Rich Thompson was inducted into the Georgia Tech Sports Hall of Fame in 2001. Thompson was tabbed outdoor all-American in the triple jump in 1989 and 1991, while collecting indoor honors in 1991, also for triple jump. He was also a multiple all-ACC honoree.

BASKETBALL HERITAGE

Continuing the theme of basketball families, freshman Gabbie Grooms shares a connection with teammate Kara Dunn as Grooms' mother also played collegiate basketball at the University of Georgia. Lady Grooms (Hardmon) played at UGA from 1989-92, played in 121 games and started 110, donning No. 23. She finished her collegiate career with 1,397 points for an 11.5 average and helped the Bulldogs to the 1991 SEC Championship.

Kara Dunn's mother, Stephanie Wheeler, also played at Georgia (1992-95) and was a member of the 1995 NCAA Final Four team.

ACC/SEC CHALLENGE

The 2024-25 season will mark the second edition of the SEC/ACC Challenge. Georgia Tech drew Mississippi State this season in a rematch of the WBIT first round game that closed last season for the Yellow Jackets.

The 2024 Challenge meeting will be the seventh in program history between the teams with the Bulldogs leading the series, 5-1.

Rusne Augustinaite has seen success in the Challenge, having recorded a career-night in Tech's first Challenge game last year against Florida. The then-freshman dropped 30 points against Florida.

ACC V	/==/	(14)	ION	ORS

2024-25 ACC Player and Freshman of the Week

Week 1 -Nov. 11 Player: Olivia Miles, Jr., G, Notre Dame Freshman: Tajianna Roberts, Fr., G, Louisville

Week 2- Nov. 18 Co-Player: Makayla Timpson, FSU & Hannah Hidalgo, Notre Dame Co-Freshman: Dani Carnegie, Georgia Tech & Kate Koval, Notre Dame

Week 3- Nov. 25 Player: Hannah Hidalgo, So., G, Notre Dame Freshman: Toby Fournier, F, Duke

Week 4 - Dec. 2 Player: Freshman:

Week 5- Dec. 9 Player: Freshman:

Week 6- Dec. 16 Player: Freshman:

Week 7- Dec. 23 Player: Freshman:

Week 8 - Dec. 30 Player: Freshman:

Week 9 - Jan. 6 Player: Freshman:

Week 10 - Jan. 13 Player: Freshman:

Week 11 - Jan. 20 Player: Freshman:

Week 12- Jan. 27 Player: Freshman:

Week 13 - Feb. 3 Player: Freshman:

Week 14 - Feb. 10 Player: Freshman:

Week 15 - Feb. 17 Player: Freshman:

Week 16 - Feb. 24 Player: Freshman:

Week 17 - March 3 Player: Freshman:

IITTING THE PORTAL	JACKETS BY THE NUMB GAMES LEADING GT IN:
eorgia Tech picked up a fifth-year transfer out of the portal over	Scoring (includes ties):
ne summer in Zoe Smith, who played four seasons at the University	Carnegie 3
f Georgia. The Brunswick, Ga., native appeared in 74 games and	Dunn 1
tarted in 19 while a Bulldog. Smith completed her four years in	Morgan 1
thens averaging 5.8 points and 3.5 rebounds per game, while	Termis1
hooting 46.8 percent from the floor. She scored a career-high	
1 points as a junior against Georgia Tech. Smith graduated from	Rebounding (includes ties):
eorgia with a degree in human development and social sciences.	Dunn 4
	Blackshear1
AST SEASON RECAP	Smith 1
eorgia Tech capped last season with a 17-16 overall record, a	Morgan0
pur-win improvement from the season before when the Jackets	Worgan
vent 13-17 in 2022-23. The Yellow Jackets reached the second	Assists (includes ties):
bund of the ACC Tournament last year, downing Pitt before falling to	Wright
uke in the second round.	Morgan2
or the third year under Nell Fortner, Tech reached postseason play,	Carnegie 1
arning a bid to the inaugural Women's Basketball Invitation Tour-	Noguero 1
ament (WBIT). Tech dropped a first-round matchup at Mississippi	Termis 1
tate, but will meet the Bulldogs against this year in the SEC/ACC	
hallenge.	Games in Double Figure Scoring
nalongo.	Carnegie
OING DANCING	Morgan 4
Inder the direction of head coach Nell Fortner, Georgia Tech made	Dunn
ack-to-back NCAA Tournament appearances in 2021 and 2022,	Termis
narking the first time Tech has made consecutive appearances	Noguero2
ince six-straight from 2007-12.	Smith2
	Blackshear1
ech reached the Sweet 16 for just the second time in program	
istory in 2021. Tech's appearance in 2022 marked the 11th in the	Games with 20+ points:
lig Dance.	Carnegie 2
	Dunn 1
IOME SWEET HOME	Morgan 1
Il time, the Yellow Jackets are 422-236 (.620) when playing at	inorgan
ome. The Jackets have won the last 11-consecutive home openers	Games with 5+ assists:
ating back to the 2012-13 season. Last season, Tech defeated	Morgan
coastal Carolina in its home opener, 83-53. Under the direction of	Wright2
ortner, the Jackets are 6-0 in home openers dating back to her first	Noguero 1
eason in 2019-20.	Termis 1
	Games with 3+ steals:
	Noguero
	Blackshear1
	Dunn 1
	Wright 1
	· · · · g. · · · ·

RECORD WHEN...

At home
Neutral
Against ranked teams
In games decided by 3 pts or less0-0
In games decided by 4-5 pts0-0
In games decided by 6-10 pts0-0
In games decided by 11-20 pts
In games decided by 21+ pts2-0
Leading at half
Tied at half
Trailing at half0-0
Leading with 10:00 remaining
Trailing with 10:00 remaining0-0
Leading with 5:00 remaining
Trailing with 5:00 remaining0-0
GT shoots 40% or better
GT shoots less than 40%
GT shoots same/better than opp4-0
Opp. shoots 40% or better1-0
Opp. shoots less than 40%4-0
GT out-rebounds opp
Opp. out-rebounds GT0-0
Teams tied in rebounding1-0
GT shoots 70% or better on FT's
GT has more/same FT attempts
Opp. has more FT attempts2-0
GT shoots 30% or better on 3pt3-0
GT shoots less than 30% on 3pt
Opp. shoots 30% or better on 3pt1-0
Opp. shoots less than 30% on 3pt5-0
GT has more/same TO than opp2-0
GT scores 90+ pts0-0
GT scores 80-89 pts
GT scores 70-79 pts2-0
GT scores 60-69 pts1-0
GT scores 50-59 pts0-0
GT scores less than 50 pts0-0
Opp. scores 90+ pts0-0
Opp. scores 80-89 pts 0-0
Opp. scores 80-89 pts0-0
Opp. scores 70-79 pts0-0
Opp. scores 70-79 pts0-0 Opp. scores 60-69 pts1-0
Opp. scores 70-79 pts 0-0 Opp. scores 60-69 pts 1-0 Opp. scores 50-59 pts 3-0
Opp. scores 70-79 pts 0-0 Opp. scores 60-69 pts 1-0 Opp. scores 50-59 pts 3-0 Opp. scores less than 50 pts 2-0
Opp. scores 70-79 pts 0-0 Opp. scores 60-69 pts 1-0 Opp. scores 50-59 pts 3-0 Opp. scores less than 50 pts 2-0 On Mondays 2-0
Opp. scores 70-79 pts 0-0 Opp. scores 60-69 pts 1-0 Opp. scores 50-59 pts 3-0 Opp. scores less than 50 pts 2-0
Opp. scores 70-79 pts 0-0 Opp. scores 60-69 pts 1-0 Opp. scores 50-59 pts 3-0 Opp. scores less than 50 pts 2-0 On Mondays 2-0 On Tuesdays 0-0
Opp. scores 70-79 pts 0-0 Opp. scores 60-69 pts 1-0 Opp. scores 50-59 pts 3-0 Opp. scores less than 50 pts 2-0 On Mondays 2-0 On Tuesdays 0-0 On Wednesdays 0-0
Opp. scores 70-79 pts 0-0 Opp. scores 60-69 pts 1-0 Opp. scores 50-59 pts 3-0 Opp. scores less than 50 pts 2-0 On Mondays 2-0 On Tuesdays 0-0 On Wednesdays 0-0 On Thursdays 1-0
Opp. scores 70-79 pts 0-0 Opp. scores 60-69 pts 1-0 Opp. scores 50-59 pts 3-0 Opp. scores less than 50 pts 2-0 On Mondays 2-0 On Tuesdays 0-0 On Wednesdays 0-0 On Thursdays 1-0 On Fridays 1-0
Opp. scores 70-79 pts 0-0 Opp. scores 60-69 pts 1-0 Opp. scores 50-59 pts 3-0 Opp. scores less than 50 pts 2-0 On Mondays 2-0 On Tuesdays 0-0 On Wednesdays 0-0 On Fridays 1-0 On Saturdays 1-0
Opp. scores 70-79 pts 0-0 Opp. scores 60-69 pts 1-0 Opp. scores 50-59 pts 3-0 Opp. scores less than 50 pts 2-0 On Mondays 2-0 On Tuesdays 0-0 On Hursdays 0-0 On Fridays 1-0 On Saturdays 1-0 On Sundays 1-0
Opp. scores 70-79 pts 0-0 Opp. scores 60-69 pts 1-0 Opp. scores 50-59 pts 3-0 Opp. scores less than 50 pts 2-0 On Mondays 2-0 On Tuesdays 0-0 On Hursdays 0-0 On Fridays 1-0 On Saturdays 1-0 On Sundays 1-0 In November 6-0
Opp. scores 70-79 pts 0-0 Opp. scores 60-69 pts 1-0 Opp. scores 50-59 pts 3-0 Opp. scores less than 50 pts 2-0 On Mondays 2-0 On Tuesdays 0-0 On Hursdays 0-0 On Fridays 1-0 On Saturdays 1-0 On Sundays 1-0
Opp. scores 70-79 pts 0-0 Opp. scores 60-69 pts 1-0 Opp. scores 50-59 pts 3-0 Opp. scores less than 50 pts 2-0 On Mondays 2-0 On Wednesdays 0-0 On Thursdays 1-0 On Fridays 1-0 On Saturdays 1-0 In November 6-0 In December 0-0
Opp. scores 70-79 pts 0-0 Opp. scores 60-69 pts 1-0 Opp. scores 50-59 pts 3-0 Opp. scores less than 50 pts 2-0 On Mondays 2-0 On Wednesdays 0-0 On Fridays 1-0 On Saturdays 1-0 On Sturdays 1-0 In November 6-0 In December 0-0 In January 0-0
Opp. scores 70-79 pts 0-0 Opp. scores 60-69 pts 1-0 Opp. scores 50-59 pts 3-0 Opp. scores less than 50 pts 2-0 On Mondays 0-0 On Wednesdays 0-0 On Thursdays 1-0 On Fridays 1-0 On Saturdays 1-0 In November 6-0 In December 0-0 In January 0-0 In February 0-0
Opp. scores 70-79 pts 0-0 Opp. scores 60-69 pts 1-0 Opp. scores 50-59 pts 3-0 Opp. scores less than 50 pts 2-0 On Mondays 2-0 On Tuesdays 0-0 On Thursdays 0-0 On Fridays 1-0 On Saturdays 1-0 On Sundays 1-0 In November 6-0 In January 0-0 In March 0-0
Opp. scores 70-79 pts 0-0 Opp. scores 60-69 pts 1-0 Opp. scores 50-59 pts 3-0 Opp. scores less than 50 pts 2-0 On Mondays 2-0 On Tuesdays 0-0 On Fridays 1-0 On Saturdays 1-0 On Sundays 1-0 In November 6-0 In December 0-0 In February 0-0 In March 0-0 In Overtime 0-0
Opp. scores 70-79 pts 0-0 Opp. scores 60-69 pts 1-0 Opp. scores 50-59 pts 3-0 Opp. scores less than 50 pts 2-0 On Mondays 2-0 On Tuesdays 0-0 On Wednesdays 0-0 On Fridays 1-0 On Saturdays 1-0 On Sundays 1-0 In November 6-0 In December 0-0 In February 0-0 In March 0-0 In Overtime 0-0 In Gold Uniforms 2-0
Opp. scores 70-79 pts 0-0 Opp. scores 60-69 pts 1-0 Opp. scores 50-59 pts 3-0 Opp. scores less than 50 pts 2-0 On Mondays 2-0 On Tuesdays 0-0 On Wednesdays 0-0 On Fridays 1-0 On Saturdays 1-0 On Sundays 1-0 In November 6-0 In December 0-0 In February 0-0 In Overtime 0-0 In Qold Uniforms 2-0 In Navy Uniforms 1-0
Opp. scores 70-79 pts 0-0 Opp. scores 60-69 pts 1-0 Opp. scores 50-59 pts 3-0 Opp. scores less than 50 pts 2-0 On Mondays 2-0 On Tuesdays 0-0 On Wednesdays 0-0 On Fridays 1-0 On Saturdays 1-0 On Sundays 1-0 In November 6-0 In December 0-0 In February 0-0 In March 0-0 In Overtime 0-0 In Gold Uniforms 2-0

THE LAST TIME... The Last Time (Team)

The Last Thine (Team)	
Tech scored 100 points in a game:	102 vs. Southeastern Louisiana, November 18, 2015
Tech scored 100 points in an ACC game:	
A Tech opponent scored 100 points:	103 at Virginia, March 2, 2008 (2 OT)
Tech scored 60-69 points in a half:	60 vs. Morgan State, Nov. 16, 2014
Tech scored 70+ points in a half:	
Tech won an overtime game:	at Miami (71-66), March 3, 2024
Tech lost an overtime game:	at NC State (86-85), Feb. 18, 2024
Tech played a double overtime game:	vs. Pitt (85-79), Feb. 12, 2023
Tech played a triple overtime game:	
Tech shot 70 percent for a half:	
Tech shot 80 percent for a half:	
Tech shot 60 percent from the field in a game:	
Tech shot 90 percent from the free throw line in a game (min. 10 att.):	
Tech shot 100 percent from the free throw line in a game (min. 10 att.):	1.000 (11-11), at Clemson, Feb. 15, 2024
Tech shot less than 40 percent from the field in a game:	
Tech shot less than 30 percent from the field in a half:	
Tech shot less than 50 percent from the free throw line in a game:	
Opponent shot less than 50 percent from the free throw line in a game:	
Tech did not make a 3-point field goal:	vs Virginia, Jan. 28. 2018
Tech held an opponent under 30 percent shooting:	
An opponent shot 60 percent:	
Tech attempted 50 free throws:	
Tech made 40 free throws:	
Tech defeated a top-10 opponent:	
Tech defeated a top-25 opponent:	
Tech defeated a top-25 opponent on the road:	No. 21/25 Oregon, 74-58, Nov. 25, 2024

The Last Time (Player)

A player scored 40+ points:	
A player scored 30-34 points:	
Two players scored 20+/same game:	Kara Dunn (31) at NC State, Feb. 18, 2024 Kara Dunn (25) & Dani Carnegie (20) vs. Georgia, Nov. 17, 2024
Three players scored 20+/same game: Alex Mo	ntgomery (26), Janie Mitchell (20) and Iasia Hemingway (20) vs. Maryland, Jan. 20, 2008
Four players scored 20+/same game:	Never
A player had back-to-back 30+ point games:Ca	rla Munnion (34) vs. Manhattan, Jan. 23, 1995, and (35) vs. Chattanooga, Dec. 13, 1995
	Lorela Cubaj (20) at Purdue, Dec. 1, 2021
A player had 15-19 rebounds:	
	E. Dixon (22 pts, 17 rebs) and L. Cubaj (13 pts, 11 rebs) vs. Duke, Jan. 10, 2019
	e game: Dunn (12 rebs) and Blackshear (10 rebs) vs. Oregon, Nov. 25, 2024
Three players had double-tigure rebounds in the same game	
	Zaire O'Neil (11), NC State, Feb. 12, 2015
A playar had a tripla-double (Pte Rab Acet):	
	Kisha Ford (21 pts, 21 reb) vs. Mercer, Nov. 25, 1996
A player had 20 points and 20 resolutes in the same game	Tonie Morgan (11) at NC State, Feb. 18, 2024
	Nina Bärlin (17) vs. Virginia, Jan. 10, 2002
	Bärlin (11) vs. E. Washington, Nov. 24, 2001, (14) vs. Arkansas St., Dec. 1, 2001, (11) vs.
	Southern, Dec. 2, 2001, (13) vs. Florida State, Dec. 5, 2001
	a game:
A player had five blocked shots in a game:	Lorela Cubaj (5) at Clemson, Jan. 7, 2021
A player had five blocked shots in back-to-back games:	Zaire O'Neil (5) vs. Syracuse, Feb. 8, 2015 (6) vs. NC State, Feb. 12, 2015
	Dawnn Maye (10) vs. Marquette, Nov. 18, 2012
1	

Gr

STARTING LINEUPS

Game		C/F	F/G	G/F	G	G
N4	WINTHROP	Termis	Smith	Dunn	Morgan	Noguero
N8	GEORGIA STATE	Termis	Smith	Dunn	Morgan	Noguero
N14	WEST GEORGIA	Termis	Smith	Dunn	Morgan	Noguero
N17	GEORGIA	Termis	Smith	Dunn	Morgan	Noguero
N23	vs. South Dakota State	Termis	Smith	Dunn	Morgan	Noguero
N25	vs. Oregon	Termis	Smith	Dunn	Morgan	Noguero
D1	FLORIDA A&M					
D4	MISSISSIPPI STATE					
D8	at Mercer					
D11	LOUISIANA MONROE					
D15	at North Carolina					
D18	RICE					
D21	NEBRASKA					
D29	PITT					
J2	SYRACUSE					
J9	VIRGINIA TECH					
J12	at Louisville					
J16	at Notre Dame					
J19	CLEMSON					
J23	at Virginia					
J26	DUKE					
F2	at Miami					
F6	SMU					
F9	at Boston College					
F13	at Clemson					
F16	WAKE FOREST					
F20	NC STATE					
F23	FLORIDA STATE					
F27	at Cal					
M2	at Stanford					

SP	ECIALTY STAT	S (GT/	(Opp)			
Game		Paint	Off TO	2ndCh	FBreak	Bench
N4	WINTHROP	44/22	25/8	10/6	19/2	44/22
N8	GEORGIA STATE	26/22	19/16	14/3	8/5	30/21
N14	WEST GEORGIA	42/24	27/8	23/12	11/2	41/22
N17	GEORGIA	26/26	22/4	14/18	5/4	31/13
N23	vs. South Dakota State	28/34	9/4	24/3	3/12	28/23
N25	vs. Oregon	38/32	18/10	25/16	8/6	20/27
D1	FLORIDA A&M					
D4	MISSISSIPPI STATE					
D8	at Mercer					
D11	LOUISIANA MONROE					
D15	at North Carolina					
D18	RICE					
D21	NEBRASKA					
D29	PITT					
J2	SYRACUSE					
J9	VIRGINIA TECH					
J12	at Louisville					
J16	at Notre Dame					
J19	CLEMSON					
J23	at Virginia					
J26	DUKE					
F2	at Miami					
F6	SMU					
F9	at Boston College					
F13	at Clemson					
F16	WAKE FOREST					
F20	NC STATE					
F23	FLORIDA STATE					
F27	at Cal					
M2	at Stanford			-		

INDIVIDUAL MISC. STATS

Career 20-Point Games

Career 20-Point Games

Rusne Augustinaite: 1

Kayla Blackshear: 3

at Florida State	12/29/23	
at Rice	11/16/23	
Coastal Carolina	11/6/23	24

Dani Carnegie: 1

Kara Dunn: 11

1/17/24	25
/18/24	31
/15/24	24
/7/24	26
/4/24	24
2/29/23	24
2/16/23	21
2/10/23	39
2/2/23	22
/16/23	21
/12/23	20
	/18/24 /15/24 /7/24 /4/24 2/29/23 2/16/23 2/10/23 2/2/23 /16/23

Tonie Morgan: 8

vs. SDSU	.11/23/24	21
vs. Pitt	.3/6/24	24
at NC State	.2/18/24	23
Miami	.2/11/24	24
at Wake Forest	.2/4/24	22
at Virginia Tech	.1/25/24	26
at Nebraska	.12/2/23	20
Coastal Carolina	.11/6/23	20



POINTS-RE	BOUNE	DS-AS	SISTS								
Opponent WINTHROP GEORGIA STATE	Date 11/4/24 11/8/24	Score 85-39 67-47	W/L W W	00 SMITH 2-2-0 7-1-1	01 WRIGHT 6-4-6 8-2-4	03 CARNEGIE 17-4-1 14-2-3	05 MORGAN 15-4-6 8-6-2	13 BLACKS. 8-7-0 1-3-1	20 TERMIS 11-3-6 8-11-1	22 NOGUERO 11-2-2 3-4-2	23 Augustinaite 4-0-0 7-4-0
WEST GEORGIA GEORGIA vs. South Dakota State vs. Oregon	11/14/24 11/17/24 11/23/24 11/25/24	88-53 83-67 71-57 74-58	W W W W	14-8-0 8-6-0 4-10-0 12-5-0	8-2-4 8-4-5 3-0-1 8-2-0 9-3-0	14-2-3 15-3-3 20-8-3 16-8-2 4-1-0	10-5-4 7-4-7 21-9-1 10-9-6	13-9-1 8-3-0 4-4-0 7-10-0	6-3-4 10-3-3 8-7-0 13-3-1	5-2-3 2-1-1 3-0-0 11-4-7	2-1-1 DNP 0-0-0 DNP
Opponent WINTHROP GEORGIA STATE WEST GEORGIA GEORGIA vs. South Dakota State vs. Oregon	Date 11/4/24 11/8/24 11/14/24 11/17/24 11/23/24 11/25/24	Score 85-39 67-47 88-53 83-67 71-57 74-58	W/L W W W W W	25 DUNN 2-8-1 11-13-1 12-4-0 25-9-2 7-1-0 8-12-0	27 GROOMS 5-2-1 0-0-0 0-0-0 DNP 0-0-0 DNP	32 T-HARRIS DNP DNP DNP DNP DNP DNP	35 THOMPSOI 4-1-2 0-0-1 3-1-1 DNP 0-0-0 DNP	N			



REBOUNDING GAME (GT/Opp)

Opponent	Dec.	Result	Total	Margin	Offensive	Defensive	High Rebounder
WINTHROP	W	85-39	38	+15	11	27	Dunn - 8
	W	67-47	51		17	34	Dunn -13
WEST GEORGIA	W	88-53	44		21	23	Blackshear - 9
GEORGIA	W	83-67	36	0	15	21	Dunn - 9
vs. SDSU	W	71-57	48	+9	17	31	Smith - 10
vs. Oregon	W	74-58	53	+22	23	30	Dunn - 12
FLORIDA A&M							
MISSISSIPPI STATE	<u> </u>						
at Mercer							
LOUISIANA MONRO	DE						
at North Carolina							
RICE							
NEBRASKA							
PITT							
SYRACUSE							
VIRGINIA TECH							
at Louisville							
at Notre Dame							
CLEMSON							
at Miami							
FLORIDA STATE							
at Cal							
at Stanford							
	GEORGIA STATE WEST GEORGIA GEORGIA vs. SDSU vs. Oregon FLORIDA A&M MISSISSIPPI STATE at Mercer LOUISIANA MONRI at North Carolina RICE NEBRASKA PITT SYRACUSE VIRGINIA TECH at Louisville at Notre Dame CLEMSON at Virginia DUKE at Miami SMU at Boston College at Clemson WAKE FOREST NC STATE FLORIDA STATE	WINTHROPWGEORGIA STATEWWEST GEORGIAWGEORGIAWvs. SDSUWvs. OregonWFLORIDA A&MMISSISSIPPI STATEat MercerLOUISIANA MONROEat North CarolinaRICENEBRASKAPITTSYRACUSEVIRGINIA TECHat Notre DameCLEMSONat VirginiaDUKEat MiamiSMUat Boston Collegeat ClemsonwAKE FORESTNC STATEFLORIDA STATEat Cal	WINTHROP W 85-39 GEORGIA STATE W 67-47 WEST GEORGIA W 88-53 GEORGIA W 83-67 vs. SDSU W 71-57 vs. Oregon W 74-58 FLORIDA A&M MISSISSIPPI STATE	WINTHROP W 85-39 38 GEORGIA STATE W 67-47 51 WEST GEORGIA W 88-53 44 GEORGIA W 83-67 36 vs. SDSU W 71-57 48 vs. Oregon W 74-58 53 FLORIDA A&M	WINTHROP W 85-39 38 +15 GEORGIA STATE W 67-47 51 +14 WEST GEORGIA W 88-53 44 +12 GEORGIA W 83-67 36 0 vs. SDSU W 71-57 48 +9 vs. Oregon W 74-58 53 +22 FLORIDA A&M 4 HOR MISSISSIPPI STATE at Mercer 4 LOUISIANA MONROE at North Carolina RICE NEBRASKA PITT SYRACUSE VIRGINIA TECH at Notre Dame DUKE	WINTHROP W 85-39 38 +15 11 GEORGIA STATE W 67-47 51 +14 17 WEST GEORGIA W 88-53 44 +12 21 GEORGIA W 88-53 44 +12 21 GEORGIA W 83-67 36 0 15 vs. SDSU W 71-57 48 +9 17 vs. Oregon W 74-58 53 +22 23 FLORIDA A&M MISSISSIPPI STATE at Mercer	WINTHROP W 85-39 38 +15 11 27 GEORGIA STATE W 67-47 51 +14 17 34 WEST GEORGIA W 88-53 44 +12 21 23 GEORGIA W 83-67 36 0 15 21 vs. SDSU W 71-57 48 +9 17 31 vs. Oregon W 74-58 53 +22 23 30 FLORIDA A&M Mississispipi state at Mercer

TEAM MISC. STATS

Most First Hal	f Points			Most Turnover	'S		
Georgia Tech	41	vs. Georgia (11/17/24)	W, 83-67	Georgia Tech	21	vs. Georgia State (11/8/24)	W, 67-47
Opponents	39	vs. Georgia (11/17/24)	W, 83-67	Opponents	24	vs. West Georgia (11/14/24)	W, 88-53
Fewest First H	alf Points	5		Fewest Turnov	vers		
Georgia Tech	29	vs. Oregon (11/25/24)	W, 74-58	Georgia Tech	6	vs. Georgia (11/17/24)	W, 83-67
Opponents	16	vs. Georgia State (11/8/24)	W, 67-47	Opponents	10	vs. SDSU (11/23/24)	W, 71-57
Largest Halftir	ne Lead			Most Steals			
Georgia Tech	21	vs. Winthrop (11/4/24)	W, 85-39	Georgia Tech	12	vs. Winthrop (11/4/24)	W, 85-39
Opponents	N/A			Opponents	8	2x, last vs. Oregon (11/25/24)	W, 74-58
Most Second I	lalf Point	S		Fewest Steals			
Georgia Tech	50	vs. West Georgia (11/14/24)	W, 88-53	Georgia Tech	5	2x, last vs. SDSU (11/23/24)	W, 71-57
Opponents	33	vs. West Georgia (11/14/24)	W, 88-53	Opponents	5	3x, last vs. SDSU (11/23/24)	W, 71-57
Fewest Secon	d Half Poi	ints		Most Blocks			
Georgia Tech	31	vs. Georgia State (11/8/24)	W, 67-47	Georgia Tech	7	vs. West Georgia (11/14/24)	W, 88-53
Opponents	20	vs. Winthrop (11/4/24)	W, 85-39	Opponents	5	vs. Georgia State (11/8/24)	W, 67-47
Largest Margi	n of Victo	ry		Fewest Blocks	;		
Georgia Tech	46	vs. Winthrop (11/4/24)	W, 85-39	Georgia Tech	1	vs. Georgia (11/17/24)	W, 83-67
Opponents	N/A			Opponents	1	2x, last vs. Oregon (11/25/24)	W, 74-58
				Most Assists			
				Georgia Tech	25	vs. Winthrop (11/4/24)	W, 85-39
				Opponents	11	vs. SDSU (11/23/24)	W, 71-57
							, -



2024-25 RESULTS

RECORD: 6-0 Overall (Home: 4-0; Away: 0-0; Neutral: 2-0; ACC: 0-0)

Date	Opponent	Dec.	Result	Margin	Rec.	High Scorer	High Rebounder	High Assists Atte	ndance
N4	WINTHROP	W	85-39	+46	1-0	Carnegie (17)	Dunn (8)	Morgan, Termis, Wright (6)	3,611
N8	GEORGIA STATE	W	67-47	+20	2-0	Carnegie (14)	Dunn (13)	Wright (4)	1.437
N14	WEST GEORGIA	W	88-53	+35	3-0	Carnegie (15)	Blackshear (9)	Wright (5)	1,147
N17	GEORGIA	W	83-67	+16	4-0	Dunn (25)	Dunn (9)	Morgan (7)	2,551
N23	vs. SDSU	W	71-57	+14	5-0	Morgan (21)	Smith (10)	Carnegie (2)	425
N25	vs. Oregon	W	74-58	+16	6-0	Termis (13)	Dunn (12)	Noguero (7)	1,800

2024-25 GEORGIA TECH STATISTICS



2024-25 Georgia Tech Women's Basketball Combined Team Statistics All games

Page 1/1 as of Nov 26, 2024

Game Records			Score by Periods								
Record	Overall	Home	Away	Neutral	Team	1st	2nd	3rd	4th	ОТ	тот
ALL GAMES	6-0	4-0	0-0	2-0		-				0	-
CONFERENCE	0-0	0-0	0-0	0-0	Georgia Tech	125	98	126	119	0	468
NON-CONFERENCE	6-0	4-0	0-0	2-0	Opponents	75	74	88	84	0	321

Team Box Score

	n box Score																					
No	Player				Tota		3-Poi	nt	F-Th	row		Rebo	ounds	5								
NO.	riayei	GP-GS	MIN	AVG	FG-FGA	FG%	3FG-3FGA	3FG%	FT-FTA	FT%	OFF	DEF	тот	AVG	PF	DQ	Α	то	BLK	STL	PTS	AVG
3	CARNEGIE, Dani	6-0	138:41	23.1	32-73	.438	16-39	.410	6-7	.857	9	17	26	4.3	3	0	12	11	0	6	86	14.3
5	MORGAN, Tonie	6-6	161:55	27.0	28-61	.459	4-14	.286	11-15	.733	14	23	37	6.2	5	0	26	12	5	6	71	11.8
25	DUNN, Kara	6-6	165:02	27.5	24-55	.436	6-25	.240	11-16	.688	19	28	47	7.8	14	0	4	11	0	7	65	10.8
20	TERMIS, Ariadna	6-6	157:26	26.2	24-46	.522	8-18	.444	0-1	.000	9	21	30	5.0	11	0	15	5	3	3	56	9.3
0	SMITH, Zoesha	6-6	135:15	22.5	18-46	.391	0-5	.000	11-14	.786	9	23	32	5.3	13	0	1	5	4	6	47	7.8
1	WRIGHT, Chazadi	6-0	140:33	23.4	13-30	.433	8-20	.400	8-8	1.000	7	8	15	2.5	8	0	16	7	1	9	42	7.0
13	BLACKSHEAR, Kayla	6-0	114:04	19.0	17-34	.500	0-1	.000	7-12	.583	21	15	36	6.0	13	0	2	9	4	6	41	6.8
22	NOGUERO, Ines	6-6	92:13	15.4	14-31	.452	4-16	.250	3-4	.750	3	10	13	2.2	10	0	15	6	4	8	35	5.8
23	AUGUSTINAITE, Rusne	4-0	40:48	10.2	6-24	.250	1-15	.067	0-0	.000	0	5	5	1.3	6	0	1	2	2	0	13	3.3
35	THOMPSON, Tianna	4-0	33:06	8.3	2-12	.167	1-6	.167	2-2	1.000	1	1	2	0.5	6	0	4	2	0	0	7	1.8
27	GROOMS, Gabbie	4-0	20:56	5.2	2-7	.286	1-3	.333	0-0	.000	0	2	2	0.5	2	0	1	0	0	0	5	1.3
Tea	m										12	13	25					4				
Tot	al	6	1200		180-419	.430	49-162	.302	59-79	.747	104	166	270	45.0	91	0	97	74	23	51	468	78.0
Ор	oonents	6	1198		124-346	.358	20-96	.208	53-77	.688	64	134	198	33.0	90	0	48	104	15	37	321	53.5

Team Statistics

	GATECH	OPP
Scoring	468	321
Points per game	78.0	53.5
Scoring margin	+24.5	-
Field goals-att	180-419	124-346
Field goal pct	.430	.358
3 point fg-att	49-162	20-96
3-point FG pct	.302	.208
3-pt FG made per game	8.2	3.3
Free throws-att	59-79	53-77
Free throw pct	.747	.688
F-Throws made per game	9.8	8.8
Rebounds	270	198
Rebounds per game	45.0	33.0
Rebounding margin	+12.0	-
Assists	97	48
Assists per game	16.2	8.0
Turnovers	74	104
Turnovers per game	12.3	17.3
Turnover margin	+5.0	-
Assist/turnover ratio	1.3	0.5
Steals	51	37
Steals per game	8.5	6.2
Blocks	23	15
Blocks per game	3.8	2.5
Winning streak	6	-
Home win streak	4	-
Attendance	8746	0
Home games-Avg/Game	4-2187	0-0
Neutral site-Avg/Game	-	2-1113

Team Results

Date	Opponent		Score	Att.
11/04/2024	Winthrop	W	85-39	3611
11/08/2024	Georgia St.	W	67-47	1437
11/14/2024	West Ga.	W	88-53	1147
11/17/2024	Georgia	W	83-67	2551
11/23/2024	vs South Dakota St.	W	71-57	425
11/25/2024	vs Oregon	W	74-58	1800





HEAD COACH NELL FORTNER

6th Season • Texas '82

Nell Fortner was named the sixth head coach of Georgia Tech women's basketball on April 9, 2019. One of the most successful coaches in women's basketball history, Fortner has compiled a 399-251 (.615) record as a head coach at the collegiate, professional and international levels. She has led teams to Big Ten (Purdue – 1997) and Southeastern Conference (Auburn – 2009) championships and, perhaps most notably, coached the United States national team to three international titles from 1997-2000, including the gold medal at the 2000 Summer Olympics in Sydney, Australia. Fortner is the winningest coach in the history of the USA women's basketball national team, having compiled a 101-14 (.878) record. In addition to the 2000 Olympics championship, she also led the team to the gold medal at the 1998 World Championship in Berlin, Germany and the 1998 William Jones Cup in Taipei, Taiwan. At the collegiate level, Fortner has 14 seasons of experience as a head coach – one at Purdue (1996-97), eight at Auburn (2004-12) and six at Georgia Tech (2019-pres.) – and has compiled a 256-181 (.585) overall record in the college ranks.

Overall with Indiana Fever

THE FORTNER FILE

PERSON	AL			
Education	Texas, 1982 (F	-	lcuation); (Master's of Education)
COACHING 1983-86 1986-87 1987-90 1990-95 1995-96 1996-97 1997-2000 2000-03 2004-12 2019-Present	EXPERIENCE Head Coach, H Graduate Assis Assistant Coac Assistant Coac Assistant Coac Head Coach, R Head Coach, C Head Coach, A Head Coach, C	stant, Steph ch, Stepher ch, Louisiar ch, U.S. Nat Purdue J.S. Nationa General Mar Auburn	nen F. Austin 1 F. Austin 1a Tech ional Team al Team nager, Indiana Fever	
	E COACHINO SCHOOL	G REC		
SEASON 1987-88 1988-89 1989-90 1990-91 1991-92 1992-93 1993-94 1994-95 1996-97 2004-05 2005-06 2006-07 2007-08 2009-10 2010-11 2011-12 2019-20 2020-21 2021-22 2022-23 2023-24 2024-25 Bold = Head	Stephen F. Austin Stephen F. Austin Stephen F. Austin Louisiana Tech Louisiana Tech Louisiana Tech Louisiana Tech Auburn Auburn Auburn Auburn Auburn Auburn Georgia Tech Georgia Tech Georgia Tech Georgia Tech Georgia Tech Georgia Tech	29-5 30-4 28-3 18-12 20-10 26-6 31-4 28-5 17-11 16-13 14-15 21-13 20-12 30-4 15-16 16-16 13-17 20-11 17-9 21-11 13-17 17-16 6-0	ACC FINIS	H POSTSEASON NCAA Tourn. 2nd rd. NCAA Tourn. 2nd rd. NCAA Tourn. 2nd rd. NCAA Tourn. 2nd rd. NCAA Tourn. 1st rd. NCAA Tourn. 1st rd. NCAA Tourn. Runners-Up NCAA Tourn. Runners-Up NCAA Tourn. Runners-Up NCAA Tourn. Sweet 16 NCAA Tourn. Sweet 16 NCAA Tourn. 2nd rd. WNIT Quarterfinals NCAA Tourn. 2nd rd. WNIT 2nd rd. Canceled due to Covid NCAA Tourn. NCAA Tourn. WBIT 1st rd.
	I (13 SEASONS) COACH (8 SEASO SEASONS Stephen F. Austin (1 Louisiana Tech (5 s Purdue (1 season) Auburn (8 seasons Georgia Tech (5 se	3 seasons) seasons))	256-181 (.585) 210-49 (.811) 466-228 (.674) 87-12 (.879) 123-37 (.769) 17-11 (.607) 145-106 (.578) 94-64 (.597)	

FORTNER PROFESSIONAL COACHING

PROFESSIONAL COACHING EXPERIENCE

SEASON	TEAM	RECORD
1997-2000	USA Basketball	101-14
2001	Indiana Fever	10-22
2002	Indiana Fever	16-16
2003	Indiana Fever	16-18
Overall with U.S	. national team	101-14 (.878)

USA WOMEN'S BASKETBALL TOURNAMENT MEDALS

42-56 (.429)

Tournament	Record	Place
2000 Olympic Games	8-0	Gold
1999 Pan American Games	4-3	Bronze
1998 FIBA World Championship	9-0	Gold
1998 R. William Jones Cup	5-0	Gold
1998 FIBA World Championship	9-0	Gold

FORTNER HEAD COACHING EXPERIENCE

1996-97	Purdue (17-11, 12-4 Big Ten - Big Ten regular-season champion, NCAA
	Tournament)
1997-2000	U.S. National Team (101-14)
2001	Indiana Fever (10-22)
2002	Indiana Fever (16-16)
2003	Indiana Fever (16-18)
2004-05	Auburn (16-13, 6-8 SEC)
2005-06	Auburn (14-15, 4-10 SEC)
2006-07	Auburn (21-13, 6-8 SEC)
2007-08	Auburn (20-12, 7-7 SEC - NCAA Tournament)
2008-09	Auburn (30-4, 12-2 SEC - SEC regular-season champion, NCAA
	Tournament)
2009-10	Auburn (15-16, 5-11 SEC)
2010-11	Auburn (16-16, 8-8 SEC - WNIT)
2011-12	Auburn (13-17, 5-11 SEC - WNIT)
2019-20	Georgia Tech (20-11, 10-8 ACC)
2020-21	Georgia Tech (17-9, 12-6 ACC - NCAA Tournament)
2021-22	Georgia Tech (21-11, 11-7 ACC - NCAA Tournament)
2022-23	Georgia Tech (13-17, 4-14 ACC)
2023-24	Georgia Tech (17-16, 7-11 ACC - WBIT Tournament)
2024-25	Georgia Tech (6-0)
Overall at Dur	17 11 (607)

Overall at Purdue	17-11 (.607)
Overall with U.S. national team	101-14 (.878)
Overall with Indiana Fever	42-56 (429)
Overall at Auburn	145-106 (.578)
Overall as a college head coach	256-181 (.585
Overall as a head coach	399-251 (.615

ZOESHA 'ZOE' SMITH

#0

5th Yr. • 6'1" • Guard/Forward • Brunswick, Ga. • Georgia/Glynn Academy • Major: Environmental Science

THE SMITH FILE

- THIS SEASON: Started all six outings thus far this season
 - Owns two double-figure scoring games this season
 - Secured season-high 10 rebounds against South Dakota State
 - Led Jackets in rebounding once this season
 - Recorded career-best 6-for-8 effort at the free throw line against UGA

Added seven points in win against Georgia State, connecting on a trio of field goals, plus a free throw...Recorded first double-figure scoring outing against West Georgia with 14 points, nearly missing a double-double with eight rebounds...Finished with eight points against Georgia, going a personal-best 6-for-8 at the free throw line ... Pulled down team-high 10 rebounds against South Dakota State in opening game of the Hawaii North Shore Showcase... Dropped in 12 points in win against No. 21 Oregon.

KEY SEASON AVERAGES

GEORGIA TECH

Points Rebounds 7.8 5.3

Steals 1.0

2024-25 GAME-BY-GAME #0 SMITH Zoosha

				Tota	al	3-Pointe	ers	Free th	nrows	1	Rebo	unds	5							
Opponent	Date	GS	MIN	FG-FGA	PCT	3FG-3FGA	PCT	FT-FTA	PCT	OFF	DEF	тот	AVG	PF	Α	TO E	3LK	STL	PTS	AVG
Winthrop	11/04/2024	*	19:41	1-2	.500	0-0	.000	0-0	.000	0	2	2	2.0	2	0	0	0	2	2	2.0
Georgia St.	11/08/2024	*	14:26	3-5	.600	0-1	.000	1-2	.500	0	1	1	1.5	4	1	0	1	0	7	4.5
West Ga.	11/14/2024	*	20:17	5-11	.455	0-1	.000	4-4	1.000	4	4	8	3.7	1	0	1	0	1	14	7.7
Georgia	11/17/2024	*	21:22	1-5	.200	0-0	.000	6-8	.750	1	5	6	4.3	3	0	1	0	0	8	7.8
vs South Dakota St.	11/23/2024	*	33:03	2-9	.222	0-2	.000	0-0	.000	2	8	10	5.4	2	0	1	1	1	4	7.0
vs Oregon	11/25/2024	*	26:26	6-14	.429	0-1	.000	0-0	.000	2	3	5	5.3	1	0	2	2	2	12	7.8
Totals		6	135:15	18-46	.391	0-5	.000	11-14	.786	9	23	32	5.3	13	1	5	4	6	47	7.8

LAST FIVE GAMES:

Player Averages

Games Plaved	Minutes/ game	Points/ game	FG Pct	3FG Pct	FT Pct	Rebounds/ game	Assists/ game	Turnovers/ game	Assist/Turnover ratio	Steals/ game	Blocks/ game
Thuycu	guine	guine		1.66		guine	guine	guine	Tutio	guine	guine
6	22.5	7.8	39.1	0.0	78.6	5.3	0.2	0.8	0.2	1.0	0.7

Season: 14 vs. West Georgia (11/14/24) Career: 21 at Georgia Tech (11/20/22)*

CAREER & SEASON HIGHS

Field Goals

Points

Season: 6 vs. Oregon (11/25/24) Career: 10 at Georgia Tech (11/20/22)*

Field Goals Attempted

Season: 14 vs. Oregon (11/25/24) Career: 17 vs. Furman (12/3/23)* **3- Point Field Goals**

Season:

Career: 1 vs. Georgia Southern (1/13/23)*

3- Point Field Goals Attempted

Season: 2 vs. South Dakota State (11/23/24) Career: 2 vs. South Dakota State (11/23/24) **Free Throws**

Season: 6 vs. Georgia (11/17/24)

Career: 6 vs. Georgia (11/17/24) **Free Throws Attempted**

Season: 8 vs. Georgia (11/17/24)

Career: 8 vs. Georgia (11/17/24)

Rebounds

Season: 10 vs. South Dakota State (11/23/24) Career: 13 vs. Florida (2/12/23)*

Assists

Season: 1 vs. Georgia State (11/8/24) Career: 5 vs. Furman (12/3/23)*

Steals

Season: 2, 2x, last vs. Oregon (11/25/24) Career: 4, 3x, last vs. Purdue (11/22/23)*

Blocks Season: 2 vs. Oregon (11/25/24)

Career: 4 at Arkansas (2/24/22)* Turnovers

Season: 2 vs. Oregon (11/25/24) Career: 5 vs. Furman (12/3/23)*

Minutes

Season: 33 vs. South Dakota State (11/23/24) Career: 37 vs. Duke (11/30/23)*

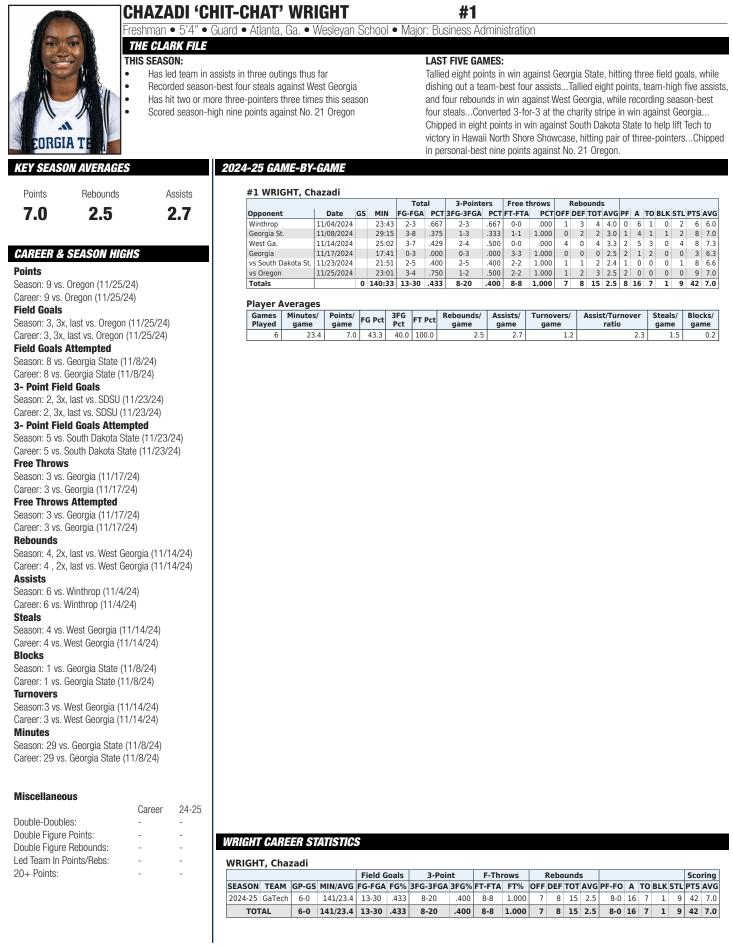
Miscellaneous

	Career	24-25
Double-Doubles:	2	-
Double Figure Points:	17	2
Double Figure Rebounds:	5	1
Led Team In Points/Rebs:	-	0/1
20+ Points:	1	-
*Set at UGA	-	-

SMITH CAREER STATISTICS

SMITH, 2	Zoesha																			
				Field G	oals	3-Poi	nt	F-Thr	ows		Rebo	unds	;						Sco	ring
SEASON	TEAM	GP-GS	MIN/AVG	FG-FGA	FG%	3FG-3FGA	3FG%	FT-FTA	FT%	OFF	DEF	тот	AVG	PF-FO	Α	то	BLK	STL	PTS	AVG
2020-21	UG	11-0	82/7.4	9-26	.346	0-1	.000	6-12	.500	8	22	30	2.7	14-0	3	7	1	2	24	2.2
2021-22	UG	19-0	147/7.7	24-47	.511	0-0	.000	9-20	.450	20	17	37	1.9	16-0	9	12	5	6	57	3.0
2022-23	UG	29-6	506/17.5	82-173	.474	0-3	.000	28-45	.622	57	55	112	3.9	33-0	22	40	4	27	192	6.6
2023-24	UG	16-13	402/25.1	69-147	.469	1-4	.250	19-28	.679	36	47	83	5.2	25-1	20	29	7	16	158	9.9
2024-25	GaTech	6-6	135/22.5	18-46	.391	0-5	.000	11-14	.786	9	23	32	5.3	13-0	1	5	4	6	47	7.8
TOTAL FO	R GaTech	6-6	135/22.5	18-46	.391	0-5	.000	11-14	.786	9	23	32	5.3	13-0	1	5	4	6	47	7.8
тот	AL	81-25	1272/15.7	202-439	.460	1-13	.077	73-119	.613	130	164	294	3.6	101-1	55	93	21	57	478	5.9





2024-25 GEORGIA TECH WOMEN'S BASKETBALL GAME NOTES vs. FLORIDA A&M - Game No. 7

#3

DANI CARNEGIE

Freshman • 5'9" • Guard • Mount Vernon, N.Y. • Grayson (Ga.) • Major: Business Administration

THE CARNEGIE FILE THIS SEASON:

- ACC Co-Rookie of the Week Nov. 17
- Recorded first 20-point outing against Georgia for personal-best
- Led Tech offensively three times this season, all with double-figure totals

2024-25 GAME-BY-GAME

vs South Dakota St.

Player Averages

Minutes/

game

23.1

vs Oregor

Games

Played

Totals

11/23/2024

11/25/2024

Points/

game

14.3 43.8

Hit season-high four triples three times this season

LAST FIVE GAMES:

500

.000

.410 6-7

0-0

0-0

Assists/

game

2.0

.000 2

.000 0 1

.857

Turnovers/

game

1.8

4-8

0-4

16-39

Rebounds/

game

4.3

Led Jackets offensively for second-straight game with 14 points in win against Georgia State...Continued leading ways, scoring 15 points against West Georgia to lead Jackets offensively on three triples...Recorded first 20-point game in win against Georgia, hitting four three-pointers, and posting three assists...Posted 16 points in win against South Dakota State in opening game of Hawaii North Shore Showcase, hitting four three-pointers for third time this season...Just missed a double-double with eight rebounds.

> 4 4.0 0 1 3 0

3 3.0 1 3 0 0

8 5.0

6

2 3.0 1 3

0

Assist/Turnover

ratio

3 0

2 1

9 17 26 4.3 3 12 11 0 6 86 14.3

1.1

8 4.3 0 3 1 0 1 20 16.5

1 4.3 1 0 3 0 0 4 14.3

0

Steals/

game

1.0

2 17 17.0

2 14 15.5

1 15 15.3

0 16 16.4

Blocks/

game

0.0

KEY SEASON AVERAGES

Points Rebounds 14.3 4.3

Assists 2.0

#3 CARNEGIE, Dani 3-Pointers Free throws Total Rebounds GS MIN FG-FGA PCT 3FG-3FGA PCT FT-FTA PCT OFF DEF TOT AVG PF A TO BLK STL PTS AVG Opponent Date 11/04/2024 17:51 6-10 Winthrop .600 4-6 .667 1-1 1.000 2 .455 Georgia St. 11/08/2024 21:16 5-11 200 1-5 3-4 .750 0 2 West Ga. 11/14/2024 18:45 6-10 .600 3-6 .500 0-0 .000 2 1 Georgia 11/17/2024 30:00 7-18 .389 4-10 .400 2-2 1.000 3 5

31:07 6-16 .375

19:42 2-8 .250

FG Pct

0 138:41 32-73 .438

3FG FT Pct

Pct

41.0 85.7

CAREER & SEASON HIGHS

GEORGIA TECH

Points

Season: 20 vs. Georgia (11/17/24) Career: 20 vs. Georgia (11/17/24) **Field Goals**

Season: 7 vs. Georgia (11/17/24) Career: 7 vs. Georgia (11/17/24)

Field Goals Attempted

Season: 18 vs. Georgia (11/17/24) Career: 18 vs. Georgia (11/17/24) **3- Point Field Goals**

Season: 4, 3x, last vs. SDSU (11/23/24) Career: 4, 3x, last vs. SDSU (11/23/24)

3- Point Field Goals Attempted

Season: 10 vs. Georgia (11/17/24) Career:10 vs. Georgia (11/17/24) **Free Throws**

Season: 3 vs. Georgia State (11/8/24) Career: 3 vs. Georgia State (11/8/24)

Free Throws Attempted

Season: 4 vs. Georgia State (11/8/24) Career: 4 vs. Georgia State (11/8/24)

Rebounds

Season: 8, 2x, last vs. SDSU (11/23/24) Career: 8, 2x, last vs. SDSU (11/23/24)

Assists

Season: 3, 3x, last vs. Georgia (11/17/24) Career: 3, 3x, last vs. Georgia (11/17/24)

Steals

Season: 2, 2x, last vs. Georgia State (11/8/24) Career: 2, 2x, last vs. Georgia State (11/8/24) Blocks

Season:

Career:

Turnovers

Season: 3, 3x, last vs. Oregon (11/25/24) Career: 3, 3x, last vs. Oregon (11/25/24)

Minutes

Season: 31 vs. South Dakota State (11/23/24) Career: 31 vs. South Dakota State (11/23/24)

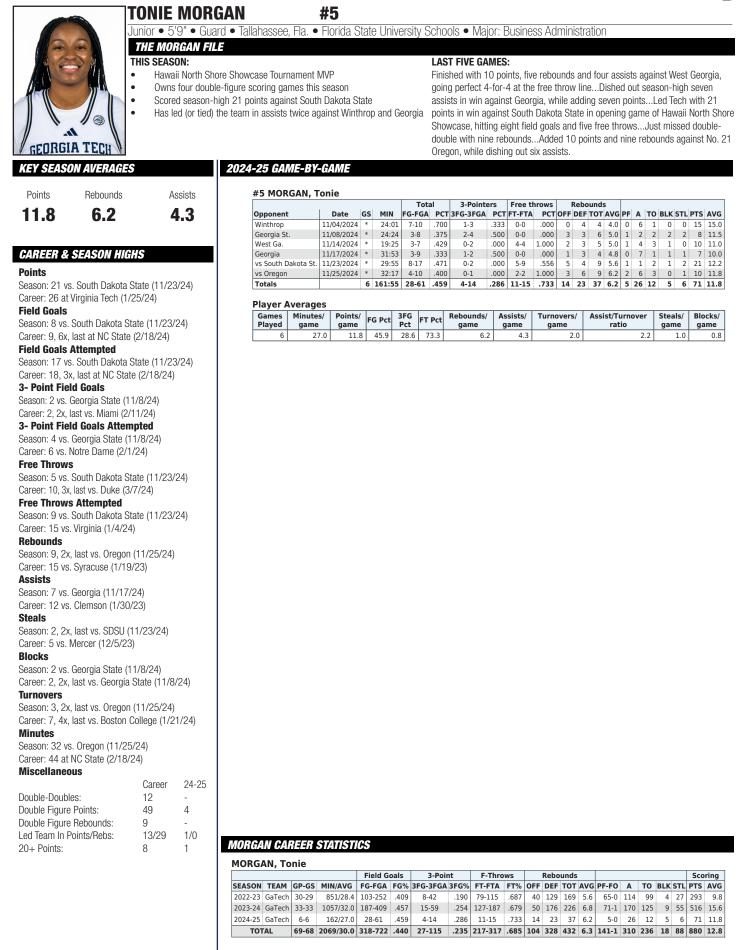
Miscellaneous

misoonanooas		
	Career	24-25
Double-Doubles:	-	-
Double Figure Points:	5	5
Double Figure Rebounds:	-	-
Led Team In Points/Rebs:	3/0	3/0
20+ Points:	1	1

CARNEGIE CAREER STATISTICS

CARNEO	GIE, Da	ini																		
				Field G	ioals	3-Point		F-Throws		Rebounds					Scoring					
SEASON	TEAM	GP-GS	MIN/AVG	FG-FGA	FG%	3FG-3FGA	3FG%	FT-FTA	FT%	OFF	DEF	тот	AVG	PF-FO	Α	то	BLK	STL	PTS	AVG
2024-25	GaTech	6-0	139/23.1	32-73	.438	16-39	.410	6-7	.857	9	17	26	4.3	3-0	12	11	0	6	86	14.3
тот	AL	6-0	139/23.1	32-73	.438	16-39	.410	6-7	.857	9	17	26	4.3	3-0	12	11	0	6	86	14.3





KAYLA BLACKSEAR

#13

Senior • 6'1" • Forward • Orlando, Fla. • Alabama/Lake Highland Prep • Major: Business Administration

THE BLACKSHEAR FILE THIS SEASON:

- Owns one double-figure scoring outing versus West Georgia
- Recorded double-figure rebounding game against No. 21 Oregon
- Led Tech in rebounding once against West Georgia
- Tallied a season-high three steals against Georgia State

LAST FIVE GAMES: Nearly missed a double-double against West Georgia with 13 points and nine rebounds, while tallying three blocks, a steal and an assist...Chipped in eight points in win against Georgia, hitting four field goals, while recording three rebounds and two steals...Contributed four points and four rebounds against South Dakota State in opening game of Hawaii North Shore Showcase...Pulled down season-high 10 rebounds against No. 21 Oregon and added seven points.

KEY SEASON AVERAGES

CAREER & SEASON HIGHS

Season: 13 vs. West Georgia (11/14/24) Career: 24 vs. Coastal Carolina (11/6/23)

Season: 5 vs. West Georgia (11/14/24) Career: 10 at Florida State (12/29/23)

Season: 7, 2x, last vs. Oregon (11/25/24) Career: 18 at Florida State (12/29/23)

Field Goals Attempted

RGIA TEC

Points Rebounds Steals 6.8 6.0

1.0

2024-25 GAME-BY-GAME #12 DI ACKCUEAD Kaula

				Tota	al	3-Point	ers	Free th	rows	F	Rebo	unds								
Opponent	Date	GS	MIN	FG-FGA	РСТ	3FG-3FGA	РСТ	FT-FTA	РСТ	OFF	DEF	тот	AVG	PF	Α.	то і	BLK	STL	PTS	AVG
Winthrop	11/04/2024		24:32	4-5	.800	0-0	.000	0-0	.000	3	4	7	7.0	2	0	2	1	0	8	8.0
Georgia St.	11/08/2024		13:46	0-4	.000	0-0	.000	1-2	.500	2	1	3	5.0	2	1	3	0	3	1	4.5
West Ga.	11/14/2024		21:17	5-7	.714	0-0	.000	3-6	.500	5	4	9	6.3	3	1	2	3	1	13	7.3
Georgia	11/17/2024		21:52	4-6	.667	0-1	.000	0-0	.000	2	1	3	5.5	1	0	0	0	2	8	7.5
vs South Dakota St.	11/23/2024		15:27	2-5	.400	0-0	.000	0-0	.000	3	1	4	5.2	3	0	1	0	0	4	6.8
vs Oregon	11/25/2024		17:11	2-7	.286	0-0	.000	3-4	.750	6	4	10	6.0	2	0	1	0	0	7	6.8
Totals		0	114:04	17-34	.500	0-1	.000	7-12	.583	21	15	36	6.0	13	2	9	4	6	41	6.8

Player Averages

Games Played	Minutes/ game	Points/ game	FG Pct	3FG Pct	FT Pct	Rebounds/ game	Assists/ game	Turnovers/ game	Assist/Turnover ratio	Steals/ game	Blocks/ game
6	19.0	6.8	50.0	0.0	58.3	6.0	0.3	1.5	0.2	1.0	0.7

3- Point Field Goals Season:

Points

Field Goals

Career: 1, 2x, last at Duke (1/14/24)

3- Point Field Goals Attempted

Season: 1 vs. Georgia (11/17/24) Career: 2, 2x, last at NC State (2/18/24) **Free Throws**

Season: 3, 2x, last vs. Oregon (11/25/24) Career: 6, 4x, last vs. New Mexico (11/24/23)

Free Throws Attempted

Season: 6 vs. West Georgia (11/14/24) Career: 8 at Wake Forest (1/8/23)

Rebounds

Season: 10 vs. Oregon (11/25/24) Career: 13 at Wake Forest (1/8/23)

Assists

Season: 1, 2x, last vs. West Georgia (11/14/24) Career: 4, 4x, last vs. Duke (3/7/24)

Steals

Season: 3 vs. Georgia State (11/8/24) Career: 5 vs. Clemson (1/30/23)

Blocks

Season: 3 vs. West Georgia (11/14/24) Career: 3 vs. West Georgia (11/14/24) Turnovers

Season: 3 vs. Georgia State (11/8/24) Career: 4, 2x, last at Syracuse (2/8/24)

Minutes

Season: 24 vs. Winthrop (11/4/24) Career: 43 vs. Pitt (2/12/23)

Miscellaneous

	Career	24-25
Double-Doubles:	4	-
Double Figure Points:	27	1
Double Figure Rebounds:	9	-
Led Team In Points/Rebs:	11/21	0/1
20+ Points:	3	-

BLACKSHEAR CAREER STATISTICS

				Field G	oals	3-Poir	nt	F-Thro	ws		Rebo	unds							Sco	ring
SEASON	TEAM	GP-GS	MIN/AVG	FG-FGA	FG%	3FG-3FGA	3FG%	FT-FTA	FT%	OFF	DEF	тот	AVG	PF-FO	Α	то	BLK	STL	PTS	AVG
2021-22	UA	3-0	31/10.2	4-6	.667	0-0	.000	7-8	.875	4	5	9	3.0	5-0	0	2	0	2	15	5.0
2022-23	GaTech	30-22	809/27.0	84-208	.404	0-5	.000	56-72	.778	97	96	193	6.4	57-0	33	40	8	26	224	7.5
2023-24	GaTech	32-32	1040/32.5	156-320	.488	2-10	.200	62-91	.681	91	112	203	6.3	64-1	48	53	13	26	376	11.8
2024-25	GaTech	6-0	114/19.0	17-34	.500	0-1	.000	7-12	.583	21	15	36	6.0	13-0	2	9	4	6	41	6.8
TOTAL FO	R GaTech	68-54	1964/28.9	257-562	.457	2-16	.125	125-175	.714	209	223	432	6.4	134-1	83	102	25	58	641	9.4
тот	AL	71-54	1994/28.1	261-568	.460	2-16	.125	132-183	.721	213	228	441	6.2	139-1	83	104	25	60	656	9.2



	ARIAD	NA TE	ERMIS				#20													
		e ● 6'6" MIS FILE	● Center ●	Zarago	za, Sp	ain • IES	S Joaqu	im Blu	ume Barc	celona	a ● Ma	ajor: E	Biomed	dical Ei	ngin	eering				
GEORGIA TECH	THIS SEAS Hawa Led tu Owns Score Secure	ON: iii North Sho eam in assis three doub ed career-hi red career-l	ore Showcase ists with six a ble-figure sco igh 13 points best 11 rebou gh 31 minute	gainst W pring gam against I unds aga	inthrop ies No. 21 inst Ge	Oregon orgia Stat	5		LAST F Logged persona three re scoring adding rebound	l 27 mi al-best ebound game three a ds in w	nutes of 11 reb ls in wi with 1 assists. vin agai	of playi oounds n agaii 0 point Adde nst So	in the nst Wes ts again d eight uth Dal	winRe t Georg ist Geor points, kota Sta	egiste giaF rgia, hittii ate in	ered six Record hitting ng two openir	c point ed sec pair of three- ng gan	s, four ond do three- pointer ne of Ha	assist uble-f oointe s, anc awaii	ts and figure ers, ar d seve North
KEY SEASON AVERAG	1 #S		2024-2	5 GAMI	=-BY-(GAME			Shore S	SUOMCa	aseLe	ea lecr	1 WITH I	3 point	s in v	win aga	unst N	0.210	regor	n.
Points Rebounds		Assists		0 TERM																
9.3 5.0		2.5		ponent			GS MIN		otal GA PCT 3F	3-Poin G-3FG/		Free t FT-FTA			ounds		AT	O BLK S		S AVG
		2.0	Wir Geo We	nthrop orgia St. st Ga.	1	11/04/2024 11/08/2024 11/14/2024	* 23:5 * 27:1 * 24:5	5 5-8 2 4-7 6 3-5	.625 .571 .600	1-2 0-1 0-0	.500 .000 .000	0-0 0-1 0-0	.000 .000 .000	1 2 5 6 0 3	3 11 3	3.0 3 7.0 2 5.7 1	6 1 4 0	1 0 4 1 0 1	1 11 1 8 0 6	1 11.0 8 9.5 6 8.3
<i>CAREER & SEASON HI</i> Points	GHS		vs		ota St. 1	L1/17/2024 L1/23/2024	* 31:0 * 24:5	9 3-4	.750	2-7 2-3	.286	0-0	.000	0 3 0 7	7	5.0 2 5.4 2	0 (0 1		8 8.6
Season: 13 vs. Oregon (11/2	25/24)			Oregon tals	1	1/25/2024	* 25:1 6 157:2			3-5 8-18	.600 .444	0-0 0-1	.000 .000	3 0 9 21		5.0 1 5.0 11	1 (15 !		0 13 3 56	3 9.3 6 9.3
Career: 13 vs. Oregon (11/2 Field Goals	25/24)		Pla	iyer Ave	erages	5														
Season: 5, 2x, last vs. Orego)		ayed	linutes/ game	game	FG Pct	3FG Pct	Pct g	oounds/ Jame	ga	ists/ me	Turnov gam	e	Assis	t/Turno ratio		Steals, game	g	ocks/ ame
Career: 5, 3x, last vs. Orego Field Goals Attempted	n (11/25/24)			6	26.	2 9.3	3 52.2	44.4	0.0	5.	0	2.5		0.8			3.0	0.	5	0.5
Season: 12 vs. Georgia (11/																				
Career: 12 vs. Georgia (11/ ⁻ 3- Point Field Goals	17/24)																			
Season: 3 vs. Oregon (11/2	,																			
Career: 3, 2x, last vs. Orego 3- Point Field Goals Atte	. ,																			
Season: 7 vs. Georgia (11/1	'																			
Career: 7 vs. Georgia (11/17 Free Throws	7/24)																			
Season: Career: 2 vs. Mercer (12/5/:	201																			
Free Throws Attempted	,																			
Season: 1 vs. Georgia State Career: 2, 2x, last vs. Merce Rebounds	` '																			
Season: 11 vs. Georgia Stat Career: 11 vs. Georgia State Assists	` '																			
Season: 6 vs. Winthrop (11/ Career: 6 vs. Winthrop (11/2	'																			
Steals Season: 1, 3x, last vs. SDSL	(11/02/07)																			
Career: 1, 6x, last vs. SDSU	. ,																			
Blocks Season: 1, 3x, last vs. SDSL	(11/23/24)																			
Career: 2 vs. North Carolina	. ,																			
Turnovers Season: 4 vs. Georgia State	(11/8/24)																			
Career: 4 vs. Georgia State Minutes	(11/8/24)																			
Season: 31 vs. Georgia (11/ Career: 31 vs. Georgia (11/																				
Miscellaneous	Career	24-25																		
Double-Doubles:	-	-	TERMIS	CARE	рет	лтете	<u>د</u>													
Double Figure Points: Double Figure Rebounds:	5 1	3 1																		
Led Team In Points/Rebs:	1/0	1/0		5, Ariad			Field G		3-Point		F-Thr			ounds						oring
20+ Points:	-	-		TEAM GaTech		MIN/AVG 262/10.5	FG-FGA 26-55	FG% 3 .473	FG-3FGA 3 10-25	3FG% F	T-FTA 3-4	FT%	0FF DE	F TOT A		25-0		<u> </u>	_	S AV
				GaTech		157/26.2		.522	8-18	.444	0-1	.000	-	L 30		11-0		1	3 5	6 9.3
				TAL	21.0	419/13.5	E0 101	405	18-43	.419	3-5	600	17 51		2 2	26 0 1		6	c 1	1 2 2

G

#22



Junior • 5'9" • Guard • Gijón, Spain • IES Joaquim Blume • Major: Neuroscience



KEY SEASON AVERAGES

CAREER & SEASON HIGHS

Season: 5 vs. Winthrop (11/4/24)

Field Goals Attempted Season: 10 vs. Oregon (11/25/24) Career: 14 vs. New Mexico (11/24/23)

Rebounds

2.2

Season: 11, 2x, last vs. Oregon (11/25/24) Career: 16, 2x, last at Rice (11/16/23)

Career: 6, 3x, last vs. Florida State (1/28/24)

Steals

1.3

Points

5.8

Points

Field Goals

THIS SEASON:
Owns two double-figure scoring outings thus far
Registered season-high four steals in opener against Winthrop

LAST FIVE GAMES:

Finished in double-figures in season-opener against Winthrop with 11 points, shooting 5-for-7 from the field, while dishing out two assists and two blocks... Secured four rebounds, two assists and a steal in win against Georgia State... Finished with five points, three assists and two blocks in win against West Georgia...Hit a three-pointer against South Dakota State in opening game of Hawaii North Shore Showcase...Tallied 11 points against No. 21 Oregon, while leading Tech with career-high seven assists.

2024-25 GAME-BY-GAME

#22 NOGUERO, Ines

				Tota	al	3-Point	ers	Free th	nrows	I	Rebo	und	5							
Opponent	Date	GS	MIN	FG-FGA	PCT	3FG-3FGA	PCT	FT-FTA	PCT	OFF	DEF	тот	AVG	PF	Α	то	BLK	STL	PTS	AVG
Winthrop	11/04/2024	*	15:40	5-7	.714	0-0	.000	1-2	.500	1	1	2	2.0	2	2	2	2	4	11	11.0
Georgia St.	11/08/2024	*	14:14	1-5	.200	1-5	.200	0-0	.000	0	4	4	3.0	1	2	2	0	1	3	7.0
West Ga.	11/14/2024	*	15:42	2-4	.500	1-3	.333	0-0	.000	2	0	2	2.7	3	3	1	2	0	5	6.3
Georgia	11/17/2024	*	08:34	1-3	.333	0-2	.000	0-0	.000	0	1	1	2.3	0	1	0	0	0	2	5.3
vs South Dakota St.	11/23/2024	*	11:35	1-2	.500	1-2	.500	0-0	.000	0	0	0	1.8	1	0	0	0	0	3	4.8
vs Oregon	11/25/2024	*	26:28	4-10	.400	1-4	.250	2-2	1.000	0	4	4	2.2	3	7	1	0	3	11	5.8
Totals		6	92:13	14-31	.452	4-16	.250	3-4	.750	3	10	13	2.2	10	15	6	4	8	35	5.8

Player Averages

Games Played	Minutes/ game	Points/ game	FG Pct	3FG Pct	FT Pct	Rebounds/ game	Assists/ game	Turnovers/ game	Assist/Turnover ratio	Steals/ game	Blocks/ game
6	15.4	5.8	45.2	25.0	75.0	2.2	2.5	1.0	2.5	1.3	0.7

3- Point Field Goals Season: 1, 4x, last vs. Oregon (11/25/24) Career: 4 vs. Florida State (1/1/23)

3- Point Field Goals Attempted Season: 5 vs. Georgia State (11/8/24) Career: 9, 2x, last vs. Notre Dame (2/1/24) **Free Throws**

Season: 2 vs. Oregon (11/25/24) Career: 6 at Rice (11/16/23)

Free Throws Attempted Season: 2, 2x, last vs. Oregon (11/25/24) Career:7 at Rice (11/16/23)

Rebounds

Season: 4, 2x, last vs. Oregon (11/25/24) Career: 12 vs. Mercer (12/5/23)

Assists

Season: 7 vs. Oregon (11/25/24) Career: 7 vs. Oregon (11/25/24) Steals

Season: 4 vs. Winthrop (11/4/24) Career: 5 at Rice (11/16/23)

Blocks

Season: 2, 2x, last vs. West Georgia (11/14/24) Career: 2, 2x, last vs. West Georgia (11/14/24) **Turnovers**

lurnovers

Season: 2, 2x, last vs. Georgia State (11/8/24) Career: 5 vs. Boston College (1/21/24)

Minutes

Season: 26 vs. Oregon (11/25/24) Career: 40 at NC State (2/18/24)

Miscellaneous

	Career	24-25
Double-Doubles:	2	-
Double Figure Points:	13	2
Double Figure Rebounds:	2	-
Led Team In Points/Rebs:	1/6	-
20+ Points:	-	-

NOGUERO CAREER STATISTICS

NOGUERO, Ines

				Field G	oals	3-Poir	nt	F-Thr	ows		Rebo	unds							Sco	ring
SEASON	TEAM	GP-GS	MIN/AVG	FG-FGA	FG%	3FG-3FGA	3FG%	FT-FTA	FT%	OFF	DEF	тот	AVG	PF-FO	Α	то	BLK	STL	PTS	AVG
2022-23	GaTech	19-6	209/11.0	26-79	.329	13-44	.295	3-4	.750	11	18	29	1.5	15-0	14	16	3	14	68	3.6
2023-24	GaTech	32-32	939/29.3	76-218	.349	30-122	.246	22-31	.710	15	144	159	5.0	78-1	70	59	4	40	204	6.4
2024-25	GaTech	6-6	92/15.4	14-31	.452	4-16	.250	3-4	.750	3	10	13	2.2	10-0	15	6	4	8	35	5.8
тот	'AL	57-44	1240/21.8	116-328	.354	47-182	.258	28-39	.718	29	172	201	3.5	103-1	99	81	11	62	307	5.4



RUSNE AUGUSTINAITE

#23

Sophomore • 6'0" • Guard • Siauliai, Lithuania • Montverde Academy (Fla.) • Major: Business Administration

THE AUGUSTINAITE FILE

Blocks

0.5

THIS SEASON:
Scored season-high seven points in win against Georgia State

LAST FIVE GAMES:

Came off the bench against Winthrop to add four points to the scoreboard, while recording an assist...Connected on three field goals, while adding four rebounds and a block in win against Georgia State.

2024-25 GAME-BY-GAME

#23 AUGUSTINAITE, Rusne

				Tota	al	3-Point	ers	Free th	rows	Rel	ound	s						
Opponent	Date	GS	MIN	FG-FGA	PCT	3FG-3FGA	PCT	FT-FTA	РСТ	OFF DE	F TOT	AVG	PF	ΑT	O BLK	STL	PTS	AVG
Winthrop	11/04/2024		12:45	2-10	.200	0-7	.000	0-0	.000	0	0 0	0.0	1	0	0 1	0	4	4.0
Georgia St.	11/08/2024		10:44	3-5	.600	1-3	.333	0-0	.000	0	4 4	2.0	2	0	2 1	0	7	5.5
West Ga.	11/14/2024		11:24	1-6	.167	0-4	.000	0-0	.000	0	1 1	1.7	3	1	0 0	0	2	4.3
vs South Dakota St.	11/23/2024		05:55	0-3	.000	0-1	.000	0-0	.000	0	0 0	1.3	0	0	0 0	0	0	3.3
Totals		0	40:48	6-24	.250	1-15	.067	0-0	.000	0	55	1.3	6	1	2 2	0	13	3.3

Player Averages

	Games Played	Minutes/ game	Points/ game	FG Pct	3FG Pct	FT Pct	Rebounds/ game	Assists/ game	Turnovers/ game	Assist/Turnover ratio	Steals/ game	Blocks/ game
[4	10.2	3.3	25.0	6.7	0.0	1.3	0.3	0.5	0.5	0.0	0.5

CAREER & SEASON HIGHS

INRGIA

KEY SEASON AVERAGES

Rebounds

1.3

Points

Points

3.3

Season: 7 vs. Georgia State (11/8/24) Career: 30 vs. Florida (11/29/23) **Field Goals**

Season: 3 vs. Georgia State (11/8/24) Career: 10 vs. Florida (11/29/23)

Field Goals Attempted Season: 10 vs. Winthrop (11/4/24)

Career: 20 vs. Florida (11/29/23) **3- Point Field Goals**

Season: 1 vs. Georgia State (11/8/24) Career: 6 vs. Florida (11/29/23)

3- Point Field Goals Attempted

Season: 7 vs. Winthrop (11/4/24) Career: 12 vs. Wake Forest (2/25/24) **Free Throws**

Season:

Career: 4, 2x, last vs. Louisville (2/22/24) Free Throws Attempted

Season:

Career: 5 vs. Florida (11/29/23) **Rebounds**

Rebounds

Season: 4 vs. Georgia State (11/8/24) Career: 7, 2x, last at Florida State (12/29/23)

Assists

Season: 1 vs. West Georgia (11/14/24) Career: 5 vs. Georgia State (12/10/23) **Steals**

Season:

Career: 2 vs. Boston College (1/21/24)

Blocks Season: 1, 2x, last vs. Georgia State (11/8/24)

Career: 2 vs. Mercer (12/5/23) Turnovers

Season: 2 vs. Georgia State (11/8/24) Career: 5 at Clemson (2/15/24)

Minutes

Season: 12 vs. Winthrop (11/4/24) Career: 37 vs. Florida (11/29/23)

Miscellaneous

	Career	24-25
Double-Doubles:	-	-
Double Figure Points:	19	-
Double Figure Rebounds:	-	-
Led Team In Points/Rebs:	2/3	-
20+ Points:	1	-

AUGUSTINAITE CAREER STATISTICS

AUGUSTINAITE, Rusne

				Field G	oals	3-Poir	nt	F-Thr	ows		Rebo	unds							Sco	oring
SEASON	TEAM	GP-GS	MIN/AVG	FG-FGA	FG%	3FG-3FGA	3FG%	FT-FTA	FT%	OFF	DEF	тот	AVG	PF-FO	Α	то	BLK	STL	PTS	AVG
2023-24	GaTech	33-17	902/27.3	128-343	.373	71-201	.353	30-40	.750	10	97	107	3.2	49-0	43	49	5	9	357	10.8
2024-25	GaTech	4-0	41/10.2	6-24	.250	1-15	.067	0-0	.000	0	5	5	1.3	6-0	1	2	2	0	13	3.3
тот	AL	37-17	943/25.5	134-367	.365	72-216	.333	30-40	.750	10	102	112	3.0	55-0	44	51	7	9	370	10.0

G

#25

Junior • 5'11" • Guard • Dallas, Ga. • Mount Paran Christian School • Major: Business Administration

THE DUNN FILE This season:

KARA DUNN

- Recorded first collegiate double-double against Georgia State with 11 points and career-high 13 rebounds
- Tallied three-straight games with double-figure scoring totals
- Posted first 20-point outing with team-high 25 points against Georgia
 - Has led team in rebounding four times
 - Owns two double-figure rebounding performances

LAST FIVE GAMES:

Pulled down career-high 13 rebounds in win against Georgia State and added 11 points for first collegaite double-double...Posted second consecutive double-figure scoring game with 12 points against West Georgia, while recording season-high four steals...Led Tech with 25 points and nine rebounds in win against Georgia, hitting 10 field goals, including four three-pointers..Chipped in seven points in win against South Dakota State in opening game of Hawaii North Shore Showcase...Pulled down team-high 12 rebounds against No. 21 Oregon.

KEY SEASON AVERAGES

CAREER & SEASON HIGHS

Season: 25 vs. Georgia (11/17/24) Career: 39 vs. Georgia State (12/10/23)

Season: 10 vs. Georgia (11/17/24)

Field Goals Attempted Season: 15 vs. Georgia (11/17/24) Career: 19 at Nebraska (12/2/23) **3 - Point Field Goals** Season: 4 vs. Georgia (11/17/24) Career: 7 at NC State (2/18/24) **3 - Point Field Goals Attempted** Season: 7 vs. Georgia (11/17/24) Career: 9 at NC State (2/18/24)

Career: 14 vs. Georgia State (12/10/23)

Points

Field Goals

10.8	7.8	1.2
Points	Rebounds	Steals

#25 DUNN, Kara

2024-25 GAME-BY-GAME

				Tett	.1	2 Delet		Euro Al		1	D - k -		-							
				Tota	al	3-Pointe	ers	Free t	nrows		Rebo	und	5							
Opponent	Date	GS	MIN	FG-FGA	PCT	3FG-3FGA	PCT	FT-FTA	PCT	OFF	DEF	тот	AVG	PF	Α	TO E	BLK S	STL	PTS	AVG
Winthrop	11/04/2024	*	15:12	0-4	.000	0-2	.000	2-2	1.000	2	6	8	8.0	3	1	3	0	1	2	2.0
Georgia St.	11/08/2024	*	33:37	4-11	.364	2-5	.400	1-2	.500	5	8	13	10.5	1	1	2	0	0	11	6.5
West Ga.	11/14/2024	*	24:26	5-8	.625	0-3	.000	2-2	1.000	0	4	4	8.3	2	0	1	0	4	12	8.3
Georgia	11/17/2024	*	37:31	10-15	.667	4-7	.571	1-1	1.000	6	3	9	8.5	2	2	1	0	1	25	12.5
vs South Dakota St.	11/23/2024	*	24:38	2-7	.286	0-4	.000	3-5	.600	1	0	1	7.0	3	0	2	0	0	7	11.4
vs Oregon	11/25/2024	*	29:38	3-10	.300	0-4	.000	2-4	.500	5	7	12	7.8	3	0	2	0	1	8	10.8
Totals		6	165:02	24-55	.436	6-25	.240	11-16	.688	19	28	47	7.8	14	4	11	0	7	65	10.8

Player Averages

Games Played	Minutes/ game	Points/ game	FG Pct	3FG Pct	FT Pct	Rebounds/ game	Assists/ game	Turnovers/ game	Assist/Turnover ratio	Steals/ game	Blocks/ game
6	27.5	10.8	43.6	24.0	68.8	7.8	0.7	1.8	0.4	1.2	0.0

Free Throws Attempted

Free Throws

Season: 5 vs. South Dakota State (11/23/24) Career: 11 vs. Pitt (3/6/24)

Season: 3 vs. South Dakota State (11/23/24) Career: 10 at Clemson (2/15/24)

Rebounds

Season: 13 vs. Georgia State (11/8/24) Career: 13 vs. Georgia State (11/8/24)

Assists

Season: 2 vs. Georgia (11/17/24) Career: 5 vs. USC Upstate (12/20/23)

Steals

Season: 4 vs. West Georgia (11/14/24) Career: 5 vs. Virginia (1/4/24)

Blocks

Season: Career: 2, 3x, last vs. Duke (3/7/24)

Turnovers

Season: 3 vs. Winthrop (11/4/24) Career: 5, 2x, last vs. Louisville (2/22/24)

Minutes

Season: 37 vs. Georgia (11/17/24) Career: 42 at NC State (2/18/24)

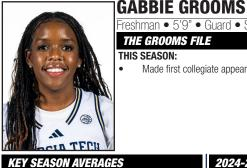
Miscellaneous

	Career	24-25
Double-Doubles:	1	1
Double Figure Points:	35	3
Double Figure Rebounds:	2	2
Led Team In Points/Rebs:	18/7	1/4
20+ Points:	11	1

DUNN CAREER STATISTICS

DUNN,	Kara																			
				Field G	oals	3-Poi	nt	F-Thro	ws		Rebo	unds							Sco	oring
SEASON	TEAM	GP-GS	MIN/AVG	FG-FGA	FG%	3FG-3FGA	3FG%	FT-FTA	FT%	OFF	DEF	тот	AVG	PF-FO	Α	то	BLK	STL	PTS	AVG
2022-23	GaTech	28-14	606/21.7	82-191	.429	14-56	.250	36-49	.735	53	40	93	3.3	53-0	39	40	8	22	214	7.6
2023-24	GaTech	30-26	948/31.6	165-370	.446	39-131	.298	97-124	.782	59	80	139	4.6	70-0	42	64	13	26	466	15.5
2024-25	GaTech	6-6	165/27.5	24-55	.436	6-25	.240	11-16	.688	19	28	47	7.8	14-0	4	11	0	7	65	10.8
тот	AL	64-46	1719/26.9	271-616	.440	59-212	.278	144-189	.762	131	148	279	4.4	137-0	85	115	21	55	745	11.6





Points

1.3

Points

Field Goals

#27 Freshman • 5'9" • Guard • Sharpsburg, Ga. • Trinity Chrisitan School • Major: Literature, Media and Communications

THE GROOMS FILE THIS SEASON:

Assists

0.3

LAST FIVE GAMES:

Made first collegiate appearance against Winthrop, coming off the bench Made collegiate debut against Winthrop, coming off the bench to play nine minutes and tallied five points off two field goals, including a three-pointer.

2024-25 GAME-BY-GAME

#27 GROOMS, Gabbie

				Tot	al	3-Point	ers	Free th	rows	F	Rebo	und	5							
Opponent	Date	GS	MIN	FG-FGA	PCT	3FG-3FGA	PCT	FT-FTA	РСТ	OFF	DEF	тот	AVG	PF	Α 1	го в	3LK	STL F	TS	AVG
Winthrop	11/04/2024		09:29	2-2	1.000	1-1	1.000	0-0	.000	0	2	2	2.0	1	1	0	0	0	5	5.0
Georgia St.	11/08/2024		03:05	0-1	.000	0-1	.000	0-0	.000	0	0	0	1.0	1	0	0	0	0	0	2.5
West Ga.	11/14/2024		07:37	0-4	.000	0-1	.000	0-0	.000	0	0	0	0.7	0	0	0	0	0	0	1.7
vs South Dakota St.	11/23/2024		00:45	0-0	.000	0-0	.000	0-0	.000	0	0	0	0.5	0	0	0	0	0	0	1.3
Totals		0	20:56	2-7	.286	1-3	.333	0-0	.000	0	2	2	0.5	2	1	0	0	0	5	1.3

Player Averages

Games Played	Minutes/ game	Points/ game	FG Pct	3FG Pct	FT Pct	Rebounds/ game	Assists/ game	Turnovers/ game	Assist/Turnover ratio	Steals/ game	Blocks/ game
4	5.2	1.3	28.6	33.3	0.0	0.5	0.3	0.0	1.0	0.0	0.0

3- Point Field Goals Season: 1 vs. Winthrop (11/4/24) Career: 1 vs. Winthrop (11/4/24)

Season: 4 vs. West Georgia (11/14/24) Career: 4 vs. West Georgia (11/14/24)

3- Point Field Goals Attempted Season: 1, 3x, last vs. West Georgia (11/14/24) Career: 1, 3x, last vs. West Georgia (11/14/24) **Free Throws**

Rebounds

0.5

CAREER & SEASON HIGHS

Season: 5 vs. Winthrop (11/4/24) Career: 5 vs. Winthrop (11/4/24)

Season: 2 vs. Winthrop (11/4/24) Career: 2 vs. Winthrop (11/4/24) **Field Goals Attempted**

Season:

Career:

Free Throws Attempted

Season:

Career: Rebounds

Season: 2 vs. Winthrop (11/4/24) Career: 2 vs. Winthrop (11/4/24)

Assists

Season: 1 vs. Winthrop (11/4/24) Career: 1 vs. Winthrop (11/4/24)

Steals

Season: Career:

Blocks

Season: Career:

Turnovers

Season: Career:

Minutes

Season: 9 vs. Winthrop (11/4/24) Career: 9 vs. Winthrop (11/4/24)

Miscellaneous

	Career	24-25
Double-Doubles:	-	-
Double Figure Points:	-	-
Double Figure Rebounds:	-	-
Led Team In Points/Rebs:	-	-
20+ Points:	-	-

GROOMS CAREER STATISTICS

GROOMS, Gabbie

				Field G	ioals	3-Poir	nt	F-Thr	ows	R	ebou	unds							Sco	ring
SEASON	TEAM	GP-GS	MIN/AVG	FG-FGA	FG%	3FG-3FGA	3FG%	FT-FTA	FT%	OFF [DEF	гот	AVG	PF-FO	Α	то	BLK	STL	PTS	AVG
2024-25	GaTech	4-0	21/5.2	2-7	.286	1-3	.333	0-0	.000	0	2	2	0.5	2-0	1	0	0	0	5	1.3
тот	AL	4-0	21/5.2	2-7	.286	1-3	.333	0-0	.000	0	2	2	0.5	2-0	1	0	0	0	5	1.3

G

#32

D'ASIA THOMAS-HARRIS

Sophomore • 6'2" • Guard/Forward • Katy, Texas • Houston Christian • Major: Business Administration

R	
	1
GEORGIA	

THE THOMAS-HARRIS FILE THIS SEASON:

LAST FIVE GAMES:

GEORGIA			
	ON AVERAGE	S	
Points	Rebounds		Steals
0.0	0.0		0.0
CAREER &	SEASON HIC	GHS	
Points			
Season:	x, last vs. Georg	ia Stata (1	2/10/23)
Field Goals		na otato (1	2/10/20/
Season: Career: 6 vs	Georgia State (1	12/10/23)	
Field Goals		12/10/20/	
Season: Career: 9 vs	Georgia State (1	12/10/23)	
3- Point Fie		12/10/20)	
Season:			
Career: 3- Point Fie	ld Goals Atter	mpted	
Season:	Furmon (11/11)	(00)	
Free Throws	Furman (11/11) s	(23)	
Season:);ee (11 (10 (00)		
	Rice (11/16/23) s Attempted		
Season:		0	
Career: 8, 2x, Rebounds	, last vs. Kennes	aw State (11/19/23)
Season:			
Career: 13 at Assists	Rice (11/16/23)		
Season:			
Career: 3 vs. Steals	Furman (11/11)	/23)	
Season:			
Career: 2 vs. Blocks	Kennesaw State	e (11/19/23	3)
Season:			
	Kennesaw State	e (11/19/23	3)
Turnovers Season:			
	last vs. USC Up	ostate (12/2	20/23)
Minutes Season:			
Career: 22 at	Rice (11/16/23)		
Miscellaneo	ous	Caraar	04.05
Double-Doubl	les:	Career 1	24-25 -
Double Figure	e Points:	3	-
Double Figure Led Team In F		1 0/1	-
20+ Points:		-	-



TIANNA THOMPSON

#35

Freshman • 5'10" • Guard • Mableton, Ga. • The Galloway School • Major: Business Administration

THE THOMPSON FILE

THIS SEASON:
Came off the bench for first collegiate outing against Winthrop
Hit first three-pointer against West Georgia

LAST FIVE GAMES:

Made her collegiate debut against Winthrop and tallied four points on a field goal and two free throws, while dishing out an assist...Hit first collegiate three-pointer against West Georgia to finish with three points.

KEY SEASON AVERAGES

CAREER & SEASON HIGHS

Season: 4 vs. Winthrop (11/4/24) Career: 4 vs. Winthrop (11/4/24)

Field Goals Attempted

0.5

Season: 1, 2x, last vs. West Georgia (11/14/24) Career: 1, 2x, last vs. West Georgia (11/14/24)

Season: 4, 3x, last vs. West Georgia (11/14/24) Career: 4, 3x, last vs. West Georgia (11/14/24)

Points Rebounds

FORGIA TE

1.8

Points

Field Goals

Assists

#35 THOMPSON, Tianna

				Tota	al	3-Point	ers	Free t	hrows		Rebo	und	5							
Opponent	Date	GS	MIN	FG-FGA	РСТ	3FG-3FGA	РСТ	FT-FTA	РСТ	OFF	DEF	тот	AVG	PF	Α.	то в	BLK	STL P	TS /	AVG
Winthrop	11/04/2024		13:11	1-4	.250	0-2	.000	2-2	1.000	1	0	1	1.0	1	2	1	0	0	4	4.0
Georgia St.	11/08/2024		08:01	0-4	.000	0-1	.000	0-0	.000	0	0	0	0.5	3	1	1	0	0	0	2.0
West Ga.	11/14/2024		11:09	1-4	.250	1-3	.333	0-0	.000	0	1	1	0.7	2	1	0	0	0	3	2.3
vs South Dakota St.	11/23/2024		00:45	0-0	.000	0-0	.000	0-0	.000	0	0	0	0.5	0	0	0	0	0	0	1.8
Totals		0	33:06	2-12	.167	1-6	.167	2-2	1.000	1	1	2	0.5	6	4	2	0	0	7	1.8

Player Averages

2024-25 GAME-BY-GAME

Games Played	Minutes/ game	Points/ game	FG Pct	3FG Pct	FT Pct	Rebounds/ game	Assists/ game	Turnovers/ game	Assist/Turnover ratio	Steals/ game	Blocks/ game
4	8.3	1.8	16.7	16.7	100.0	0.5	1.0	0.5	2.0	0.0	0.0

3- Point Field Goals Season: 1 vs. West Georgia (11/14/24) Career: 1 vs. West Georgia (11/14/24)

3- Point Field Goals Attempted Season: 3 vs. West Georgia (11/14/24) Career: 3 vs. West Georgia (11/14/24) **Free Throws**

Season: 2 vs. Winthrop (11/4/24) Career: 2 vs. Winthrop (11/4/24)

Free Throws Attempted

Season: 2 vs. Winthrop (11/4/24) Career: 2 vs. Winthrop (11/4/24)

Rebounds

Season: 1, 2x, last vs. West Georgia (11/14/24) Career: 1, 2x, last vs. West Georgia (11/14/24) Assists

ASSISTS

Season: 2 vs. Winthrop (11/4/24) Career: 2 vs. Winthrop (11/4/24)

Steals

Season: Career:

Blocks

Season: Career:

Turnovers

Iurnovers

Season: 1, 2x, last vs. Georgia State (11/8/24) Career: 1, 2x, last vs. Georgia State (11/8/24) **Minutes** Season: 13 vs. Winthrop (11/4/24)

Career: 13 vs. Winthrop (11/4/24)

Miscellaneous

	Career	24-25
Double-Doubles:	-	-
Double Figure Points:	-	-
Double Figure Rebounds:	-	-
Led Team In Points/Rebs:	-	-
20+ Points:	-	-

THOMPSON CAREER STATISTICS

THOMPSON, Tianna

			Field Goals		3-Point		F-Throws		Rebounds								Scoring			
SEASON TE	M	GP-GS	MIN/AVG	FG-FGA	FG%	3FG-3FGA	3FG%	FT-FTA	FT%	OFF	DEF	тот	AVG	PF-FO	Α	то	BLK	STL	PTS	AVG
2024-25 GaT	ech	4-0	33/8.3	2-12	.167	1-6	.167	2-2	1.000	1	1	2	0.5	6-0	4	2	0	0	7	1.8
TOTAL		4-0	33/8.3	2-12	.167	1-6	.167	2-2	1.000	1	1	2	0.5	6-0	4	2	0	0	7	1.8

TV/RADIO ROSTER



#1 Zoe Smith G/F • 6-1 • Grad. Brunswick, Ga. (Georgia/Glynn Academy)



#4 Chit-Chat Wright G • 5-4 • Fr. Atlanta, Ga. (Wesleyan School)



#5 Dani Carnegie G • 5-9 • Fr. Mount Vernon, N.Y. (Grayson (Ga.))



#5 Tonie Morgan G • 5-9 • Jr. Tallahassee, Fla. (Florida State University Schools)



#13 Kayla Blackshear F • 6-1 • Sr. Orlando, Fla. (Alabama/Lake Highland Prep)



#20 Ariadna Termis (*are-e-AH-na*) C • 6-6 • So. Zaragova, Spain (IES Joaquim Blume)



#22 Inés Noguero (*e-nez no-RAY-doh*) G • 5-11 • Jr. Gijón, Spain (Joaquim Blume)



#23 Rusne Augustinaite (*e-LEE-uh*) G • 6-0 • So. Siauliai, Lithuania (Montverde Aca. (Fla.))



#25 Kara Dunn G • 5-11 • So. Dallas, Ga. (Mount Paran Christian School)



#27 Gabbie Grooms G • 5-9 • Fr. Sharpsburg, Ga. (Trinity Christian School)



#32 D'Asia Thomas-Harris FG/ • 6-2 • So. Katy, Texas (Houston Christian)



#35 Tianna Thompson G • 5-10 • Fr. Mableton, Ga. (The Galloway School)



Nell Fortner Head Coach 6th Season



Blanche Alverson Associate Head Coach 6th Season



LaSondra Barrett Assistant Coach 3rd Season



Michael Scruggs Assistant Coach 2nd Season



Caleb Currier Assistant Coach/Director of Recruiting Operations 3rd Season



Greg Callan Assistant Coach/Director of Scouting and Video Operations 3rd Season