

GEORGIA TECH BASKETBALL 2024-25

ACC Champions 1985, 1990, 1993, 2021 · Final Four 1990, 2004 · 17 NCAA Tournament appearances

2024-25 Schedule/Results

Date	Opponent	TV	Time
N6	WEST GEORGIA	ACCNX	W, 85-62
N10	NORTH FLORIDA	ACCNX	L, 93-105
N12	TEXAS SOUTHERN	ACCNX	W, 81-62
N15	GEORGIA	ACCNX	L, 69-77
N23	CINCINNATI (17/17)	ACCNX	2 p.m.
N27	CHARLESTON SOUTHER	N ACCNX	7:30 p.m.
N30	CENTRAL ARKANSAS	ACCNX	1 p.m.
D3	at Oklahoma*	ESPNU	9 p.m.
D7	at North Carolina (10/10)	ACC Network	2 p.m.
D15	vs. Northwestern+	tba	3:30 p.m.
D18	UMBC	ACCNX	7:30 p.m.
D21	DUKE (6/6)	ACC Network	12 p.m.
D28	ALABAMA A&M	ACC Network	12 p.m.
D31	NOTRE DAME	ACC Network	2:30 p.m.
J4	BOSTON COLLEGE	ESPNU	12 p.m.
J7	at Syracuse	ACC Network	7 p.m.
J11	at SMU	ESPN2/U	4 p.m.
J14	CLEMSON (rv)	ACC Network	9 p.m.
J18	at Florida State	ESPNU	tba
J22	VIRGINIA TECH	ESPN2/U	7 p.m.
J28	at Notre Dame	ACC Network	9 p.m.
F1	LOUISVILLE	The CW	3:45 p.m.
F4	at Clemson (rv)	ACC Network	9 p.m.
F8	at Virginia	The CW	5:30 p.m.
F12	STANFORD	ACC Network	7 p.m.
F15	CALIFORNIA	ACC Network	4 p.m.
F22	at Boston College	ACC Network	2 p.m.
F25	at Pittsburgh	ACC Network	7 p.m.
M1	NC STATE	ACC Network	3 p.m.
M4	MIAMI (rv)	ACC Network	7 p.m.
M8	at Wake Forest (rv)	The CW	12 p.m.
M11-1	5 ACC Tournament%		
1050110	0.01 11 1111111111111111111111111111111		110 1 01100

MTT-T5 ACC TOUTHAMMENT/6
*SEC/ACC Challenge; +MKE Tip-Off (Fiserve Forum, Milwaukee, Wis.); %ACC
Tournament (Charlotte, N.C.)

All times Eastern; home games in ALL CAPS

RADIO: Georgia Tech Sports Network by Legends Sports

Announcers	Andy Demetra, Randy Waters
Producer/Engineer	Isiah Stewart
Network station in At	anta 680 AM / 93.7 FM
Satellite Radio	SiriusXM ch. 388 (app 978)
Online	GT Gameday App, Ramblinwreck.com
Tuneln	buzz.gt/LiveTuneIn

Live Stream ACC Network Extra Announcers Wiley Ballard, Nick Klos

Communications

GTMBB contact	Mike Stamus
Phone	404-218-9723 (cell)
E-mail	mstamus@athletics.gatech.edu

Social Media: #StingEm

Official Twitter	@GTMBB
Facebook	gtmensbasketball
Instagram	gtmensbasketball

GEORGIA TECH (2-2, 0-0 ACC) vs. *17 CINCINNATI (4-0, 0-0 Big 12)

Game 5 • November 23, 2024 • McCamish Pavilion • Atlanta, Ga.

Jackets Host 1st Ranked Team for 2024-25

Georgia Tech continues its season-opening homestand Saturday afternoon, taking on its first nationally-ranked team of the season in No. 17 Cincinnati at 2 p.m. at McCamish Pavilion in Atlanta.

Tech, looking to improve upon a 14-18 mark in Damon Stoudamire's first season as head coach on The Flats, comes into the contest with a 2-2 record, having defeated West Georgia (85-62) and Texas Southern (81-62), while taking a 105-93 loss to North Florida and a 77-69 defeat to Georgia. The Yellow Jackets have not played since the loss to the Bulldogs last Friday.

The Bearcats (4-0), an NIT team last season, are making their first road trip of the season following a 76-60 win over Northern Kentucky on Tuesday night. Cincinnati also has defeated Arkansas-Pine Bluff (109-54), Morehead State (83-56) and Nichols State (86-49), winning their four games by an average of 33.8 points while scoring 88.5 points per game.

Saturday's game will be streamed live on ACC Network Extra, available on the ESPN app. Radio coverage is on the Georgia Tech Sports Network by Legends Sports and flagship station 680 the Fan (680 AM/93.7 FM). The Tech broadcast is also available on SiriusXM channel 388 and the SiriusXM app.

The Tip-Off

 Tech and Cincinnati are meeting for the 13th time in series history, but for just the third time in Atlanta and the first time since 1979, when both programs were members of the

DOCTED AT A CLANCE

EVENT INFORMATION	N
-------------------	---

Site		McCamish Pavilion, Atlanta, Ga.
Series vs. Cinci	nnati	Tech trails, 3-9
At McCamish F	avilion	Tech leads, 2-0
Last meeting	11/22/202	23 - UC def. Tech, 89-54, in Cinci
Trend	Cinci	nnati has won the last 4 meetings

GEORGIA TECH YELLOW JACKETS

Rankings (AP/coaches/k	(enPom/NET) nr l nr l 104 l nr
Record breakdown	2-2 home 0-0 road 0-0 neutral
Head coach	Damon Stoudamire (Arizona, 1995)
Career record/at GT	87-97 (7th yr) 16-20 (2nd yr)
Stoudamire vs. Cincinnat	i 0-1

CINCINNATI BEARCATS

Rankings (AP/coaches	(KenPom/NET) 17 nr 10 nr
Record breakdown	4-0 home 0-0 road 0-0 neutral
Head coach	Wes Miller (North Carolina, 2007)
Career record/at UC	252-178 (14th yr) 67-43 (4th yr)
Miller vs Georgia Tech	1-0

NUSTEN AT-A-ULANUE (#Indicates last-game starter)						
4	Naithan George#	G	6-3	185	So	Toronto Ontario

4	Naithan George#	G	6-3	185	So	Toronto,	Ontario.	8.5 ppg5.8 a	pg
	> 23-to-9 assist/turnover ratio	(2.6	-to-1) throu	gh 4 ga	ames, 9-o	of-11 FT			

> Transfer from Sacramento St., also played at N.C. A&T; 23 starts in 2023-24, double-figure pts 21 times

Kowacie Reeves, Jr.# G.......6-7205......Sr....... Macon, Ga...............12.3 ppg.....3.0 rpg

> Started all 36 games as a Yellow Jacket, double figures in 16 games (3 this season)



Tech Team St	atistic	s	
Category	2024-25	ACC	NCAA
Scoring offense	82.0	11	116
Scoring defense	76.5	17	276
Scoring margin	+5.5	15	205
Field goal pct.	.429	16	256
Effective FG pct.	.498	16	246
Field goal pct. def.	.424	13	186
3-pt FG pct.	.322	12	219
3-pt FG per game	9.3	9	75
3-pt FG att. per game	28.8	3	52
3-pt FG pct. def.	.308	8	47
3-pt FG allowed	6.0	-	-
Free throw pct.	.718	11	153
FT made per game	15.3	14	149
FT attempts per game	21.3	12	146
Rebounds per game	45.3	5	45
Rebound margin	+5.8	11	121
O-Reb per game	12.5	9	110
D-Reb per game	30.0	6	43
Assists per game	16.8	6	82
Assist/TO ratio	1.37	10	107
Turnover margin	-2.0	18	280
Turnovers per game	12.3	14	175
Turnovers forced per game	10.3	17	312
Blocks per game	4.0	11	122
Steals per game	4.3	17	339
Fouls per game	20.8	18	304
Bench points per game	23.3	9	204
Fast break points per game	9.8	11	226
Rankings through games of Novem	ber 19		

Games Started/Finished

Player	2024-25	Conf.	Career	*Finished
Naithan George	4	21	31	3
Javian McCollum	4	17	60	3
Jaeden Mustaf	-	-	-	-
Ryan Mutombo	-	1	1	-
Baye Ndongo	4	21	32	2
Emmer Nichols	-	-	-	-
Luke O'Brien	2	12	31	-
Doryan Onwuchek	wa 2	-	2	1
Duncan Powell	-	10	27	2
Kowacie Reeves, J	r. 4	21	52	2
Marcos San Migue	-	-	-	-
Ibrahim Souare	-	-	-	2
Darrion Sutton	-	-	-	1
Lance Terry	-	-	58	4
Dyllan Thompson	-	-	-	-
*Includes starts at previous				nents

Conf & Games finished includes only 2023-24 season

Non-Conference Breakdown

Team	Conf.	Record	Conf.	KP	NET
Alabama A&M	SWAC	3-2	0-0	348	-
Central Arkansas	A-Sun	1-3	0-0	336	
Char. Southern	Big South	1-5	0-0	305	-
Cincinnati	Big 12	4-0	0-0	10	-
Georgia	SEC	5-0	0-0	59	-
North Florida	A-Sun	3-2	0-0	168	-
Northwestern	Big Ten	4-1	0-0	61	-
Oklahoma	SEC	3-0	0-0	47	-
Texas Southern	SWAC	1-4	0-0	280	-
UMBC	Am-East	3-3	0-0	312	-
West Georgia	A-Sun	0-5	0-0	343	-
GT strength of	f schedule	e rank		297	-
GT NC strengt	h of sche	dule rank	<	297	-
vs. Quad 1: 0	-0	vs. Qua	d 2: 0-	0	
vs. Quad 3: 0	-0	vs. Qua	d 4: 0-	0	
KP - KenPom.com	n, NET - No	CAA NET ra	ankings		
Through games of	of Nov. 19, 2	2024			

Metro Conference. The Yellow Jackets won both prior meetings, played at Alexander Memorial Coliseum.

- The teams met last season at Cincinnati's Fifth Third Bank Arena, with the Bearcats taking an 89-54 victory in Tech's fourth game of the season.
- Tech is meeting its first Associated Press Top 25 team this season. The Yellow Jackets went 3-1 against Top 25 teams during the 2023-24 season.
- · Saturday is game 5 in Georgia Tech's seven-game homestand to open the 2024-25 season. The Yellow Jackets do not leave Atlanta until they visit Oklahoma on Dec. 3 in the SEC/ACC Challenge.
- UC associate head coach Chad Dollar, who has been with the Bearcats the last three seasons, was on the staff at Georgia Tech under head coach Brian Gregory five seasons from 2011-16, serving the last two as associate head coach.

Last Time Out

It was a tale of two runs in the second half, as Georgia Tech erased a 10-point deficit with a 17-4 spurt, but Georgia responded with a 14-0 run of its own, and Tech went on to drop a 77-69 decision to archrival Georgia last Friday evening at raucous McCamish Pavilion.

Tech, which trailed 27-19 at the half and saw Georgia's lead swell to 10 in the opening seconds of the second half, went on its 17-4 run early in the second half to turn the 10-point deficit into a 36-33 lead with just under 13 minutes to go in the

However, moments later, the Bulldogs went on their 14-0 run to reclaim the double-digit advantage. The Yellow Jackets closed within six points with less than five minutes to go and again in the waning seconds, but couldn't get any closer en route to dropping the 200th all-time meeting in the hardwood edition of Clean, Old-Fashioned Hate.

Lance Terry led all scorers with 20 points for Georgia Tech (2-2), while Baye Ndongo and Javian McCollum rounded out three Jackets in double-figures with 14 and 13 points, respectively.

Tech Bytes

- Four Tech players are averaging in double-figure points through four games (Baye Ndongo 15.8, Javian McCollum 14.8, Lance Terry 14.0, Kowacie Reeves Jr. 12.3), with Luke O'Brien close at 9.7 ppg.
- Tech is averaging 82 points per game, nearly eight points higher than through four games a year ago. The Jackets have shown similar improvement in field goal percentage (42.9 now, 40.6 last season), three-point percentage (32.2 now, 29.8 last season), free throw percentage (71.8 now, 63.5 last season) and assist/turnover ratio (67.49 now, 48/50 last
- Tech has connected on just 37.2 percent of its field goal tries (45-of-121) in its last two games.
- Tech has connected on 76.8 percent of its free throws (43-of-56) in its last two games.
- Javian McCollum and Baye Ndongo each have scored in double digits in all four of Tech's games.
- Baye Ndongo has scored in double-digits in all four Tech games this season, getting 14 points against Georgia, including 6-for-6 from the free throw line. He leads the Yellow Jackets in scoring average (15.8 ppg) and is tied for the team lead in rebound average (8.0 rpg)
- Lance Terry scored all 20 of his points in the second half to single-handedly keep Tech in the game vs. Georgia (7-11 FG, 4-4 FT). He has scored 20 or more points three times in a Tech uniform (24 vs. Miami and Syracuse in the 2022-23
- Freshman center Doryan Onwuchekwa has started Tech's last two games and grabbed a total of 20 rebounds, including a personal best of 11 against Georgia. He also scored a season-high seven points against the Dogs.

Series vs. Cincinnati (3-9)

Home: 2-0, Away: 1-5, Neutral: 4-0

Carios Resulte

ociico ilcouito		
12-21-1926a1	L	25-52
3-5-197613/18n1	L	60-71
2-12-197712/11a2	L	73-84
3-5-197714/20n2	L	61-74
1-2-197811/11h10	W	59-56
2-9-1978a2	L	67-75
3-2-1978nr/18n3	W	39-38
1-29-1979h10	W	82-73
2-5-1979a2	L	51-55
12-28-1994 17/16 20/18 n4	L	66-69
3-22-1996 13/15 7/6n5	L	70-87
11-22-2023a3	L	54-89
a1-Schmidlann Gym: a2-Riverfront Coliseum: a3-Fifth	Thirn	Rank Δrena

n1-Metro Tournament (Freedom Hall, Louisville, Ky.); n2-Metro Tournament (Mid-South Coliseum, Memphis, Tenn.); n3-Metro Tournament (Riverfront Coliseum, Cincinnati, Ohio); n4-Rainbow Classic (Special Events Center, Honolulu, Hawaii); n5-NCAA Southeast Regional semifinal (Rupp Arena, Lexington, Ky.)

Georgia Tech Quick Facts

Official Name: Georgia Institute of Technology

Location: Atlanta, Ga. Enrollment: 47,946

Founded: 1885 Colors: Old Gold and White

Nickname: Yellow Jackets, Ramblin' Wreck

Mascot: Buzz (Yellow Jacket)

Fight Songs: Ramblin' Wreck, White and Gold

Conference: Atlantic Coast (ACC)

Home Arena: McCamish Pavilion (capacity 8,600)

President: Dr. Angel Cabrera Director of Athletics: J Batt

Faculty Rep. for Athletics: Dr. Jenna Jordan

Head Coach: Damon Stoudamire (Arizona, 1995)

Record at Tech: 2-2 (2nd season) Overall: 87-97 (7th season) ACC Regular Season: 7-13 ACC Tournament: 0-1 NCAA Tournament: 0-0

Associate Head Coach: Karl Hobbs (Connecticut, 1984), 2nd season Assistant Coach: B.J. Elder (Georgia Tech, 2014), 6th season Assistant Coach: Pershin Williams (North Florida, 2005), 2nd season

Assistant Coach: Nate Babcock (Wisconsin-Eau Claire, 2009), 2nd

Assistant Coach: Bonzi Wells (Ball State, 1998), 2nd season Quality Control Specalist: Greg Gary (Tulane, 1992), 1st season Director of Player Personnel: Matt Holt (Northeastern, 2011), 2nd

Director of Scouting: Hayden Sheridan (Arizona, 2016), 7th season Director of Operations: tba

Assistant Director of Operations: Taylor Ann Hendricks (Iowa State,

Special Assistant to the Head Coach: James Forrest (Georgia Tech.)

Associate Director of Sports Medicine: Richard Stewart (Salisbury, 18th season

Director of Strength and Conditioning: Justin Landry (Cal State East Bay. 2012). 2nd season

Recruiting and Operations Coordinator: Jake Alburtus (Western

Basketball History

All-time Record: 1.453-1.325

Winning/Losing/.500 Seasons: 55 / 50 / 4

NCAA Appearances (17): 23-17 record

1960, 1985, 1986, 1987, 1988, 1989, 1990, 1991, 1992, 1993, 1996, 2001, 2004, 2005, 2007, 2010, 2021

Final Fours (2): 1990, 2004

NIT Appearances (8): 10-8 record 1970, 1971, 1984, 1994, 1998, 1999, 2003, 2016

ACC Championships (4): 1985, 1990, 1993, 2021 ACC Regular-Season Titles (2): 1985 (tie), 1996

ACC Regular-Season Record (45th season): 294-435

ACC Tournament Record: 29-40

SEC Championships (1): 1938

SEC Regular-Season Titles (1): 193

SEC Regular-Season Record (1932-64): 201-207

Metro Conference Regular-Season Record (1975-78): 9-10

Metro Conference Tournament Record: 4-3

Record at McCamish Pavilion: 133-77! (12 seasons)

Record at Alexander Memorial Coliseum:

56-194 (55 seasons, 1956-20°

Record at State Farm Arena: 8-12 Record at Gas South Arena: 4-1

Record at Georgia Dome: 9-5

All-Time Head Coaches: 14

ACC Head Coaches: 5 All-America Selections: 14 (12 players)

Consensus All-Americans: 2

First-Team All-Americans: 5

National Players of the Year: 1 All-ACC Selections: 57 times (34 players)

ACC Players of the Year: 2

ACC Rookies of the Year: 1

ACC Coaches of the Year: 5 (3 coaches)

ACC Tournament MVPs: 4

ACC All-Freshman Team: 15

! On-court record (Georgia Tech had 22 wins and one loss during the 2016-17 and 2017-18 seasons vacated by the NCAA's Committee on Infractions.)

- Javian McCollum has scored in double figures 49 times in his career, and in all four games for Tech this season. He had 13 points against Georgia, going 6-for-7 from the foul line. He has at least one three-point field goal in each game this
- Kowacie Reeves, Jr., has started all 36 games Tech has played with him on the team.

Series Notes vs. Cincinnati

- · Georgia Tech and Cincinnati are meeting for the 13th time, with UC holding a 9-3 lead. The teams met last Nov. 22, with the Bearcats taking an 89-54 victory over the Yellow
- · Tech has won both prior meeting played in Atlanta, a 59-56 win in 1978 and an 82-73 victory in 1979.
- Prior to last year's game, the most recent meeting was an 87-70 Bearcat victory in the 1996 NCAA Southeast Regional semifinal at Rupp Arena in Lexington, Ky.
- Tech and Cincinnati met eight times as members of the old Metro Conference in the latter half of the 1970s, with the Bearcats winning five of the eight games. Two of Tech's three wins came at home in Alexander Memorial Coliseum, the other occurred in the 1978 Metro Conference Tournament, which was played at Riverfront Coliseum in Cincinnati.
- Tech is 0-4 in regular season games at Cincinnati, three of those at Riverfront Coliseum and the other in the teams' firstever meeting in 1926. Tech has never played at Fifth Third Bank Arena.

General Storylines for 2024-25

- 110th season Georgia Tech is playing its 110th season of basketball in 2024-25, having compiled an all-time on-court record of 1,453-1,325 (22 wins and one loss from the 2016-17 and 2017-18 seasons were vacated by the NCAA Committee on Infractions).
- Tech in the ACC Tech is playing its 46th season as a member of the Atlantic Coast Conference, having won the conference championship in 1985, 1990, 1993 and 2021. Prior to that, Tech competed in the Metro Conference for three seasons from 1975-78, was an independent from 1964-75, and was a member of the Southeastern Conference for 32 years from 1932-64, winning one title in 1938.
- Tech was projected to finish 12th in the ACC standings last season by a vote of the conference's official media panel. Tech has finished ahead of its media projection seven of the last eight seasons.
- Tech has a total of seven scholarship newcomers on its roster, including three freshmen who were judged the nation's 20th-best recruiting class (247Sports composite), and four transfers in a class ranked 53rd.
- Tech opens the 2024-25 season with seven consecutive home games, its longest homestand to open a season since 1980-81. After three straight games away from home (Oklahoma, North Carolina, Northwestern), the Jackets will have five more in a row at McCamish Pavilion, including conference tilts against Duke, Notre Dame and Boston College.
- Tech will play 19 regular-season games at McCamish Pavilion, the most since the 2016-17 season, when the Jackets played 21 total home games, including two on the NIT.
- Of the three new members of the ACC, Tech has faced SMU the most (8-6 all-time, last meeting in 1986). The Jackets are 0-3 vs. California (last meeting 2012) and 1-2 vs. Stanford (last meeting 2000).
- Damon Stoudamire is one of 19 head coaches at the NCAA Division I level that played in the NBA. (courtesy of Stephen Gorchov at Hofstra)

Tech At A Glance

Second-year head coach Damon Stoudamire began a re-build the Tech roster last season and guided the team to 14 victories (seven ACC wins), including big wins over top-25

Just Georgia Tech, please...

The Georgia Institute of Technology is the official title, but Georgia Tech will work fine, or just Tech (unless you're in Virginia or Texas). We would appreciate it if you would use our name in those ways. Georgia Tech University is incorrect. Thank you.

Georgia Tech By the Numbers

1	SEC Championships
	NCAA Post-Graduate Scholar
1 2 2 2 2 2 3 4 5 6 6 7 8	Naismith Award winner
2	Final Four appearances
2	ACC regular-season titles
2	ACC Players of the Year
2	National Freshmen of the Year
3	Years a Member of the Metro Conference
4	ACC Championships
5	First-team All-America players
6	Jersey numbers retired
6	Academic All-Americans
7	NCAA Sweet 16 appearances
8	Wins over teams ranked No. 1
8	NBA lottery picks
12	ACC Rookie of the Year honorees
14	Head coaches in program history
17	NCAA Tournament berths
19	NBA first-round draft picks
25	Total postseason berths (NCAA and NIT)
32	Years a Member of the SEC
45	Years a Member of the ACC
47	Players taken in the NBA Draft
51	Players selected All-ACC (1st/2nd/3rd team)
228	Weeks ranked in either AP or Coaches Poll

Head Coaches Who Played in NBA

In NCAA Division I Coach School Steve Alford Nevada Speedy Claxton Hofstra Hubert Davis North Carolina Central Florida Johnny Dawkins Bryce Drew Grand Canyon Kim English Providence Penny Hardaway Memphis Fred Hoiberg Nebraska Bobby Hurley Arizona State Mark Madsen California Cuonzo Martin Missouri State Mark Pope Kentucky Roger Powell Jr. Valparaiso **Damon Stoudamire** Georgia Tech Rod Strickland Long Island Reggie Theus Bethune-Cookman Darrell Walker Little Rock Mo Williams Jackson State Mike Woodson Indiana



	2024-25	2023-2
At home	2-2	8-
On the road	-	4-
At neutral sites	-	2-
Vs. top-10 opponents	-	2-
Vs. top-25 opponents Vs. teams over .500	0-2	3- 10-1
Vs. teams under .500	2-0	2-
Vs. teams at .500	-	2-
While in the top 25	-	0-
In November	2-2	3-
In December	-	5-
In January	-	2-
In February In March/April		2-
пт матст/Арп		
Wearing white uniforms	2-1	7-
Wearing gold uniforms	0-1	3-
Wearing navy uniforms	-	2-
Wearing gray uniforms		2-
Wearing HBE uniforms	-	0-
Come is decided by E ata House OT		10-
Game is decided by 5 pts./fewer or OT Game is decided by 10/fewer or OT	0-1	12-1
damo io decided by TO/TEWEL OF OT	U- I	12-1
Leading at the half	2-0	10-
Trailing at the half	0-2	3-1
Tied at the half	-	1-
Leading with 5:00 to play	2-0	11-
Trailing with 5:00 to play	0-2	3-1
Tied with 5:00 to play	-	0-
In overtime games After a bye in the ACC schedule		1- 1-
Alter a bye in the ACC scriedule		
Tech scores 100 or more points	-	0-
Tech scores 70 or more points	2-1	12-
Tech scores fewer than 70 points	0-1	2-1
Opponent scores 100 or more points	0-1	0-
Opponent scores 70 or more	0-2	7-1
Opponent scores fewer than 70	2-0	7-
Opponent scores fewer than 50		0-
Tech shoots 50 pct. or better	_	3-
Opponent shoots 50 pct. or better	0-1	1-
Opponent shoots under 40 pct.	2-0	7-
Tech has a higher FG% than opponent	2-0	12-
Tech has a lower FG% than opponent	0-2	1-1
FG percentage is even	-	0-
Took has more 2 point FCs	2-2	10
Tech has more 3-point FGs Tech has fewer 3-point FGs		10- 4-1
3-point FGs are even		0-
Tech attempts more FT than opponent	1-0	6-
Tech attempts fewer FT than opponent	1-2	7-
Free throw attempts are even	-	1-
Tach autrahaunda appanent	2-0	11
Tech outrebounds opponent Opponent outrebounds Tech	0-2	11- 2-1
Rebounds are even	U-Z	1-
Tech has fewer turnovers than opponent	_	3-
Tech has more turnovers than opponent	2-2	11-1
Turnovers are even	-	0-
Tech has more assists than turnovers	1-2	8-1
Committing more foule	1-2	6-1
Committing more fouls Committing fewer fouls	1-2	6-
Fouls are even	1-0	2-
4/more Jackets score in double figures	1-1	5-
A Jacket scores 20 or more	0-2	11-
A Jacket scores 30 or more	-	0-
Scoring more bench points	1-1	7-1

teams Mississippi State, Duke, Clemson and North Carolina, all of whom played in the NCAA Tournament.

Tech returns a strong core of four players, including 6-3 senior guard Lance Terry (College Park, Ga.), who redshirted last season with an injury after averaging in double figures for the Yellow Jackets in 2022-23. Also back are three of Tech's top four scorers from last season, 6-7 senior wing Kowacie Reeves, Jr. (Macon, Ga.), 6-3 sophomore point guard Naithan George (Toronto, Canada) and 6-9 sophomore forward Baye Ndongo (Mboro, Senegal).

The three returnees from the 2023-24 team accounted for 42 percent of that team's points, 40 percent of its shots taken and 56 percent of games started. If Terry's numbers are added, those percentages become 55 percent of the points, 53 percent of the shots taken and 69 percent of the starts.

Stoudamire and his staff have built around those four by signing the 20th-ranked recruiting class in the nation (247Sports composite) - 6-5 guard Jaeden Mustaf (Bowie, Md.), 6-11 center Doryan Onwuchekwa (Dallas, Texas) and 6-8 forward Darrion Sutton (St. Louis, Mo.).

They also brought in four transfers who are expected to be key contributors in 6-2 guard Javian McCollum (Fort Myers, Fla./Oklahoma), the 31st-ranked player in the portal, 6-8 forward Luke O'Brien (Littleton, Colo./Colorado), 6-8 forward Duncan Powell (Dallas, Texas/Sacramento State) and 7-2 center Ryan Mutombo (Atlanta, Ga./Georgetown).

Quick Look Back at 2023-24

Despite a four-point loss to Notre Dame in the first round of the ACC Tournament, Georgia Tech finished its first year under Damon Stoudamire strong, winning four of its last six regular-season games, and the season had its share of highlights.

Tech knocked off three teams ranked in the top 25 at the time, No. 21 Mississippi State in November, No. 7 Duke in December and No. 3 North Carolina in late January. The Jackets scored a road win at Clemson, giving the team three wins over teams that advanced to the Sweet 16 of the NCAA Tournament.

Also deserving mention were a runner-up finish in the Diamond Head Classic, where Tech defeated Massachusetts and Hawai'i, and a neutral court win over Penn State at Madison Square Garden.

In conference play, the Jackets also defeated Syracuse and Florida State at home, and earned road wins at Miami and Wake Forest.

All in all, Tech had four wins against Quad 1 teams and four against Quad 2 teams in the NCAA's NET ranking.

- Tech started two freshmen Baye Ndongo and point guard Naithan George - in its last 28 games. The Jackets have not had two freshmen in its regular starting lineup since the 2018-19 season (Michael Devoe, Khalid Moore), and have not had a freshman regularly start at point guard since Jose Alvarado in 2017-18.
- Two Tech players completed their eligibility in 2023-24 point guard Kyle Sturdivant and forward Tyzhaun Claude (NCAA granted him another year of eligibility and he transferred to North Carolina). Six other scholarship players elected to transfer wing guards Miles Kelly (to Auburn) and Dallan "Deebo" Coleman (to UCF), forward Tafara Gapare (to Maryland), guard Amaree Abram (to Louisiana Tech), forward Ibrahima Sacko (to New Mexico) and center Ebenezer Dowuona (to James Madison).

ACC Slate for 2024-25

New Atlantic Coast Conference members California and Stanford will visit McCamish Pavilion in the 2024-25 season, while the Yellow Jackets will travel to face SMU, the ACC determined as part of its conference-wide schedule model for this season accommodating the league's three new members.

Tech maintains its two permanent home-and-away partners, Clemson and Notre Dame, and also will take on Boston College home and away in **Damon Stoudamire's** second

A Make-or-Miss Game

Georgia Tech's offensive rankings vs. the ACC last 7+ seasons (ACC regular season games only)

Year	PPG	FG Pct.	3pt FG Pct.
2023-24	70.2 (12)	.427 (13)	.349 (7)
2022-23	66.8 (13)	.413 (15)	.341 (9)
2021-22	66.0 (12)	.428 (10)	.325 (11)
2020-21	71.8 (6)	.482 (2)	.360 (3)
2019-20	69.9 (9)	.462 (2)	.341 (6)
2018-19	60.7 (15)	.426 (8)	.306 (12)
2017-18	63.6 (14)	.419 (12)	.312 (15)
2016-17	65.1 (14)	.434 (14)	.309 (15)

season as the Yellow Jackets' head coach.

Along with Cal and Stanford, Tech will host Duke, Louisville, Miami, NC State and Virginia Tech at McCamish Pavilion. The Yellow Jackets will travel to Florida State, North Carolina, Pittsburgh, Syracuse, Virginia and Wake Forest in addition to SMU.

Tech also has non-conference games scheduled at home against Cincinnati and Georgia.

The ACC's scheduling model for 2024-25 for all teams breaks down as follows:

- Each school plays home and away, versus each of the school's two current partners (Cal/SMU/Stanford will be partners with each other).
- Each team plays one of the remaining 15 teams twice, both home and away.
- Each team will play the remaining 14 conference opponents once, seven at home only, the other seven away only.

Two Jackets on 2023-24 NBA Rosters

Since 1982, Georgia Tech has produced 19 first-round NBA draft picks and 46 draft picks overall. A total of 42 Georgia Tech alumni have played in the NBA.

Two former Georgia Tech players are on NBA rosters for 2024-25 - **Jose Alvarado** in his third season with the New Orleans Pelicans, **Josh Okogie** in his third season with the Phoenix Suns after playing four years in Minnesota.

Tech Highs and Lows Under Damon Stoudamire

Longest Winning streak: 4 games (2023-24)
Longest ACC Winning streak: 3 games (2023-24)
Longest ACC home winning streak: 1 game (2023-24)
Longest ACC losing streak: 5 games (2023-24)
Longest ACC losing streak: 4 games (2023-24)
Most points scored in a game: 93 vs. Clemson, 1/16/2024; vs. North

Most points scored in a game (regulation): 93 vs. North Florida,

Most points scored - ACC game: 93 vs. Clemson, 1/16/2024
Fewest points scored in a game: 51 vs. Wake Forest, 2/6/2024
Fewest points scored - ACC game: 51 vs. Wake Forest, 2/6/2024
Most points allowed in a game: 105 vs. North Florida, 1/17/0/2024
Most points allowed in a game (regulation): 105 vs. North Florida,

Most points allowed - ACC game: 95 vs. Boston College, 1/6/2024 Fewest points allowed in a game: 49 vs. Alabama A&M, 12/9/2023 Fewest points allowed - ACC game: 58 at Notre Dame, 2/14/2023 Largest margin of victory: 23 vs. West Georgia (85-62), 11/6/2024 Largest margin of victory - ACC game: 9 vs. Florida State (85-76), 3/2/2024

Largest margin of victory - road game: 5 at Hawai'i (73-68),

Largest margin of victory - ACC road game: 3 at Clemson (93-90),

Largest losing margin: 35 at Cincinnati (89-54), 11/22/23 Largest losing margin at home: 29 vs. Wake Forest (80-51), 2/6//2024

Largest losing margin - ACC game: 29 vs. Wake Forest (80-51), 2/6//2024

Most points allowed in a win: 90 vs. Clemson, 1/16/2024

Most points scored in a loss: 93 vs. North Georgia, 11/10/2024

Fewest points scored in a win: 65 vs. Syracuse, 2/17/2024

Fewest points allowed in a loss: 58 vs. Norte Dame, 2/14/2024

Largest lead: 30 points vs. Alabama A&M (2nd half), 12/9/2023; vs.

West Georgia (2nd half), 11/6/2024; Texas Southern (2nd half),

Largest deficit: 41 points vs. Cincinnati (2nd half), 11/22/2023

Largest deficit overcome to win a game: 14 points vs. Howard (2nd half-16:55), 11/9/2023

Largest 2nd-half deficit overcome to win a game: 14 points vs. Howard (16:55), 11/9/2023

Largest deficit overcome to win a road game: 11 points (2nd half 13:14) vs. Massachusetts, 12/21/23

Largest lead given up in a loss: 16 points vs. Boston College (2nd half-19:36), 1/6/2024

Largest 2nd-half lead given up in a loss: 16 points vs. Boston College (2nd half-19:36), 1/6/2024

Highest FG pct.: 54.5 (30-55) at Duke, 1/13/2024

Highest FG pct.: 54.5 (30-55) at Duke, 1/13/2024 Highest FG pct. - ACC game: 54.5 (30-55) at Duke, 1/13/2024 Lowest FG pct.: 28.5 (17-60) vs. Wake Forest, 2/6/2024

Lowest FG pct. - ACC game: 28.5 (17-60) vs. Wake Forest, 2/6/2024 Highest 3-pt pct.: 55.0 (11-20) at Duke, 1/13/2024

Highest 3-pt pct. - ACC game: 55.0 (11-20) at Duke, 1/13/2024 Most 3-pt FG: 15 at Clemson, 1/16/2024

Most 3-pt FG - ACC game: 15 at Clemson, 1/16/2024 Lowest 3-pt pct.: 12.5 (3-24) vs. Wake Forest, 2/6/2024

Lowest 3-pt pct. - ACC game: 12.5 (3-24) vs. Wake Forest, 2/6/2024 Highest FG pct. allowed: 55.6 (35-63) vs. Boston College, 1/6/2024

Highest FG pct. allowed - ACC game: 55.6 (35-63) vs. Boston College, 1/6/2024

Lowest FG pct. allowed: 27.6 (16-58) vs. Alabama A&M, 12/9/2023 Lowest FG pct. allowed - ACC game: 31.6 (18-57) at Notre Dame, 2/14/2024

Highest 3-pt pct. allowed: 52.2 (12-23) vs. Notre Dame, 3/12/2024 Highest 3-pt pct. allowed - ACC game: 52.2 (12-23) vs. Notre Dame, 3/12/2024

Lowest 3-pt pct. allowed: 10.0 (2-20) vs. Alabama A&M, 12/9/2023 Lowest 3-pt pct. allowed - ACC game: 14.3 (3-21) at Clemson, 1/16/2024

1/10/2024 Highest FT pct.: 90.5 (19-21) vs. Clemson, 2/21/2024 Highest FT pct. - ACC game: 90.5 (19-21) vs. Clemson, 2/21/2024 Lowest FT pct.: 42.9 (3-7) vs. Notre Dame, 1/9/2024

Most free throws made: 26 vs. Texas Southern, 11/12/2024

Most free throws attempted: 34 vs. Texas Southern, 11/12/2024

Fewest free throws made: 2 at Wake Forest, 3/5/2024

Most assists: 25 vs. Penn State, 12/16/2023

Most assists - ACC game: 22 at Miami, 2/24/2024 Fewest assists: 6 vs. Clemson, 2/21/2024

Most turnovers: 21 vs. Massachusetts, 12/21/20 Fewest turnovers: 5 at Virginia Tech, 1/27/2024

Most blocked shots: 10 at Cincinnati, 11/22/2023

Most steals: 10 vs. Georgia Southern, 11/6/2023; Notre Dame,

Baye One, Get One

Leading Georgia Tech in rebounding and No. 2 in scoring in ACC games, **Baye Ndongo** put together the finest season for a freshman since Josh Okogie in 2016-17.

The 6-9 forward averaged 12.6 points and 7.7 rebounds in conference play in 2023-24, 12.4 points and 8.2 rebounds overall. He connected on 55.4 percent of his field goals vs. ACC teams, 55.8 percent in all games.

Ndongo ranked No. 4 among freshmen in the ACC in scoring, leads in rebound average, field goal percentage and blocked shots. He ranked No. 2 among the nation's freshmen in field goal percentage, and No. 3 in rebound average, and was one of only two freshmen in Division I to average at least 12.4 points, 8.2 rebounds, 1.1 blocks and hit 55 percent of his field goal tries.

Only two freshmen in Tech history, Chris Bosh in 2002-03 and Derrick Favors in 2009-10 have exceeded Ndongo's numbers in scoring rebounding, blocks and field goal percentage.

Ndongo led the Jackets in scoring in 10 games, and in rebounds a team-high 17 games. He did this despite missing much of pre-season practice with a broken hand, and he played only five minutes against North Carolina after being injured early.

NDONGO vs. NOTABLE TECH FRESHMAN FORWARDS

Player	PPG	RPG	BPG	FG%
Tom Hammonds (1985-86)	12.2	6.4	0.3	.609
Malcolm Mackey (1989-90)	7.3	7.5	1.2	.562
James Forrest (1991-92)	13.3	6.4	0.5	.509
Matt Harpring (1995-96)	12.1	6.2	0.3	.484
Chris Bosh (2002-03)	15.6	9.0	2.2	.560
Thaddeus Young (2006-07)	14.4	4.9	0.4	.478
Derrick Favors (2009-10)	12.4	8.4	2.1	.611
Baye Ndongo (2023-24)	12.4	8.2	1.1	.558

Curious About George

Baye Ndongo was not the only freshman who has come up big for Georgia Tech in 2023-24. Naithan George, who signed with Tech barely a week before the start of fall semester and did not play in the Yellow Jackets' first three games, became a dependable and sometimes clutch performer at point guard.

The 6-3 freshman made his debut off the bench Nov. 22 in a 34-point loss at Cincinnati before head coach **Damon Stoudamire** inserted him into the starting lineup, and he helped lift the Jackets to a 67-59 win over No. 21 Mississippi State and a 72-68 win over No. 7 Duke the next week.

George remained in the starting lineup, ranking among the ACC top three in assists (4.7 per game, 5.0 in ACC games) and assist/turnover ratio (2.25-1 overall, 2.38-1 in conference games) while averaging 9.8 points a game.

He reached double figures in points in 10 of Tech's last 17 games, leading the Jackets in scoring in three of those (17 at Duke, 20 at Clemson, 15 vs. Virginia).

At Clemson on Jan. 16, George made two three-point field goals in the final 20 seconds of regulation, and made two more field goals in the final minute of the second overtime (10 of his 20 points). His driving layup over 6-11 Armando Bacot with seven seconds remaining lifted Tech to victory over North Carolina.

TECH'S FRESHMAN POINT GUARDS

Player (Season)	PPG	RPG	APG	FG%	3PT%	FT%
Naithan George (2023-24)	9.8	2.4	4.7	.421	.314	.690
Jose Alvarado (2017-18)	12.1	3.7	3.1	.448	.370	.802
Javaris Crittenton (2006-07)	14.4	3.7	5.8	.450	.356	.783
Jarrett Jack (2002-03)	9.5	3.5	6.0	.455	.283	.703
Tony Akins (1998-99)	11.3	3.7	4.8	.316	.288	.667
Stephon Marbury (1995-96)	18.9	3.1	4.6	.457	.370	.738
Travis Best (1991-92)	12.3	2.5	5.7	.449	.386	.735
Kenny Anderson (1989-90)	20.6	5.5	8.1	.515	.410	.733
Mark Price (1982-83)	20.3	3.8	3.3	.435	.440	.877

Offense/Defense Last 8 Years

Source: K	Source: KenPom.com (Nat'l rank in parentheses)					
Year	Tempo	Off. Eff.	Def. Eff.			
2024-25	73.0 (37)	108.1 (106)	101.4 (106)			
2023-24	67.6 (168)	109.4 (111)	105.0 (148)			
2022-23	66.6 (212)	104.4 (182)	103.9 (149)			
2021-22	68.0 (117)	100.4 (225)	99.2 (110)			
2020-21	67.3 (223)	113.7 (22)	96.2 (68)			
2019-20	70.0 (88)	103.0 (171)	91.8 (16)			
2018-19	66.8 (225)	101.7 (228)	96.5 (43)			
2017-18	66.1 (227)	103.6 (197)	98.7 (61)			
2016-17	68.2 (179)	100.0 (259)	91.0 (6)			

TECH FRESHMEN WITH 100 ASSISTS IN A SEASON

ECH LKESHIMEN MITH TOO 9221212 IN 8 2E82011						
Player (Season)	Games	Assists	Average			
Naithan George (2023-24)	29	135	4.7			
Iman Shumpert (2008-09)	31	154	4.9			
Javaris Crittenton (2006-07)	32	184	5.8			
Jarrett Jack (2002-03)	31	185	6.0			
Tony Akins (1998-99)	31	148	4.8			
Travis Spivey (1997-98)	33	143	4.3			
Stephon Marbury (1995-96)	36	161	4.5			
Drew Barry (1992-93)	30	164	5.5			
Travis Best (1991-92)	35	198	5.7			
Kenny Anderson (1989-90)	35	285	8.1			
Dennis Scott (1987-88)	32	116	3.6			

Show Me The Way (cie)

After a five-star prep career and two seasons as a solid member of the roster at Florida, Kowacie Reeves, Jr., has blossomed as a key member of his new team at Georgia Tech.

The 6-7 guard from Macon, Ga., about 70 miles south of Atlanta, has started every game for the Yellow Jackets this season (he started 17 in two seasons at Florida) and averaged 30 minutes a game, twice his court time with the Gators.

Reeves has significantly improved his career scoring average both in all games and conference games and has markedly improved his shooting percentages from the floor.

REEVES IN ALL GAMES

Years	PPG	RPG	FG%	3FG%	FT%
Career at UF	7.0	2.1	.377	.292	.724
At GT	9.8	3.9	.417	.383	.840

REEVES IN CONFERENCE GAMES

Years	PPG	RPG	FG%	3FG%	FT%
Career at UF	6.3	1.7	.352	.252	.754
At GT	9.2	3.7	.407	.413	.813



The Last Time a Jacket...

Scored 30 or more points: Led Tech in scoring off the bench:

Grabbed 15 or more rebounds: Baye Ndongo, 19 vs. Penn State, 12/16/2023

Had 10 or more assists: Naithan George, 11 vs. Notre Dame, 1/9/2024

Had a point/assist double-double:

Kyle Sturdivant (11 pts/10 ast) vs. Syracuse, 2/25/2023 Had a point/rebound double-double:

aye Ndongo (19/11) vs. Texas Southern, 11/12/2024

Had a triple-double:

anklin, 14 pts/15 reb/10 ast at Syracuse, 2/28/2023 Played 40 minutes in regulation:

nce Terry, Ja'von Franklin vs. Florida State, 3/7/2023

Played every minute of an overtime game:

Played every minute of a multiple-OT game:

Matt Harpring (50 minutes/2 OT) vs. North

The Last Time the Jackets...

Scored 100 or more points:

Scored 100 or more points in regulation:

Scored 100 or more points in consecutive games

vs. Jackson State (100-70) on 11/13/2006, Georgia State (103-74) on

Scored 100 or more points twice in one season:

/13/2015, Green Bay (107-77) on 11/19/2015

Allowed 100 or more points: vs. North Florida (lost 105-93), 11/12/2024

Allowed 100 or more points in regulation:

North Florida (lost 105-93), 11/12/2024

Shot 60 percent or better: .607 (34-56) at Georgia, 11/19/2021

Failed to make a three-point basket 0-for-12 vs. Virginia, 1/22/2015

Did not allow a three-point basket: 0-for-11 vs. Pittsburgh, 3/5/2016

Failed to make a free throw

Grabbed 50 or more rebounds:

55 vs. Florida State, 3/2/2024 Multiple players had a double-double:

Baye Ndongo (16 pts/11 reb) and Miles Kelly (16/10 rebs) vs. Syracuse, 2/17/2024

Multiple players had 10 or more rebounds:
Baye Ndongo (14), Tyzhaun Claude (10) and Tafara Gapare (10) vs. Florida

Had 25 or more assists:

Blocked 10 or more shots:

Had 15 or more steals:

Had fewer than 10 turnovers:

Had 5 or more players in double-figures in points:

Baye Ndongo (19), Naithan George (16), Javian McCollum (14), Kowacie Reeves Jr. (15), Lance Terry (13) vs. Texas Southern, 11/12/2024

Had 6 players in double-figures in points: Tristan Maxwell (18), Jalon Moore (15), Kyle Sturdivant (13), Lance Terry (13), Rodney Howard (11), Miles Kelly (10) vs. Alabama State,

Had two or more players score 20 points:

Miles Kelly (30), Lance Terry (24), Kyle Sturdivant (20) vs. Syracuse, 2/28/2023

Had three or more players score 20 points:

Miles Kelly (30), Lance Terry (24), Kyle Sturdivant (20) at Syracuse,

Had no player score 10+ points:

Allowed no player to score 10+ points:

Had no player play 30 minutes:

Won by 30 or more points:

Won by 40 or more points:

Won by 50 or more points:

Lost by 30 or more points

Played an overtime game: at Clemson (won 93-90), 1/

Defeated a Top 10 team: #3/3 North Carolina (74-73) 1/30/2024

Defeated a Top 25 team:

#3/3 North Carolina (74-73) 1/30/2024 Defeated a Top 10 team on the road:

Defeated a Top 25 team on the road:

Had a game postponed (subsequently rescheduled and played):

Had a game cancelled:

Alabama A&M, 12/23/2021 (COVID)

Winning Starts at Home

Georgia Tech has compiled a 133-77 record at home in 13 seasons in McCamish Pavilion. Tech is 51-53 on its home court in ACC games, 38-30 over the past eight seasons.

Tech set a program record for wins at home (17) in 2016-17, including a 7-2 ACC record and two NIT victories.

McCamish Pavilion was essentially brand new when it opened for the 2012-13 season. The only physical elements of McCamish Pavilion that remain from the venerable Alexander Memorial Coliseum are the roof and the 32 steel ribs that

The capacity of McCamish Pavilion is 8,600, including 1,665 seats in the new balcony level and 6,935 seats in the lower seating bowl. There are no suites, but there is a club area that seats 500. Alexander Memorial Coliseum seated 9,191 spectators in its final configuration.

The most impressive features of McCamish Pavilion are its grand entrance, which fronts 10th and Fowler Streets, the ability for patrons to view the court from the main concourse all the way around, and the theatrical lighting system, which concentrates light on the court while leaving the seating areas dark, modeled after the Staples Center in Los Angeles and Madison Square Garden in New York.

Prior to the opening of McCamish Pavilion, Tech played 55 seasons in Alexander Memorial Coliseum, compiling a record of 556-194 (.741). Miami was the last team to play Tech in Alexander Memorial Coliseum, a game Tech won, and was the first ACC team to play in McCamish Pavilion on Jan. 5, which Miami won. For the 2011-12 season, Tech played its home games at State Farm Arena and Gas South Arena.

Tech's ACC Tournament History

Georgia Tech has played in 44 ACC Tournaments and has a 29-40 all-time record in the event. The Yellow Jackets have won four championships, in 1985 (Atlanta), 1990 (Charlotte). 1993 (Charlotte) and 2021 (Greensboro).

Tech has been a runner-up four times (1986, 1996, 2005, 2010). The 1986, 1996 and 2010 runs to the finals occurred in Greensboro. Tech also made the finals in 2005 at the Verizon Center in Washington, D.C.

Tech was 0-2 in the ACC Tournament under coach Dwane Morrison, 15-16 under Bobby Cremins (including all three titles), 9-11 under Paul Hewitt (runner-up in 2005 and 2010), 2-5 under Brian Gregory. 3-5 under Josh Pastner and 0-1 under Damon Stoudamire.

Tech did not play in the 2020 tournament while serving an NCAA postseason ban.

Tech's NCAA Tournament History

Georgia Tech has played in the NCAA Tournament 17 times in its history. Sixteen of those appearances have occurred from 1985 to the present, 10 under Bobby Cremins and five under Paul Hewitt.

The most recent was 2021, when the Yellow Jackets won the ACC Championship and earned an automatic bid, then fell 71-60 to Loyola Chicago in the opening round of the Midwest Regional.

That ended an 11-year hiatus from the NCAA Tournament that dated back to 2010, when the Yellow Jackets defeated Oklahoma State in the first round before losing to Ohio State in the round of 32 of the Midwest Regional.

Tech has a record of 23-17 in NCAA Tournament play, highlighted by its 2004 trip to the NCAA title game as well as a Final Four berth in 1990. The Yellow Jackets have reached the NCAA Sweet 16 seven times (1960, 1985, 1986, 1990, 1992, 1996, 2004).

The 2004 and 2005 appearances were Tech's first backto-back appearances since Bobby Cremins led the Institute to the Big Dance nine straight years from 1985-93.

Georgia Tech has won at least one game in 11 of its 17 NCAA Tournament appearances.

Opponent	Overall	in ACC	Tourney	In McCamish Pavilion	In Opponent Current Venue	Current Streak
Boston College	19-13	15-12	1-3	4-2	6-6	Lost 1
Clemson	68-77	40-54	4-1	6-5	10-42	Won 1
Duke	25-78	21-66	3-7	2-5	5-39	Lost 1
Florida State	34-46	24-32	2-2	4-3	8-19	Won 1
Louisville	15-27	2-11	0-1	2-4	0-6	Loss 1
Miami	14-16	12-15	1-1	3-4	5-7	Won 2
North Carolina	28-72	26-58	5-4	3-5	5-27	Won 1
NC State	44-61	36-47	3-3	2-5	7-13	Lost 4
Notre Dame	13-18	7-15	0-2	7-4	1-11	Lost 3
Pittsburgh	12-9	7-9	0-2	5-3	2-4	Lost 4
Syracuse	9-9	7-8		4-3	3-5	Won 2
Virginia	40-49	38-48	5-5	2-6	1-11	Lost 12
Virginia Tech	9-23	7-19	1-3	3-5	2-12	Lost 1
Wake Forest	47-43	46-41	0-4	6-2	11-21	Won 1

Tech in the NBA / G League

Player (years at Tech)	Current/Most Recent Team
Jose Alvarado (2017-21)	New Orleans Pelicans
Josh Okogie (2016-18)	Phoenix Suns
Thaddeus Young (2006-07)	free agent

Tech Alumni Elsewhere

Player (years at Tech)	Current/Most Recent Team
Brandon Alston (2017-19)	Esgueira (Portuguese Liga)
Alade Aminu (2005-09)	Gigantes de Carolina (Puerto Rican BSN)
James Banks III (2018-20)	Aris Midea (Greece)
Demarco Cox (2014-15)	Quimper (France)
Michael Devoe (2018-22)	Syntainics MBC (Germany)
Mouhammad Faye (2006-08)	Promithias (Greece)
Ja'von Franklin (2022-23)	Yukatel Merkezefendi (Turkish BSL)
Marcus Georges-Hunt (2012-	16) Sichuan (Chinese CBA)
Trae Golden (2013-14)	Fujian (Chinese CBA)
Abdoulaye Gueye (2014-19)	TED Ankara (Turkish TBL)
Josh Heath (2014-17)	Kangoeroes Basket Mechelen (Belgium)
Rodney Howard (2020-23)	Craiova (Romanian Liga Nationale)
Ben Lammers (2014-18)	MoraBank Andorra (Spanish Liga)
Gani Lawal (2007-10)	Toros Del Valle (Columbian Liga WPlay)
Daniel Miller (2009-14)	Levanga Hokkaido Sapporo (Japan)
Charles Mitchell (2014-16)	Dorados de Chihuahua (Mexican LNBP)
Khalid Moore (2018-22)	Saint-Quentin (France)
Zachery Peacock (2006-10)	FOS Provence (France)
Shembari Phillips (2018-20)	Baskets Koblenz (Germany)
Glen Rice, Jr. (2009-12)	Power (Big3)
Robert Sampson (2013-15)	Nhatrang Dolphins (Vietnam)
Avi Schafer (2017-19)	Mikawa (Japan)
Adam Smith (2015-16)	Surne Bilbao Basket (Spain)
Jordan Usher (2019-22)	JL Bourg (France)
James White (2015-16)	Mauricio Baez (Dominican Republic)
Moses Wright (2017-21)	Olympiacos (Greece)

Former Tech Players in Coaching

Player (years at Tech)	Current Position
Ty Anderson (2006-09)	Wofford AC
Rod Balanis (1990-94)	Howard AC
Anthony Byrd (1981-84)	Knightdale (N.C.) HS HC
Shaun Fein (1999-2001)	Los Angeles Clippers AC
Jarrett Jack (2002-05)	Detroit Pistons AC
Maurice Miller (2008-11)	Memphis East HS HC
Winston Neal (1999-01)	Columbia State (Tenn.) HC
Willie Reese (1985-89)	Jones County (Ga.) HS HC
Fred Vinson (1992-94)	New Orleans Pelicans AC
Mfon Udofia (2009-13)	Long Island Nets (G League) HC

Former Tech Coaches in Coaching

Coach (years at Tech)	Current Position
Amir Abdur-Rahim (2011-12)	South Florida HC
Sherman Dillard (1988-94)	Iowa AC
Chad Dollar (2011-16)	Cincinnati AHC
Brian Eskildsen (2022-23)	UC Santa Barbara AC
Bruce Evans (2012-16)	North Florida AC
Brian Gregory (2011-16)	Phoenix Suns (VP player programming)
Tavaras Hardy (2016-18)	
Paul Hewitt (2000-11)	Ontario (G League) HC
Chris Kreider (2007-09)	Rice AC
Darryl LaBarrie (2010-11, 20	16-18) Tulane AC
Robert McCullum (2010-11)	
Mamadou N'Diaye (2014-16)	Central Florida AC
Billy Schmidt (2011-14)	Chicago Bulls AC
Julian Swartz (2016-23)	Georgia Southern AC
Cliff Warren (2000-05)	
Anthony Wilkins (2018-23)	UTRGV AC
Charlton Young (2005-09)	Missouri AC

Top Freshman Seasons (ppg)

Kenny Anderson** (1989-90)	20.6
Mark Price** (1982-83)	20.3
Stephon Marbury** (1995-96)	18.9
Dion Glover (1997-98)	18.4
Josh Okogie (2016-17)	16.1
Chris Bosh** (2002-03)	15.6
Dennis Scott** (1987-88)	15.5
Javaris Crittenton (2006-07)	14.4
Thaddeus Young (2006-07)	14.4
Bruce Dalrymple** (1983-84)	13.6
Glen Rice, Jr. (2010-11)	13.3
Derrick Favors** (2009-10)	12.4
Travis Best (1991-92)	12.3
Tom Hammonds** (1985-89)	12.2
Matt Harpring (1994-95)	12.1
Baye Ndongo (2023-24)	12.4
John Salley (1982-83)	11.5
Tony Akins (1998-99)	11.3
**ACC Rookie of the Year	

Top Freshman Seasons (rpg)

Chris Bosh** (2002-03)	9.0
Derrick Favors** (2009-10)	8.4
Baye Ndongo (2023-24)	8.2
Malcolm Mackey (1989-90)	7.5
Bruce Dalrymple** (1983-84)	6.9
Alvin Jones (1997-98)	6.7
Tom Hammonds** (1985-86)	6.4
James Forrest (1991-92)	6.4
Matt Harpring (1995-96)	6.2
**ACC Rookie of the Year	

Top Freshman Seasons (apg)

Kenny Anderson** (1989-90)	8.14
Jarrett Jack (2002-03)	5.97
Javaris Crittenton (2006-07)	5.75
Travis Best (1991-92)	5.66
Drew Barry (1992-93)	5.47
Iman Shumpert (2008-09)	4.97
Tony Akins (1998-99)	4.77
Naithan George (2023-24)	4.66
Stephon Marbury** (1995-96)	4.47
Dennis Scott** (1987-88)	3.62
Mark Price** (1982-83)	3.25
Brian Oliver (1986-87)	3.17
Jose Alvarado (2017-18)	3.08
**ACC Rookie of the Year	

Career Games	Mith	
Galeel Gailles	WILII	
Led Tech in Points	2024-25	Coroor
	2024-23	Career
Naithan George	-	3
Javian McCollum	1	1
Baye Ndongo	2	12
Kowacie Reeves, Jr.		3
	1	
Lance Terry	l l	6
Led Tech in Rebounds	2024-25	Career
Baye Ndongo		20
Luke O'Brien		1
		1
Doryan Onwuchekwa		
Kowacie Reeves, Jr.	-	4
Double-Figure Points	2024-25	Career
Naithan George	1	13
	4	
Javian McCollum		49
Ryan Mutombo	-	1
Baye Ndongo	4	23
Luke O'Brien	1	19
Duncan Powell	·	30
Kowacie Reeves, Jr.	3	35
Lance Terry	3	49
20-plus Points	2024-25	Career
20-plus Points	2024-25	Career
Naithan George	-	2
Naithan George Javian McCollum	-	2 17
Naithan George Javian McCollum Baye Ndongo	- - 1	2
Naithan George Javian McCollum	-	2 17
Naithan George Javian McCollum Baye Ndongo Duncan Powell	- - 1	2 17 6 4
Naithan George Javian McCollum Baye Ndongo Duncan Powell Kowacie Reeves, Jr.	1 -	2 17 6
Naithan George Javian McCollum Baye Ndongo Duncan Powell	- - 1	2 17 6 4
Naithan George Javian McCollum Baye Ndongo Duncan Powell Kowacie Reeves, Jr. Lance Terry	1 1	2 17 6 4 3 7
Naithan George Javian McCollum Baye Ndongo Duncan Powell Kowacie Reeves, Jr.	1 -	2 17 6 4 3 7
Naithan George Javian McCollum Baye Ndongo Duncan Powell Kowacie Reeves, Jr. Lance Terry	1 1	2 17 6 4 3 7
Naithan George Javian McCollum Baye Ndongo Duncan Powell Kowacie Reeves, Jr. Lance Terry 30-plus Points	1 1	2 17 6 4 3 7
Naithan George Javian McCollum Baye Ndongo Duncan Powell Kowacie Reeves, Jr. Lance Terry 30-plus Points Javian McCollum	1 2024-25	2 17 6 4 3 7 Career
Naithan George Javian McCollum Baye Ndongo Duncan Powell Kowacie Reeves, Jr. Lance Terry 30-plus Points Javian McCollum 10-plus Rebounds	1 2024-25	2 17 6 4 3 7 Career
Naithan George Javian McCollum Baye Ndongo Duncan Powell Kowacie Reeves, Jr. Lance Terry 30-plus Points Javian McCollum 10-plus Rebounds Ryan Mutombo	1 2024-25 2024-25	2 17 6 4 3 7 Career 1
Naithan George Javian McCollum Baye Ndongo Duncan Powell Kowacie Reeves, Jr. Lance Terry 30-plus Points Javian McCollum 10-plus Rebounds	1 2024-25	2 17 6 4 3 7 Career
Naithan George Javian McCollum Baye Ndongo Duncan Powell Kowacie Reeves, Jr. Lance Terry 30-plus Points Javian McCollum 10-plus Rebounds Ryan Mutombo Baye Ndongo Luke O'Brien	1 2024-25 2024-25	2 17 6 4 3 7 Career 1
Naithan George Javian McCollum Baye Ndongo Duncan Powell Kowacie Reeves, Jr. Lance Terry 30-plus Points Javian McCollum 10-plus Rebounds Ryan Mutombo Baye Ndongo Luke O'Brien	1 2024-25 2024-25	2 17 6 4 3 7 Career 1 Career 1 10 6
Naithan George Javian McCollum Baye Ndongo Duncan Powell Kowacie Reeves, Jr. Lance Terry 30-plus Points Javian McCollum 10-plus Rebounds Ryan Mutombo Baye Ndongo Luke O'Brien Doryan Onwuchekwa	2024-25 2024-25 2014-25	2 17 6 4 3 7 Career 1 10 6
Naithan George Javian McCollum Baye Ndongo Duncan Powell Kowacie Reeves, Jr. Lance Terry 30-plus Points Javian McCollum 10-plus Rebounds Ryan Mutombo Baye Ndongo Luke O'Brien Doryan Onwuchekwa Duncan Powell	2024-25 2024-25 1 1	2 17 6 4 3 7 Career 1 Career 1 10 6
Naithan George Javian McCollum Baye Ndongo Duncan Powell Kowacie Reeves, Jr. Lance Terry 30-plus Points Javian McCollum 10-plus Rebounds Ryan Mutombo Baye Ndongo Luke O'Brien Doryan Onwuchekwa	2024-25 2024-25 2014-25	2 17 6 4 3 7 Career 1 10 6
Naithan George Javian McCollum Baye Ndongo Duncan Powell Kowacie Reeves, Jr. Lance Terry 30-plus Points Javian McCollum 10-plus Rebounds Ryan Mutombo Baye Ndongo Luke O'Brien Doryan Onwuchekwa Duncan Powell	2024-25 2024-25 1 1	2 17 6 4 3 7 Career 1 10 6
Naithan George Javian McCollum Baye Ndongo Duncan Powell Kowacie Reeves, Jr. Lance Terry 30-plus Points Javian McCollum 10-plus Rebounds Ryan Mutombo Baye Ndongo Luke O'Brien Doryan Onwuchekwa Duncan Powell	2024-25 2024-25 1 1	2 17 6 4 3 7 Career 1 10 6
Naithan George Javian McCollum Baye Ndongo Duncan Powell Kowacie Reeves, Jr. Lance Terry 30-plus Points Javian McCollum 10-plus Rebounds Ryan Mutombo Baye Ndongo Luke O'Brien Doryan Onwuchekwa Duncan Powell Kowacie Reeves, Jr.	2024-25 2024-25 2014-25	2 17 6 4 3 7 Career 1 10 6 1
Naithan George Javian McCollum Baye Ndongo Duncan Powell Kowacie Reeves, Jr. Lance Terry 30-plus Points Javian McCollum 10-plus Rebounds Ryan Mutombo Baye Ndongo Luke O'Brien Doryan Onwuchekwa Duncan Powell Kowacie Reeves, Jr. Double-Doubles Ryan Mutombo	2024-25 2024-25 1 2024-25 2 2 1 1 -	2 17 6 4 3 7 Career 1 10 6 1 9 1
Naithan George Javian McCollum Baye Ndongo Duncan Powell Kowacie Reeves, Jr. Lance Terry 30-plus Points Javian McCollum 10-plus Rebounds Ryan Mutombo Baye Ndongo Luke O'Brien Doryan Onwuchekwa Duncan Powell Kowacie Reeves, Jr. Double-Doubles Ryan Mutombo Baye Ndongo Baye Ndongo	2024-25 - 2024-25 - 2024-25 - 2 2 1 1 - 2024-25	2 17 6 4 3 7 Career 1 10 6 6 1 9 1 Career
Naithan George Javian McCollum Baye Ndongo Duncan Powell Kowacie Reeves, Jr. Lance Terry 30-plus Points Javian McCollum 10-plus Rebounds Ryan Mutombo Baye Ndongo Luke O'Brien Doryan Onwuchekwa Duncan Powell Kowacie Reeves, Jr. Double-Doubles Ryan Mutombo Baye Ndongo Duncan Powell	2024-25 2024-25 1 1 2024-25 2 2 1 1 1 - 2024-25	2 17 6 4 3 7 Career 1 10 6 6 1 9 1 Career
Naithan George Javian McCollum Baye Ndongo Duncan Powell Kowacie Reeves, Jr. Lance Terry 30-plus Points Javian McCollum 10-plus Rebounds Ryan Mutombo Baye Ndongo Luke O'Brien Doryan Onwuchekwa Duncan Powell Kowacie Reeves, Jr. Double-Doubles Ryan Mutombo Baye Ndongo Baye Ndongo	2024-25 - 2024-25 - 2024-25 - 2 2 1 1 - 2024-25	2 17 6 4 3 7 Career 1 10 6 6 1 9 1 Career
Naithan George Javian McCollum Baye Ndongo Duncan Powell Kowacie Reeves, Jr. Lance Terry 30-plus Points Javian McCollum 10-plus Rebounds Ryan Mutombo Baye Ndongo Luke O'Brien Doryan Onwuchekwa Duncan Powell Kowacie Reeves, Jr. Double-Doubles Ryan Mutombo Baye Ndongo Duncan Powell	2024-25 2024-25 1 1 2024-25 2 2 1 1 1 - 2024-25	2 17 6 4 3 7 Career 1 10 6 6 1 9 1 Career

Tech Among ACC Leaders

All Games Player		#	Rank
Assists per game	Naithan George	5.8	5
Blocks per game	Kowacie Reeves, Jr.	1.75	4
FT made	Baye Ndongo	19	8
FT attempts	Baye Ndongo	25	7
3-pt FG attempts	Kowacie Reeves, Jr.	26	2



McCamish Pavilion 411

Name: McCamish Pavilion (mc-KAM-ish), named for Atlanta insurance executive Hank McCamish who gave the lead gift for the facility

Capacity: approximately 8,600 (6935 court level, 1665 balcony level)

Cost: \$50 million

Contractor: Whiting-Turner

Architect: Populous

Cremins Court: the court remains named for the former Tech head coach

Alexander Courtyard: located at the Fowler Street entrance, honors the former Tech director of athletics and the history of the former Tech home arena named for him

Grand entrance: 10th and Fowler Streets, foyer includes graphic representations of retired jerseys and Tech's two Final Four appearances

Other entrances: West entrance off Fowler Street (students and media), East entrance from main arena parking (for club patrons)

Features: center-hung scoreboard and video boards, mezzanine fascia ribbon boards, theatrical lighting, primarily chairback seating, club area

Facts and Dates

- 2,500 cubic yards of concrete removed
- 3,000 cubic yards of concrete installed
- 500 tons of new steel installed
- Over 1 mile of new railing installed
- 20,000 gallons of paint used
- 2,000 feet of new mechanical piping
- 2,500 feet of new ductwork
- \$4M in new audio-visual and scoreboards
- 50 TV's throughout the concourse and Callaway Club
- Farthest distance material traveled to site: 4,835 miles
- Shortest distance material traveled to site: 1 mile
- Number of Tech alumni involved in the project: over 100
- Number of days construction took: 520
- Number of 1950's old style Coke bottles found while installing the underground foundations: 11
- Number of new staircases: 13
- Number of new sports lights for the competition floor: Over 300
- 270-degree court view from concourse

Groundbreaking: May 5, 2011

Opening: October, 2012

First public event: Oct. 21, 2012 - Jacket Jam (men's and women's scrimmages)

First men's game: Nov. 9, 2012 vs. Tulane Head coaches: Brian Gregory of Georgia Tech, Ed

Conroy of Tulane

Officiating crew: Karl Hess, Gary Maxwell, Raymond

Styons

TV announce crew: Tom Werme, Cory Alexander (ACC

Network, syndicated over-the-air iteration)

First Tech points: Marcus Georges-Hunt (2 FT, 18:13, 1st half)

First basket: Tulane's Josh Davis (18:44, 1st half)

Attendance: 8,600 (sellout)

First women's game: Nov. 11, 2012 vs. Tennessee

Tech played 55 seasons in Alexander Memorial Coliseum, compiling a record of 556-194 (.741). Miami was the last team to play Tech there, a game Tech won, and was the first ACC team to play in McCamish Pavilion, which Miami won. For the 2011-12 season, Tech played its home games at Philips Arena and the Arena at Gwinnett.

BIO UPDATES

Head Coach Damon Stoudamire • 2nd season at Tech

ell-known throughout the basketball world for his success as a player and coach at the collegiate and professional levels, Pall-known infoughout the basketball world for his species at a page and basketball history on March 14, 2023.

Damon Stoudamire became the 15th head coach in Georgia Tech men's basketball history on March 14, 2023.

In his first year on The Flats, the former collegiate All-American and NBA standout remade the Tech roster and guided the Yellow Jackets to three victories over top-25 teams and and wins over three ACC teams that advanced to the Sweet 16 of the NCAA Tournament - Duke, North Carolina and Clemson.

Stoudamire came to Georgia Tech after most recently serving as an assistant coach of the Boston Celtics, who sat atop the NBA's Atlantic Division standings at the time of his hiring at Tech. He was with the Celtics for nearly two seasons (2021-22 and 2022-23), after a successful five-season stint as the head coach at Pacific (2016-21). At Pacific, he was named West Coast Conference Coach of the Year in 2020 after leading the Tigers to a 23-10 record in 2019-20, good for the program's best winning percentage (.697) in 15 years, and a third-place finish in the powerful WCC (behind only national powers Gonzaga and St. Mary's). He also was honored with the Ben Jobe Award, given annually to the nation's top minority head coach.

Stoudamire established himself as one of his generation's premier players when he was a three-time all-conference performer, the 1995 Pac 10 co-Player of the Year and a consensus first-team All-American at Arizona, where he played for four seasons from 1991-95. After helping lead the Wildcats to the Final Four as a junior in 1994, he capped his collegiate career by averaging 22.8 points per game, en route to the co-conference Player of the Year and consensus first-team All-America recognition in 1995. He was a finalist for 1995 Wooden Award (National Player of the Year).

At the conclusion of his Arizona career, Stoudamire was the Wildcats' all-time leader in 3-pointers made (272) and ranked second in points (1,849) and fourth in assists (663). He was the only player in Arizona history with two 40-point games.

His amateur career also included helping lead the United States to the gold medal in the 1993 World University Games (where he led the team in assists and steals despite being the youngest player on the roster) and the bronze at the 1994 Goodwill Games.

Stoudamire was selected by the Toronto Raptors with the seventh overall pick in the 1995 NBA Draft and averaged 13.4 points and 6.1 assists per game over the course of a 13-year professional playing career that included stints with the Raptors (1995-98), Portland Trail Blazers (1998-05), Memphis Grizzlies (2005-08) and San Antonio Spurs (2008). He was named the 1996 NBA Rookie of the Year after averaging 19 points and 9.3 assists per game in his first NBA campaign, the first of fourstraight seasons that he averaged at least 17 points and eight assists per contest.

Following the conclusion of his NBA playing career in 2008, Stoudamire immediately embarked on his coaching career, beginning as director of player development at Rice in 2008-09. He then went on to serve as an assistant coach with the Memphis Grizzlies for two seasons (2009-11), before getting back into the college game with stints as an assistant at Memphis (2011-13), his alma mater Arizona (2013-15) and again at Memphis (2015-16).

After helping lead Memphis and Arizona to four conference championships (two Conference USA titles at Memphis, two Pac-12 crowns at Arizona) and four NCAA Tournament berths (including back-to-back Elite Eight appearances at Arizona) in six seasons, Stoudamire was hired as the head coach at Pacific in 2016. He inherited a program coming off an 8-20 campaign and quickly built it into a WCC contender, highlighted by the 23-10 campaign in 2019-20. The Tigers' 11-5 conference record that season remains their most-ever wins in WCC play. Combined with a 9-9 record in league play in 2017-18, Stoudamire led Pacific to its only two .500-or-better conference records since the Tigers joined the WCC in 2013-14.

After posting a 9-9 overall record during the Covid-shortened 2020-21 season, Stoudamire returned to the NBA as an assistant coach for the Celtics. In his first season in Boston, he helped lead the Celtics to the 2022 NBA Finals. The Celtics stood in first place in the Atlantic Division and in second both in the Eastern Conference and in the NBA's overall league standings at the time he took the Tech position. With Boston, he coached a pair of metro-Atlanta natives in Malcolm Brogdon (Norcross, Ga.) and Jaylen Brown (Alpharetta, Ga.).

A Portland, Ore. native, Stoudamire, 50, graduated from Woodrow Wilson High School in 1991 and earned his bachelor's degree from Arizona in 2008. He has a daughter, Kemeco, and two sons, Damon and Brandon.

Stoudamire as a Head Coach

Season	School	Overall	Conference	Postseason
2016-17	Pacific	*11-22	*4-14 / 9th	*on-court record
2017-18	Pacific	14-18	9-9 / t4th	
2018-19	Pacific	14-18	4-12 / 9th	
2019-20	Pacific	23-10	11-5 / t3rd	
2020-21	Pacific	9-9	6-7 / 5th	
at Pacific	5 years	71-77	34-47	
2023-24	Georgia Tech	14-18	7-13	
2024-25	Georgia Tech	2-2	0-0	
at Georgia Tech	2nd year	16-20	7-13	
CAREER	7th year	87-97	41-60	

Stoudamire Coaching Resume

- · Georgia Tech, head coach (2023-present)
- Boston Celtics, assistant coach (2021-23)
- · Pacific, head coach (2016-21)
- Memphis, assistant coach (2015-16)
- Arizona, assistant coach (2013-15)
- Rice, director of player development (2008-09)
- Memphis, assistant coach (2011-13)
- Memphis Grizzlies, assistant coach (2009-11)

Honors: All-Pac-10 Conference (1993, 1994, 1995), Pac-10 Co-Player of the Year (1995), Consensus first-team All-American (1995), finalist for the Wooden Award (1995), West Coast Conference Coach of the Year (2020), Ben Jobe Award (2020)

Playing Experience: Lettered four years at Arizona (1991-95), Toronto Raptors (1995-98), Portland Trail Blazers (1998-2005), Memphis Grizzlies (2005-08), San Antonio Spurs (2008)

Coaching Staff

KARL HOBBS

Associate Head Coach • 2nd season at Tech

Karl Hobbs, who directed George Washington to three straight NCAA Tournament appearances as a head coach, captured two national titles as an assistant at Connecticut and helped Rutgers to three post-season appearances in his most recent stop, joined the Georgia Tech men's basketball staff as associate head coach in April of 2023.

Hobbs has 36 seasons of Division I coaching experience and 21 post-season appearances on his resume, and comes to The Flats following seven seasons as associate head coach at Rutgers. He helped guide the Scarlet Knights to post-season appearances each of the past three seasons, including back-toback appearances in the NCAA Tournament in 2021 and 2022. marking the first time RU made the big dance in consecutive seasons since 1976. Hobbs helped Rutgers snap a 30-year NCAA Tournament drought when the Scarlet Knights earned a berth in the 2021 the NCAA Tournament, their first appearance since 1991

B.J. ELDER

Assistant Coach • 6th season at Tech

A standout member of the Yellow Jackets' 2004 NCAA runner-up team, B.J. Elder joined the men's basketball staff in July of 2019 as associate director of player personnel. He was elevated to assistant coach in December 2023

A veteran of 10 years in European professional basketball following his stellar Tech career, Elder, 38, came to Tech following three seasons as assistant boys' basketball coach at Clarkston High School. He has served as the basketball staff's liaison with academic services, campus housing and dining, media and marketing, as well as spearheading outreach to former Tech

PERSHIN WILLIAMS

Assistant Coach • 2nd season at Tech

A former graduate assistant with the Georgia Tech men's basketball program, Pershin Williams joined the Yellow Jackets' men's basketball staff as assistant coach in April of 2023 following four seasons on the bench at Kennesaw State.

Now with 12 years of full-time college coaching experience, Williams helped head coach Amir Abdur-Rahim build the KSU program into a championship team in the Atlantic Sun Conference and an NCAA Tournament team in 2023. KSU went 26-9 last season, 15-3 in the A-Sun, and three Owls earned all-conference recognition after being picked to finish eighth in the pre-season conference poll.

NATE BABCOCK

Assistant Coach • 2nd season at Tech

After two seasons as an assistant coach with the Grand Rapids Gold in the G League, Nate Babcock joined the Georgia Tech men's basketball staff as quality control coach in June of 2023. He returns to the collegiate ranks after nine years on the professional level.

Prior to his time in Grand Rapids, the G League affiliate of the Denver Nuggets, Babcock spent seven years in various support roles in the NBA and G League. He joined the Gold after three years as the special assistant to the head coach with the Atlanta. Hawks organization where he assisted with player development as well as opponent scouting and game preparation

BONZI WELLS

Assistant Coach • 2nd season at Tech

A 12-year veteran of professional basketball, including 10 in the National Basketball Association, Bonzi Wells joined the Georgia Tech men's basketball staff as an assistant coach in August of 2023. Wells will concentrate his efforts on player development and on-court coaching.

Wells, 46, came to Tech following two seasons as the head coach at Division II LeMoyne-Owen College in Memphis, Tenn., where he led the Magicians to a 34-23 record across his two years, including an 18-11 mark in 2022-23.





BIO UPDATES (see game-by-game stats and career highs in stat pack)

1 • Naithan George • G • 6-3 • 185 • So.

- Tech's top point guard in his second season on The Flats ... Has started the Yellow Jackets' last 32 games, and this season is averaging 30.7 minutes
- Off to a strong start with 23 assists against nine turnovers through four games (5.8 apg 5th in ACC), and is averaging 8.5 points
- Tallied a season-high 16 against Texas Southern
- Has had 13 games of six or more assists in his career, including three this season (career high is 11 against Notre Dame last Jan. 9)
- Scored in double digits 13 times in his Tech career, including a career-high of 24 in an ACC Tournament loss to Notre Dame last March
- Has hit 26.3 percent of his threes so far this season (0-for-5 vs. Georgia)
- Started Tech's final 28 games in 2023-24, averaging 29.8 minutes and playing well in Tech's ACC wins (10.6 ppg, 4.8 rpg, 47.4 pct. FG)
- Averaged 9.3 points and 4.6 assists (No. 2 in the ACC) in all games; 9.8 points and 5.0 assists (No. 2 in the ACC) in conference games
- Posted Tech's highest assist average (4.66) for a freshman since Javaris Crittenton in 2006-07 (5.75), and was Tech's first freshman since 2008-09 (Iman Shumpert) to have 100 or more assists (135)
- Owned the ACC's third-best assist-turnover ratio in conference games (2.38-1) ... Ranked No. 8 in all games (2.25-1)
- Finished his freshman year with a flurry, scoring a season-high 24 points (8-13 FG, 5-8 3-pt FG, 3-3 FT) with seven assists in Tech's ACC Tournament loss to Notre Dame ... Averaged 15.8 points (24-44 FG, 7-14 3-pt FG) and 4.8 assists over the final four games
- Scored 10 of his season-high 20 points in the final 22 seconds of regulation and final minute of second OT to lift Tech over Clemson ... Scored the winning basket vs. North Carolina with a left-handed layup over Armando Bacot
- Attended Canyon International Academy in Glendale, Ariz., his last three years of high school
- First freshman to start at point guard for Tech since Jose Alvarado, though he did not see action until the fourth game of the season
- Plays with high energy and has a tremendous work ethic ... Committed to playing both ends of the floor.
- Chose Tech over offers from Texas A&M Corpus Christi, Sam Houston State, Seattle

2 • Javian McCollum • G • 6-2 • 175 • Sr. (TR)

- Name pronounced "JAY-vee-un muh-CALL-um"
- Transfer from Oklahoma who has been in Tech's starting lineup all four games to date
- Has reached double-figures in all four games and is No. 2 on Tech's scoring chart at 14.8 points per game
- Passed the 1,000-career-point milestone in the Jackets' season opener against West Georgia, when he scored 18 points ... Now has 1,049 career points
- Has connected on 48.7 percent of his shots from the floor, 40 percent from three-point range and 86.7 percent from the foul line
- Has connected on 42.9 percent of his shots from the floor, 34.9 percent from three-point range and 89.9 percent from the free throw line in his career (including Tech)
- Played one season at Oklahoma (2023-24) after competing for two years at Siena in Albany, N.Y.
 ... Has one season of eligibility at Tech
- No. 31 in ESPN's transfer portal ranking, and 247Sports deemed him No. 2 among transfers into ACC programs
- Averaged 12.2 points and 3.1 assists per game over his college career prior to Tech over 81 games (57 starts)
- Earned 2023-24 All-Big 12 honorable mention honors in 2023-24
- Appeared in 30 games (30 starts) last year at OU, averaging 13.3 points, 3.4 assists, 2.6 rebounds and 0.8 steals per outing
- Shot 40.4 percent (132-327) from the field, 31.4 percent (54-172) from deep and a schoolrecord 94.3 percent (82-87) from the free throw line ... Made a program record 39 consecutive free throws
- Has scored in double digits 48 times in his career, including 50 of 59 games over the last twoplus seasons

3 • Jaeden Mustaf • G • 6-5 • 210 • Fr.

- Consensus four-star combo guard with excellent size, court vision, play-making and shooting abilities... Name pronounced "JAY-dun MOO-stoff"
- Played in Tech's first game against West Georgia, missed the next two with a thumb injury before returning to play limited minutes vs. Georgia
- Ranked No. 58 nationally overall and No. 7 at his position in the 247Sports Composite ranking
- Picked Tech over a top-six list that also included NC State, Maryland, Florida State, Indiana and Arkansas
- Attended Overtime Elite in Atlanta for his senior year after spending his junior season at Carmel Christian School in Matthews, N.C.
- Averaged 10.2 points, 5.6 assists and 3.8 rebounds over 16 games with the City Reapers team
 Improved to 11.1 points, 6.1 assists and 4.3 rebounds over eight games in the City Reapers' run to the finals, where they defeated RWE to win the OTE title
- Earned all-state honors at Carmel Christian and led his team to a 28-4 record and a berth in the state championship game ... Averaged 15.9 points, 5.8 rebounds and 3.8 assists per game at Carmel in 2022-23
- Prior to that, attended DeMatha Catholic High School in Hyattsville, Md., where he averaged 8.5 points, 3.8 rebounds and 2.3 assists in 2021-22 as a sophomore
- Son of former Maryland star Jerrod Mustaf

12 • Ryan Mutombo • C • 7-2 • 255 • Gr. (TR)

- Atlanta high school star who returned home to play at Georgia Tech following three seasons at Georgetown ... Has one season of eligibility at Tech ... Last name pronounced "moo-TOM-bo"
- Played a total of 54 games, making one start, over three seasons with the Hoyas ... Averaged 8.1 minutes per game, 3.3 points and 2.3 rebounds ... Connected on 51.8 percent of his shots from the floor
- Appeared in 15 games, playing a total of 55 minutes ... Scored 11 points on the season and contributed 18 rebounds, a steal and a block ... Recorded a season-high four points and three rebounds in win over Le Moyne (Nov. 7)
- A product out of the Lovett School in Atlanta, was named All-State first team at center by the Atlanta Journal Constitution his senior season
- Surpassed the 1,500-point milestone at the Lovett School ... Was a 4-star prospect in the class of 2021 ranked No. 112 nationally by 247Sports, No. 17 among centers
- Son of the late Georgetown and Atlanta Hawks star Dikembe Mutombo

11 • Baye Ndongo • F • 6-9 • 240 • So.

- Name pronounced "BYE NDONG-go" ... Pronounce the "N" with no vowel before or after
- Voted second-team Preseason All-ACC for 2024-25
- Scored in double digits in all four games, posting double-doubles vs. North Florida (20 pts/10 reb) and Texas Southern (19/11)
- Now has eight career double-doubles, including six as a freshman
- Has made 47.7 percent of his shots from the floor, including both of his three-point attempts, and has eight assists against six turnovers
- Made the ACC's All-Freshman team in 2024, first Jacket to do so since Josh Okogie in 2017 ...
 Fianlist for the Kyle Macy Award (top freshman in Division I)
- Played and started last 29 games after missing the first three and most of the pre-season with a hand injury ... Excellent defender and rebounder who is difficult to stop around the basket
- Tech's top rebounder at 8.2 per game and No. 2 scorer at 12.4 points per game ... Ranks No. 7 in the ACC in rebound average, No. 6 in offensive rebounds (2.55 per game), No. 2 in field goal percentage (55.8) and No. 12 in blocked shots (1.10 per game)
- Finished No. 3 among freshmen nationally in rebound average and No. 2 in field goal percentage
- One of two freshmen in the nation (JT Toppin of New Mexico was the other) to average at least 12.4 points, 8.2 rebounds, 1.1 blocks and hit 55 percent from the floor
- Only Chris Bosh and Derrick Favors exceeded Ndongo's numbers in those categories as freshmen at Tech
- \bullet Averaged 12.6 points and 7.7 rebounds in ACC games and hit 55.4 percent from the floor
- Named ACC Rookie of the Week three times, most recently after making the all-tournament team at the Diamond Head Classic (18.0 ppg, 9.3 rpg, 23-26 FG, 8-9 FT) ... That included a 22-point, 12-rebound game in the semifinals vs. Hawaii ... Scored 20 with eight boards against Nevada
- Had his breakout game Dec. 2 vs. No. 7 Duke with 21 points (9-11 FG), 5 rebounds, 4 blocked shots, 2 assists ... Named ACC Rookie of the Week after that effort
- Notched first career double-double Dec. 16 against Penn State with 12 points and 19 rebounds
 Tied for most rebounds ever by a Tech freshman ... Again named ACC Rookie of the Week for that performance
- Has a 7-foot, 2-inch wingspan ... Grew up in a soccer family, but an older sister persuaded him to try basketball at age 14
- Played the 2022-23 season at Putnam (Conn.) Science Academy, helping lead the team to its fourth national prep school championship in five years (38-3 record in 2022-23)
- Played for Senegal's U19 team in the U19 World Cup in 2021

BIO UPDATES (see game-by-game stats and career highs in stat pack)

35 • Emmer Nichols • F • 6-6 • 223 • r-So.

- Non-scholarship player who joined the Tech program for the fall, 2022 semester ... Redshirted the 2022-23 season
- Played in two games ... Saw the first action of his career Nov. 22 at Cincinnati (two minutes, one rebound)
- Suffered a broken leg on Jan. 19 and was sidelined the remainder of the season
- Versatile player and left-handed shooter who is skilled in all facets of the game
- No. 42-ranked player in the state of California according to Max Preps
- Played four years at Sacred Heart Preparatory School, serving two years as team captain
- Helped Sacred Heart to a pair of league championships, including a Central Coast Section title in 2021
- As a senior, led SHP to a 25-5 record overall as a senior and 14-0 mark in its league
- Earned second-team Central Coast Section WBAL all-league, first-team all-league in 2020 and 2022 (MVP and defensive player of the year in 2022)

9 • Luke O'Brien • F • 6-8 • 225 • Sr. (TR)

- Transfer from Colorado who played four seasons and was a key rotation player the last three for the Buffaloes ... Steadily improved and saw more playing time with each season
- Played well in Tech's first two games, getting eight points and 10 rebounds against West Georgia, 15 points and eight boards against North Florida ... Missed the Texas Southern game with an ankle injury
- · Came back to get six points and six boards vs. Georgia
- Has hit 52.2 percent of his shots from the floor, 3-of-10 on threes
- Played in 111 games and made 29 career starts at Colorado, 19 of those last season ... Averaged 4.8 points and 3.7 rebounds for this career, hitting 44 percent of his shots from the floor and 35 percent from three-point range
- Helped Colorado reach the NCAA Tournament twice in his time as a Buffalo
- Helped lead Colorado to the NCAA Tournament, the championship game of the Pac-12 Tournament and a program-record 26 victories in 2023-24
- Averaged a career-best 6.7 points and 3.8 rebounds per game in 2023-24 ... Played 35 games, starting 19, and averaged 23.6 minutes
- Started the Buffaloes' final 10 games, playing 30 or more minutes in three
- Connected on 45.6 percent of his shots from the floor, 37.6 percent from three-point range and 65.8 percent from the foul line
- Scored in double digits 10 times, two of those against Pac-12 teams and one in Colorado's second-round NCAA Tournament win over Florida, when he went 5-for-5 from the floor and scored

45 • Dorvan Onwuchekwa • C • 6-11 • 240 • Fr.

- Name pronounced "DOR-ee-un ON-woo-CHECK-wuh" ... Teammates call him "D.O."
- Played in all four games to date, starting the last two against Texas Southern and Georgia
- Set season highs of seven points and 11 boards vs. Georgia after grabbing nine rebounds against TSU ... Grabbed seven boards against West Georgia
- Three-star center prospect who attended the Faith Family Academy of Oak Cliff in Dallas, Texas
- Ranked No. 112 nationally by 247Sports Composite, No. 19 at his position and No. 7 overall in
- Helped Faith Family Academy at Oak Cliff to a 118-24 record over four years under head coach Brandon Thomas, and a perfect 34-0 mark in district play
- The Eagles won University Interscholastic League 4A state titles in 2022, 2023 and 2024, and lost in the state semifinals his freshman year
- Earned all-state honors by the Texas Association of Basketball Coaches, and was named to the all-Dallas metro team (2nd-team in 2023, 1st-team in 2024) by the Dallas Morning News ... Selected to the 4A Boys all-tournament team in 2023 and 2024
- Was a McDonald's All-American game nominee
- In the final two games of Faith Family Academy's 2023 title run, he scored 34 points and had 28 rebounds, seven assists and five blocks

31 • Duncan Powell • F • 6-8 • 235 • r-Jr. (TR)

- Former top-100 high school prospect who transferred to Tech from Sacramento State
- Played in the first three games off the bench, averaging just under 15 minutes and 5.7 points with 3.0 rebounds per game ... Did not play against Georgia
- Frontcourt player who has two years of Division I collegiate experience, having spent two years (red-shirted one year) at North Carolina A&T
- Played in 29 games, including 23 starts last season at Sac State ... Missed the final five games of the season with injury
- Was the Hornets' leading scorer (12.1 ppg) and rebounder (7.0 rpg) ... The rebounds ranked sixth in the Big Sky Conference
- Also averaged 2.0 assists and 26.5 minutes while shooting 49 percent (130-264) from the field and 69 percent (76-111) from the free throw line ... Averaged 3.8 trips to the free throw line per
- · Scored in double figures 21 times, pulled 10-plus rebounds six times, and had five double-
- Played in 30 games for North Carolina A&T in 2022-23, including four starts ... Named to the CAA all-Rookie team ... Averaged 8.0 points, 5.7 rebounds, 0.7 steals, 0.7 blocked shots and $22.5 \ \mathrm{minutes} \ \mathrm{per} \ \mathrm{game} \ \mathrm{while} \ \mathrm{shooting} \ 42 \ \mathrm{percent} \ \mathrm{from} \ \mathrm{the} \ \mathrm{field}$
- · Saw his minutes steadily increase as the season went on, scoring in double figures and playing at least 30 minutes each of the last five games
- Born in Conover, N.C., but went to high school at DeSoto High School in DeSoto, Texas ... During his junior season of ball at DeSoto, he averaged 21.1 points, 8.2 rebounds and 5.0 assists, then was sidelined his senior year due to injury
- Ranked No. 84 overall in the 2021 class according to ESPN

14 • Kowacie Reeves, Jr. • F • 6-7 • 205 • Sr.

- First name prnounced "ko-WAY-see" ... Teammates and coaches call him "WAY-see
- Steady player on both ends of the floor who has started all 35 games as a Yellow Jacket since transferring from Florida
- Reached double-digits in Tech's first three games this season, averaging 15.7 points per game (No. 2 on Tech's scoring chart), before going just 1-for-6 for two points vs. Georgia
- Realiable three-point shooter who led the Jackets last season, and has hit 29.6 percent so far this season, ranking among the ACC's top five in three-pointers attempted, top 15 in three-pointers
- Has blocked seven shots and averaged 3.0 rebounds per game
- No. 3 in Tech's scoring column at 9.8 points per game in 2023-24, hitting double digits in 13
- Established career highs for himself in every statistical category except free throws made and attempted
- Connected on 41.7 percent of his shots from the floor, No. 2 on the team in three-point rate (38.3 pct.) and No. 2 in free throw percentage (84.0 pct.)
- No. 3 on the team blocked shots (16) and fourth in steals (16)
- Averaged 9.2 points and 3.7 rebounds in ACC games, while connecting on 40.7 percent from the floor and team-high 41.3 percent on threes
- Has 125 three-point field goals in his college career, including 59 in 35 games at Tech, more threes than in either of his first two full seasons in college
- Surpassed 700 points for his career at Miami, now at 783
- Tallied 14 points (5-7 FG, 4-5 3pt FG) with four rebounds in his ACC debut vs. Duke ... Scored 15 with five boards vs. Penn State ... Had 18 points with six boards at Florida State ... Had 15 points on five three-pointers at Clemson
- Former four- and five-star-rated recruit from Georgia who played two seasons at Florida before transferring to Georgia Tech ... Helped lead Florida to appearances in the NIT both of his seasons in Gainesville ... Averaged 7.1 points and 2.1 rebounds in 60 games (17 starts), averaging 17.5 minutes per game

33 • Marcos San Miguel • G • 6-4 • 203 • So.

- Second-year non-scholarship student-athlete from Campbell High School in Smyrna
- Saw action in one game (Alabama A&M) ... Took two shots but did not score, and grabbed a rebound in 1:55
- Four-year varsity letterwinner in basketball at Campbell High School, serving as team captain three years ... Helped the Spartans to a 17-12 overall record as a senior
- Graduated from Campbell with a 4.77 weighted GPA ... Also served in IB Leadership Core Team, Human Rights Club (Vice President), Interact Service Club, Chess Club, Academic Quiz Bowl, National Honor Society, Spanish Honor Society, Campbell Fellowship
- Gold Scholar at Georgia Tech enrolled in computer science with a minor in Spanish
- Officiates youth basketball in his spare time for East Marietta Basketball, Inc. ... Founded and leads organization called Take a Charge National Fundraising Campaign, in which he seeks donations for each charge he takes in basketball games, originating to raise funds for a friend who suffered a traumatic brain injury playing football, with additional funds directed toward people in need



BIO UPDATES (see game-by-game stats and career highs in stat pack)

30 • Ibrahim Souare • F • 6-9 • 225 • r-Fr.

- Name pronounced "EE-bruh-HEEM SWAR-ay (rhymes with soiree)"
- Power forward prospect from Guinea who was recruited out of Canyon International Academy in Glendale, Ariz.
- Played in three games off the bench, grabbing eight total rebounds in 11-plus minutes of action
- Enrolled for fall semester and eligible to play in 2023-24 ... Took a red-shirt year and did not see action in 2023-24
- Measured 7-2 wingspan, 30-inch vertical leap ... Listed at 6-foot-7 for the FIBA 2022 U18 Championship, grown two inches since then
- Averaged 11.7 points, 7.7 rebounds and 1.7 assists for Guinea in the 2022 FIBA U18 African Championship in Madagascar ... Averaged 29.3 minutes over six games

10 • Darrion Sutton • F • 6-8 • 205 • Fr.

- Four-star forward prospect from the St. Louis, Mo., area who spent his senior year at Overtime Elite in Atlanta after his game and his recruitment took off over the summer of 2023 ... Left-handed shooter ... First name pronounced "DARE-ee-on"
- Played in the opener against West Georgia, missed the last three with a hamstring injury
- Ranked No. 98 nationally in the 247Sports Composite rankings, No. 24 among small forwards and No. 11 overall in the state of Georgia
- Chose the Yellow Jackets over Michigan and Missouri
- Averaged 10.6 points, 8.2 rebounds and 3.5 assists over a 17-game schedule for Team RWE at Overtime Elite in 2023-24, hitting 58.4 percent of his shots from the floor
- Helped RWE advance to the championship series of the OTE playoff, averaging 3.7 points, 4.0 rebounds and 2.3 assists over seven games
- Played his junior year at Denver (Colo.) Accelerated Way ... Participated in the NBPA Top 100 Camp and Pangos All-American Camp in the summer of 2023

0 • Lance Terry • G • 6-3 • 200 • Sr.

- Experienced and versatile guard who has returned from a red-shirt year in 2023-24... Recovered
 from a pre-season injury that forced him to miss the first eight games of last season, but elected to
 red-shirt and return to action in 2024-25
- Has averaged 14.0 points in four games, all off the bench, including double-figure efforts against North Florida (14), Texas Southern (13) and Georgia (20)
- Hitting a team-high 52.8 percent of his shots from the floor, 40.9 percent from three-point range (9-of-22) and 9-of-10 from the free throw line
- Has 948 career points in college, second on the team behind Javian McCollum, and 144 career three-point field goals
- Atlanta-area high school product who played three seasons at Gardner-Webb University before transferring to Georgia Tech prior to the 2022-23 season
- No. 2 on the team in scoring at 10.1 points per game in 2022-23 while hitting 42.1 percent
 of his shots from the floor, 38.8 from three-point range (top percentage on the team) and 81.4
 percent from the foul line
- Averaged 11.4 points in ACC games (No. 2 on the team), connecting on 41.3 percent from the floor, a team-high 42.1 from three-point distance and 79.4 percent from the free throw stripe
- Was a key figure both as a starter and a reserve offensively, and his best offensive games occurred in Tech's seven ACC wins (tournament win included)
- In those seven wins, averaged 17.7 points, connected on 47.3 percent of his field goals, and 52.1 percent of his threes, playing the full 40 minutes in all but the Syracuse game, in which he was subbed out with 56 seconds left when the Jackets emptied the bench
- Started 21 of the 29 games he played, including 15 ACC games (regular season plus tournament)
- Thirteen double-figure scoring games altogether in 2022-23, eight in ACC games

32 • Dyllan Thompson • G/F • 6-7 • 215 • Fr.

- Wing player who committed to the Yellow Jackets in June of 2024 and enrolled for the fall semester as a freshman
- Attended Second Baptist School in Houston his junior and senior years
- Led his team in scoring at 18 points per game, and averaged 7.3 rebounds and 2.5 assists per game as a senior, helping the Eagles post a 29-9 overall record and a 13-1 mark in their district
- Also connected on 35 percent of his three-point tries (175 attempts) and 80 percent of his free throws
- Made the all-tournament team for the Texas Association of Private and Parochial Schools postseason tournament
- Selected second-team all-state and first-team all-district as a junior
- Also competed in the high jump for Second Baptist's track and field team
- Played for John Lucas' Nike EYBL team, JL3 ... Participated in the 2023 NBPA Top 100 camp in Orlando. Fla
- Prior to Second Baptist, attended St. Anne's Belfield in Charlottesville, Va., where he averaged 3.2 points and 2.7 rebounds over 25 games in 2021-22
- Son of former USC All-American and 9-time WNBA all-star Tina Thompson



2024-25 SEASON STATISTICS AND RESULTS

Game Records

Record Neutral Overall Home Away ALL GAMES 2-2 2-2 0-0 0-0 CONFERENCE 0-0 0-0 0-0 0-0 2-2 NON-CONFERENCE 2-2 0-0 0-0

Score by Periods

Team	1st	2nd	ОТ	тот
Georgia Tech	167	161	0	328
Opponents	134	172	0	306

Team Box Score

Na	o. Player			Tota	ıl	3-Poir	3-Point		F-Throw		Rebounds											
NO.	Player	GP-GS	MIN	AVG	FG-FGA	FG%	3FG-3FGA	3FG%	FT-FTA	FT%	OFF	DEF	тот	AVG	PF	DQ	Α	то	BLK	STL	PTS	AVG
11	NDONGO, Baye	4-4	121:40	30.4	21-45	.467	2-3	.667	19-25	.760	8	24	32	8.0	13	0	8	6	4	3	63	15.8
2	MCCOLLUM, Javian	4-4	125:27	31.4	19-39	.487	8-20	.400	13-15	.867	1	15	16	4.0	10	1	15	12	1	6	59	14.8
0	TERRY, Lance	4-0	97:60	24.5	19-36	.528	9-22	.409	9-10	.900	2	8	10	2.5	11	0	6	5	0	1	56	14.0
14	REEVES JR., Kowacie	4-4	108:13	27.1	19-47	.404	8-26	.308	3-4	.750	4	8	12	3.0	9	0	6	2	7	3	49	12.3
9	O'BRIEN, Luke	3-2	72:45	24.3	12-23	.522	3-10	.300	2-3	.667	7	17	24	8.0	9	1	2	4	1	0	29	9.7
1	GEORGE, Naithan	4-4	122:59	30.7	10-34	.294	5-19	.263	9-11	.818	1	9	10	2.5	6	0	23	9	1	3	34	8.5
31	POWELL, Duncan	3-0	37:46	12.6	6-18	.333	1-7	.143	4-7	.571	6	3	9	3.0	5	0	1	1	0	0	17	5.7
45	ONWUCHEKWA, Doryan	4-2	69:28	17.4	7-17	.412	1-6	.167	0-6	.000	10	18	28	7.0	10	0	3	2	2	1	15	3.8
3	MUSTAF, Jaeden	2-0	25:38	12.8	2-8	.250	0-1	.000	1-2	.500	2	3	5	2.5	2	0	3	1	0	0	5	2.5
30	SOUARE, Ibrahim	3-0	11:32	3.8	0-0	.000	0-0	.000	1-2	.500	3	5	8	2.7	6	0	0	2	0	0	1	0.3
10	SUTTON, Darrion	1-0	06:33	6.6	0-1	.000	0-1	.000	0-0	.000	0	0	0	0.0	2	0	0	1	0	0	0	0.0
Tea	ım										6	10	16					4				
To	tal	4	800		115-268	.429	37-115	.322	61-85	.718	50	120	170	42.5	83	2	67	49	16	17	328	82.0
Ор	ponents	4	800		108-255	.424	24-78	.308	66-100	.660	39	108	147	36.8	77	2	44	41	16	22	306	76.5

Team Statistics

	GATECH	OPP
Scoring	328	306
Points per game	82.0	76.5
Scoring margin	+5.5	-
Field goals-att	115-268	108-255
Field goal pct	.429	.424
3 point fg-att	37-115	24-78
3-point FG pct	.322	.308
3-pt FG made per game	9.3	6.0
Free throws-att	61-85	66-100
Free throw pct	.718	.660
F-Throws made per game	15.3	16.5
Rebounds	170	147
Rebounds per game	42.5	36.8
Rebounding margin	+5.8	-
Assists	67	44
Assists per game	16.8	11.0
Turnovers	49	41
Turnovers per game	12.3	10.3
Turnover margin	-2.0	-
Assist/turnover ratio	1.4	1.1
Steals	17	22
Steals per game	4.3	5.5
Blocks	16	16
Blocks per game	4.0	4.0
Winning streak	0	-
Home win streak	0	-
Attendance	17089	0
Home games-Avg/Game	4-4272	0-0
Neutral site-Avg/Game	-	0-0

Team Results

Date	Opponent		Score	Att.
11/06/2024	West Ga.	W	85-62	3530
11/10/2024	North Florida	L	93-105	3553
11/12/2024	Texas Southern	W	81-62	3384
11/15/2024	Georgia	L	69-77	6622



2024-25 SEASON STATISTICS - POINTS/REBOUNDS/ASSISTS

Opponent	Date	Score		0	1	2	3	9	10	11	14	30	31	45
Орроненс	Date	Jeore		TERRY,LANC	GEORGE,NAI	MCCOLLUM,J	MUSTAF,JAE	O'BRIEN,LU	SUTTON, DAR	NDONGO,BAY	REEVES JR.	SOUARE, IBR	POWELL, DUN	ONWUCHEKWA
West Ga.	11/06/2024	85-62	W	9-3-1	7-1-7	18-4-5	4-2-2	8-10-1	0-0-0	10-7-4	15-4-0	1-3-0	9-1-0	4-7-0
North Florida	11/10/2024	93-105	L	14-3-1	5-6-7	14-3-6	DNP	15-8-1	DNP	20-10-3	17-1-3	DNP	4-6-1	4-1-0
Texas Southern	11/12/2024	81-62	W	13-1-2	16-3-6	14-5-1	DNP	DNP	DNP	19-11-1	15-7-3	0-5-0	4-2-0	0-9-1
Georgia	11/15/2024	69-77	L	20-3-2	6-0-3	13-4-3	1-3-1	6-6-0	DNP	14-4-0	2-0-0	0-0-0	DNP	7-11-2

2024-25 SEASON STATISTICS - TEAM GAME-BY-GAME

				Tota	I	3-Pointe	ers	Free th	rows		Reb	ounds	3							
Opponent	Date	Score		FG-FGA	PCT	3FG-3FGA	PCT	FT-FTA	PCT	OFF	DEF	TOT	AVG	PF	Α	то	BLK	STL	PTS	AVG
West Ga.	11/06/2024	85-62	W	33-68	.485	7-27	.259	12-17	.706	13	36	49	49.0	16	20	12	6	5	85	85.0
North Florida	11/10/2024	93-105	L	37-79	.468	13-29	.448	6-12	.500	13	25	38	43.5	20	22	10	2	4	93	89.0
Texas Southern	11/12/2024	81-62	W	22-58	.379	11-36	.306	26-34	.765	14	35	49	45.3	19	14	14	5	3	81	86.3
Georgia	11/15/2024	69-77	L	23-63	.365	6-23	.261	17-22	.773	10	24	34	42.5	28	11	13	3	5	69	82.0
Total		328		115-268	.429	37-115	.322	61-85	.718	50	120	170	42.5	83	67	49	16	17	328	82.0
Opponents		306		108-255	.424	24-78	.308	66-100	.660	39	108	147	36.8	77	44	41	16	22	306	76.5

Georgia Tech Averages

Games Played	Points/ game	FG Pct	3FG Pct	FT Pct	Rebounds/ game	Assists/ game	Turnovers/ game	Assist/Turnover ratio	Steals/ game	Blocks/ game
4	82.0	42.9	32.2	71.8	42.5	16.8	12.3	1.4	4.3	4.0



2024-25 SEASON STATISTICS - OPPONENT GAME-BY-GAME

				Tota	I	3-Pointe	ers	Free th	rows		Rebo	ounds	5							
Opponent	Date	Score		FG-FGA	PCT	3FG-3FGA	PCT	FT-FTA	PCT	OFF	DEF	TOT	AVG	PF	Α	то	BLK	STL	PTS	AVG
West Ga.	11/06/2024	85-62	W	23-64	.359	6-15	.400	10-18	.556	6	19	25	25.0	15	10	8	6	6	62	62.0
North Florida	11/10/2024	93-105	L	37-69	.536	9-31	.290	22-29	.759	10	31	41	33.0	14	12	9	4	3	105	83.5
Texas Southern	11/12/2024	81-62	W	22-66	.333	6-14	.429	12-22	.545	14	27	41	35.7	24	12	12	2	8	62	76.3
Georgia	11/15/2024	69-77	L	26-56	.464	3-18	.167	22-31	.710	9	31	40	36.8	24	10	12	4	5	77	76.5
Total		306		108-255	.424	24-78	.308	66-100	.660	39	108	147	36.8	77	44	41	16	22	306	76.5
Georgia Tech		328		115-268	.429	37-115	.322	61-85	.718	50	120	170	42.5	83	67	49	16	17	328	82.0

Opponents Averages

Gam Play		Points/ game	FG Pct	3FG Pct	FT Pct	Rebounds/ game	Assists/ game	Turnovers/ game	Assist/Turnover ratio	Steals/ game	Blocks/ game
	4	76.5	42.4	30.8	66.0	36.8	11.0	10.3	1.1	5.5	4.0

GAME NOTES

2024-25 SEASON STATISTICS - INDIVIDUAL GAME-BY-GAME

#0 TERRY, Lance

				Tota	al	3-Pointe	ers	Free th	nrows		Rebo	unds	5							
Opponent	Date	GS	MIN	FG-FGA	PCT	3FG-3FGA	PCT	FT-FTA	PCT	OFF	DEF	тот	AVG	PF	Α	то	BLK	STL	PTS	AVG
West Ga.	11/06/2024		23:32	4-7	.571	1-3	.333	0-0	.000	1	2	3	3.0	3	1	1	0	0	9	9.0
North Florida	11/10/2024		25:01	5-10	.500	4-7	.571	0-0	.000	0	3	3	3.0	2	1	3	0	1	14	11.5
Texas Southern	11/12/2024		24:38	3-8	.375	2-7	.286	5-6	.833	1	0	1	2.3	2	2	1	0	0	13	12.0
Georgia	11/15/2024		24:49	7-11	.636	2-5	.400	4-4	1.000	0	3	3	2.5	4	2	0	0	0	20	14.0
Totals		0	97:60	19-36	.528	9-22	.409	9-10	.900	2	8	10	2.5	11	6	5	0	1	56	14.0

Games Played	Minutes/ game	Points/ game	FG Pct	3FG Pct	FT Pct	Rebounds/ game	Assists/ game	Turnovers/ game	Assist/Turnover ratio	Steals/ game	Blocks/ game
4	24.5	14.0	52.8	40.9	90.0	2.5	1.5	1.3	1.2	0.3	0.0



#1 GEORGE, Naithan

				Tota	al	3-Pointe	ers	Free th	rows		Rebo	unds	5							
Opponent	Date	GS	MIN	FG-FGA	PCT	3FG-3FGA	PCT	FT-FTA	PCT	OFF	DEF	гот	AVG	PF	Α	то	BLK	STL	PTS	AVG
West Ga.	11/06/2024	*	23:04	2-6	.333	1-3	.333	2-3	.667	0	1	1	1.0	1	7	1	0	0	7	7.0
North Florida	11/10/2024	*	35:27	2-5	.400	1-3	.333	0-0	.000	0	6	6	3.5	3	7	1	0	1	5	6.0
Texas Southern	11/12/2024	*	36:34	3-9	.333	3-8	.375	7-8	.875	1	2	3	3.3	0	6	3	0	1	16	9.3
Georgia	11/15/2024	*	27:54	3-14	.214	0-5	.000	0-0	.000	0	0	0	2.5	2	3	4	1	1	6	8.5
Totals		4	122:59	10-34	.294	5-19	.263	9-11	.818	1	9	10	2.5	6	23	9	1	3	34	8.5

. , .											
Games Played	Minutes/ game	Points/ game	FG Pct	3FG Pct	FT Pct	Rebounds/ game	Assists/ game	Turnovers/ game	Assist/Turnover ratio	Steals/ game	Blocks/ game
4	30.7	8.5	29.4	26.3	81.8	2.5	5.8	2.3	2.6	0.8	0.3

GAME NOTES

2024-25 SEASON STATISTICS - INDIVIDUAL GAME-BY-GAME

#2 MCCOLLUM, Javian

				Tota	al	3-Pointe	ers	Free th	rows		Rebo	unds	5							
Opponent	Date	GS	MIN	FG-FGA	PCT	3FG-3FGA	PCT	FT-FTA	PCT	OFF	DEF	тот	AVG	PF	Α	то	BLK	STL	PTS	AVG
West Ga.	11/06/2024	*	30:05	7-12	.583	3-6	.500	1-1	1.000	1	3	4	4.0	0	5	3	0	4	18	18.0
North Florida	11/10/2024	*	33:22	5-9	.556	2-4	.500	2-2	1.000	0	3	3	3.5	3	6	3	0	0	14	16.0
Texas Southern	11/12/2024	*	30:23	4-9	.444	2-5	.400	4-5	.800	0	5	5	4.0	2	1	4	1	0	14	15.3
Georgia	11/15/2024	*	31:36	3-9	.333	1-5	.200	6-7	.857	0	4	4	4.0	5	3	2	0	2	13	14.8
Totals		4	125:27	19-39	.487	8-20	.400	13-15	.867	1	15	16	4.0	10	15	12	1	6	59	14.8

Games Played	Minutes/ game	Points/ game	FG Pct	3FG Pct	FT Pct	Rebounds/ game	Assists/ game	Turnovers/ game	Assist/Turnover ratio	Steals/ game	Blocks/ game
4	31.4	14.8	48.7	40.0	86.7	4.0	3.8	3.0	1.3	1.5	0.3



#3 MUSTAF, Jaeden

				Tota	al	3-Pointe	ers	Free th	rows	R	lebo	unds	5					
Opponent	Date	GS	MIN	FG-FGA	PCT	3FG-3FGA	PCT	FT-FTA	PCT	OFF I	DEF	тот	AVG	PF	A TO) BLK	STL	PTS AVO
West Ga.	11/06/2024		14:50	2-5	.400	0-0	.000	0-0	.000	1	1	2	2.0	0	2 (0 (0	4 4.0
Georgia	11/15/2024		10:48	0-3	.000	0-1	.000	1-2	.500	1	2	3	2.5	2	1 :	L 0	0	1 2.5
Totals		0	25:38	2-8	.250	0-1	.000	1-2	.500	2	3	5	2.5	2	3 1	L O	0	5 2.5

,											
Games Played	Minutes/ game	Points/ game	FG Pct	3FG Pct	FT Pct	Rebounds/ game	Assists/ game	Turnovers/ game	Assist/Turnover ratio	Steals/ game	Blocks/ game
2	12.8	2.5	25.0	0.0	50.0	2.5	1.5	0.5	3.0	0.0	0.0

GAME NOTES

2024-25 SEASON STATISTICS - INDIVIDUAL GAME-BY-GAME

#9 O'BRIEN, Luke

				Tota	al	3-Pointe	ers	Free ti	nrows		Rebo	und	S							
Opponent	Date	GS	MIN	FG-FGA	PCT	3FG-3FGA	PCT	FT-FTA	PCT	OFF	DEF	тот	AVG	PF	Α	то	BLK	STL	PTS	AVG
West Ga.	11/06/2024	*	21:46	4-9	.444	0-4	.000	0-1	.000	1	9	10	10.0	1	1	2	0	0	8	8.0
North Florida	11/10/2024	*	27:35	6-10	.600	1-3	.333	2-2	1.000	3	5	8	9.0	3	1	1	0	0	15	11.5
Georgia	11/15/2024		23:24	2-4	.500	2-3	.667	0-0	.000	3	3	6	8.0	5	0	1	1	0	6	9.7
Totals		2	72:45	12-23	.522	3-10	.300	2-3	.667	7	17	24	8.0	9	2	4	1	0	29	9.7

Games Played	Minutes/ game	Points/ game	FG Pct	3FG Pct	FT Pct	Rebounds/ game	Assists/ game	Turnovers/ game	Assist/Turnover ratio	Steals/ game	Blocks/ game
3	24.3	9.7	52.2	30.0	66.7	8.0	0.7	1.3	0.5	0.0	0.3



#10 SUTTON, Darrion

				Tot	:al	3-Pointe	ers	Free th	rows	Rebo	ounds					
Opponent	Date	GS	MIN	FG-FGA	PCT	3FG-3FGA	PCT	FT-FTA	PCT	OFF DEF	TOT AVG	PF A	то	BLK S	TL P	TS AVG
West Ga.	11/06/2024		06:33	0-1	.000	0-1	.000	0-0	.000	0 0	0.0	2 0	1	0	0	0.0
Totals		0	06:33	0-1	.000	0-1	.000	0-0	.000	0 0	0.0	2 0	1	0	0	0.0

Games Played	Minutes/ game	Points/ game	FG Pct	3FG Pct	FT Pct	Rebounds/ game	Assists/ game	Turnovers/ game	Assist/Turnover ratio	Steals/ game	Blocks/ game
1	6.6	0.0	0.0	0.0	0.0	0.0	0.0	1.0	0.0	0.0	0.0

GAME N

2024-25 SEASON STATISTICS - INDIVIDUAL GAME-BY-GAME

#11 NDONGO, Baye

				Tota	al	3-Point	ers	Free t	hrows		Rebo	und	s							
Opponent	Date	GS	MIN	FG-FGA	PCT	3FG-3FGA	PCT	FT-FTA	PCT	OFF	DEF	TOT	AVG	PF	Α	то в	LK	STL	PTS	AVG
West Ga.	11/06/2024	*	23:32	3-5	.600	0-0	.000	4-6	.667	1	6	7	7.0	2	4	2	3	0	10	10.0
North Florida	11/10/2024	*	28:50	9-18	.500	1-1	1.000	1-3	.333	3	7	10	8.5	4	3	1	0	1	20	15.0
Texas Southern	11/12/2024	*	32:51	5-10	.500	1-1	1.000	8-10	.800	4	7	11	9.3	4	1	2	0	1	19	16.3
Georgia	11/15/2024	*	36:27	4-12	.333	0-1	.000	6-6	1.000	0	4	4	8.0	3	0	1	1	1	14	15.8
Totals		4	121:40	21-45	.467	2-3	.667	19-25	.760	8	24	32	8.0	13	8	6	4	3	63	15.8

Games Played	Minutes/ game	Points/ game	FG Pct	3FG Pct	FT Pct	Rebounds/ game	Assists/ game	Turnovers/ game	Assist/Turnover ratio	Steals/ game	Blocks/ game
4	30.4	15.8	46.7	66.7	76.0	8.0	2.0	1.5	1.3	0.8	1.0



#14 REEVES JR., Kowacie

				Tota	al	3-Pointe	ers	Free t	hrows	ı	Rebo	ounds						
Opponent	Date	GS	MIN	FG-FGA	PCT	3FG-3FGA	PCT	FT-FTA	PCT	OFF	DEF	TOT AVG	PF A	A TO	BLK	STL F	TS	AVG
West Ga.	11/06/2024	*	25:28	6-13	.462	1-5	.200	2-2	1.000	1	3	4 4.0	1	0 0	3	1	15	15.0
North Florida	11/10/2024	*	30:49	6-12	.500	4-9	.444	1-2	.500	1	0	1 2.5	4	3 0	2	1	17	16.0
Texas Southern	11/12/2024	*	32:30	6-17	.353	3-11	.273	0-0	.000	2	5	7 4.0	2	3 2	2	1	15	15.7
Georgia	11/15/2024	*	19:27	1-5	.200	0-1	.000	0-0	.000	0	0	0 3.0	2	0 0	0	0	2	12.3
Totals		4	108:13	19-47	.404	8-26	.308	3-4	.750	4	8	12 3.0	9 (6 2	7	3	49	12.3

Games Played	Minutes/ game	Points/ game	FG Pct	3FG Pct	FT Pct	Rebounds/ game	Assists/ game	Turnovers/ game	Assist/Turnover ratio	Steals/ game	Blocks/ game
4	27.1	12.3	40.4	30.8	75.0	3.0	1.5	0.5	3.0	0.8	1.8



#30 SOUARE, Ibrahim

				Tota	al	3-Pointe	ers	Free th	rows	ı	Rebo	unds	5					
Opponent	Date	GS	MIN	FG-FGA	PCT	3FG-3FGA	PCT	FT-FTA	PCT	OFF	DEF	тот	AVG	PF #	NTO ۲	BLK	STL P	TS AVG
West Ga.	11/06/2024		04:02	0-0	.000	0-0	.000	1-2	.500	0	3	3	3.0	0 (0 0	0	0	1 1.0
Texas Southern	11/12/2024		06:48	0-0	.000	0-0	.000	0-0	.000	3	2	5	4.0	4 () 2	0	0	0 0.5
Georgia	11/15/2024		00:42	0-0	.000	0-0	.000	0-0	.000	0	0	0	2.7	2 (0 0	0	0	0 0.3
Totals		0	11:32	0-0	.000	0-0	.000	1-2	.500	3	5	8	2.7	6 () 2	0	0	1 0.3

Games Played	Minutes/ game	Points/ game	FG Pct	3FG Pct	FT Pct	Rebounds/ game	Assists/ game	Turnovers/ game	Assist/Turnover ratio	Steals/ game	Blocks/ game
3	3.8	0.3	0.0	0.0	50.0	2.7	0.0	0.7	0.0	0.0	0.0



#31 POWELL, Duncan

				Tota	al	3-Pointe	ers	Free th	hrows	R	ebo	unds					
Opponent	Date	GS	MIN	FG-FGA	PCT	3FG-3FGA	PCT	FT-FTA	PCT	OFF D)EF	TOT AVG	PF A	то	BLK S	STL P	TS AVG
West Ga.	11/06/2024		16:07	3-5	.600	1-3	.333	2-2	1.000	1	0	1 1.0	3 0	0	0	0	9 9.0
North Florida	11/10/2024		12:26	2-10	.200	0-2	.000	0-3	.000	5	1	6 3.5	1 1	1	0	0	4 6.5
Texas Southern	11/12/2024		09:13	1-3	.333	0-2	.000	2-2	1.000	0	2	2 3.0	1 0	0	0	0	4 5.7
Totals		0	37:46	6-18	.333	1-7	.143	4-7	.571	6	3	9 3.0	5 1	1	0	0	17 5.7

Games Played	Minutes/ game	Points/ game	FG Pct	3FG Pct	FT Pct	Rebounds/ game	Assists/ game	Turnovers/ game	Assist/Turnover ratio	Steals/ game	Blocks/ game
3	12.6	5.7	33.3	14.3	57.1	3.0	0.3	0.3	1.0	0.0	0.0

GAME NOTES

2024-25 SEASON STATISTICS - INDIVIDUAL GAME-BY-GAME

#45 ONWUCHEKWA, Doryan

				Tota	al	3-Pointe	ers	Free th	rows		Rebo	und	5						
Opponent	Date	GS	MIN	FG-FGA	PCT	3FG-3FGA	PCT	FT-FTA	PCT	OFF	DEF	тот	AVG	PF A	TO	BLK	STL	PTS /	AVG
West Ga.	11/06/2024		11:01	2-5	.400	0-2	.000	0-0	.000	3	4	7	7.0	3 0	0	0	0	4	4.0
North Florida	11/10/2024		06:30	2-5	.400	0-0	.000	0-0	.000	1	0	1	4.0	0 0	0	0	0	4	4.0
Texas Southern	11/12/2024	*	27:03	0-2	.000	0-2	.000	0-3	.000	2	7	9	5.7	4 1	. 0	2	0	0	2.7
Georgia	11/15/2024	*	24:54	3-5	.600	1-2	.500	0-3	.000	4	7	11	7.0	3 2	2	0	1	7	3.8
Totals		2	69:28	7-17	.412	1-6	.167	0-6	.000	10	18	28	7.0	10 3	2	2	1	15	3.8

,											
Games Played	Minutes/ game	Points/ game	FG Pct	3FG Pct	FT Pct	Rebounds/ game	Assists/ game	Turnovers/ game	Assist/Turnover ratio	Steals/ game	Blocks/ game
4	17.4	3.8	41.2	16.7	0.0	7.0	0.8	0.5	1.5	0.3	0.5

2024-25 TEAM HIGHS & LOWS

Georgia Tech - Game Highs			
POINTS	93		North Florida (11/10/2024)
	85		West Ga. (11/06/2024)
	81		Texas Southern (11/12/2024)
	69		Georgia (11/15/2024)
FIELD GOALS MADE	37		North Florida (11/10/2024)
	33		West Ga. (11/06/2024)
FIELD GOAL ATTEMPTS	79		North Florida (11/10/2024)
	68		West Ga. (11/06/2024)
FIELD GOAL PERCENTAGE	.485	(33-68)	West Ga. (11/06/2024)
	.468	(37-79)	North Florida (11/10/2024)
3 PT FG MADE	13		North Florida (11/10/2024)
	11		Texas Southern (11/12/2024)
3 PT FG ATTEMPTS	36		Texas Southern (11/12/2024)
	29		North Florida (11/10/2024)
3 PT FG PERCENTAGE	.448	(13-29)	North Florida (11/10/2024)
	.306	(11-36)	Texas Southern (11/12/2024)
FREE THROWS MADE	26		Texas Southern (11/12/2024)
	17		Georgia (11/15/2024)
FREE THROW ATTEMPTS	34		Texas Southern (11/12/2024)
	22		Georgia (11/15/2024)
FREE THROW PERCENTAGE	.773	(17-22)	Georgia (11/15/2024)
	.765	(26-34)	Texas Southern (11/12/2024)
REBOUNDS	49		Texas Southern (11/12/2024)
	49		West Ga. (11/06/2024)
ASSISTS	22		North Florida (11/10/2024)
	20		West Ga. (11/06/2024)
STEALS	5		Georgia (11/15/2024)
	5		West Ga. (11/06/2024)
BLOCKED SHOTS	6		West Ga. (11/06/2024)
	5		Texas Southern (11/12/2024)
TURNOVERS	14		Texas Southern (11/12/2024)
	13		Georgia (11/15/2024)
FOULS	28		Georgia (11/15/2024)
	20		North Florida (11/10/2024)

POINTS	69		Georgia (11/15/2024)
	81		Texas Southern (11/12/2024)
	85		West Ga. (11/06/2024)
	93		North Florida (11/10/2024)
FIELD GOALS MADE	22		Texas Southern (11/12/2024)
	23		Georgia (11/15/2024)
FIELD GOAL ATTEMPTS	58		Texas Southern (11/12/2024)
	63		Georgia (11/15/2024)
FIELD GOAL PERCENTAGE	.365		Georgia (11/15/2024)
		(22-58)	Texas Southern (11/12/2024)
3 PT FG MADE	6		Georgia (11/15/2024)
	7		West Ga. (11/06/2024)
3 PT FG ATTEMPTS	23		Georgia (11/15/2024)
	27		West Ga. (11/06/2024)
3 PT FG PERCENTAGE	.259		West Ga. (11/06/2024)
	.261	(6-23)	Georgia (11/15/2024)
FREE THROWS MADE	6		North Florida (11/10/2024)
	12		West Ga. (11/06/2024)
FREE THROW ATTEMPTS	12		North Florida (11/10/2024)
	17		West Ga. (11/06/2024)
FREE THROW PERCENTAGE	.500	(6-12)	North Florida (11/10/2024)
	.706	(12-17)	West Ga. (11/06/2024)
REBOUNDS	34		Georgia (11/15/2024)
	38		North Florida (11/10/2024)
ASSISTS	11		Georgia (11/15/2024)
	14		Texas Southern (11/12/2024)
STEALS	3		Texas Southern (11/12/2024)
	4		North Florida (11/10/2024)
BLOCKED SHOTS	2		North Florida (11/10/2024)
	3		Georgia (11/15/2024)
TURNOVERS	10		North Florida (11/10/2024)
	12		West Ga. (11/06/2024)
FOULS	16		West Ga. (11/06/2024)
	19		Texas Southern (11/12/2024)

POINTS	105		North Florida (11/10/2024)
	77		Georgia (11/15/2024)
	62		Texas Southern (11/12/2024)
	62		West Ga. (11/06/2024)
FIELD GOALS MADE	37		North Florida (11/10/2024)
	26		Georgia (11/15/2024)
FIELD GOAL ATTEMPTS	69		North Florida (11/10/2024)
	66		Texas Southern (11/12/2024)
FIELD GOAL PERCENTAGE	.536	(37-69)	North Florida (11/10/2024)
	.464	(26-56)	Georgia (11/15/2024)
3 PT FG MADE	9		North Florida (11/10/2024)
	6		Texas Southern (11/12/2024)
	6		West Ga. (11/06/2024)
3 PT FG ATTEMPTS	31		North Florida (11/10/2024)
	18		Georgia (11/15/2024)
3 PT FG PERCENTAGE	.429	(6-14)	Texas Southern (11/12/2024)
	.400	(6-15)	West Ga. (11/06/2024)
FREE THROWS MADE	22		Georgia (11/15/2024)
	22		North Florida (11/10/2024)
FREE THROW ATTEMPTS	31		Georgia (11/15/2024)
	29		North Florida (11/10/2024)
FREE THROW PERCENTAGE	.759	(22-29)	North Florida (11/10/2024)
	.710	(22-31)	Georgia (11/15/2024)
REBOUNDS	41		Texas Southern (11/12/2024)
	41		North Florida (11/10/2024)
ASSISTS	12		Texas Southern (11/12/2024)
	12		North Florida (11/10/2024)
STEALS	8		Texas Southern (11/12/2024)
	6		West Ga. (11/06/2024)
BLOCKED SHOTS	6		West Ga. (11/06/2024)
	4		Georgia (11/15/2024)
	4		North Florida (11/10/2024)
TURNOVERS	12		Georgia (11/15/2024)
	12		Texas Southern (11/12/2024)
FOULS	24		Georgia (11/15/2024)
	24		Texas Southern (11/12/2024)


Opponent - Game Lows			
POINTS	62		Texas Southern (11/12/2024)
	62		West Ga. (11/06/2024)
	77		Georgia (11/15/2024)
	105		North Florida (11/10/2024)
FIELD GOALS MADE	22		Texas Southern (11/12/2024)
	23		West Ga. (11/06/2024)
FIELD GOAL ATTEMPTS	56		Georgia (11/15/2024)
	64		West Ga. (11/06/2024)
FIELD GOAL PERCENTAGE	.333	(22-66)	Texas Southern (11/12/2024)
	.359	(23-64)	West Ga. (11/06/2024)
3 PT FG MADE	3		Georgia (11/15/2024)
	6		Texas Southern (11/12/2024)
	6		West Ga. (11/06/2024)
3 PT FG ATTEMPTS	14		Texas Southern (11/12/2024)
	15		West Ga. (11/06/2024)
3 PT FG PERCENTAGE	.167	(3-18)	Georgia (11/15/2024)
	.290	(9-31)	North Florida (11/10/2024)
FREE THROWS MADE	10		West Ga. (11/06/2024)
	12		Texas Southern (11/12/2024)
FREE THROW ATTEMPTS	18		West Ga. (11/06/2024)
	22		Texas Southern (11/12/2024)
FREE THROW PERCENTAGE	.545	(12-22)	Texas Southern (11/12/2024)
	.556	(10-18)	West Ga. (11/06/2024)
REBOUNDS	25		West Ga. (11/06/2024)
	40		Georgia (11/15/2024)
ASSISTS	10		Georgia (11/15/2024)
	10		West Ga. (11/06/2024)
STEALS	3		North Florida (11/10/2024)
	5		Georgia (11/15/2024)
BLOCKED SHOTS	2		Texas Southern (11/12/2024)
	4		Georgia (11/15/2024)
	4		North Florida (11/10/2024)
TURNOVERS	8		West Ga. (11/06/2024)
	9		North Florida (11/10/2024)
FOULS	14		North Florida (11/10/2024)
	15		West Ga. (11/06/2024)




2024-25 INDIVIDUAL HIGHS

POINTS	20		Lance Terry vs Georgia (11/15/2024)
	20		Baye Ndongo vs North Florida (11/10/2024)
	19		Baye Ndongo vs Texas Southern (11/12/2024)
	18		Javian McCollum vs West Ga. (11/06/2024)
	17		Kowacie Reeves Jr. vs North Florida (11/10/2024)
FIELD GOALS MADE	9		Baye Ndongo vs North Florida (11/10/2024)
	7		Lance Terry vs Georgia (11/15/2024)
	7		Javian McCollum vs West Ga. (11/06/2024)
FIELD GOAL ATTEMPTS	18		Baye Ndongo vs North Florida (11/10/2024)
	17		Kowacie Reeves Jr. vs Texas Southern (11/12/2024)
FIELD GOAL PERCENTAGE (min 5 made)	.636	(7-11)	Lance Terry vs Georgia (11/15/2024)
	.600	(6-10)	Luke O'Brien vs North Florida (11/10/2024)
3 PT FG MADE	4		Lance Terry vs North Florida (11/10/2024)
	4		Kowacie Reeves Jr. vs North Florida (11/10/2024)
3 PT FG ATTEMPTS	11		Kowacie Reeves Jr. vs Texas Southern (11/12/2024)
	9		Kowacie Reeves Jr. vs North Florida (11/10/2024)
3 PT FG PERCENTAGE (min 2 made)	.667	(2-3)	Luke O'Brien vs Georgia (11/15/2024)
	.571	(4-7)	Lance Terry vs North Florida (11/10/2024)
FREE THROWS MADE	8		Baye Ndongo vs Texas Southern (11/12/2024)
	7		Naithan George vs Texas Southern (11/12/2024)
FREE THROW ATTEMPTS	10		Baye Ndongo vs Texas Southern (11/12/2024)
	8		Naithan George vs Texas Southern (11/12/2024)
FREE THROW PERCENTAGE (min 3 made)	1.000	(6-6)	Baye Ndongo vs Georgia (11/15/2024)
	1.000	(4-4)	Lance Terry vs Georgia (11/15/2024)
REBOUNDS	11		Doryan Onwuchekwa vs Georgia (11/15/2024)
	11		Baye Ndongo vs Texas Southern (11/12/2024)
ASSISTS	7		Naithan George vs North Florida (11/10/2024)
	7		Naithan George vs West Ga. (11/06/2024)
STEALS	4		Javian McCollum vs West Ga. (11/06/2024)
	2		Javian McCollum vs Georgia (11/15/2024)
BLOCKED SHOTS	3		Kowacie Reeves Jr. vs West Ga. (11/06/2024)
	3		Baye Ndongo vs West Ga. (11/06/2024)
TURNOVERS	4		Naithan George vs Georgia (11/15/2024)
	4		Javian McCollum vs Texas Southern (11/12/2024)
FOULS	5		Luke O'Brien vs Georgia (11/15/2024)
	5		Javian McCollum vs Georgia (11/15/2024)

POINTS	22		Josh Harris vs North Florida (11/10/2024)
	18		Silas Demary Jr. vs Georgia (11/15/2024)
	18		Nate Lliteras vs North Florida (11/10/2024)
	18		Jasai Miles vs North Florida (11/10/2024)
	15		Duane Posey vs Texas Southern (11/12/2024)
	15		Jaylen Smith vs North Florida (11/10/2024)
FIELD GOALS MADE	8		Josh Harris vs North Florida (11/10/2024)
	7		Nate Lliteras vs North Florida (11/10/2024)
FIELD GOAL ATTEMPTS	14		Jaylen Smith vs North Florida (11/10/2024)
	12		Asa Newell vs Georgia (11/15/2024)
	12		Jasai Miles vs North Florida (11/10/2024)
FIELD GOAL PERCENTAGE (min 5 made)	.800	(8-10)	Josh Harris vs North Florida (11/10/2024)
	.667	(6-9)	Duane Posey vs Texas Southern (11/12/2024)
3 PT FG MADE	3		Jaylen Smith vs North Florida (11/10/2024)
	2		Grayson Carter vs Texas Southern (11/12/2024)
	2		Zaire Hayes vs Texas Southern (11/12/2024)
	2		Nate Lliteras vs North Florida (11/10/2024)
	2		Liam Murphy vs North Florida (11/10/2024)
	2		Jasai Miles vs North Florida (11/10/2024)
	2		Rickey Ballard vs West Ga. (11/06/2024)
3 PT FG ATTEMPTS	8		Jasai Miles vs North Florida (11/10/2024)
	8		Jaylen Smith vs North Florida (11/10/2024)
3 PT FG PERCENTAGE (min 2 made)	.667	(2-3)	Zaire Hayes vs Texas Southern (11/12/2024)
	.667	(2-3)	Rickey Ballard vs West Ga. (11/06/2024)
FREE THROWS MADE	7		Tyrin Lawrence vs Georgia (11/15/2024)
	6		Jasai Miles vs North Florida (11/10/2024)
	6		Josh Harris vs North Florida (11/10/2024)
FREE THROW ATTEMPTS	9		Tyrin Lawrence vs Georgia (11/15/2024)
	8		Josh Harris vs North Florida (11/10/2024)
FREE THROW PERCENTAGE (min 3 made)	1.000	(5-5)	Silas Demary Jr. vs Georgia (11/15/2024)
	.857	(6-7)	Jasai Miles vs North Florida (11/10/2024)
REBOUNDS	11		Jasai Miles vs North Florida (11/10/2024)
	9		Kenny Hunter vs Texas Southern (11/12/2024)
ASSISTS	5		Kavion McClain vs Texas Southern (11/12/2024)
	5		Jaylen Smith vs North Florida (11/10/2024)
STEALS	2		Asa Newell vs Georgia (11/15/2024)
	2		Jaylin Jackson-Posey vs Texas Southern (11/12/2024)
	2		Kolby Granger vs Texas Southern (11/12/2024)
	2		Duane Posey vs Texas Southern (11/12/2024)
	2		Brady Hardewig vs West Ga. (11/06/2024)
BLOCKED SHOTS	3		RJ Godfrey vs Georgia (11/15/2024)
	3		Michael Griffin vs West Ga. (11/06/2024)
TURNOVERS	3		Asa Newell vs Georgia (11/15/2024)
	3		Alex Anderson vs Texas Southern (11/12/2024)
	3		Kavion McClain vs Texas Southern (11/12/2024)
FOULS	5		Duane Posey vs Texas Southern (11/12/2024)
	5		Jasai Miles vs North Florida (11/10/2024)







GEORGE, Naithan

				Field G	oals	3-Poii	nt	F-Throws		Rebounds			5						Scoring	
SEASON	TEAM	GP-GS	MIN/AVG	FG-FGA	FG%	3FG-3FGA	3FG%	FT-FTA	FT%	OFF	DEF	тот	AVG	PF-FO	Α	TO	BLK	STL	PTS	AVG
2023-24	GaTech	29-28	863/29.8	102-242	.421	32-102	.314	49-71	.690	12	57	69	2.4	47-0	135	60	3	10	285	9.8
2024-25	GaTech	4-4	123/30.7	10-34	.294	5-19	.263	9-11	.818	1	9	10	2.5	6-0	23	9	1	3	34	8.5
тот	AL	33-32	986/29.9	112-276	.406	37-121	.306	58-82	.707	13	66	79	2.4	53-0	158	69	4	13	319	9.7

Single Game Highs

Statistic	Value	
Points	24	vs Notre Dame 03/12/24
Rebounds	6	vs North Florida 11/10/24
Assists	11	vs Notre Dame 01/09/24
Steals	2	vs Notre Dame 01/09/24, vs Nevada 12/24/23
Blocks	1	4 times
FG Made	8	at Clemson 01/16/24, at Wake Forest 03/05/24, vs Notre Dame 03/12/24
FG Attempts	14	at Wake Forest 03/05/24, vs Georgia 11/15/24
3FG Made	5	vs Notre Dame 03/12/24
3FG Attempts	8	vs Notre Dame 03/12/24, vs Texas Southern 11/12/24
FT Made	8	vs North Carolina 01/30/24
FT Attempts	10	vs North Carolina 01/30/24

MCCOLLUM, Javian

										İ									_	
				Field G	oals	3-Poir	nt	F-Thro	ws		Rebo	unds							Sco	ring
SEASON	TEAM	GP-GS	MIN/AVG	FG-FGA	FG%	3FG-3FGA	3FG%	FT-FTA	FT%	OFF	DEF	TOT	AVG	PF-FO	Α	то	BLK	STL	PTS	AVG
2021-22	Siena	24-2	436/18.2	53-110	.482	23-54	.426	32-38	.842	2	19	21	0.9	31-0	43	29	2	9	161	6.7
2022-23	Siena	27-25	832/30.8	136-316	.430	52-146	.356	105-118	.890	11	47	58	2.1	49-0	106	84	8	30	429	15.9
2023-24	OK	30-30	932/31.1	132-327	.404	54-172	.314	82-87	.943	4	73	77	2.6	45-1	101	61	2	25	400	13.3
2024-25	GaTech	4-4	125/31.4	19-39	.487	8-20	.400	13-15	.867	1	15	16	4.0	10-1	15	12	1	6	59	14.8
TOTAL FO	R GaTech	4-4	125/31.4	19-39	.487	8-20	.400	13-15	.867	1	15	16	4.0	10-1	15	12	1	6	59	14.8
тот	AL	85-61	2326/27.4	340-792	.429	137-392	.349	232-258	.899	18	154	172	2.0	135-2	265	186	13	70	1049	12.3

Siligle Gaille Highs		
Statistic	Value	
Points	30	vs Manhattan 03/02/23
Rebounds	7	vs Providence 12/05/23
Assists	9	vs Niagara 03/09/23
Steals	4	vs West Ga. 11/06/24
Blocks	2	vs Seton Hall 11/27/22
FG Made	10	vs Manhattan 03/02/23
FG Attempts	22	vs Niagara 03/09/23
3FG Made	5	vs Manhattan 03/02/23, vs Central Ark. 12/28/23, at TCU 01/10/24
3FG Attempts	11	vs Niagara 03/09/23
FT Made	10	at Mount St. Mary's 02/10/23
FT Attempts	12	at Niagara 01/13/23



MUSTAF, Jaeden

			Field G	oals	3-Poir	nt	F-Thr	ows	F	Rebou	ınds						Sco	ring
SEASON TEAM	GP-GS	MIN/AVG	FG-FGA	FG%	3FG-3FGA	3FG%	FT-FTA	FT%	OFF	DEF	ΓΟΤ Α\	/G	PF-FO A	ΙTO	BLK	STL	PTS	AVG
2024-25 GaTech	2-0	26/12.8	2-8	.250	0-1	.000	1-2	.500	2	3	5 2	:.5	2-0 3	1	0	0	5	2.5
TOTAL	2-0	26/12.8	2-8	.250	0-1	.000	1-2	.500	2	3	5 2	.5	2-0 3	1	0	0	5	2.5

Single Game Highs

Statistic	Value	
Points	4	vs West Ga. 11/06/24
Rebounds	3	vs Georgia 11/15/24
Assists	2	vs West Ga. 11/06/24
FG Made	2	vs West Ga. 11/06/24
FG Attempts	5	vs West Ga. 11/06/24
3FG Attempts	1	vs Georgia 11/15/24
FT Made	1	vs Georgia 11/15/24
FT Attempts	2	vs Georgia 11/15/24

MUTOMBO, Ryan

				Field G	ioals	3-Point		F-Throws			Rebo	unds	5						Sco	ring
SEASON	TEAM	GP-GS	MIN/AVG	FG-FGA	FG%	3FG-3FGA	3FG%	FT-FTA	FT%	OFF	DEF	TOT	AVG	PF-FO	Α	то	BLK	STL	PTS	AVG
2021-22	GTown	27-1	317/11.7	56-113	.496	1-4	.250	24-33	.727	43	39	82	3.0	36-0	3	13	23	6	137	5.1
2022-23	GTown	12-0	64/5.3	12-16	.750	0-0	.000	6-8	.750	9	14	23	1.9	9-0	0	3	4	3	30	2.5
2023-24	GTown	15-0	55/3.7	3-8	.375	0-0	.000	5-9	.556	8	10	18	1.2	4-0	0	1	1	1	11	0.7
TOTAL FOI	R GaTech	0-0	0/0.0	0-0	.000	0-0	.000	0-0	.000	0	0	0	0.0	0-0	0	0	0	0	0	0.0
тот	AL	54-1	436/8.1	71-137	.518	1-4	.250	35-50	.700	60	63	123	2.3	49-0	3	17	28	10	178	3.3

Single dame riigns		
Statistic	Value	
Points	15	vs UMBC 12/08/21
Rebounds	11	vs UMBC 12/08/21
Assists	2	vs Butler 01/13/22
Steals	2	vs Creighton 02/12/22, vs Providence 02/26/23
Blocks	4	vs UMBC 12/08/21
FG Made	7	vs UMBC 12/08/21
FG Attempts	15	vs UMBC 12/08/21
3FG Made	1	vs Saint Joseph's 11/26/21
3FG Attempts	1	4 times
FT Made	5	at St. John's (NY) 01/16/22
FT Attempts	5	at St. John's (NY) 01/16/22

NDONGO, Baye

				Field G	oals	3-Point		F-Throws		Rebounds									Sco	ring
SEASON	TEAM	GP-GS	MIN/AVG	FG-FGA	FG%	3FG-3FGA	3FG%	FT-FTA	FT%	OFF	DEF	TOT	AVG	PF-FO	Α	то	BLK	STL	PTS	AVG
2023-24	GaTech	29-29	805/27.8	148-265	.558	4-12	.333	59-88	.670	74	164	238	8.2	81-5	28	74	32	22	359	12.4
2024-25	GaTech	4-4	122/30.4	21-45	.467	2-3	.667	19-25	.760	8	24	32	8.0	13-0	8	6	4	3	63	15.8
тот	ΓAL	33-33	927/28.1	169-310	.545	6-15	.400	78-113	.690	82	188	270	8.2	94-5	36	80	36	25	422	12.8

Single Game Highs

Statistic	Value	
Points	22	at Hawaii 12/22/23, vs Notre Dame 03/12/24
Rebounds	19	vs Penn St. 12/16/23
Assists	4	vs West Ga. 11/06/24
Steals	3	at Georgia 12/05/23
Blocks	4	vs Duke 12/02/23
FG Made	10	at Hawaii 12/22/23
FG Attempts	18	vs North Florida 11/10/24
3FG Made	1	6 times
3FG Attempts	2	vs Duke 12/02/23, vs Notre Dame 01/09/24
FT Made	8	vs Texas Southern 11/12/24
FT Attempts	10	vs Texas Southern 11/12/24

NICHOLS, Emmer

				Field C	oals	3-Poii	nt	F-Thr	ows	I	Rebo	unds							Sco	ring
SEASON	TEAM	GP-GS	MIN/AVG	FG-FGA	FG%	3FG-3FGA	3FG%	FT-FTA	FT%	OFF	DEF	TOT	AVG	PF-FO	Α	то	BLK	STL	PTS	AVG
2023-24	GaTech	2-0	4/2.0	0-0	.000	0-0	.000	0-0	.000	1	3	4	2.0	0-0	0	0	0	0	0	0.0
TOT	ΓAL	2-0	4/2.0	0-0	.000	0-0	.000	0-0	.000	1	3	4	2.0	0-0	0	0	0	0	0	0.0

Single dame riigns		
Statistic	Value	
Rebounds	3	vs Alabama A&M 12/09/23



O'BRIEN, Luke

				Field G	oals	3-Point		F-Throws			Rebo	unds							Sco	ring
SEASON	TEAM	GP-GS	MIN/AVG	FG-FGA	FG%	3FG-3FGA	3FG%	FT-FTA	FT%	OFF	DEF	TOT	AVG	PF-FO	Α	то	BLK	STL	PTS	AVG
2020-21	CU	10-0	46/4.6	6-14	.429	2-7	.286	1-4	.250	3	4	7	0.7	4-0	2	0	0	1	15	1.5
2021-22	CU	33-0	466/14.1	33-75	.440	12-26	.462	9-17	.529	30	61	91	2.8	45-0	25	19	3	13	87	2.6
2022-23	CU	33-10	750/22.7	76-179	.425	23-79	.291	28-40	.700	56	129	185	5.6	72-1	34	28	16	22	203	6.2
2023-24	CU	35-19	827/23.6	88-193	.456	32-85	.376	25-38	.658	37	96	133	3.8	76-2	44	24	14	25	233	6.7
2024-25	GaTech	3-2	73/24.3	12-23	.522	3-10	.300	2-3	.667	7	17	24	8.0	9-1	2	4	1	0	29	9.7
TOTAL FO	R GaTech	3-2	73/24.3	12-23	.522	3-10	.300	2-3	.667	7	17	24	8.0	9-1	2	4	1	0	29	9.7
TOT	ΓAL	114-31	2162/19.0	215-484	.444	72-207	.348	65-102	.637	133	307	440	3.9	206-4	107	75	34	61	567	5.0

Single Game Highs

Statistic	Value	
Points	18	vs Utah Tech 12/21/23
Rebounds	14	vs Seton Hall 03/14/23
Assists	4	6 times
Steals	4	vs Maine 11/15/21
Blocks	3	vs Utah Valley 03/19/23
FG Made	8	vs Utah Tech 12/21/23
FG Attempts	14	vs Northern Colo. 12/15/23
3FG Made	4	vs Northern Colo. 12/15/23
3FG Attempts	8	vs Northern Colo. 12/15/23
FT Made	4	vs California 02/02/23
FT Attempts	6	vs UCLA 02/26/23

ONWUCHEKWA, Doryan

		<u> </u>	<i>,</i> -															
				Field G	Goals 3-Point			F-Thr	ows	ı	Rebou	nds					Scoring	
SEASON	TEAM	GP-GS	MIN/AVG	FG-FGA	FG%	3FG-3FGA	3FG%	FT-FTA	FT%	OFF	DEF T	OT AVG	PF-FO	А ТО	BLK	STL	PTS	AVG
2024-25	GaTech	4-2	69/17.4	7-17	.412	1-6	.167	0-6	.000	10	18	28 7.0	10-0	3 2	2	1	15	3.8
ТОТ	TAL	4-2	69/17.4	7-17	.412	1-6	.167	0-6	.000	10	18 2	28 7.0	10-0	3 2	2	1	15	3.8

Single Game riigh		
Statistic	Value	
Points	7	vs Georgia 11/15/24
Rebounds	11	vs Georgia 11/15/24
Assists	2	vs Georgia 11/15/24
Steals	1	vs Georgia 11/15/24
Blocks	2	vs Texas Southern 11/12/24
FG Made	3	vs Georgia 11/15/24
FG Attempts	5	vs North Florida 11/10/24, vs West Ga. 11/06/24, vs Georgia 11/15/24
3FG Made	1	vs Georgia 11/15/24
3FG Attempts	2	vs West Ga. 11/06/24, vs Texas Southern 11/12/24, vs Georgia 11/15/24
FT Attempts	3	vs Texas Southern 11/12/24, vs Georgia 11/15/24



POWELL, Duncan

				Field G	oals	3-Point		F-Throws			Rebo	unds							Scorin	
SEASON	TEAM	GP-GS	MIN/AVG	FG-FGA	FG%	3FG-3FGA	3FG%	FT-FTA	FT%	OFF	DEF	TOT	AVG	PF-FO	Α	то	BLK	STL	PTS	AVG
2021-22	NCA&T	1-0	0/0.0	0-0	.000	0-0	.000	0-0	.000	0	0	0	0.0	1-0	0	0	0	0	0	0.0
2022-23	NCA&T	30-4	675/22.5	84-199	.422	11-49	.224	60-96	.625	46	126	172	5.7	50-0	23	35	20	21	239	8.0
2023-24	SacSt	29-23	768/26.5	130-264	.492	14-49	.286	76-111	.685	81	122	203	7.0	56-0	58	50	10	14	350	12.1
2024-25	GaTech	3-0	38/12.6	6-18	.333	1-7	.143	4-7	.571	6	3	9	3.0	5-0	1	1	0	0	17	5.7
TOTAL FO	R GaTech	3-0	38/12.6	6-18	.333	1-7	.143	4-7	.571	6	3	9	3.0	5-0	1	1	0	0	17	5.7
тот	AL	63-27	1480/23.5	220-481	.457	26-105	.248	140-214	.654	133	251	384	6.1	112-0	82	86	30	35	606	9.6

Statistic	Value	
Points	20	4 times
Rebounds	15	vs Hampton 02/25/23, vs Bethesda (CA) 12/21/23
Assists	10	vs Bethesda (CA) 12/21/23
Steals	3	vs Greensboro 11/26/22, vs UNCW 01/07/23
Blocks	2	5 times
FG Made	9	vs Northern Colo. 02/17/24
FG Attempts	23	at Towson 02/18/23
3FG Made	3	vs Col. of Charleston 01/04/23
3FG Attempts	6	vs Col. of Charleston 01/04/23
FT Made	7	at Northeastern 12/29/22, at Northern Ariz. 01/20/24
FT Attempts	10	at Northeastern 12/29/22



REEVES JR., Kowacie

				Field G	oals	3-Point		F-Throws											Scoring	
SEASON	TEAM	GP-GS	MIN/AVG	FG-FGA	FG%	3FG-3FGA	3FG%	FT-FTA	FT%	OFF	DEF	TOT	AVG	PF-FO	Α	то	BLK	STL	PTS	AVG
2021-22	UF	29-10	451/15.6	50-132	.379	32-96	.333	27-36	.750	14	28	42	1.4	25-0	11	18	4	14	159	5.5
2022-23	UF	31-7	599/19.3	93-247	.377	34-130	.262	44-62	.710	12	70	82	2.6	42-1	17	34	6	17	264	8.5
2023-24	GaTech	32-32	922/28.8	110-264	.417	51-133	.383	42-50	.840	33	93	126	3.9	41-0	28	37	16	16	313	9.8
2024-25	GaTech	4-4	108/27.1	19-47	.404	8-26	.308	3-4	.750	4	8	12	3.0	9-0	6	2	7	3	49	12.3
TOTAL FO	R GaTech	36-36	1030/28.6	129-311	.415	59-159	.371	45-54	.833	37	101	138	3.8	50-0	34	39	23	19	362	10.1
тот	ΓAL	96-53	2081/21.7	272-690	.394	125-385	.325	116-152	.763	63	199	262	2.7	117-1	62	91	33	50	785	8.2

Single Game Highs

Siligle Gaille Highs		
Statistic	Value	
Points	21	vs Texas A&M 03/10/22
Rebounds	10	vs Alabama A&M 12/09/23
Assists	3	6 times
Steals	3	at Xavier 03/20/22, vs Ga. Southern 11/06/23
Blocks	3	at Cincinnati 11/22/23, vs West Ga. 11/06/24
FG Made	8	vs Florida A&M 11/30/22
FG Attempts	17	vs Texas Southern 11/12/24
3FG Made	5	at Clemson 01/16/24
3FG Attempts	11	vs Texas Southern 11/12/24
FT Made	6	vs Texas A&M 03/10/22, vs Alabama A&M 12/09/23
FT Attempts	8	vs Texas A&M 03/10/22

SAN MIGUEL, Marcos

	: :			Field C	oals	3-Poii	nt	F-Thr	ows	l	Rebo	unds						Scoring
SEASON	TEAM	GP-GS	MIN/AVG	FG-FGA	FG%	3FG-3FGA	3FG%	FT-FTA	FT%	OFF	DEF	TOT A	۷G	PF-FO A	то	BLK	STL	PTS AVG
2023-24	GaTech	1-0	2/1.9	0-2	.000	0-1	.000	0-0	.000	1	0	1 1	0	0-0 0	1	0	0	0.0
ТОТ	AL	1-0	2/1.9	0-2	.000	0-1	.000	0-0	.000	1	0	1 1	.0	0-0 0	1	0	0	0.0

Statistic	Value	
Rebounds	1	vs Alabama A&M 12/09/23
FG Attempts	2	vs Alabama A&M 12/09/23
3FG Attempts	1	vs Alabama A&M 12/09/23



SOUARE, Ibrahim

				Field G	ioals	3-Poir	F-Thr	ı	Rebo	unds							Scoring			
SEASON	TEAM	GP-GS	MIN/AVG	FG-FGA	FG%	3FG-3FGA	3FG%	FT-FTA	FT%	OFF	DEF	TOT	AVG	PF-FO	Α	TO I	BLK	STL	PTS A	١VG
2024-25	GaTech	3-0	12/3.8	0-0	.000	0-0	.000	1-2	.500	3	5	8	2.7	6-0	0	2	0	0	1	0.3
ТОТ	ΓAL	3-0	12/3.8	0-0	.000	0-0	.000	1-2	.500	3	5	8	2.7	6-0	0	2	0	0	1	0.3

Single Game Highs

Statistic	Value	
Points	1	vs West Ga. 11/06/24
Rebounds	5	vs Texas Southern 11/12/24
FT Made	1	vs West Ga. 11/06/24
FT Attempts	2	vs West Ga. 11/06/24

SUTTON, Darrion

					Field G	oals	3-Poii	nt	F-Thr	ows	F	Rebou	nds						Scoring		
SEA	ASON	TEAM	GP-GS	MIN/AVG	FG-FGA	FG%	3FG-3FGA	3FG%	FT-FTA	FT%	OFF	DEF T	OT AV	G PF-	FO /	TO ۱	BLK	STL	PTS AVG		
202	24-25	GaTech	1-0	7/6.6	0-1	.000	0-1	.000	0-0	.000	0	0	0 0.) 2	-0 () 1	0	0	0 0.0		
	TOT	ΓAL	1-0	7/6.6	0-1	.000	0-1	.000	0-0	.000	0	0	0 0.) 2	-0 () 1	0	0	0.0		

Statistic	Value	
FG Attempts	1	vs West Ga. 11/06/24
3FG Attempts	1	vs West Ga. 11/06/24



TERRY, Lance

					oals	3-Poi	nt	F-Thro	ws		Rebo	unds	,						Sco	ring
SEASON	TEAM	GP-GS	MIN/AVG	FG-FGA	FG%	3FG-3FGA	3FG%	FT-FTA	FT%	OFF	DEF	TOT	AVG	PF-FO	A	то	BLK	STL	PTS	AVG
2019-20	GW	15-0	161/10.7	18-49	.367	13-38	.342	4-7	.571	0	22	22	1.5	21-0	5	13	3	7	53	3.5
2020-21	GW	9-6	201/22.4	31-64	.484	18-41	.439	23-25	.920	3	15	18	2.0	22-0	5	8	1	5	103	11.4
2021-22	GW	31-31	972/31.4	158-344	.459	57-163	.350	69-85	.812	26	80	106	3.4	69-1	37	44	12	32	442	14.3
2022-23	GaTech	29-21	857/29.6	106-252	.421	47-121	.388	35-43	.814	15	67	82	2.8	59-2	36	27	6	18	294	10.1
2024-25	GaTech	4-0	98/24.5	19-36	.528	9-22	.409	9-10	.900	2	8	10	2.5	11-0	6	5	0	1	56	14.0
TOTAL FO	R GaTech	33-21	955/28.9	125-288	.434	56-143	.392	44-53	.830	17	75	92	2.8	70-2	42	32	6	19	350	10.6
тот	AL	88-58	2289/26.0	332-745	.446	144-385	.374	140-170	.824	46	192	238	2.7	182-3	89	97	22	63	948	10.8

Statistic	Value	
Points	26	at Hampton 12/30/20
Rebounds	7	4 times
Assists	4	at USC Upstate 02/26/22
Steals	3	at East Carolina 12/04/21, at Florida St. 01/07/23
Blocks	2	at N.C. Central 12/15/21, at Longwood 01/15/22, at UNLV 11/10/21
FG Made	8	7 times
FG Attempts	19	at Florida St. 12/21/20
3FG Made	7	at Syracuse 02/28/23
3FG Attempts	11	vs Louisville 02/25/23
FT Made	9	at Hampton 12/30/20
FT Attempts	9	at Hampton 12/30/20, at Campbell 02/09/22

2024-25 BOX SCORES

West Ga. at Georgia Tech 11/06/24 McCarnish Pavilion, Atlanta 2024-25 Men's Basketball West Ga. - 62 FG 3P Min M-A M-A FT Rebounds Fouls TP AS TO ST Blocks BS BA | Shooting By Period | 1st FG% | 12-31 | 38.7% | 3F7% | 1-6 | 16.7% | F7% | 4-8 | 50% | 3PT% | 5-9 | 55.6% | F7% | 6-10 | 60% | GMFG% | 23-84 | 35.9% | 6-15 | 40.0% | F7% | 10-18 | 55.6% | Dead Ball Rebounds; 7.1 | NO. Name Shelton Williams-Dryd 5-11 3-4 1 2 2 3 5 0 0 28:05 0-0 2 3 5 1 2 0 3 3 2 1 1 1 2 1 0 1 3 4 0 3 0 1 1 1 3 0 3 3 2 0 2 2 4 3 4 0 1 1 4 1 0 0 0 0 1 2 13 1 1 1 0 0 11 2 2 0 2 0 6 1 1 1 0 4 6 2 1 1 0 1 6 0 0 1 1 3 0 5 2 1 2 0 0 4 0 0 0 0 0 0 8 1 0 0 0 1 1 3 1 0 0 0 0 F 28:05 5-11 F 34:28 4-11 G 20:35 3-10 G 29:15 1-11 G 23:36 2-3 24:38 2-4 11:55 2-6 17:13 3-7 10:15 1-1 2-2 0-0 4-6 1-4 0-0 0-0 11 Kolten Griffin 1-3 0-0 0-4 1-1 1-3 0-0 2-3 11 Kotten Griffin
0 Kyric Davis
2 Demetrus Johnson
10 Michael Griffin
1 Brady Hardewig
24 Tamaury Releford
4 Rickey Ballard
21 Tauris Watson

Geor	gia Tech - 85		R	ecord: 1	1-0																
				FG	3P	FT	Re	bou	nds	Fo	uls	TD	*0	то	ОТ.	Blo	cks	+/-	Shooti	ng By P	eriod
NO.	. Name		Min	M-A	M-A	M-A	OR	DR	TOT	PF	FD	IP	AS	10	51	BS	BA	+/-	1st FG%	21-37	56.89
11	Baye Ndongo	F	23:32	3-5	0-0	4-6	1	6	7	2	6	10	4	2	0	3	1	16	3PT%		30.89
1	Naithan George	G	23:04	2-6	1-3	2-3	0	1	1	1	2	7	7	1	0	0	0	23	FT%	4-6	66.79
2	Javian McCollum	G	30:05	7-12	3-6	1-1	1	3	4	0	1	18	5	3	4	0	1	32	2 nd FG%	12-31	38.79
9	Luke O'Brien	G	21:46	4-9	0-4	0-1	1	9	10	1	1	8	1	2	0	0	1	21	3PT%	3-14	21.49
14	Kowacie Reeves Jr.	G	25:28	6-13	1-5	2-2	1	3	4	1	1	15	0	0	1	3	0	17	FT%	8-11	72.79
0	Lance Terry		23:32	4-7	1-3	0-0	1	2	3	3	2	9	1	1	0	0	1	-1	GMFG%	33-68	48.59
3	Jaeden Mustaf		14:50	2-5	0-0	0-0	1	1	2	0	0	4	2	0	0	0	2	-2	3PT%		25.99
31	Duncan Powell		16:07	3-5	1-3	2-2	1	0	1	3	1	9	0	0	0	0	0	6	FT%	12-17	70.69
45	Doryan Onwuchekwa		11:01	2-5	0-2	0-0	3	4	7	3	0	4	0	0	0	0	0	6	Dead I	Ball Rebo	unds: 7,
10	Darrion Sutton		06:33	0-1	0-1	0-0	0	0	0	2	0	0	0	1	0	0	0	-2			
30	Ibrahim Souare		04:02	0-0	0-0	1-2	0	3	3	0	1	1	0	0	0	0	0	-1			
Tea	m						3	4	7			0		2							
Tota	als			33-68	7-27	12-17	13	36	49	16	15	85	20	12	5	6	6	23			
													Te	chni	ical	Foul	s: N	ONE			

	WestGa	GaTech
Biggest lead	0 (1 st 20:00)	30 (2 nd 12:23)
Best Scoring Run	5 (1 st 14:49)	7 (1 st 12:29)
Lead Changes	, ,	0
Times Tied		0
Time with Lead	00:00	39:35

ints from	WestGa	GaTech	ľ	Period by	Peri	od So	coring
rnovers	5	9			1st	2nd	TOT
int	24	48					
cond Chance	10	22		WestGa	29	33	62
st Breaks	7	17	GaTech			ar.	85
noh	20	7		Garecn	50	33	00

Official Basketball Box Score - Final **Texas Southern at Georgia Tech**11/12/24 McCarrish Pavilon, Atlanta

2024-25 Men's Basketball 26.5% 75.0% 44.4% 40.6% 30.0% 61.5% 33.3% 42.9% 54.5%

			FG	J-		1.6	טטנ		ro	นเอ	TD	AC	TO	CT	DIC	CNO	+/-	0110
NO.	Name	Min	M-A	M-A	M-A	OR	DR	TOT	PF	FD	11	~	10	31	BS	BA	+/-	1st FG9
1	Kenny Hunter F	29:20	3-10	0-0	0-0	2	7	9	1	1	6	1	2	0	0	1	-16	3PT
25	Grayson Carter F	16:49	3-6	2-4	0-0	1	0	1	4	2	8	1	1	0	1	0	0	FT%
0	Jaylin Jackson-Posey G	10:47	0-2	0-0	0-0	0	1	1	1	0	0	0	0	2	0	0	-8	2 nd FG?
2	Kavion McClain G	32:32	2-9	1-1	0-1	1	3	4	1	3	5	5	3	1	0	1	-20	3P1
8	Alex Anderson G	21:02	0-3	0-0	0-4	3	2	5	3	2	0	2	3	0	0	0	-9	FT%
14	Kolby Granger	19:27	0-2	0-1	5-6	0	2	2	0	2	5	1	0	2	0	0	2	GMFG?
4	Josh Farmer	11:10	2-8	0-0	2-5	0	3	3	1	4	6	0	0	1	1	1	-11	3PT FT%
5	Jaylen Wysinger	18:47	2-8	0-4	2-2	1	2	3	3	1	6	0	1	0	0	0	-16	
7	Zaire Hayes	11:47	3-7	2-3	0-0	0	0	0	4	0	8	2	1	0	0	1	7	Dea
23	Duane Posey	18:13	6-9	0-0	3-4	4	2	6	5	3	15	0	1	2	0	0	-6	
3	Oumar Koureissi	01:55	0-0	0-0	0-0	0	0	0	0	0	0	0	0	0	0	0	-5	
32	Kehlin Farooq	08:11	1-2	1-1	0-0	1	1	2	1	0	3	0	0	0	0	1	-13	
Tea	m					1	4	5	Ι –	Ξ	0		0	1				
Tota	als		22-66	6-14	12-22	14	27	41	24	18	62	12	12	8	2	5	-19	

						-	
Tach	nical I	Foul	c. A.	ndar	eon	1 St 1	0.38

Geor	gia Tech - 81		Re	ecord:	2-1																
				FG	3P	FT	Re	bοι	ınds	Fo	uls	Τ.	•	то	ОТ.	Blo	cks	.,	Shooti	ng By P	eriod
NO.	Name	- 1	Min	M-A	M-A	M-A	OR	DR	TOT	PF	FD	IP	AS	10	51	BS	BA	+/-	1st FG%	14-34	41.2%
11	Baye Ndongo	F 3	32:51	5-10	1-1	8-10	4	7	11	4	6	19	1	2	1	0	1	30	3PT%	7-19	36.8%
45	Doryan Onwuchekwa	C 2	27:03	0-2	0-2	0-3	2	7	9	4	3	0	1	0	0	2	0	17	FT%	14-18	77.8%
1	Naithan George	G 3	36:34	3-9	3-8	7-8	1	2	3	0	4	16	6	3	1	0	0	11	2 nd FG%	8-24	33.3%
2	Javian McCollum	G 3	30:23	4-9	2-5	4-5	0	5	5	2	6	14	1	4	0	1	0	7	3PT%	4-17	23.5%
14	Kowacie Reeves Jr.	G 3	32:30	6-17	3-11	0-0	2	5	7	2	0	15	3	2	1	2	1	20	FT%	12-16	75%
0	Lance Terry	2	24:38	3-8	2-7	5-6	1	0	1	2	3	13	2	1	0	0	0	21	GMFG%	22-58	37.9%
30	Ibrahim Souare	0	06:48	0-0	0-0	0-0	3	2	5	4	0	0	0	2	0	0	0	0	3PT%	11-36	30.6%
31	Duncan Powell	0	09:13	1-3	0-2	2-2	0	2	2	1	1	4	0	0	0	0	0	-11	FT%	26-34	76.5%
Tea	am							5	6			0		0					Dead E	all Rebo	unds: 3, 0
Tot	als			22-58	11-36	26-34	14	35	49	19	23	81	14	14	3	5	2	19			

Technical	Fouls: Sou	uare 1 st 10):2

	TSU	GaTech									
			ł	Points from	TSU	GaTech	- 1	Period by	Peri	od So	oring
		30 (2 nd 12:20)		Turnovers	10	17	1		1st	2nd	TOT
Best Scoring Run	6 (2 nd 4:55)	12 (1 st 3:41)		Paint	20	12	1				
Lead Changes		6	1	Second Chance	10	18		TSU	25	37	62
Times Tied		1	Ι.	Fast Breaks	12	6	1	GaTech	49	32	81
Time with Lead	02:35	36:02	Ι.	Bench	43	17		Garecn	49	32	01



Official Basketball Box Score - Final North Florida at Georgia Tech

North	Florida - 105	R	ecord:	3-0																
			FG	3P	FT	Re	bou	ınds	Fo	uls	TP	40	то	СТ	Blo	cks	+/-	Shootin	g By Pe	riod
NO.	Name	Min	M-A	M-A	M-A	OR	DR	TOT	PF	FD	IP	AS	10	31	BS	BA	- /-	1st FG%	20-36	55.6%
10	Josh Harris	28:15	8-10	0-0	6-8	4	3	7	3	5	22	1	0	1	0	0	8	3PT%	5-18	27.8%
0	Jasai Miles	32:45	5-12	2-8	6-7	1	10	11	5	4	18	4	2	0	1	1	9	FT%	8-9	88.9%
2	Nate Lliteras	31:21	7-11	2-4	2-3	1	4	5	1	2	18	1	1	0	2	0	5	2 nd FG%	17-33	51.5%
4	Jaylen Smith	28:48	6-14	3-8	0-0	0	6	6	2	1	15	5	2	0	1	0	8	3PT%	4-13	30.8%
33	Oscar Berry (18:41	0-2	0-2	0-0	0	3	3	0	1	0	0	0	0	0	0	0	FT%	14-20	70%
7	Liam Murphy	21:14	3-6	2-4	2-2	2	0	2	1	1	10	0	2	0	0	1	13	GMFG%	37-69	53.6%
11	Kamrin Oriol	21:42	4-8	0-4	4-6	0	2	2	2	3	12	0	0	1	0	0	10	3PT%	9-31	29.0%
5	Dante Oliver	04:06	1-1	0-0	1-1	0	1	1	0	1	3	0	1	0	0	0	2	FT%	22-29	75.9%
55	Ametri Moss	13:08	3-5	0-1	1-2	1	0	1	0	2	7	1	0	1	0	0	5	Dead B	all Rebo	ınds: 4, 2
Tear	m	2	3			0		1												
Tota	als		37-69	9-31	22-29	10	31	41	14	20	105	12	9	3	4	2	12			

.U	103	12	9	3	4	~	12
	alaat						

Geor	gia Tech - 93		Re	cord: 1	l-1													
				FG	3P	FT	Re	bοι	ınds	Fo	uls	ΤD	40	то	от	Blo	cks	+/-
NO.	Name		Min	M-A	M-A	M-A	OR	DR	TOT	PF	FD	112	AS	10	31	BS	BA	T/-
11	Baye Ndongo	F	28:50	9-18	1-1	1-3	3	7	10	4	4	20	3	1	1	0	0	-1
1	Naithan George	G	35:27	2-5	1-3	0-0	0	6	6	3	1	5	7	1	1	0	0	-8
2	Javian McCollum	G	33:22	5-9	2-4	2-2	0	3	3	3	3	14	6	3	0	0	1	-4
9	Luke O'Brien	G	27:35	6-10	1-3	2-2	3	5	8	3	1	15	1	1	0	0	0	-7
14	Kowacie Reeves Jr.	G	30:49	6-12	4-9	1-2	1	0	1	4	1	17	3	0	1	2	0	-13
0	Lance Terry		25:01	5-10	4-7	0-0	0	3	3	2	0	14	1	3	1	0	0	-11
31	Duncan Powell		12:26	2-10	0-2	0-3	5	1	6	1	2	4	1	1	0	0	3	-10
45	Doryan Onwuchekwa		06:30	2-5	0-0	0-0	1	0	1	0	1	4	0	0	0	0	0	-6
Tear	n						0	0	0			0		0				
Tota	als			37-79	13-29	6-12	13	25	38	20	13	93	22	10	4	2	4	-12

Shootir		
1st FG%	21-38	55.3%
3PT%	6-14	42.9%
FT%	1-6	16.7%
2 nd FG%	16-41	39.0%
3PT%	7-15	46.7%
FT%	5-6	83.3%
GM FG%	37-79	46.8%
3PT%	13-29	44.8%
FT%	6-12	50.0%
Dead B	all Rebo	unds: 2

Technical Fouls: NONE

	UNF	GaTech
Biggest lead	21 (2 nd 6:14)	9 (1 st 14:42)
Best Scoring Run	14 (2 nd 11:08)	10 (2 nd 2:50)
Lead Changes	7	
Times Tied	7	
Time with Lead	23:28	13:25

Points from	UNF	GaTech	Period by Period Scorin							
Turnovers	13	17	Ī		1st	2nd	TOT			
Paint	52	46	İ							
Second Chance	16	10		UNF	53	52	105			
Fast Breaks	14	15	İ							
Bench	32	22		GaTech	49	44	93			

NCAA

Official Basketball Box Score - Final Georgia at Georgia Tech 11/15/24 McCamish Pavilion, Atlanta 2024-25 March Backathall

Officials: Lee Cassell, Pat Adams, Jeb Hartn

Georg	jia - 77		Re	cord: 4-	0													
				FG	3P	FT	Re	bou	ınds	Fo	uls	ΤD	AS	то	от	Blo	cks	+/-
NO.	Name		Min	M-A	M-A	M-A	OR	DR	TOT	PF	FD	11-	AS	10	31	BS	BA	+/-
10	RJ Godfrey	F	28:05	2-5	0-0	0-1	1	4	5	4	2	4	0	0	1	3	0	8
14	Asa Newell	F	32:06	6-12	1-3	1-3	3	4	7	2	3	14	1	3	2	0	2	1
0	Blue Cain	G	30:38	3-8	1-4	3-4	0	6	6	3	3	10	1	1	1	0	0	10
5	Silas Demary Jr.	G	34:01	6-10	1-4	5-5	0	7	7	4	8	18	3	2	1	0	0	-1
7	Tyrin Lawrence	G	24:01	1-3	0-1	7-9	0	3	3	4	7	9	4	1	0	0	0	13
1	Dakota Leffew		27:21	3-10	0-6	5-7	1	4	5	4	3	11	0	1	0	0	1	5
6	Somto Cyril		13:38	4-6	0-0	1-2	3	1	4	2	1	9	0	2	0	0	0	1
25	Justin Abson		06:03	1-2	0-0	0-0	1	0	1	0	0	2	1	1	0	1	0	3
3	Savo Drezgic		03:00	0-0	0-0	0-0	0	1	1	0	0	0	0	1	0	0	0	2
13	Dylan James		01:07	0-0	0-0	0-0	0	0	0	1	0	0	0	0	0	0	0	-2
Tean	n						0	1	1			0		0				_
Tota	ls			26-56	3-18	22-31	9	31	40	24	27	77	10	12	5	4	3	8
										Т	ech	nica	l Fo	uls:L	awr	ence	2 nd 1	19:1:

-	1st FG%	10-30	33.3%
:	3PT%	0-10	0.0%
	FT%	7-11	63.6%
)	2 nd FG%	16-26	61.5%
П	3PT%	3-8	37.5%
3	FT%	15-20	75%
	GM FG%	26-56	46.4%
	3PT%	3-18	16.7%
	FT%	22-31	71.0%
:	Dead	Ball Rebo	unds: 4, 1

				FG	3P	FT	Re	bou	ınds	Fo	uls	TP	AS	Τ0		Blo	cks	. ,
NO.	Name		Min	M-A	M-A	M-A	OR	DR	TOT	PF	FD	IP	AS	10	51	BS	BA	+/
11	Baye Ndongo	F	36:27	4-11	0-0	6-6	0	4	4	3	4	14	0	1	1	1	0	-7
45	Doryan Onwuchekwa	C	24:54	3-5	1-2	0-3	4	7	11	3	4	7	2	2	1	0	1	-2
1	Naithan George	G	27:54	3-14	0-5	0-0	0	0	0	2	2	6	3	4	1	1	1	-5
2	Javian McCollum	G	31:36	3-9	1-5	6-7	0	4	4	5	6	13	3	2	2	0	0	4
14	Kowacie Reeves Jr.	G	19:27	1-6	0-2	0-0	0	0	0	2	0	2	0	0	0	0	0	-8
0	Lance Terry		24:49	7-11	2-5	4-4	0	3	3	4	4	20	2	0	0	0	0	-6
9	Luke O'Brien		23:24	2-4	2-3	0-0	3	3	6	5	0	6	0	1	0	1	0	-8
3	Jaeden Mustaf		10:48	0-3	0-1	1-2	1	2	3	2	3	1	1	1	0	0	2	-6
30	Ibrahim Souare		00:42	0-0	0-0	0-0	0	0	0	2	0	0	0	0	0	0	0	1
Tear	n						2	1	3			0		2				
Tota	ls			23-63	6-23	17-22	10	24	34	28	23	69	11	13	5	3	4	-8

ng By Pe	eriod
7-34	20.6%
1-9	11.1%
4-7	57.1%
16-29	55.2%
5-14	35.7%
13-15	86.7%
23-63	36.5%
6-23	26.1%
17-22	77.3%
	1-9 4-7 16-29 5-14 13-15 23-63 6-23

	UGA	GaTech							
Biggest lead			Points from	UGA	GaTech	Period by	Peri	od S	coring
33	15 (2 nd 2:00)			18	12		1st	2nd	TOT
Best Scoring Run	14(2 nd 7:23)	8(2 nd 12:58)	Paint	46	28				
Lead Changes	4	1	Second Chance	10	8	UGA	27	50	77
Times Tied	3	3	Fast Breaks	13	1	GaTech	19	50	69
Time with Lead	29:40	07:17	Bench	22	27	Garecn	19	50	69



MISCELLANEOUS

)ate	Opponent	Result	F	F	С	G	G	Lineup#	Record
16	WEST GEORGIA	W, 85-62	Reeves Jr.	O'Brien	Ndongo	McCollum	George	1	1-0
V10	NORTH FLORIDA	L, 93-105	Reeves Jr.	O'Brien	Ndongo	McCollum	George	1	1-1
V12	TEXAS SOUTHERN	W, 81-62	Reeves Jr.	Ndongo	Onwuchekwa	Mccollum	George	2	1-0
115	GEORGIA	L, 69-77	Reeves Jr.	Ndongo	Onwuchekwa	Mccollum	George	2	1-1
123	CINCINNATI								
127	CHARLESTON SOUTHERN	V							
130	CENTRAL ARKANSAS								
)3	at Oklahoma								
)7	at North Carolina								
)15	vs. Northwestern								
)18	UMBC								
)21	DUKE								
)28	ALABAMA A&M								
)31	NOTRE DAME								
14	BOSTON COLLEGE								
17	at Syracuse								
111	at SMU								
114	CLEMSON								
118	at Florida State								
22	VIRGINIA TECH								
128	at Notre Dame								
1	LOUISVILLE								
4	at Clemson								
8	at Virginia								
12	STANFORD								
15	CALIFORNIA								
22	at Boston College								
25	at Pittsburgh								
/11	NC STATE								
Л4	MIAMI								
/14									

e.	ecialty Stats	/CT/	Onnl			
ગ	Jecially Stats	(ui/	սիի)			
Date	Opponent	Paint	OffT0	2ndCh	FBreak	Bench
N6	WEST GEORGIA	48/24	9/5	22/10	17/7	27/20
N10	NORTH FLORIDA	46/52	17/13	10/16	15/14	22/32
N12	TEXAS SOUTHERN	12/20	17/10	18/10	6/12	17/43
N15	GEORGIA	28/46	12/18	8/10	1/13	27/22
N23	CINCINNATI					
N27	CHARLESTON SOUTHERN					
N30	CENTRAL ARKANSAS					
D3	at Oklahoma					
D7	at North Carolina					
D15	vs. Northwestern					
D18	UMBC					
D21	DUKE					
D28	ALABAMA A&M					
D31	NOTRE DAME					
J4	BOSTON COLLEGE					
J7	at Syracuse					
J11	at SMU					
J14	CLEMSON					
J18	at Florida State					
J22	VIRGINIA TECH					
J28	at Notre Dame					
F1	LOUISVILLE					
F4	at Clemson					
F8	at Virginia					
F12	STANFORD					
F15	CALIFORNIA					
F22	at Boston College					
F25	at Pittsburgh					
M1	NC STATE					
M4	MIAMI					
M8	at Wake Forest					

М	iscellaneous											
		Uniform		Large	Large		Lead	GT	Орр	Game		
Date	Opponent	Color	Tip	Lead	Deficit	Ties	Changes	Led	Led	Tied	#Players Played	On the Floor at the End
V6	WEST GEORGIA	White	UWG	30	-	-	-	39:35	-	0:25	11	McCollum, Terry, Sutton, Souare, Powell
V10	NORTH FLORIDA	Gold	GT	9	21	7	7	13:25	23:28	3:07	8	George, McCollum, Ndongo, Reeves Jr., Terry
V12	TEXAS SOUTHERN	White	GT	30	2	1	6	36:02	2:35	1:23	8	George, McCollum, Terry, Souare, Powell
115	GEORGIA	White	GT	3	15	3	4	7:17	29:40	3:03	9	George, Reeves Jr., Ndongo, Onwuchekwa, Terry
123	CINCINNATI											
127	CHARLESTON SOUTHERN											
130	CENTRAL ARKANSAS											
3	at Oklahoma											
7	at North Carolina											
115	vs. Northwestern											
18	UMBC											
21	DUKE											
28	ALABAMA A&M											
31	NOTRE DAME											
4	BOSTON COLLEGE											
7	at Syracuse											
111	at SMU											
14	CLEMSON											
18	at Florida State											
22	VIRGINIA TECH											
28	at Notre Dame											
1	LOUISVILLE											
4	at Clemson											
8	at Virginia											
12	STANFORD											
15	CALIFORNIA											
22	at Boston College											
25	at Pittsburgh											
11	NC STATE											
л4	MIAMI											
//8	at Wake Forest											
	ate gold or white uniform											

ROSTER AT-A-GLANCE

NUMERICAL

No.	Name	Pos.	Ht.	Wt.	CI.	Exp.	Hometown	High School/College
0	Lance Terry	G	6-3	200	r-Sr.	1VL	College Park, Ga.	The Heritage School (Ga.) / Gardner-Webb
1	Naithan George	G	6-3	185	So.	1VL	Toronto, Ontario	Canyon International Academy (Glendale, Ariz.)
2	Javian McCollum	G	6-2	175	Sr.	TR	Fort Myers, Fla.	Fort Myers HS/Siena/Oklahoma
3	Jaeden Mustaf	G	6-5	210	Fr.	HS	Bowie, Md.	Overtime Elite (Atlanta, Ga.)
9	Luke O'Brien	F	6-8	225	Gr.	TR	Littleton, Colo.	Columbine HS/Colorado
10	Darrion Sutton	F	6-8	205	Fr.	HS	St. Charles, Mo.	Overtime Elite (Atlanta, Ga.)
11	Baye Ndongo	F	6-9	240	So.	1VL	Mboro, Senegal	Putnam (Conn.) Science Academy
12	Ryan Mutombo	С	7-2	255	Gr.	TR	Atlanta, Ga.	The Lovett School/Georgetown
14	Kowacie Reeves, Jr.	G	6-7	205	Sr.	1VL	Macon, Ga.	Westside HS / Florida
30	Ibrahim Souare	F	6-9	225	r-Fr.	RS	Conakry, Guinea	Canyon International Academy (Glendale, Ariz.)
31	Duncan Powell	F	6-8	235	rOJr.	TR	Dallas, Texas	DeSoto HS/North Carolina A&T/Sacramento State
32	Dyllan Thompson	G/F	6-7	215	Fr.	HS	Sugar Land, Texas	Second Baptist HS
33	Marcos San Miguel	G	6-4	203	So.	1VL	Atlanta, Ga.	Campbell HS
35	Emmer Nichols	F	6-6	223	r-So.	1VL	Woodside, Calif.	Sacred Heart Preparatory School
45	Doryan Onwuchekwa	С	6-11	240	Fr.	HS	Dallas, Texas	Faith Family Academy of Oak Cliff

ALPHABETICAL

No.	Name	Pos.	Ht.	Wt.	CI.	Exp.	Hometown	High School/College
1	Naithan George	G	6-3	185	So.	1VL	Toronto, Ontario	Canyon International Academy (Glendale, Ariz.)
2	Javian McCollum	G	6-2	175	Sr.	TR	Fort Myers, Fla.	Fort Myers HS/Siena/Oklahoma
3	Jaeden Mustaf	G	6-5	210	Fr.	HS	Bowie, Md.	Overtime Elite (Atlanta, Ga.)
12	Ryan Mutombo	С	7-2	255	Gr.	TR	Atlanta, Ga.	The Lovett School/Georgetown
11	Baye Ndongo	F	6-9	240	So.	1VL	Mboro, Senegal	Putnam (Conn.) Science Academy
35	Emmer Nichols	F	6-6	223	r-So.	1VL	Woodside, Calif.	Sacred Heart Preparatory School
9	Luke O'Brien	F	6-8	225	Gr.	TR	Littleton, Colo.	Columbine HS/Colorado
45	Doryan Onwuchekwa	С	6-11	240	Fr.	HS	Dallas, Texas	Faith Family Academy of Oak Cliff
31	Duncan Powell	F	6-8	235	r-Jr.	TR	Dallas, Texas	DeSoto HS/North Carolina A&T/Sacramento State
14	Kowacie Reeves, Jr.	G	6-7	205	Sr.	1VL	Macon, Ga.	Westside HS / Florida
33	Marcos San Miguel	G	6-4	203	So.	1VL	Atlanta, Ga.	Campbell HS
30	Ibrahim Souare	F	6-9	225	r-Fr.	RS	Conakry, Guinea	Canyon International Academy (Glendale, Ariz.)
10	Darrion Sutton	F	6-8	205	Fr.	HS	St. Charles, Mo.	Overtime Elite (Atlanta, Ga.)
0	Lance Terry	G	6-3	200	r-Sr.	1VL	College Park, Ga.	The Heritage School (Ga.) / Gardner-Webb
32	Dyllan Thompson	G/F	6-7	215	Fr.	HS	Sugar Land, Texas	Second Baptist HS

Head Coach: Damon Stoudamire (Arizona, 1995), 2nd season

Associate Head Coach: Karl Hobbs (Connecticut, 1984), 2nd season

Assistant Coach: B.J. Elder (Georgia Tech, 2014), 6th season

Assistant Coach: Pershin Williams (North Florida, 2005), 2nd season

Assistant Coach: Nate Babcock (Wisconsin-Eau Claire, 2009), 2nd season

Assistant Coach: Bonzi Wells (Ball State, 1998), 2nd season Quality Control Analyst: Greg Gary (Tulane, 1992), 1st season

Director of Player Personnel: Matt Holt (Northeastern, 2011), 2nd season

Director of Scouting: Hayden Sheridan (Arizona, 2016), 7th season

Assistant Director of Operations: Taylor Ann Hendricks (Iowa State, 2020), 3rd season

Special Assistant to the Head Coach: James Forrest (Georgia Tech, 1995), 1st season

Associate Director of Sports Medicine/Men's Basketball: Richard Stewart (Salisbury, 2005), 18th season Director of Strength and Conditioning/Men's Basketball: Justin Landry (Cal State East Bay, 2012), 2nd season

Recruiting and Operations Coordinator: Jake Alburtus (Western Michigan, 2020), 2nd season

BY CLASS

Graduates: Ryan Mutombo, Luke O'Brien Seniors: Javian McCollum, Kowacie Reeves, Jr.,

Lance Terry (r)

Juniors: Duncan Powell

Sophomores: Naithan George, Baye Ndongo, Emmer Nichols (r), Marcos San Miguel

Freshman: Jaeden Mustaf, Doryan Onwuchekwa, Ibrahim Souare (r), Darrion Sutton, Dyllan

Thompson

BY STATE/COUNTRY

California: Emmer Nichols
Canada: Naithan George
Colorado: Luke O'Brien
Florida: Javian McCollum

Georgia: Ryan Mutombo, Kowacie Reeves, Jr.,

Marcos San Miguel, Lance Terry

Guinea: Ibrahim Souare

Maryland: Jaeden Mustaf

Missouri: Darrion Sutton

Senegal: Baye Ndongo

Texas: Doryan Onwuchekwa, Duncan Powell, Dyllan Thompson

BY MAJOR

Applied Language and Intercultural Studies:

Javian McCollum, Duncan Powell

Business Administration: Naithan George, Jaeden Mustaf, Dorian Onwuchekwa, Ibrahim Souare, Darrion Sutton

Computer Science: Marcos San Miguel

Ecomomics: Luke O'Brien

Economics/International Affairs: Emmer Nichols
History, Technology & Society: Kowacie
Reeves, Jr., Lance Terry

Literature, Media & Communication: Baye Ndongo

Management (MS): Ryan Mutombo

BY HEIGHT

6-2	Javian McCollum
6-3	Naithan George, Lance Terry
6-4	Marcos San Miguel
6-5	Jaeden Mustaf
6-6	Dallan "Deebo" Coleman, Miles Kelly,
	Emmer Nichols, Ibrahima Sacko
6-7	Kowacie Reeves, Jr., Dyllan Thompson
6-8	Luke O'Brien, Duncan Powell, Darrion Sutton
6-9	Baye Ndongo, Ibrahima Souare
6-11	Doryan Onwuchekwa
7-2	Ryan Mutombo

PRONUNCIATION GUIDE

McCamish Pavilion	Muh-CAM-ish (like CAM Newton)
Javian McCollum	JAY-vee-un muh-CALL-um
Jaeden Mustaf	JAY-dun MOO-stoff
Ryan Mutombo	moo-TOM-bo
Baye Ndongo	BYE nDON-go
	(NOT en-dongo or nuh-dongo)
Doryan Onwuchekwa	DOR-ee-un ON-woo-CHECK-wuh
Kowacie Reeves, Jr.	ko-WAY-see
Ibraham Souare	EE-bruh-HEEM SWAR-ay
	(rhymes with soiree)
Darrion Sutton	DARR-ee-on

BANIN/TV



Naithan George



McCollum G • 42 • Sr.



Jaeden MustafG • 6-5 • Fr.



Nytombo CV7-2 Gr.




Baye Ndongo F • 6 4 • So.



Nichols F • 6



Luke O'BrienF • 6-8 • Gr.



Doryan OnwuchekwaC/F • 6-11 • Fr.



Duncan PowellF • 6-8 • Jr.



Kowacie Reeves, Jr.G • 6-7 • Sr.



Marcos San Miguel G • 6-4 • So.



Ibrahim SouareF • 6-9 • r-Fr.



Darrion SuttonF • 6-8 • Fr.



Lance TerryG • 6-3 • Sr.



Dyllan ThompsonG/F • 6-7 • Fr.





Damon Stoudamire Head Coach



Karl Hobbs Associate Head Coach



B.J. Elder Assistant Coach



Pershin WilliamsAssistant Coach



Nate Babcock Assistant Coach



Bonzi Wells Assistant Coach

RADIO/TV CHEAT SHEET



LANCE TERRY

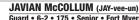
Guard • 6-3 • 200 • 5th-yr. Senior • College Park, Ga.											
Year	GP/GS	PPG	RPG	APG	FG%	3FG%	FT%				
2024-25	4/0	14.0	2.5	1.5	.528	.409	.900				
Season High:	s l	Pts: 20	Reb:	3	Ast: 2	Min:	25:01				
Career Highs		Pts: 26	Reb:	7	Ast: 4	Min:	40:00				



NAITHAN GEORGE

Guard • 6-3 • 185 • Sophomore • Toronto, Ontario											
Year	GP/GS	PPG	RPG	APG	FG%	3FG%	FT%				
2024-25	4/4	8.5	2.5	5.8	.294	.263	.818				
Season High	S	Pts: 16	Reb:	6	Ast: 7	Min:	36:34				
Career Highs	;	Pts: 24	Reb:	5 A	\st : 11	Min:	39:10				





0711171111		-0 (UA: 101	, u.i.,			
Guard • 6-2	• 175 •	Senior	• Fort	Myers,	Fla.		
Year	GP/GS	PPG	RPG	APG	FG%	3FG%	FT%
2024-25	4/4	14.8	4.0	3.8	.487	.400	.867
Season Highs	s P	ts: 18	Reb:	5	Ast: 6	Min:	33:22
Career Highs	P	ts: 30	Reb:	7	Ast: 9	N	lin: 38












LUKE O'BRIEN

Forward •	orward • 6-8 • 225 • Graduate • Littleton, Colo.											
Year	GP/GS	PPG	RPG	APG	FG%	3FG%	FT%					
2024-25	3/2	9.7	8.0	0.7	.522	.300	.667					
Season High	ns P	ts : 15	Reb:	10	Ast: 1	Min:	27:35					
Career High	s P	ts: 18	Reb:	14	Ast: 4	N	lin: 36					







Forward •	6-8 • 20	5 • Fres	nman •	St. Lo	uis, Mo		
Year	GP/GS	PPG	RPG	APG	FG%	3FG%	FT%
2024-25	1/0	0.0	0.0	0.0	.000	.000	.000
Season High	S	Pts: 0	Reb:	0	Blk: 0	Min:	6:33
Career Highs	3	Pts: 0	Reb:	0	Blk: 0	Min:	6:33







Forward • 6	Forward • 6-9 • 240 • Sophomore • Mboro, Senegal												
Year	GP/GS	PPG	RPG	BPG	FG%	3FG%	FT%						
2024-25	4/4	15.8	8.0	1.0	.467	.667	.760						
Season Highs	s P	ts: 20	Reb:	11	Blk: 3	Min:	36:27						
Career Highs	P	ts: 22	Reb:	19	Blk: 4	Min:	41:57						







RYAN MUTOMBO (moo-TOM-bo)

ocitici - 7-2 - 200 - di addate - Atlanta, da.								
Year	GP/GS	PPG	RPG	BPG	FG%	3FG%	FT%	
2024-25	-	-	-	-	-	-	-	
Season Highs		Pts: - Reb: -		-	Blk: -		Min: -	
Career High	is P	ts : 15	Reb: 1	1	Blk: 4	N	lin: 15	





KOWACIE REEVES, JR. (ko-WAY-see)

GP/GS

·			, .			
GP/GS	PPG	RPG	APG	FG%	3FG%	FT%
4/4	12.3	3.0	1.5	.404	.308	.750
Season Highs		Reb:	7	Ast: 3	Min:	32:30
is P	ts: 21	Reb: 1	0	Ast: 3	Min:	42:46
	4/4 hs P	GP/GS PPG 4/4 12.3 hs Pts: 17	GP/GS PPG RPG 4/4 12.3 3.0 hs Pts: 17 Reb:	GP/GS PPG RPG APG 4/4 12.3 3.0 1.5 hs Pts: 17 Reb: 7	GP/GS PPG RPG APG FG% 4/4 12.3 3.0 1.5 .404 hs Pts: 17 Reb: 7 Ast: 3	GP/GS PPG RPG APG FG% 3FG% 4/4 12.3 3.0 1.5 .404 .308 hs Pts: 17 Reb: 7 Ast: 3 Min:

Reb: 5

Reb: 5

BPG FG% 3FG% FT%

Min: 6:48

Min: 4:02

Blk: 0

Ast: 0

IBRAHIM SOUARE (EE-bruh-heem SWAR-ay)

Pts: 1

Pts:

Forward • 6-9 • 225 • RS-Sophomore • Conakry, Guinea

PPG RPG









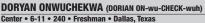


DUNCAN POWELL

Season Highs

Career Highs

Forward • 6-8 • 235 • RS-Junior • Dallas, Texas									
Year	GP/GS	PPG	RPG	APG	FG%	3FG%	FT%		
2024-25	3/0	5.7	3.0	0.3	.333	.143	.571		
Season High:	S	Pts: 9	Reb:	6	Ast: 1	Min:	16:07		
Career Highs	F P	ts: 20	Reb:	15 <i>I</i>	Ast : 10	M	lin: 35		



Center • 6-11 • 240 • Freshman • Dallas, Texas								
Year	GP/GS	PPG	RPG	BPG	FG%	3FG%	FT%	
2024-25	4/2	3.8	7.0	0.5	.412	.167	.000	
Season High	hs	Pts: 7	Reb:	11	Blk: 2	Min:	27:03	
Career High	IS	Pts: 7	Reb:	11	Blk: 2	Min:	27:03	

- Played off the bench in all 4 games, reached double-digits in 3 (9 pts in the other)
- Tech's top shooter by percentage thus far overall, 3-pt and FT
- 3rd on Tech's scoring charrt, tallied season-high 20 pts vs. Georgia (7-11 FG, 2-5 3pt FG)
- Did not play in 2023-24 due to injury, elected to red-shirt and return in 2024-25

- No. 5 in ACC in assist avg., No. 14 in assist/TO ratio (2.56)
- 6+ assists in 3 games so far in 2024-25; 6 or more assists in 13 games in his career
- Season-high 16 pts with 3 3pt FG vs. Texas Southern
- Ten double-figure games in the last 19 after having just two in his first 12 games

Notes • HM All-Big 12 in 2023-24

- 10+ points in each game of 2024-25 season, at least one 3-pt FG in each game
- Transfer from Oklahoma, No. 31 in ESPN's transfer portal ranking, No. 2 among transfers into ACC (247Sports)
- Was the Sooners' leading scorer (13.3 ppg) in 2023-24 with 21 double-figure scoring games
- Also played two seasons (2021-23) at Siena, averaged 15.9 ppg in 2022-23, 11.6 over two seasons

- Overtime Elite product ranked No. 58 nationally and No. 7 at his position
- Averaged 10.2 ppg, 5.6 apg and 3.8 rpg over 16 games with City Reapers team, which won OTE title
- All-state performer at Carmel Christian HS (NC) in 2022-23 (28-4, state runner-up); 15.9 ppg, 5.8 rpg, 3.8 apg
- · Attended DeMatha Catholic prior that; son of late Maryland/NBA star Jerrod Mustaf

Notes

- 10 rebounds in opener vs. West Georgia, 15 points/8 rebounds vs. North Florida
- Transfer from Colorado, where he played with 3 2024 NBA draft picks; key rotation player/part-time starter
- Played in 111 games (29 starts) over 4 seasons, hitting 44% FG and 35% on threes
- Helped lead Buffaloes to NCAA Tournament in 2023-24, career-best 6.7 ppg, 3.8 rpg, 37.6% 3FG

Notes

- Overtime Elite product ranked No. 98 nationally and No. 24 at his position; played in 1 game so far
- Averaged 10.6 ppg, 8.2 rpg, 3.5 apg in 17 games for Team RWE, advancing to OTE championship series
- Left-handed shooter who connected on 58.4% of his shots from the floor
- · Attended Denver (Colo.) Accelerated Way his junior year

Notes • ACC All-Freshman team in 2023-24 / Preseason 2nd-team All-ACC

- 10+ points in each game so far, double-doubles in 2 (UNF, TSU), 8 total assists
- Tech's top scorer and rebounder through 4 games
- Started last 29 of 2023-24, Tech's rebounding and block leader, 2nd-leading scorer
- Averaged 12.6 ppg, 7.7 rpg, 55.4% FG, 20 total blocked shots ACC games

Notes

- Graduate transfer from Georgetown; son of late Hoya and NBA star Dikembe Mutombo
- Former 4-star and all-state product out of The Lovett School in Atlanta
- Played in 54 games, making 1 start, for the Hoyas over 3 years; averaged 3.3 ppg, 2.3 rpg
- · Ranked No. 112, No. 17 among centers, as a HS prospect

- Started all 36 games as a Yellow Jacket
- Double-figure points in first 3 games this season (13 last season)
- Led team in 3pt pct. (38.3), No. 2 in FT pct. (84.0) in 2023-24
- Averaged 9.2 ppg, 3.7 rpg, 40.7% FG, 41.3% 3pt FG in ACC games

Notes

- Power forward prospect from Guinea who redshirted in 2023-24, played in 3 games this season
- Attended Canyon International Academy, where he was a teammate of Naithan George in 2022-23
- Averaged 11,7 ppg, 7.7 rpg and 1.7 apg for Guinea at the 2022 FIBA U18 African Championship
- Measured 7-2 wingspan, 30-inch vertical leap

- Transferred to Tech from Sacramento State, played in 3 games thus far (DNP vs. Georgia)
- Played in 29 games (23 starts) in 2023-24, led Hornets in scoring and rebounding
- Signed with North Carolina A&T out of HS, redshirted in 2021-22
- Born in Conover, N.C., prepped at DeSoto HS in Texas; No. 84 prospect in 2021 class (ESPN)

- Played in all 4 games, 17.4 mpg; season highs in pts (7), rebounds (11) and blocks (2) vs. Georgia
- 3-star prospect from Faith Family Academy in Dallas; No. 112 nationally (247Sports Comp) and No. 17 center
- Helped Faith Family Academy to a 118-24 record over 4 years with 3 UIL 4A state titles
- Earned all-state honors as a senior, all-Dallas Metro team in 2023 and 2024