

2024 GEORGIA SCHEDULE/RESULTS

Date	Rank	Opp. (~AP/CFP Rank)	Time (ET)
Aug. 31	#1	#14 ^Clemson (ABC)	W, 34-3
Sept. 7	#1	Tennessee Tech (ESPN+)	W, 48-3
Sept. 14	#1	@ *Kentucky (ABC)	W, 13-12
Sept. 28	#2	@ #4 *Alabama (ABC)	L, 41-34
Oct.5	#5	*Auburn (ABC)	W, 31-13
Oct. 12	#5	*Miss. State (SECN)	W, 41-31
Oct. 19	#5	@ #1 *Texas (ABC)	W, 30-15
Nov. 2	#2	vs. !*Florida (ABC)	W, 34-20
Nov. 9	#3	@ #16 *Ole Miss (ABC)	L, 28-10
Nov. 16	#12	#7 *Tennessee (ABC)	W, 31-17
Nov. 23	#10	UMass (SECN)	W, 59-21
Nov. 29		Ga. Tech (ABC)	7:30 pm
Dec.7		\$SEC Championship	4 pm

Home games in **BOLD**; *SEC games; All times ET; ^Aflac Kickoff Game/\$SEC Championship Game - Mercedes-Benz Stadium (Atlanta); !EverBank Stadium (Jacksonville, Fla.); ~CFP ranking starting Nov. 5, prior to that AP

Inside The Numbers For The Bulldogs

* Averaging 33.2 points/game (29th nationally) * 45-for-48 (94%) in the Red Zone with 35 TDs, 10 FGs, 3 TOs *Rank 17th nationally in Scoring Defense (18.5 ppg)

It's Friday In Athens... The Georgia-Tech Series

Georgia has won six in a row over Tech and hold a 71-39-5 edge in the series history that dates to 1893. The Bulldogs are 7-1 versus Tech in the **Kirby Smart** era.

For the first time since 1994, the teams will battle on a Friday. That year, the Bulldogs posted a 48-10 victory in Athens. Also of note, the teams met on Thanksgiving Day in 1993 and 1995 in Atlanta with the Bulldogs winning those too.

2023 Georgia-Tech Flashback

Top-ranked Georgia rushed for 262 yards on its way to a 31-23 win over Tech. It was Georgia's 12th straight win on its rival's home field.

The Bulldog offense was missing Brock Bowers and Ladd McConkey due to injuries so the running backs helped carry the load. Kendall Milton rushed for a career-high 156 yards and two TDs on 18 carries. Quarterback **Carson Beck** finished 13-for-20 for 175 yards and a one score. **Smael Mondon Jr.** and **CJ Allen** led the defense with eight tackles apiece. Tech struck first, recovering a fumble on Georgia's first play. It led to a score. By halftime, the Bulldogs led 21-13. Tech cut the lead to 31-23 with 3:46 to play, and then the Bulldogs were able to run out the clock on the ensuing drive to cap a 12-0 regular season. Also, it marked Georgia's 29th consecutive victory, which set an SEC record.

GEORGIA FB CONTACTS (706) 542-1621

Steven Drummond, Exec. Assoc. AD, Strategic Comm. Leland Barrow, Asst. AD (FB Contact) *leland@sports.uga.edu* Christopher Lakos, Asst. AD (Secondary FB Contact) Jake Stanley, Asst. Dir. (Tertiary FB Contact) Tray Littlefield, Asst. AD; Karra Gentry, Assoc. Dir. (Credentials)

GT FB CONTACTS (828) 964-6406

Mike Flynn (FB Contact): mflynn@athletics.gatech.edu Secondary Contact: Anthony Brandt (abrandt@athletics.gatech.edu (Credentials) Mike Stamus (mstamus@athletics.gatech.edu)

*#10 Georgia (9-2, 6-2 SEC) vs. Ga. Tech (7-4, 5-3 ACC)

Nov. 19 CFP Ranking;* Dooley Field at Sanford Stadium (93,033) Nov. 29, 2024, 7:30 PM ET - **ABC (Joe Tessitore, Jesse Palmer, Katie George)

UGA Coach: Kirby Smart (103-18, 9th year); GT: Brent Key (12-10, 3rd) Local Radio: Georgia Bulldog Sports Network (Learfield): Scott Howard (PxP), Eric Zeier (Analyst), D.J. Shockley (Sideline); Satellite Radio: SiriusXM (84) & on the SiriusXM App National Radio: Gridiron (Noah Britt, Jon Reynolds, Faxon Childress) SEC Network Re-Air (ET): TBA; Series History: UGA leads 71-39-5

Aiming For Another Perfect Finish Between The Hedges

Georgia (9-2, 6-2 SEC) concludes a three-game home stretch to close out the regular season Friday when it plays host to in-state rival Tech (7-4, 5-3 ACC) at 7:30 pm on ABC.

The Bulldogs look to retain the Governor's Cup Trophy for the seventh straight year. The current winning streak in the series began in 2017, and the teams did not square off during the 2020 campaign when each played a conference-only schedule. This season, Georgia is 5-0 at home, 2-2 in true road games and 2-0 at neutral sites.

The No. 10 (CFP) Bulldogs have won a school record 30 consecutive home games dating to 2019, and that is the longest active streak in the FBS. After going over a month without a home game, the Bulldogs returned to Dooley Field at Sanford Stadium on Nov. 16 and registered a 31-17 win over No. 7 Tennessee. Senior quarterback **Carson Beck** was 25-for-40 for 347 yards and accounted for three TDs, two passing and one rushing. The Bulldogs blanked the Vols in the second half for the second straight year and extended their winning streak in the series to a program-record eight straight. The Bulldogs finished the SEC with a 6-2 mark.

Then, Georgia defeated UMass 59-21 last Saturday as Beck was 20-for-31 for 297 yards and 4 TDs while freshman **Nate Frazier** ran for a career-high 136 yards and three scores. The defense notched its first touchdown of the season when sophomore **Gabe Harris Jr.** had a sack/strip fumble that was scooped up by freshman **Chris Cole** and returned 28 yards.

The Bulldogs are averaging 33.2 points per game (ppg) while allowing 18.5 ppg. Tech averages 27.9 ppg and has surrendered 23.1 ppg. Tech has rotated its quarterbacks with redshirt junior Hayes King and true freshman Aaron Philo both involved in the offense. In last Thursday's home win over N.C. State, Philo's 18-yard TD scamper with 22 seconds left lifted Tech past the Wolfpack 30-29 after State missed a 58-yard field goal for the win. Tech snagged a season-high three interceptions including a pick-six by former Bulldog E.J. Lightsey to set the tone in the first quarter. Tech has posted back-to-back winning seasons for the first time since 2013-14, and its signature win came over then No. 4 Miami (Fla.) 28-23 on Nov. 9.

SMART Football

football

*The Bulldogs are aiming for their fifth straight undefeated season at home and seventh in nine years under Smart. Georgia is 49-4 Between the Hedges in the Smart era.

*Georgia has won 25 straight night games at home including 16-0 under Smart. The current streak of night victories at Dooley Field at Sanford Stadium started in 2010 with a 42-34 win over Tech.

*Georgia is 37-2 against non-conference teams in the Smart era. The only two losses have been to Texas 28-21 in the 2019 Sugar Bowl and 28-27 to Georgia Tech in Athens in his first season in 2016. *The Bulldogs have won 25 consecutive non-conference matchups.

*Georgia's 2024 Senior Class is an FBS-leading 51-4 (45-2 in the regular season) since 2021 and that's a school record. The next best record in this span belongs to Michigan at 46-8. Georgia's 2023 Senior Class held the previous school record at 50-4 with two national titles, an SEC crown plus went 6-0 in bowl/CFP games.

*The Bulldogs have clinched their fourth straight appearance in the SEC Championship Game (SECCG) and seventh overall trip under Smart. It will face the Texas/Texas A&M winner in Atlanta on Dec. 7. In school history, Georgia has won the SEC title 14 times and is 4-7 in the SECCG.

*Georgia owns the nation's longest active bowl streak at 27 seasons and has won its last seven matchups. Now at 9-2, the Bulldogs have guaranteed that postseason streak will be extended.

*The Bulldogs are aiming to reach the College Football Playoff (CFP) for the fourth time under Smart. The Bulldogs made the four-team field in his second season coming in 2017 and advanced to the National Championship Game after a thrilling overtime win over Oklahoma in a CFP semifinal at the Rose Bowl. Then, Georgia became the first team in the CFP era to win back-to-back national championships in 2021-22, beating Michigan and Alabama in 2021 and Ohio State and TCU in 2022. *Currently, Georgia is No. 10 in the latest CFP top 25 rankings. They are released every Tuesday night until Selection Day on Sun., Dec. 8.

Beck At The Controls

Fifth-year senior **Carson Beck**, a 6-4, 220-pound native of Jacksonville, Fla., owns a 22-3 record as a starter. Led Georgia to 13-1 mark in '23. *Among the 10 candidates for the Johnny Unitas Golden Arm Award * 8-3 versus top-20 opponents with a 66.8 Completion Percentage (243-364) for 3,118 yards, 20 TDs, 9 INTs in those contests.

* Tied school record with 36 comp. in win over MSU, career-high 459 yards ranks 3rd in school history, most since Eric Zeier had 485 vs. USC in '94

* Set then Career Highs in 41-34 road loss at #4 Alabama, 50 att., 439 yards, 3 INTs; Was 8-of-17 for 100 yards, 2 INTs in 1st Half and trailed 30-7; then went 19-33 for 339 yards, 3 TDs, 1 INT in the 2nd Half and led briefly 34-33 * 439 passing yards @ #4 UA ranked 4th most in school history

*Davey O'Brien Great 8 For Week 12 win over #7 UT (Nov. 18), two-time Manning Star of the Week (Sept. 2, Nov. 18) plus SEC Offensive Player of the Week after 34-3 win over #14 Clemson

* Georgia's quarterback room also has **Gunner Stockton**, **Ryan Puglisi** and transfer **Jaden Rashada** (Ariz. State). Stockton saw action in four games last year and completed 63% of his passes (12-for-19) for 148 yards and two TDs. This year, Stockton is 13-for-16 for 135 yards in three games.

Beck's Career Highs

*Completions: 36 vs. MSU, '24 *TD Passes: 5 vs. TT, '24 *Longest Pass & TD Pass: 67 yds @ #4 UA, '24 *Longest Rush: 20 vs. USC, '22 Beck's Career Passing Statistics Var. C/CS

Year	G/GS	Cmp.	Att.	Pct.	Yds	. ÎN	Т	TD	E	ff.	LG
2020	1/0	0	0		0	C		0			
2021	4/0	10	23	43.5	176			2	119	.1 3	32 UAB
2022		26	35	74.3	310			4	186		STD SC
2023		302	417	72.4	3,94			24	167		55 UF
2024	11/11	255	392	65.1	3,13	2 1	2	23	145	.4 67	TD UA
Tota	37/25	593	867	68.4	7,55	9 2	0	53	157	.2 67	TD UA
	C				er Gai				017		IC
Year	Game		Cmp.	Att.	Pct.	Yds.		TD		EFF	LG
2020	MZ		0	0		0	0	0	0		
2021	UAB		4	10	40.0	88	1	1	0	126.9	32
	@VU		1	3	33.3	11	0	0	0	64.1	11
	CS		5	10	50.0	77	1	1	0	127.7	30
	@GT		0	0		0	0	0	0		
2022	vs#11OR		5	6	83.3	71	0	1	0	237.7	23
	SAM		5	7	71.4	52	0	0	0	133.8	16
	@SC		5	6	83.3	55	0	1	0	215.3	28TD
	AU		0	0		0	0	0	0		
	VU		8	11	72.7	98	0	2	0	207.6	24TD
	GT		1	2	50.0	3	0	0	0	62.6	3
	vs#3TCU		2	3	66.7	31	0	0	0	153.5	20
2023	UTM(W)		21	31	67.7	294	0	1	0	158.1	54TD
	BSU (W)		23	30	76.7	283	1	2	0	171.2	41
	USC (W)		27	35	77.1	269	0	0	2	141.7	36
	UAB (W)		22	32	68.8	338	0	3	1	188.4	50
	@ AU (W		23	33	69.7	313	1	1	0	153.3	40TD
	#20 UK (/	28	35	80.0	389	1	4	0	205.4	49
	@ VU (W	/	29	39	73.4	261	1	1	2	133.9	31
	*vs. UF (19	28	67.9	315	0	2	0	185.9	55
	#12 MIZ		21	32	65.6	254	0	2	3	152.9	34
	#9 OM (V		18	25	72.0	306	1	2	0	193.2	44
	@ #18 U		24	30	80.0	298	0	3	0	196.4	34
0EGG	@ GT (W		13	20	65.0	175	1	1	0	145.0	29TD
	G: #8 UA (L)	21	29	72.4	243	0	0	2	142.8	51
	SU (W)		13	18	72.2	203	0	2	1	203.6	35
2024	vs#14CU	(W)	23	33	66.7	278	0	2	1	160.5	40TD
	TT (W)	0	18	25	72.0	242	0	5	0	219.3	50TD
	@UK (W	·	15	24	62.5	160	0	0	0	118.5	33
	@ #4 UA	(L)	27	50	54.0	439	3	3	3	135.6	67TD
	AU (W)	、 、	23	29	79.3	240	0	2	2	171.6	33
	MSU (W)		36	48	75.0	459	2	3	0	167.6	55
	@ #1 Tex		23	41	56.1	175	3	0	1	77.3	43
	*vs. UF (25	40	62.5	309	3 1	2	2	128.9	34
	@ #16 O	· · /	20	31	64.5	186	-	0	5	108.5	29
	#7 UT (W	,	25	40	62.5	347 297	0	2	0	151.9	38
Com	UMass (V	(V)	20 593	31 867	64.5 68.4	297 7,559	0	4 53	1 26	145.4 157.2	49 67TD
	r Total er: W=win	· I – I /									

(Starter: W=win; L=Loss); *Jacksonville, Fla.; %Capital One Orange Bowl, Miami

Explosive Play Review (12-yd Rush, 16-yd Comp.)

=		(,,
Game	Georgia	Opp.	Final (AP rank then CFP)
vs. #14 CU	10 (4R, 6P)	3 (0R, 3P)	#1 Georgia, 34-3
TT	7 (3R, 4P)	2 (2R)	#1 Georgia 48-3
@ UK	5 (2R, 3P)	4 (3R, 1P)	#1 Georgia 13-12
@ #4 UA	9 (1R, 8P)	11 (4R, 7P)	#4 UA 41-34
AU	8 (3R, 5P)	8 (3R, 5P)	#5 Georgia 31-13
MSU	14 (2R, 12P)	7 (2R, 5P)	#5 Georgia 41-31
@ #1 Texas	7 (3R, 4P)	7 (1R, 6P)	#5 Georgia 30-15
vs. UF	9 (1R, 8P)	5 (2R, 3P)	#2 Georgia 34-20
@ #16 OM	6 (2R, 4P)	8 (3R, 5P)	#16 OM 28-10
#7 UT	13 (2R, 11P)	4 (2R, 2P)	#12 Georgia 31-17
UMass	10 (3R, 7P)	6 (5R, 1P)	#10 Georgia 59-21
GT			

Longest Rush by Georgia: 52-yd by Anthony Evans III (MSU)

Longest Rush by Opp.: 68-yd by Jalen John (UMass)

Longest Completion by Georgia: 67-yd TD (Beck to Bell @ #4 UA)

Longest Completion by Opp.: 75-yd TD (Hairston to Keeney-James, UMass; Milroe to Williams, @ #4 UA)

Frazier Steps Up To Lead Backfield

Georgia's running backs to see the most action are **Trevor Etienne**, **Nate Frazier** and **Cash Jones**. Etienne, who has made eight starts but missed the last two games due to injury, has 477 yards (5.0 avg.) and 7 TDs. Frazier made his first start in the win over #7 Tennessee and provided 68 yards on 19 carries (tied career high) and one TD. Frazier became the first Bulldog freshman tailback to start since 2014 when Nick Chubb and Sony Michel both did it. That year, Chubb started eight games while Michel's first career start came in the Belk Bowl win over #20 Louisville. Frazier exploded for a career-high 136 yards on 21 attempts with three scores against UMass.

The longest Bulldog rush belongs to wideout **Anthony Evans III** (52 vs. MSU). **Branson Robinson** has missed the past five games with an injury and **Roderick Robinson II** has yet to play this year due to injury.

*At #1 Texas, Etienne had a team-best 87 yards and 3 TDs including one on 4th-and-goal from the 1. He tallied 55 rushing yards and one TD on 12 carries plus two catches for 11 yards at #4 UA. He had 124 all-purpose yards in the win over AU (88-rushing and 2 TDs, 36-rec. on six catches).

*Frazier had a a career-high 19 carries for 82 yards and a TD in the win over UF and then had 12 carries for 47 yards at #16 Ole Miss. In the season-opening win over #14 CU, Frazier registered 83 yards on 11 carries including a 40-yard scamper and his first TD. For the year, he has 401 yards on 60 carries (4.4 avg.) with a pair of TDs.

*Then there's freshman **Dwight Phillips Jr.**, who had a memorable first carry. It resulted in a four-yard TD versus UF to make it 34-20. Against #7 UT, freshman **Chauncey Bowens** had five rushes for 7 yards plus had five carrries for 31 yards against UMass.

Cash Is King

Redshirt junior running back **Cash Jones** has served as a game captain twice this year and his contributions have been aplenty. He is a key member on special teams. Also, Jones has 18 catches for 185 yards including a 22-yard TD against UF and an 8-yard TD versus UMass. He had a career-high three catches for 37 yards in the win over the Gators. With sophomore WR/KOR **Anthony Evans** out against UF and Ole Miss, he served as the KOR with one return for 5 yards. His lone carry against #14 Clemson was a 15-yard TD that featured an impressive stiff arm.

O-Line Aces Big Test In Crucial Win Over #7 Vols

Georgia has been banged up for much of the year on the offensive line while facing one of the nation's toughest schedules. The Bulldogs rank 9th nationally in Passing Offense (297.0 ypg), 98th in Rushing Offense (130.1 ypg) and 34th in Total Offense (427.1 ypg).

*Against #7 Tennessee, sophomore **Monroe Freeling** made his first career start at LT in place of an injured **Earnest Greene III** who had made 23 consecutive starts. The starting unit played the entire game against the Vols that ranked fifth nationally in scoring defense and hadn't allowed more than 19 points in a game. Georgia's front did not allow sack and helped the Bulldogs tally 453 yards of total offense in a vital 31-17 victory. A week earlier, Georgia went to #16 Ole Miss and gave up five sacks after allowing just 10 total in the first eight games of the season.

university of georgia® home of the bulldogs® athens, ga 30602



*Senior guard **Tate Ratledge**, who missed a four-game stretch due to an ankle injury, earned SEC OL Player of the Week honors after the win over #7 UT. *Earlier this year, the line was down two starters when Ratledge and junior center **Jared Wilson** were out. RS-junior **Micah Morris** filled in for Ratledge during that time and then he missed the Ole Miss and Tennessee games. At #1 Texas, Wilson returned and the line surrendered just one sack. Morris returned to action against UMass while Freeling started his second straight for Greene. *The rest of the starters up front features RS-junior **Dylan Fairchild** (LG) and RS-senior **Xavier Truss** (RT). RS-sophomore **Drew Bobo** (C) has been in the rotation too.

Top Targets

Senior QB **Carson Beck's** top targets have been senior **Dominic Lovett** (48-for-524 yards, 4 TDs), senior **Arian Smith** (40-for-695 yards, 4 TDs) and junior **Dillon Bell** (35-for-405 yards, 4 TDs). Also, Bell has 106 yards rushing on eight attempts including a 3-yarder for a score at #4 UA. Bell missed the UMass game due to injury.

*Smith tallied 110 yards (his fourth career 100+-yard game) on three catches including a 34-yard TD in the win over UMass

*Lovett snagged a 10-yard TD for the go-ahead score in the win over UF. He had a team-high 38-yarder on 3rd-and-8 in the win over #7 UT.

*Smith came through with a 21-yard catch on 3rd-and-10 from the UGA 11 early in the 4th quarter at #1 Texas. It was part of an 11 play, 89-yard TD drive to make it 30-15. He had a career-high 134 yards on five catches versus MSU. *In the thriller at #4 UA, Georgia had a pair of receivers with 100 yards for the first time since 2013 when Chris Conley and Tavarres King did it against Nebraska in the Gator Bowl. Smith had a career-high 132 yards on six catches and a score while Bell had five for 100 yards including a 67-yard TD. Bell's bomb put the Bulldogs ahead 34-33 with 2:31 left before the Tide answered. Earlier against the Crimson Tide, he had his third career rushing TD to become the first Bulldog to score rushing and receiving in the same game since 2022 (Ladd McConkey at Miss. State).

*Sophomore **London Humphreys** posted 63 yards on three catches against #7 UT while freshman **Nitro Tuggle** had two for 25 yards versus the Vols.

Tight Ends Help Topple Tennessee

*Sophomore **Lawson Luckie** and junior **Oscar Delp** headline the tight ends with graduate **Ben Yurosek** emerging of late too. In the win over #7 UT, the trio combined for 10 catches for 130 yards and two TDs. Delp accounted for both TDs, finishing with 56 yards on four catches while Yurosek had five for 51 yards and Luckie caught one for 23 yards. Delp made his one catch versus UMass count as it resulted in a 17-yard TD.

*Luckie leads the room with 296 yards receiving on 20 catches and three TDs. He is a second generation Bulldog as his father Mike (LB) was part of Bulldog triplets from 1996-98 with uncles Dustin (LB) and Miles (OL).

*After #1 Texas had trimmed Georgia's lead to 23-15 in the 4th quarter, Delp hauled in a 43-yard reception as part of a TD-answering drive that covered 89 yards on 11 plays in 5:03 to make it 30-15.

Resilient Bulldogs Respond

With their home win over No. 7 Tennessee on Nov. 16, the Bulldogs improved to 15-3 after a loss in the **Kirby Smart** era, and they haven't lost back-to-back games in the regular season since 2016, his first year at the helm. In fact, the last nine times Georgia has lost a game, it has won its next contest. This year, then No. 2 Georgia lost at No. 4 Alabama and then beat Auburn the next week in Athens. The No. 3 Bulldogs lost at No. 16 Ole Miss on Nov. 9 and then bounced back against No. 7 Tennessee with a 31-17 victory.

UT came in averaging 37.6 ppg while allowing just 12.6 ppg. Georgia erased an early 10-0 deficit, and it was 17-all at halftime. Georgia put together a pair of 12-play scoring drives that covered 87 and 92 yards for the victory. Georgia improved to 48-4 at home in the **Kirby Smart** era including 7-0 against top 10 ranked opponents. In fact, the Bulldogs have a streak of 10 straight home wins over AP top-10 teams, which is the second longest streak in the AP Poll era that began in 1936. Miami holds the mark with 13 home wins in a row over top 10 teams from 1986-94.

33-2 In Last 35 SEC Regular Season Games

* The 2024 Bulldogs finished 6-2 in the SEC with one of the hardest schedules in recent history, making road trips to #1 Texas, #4 Alabama and #16 Ole Miss

plus a home game against #7 Tennessee. On Dec. 7, the Bulldogs will make their fourth consecutive appearance in the SEC Championship Game and seventh overall in the Kirby Smart era. Georgia has won the SEC in 2017 and 2022. *Georgia saw its school and SEC record streak of 28 consecutive regular season wins in league play end this year at #4 Alabama. The Bulldogs started this memorable run by winning their final three games of the 2020 all-SEC schedule.

Are We Punting? Nope.

In the **Kirby Smart** era, the Bulldogs have a 64% success rate on 4th Down (78-for-122) with 14 TDs. This year, the Bulldogs rank 5th nationally in 4th Down Conversions with an SEC best 75% (15-for-20 with 4 TDs).

*Faced with a 30-7 halftime deficit at No. 4 Alabama, Georgia attacked every drive in the second half with a four-down mentality. After going 1-for-1 on 4th down in the first half, Georgia went 4-for-4 in the second half to finish 5-for-5, the best ever under Smart. The Bulldogs came into the game 1-for-2. *Georgia was 2-for-2 on 4th Downs against AU and MSU.

*Georgia was 1-2 with a TD at #1 Texas, and the score by **Trevor Etienne** capped an 11 play, 89-yard drive in the 4th quarter to make it 30-15.

*The Bulldogs were 1-for-3 with a TD at #16 OM and 3-for-4 with a TD versus UMass.

Defensive Playmakers At Each Level

Georgia has had 42 players drafted over the past four seasons, including 23 on defense and eight of those defenders have gone in the first round.

- * The 2024 unit ranks 17th nationally in Scoring Defense (18.5 ppg).
- \ast Did not allow a TD until the fourth game of the year.
- * Posted first half shutouts versus #14 Clemson, TTU and at #1 Texas and a second half shutout of #7 Tennessee (UT averaged 37.6 ppg overall)

* Held #16 OM to 28 points including 5 field goals as they averaged 42.1 ppg

All-America Year For Jalon Walker

If you follow college football and didn't know #11 **Jalon Walker**, just about everybody does now especially after his game in the road win over #1 Texas. A Butkus Award semifinalist, the junior "hybrid linebacker" plays both inside and outside. A native of Salisbury, N.C., he became the first player in the last 20 years with three sacks and seven tackles against the No. 1 ranked AP team (*according to ESPN Stats and Info.*), and that was just in the first half in the 30-15 win at Texas!

*Ranks fourth on the team with 48 tackles and co-leader in sacks (5.5) and TFL (7.5). The three sacks in a game were the most by a Bulldog since Channing Tindall in 2021 against Tennessee. Walker swept defensive player of the week honors from the SEC to the Bednarik Award.

*Tied for the team-high with eight stops in the win over #7 Tennessee.

*A semifinalist for the Jason Witten Collegiate Man of the Year Award.

* Led the Bulldogs with six tackles and 1.5 sacks in a 34-3 win over #14 Clemson to earn Reese's Senior Bowl Defensive Player of the Week honors. *Credited with 10 QB pressures at UK.

Action Jackson Making An Impact

With an Agribusiness degree in hand, graduate **Dan Jackson**, a native of nearby Gainesville, Ga., is enjoying his most productive year. A walk-on, he redshirted in 2019, "made the bus" and was on the scout team in 2020, started four games in 2021 and played in seven contests in 2022, and this year ranks third in tackles (50) and has 2 INTs. Jackson's highlights this year: *Snagged an INT at #4 Alabama and tallied a career-high 10 stops

*Blocked a field goal against Auburn; Had a fumble return versus Tenn. Tech *Logged six solo stops in road win over #1 Texas

*Logged six solo stops in foad will over #1 fexas

*13-yard INT return plus four tackles at #16 Ole Miss

Stark(s) Industries

The defensive backfield is led by All-America safety **Malaki Starks**, who has a team-high 39 starts, and the emergence of junior **Daylen Everette**. *Starks, a semifinalist for the 2024 Jim Thorpe Award and Bednarik Award, is the co-leader in tackles with 55. Everette is sixth with 41 tackles.

- *Starks served as the punt returner versus UF, at 16 OM and UMass.
- *Everette posted an impressive performance in the road win over #1 Texas, tallying a team-best seven stops, an interception and sack/strip fumble with a fumble recovery. His two turnovers led to 14 points in the 30-15 victory.

* Freshmen **KJ Bolden** ranks fifth on the squad with 44 stops. He posted a career-high eight tackles in the win over #7 UT. He is part of the FAB14 for the Shaun Alexander Freshman of the Year Award presented by the Maxwell Football Club. Bolden made four tackles in his debut versus #14 Clemson and collected his first career INT in the win over MSU. Bolden and junior **JaCorey Thomas** started against UF with senior DB **Dan Jackson** and sophomore **Joenel Aguero** sidelined for the first half due to targeting penalties called on them at #1 Texas.

TRANSFER BATH IT IS IS C

*Bolden and Thomas have played in all 11 games with Thomas starting in the season-opening win over #14 Clemson. In his starting debut versus UF, Bolden matched his career high with five tackles and had five at #16 OM too.

The First Line Of Defense

Due to injuries, Georgia has yet to have a full complement of defensive lineman for a game this season. The group flashed its potential in the road win over #1 Texas as junior **Mykel Williams**, a semifinalist for the Lombardi Award, made his presence known with his most action since the season opener when he went down with an ankle injury. Against Texas, Williams had three tackles, two sacks and a forced fumble. For the year, Williams is third on the team in TFL with 6.5. Williams was the co-leader with five tackles, a sack and forced fumble in the win over UMass.

*Senior Nazir Stackhouse is tied for the team lead with 39 career starts. The rest of the crew includes Warren Brinson, Christen Miller, and Tyrion Ingram-Dawkins. Miller left the UMass game with a shoulder injury.

***Jordan Hall** made his 2024 debut at #16 OM after battling leg injuries. Williams and Brinson missed two games due to ankle injuries and returned against #4 UA. Stackhouse did see action versus UF with three tackles.

*Ingram-Dawkins made his first career start against TTU and had a career-high four tackles with 3 TFL. Against UK, he had three tackles, a sack and seven QB pressures to earn SEC DL of the Week. He had two sacks in the win over Auburn.

CJ Makes Tackles Along With His Fellow 'Backers

When All-America LB Jamon Dumas-Johnson got hurt last year, it provided more playing time for then freshmen **CJ Allen** and **Raylen Wilson**. This year with the Bulldogs missing senior **Smael Mondon Jr.**, for four games due to injury, the beneficiaries have been freshman **Chris Cole** and **Justin Williams**. *Allen is the co-leader in tackles with 55 including eight at #16 OM. He had a team-high eight stops and his first career interception against UF. He made six stops in the road win over #1 Texas.

*Wilson posted a career-high seven tackles against the Gators. Wilson had five tackles, a forced fumble and sack for a loss of 28 yards that led to a change of possession and Georgia's first score in the road win over UK. He was named SEC Defensive Player of the Week. He recovered a fumble versus UMass.

* Cole and **Justin Williams** are starting to make an impact. Cole has elite speed and flexibility to help him cover along with great length. He scooped up a fumble and returned it 28 yards for a TD against UMass. It marked the first scoop and score by a Bulldog since 2020 when Monty Rice did it against #14 Tennessee. *The linebacking crew also includes senior **Chaz Chambliss**, who made six stops and two sacks in the win over UF to earn SEC Defensive Player of the Week honors, along with sophomores **Damon Wilson II** and **Gabe Harris**, **Jr**. Chambliss is tied for the team-lead in sacks with 5.5 and saw action as a fullback around the goal line in the win over #7 Tennessee.

Did You Know? Special Specialists

Georgia is the only team in the FBS that has its punter (**Brett Thorson**), placekicker (**Peyton Woodring**) and long snapper (**Beau Gardner**) named a semifinalist for the national award at their position!

Gʻday	Mate
-------	------

With elite distance, hang time, placement and a strong coverage unit, junior punter **Brett Thorson** and the Bulldogs rank 5th nationally in Net Punting (43.54). Georgia allowed its first significant punt return since 2022 when Boo Carter (Tennessee) posted a 26-yarder this season and was promptly tackled to save a TD by Thorson. Opponents now have a total of 18 yards on six PR. * A native of Melbourne, Australia, Thorson is one of 10 semifinalists for the Ray Guy Award which goes to the nation's top punter. The three finalists will be announced on Nov. 26. Georgia's Drew Butler won it in 2009.

*Named SEC Special Teams Player of the Week after #7 UT Game (Nov. 18). *Thorson is averaging 46.3 yards on 35 punts, placing 19 inside the 20 with 12 fair catches. *His 46.3 average would rank fifth nationally, but the NCAA's minimum for stat leaders is 3.6 punts a game (Min. 40 punts in 11 games).*

*Thorson's career average of 45.1 is third best in school history, trailing Butler and Jake Camarda's record mark of 45.8 set from 2018-21.

*Could challenge the Bulldog record for Highest Punting Avg. in a Season (Drew Butler, the 2009 Ray Guy Award winner, at 48.1)

* Thorson is known for his comedic slant about his lack of playing time because the Bulldogs punted a record low 32 times in 2023 after just 36 punts in 2022 (15 games), the two lowest totals dating to at least 1948.

* In 2024, Thorson punted four times against #14 Clemson for a 48.0 average with three placed inside the 20, two for 50+ yards and none were returned. He came up big at Kentucky with a career-high six punts for a 49.5 average.

* Thanks in part to Thorson's punts and the entire punt coverage team including gunners **Arian Smith**, **Dominic Lovett** and **Cole Speer**, Georgia was the only team in the FBS that did not allow a punt return in 2023, the first school to do that since 2020 when COVID limited the amount of games teams played. *Georgia had its streak of not allowing a positive yard on a punt return end at #16 Ole Miss, a span of 28 games. Prior to a two-yard return by Rebel Micah Davis, the last one came in a 45-19 road win over Miss. State on Nov. 12, 2022 when Zavion Thomas took one 63 yards for a score.

Geaux Dawgs

Peyton Woodring, who hails from Lafayette, La., is a Lou Groza Award semifinalist for the second straight year. Georgia's only winner has been Rodrigo Blankenship in 2019 as the award for the top placekicker began in 1992.

*In 2024, Woodring has a team-high 93 points, going 17/18 on FGs, 42/42 on PATs and handling kickoffs too (67 of 72 overall with a 63.6 avg.). He is 3-for-4 from 50+ including a 53-yarder into the wind versus UMass.

*Tallied 10 points in 34-20 win over Florida in Jacksonville, hit a pair of field goals for team's only points in the first half including a 53-yarder.

*Named one of the Groza "Stars of the Week" after 12 points in 30-15 road win over #1 Texas, hitting field goals of 33, 44 and 48 yards plus three PATs. *Woodring made his first nine FGs this year before missing a 55-yarder vs MSU. *Earned SEC Special Teams Player of the Week in the win over #14 Clemson with 10 points including the first six points of the season on field goals of 30 yards and a career-long 55-yarder -- the longest by a Bulldog since the 2018 Rose Bowl (Rodrigo Blankenship vs. Oklahoma).

* The snapping duties are handled primarily by **Beau Gardner**, a graduate transfer from UCLA who is from San Francisco. Recently, he became Georgia's first semifinalist for the Patrick Mannelly Award, which goes to the nation's best college football long snapper. The award began in 2019.

* Graduate transfer **Charlie Ham**, a native of Atlanta, Ga., is back in the Peach State to provide depth. This year, he has five kickoffs with two touchbacks for a 62.8 average. He had a successful undergraduate career at Duke (2019-23).

Evans Keys Return Game, Starks A PRToo

Sophomore Anthony Evans III has 15 punt returns for 120 yards (8.0

Career Punting For Brett Thorson									
Year	Punts	Yards	Avg.	I20	50+	60+	FC	BL	LG
2022	36	1,620	45.0	19	9	1	18	0	75 UT
2023	32	1,403	43.8	14	6	1	21	0	60 UA
2024	35	1,622	46.3	19	13	0	13	0 58	3 UK/TX
Total	103	4,645	45.1	52	28	2	52	0	75 UT

Single Game Career Highs For Thorson Punts: 6 (UK24) *Avg.: 54.0 on four at #1 Texas with minus 5 PR yards; Long: 75 (Tenn22) *at least two punts

C	areer F(G/PATs	For P	eyto	n Wo	odri	ng
Year	PAT	Pct.	FC	Ţ	Pct.	LG	Pts
2023	71-71	1.000	21	-25	.840	48	134
2024	42-42	1.000	17	-18	.944	55	93
Total	113-113	1.000	38	-43	.884	55	227
Year	20-29	30-39	40-49	50-9	9 L	<u>G</u>	
2023	3-5	14-14	4-5	0-1	48 N	MIZ	
2024	3-3	7-7	4-4	3-4	1 55	CU	

8-9

21-21

3-5 55 CU

Total

6-8

	C	areer K	ickoffs	For	Woodring
Year	#	Yards	Avg.	TB	OB
2023	2	135	67.5	1	0
2024	67	4,260	63.6	37	1
Total	69	4,395	63.7	38	1

Single Game Career Highs For Woodring Points: 15 (UK23) PATs: 9 (vs. FSU23) FGA: 3 (@ #1UT24, USC23, UK23, @VU23, MIZ23) FGM: 3 (@ #1UT24, UK23, @VU23, MIZ23) LG: 55 (vs. CU24)

university of georgia* home of the bulldogs* athens, ga 30<u>602</u>



avg.) with a career-long 46-yarder versus TTU. Evans has six KOR for 105 yards (17.5 avg.) with a long of 28 against #4 UA. He has nine catches for 88 yards and a 52-yard rush versus MSU.

*Prior to the UF game, Evans was the lone Bulldog to have any PR or KOR. However, he has missed a pair of games due to injury. Junior **Malaki Starks** made his debut as a PR with three for 21 yards versus UF. Senior **Chaz Chambliss** fielded a short kickoff and made a four-yard return versus UF while **Cash Jones** has three KOR for 40 yards including a 19-yarder versus UMass.

Block That Punt...Block That Kick

Currently, four Bulldogs have blocked a kick or punt in their career. * DB Joenel Aguero blocked a Florida punt in 2023 that resulted in a safety. In 2022, DL Nazir Stackhouse blocked a field goal that was returned 96 yards for a touchdown by teammate Chris Smith in the opening quarter of the SEC Championship Game versus No. 14 LSU. OLB Jalon Walker blocked a punt that resulted in a safety versus Kent State in 2022. S Dan Jackson blocked a punt against No. 8 Arkansas in 2021 and a field goal versus Auburn in 2024.

Smart Among Fastest To Reach 100 Wins

With the road win over No. 1 Texas, **Kirby Smart** joined a select group of head coaches who were the fastest to reach the century mark in their career. Smart is the fastest SEC coach to do it. Currently, he is is 103-18 in nine seasons.

Fewest Games To Reach 100 Victories

{Must have five years or 50 victories at a school that was classified as a major college at the time per NCAA}

GamesCoach	Milestone Win/School(s)/Year
108Gil Dobie	100-5-3 with Washington-Navy-Cornell in 1922
109George Woodruff	100-9-0 with Penn in 1899
111Bud Wilkinson	100-8-3 with Oklahoma in 1957
114Fielding Yost	100-10-4 mainly with Michigan in 1911
117Kirby Smart	100-17 with Georgia in 2024
117Knute Rockne	100-12-5 with Notre Dame in 1930
117Chris Petersen	100-17-0 with Boise State-Washington in 2014

A Bobo On The Field And In The Press Box

Redshirt sophomore center **Drew Bobo** made his first career start against Auburn this season while his father, **Mike**, is in his second year back as Georgia's John & Alice Sands Offensive Coordinator/Quarterbacks coach. The Bulldog offensive line was down a pair of starters against AU and MSU with senior right guard **Tate Ratledge** and redshirt junior center **Jared Wilson** sidelined with injuries. Redshirt junior **Micah Morris** filled in at guard for five games for Ratledge while Bobo, a graduate of Auburn High School, got the nod at center versus AU and MSU. Wilson returned to start at #1 Texas while Ratledge saw action against UF and then started at #16 OM.

Did You Know? Mike Bobo and **Kirby Smart** were teammates at UGA from 1994-97. In 2006, Drew served as the ring bearer at Smart's wedding.

SEC Legends Class Features Terrence Edwards

On Oct. 22, the Southeastern Conference announced its 2024 SEC Football Legends class presented by T-Mobile, who will be honored at events surrounding the SEC Football Championship Game in Atlanta in December.

*Terrence Edwards (UGA 1999-2002) led Georgia in receiving for four consecutive seasons from 1999-2002, starting with an All-SEC Freshman campaign that ranked third in school history with 53 catches. He remains the only Bulldog to have a 1,000-yard season after catching passes for 1,004 with 11 TDs in 2002 to earn All-SEC First Team honors as a senior.

*He finished with school career records for receptions (204, #10 in SEC history), receiving yards (3,093, #4 in SEC history after initially being a conference record that stood for 11 years) and receiving TDs (30, #4 in SEC history).

*He spent 11 years in the NFL and CFL. He played for the CFL's Winnipeg Blue Bombers and Montreal Alouettes, and he was a five-time CFL All-Star and inducted into the Blue Bombers Hall of Fame in 2017.

*Edwards graduated with a degree from the University of Georgia in Housing in 2012 and was inducted into the Georgia/Florida Hall of Fame.

Season Two For Uga XI, a.k.a "Boom"

Following the retirement of Uga X, 10-month old puppy **Boom** assumed the vaunted role of Georgia's on-field mascot in 2023. Currently, Uga XI has a career record of 22-3.

*During a pregame ceremony at the annual "G Day" game, University of Georgia president Jere W. Morehead joined J. Reid Parker Director of Athletics Josh Brooks and his son, Davis, in the ceremonial collaring of Boom. *Boom is the 11th solid white English Bulldog to serve as Georgia's mascot since the line began in 1956 courtesy of the Seiler family of Savannah. In his first season, Boom saw the Bulldogs post their third-consecutive undefeated regular season, followed by a record-breaking 63-3 victory over FSU in the Orange Bowl. In the offseason, Boom resides with his family in Savannah.

Coaching Staff Moves For 2024

The Bulldogs welcome back **James Coley** (wide receivers), who is in his second stint at UGA (first was 2016-19) during the **Kirby Smart** era. Also, **Josh Crawford** (run game coordinator/running backs), **Travaris Johnson** (co-defensive coordinator, safeties) and **Donte Williams** (defensive backs) are fresh additions. Also, **Kirk Benedict** has been promoted from special teams quality control to special teams coordinator. Meanwhile, former co-defensive coordinator **Will Muschamp** has transitioned into an off-field analyst to spend more time with family. Muschamp's youngest son, Whit, is a freshman QB at Vanderbilt while his oldest son, Jackson, was a QB at UGA, finishing in 2023.

Kudos To These Dawgs

*Carson Beck: SEC Offensive Player of the Week (Sept. 2), Manning Award Star of the Week (Sept. 2, Nov. 18); Davey O'Brien QB Class of '24 (Oct. 29); Johnny Unitas Award Top 10 finalist (Nov. 2); Davey O'Brien Great 8 for Week 12 (Nov. 18)

***KJ Bolden:** Shaun Alexander Freshman of the Year Award semifinalist (Nov. 6) and then FAB14 (Nov. 12)

*Chaz Chambliss: SEC Defensive Player of the Week (Nov. 4)

*Trevor Etienne: Reese's Senior Bowl Co-Offensive Player of the Week (Oct. 22)

*Dylan Fairchild: Reese's Senior Bowl Midseason All-American (Oct. 11) *Beau Gardner: Patrick Mannelly Award semifinalist (Nov. 12)

*Dan Jackson: Burlsworth Trophy nominee

***Tyrion Ingram-Dawkins:** SEC Defensive Lineman of the Week (Sept. 16) ***Tate Ratledge:** SEC Offensive Lineman of the Week (Nov. 18)

*Malaki Starks: Jim Thorpe Award National DB of the Week (Sept. 4); Allstate AFCA Good Works Team/Wuerffel Trophy semifinalist (Sept. 17);

Reese's Senior Bowl Midseason All-American (Oct. 11); Thorpe Award semifinalist (Oct. 29); Bednarik Award semifinalist (Nov. 12)

***Brett Thorson:** SEC Special Teams Player of the Week (Nov. 18); Ray Guy Award Semifinalist (Nov. 15), Ray Guy Punter of the Week (Oct. 22)

*Jalon Walker: Senior Bowl Defensive Player of the Week (Sept. 2); Reese's Senior Bowl Midseason All-American (Oct. 11); SEC Defensive Player of the Week (Oct. 21); Bednarik Player of the Week, Lott IMPACT Trophy Player of the Week (Oct. 22); Jason Witten Collegiate Man of the Year semifinalist (Oct. 22); Butkus Award semifinalist (Nov. 4)

***Mykel Williams:** SEC Defensive Lineman of the Week (Sept. 16); Lombardi Award semifinalist (Nov. 7)

*Raylen Wilson: SEC Defensive Player of the Week (Sept. 16)
*Peyton Woodring: SEC Special Teams Player of the Week (Sept. 2); Lou Groza Stars of the Week (Oct. 22); Lou Groza Award semifinalist (Nov. 19)
*Head Coach Kirby Smart: Bear Bryant Award Coach of the Week (Oct. 22)
*Georgia Bulldogs: Cheez-It/FWAA National Team of the Week: (Oct. 21)
*Terrence Edwards (WR, 1999-2002): SEC Football Legends Class of 2024

2024 Bulldogs Currently On National Award Lists

Shaun Alexander Freshman Player of the Year (FAB14): KJ Bolden, DB Chuck Bednarik Award (Semifinalist): Malaki Starks Dick Butkus Award (Semifinalist): Jalon Walker, LB Lou Groza Award (Semifinalist): Peyton Woodring, PK Ray Guy Award (Semifinalist): Brett Thorson, P The Lombardi Award (Semifinalist): Mykel Williams, DE Patrick Mannelly Award (Semifinalist): Beau Gardner, SN Jim Thorpe Award (Semifinalist): Malaki Starks, DB Johnny Unitas Golden Arm Award (Top 10 Finalist): Carson Beck, QB Jason Witten Collegiate Man of the Year (Semifinalist): Jalon Walker, LB Allstate Wuerffel Trophy Nominee/Good Works Team: Malaki Starks, DB Earl Campbell Tyler Rose Award: Dillon Bell, WR

Comeback Player of the Year: Branson Robinson, RB

Paul "Bear" Bryant Coach of the Year Award: Kirby Smart, Head Coach

Dodd Trophy: Kirby Smart, Head Coach Manning Award: Carson Beck, QB Rimington Trophy: Jared Wilson, OL

Most Wins By Current Senior Class

(Since 2021) Rk School Rec. **GEORGIA** 51-4 1. Michigan 46-8 2. 3. Alabama 44-9 Most Wins By A Senior Class Rk School Rec. Years T1. Clemson 55-4 2016-19 T1. Clemson 55-4 2015-18 T1. Alabama 55-4 2015-18 4. Alabama 53-5 2014-17 5. Clemson 52-5 2017-20 T6. *GEORGIA 51-4 2021-24 T6. Alabama 51-62013-16 T6. Alabama 2016-19; 2018-21 51-5 T6. Alabama 2017-20 51-4T11. GEORGIA 50-4 2020-23 *school record

Georgia's OT Record (8-7)

Home: 1-2; Away: 4-2; Neutral: 3-3 Bowl Game/CFP: 3-2 *SEC Games: 3-4 *Includes CFP National Championship)

* The Bulldogs are 1-2 in overtime games under **Kirby Smart**. Georgia's complete overtime history can be found on page 108 of the media guide.

Jan. 1, 2018: #3 Georgia beat #2 Oklahoma 54-48 (2OT) in Pasadena, Calif. (CFP Semifinal: Rose Bowl Game)

Jan. 8. 2018: #4 Alabama beat #3 Georgia 26-23 in Atlanta, Ga. (CFP National Championship, Mercedes-Benz Stadium)

Oct. 12, 2019: South Carolina beat #3 Georgia 20-17 (2OT) in Athens, Ga.

Putting Points On The Board

*Georgia ranks 3rd in NCAA history for consecutive games scoring and among schools with active streaks:

> 459 games (1988-present) 405 games (1991-present) 384 games (1995-present)

Florida

Georgia

TCU

The 2024 SEC Standings

(*CFP Ranking/Nov. 19)		
School (*CFP)	SEC	Overall
Texas (3)	6-1	10-1
Georgia (10)	6-2	9-2
Tennessee (11)	5-2	9-2
Texas A&M (15)	5-2	8-3
South Carolina (18)	5-3	8-3
Alabama (7)	4-3	8-3
LSU	4-3	7-4
Ole Miss (9)	4-3	8-3
Missouri (23)	4-3	8-3
Florida	4-4	6-5
Arkansas		6-5
Vanderbilt		6-5
Auburn	2-5	5-6
Oklahoma	2-5	6-5
Kentucky	1-7	4-7
Mississippi St	0-7	2-9

2024 SEC Championship Game Dec. 7 in Atlanta (Mercedes-Benz Stadium) Kickoff: 4 pm (ABC-TV) Georgia vs. Texas/Texas A&M

*The Bulldogs clinched a spot to this year's SEC Championship Game on Nov. 23.

*Georgia will play the winner of the Texas/Texas A&M game slated for Saturday, Nov. 30 in College Station with kickoff at 7:30 pm ET (ABC).

*The Bulldogs finished 6-2 in league play including a road win over then No. 1 Texas. They did not face Texas A&M this year.

*Georgia is 2-4 all-time versus the Longhorns and 3-3 against the Aggies. Georgia last faces the Aggies in 2019, a 19-13 Bulldog win in Athens.

*This will be Georgia's 4th straight appearance in the SEC Championship Game and seventh overall in the Kirby Smart era. They won it last in 2022.

*Georgia has won 14 SEC titles in football.

Georgia's Record In SECCG: 4-7 (Atlanta, Ga.)

2002: #4 Georgia d. #22 Arkansas 30-3 Att: 74,835 in Ga. Dome 2003: #3 LSU d. #5 Georgia 34-13 Att: 74.913 in Ga. Dome 2005: #13 Georgia def. #3 LSU 34-14 Att: 73.717 in Ga. Dome 2011: #1 LSU d. #12 Georgia 42-10 Att: 74,715 in Ga. Dome Att: 75,624 in Ga. Dome 2012: #2 Alabama d. #3 Georgia 32-28 2017: #6 Georgia d. #4 Auburn 28-7 Att: 76,534 in Mercedes-Benz 2018: #1 Alabama d. #4 Georgia 35-28 Att: 77,141 in Mercedes-Benz 2019: #2 LSU d. #4 Georgia 37-10 Att: 74,150 in Mercedes-Benz 2021: #3 Alabama d. #1 Georgia 41-24 Att: 78,030 in Mercedes-Benz 2022: #1 Georgia d. #14 LSU 50-30 Att: 74,810 in Mercedes-Benz Att: 78,320 in Mercedes-Benz 2023: #8 Alabama d. #1 Georgia 27-24

MVPs: David Greene, QB, '02; D.J. Shockley, QB, '05; Roquan Smith, LB, '17, Stetson Bennett, QB, '22

44 TD DRIVES IN 2024

44 TDs by Offense; 1 TD by Defense

	TD Drives	
TD	Scoring Play	Drive
0-10 yards:	26	3
11-20 yards:	9	1
21-30 yards:	2	2
31-40 yards:	4	3
41-50 yards:	2	1
51-60 yards:	0	3
61-70 yards:	1	4
71-80 yards:	0	19
81-90 yards:	0	7
91-99 yards:	0	1
Average:	13.7	64.9
Shortest: 1 (vs.	CU, AU, MSU, TX).	.7 (UF, OM)
Longest:	67 (@UA)	92 (UT)

NUMBER OF PLAYS ON TD SCORING DRIVES

	ib section of bits (b)
1:	
2:	1
3:	4
4:	2
5:	6
6:	4
7:	5
8:	6
9:	1
10:	
11:	
12:	
13:	1
15:	1
16:	1
Ave	rage:
	5 1 5

Fewest: 1 (3x/TT/@ UA)

Most: 16 (81 yards in 7:26 vs. MSU)

TD DRIVE POSS. TIMES

0:01-1:005	
1:01-2:00	
2:01-3:00	
3:01-4:00	
4:01-5:007	
5:01-6:00	
6:01-7:00	
7:01-8:00	
Average: 3:02	
Quickest: 0:06 (vs. TT, 1 play, 22 yards)	
Longest: 7:26 (MSU, 16 plays, 81 yards)	

Points Off Turnovers In 2024

*Georgia is Even in Turnover Margin (70th nationally). *Georgia has 69 points off 15 turnovers. *Opponents have 40 points off 15 turnovers. vs. #14 CU: UGA 7 pts. off 1; UGA had none TT: UGA 7 pts. off 1; UGA had none @UK: UGA got 3 pts off 1; UGA had none @ #4 UA: UGA got 0 pts. off 1: UA got 7 off 4 AU: No turnovers by either team MSU: UGA got 0 pts. off 1; MSU got 10 off 2 @ #1 UT: UGA got 17 pts. off 4; UT got 7 off 3 vs. UF: UGA got 14 pts. off 2; UF got 10 off 3 @ #16 OM: UGA got 7 pts. off 1; OM got 6 off 3 #7 UT: UGA got 0 pts. off 1; UGA had none UMass: UGA got 14 pts. off 2; UGA had none GT: SECCG:

INSIDE THE RED ZONE IN 2024 TD (Rush/Pass) FG

Inside 20 TD% Score% UGA 48 times 73% 29 times 48% Opp. *No Points due to: MFG=Missed FG; TO=Turnover; D=Downs; P=Punt; C=Clock Expired (took a knee).

Georgia's Red Zone Offense: The Bulldogs

Bulldog Career INTs & Pick-Six

INT

6

4

2

1

1

1

1

1

1

Bulldog Career Fumble Recoveries

FR

2

2

2

1

1

1

*1

1

1

1

*Georgia has 9 FR this year (Chris Cole-2, Daylen

Everette, Dan Jackson, Jalon Walker-2, Damon

Wilson II-2, Raylen Wilson); Opponents have 3.

TD

0

0

0

0

0

0

1

0

0

Last INT

vs. #14 CU24

@ #16 OM24

@ #1 TX244

vs. #11 LSU22

#14 MIZ23

vs. UF24

MSU24

UTM23

BS23

Last FR

vs. UF24

UMass24

UMass24

#2 Tenn22

vs. #4 FSU23

vs. #4 FSU23

vs. #11 LSU22

TT24

@ #1 TX24

@ #1 TX24

*Georgia has 6 INTs this year (CJ Allen, KJ Bolden, Daylen Everette, Dan Jackson-2 & Malaki Starks);

rank 7th nationally in Red Zone Offense.

vs. #14 CU: 4-for-4 (3 TDs, FG)

TT: 5-for-5 (3 TDs, 2 FGs)

@UK: 3-for-3 (TD, 2 FGs)

AU: 4-for-4 (4 TDs)

@#4 UA: 4-for-5 (4 TDs, TO)

MSU: 4-for-5 (3 TDs, FG, TO)

vs. UF: 4-for-4 (3 TDs, FG)

UMass: 6-for-6 (6 TDs)

GT:

SECCG:

Opponents have 12.

Daylen Everette, CB

Chaz, Chambliss, LB

Smael Mondon, Jr., LB

Nazir Stackhouse, DL

Kvron Jones, Star

Malaki Starks, S

Dan Jackson, S

CJ Allen, LB

KJ Bolden, S

Bulldog

Jalon Walker, LB

Chris Cole, LB

Dan Jackson, S

Cole Speer, WR

*on Special Teams

Damon Wilson II, LB

Daylen Everette, CB

Raylen Wilson, LB

Mykel Williams, DE

Warren Brinson, DL

T. Ingram-Dawkins, DE

Bulldog

@ #16 OM: 2-for-2 (TD, FG) #7 UT: 5-for-5 (4 TDs, FG)

@ #1 UT: 4-for-5 (3 TDs, FG, TO)

94%

35 (21R, 14P) 83% 14 (8R, 6P)

10

10

*No Points 3 (3TO) 5 (TO, 2D, MFG, P)

university of georgia®

Opponent's Red Zone Offense: The Bulldogs are 63rd nationally in Red Zone Defense. vs. #14 CU: 1-2 (FG, Downs) **TT:** 1-for-1 (FG) @UK: 1-for-1 (FG) @ #4 UA: 4-for-5 (3 TDs, FG, TO) AU: 2-for-2 (2 FGs) MSU: 3-for-3 (3 TDs) @ #1 UT: 2-for-3 (2 TDs, D) vs. UF: 2-for-2 (TD, FG) @ #16 OM: 5-for-5 (2 TDs, 3 FGs) #7 UT: 1-for-1 (TD) UMass: 2-for-4 (2 TDs, MFG, P) GT: SECCG:

Big Plays (25+ yards) In 2024

*Georgia has 39 big plays. Opponents have 29.

G1 (LG): #1 UGA: 5 (40-yd TD pass, Beck-Humphreys; 40-yd rush Frazier); #14 CU: 1 (36-yd pass, Klubnik-Williams)

G2 (LG): #1 UGA: 4 (50-yd TD pass, Beck-Smith); TT: 1 (26-yd rush A. Littles)

G3 (LG): #1 UGA: 2 (33-yd pass, Beck-Lovett-2); UK: 0

G4 (LG): #2 UGA: 7 (67-yd TD pass, Beck-Bell); #4 UA: 7 (75-yd TD pass Milroe-Williams)

G5 (LG): #5 UGA: 3 (33-yd pass, Beck-Luckie); AU: 3 (38-yd TD rush J. Hunter)

G6 (LG): #5 UGA: 6 (55-yd pass, Beck-Smith); MSU: 3 (72-yd pass, Van Buren-Craver)

G7 (LG): #5 UGA: 1 (43-yd pass, Beck-Delp) **#1 UT:** 2 (36-yd INT Ret. J. Barron)

G8 (LG): #2 UGA: 4 (34-yd pass, Beck-Smith) UF: 3 (43-yd TD pass, Lagway-Mizell)

G9 (LG): #3 UGA: 1 (29-yd pass, Beck-Jones) #16 OM: 5 (33-yd pass, Dart-Watkins)

G10 (LG): #12 UGA: 5 (38-yd pass, Beck-Lovett); UT: 1 (27-yd TD rush, Sampson)

G11 (LG): #10 UGA: 4 (49-yd pass, Beck-Smith); UMass: 3 (75-yd TD pass, Hairston-Keeney-James) G12 (LG): UGA:

GT:

Bulldog Career Sacks

*Georgia has 29 sacks	this y	ear; (Эррог	nents	have	16.
Bulldog	'24	'23	,22	'21	'20	Total
Mykel Williams, DL	3	4.5	4.5	n/a	n/a	12
Jalon Walker, LB	5.5	5	1	n/a	n/a	11.5
Chaz Chambliss, LB	5.5	0	2	0.5	n/a	8
Smael Mondon, Jr., LB	1	3	1	1	n/a	6
Warren Brinson, DL	1	2	1	1	0	5
T. Ingram-Dawkins, DL	3	1	0	0	n/a	4
Nazir Stackhouse, DL	0	2	0	1	0	3
Christen Miller, DL	1.5	1	0	n/a	n/a	2.5
Damon Wilson II, LB	2	0.5	n/a	n/a	n/a	2.5
Gabe Harris Jr., LB	2	0	n/a	n/a	n/a	2
Raylen Wilson, LB	1.5	0.5	n/a	n/a	n/a	2
CJ Allen, LB	0	1	n/a	n/a	n/a	1
KJ Bolden, S	1	n/a	n/a	n/a	n/a	1
Daylen Everett, CB	1	0	0	n/a	n/a	1
Jordan Thomas, DL	1	n/a	n/a	n/a	n/a	1



	ST	ART	ING S	STRE	CAK	S	
OFFENSE	'24	'23	'22	'21	'20		CONS.
Carson Beck, QB	11	14	_	_	RS	25	25
Dillon Bell, WR	10	8	5	n/a	n/a	23	_
Drew Bobo, C	2	-	RS	n/a	n/a	2	_
Oscar Delp, TE	8	10	-	n/a	n/a	18	_
Trevor Etienne, RB	8	^1	-	n/a	n/a	9	-
Dylan Fairchild, OG	11	10	-	RS	n/a	21	12
Nate Frazier, RB	2	n/a	n/a	n/a	n/a	2	2
Monroe Freeling, OT	2	-	n/a	n/a	n/a	2	2
Earnest Greene III, OT	9	14	RS	n/a	n/a	23	-
London Humphreys, WR	2	+5	n/a	n/a	n/a	7	1
Michael Jackson III, WR	-	&1	&2	-	n/a	3	-
Dominic Lovett, WR	5	7	~6	~6	n/a	24	1
Lawson Luckie, TE	6	-	n/a	n/a	n/a	6	1
Micah Morris, OG	5	-	-	-	n/a	5	-
Jaden Rashada, QB	-	`2	n/a	n/a	n/a	2	-
Tate Ratledge, RG	6	13	14	1/Inj.	RS	34	3
Branson Robinson, RB	1	Inj.	-	n/a	n/a	1	-
Arian Smith, WR	6	2	-	-	RS	8	-
*Xavier Truss, OT	11	13	14	-	1	39	14
Jared Wilson, C	9	-	-	-	n/a	9	5
Colbie Young, WR	2)11)6	n/a	n/a	19	-
Ben Yurosek, TE	4	\$6	\$12	\$11	-	33	3
DEFENSE	'24	'23	'22	'21	'20		CONS.
Joenel Aguero, Star	4	-	n/a	n/a	n/a	4	-
CJ Allen, ILB	9	5	n/a	n/a	n/a	14	-
KJ Bolden, DB	2	n/a	n/a	n/a	n/a	2	-
Warren Brinson, DL	1	4	-	-	-,	5	-
Chaz Chambliss, OLB	8	14	-	-	n/a	22	2
Daylen Everette, DB	11	14	-	n/a	n/a	25	25
Daniel Harris, DB	1	-	n/a	n/a	n/a	1	1
Gabe Harris, LB	1	-	n/a	n/a	n/a	1	-
Julian Humphrey, DB	10	_	-	n/a	n/a	10	_
*Dan Jackson, S	10	1	1/Inj.	4	-,	16	3
Tyrion Ingram-Dawkins, DE	10	-	-	-,	n/a	10	10
Christen Miller, DL	10	_	-	n/a	n/a	10	9
Smael Mondon, ILB	5	11	13	-	n/a	29	1
Nazir Stackhouse, N	10	14	15	-,	-,	39	1
Malaki Starks, DB	11	14	14	n/a	n/a	39	39
JaCorey Thomas, Star	3	-	-	n/a	n/a	3	1
Jalon Walker, LB	9	_	_	n/a	n/a	9	8
Mykel Williams, DE	3	9	2	n/a	n/a	14	-
Damon Wilson, LB	2	-	n/a	n/a	n/a	2	-
Raylen Wilson, ILB	1	1	n/a	n/a	n/a	2	-

Note: RS=Redshirted; *RS in 2019; n/a=not at D1 school yet; inj=injured; ^@Florida; +@Vanderbilt; &@Southern California; ~@ Missouri; `@ Ariz. State;)@Miami, Fla.; \$@Stanford

A Total of 19 First-Time Starters In 2024

vs. #14 CU (6): L. Luckie (TE), B. Robinson (RB), J. Wilson (C), J. Humphrey (DB), C. Miller (DL), J. Thomas (Star); TT (6): J. Aguero (Star), T. Etienne (RB), G. Harris (LB), T. Ingram-Dawkins (DE), J. Walker (LB), C. Young (WR); UK (2): L. Humphreys (WR), D. Wilson (LB); @ #4 UA (1): M. Morris (RG) AU: D. Bobo (C), B. Yurosek (TE); MSU: None; @ #1 TX: None; vs. UF (1): KJ Bolden (DB); @ #16 OM: None; #7 UT (2): N. Frazier (TB), M. Freeling (LT); UMass (1): D. Harris (DB)

The True Freshman Experience

The Bulldogs had 13 true freshmen make their debut in the 2024 season-opening win over #14 Clemson in Atlanta: KJ Bolden (S), Nate Frazier (RB), Ellis Robinson IV (CB), Joseph Jonah-Ajonye (DE), Jordan Thomas (DL), Justin Williams (LB), Chris Cole (LB), Daniel Calhoun (OL), Jahzare Jackson (OT), Jaden Redell (TE), Colton Heinrich (TE), Chauncey Bowens (RB) and Quintavius Johnson (LB).

The Bulldog Captains In 2024

vs. #14 CU: C. Beck, T. Ratledge, J. Walker & M. Williams TT: C. Jones, X. Truss, C. Chambliss, N. Stackhouse
@UK: T. Etienne, Ratledge, S. Mondon, M. Starks
@#4 UA: Beck, Etienne, Starks, Walker AU: Bell, Greene III, Allen, Jackson MSU: Jones, Smith, Chambliss, Stackhouse
@ #1 TX: Beck, Etienne, Starks, Walker
vs. UF: Beck, Ratledge, Allen, Chambliss
@ #16 OM: Bell, B. Yurosek, Walker, M. Williams
#7 UT: Allen, Chambliss, Lovett, Ratledge
UMass: Truss, J. Wilson, Jackson, M. Williams
GT:

SECCG:

2024 Assistant Coaches	(*Press Box on Gameday)
*Mike BoboJohn & Alice Sands	Offensive Coordinator - Quarterbacks {2nd}
Glenn Schumann Fain & Billy Slaughter Defer	nsive Coordinator - Inside Linebackers {9th}
Travaris Robinson	Co-Defensive Coordinator - Safeties {1st}
*Todd Hartley	Assistant Head Coach - Tight Ends {6th}
Josh CrawfordR	un Game Coordinator - Running Backs {1st}
James Coley	Assistant Coach - Wide Receivers {1st}
Tray Scott	Assistant Coach - Defensive Line {8th}
Stacy Searels	Assistant Coach - Offensive Line {3rd}
*Chidera Uzo-Diribe	Assistant Coach - Outside Linebackers {3rd}
*Donte Williams	Assistant Coach - Defensive Backs {1st}

					GAME-BY-	GAME STA	RTERS				
GAME	WR	LT	LG	С	RG	RT	TE	WR	QB	RB	MULTIPLE
vs. #14 CU (W)	Smith	Greene	Fairchild	Wilson	Ratledge	Truss	Delp	Bell	Beck	B. Robinson	Luckie (TE)
TT (W)	Young	Greene	Fairchild	Wilson	Ratledge	Truss	Delp	Bell	Beck	Etienne	Luckie (TE)
@ UK (W)	Young	Greene	Fairchild	Wilson	Ratledge	Truss	Delp	Bell	Beck	Etienne	Humphreys (WR)
@ #4 UA (L)	Smith	Greene	Fairchild	Wilson	Morris	Truss	Delp	Bell	Beck	Etienne	Lovett (WR)
AU (W)	Smith	Greene	Fairchild	Bobo	Morris	Truss	Delp	Bell	Beck	Etienne	Yurosek
MSU (W)	Smith	Greene	Fairchild	Bobo	Morris	Truss	Delp	Bell	Beck	Etienne	Luckie
@ #1 TX (W)	Smith	Greene	Fairchild	Wilson	Morris	Truss	Delp	Bell	Beck	Etienne	Lovett (WR)
vs. UF (W)	Yurosek (TE)	Greene	Fairchild	Wilson	Morris	Truss	Luckie	Bell	Beck	Etienne	Lovett (WR)
@ #16 OM (L)	Yurosek (TE)	Greene	Fairchild	Wilson	Ratledge	Truss	Luckie	Bell	Beck	Etienne	Lovett (WR)
#7 UT (W)	Yurosek (TE)	Freeling	Fairchild	Wilson	Ratledge	Truss	Delp	Bell	Beck	Frazier	Smith (WR)
UMass (W)	Yurosek (TE)	Freeling	Fairchild	Wilson	Ratledge	Truss	Luckie	Humphreys	Beck	Frazier	Lovett (WR)
GT											
SECCG				_			_				
Consecutive	4	2	12	5	3	14	1	1	25	2	1
Career	34	2	21	9	34	39	6	7	25	2	24
GAME	DL	DL	OLB	ILB	ILB	STAR	СВ	CB	S	S	MULTIPLE
GAME vs. #14 CU (W)	DL Stackhouse	DL Miller	OLB Chambliss	ILB Allen	ILB Mondon	STAR Thomas	CB Humphrey	CB Everette	S Starks	S Jackson	MULTIPLE Williams (DL)
			Chambliss			Thomas Aguero			Starks Starks		
vs. #14 CU (W)	Stackhouse	Miller Ing-Dawkins Ing-Dawkins	Chambliss Harris Chambliss	Allen Allen Allen	Mondon	Thomas Aguero D. Wilson (LB)	Humphrey	Everette	Starks Starks Starks	Jackson	Williams (DL)
vs. #14 CU (W) TT (W)	Stackhouse Stackhouse	Miller Ing-Dawkins Ing-Dawkins Ing-Dawkins	Chambliss Harris Chambliss Walker	Allen Allen Allen Allen	Mondon Mondon	Thomas Aguero	Humphrey Humphrey	Everette Everette	Starks Starks Starks Starks	Jackson Jackson	Williams (DL) Walker (LB)
vs. #14 CU (W) TT (W) @ UK (W) @ #4 UA (L) AU (W)	Stackhouse Stackhouse Stackhouse Stackhouse Stackhouse	Miller Ing-Dawkins Ing-Dawkins Ing-Dawkins Ing-Dawkins	Chambliss Harris Chambliss Walker Walker	Allen Allen Allen Allen Allen	Mondon Mondon Mondon Mondon Chambliss	Thomas Aguero D. Wilson (LB) Williams (DL) Aguero	Humphrey Humphrey Humphrey Humphrey Humphrey	Everette Everette Everette	Starks Starks Starks Starks Starks	Jackson Jackson Jackson Jackson Jackson	Williams (DL) Walker (LB) Miller (DL) Miller (DL) Miller (DL)
vs. #14 CU (W) TT (W) @ UK (W) @ #4 UA (L) AU (W) MSU (W)	Stackhouse Stackhouse Stackhouse Stackhouse Stackhouse Stackhouse	Miller Ing-Dawkins Ing-Dawkins Ing-Dawkins Ing-Dawkins Ing-Dawkins	Chambliss Harris Chambliss Walker Walker Walker	Allen Allen Allen Allen Allen Allen	Mondon Mondon Mondon Chambliss Chambliss	Thomas Aguero D. Wilson (LB) Williams (DL) Aguero Wilson	Humphrey Humphrey Humphrey Humphrey Humphrey Humphrey	Everette Everette Everette Everette Everette Everette	Starks Starks Starks Starks Starks Starks	Jackson Jackson Jackson Jackson Jackson Jackson	Williams (DL) Walker (LB) Miller (DL) Miller (DL) Miller (DL) Miller (DL)
vs. #14 CU (W) TT (W) @ UK (W) @ #4 UA (L) AU (W) MSU (W) @ #1 TX (W)	Stackhouse Stackhouse Stackhouse Stackhouse Stackhouse Stackhouse Stackhouse	Miller Ing-Dawkins Ing-Dawkins Ing-Dawkins Ing-Dawkins Ing-Dawkins	Chambliss Harris Chambliss Walker Walker Walker Walker Walker	Allen Allen Allen Allen Allen Allen	Mondon Mondon Mondon Chambliss Chambliss Chambliss	Thomas Aguero D. Wilson (LB) Williams (DL) Aguero Wilson Aguero	Humphrey Humphrey Humphrey Humphrey Humphrey Humphrey Humphrey	Everette Everette Everette Everette Everette Everette Everette	Starks Starks Starks Starks Starks Starks Starks Starks	Jackson Jackson Jackson Jackson Jackson Jackson Jackson	Williams (DL) Walker (LB) Miller (DL) Miller (DL) Miller (DL) Miller (DL) Miller (DL)
vs. #14 CU (W) TT (W) @ UK (W) @ #4 UA (L) AU (W) MSU (W) @ #1 TX (W) vs. UF (W)	Stackhouse Stackhouse Stackhouse Stackhouse Stackhouse Stackhouse Brinson	Miller Ing-Dawkins Ing-Dawkins Ing-Dawkins Ing-Dawkins Ing-Dawkins Ing-Dawkins	Chambliss Harris Chambliss Walker Walker Walker Walker Walker	Allen Allen Allen Allen Allen Allen Allen	Mondon Mondon Mondon Chambliss Chambliss Chambliss Chambliss	Thomas Aguero D. Wilson (LB) Williams (DL) Aguero Wilson Aguero Thomas	Humphrey Humphrey Humphrey Humphrey Humphrey Humphrey Humphrey Humphrey	Everette Everette Everette Everette Everette Everette Everette Everette	Starks Starks Starks Starks Starks Starks Starks Starks Starks	Jackson Jackson Jackson Jackson Jackson Jackson Jackson Bolden	Williams (DL) Walker (LB) Miller (DL) Miller (DL) Miller (DL) Miller (DL) Miller (DL) Miller (DL)
vs. #14 CU (W) TT (W) @ UK (W) @ #4 UA (L) AU (W) MSU (W) @ #1 TX (W) vs. UF (W) @ #16 OM (L)	Stackhouse Stackhouse Stackhouse Stackhouse Stackhouse Stackhouse Brinson Stackhouse	Miller Ing-Dawkins Ing-Dawkins Ing-Dawkins Ing-Dawkins Ing-Dawkins Ing-Dawkins Ing-Dawkins	Chambliss Harris Chambliss Walker Walker Walker Walker Walker Walker	Allen Allen Allen Allen Allen Allen Allen Allen	Mondon Mondon Mondon Chambliss Chambliss Chambliss Chambliss Williams(DL)	Thomas Aguero D. Wilson (LB) Williams (DL) Aguero Wilson Aguero Thomas Aguero	Humphrey Humphrey Humphrey Humphrey Humphrey Humphrey Humphrey Humphrey Humphrey	Everette Everette Everette Everette Everette Everette Everette Everette Everette	Starks Starks Starks Starks Starks Starks Starks Starks Starks Starks	Jackson Jackson Jackson Jackson Jackson Jackson Bolden Jackson	Williams (DL) Walker (LB) Miller (DL) Miller (DL) Miller (DL) Miller (DL) Miller (DL) Miller (DL)
vs. #14 CU (W) TT (W) @ UK (W) @ #4 UA (L) AU (W) MSU (W) @ #1 TX (W) vs. UF (W) @ #16 OM (L) #7 UT (W)	Stackhouse Stackhouse Stackhouse Stackhouse Stackhouse Stackhouse Brinson Stackhouse Stackhouse	Miller Ing-Dawkins Ing-Dawkins Ing-Dawkins Ing-Dawkins Ing-Dawkins Ing-Dawkins Ing-Dawkins Ing-Dawkins	Chambliss Harris Chambliss Walker Walker Walker Walker Walker Walker Walker	Allen Allen Allen Allen Allen Allen Allen Allen Allen Wilson	Mondon Mondon Mondon Chambliss Chambliss Chambliss Chambliss Williams(DL) Chambliss	Thomas Aguero D. Wilson (LB) Williams (DL) Aguero Wilson Aguero Thomas Aguero Bolden	Humphrey Humphrey Humphrey Humphrey Humphrey Humphrey Humphrey Humphrey Humphrey	Everette Everette Everette Everette Everette Everette Everette Everette Everette Everette	Starks Starks Starks Starks Starks Starks Starks Starks Starks Starks Starks	Jackson Jackson Jackson Jackson Jackson Jackson Jackson Jackson Jackson Jackson	Williams (DL) Walker (LB) Miller (DL) Miller (DL) Miller (DL) Miller (DL) Miller (DL) Miller (DL) Miller (DL)
vs. #14 CU (W) TT (W) @ UK (W) @ #4 UA (L) AU (W) MSU (W) @ #11 TX (W) vs. UF (W) @ #16 OM (L) #7 UT (W) UMass (W)	Stackhouse Stackhouse Stackhouse Stackhouse Stackhouse Stackhouse Brinson Stackhouse	Miller Ing-Dawkins Ing-Dawkins Ing-Dawkins Ing-Dawkins Ing-Dawkins Ing-Dawkins Ing-Dawkins	Chambliss Harris Chambliss Walker Walker Walker Walker Walker Walker Walker	Allen Allen Allen Allen Allen Allen Allen Allen	Mondon Mondon Mondon Chambliss Chambliss Chambliss Chambliss Williams(DL)	Thomas Aguero D. Wilson (LB) Williams (DL) Aguero Wilson Aguero Thomas Aguero	Humphrey Humphrey Humphrey Humphrey Humphrey Humphrey Humphrey Humphrey Humphrey	Everette Everette Everette Everette Everette Everette Everette Everette Everette	Starks Starks Starks Starks Starks Starks Starks Starks Starks Starks	Jackson Jackson Jackson Jackson Jackson Jackson Bolden Jackson	Williams (DL) Walker (LB) Miller (DL) Miller (DL) Miller (DL) Miller (DL) Miller (DL) Miller (DL)
vs. #14 CU (W) TT (W) @ UK (W) @ #4 UA (L) AU (W) MSU (W) @ #1 TX (W) vs. UF (W) @ #16 OM (L) #7 UT (W) UMass (W) GT	Stackhouse Stackhouse Stackhouse Stackhouse Stackhouse Stackhouse Brinson Stackhouse Stackhouse	Miller Ing-Dawkins Ing-Dawkins Ing-Dawkins Ing-Dawkins Ing-Dawkins Ing-Dawkins Ing-Dawkins Ing-Dawkins	Chambliss Harris Chambliss Walker Walker Walker Walker Walker Walker Walker	Allen Allen Allen Allen Allen Allen Allen Allen Allen Wilson	Mondon Mondon Mondon Chambliss Chambliss Chambliss Chambliss Williams(DL) Chambliss	Thomas Aguero D. Wilson (LB) Williams (DL) Aguero Wilson Aguero Thomas Aguero Bolden	Humphrey Humphrey Humphrey Humphrey Humphrey Humphrey Humphrey Humphrey Humphrey	Everette Everette Everette Everette Everette Everette Everette Everette Everette Everette	Starks Starks Starks Starks Starks Starks Starks Starks Starks Starks Starks	Jackson Jackson Jackson Jackson Jackson Jackson Jackson Jackson Jackson Jackson	Williams (DL) Walker (LB) Miller (DL) Miller (DL) Miller (DL) Miller (DL) Miller (DL) Miller (DL) Miller (DL)
vs. #14 CU (W) TT (W) @ UK (W) @ #4 UA (L) AU (W) MSU (W) @ #1 TX (W) vs. UF (W) @ #16 OM (L) #7 UT (W) UMass (W) GT SECCG	Stackhouse Stackhouse Stackhouse Stackhouse Stackhouse Stackhouse Brinson Stackhouse Stackhouse Stackhouse	Miller Ing-Dawkins Ing-Dawkins Ing-Dawkins Ing-Dawkins Ing-Dawkins Ing-Dawkins Ing-Dawkins Ing-Dawkins Ing-Dawkins	Chambliss Harris Chambliss Walker Walker Walker Walker Walker Walker Walker Walker Walker Walker	Allen Allen Allen Allen Allen Allen Allen Allen Wilson Mondon	Mondon Mondon Mondon Chambliss Chambliss Chambliss Williams(DL) Chambliss Chambliss	Thomas Aguero D. Wilson (LB) Williams (DL) Aguero Wilson Aguero Thomas Aguero Bolden Thomas	Humphrey Humphrey Humphrey Humphrey Humphrey Humphrey Humphrey Humphrey Humphrey Humphrey Humphrey	Everette Everette Everette Everette Everette Everette Everette Everette Everette Everette Everette Everette	Starks Starks Starks Starks Starks Starks Starks Starks Starks Starks Starks Starks	Jackson Jackson Jackson Jackson Jackson Jackson Jackson Jackson Jackson	Williams (DL) Walker (LB) Miller (DL) Miller (DL) Miller (DL) Miller (DL) Miller (DL) Miller (DL) Miller (DL) Miller (DL) Miller (DL)
vs. #14 CU (W) TT (W) @ UK (W) @ #4 UA (L) AU (W) MSU (W) @ #11 X (W) vs. UF (W) @ #16 OM (L) #7 UT (W) UMass (W) GT SECCG Consecutive	Stackhouse Stackhouse Stackhouse Stackhouse Stackhouse Stackhouse Brinson Stackhouse Stackhouse Stackhouse Stackhouse	Miller Ing-Dawkins Ing-Dawkins Ing-Dawkins Ing-Dawkins Ing-Dawkins Ing-Dawkins Ing-Dawkins Ing-Dawkins Ing-Dawkins Ing-Dawkins	Chambliss Harris Chambliss Walker Walker Walker Walker Walker Walker Walker Walker Walker Walker	Allen Allen Allen Allen Allen Allen Allen Allen Wilson Mondon	Mondon Mondon Mondon Chambliss Chambliss Chambliss Williams(DL) Chambliss Chambliss	Thomas Aguero D. Wilson (LB) Williams (DL) Aguero Wilson Aguero Thomas Aguero Bolden Thomas	Humphrey Humphrey Humphrey Humphrey Humphrey Humphrey Humphrey Humphrey Humphrey Humphrey	Everette Everette Everette Everette Everette Everette Everette Everette Everette Everette Everette Everette	Starks Starks Starks Starks Starks Starks Starks Starks Starks Starks Starks Starks Starks Starks	Jackson Jackson Jackson Jackson Jackson Jackson Jackson Jackson Jackson Jackson	Williams (DL) Walker (LB) Miller (DL) Miller (DL) Miller (DL) Miller (DL) Miller (DL) Miller (DL) Miller (DL) Miller (DL) Miller (DL)
vs. #14 CU (W) TT (W) @ UK (W) @ #4 UA (L) AU (W) MSU (W) @ #1 TX (W) vs. UF (W) @ #16 OM (L) #7 UT (W) UMass (W) GT SECCG	Stackhouse Stackhouse Stackhouse Stackhouse Stackhouse Stackhouse Brinson Stackhouse Stackhouse Stackhouse	Miller Ing-Dawkins Ing-Dawkins Ing-Dawkins Ing-Dawkins Ing-Dawkins Ing-Dawkins Ing-Dawkins Ing-Dawkins Ing-Dawkins	Chambliss Harris Chambliss Walker Walker Walker Walker Walker Walker Walker Walker Walker Walker	Allen Allen Allen Allen Allen Allen Allen Allen Wilson Mondon	Mondon Mondon Mondon Chambliss Chambliss Chambliss Williams(DL) Chambliss Chambliss	Thomas Aguero D. Wilson (LB) Williams (DL) Aguero Wilson Aguero Thomas Aguero Bolden	Humphrey Humphrey Humphrey Humphrey Humphrey Humphrey Humphrey Humphrey Humphrey Humphrey Humphrey	Everette Everette Everette Everette Everette Everette Everette Everette Everette Everette Everette Everette	Starks Starks Starks Starks Starks Starks Starks Starks Starks Starks Starks Starks	Jackson Jackson Jackson Jackson Jackson Jackson Jackson Jackson Jackson	Williams (DL) Walker (LB) Miller (DL) Miller (DL) Miller (DL) Miller (DL) Miller (DL) Miller (DL) Miller (DL) Miller (DL) Miller (DL)

university of georgia* home of the bulldogs* athens, ga 30602



BULLDOG CAREER HIGHS

	BU.	LLDOG CAREE	K HIGHS			
RUNNING BACKS	ATT.(G)	YDS. (G)	TDS (G)		LG(G)	100-YD GAMES
Chauncey Bowens	5 (2x/UMass24)	31 (UMass24)	-		11 (UMass24)	-
Trevor Etienne (@UF 22-23)	23 (UT23)	172 (UT23)	3 (2x/TX24)		85TD (SC22)	3
Nate Frazier	21 (UMass24)	136 (UMass24)	3 (UMass24)		40 (CU24)	1
Cash Jones	5 (FSU23)	65 (VU23)	1 (3x/CU24)		57 (VU23)	_
Wade Penn	3 (UMass24)	15 (UMass24)			6 (UMass24)	_
Dwight Phillips, Jr.	2 (UMass24)	15 (UMass24)	1 (UF24)		6 (UMass24)	_
Branson Robinson	12 (AU22)	98 (AU22)	2 (TCU23)		30 (AU22)	_
Roderick Robinson II	8 (UTM23)	70 (FSU23)	1 (2x/BSU23)		36 (OM23)	_
	- ()	***Others***	- ()		()	
Carson Beck, QB	8 (3x/OM24)	32 (UT24)	1 (5x/UT24)		20 (SC22)	_
Dillon Bell, WR	7 (SC23)	33 (UF24)	1 (3x/UA24)		33 (UF24)	-
Anthony Evans III, WR	1 (2x/MSU24)	52 (MSU24)			52 (MSU24)	_
London Humphreys, WR (@VU 23)	1 (Hawaii23)	5 (Hawaii23)	_		5 (Hawaii23)	_
Michael Jackson III (@USC 21-23)	1 (2X/AZ22)	53 (AZ22)	_		53 (AZ22)	_
Jaden Rashada, QB (@ASU 23)	6 (AZ23)	18 (AZ23)	_		18 (AZ23)	_
Arian Smith, WR	1 (5x/UF24)	33 (UT23)	_		33 (UT23)	_
Gunner Stockton, QB	7 (FSU23)	46 (FSU23)	_		14 (2x/FSU23)	_
Ben Yurosek (@Stanford 20-23)	5 (USC23)	50 (USC22)	_		50 (USC22)	_
QUARTERBACKS	ATT. (G)	COMP. (G)	YDS (G)	TDS(G)	LG (G)	INT (G)
Carson Beck	50 (UA24)	36 (MSU24)	459 (MSU24)	5 (TT24)	67TD (UA24)	, , , , , , , , , , , , , , , , , , ,
Collin Drake	1 (FSU23)	1 (FSU23)	2 (FSU23)	-	2 (FSU23)	-
Jaden Rashada (@ASU 23)	31 (SoUtah23)	18 (SoUtah23)	236 (SoUtah23)		23) 65TD (OSU2	/ (/
Gunner Stockton	12 (TT24)	10 (TT24)	96 (FSU23)	2 (FSU23)	31 (FSU23)	1 (UAB23)
	1 (17700)	**Others**	10 (17700)	1 (17700)		
Dillon Bell, WR	1 (UT23)	1 (UT23)	18 (UT23)	1 (UT23)	18TD (UT23)) –
RECEIVERS/TIGHT ENDS	REC. (G)	YDS.(G)	TDS (G)		LG(G)	100-YD GAMES
Dillon Bell	5 (5x/MSU24)	100 (UA24)	1 (9x/MSU24))	67TD (UA24)	1
Luke Bennett	1 (FSU23)	2 (FSU23)	-		2 (FSU23)	-
Oscar Delp	4 (UT24)	56 (UT24)	2 (UT24)		43 (TX24)	-
Anthony Evans III	4 (MSU24)	41 (MSU24)	1 (FSU23)		21 (UA24)	
London Humphreys (@VU 23)					21 (0/12+)	-
London Humphrojs (S + C L)	4 (WF23)	109 (WF23)	1 (5x/CU24)		56TD (UNLV23)	
Michael Jackson III (@USC 21-23)	4 (WF23) 6 (2x/ND23)	109 (WF23) 115 (CAL22)	1 (5x/CU24) 2 (CAL22)			
1 2	· /	. ,	· ,	4)	56TD (UNLV23)	2
Michael Jackson III (@USC 21-23)	6 (2x/ND23)	115 (CAL22)	2 (CAL22)	,	56TD (UNLV23) 59TD (CAL22)	2 1
Michael Jackson III (@USC 21-23) Dominic Lovett	6 (2x/ND23) 9 (VU23)	115 (CAL22) 89 (UK24)	2 (CAL22) 1 (8x/UMass2	,	56TD (UNLV23) 59TD (CAL22) 55 (UF23)	2 1 -
Michael Jackson III (@USC 21-23) Dominic Lovett Lawson Luckie	6 (2x/ND23) 9 (VU23) 4 (UMass24)	115 (CAL22) 89 (UK24) 60 (UMass24)	2 (CAL22) 1 (8x/UMass2 1 (4x/MSU24))	56TD (UNLV23) 59TD (CAL22) 55 (UF23) 37TD (TT24)	2 1 -
Michael Jackson III (@USC 21-23) Dominic Lovett Lawson Luckie Jaden Reddell	6 (2x/ND23) 9 (VU23) 4 (UMass24) 1 (2x/UMass24)	115 (CAL22) 89 (UK24) 60 (UMass24) 13 (UMass24)	2 (CAL22) 1 (8x/UMass2 1 (4x/MSU24))	56TD (UNLV23) 59TD (CAL22) 55 (UF23) 37TD (TT24) 5 (TT24)	2 1
Michael Jackson III (@USC 21-23) Dominic Lovett Lawson Luckie Jaden Reddell Arian Smith	6 (2x/ND23) 9 (VU23) 4 (UMass24) 1 (2x/UMass24) 6 (2x/TX24)	115 (CAL22) 89 (UK24) 60 (UMass24) 13 (UMass24) 134 (MSU24)	2 (CAL22) 1 (8x/UMass2 1 (4x/MSU24) - 1 (11x/UMass)	56TD (UNLV23) 59TD (CAL22) 55 (UF23) 37TD (TT24) 5 (TT24) 76TD (OSU22)	2 1 - - 4
Michael Jackson III (@USC 21-23) Dominic Lovett Lawson Luckie Jaden Reddell Arian Smith Cole Speer	6 (2x/ND23) 9 (VU23) 4 (UMass24) 1 (2x/UMass24) 6 (2x/TX24) 2 (TT24)	115 (CAL22) 89 (UK24) 60 (UMass24) 13 (UMass24) 134 (MSU24) 20 (UMass24)	2 (CAL22) 1 (8x/UMass2 1 (4x/MSU24) - 1 (11x/UMass -)	56TD (UNLV23) 59TD (CAL22) 55 (UF23) 37TD (TT24) 5 (TT24) 76TD (OSU22) 14 (TT24)	2 1 - - 4
Michael Jackson III (@USC 21-23) Dominic Lovett Lawson Luckie Jaden Reddell Arian Smith Cole Speer Nitro Tuggle	6 (2x/ND23) 9 (VU23) 4 (UMass24) 1 (2x/UMass24) 6 (2x/TX24) 2 (TT24) 2 (UT24)	115 (CAL22) 89 (UK24) 60 (UMass24) 13 (UMass24) 134 (MSU24) 20 (UMass24) 25 (UT24)	2 (CAL22) 1 (8x/UMass2 1 (4x/MSU24) - 1 (11x/UMass -	24)	56TD (UNLV23) 59TD (CAL22) 55 (UF23) 37TD (TT24) 5 (TT24) 76TD (OSU22) 14 (TT24) 16 (UT24)	2 1 - - 4 -
Michael Jackson III (@USC 21-23) Dominic Lovett Lawson Luckie Jaden Reddell Arian Smith Cole Speer Nitro Tuggle Sacovie White	6 (2x/ND23) 9 (VU23) 4 (UMass24) 1 (2x/UMass24) 6 (2x/TX24) 2 (TT24) 2 (UT24) 2 (2x/UMass24)	115 (CAL22) 89 (UK24) 60 (UMass24) 13 (UMass24) 134 (MSU24) 20 (UMass24) 25 (UT24) 22 (TT24)	2 (CAL22) 1 (8x/UMass2 1 (4x/MSU24) - 1 (11x/UMass - -	24)	56TD (UNLV23) 59TD (CAL22) 55 (UF23) 37TD (TT24) 5 (TT24) 76TD (OSU22) 14 (TT24) 16 (UT24) 21 (TT24)	2 1 - 4 - -
Michael Jackson III (@USC 21-23) Dominic Lovett Lawson Luckie Jaden Reddell Arian Smith Cole Speer Nitro Tuggle Sacovie White Ben Yurosek (@Stanford 21-23)	6 (2x/ND23) 9 (VU23) 4 (UMass24) 1 (2x/UMass24) 6 (2x/TX24) 2 (TT24) 2 (UT24) 2 (2x/UMass24) 10 (ASU22)	115 (CAL22) 89 (UK24) 60 (UMass24) 13 (UMass24) 134 (MSU24) 20 (UMass24) 25 (UT24) 22 (TT24) 138 (Hawaii23)	2 (CAL22) 1 (8x/UMass2 1 (4x/MSU24) - 1 (11x/UMass - - 1 (5x/Hawaii2	24)	56TD (UNLV23) 59TD (CAL22) 55 (UF23) 37TD (TT24) 5 (TT24) 76TD (OSU22) 14 (TT24) 16 (UT24) 21 (TT24) 49TD (ND21)	2 1 - 4 - 2
Michael Jackson III (@USC 21-23) Dominic Lovett Lawson Luckie Jaden Reddell Arian Smith Cole Speer Nitro Tuggle Sacovie White Ben Yurosek (@Stanford 21-23)	6 (2x/ND23) 9 (VU23) 4 (UMass24) 1 (2x/UMass24) 6 (2x/TX24) 2 (TT24) 2 (UT24) 2 (2x/UMass24) 10 (ASU22)	115 (CAL22) 89 (UK24) 60 (UMass24) 13 (UMass24) 134 (MSU24) 20 (UMass24) 25 (UT24) 22 (TT24) 138 (Hawaii23) 127 (DU22)	2 (CAL22) 1 (8x/UMass2 1 (4x/MSU24) - 1 (11x/UMass - - 1 (5x/Hawaii2	24)	56TD (UNLV23) 59TD (CAL22) 55 (UF23) 37TD (TT24) 5 (TT24) 76TD (OSU22) 14 (TT24) 16 (UT24) 21 (TT24) 49TD (ND21)	2 1 - 4 - 2
Michael Jackson III (@USC 21-23) Dominic Lovett Lawson Luckie Jaden Reddell Arian Smith Cole Speer Nitro Tuggle Sacovie White Ben Yurosek (@Stanford 21-23) Colbie Young (@Miami 22-23)	6 (2x/ND23) 9 (VU23) 4 (UMass24) 1 (2x/UMass24) 6 (2x/TX24) 2 (TT24) 2 (UT24) 2 (2x/UMass24) 10 (ASU22) 9 (VT22)	115 (CAL22) 89 (UK24) 60 (UMass24) 13 (UMass24) 134 (MSU24) 20 (UMass24) 25 (UT24) 22 (TT24) 138 (Hawaii23) 127 (DU22) ***Others***	2 (CAL22) 1 (8x/UMass2 1 (4x/MSU24) - 1 (11x/UMass - - 1 (5x/Hawaii2 2 (DU22) 1 (MIZ23) -	3)	56TD (UNLV23) 59TD (CAL22) 55 (UF23) 37TD (TT24) 5 (TT24) 76TD (OSU22) 14 (TT24) 16 (UT24) 21 (TT24) 49TD (ND21) 71TD (VT22)	2 1 - 4 - 2 2
Michael Jackson III (@USC 21-23) Dominic Lovett Lawson Luckie Jaden Reddell Arian Smith Cole Speer Nitro Tuggle Sacovie White Ben Yurosek (@Stanford 21-23) Colbie Young (@Miami 22-23) Trevor Etienne, RB (@UF 22-23)	6 (2x/ND23) 9 (VU23) 4 (UMass24) 1 (2x/UMass24) 6 (2x/TX24) 2 (TT24) 2 (UT24) 2 (2x/UMass24) 10 (ASU22) 9 (VT22) 6 (2x/MSU24)	115 (CAL22) 89 (UK24) 60 (UMass24) 13 (UMass24) 134 (MSU24) 20 (UMass24) 25 (UT24) 22 (TT24) 138 (Hawaii23) 127 (DU22) ***Others*** 43 (ARK23)	2 (CAL22) 1 (8x/UMass2 1 (4x/MSU24) - 1 (11x/UMass - - 1 (5x/Hawaii2 2 (DU22) 1 (MIZ23)	3)	56TD (UNLV23) 59TD (CAL22) 55 (UF23) 37TD (TT24) 5 (TT24) 76TD (OSU22) 14 (TT24) 16 (UT24) 21 (TT24) 49TD (ND21) 71TD (VT22) 41 (ARK23)	2 1 - 4 - 2 2
Michael Jackson III (@USC 21-23) Dominic Lovett Lawson Luckie Jaden Reddell Arian Smith Cole Speer Nitro Tuggle Sacovie White Ben Yurosek (@Stanford 21-23) Colbie Young (@Miami 22-23) Trevor Etienne, RB (@UF 22-23) Nate Frazier, RB	6 (2x/ND23) 9 (VU23) 4 (UMass24) 1 (2x/UMass24) 6 (2x/TX24) 2 (TT24) 2 (UT24) 2 (2x/UMass24) 10 (ASU22) 9 (VT22) 6 (2x/MSU24) 2 (UF24)	115 (CAL22) 89 (UK24) 60 (UMass24) 13 (UMass24) 134 (MSU24) 20 (UMass24) 25 (UT24) 22 (TT24) 138 (Hawaii23) 127 (DU22) ***Others*** 43 (ARK23) 24 (CU 24)	2 (CAL22) 1 (8x/UMass2 1 (4x/MSU24) - 1 (11x/UMass - - 1 (5x/Hawaii2 2 (DU22) 1 (MIZ23) -	3)	56TD (UNLV23) 59TD (CAL22) 55 (UF23) 37TD (TT24) 5 (TT24) 76TD (OSU22) 14 (TT24) 16 (UT24) 21 (TT24) 49TD (ND21) 71TD (VT22) 41 (ARK23) 24 (CU24)	2 1 - 4 - 2 2
Michael Jackson III (@USC 21-23) Dominic Lovett Lawson Luckie Jaden Reddell Arian Smith Cole Speer Nitro Tuggle Sacovie White Ben Yurosek (@Stanford 21-23) Colbie Young (@Miami 22-23) Trevor Etienne, RB (@UF 22-23) Nate Frazier, RB Cash Jones, RB	6 (2x/ND23) 9 (VU23) 4 (UMass24) 1 (2x/UMass24) 6 (2x/TX24) 2 (TT24) 2 (UT24) 2 (2x/UMass24) 10 (ASU22) 9 (VT22) 6 (2x/MSU24) 2 (UF24) 4 (2x/UMass24)	115 (CAL22) 89 (UK24) 60 (UMass24) 13 (UMass24) 134 (MSU24) 20 (UMass24) 25 (UT24) 22 (TT24) 138 (Hawaii23) 127 (DU22) ***Others*** 43 (ARK23) 24 (CU 24) 37 (UF24)	2 (CAL22) 1 (8x/UMass2 1 (4x/MSU24) - 1 (11x/UMass - - 1 (5x/Hawaii2 2 (DU22) 1 (MIZ23) -	3)	56TD (UNLV23) 59TD (CAL22) 55 (UF23) 37TD (TT24) 5 (TT24) 76TD (OSU22) 14 (TT24) 16 (UT24) 21 (TT24) 49TD (ND21) 71TD (VT22) 41 (ARK23) 24 (CU24) 30 (UA24)	2 1 - - 4 - - 2 2 2

TACKLES

BULLDOG, POS. Joenel Aguero, DB CJ Allen, ILB KJ Bolden, DB Troy Bowles, ILB Warren Brinson, DL Chaz Chambliss, OLB Chris Cole, LB Daylen Everette, DB Terrell Foster, ILB Jordan Hall, DL Daniel Harris, DB Gabe Harris, Jr., OLB Julian Humphrey, DB	SOLO (G) 4 (UAB23) 7 (OM24) 7 (UT24) 1 (3x/FSU23) 5 (UMass24) 4 (3x/UT24) 3 (UF24) 7 (TX24) 1 (3x/FSU23) 2 (3x/UMass24) 3 (UMass24) 2 (4x/UA24)	ASSIST (G) 2 (2x/TX24) 5 (3x/UF24) 2 (4x/UF24) 2 (UTM23) 4 (GT23) 3 (OM24) 2 (UMass24) 2 (5x/UF24) 2 (2x/CU24) 3 (UMass24) 2 (UF24) 3 (UA24) 1 (3x/TT24)	TOTAL 5 (2x/TX24) 9 (OM23) 8 (UT24) 3 (UTM23) 6 (GT23) 6 (2x/UF24) 4 (UF24) 8 (UK24) 3 (UK23) 4 (UT23) 3 (UF24) 3 (2x/UMass24) 3 (UTM23)	10+	BULLDOG, POS. Xzavier McLeod, DL Christen Miller, DL Smael Mondon, Jr., ILB Sam M'Pemba, OLB Chris Peal, DB Jake Pope, DB (UA) Justyn Rhett, DB Ellis Robinson IV, DB Nazir Stackhouse, DL Malaki Starks, DB JaCorey Thomas, DB Jordan Thomas, DL Jalon Walker, OLB	SOLO (G) 2 (MSU24) 3 (UT24) 7 (3x/UT24) 1 (3x/OM23) - - 1 (2x/TT24) 1 (UMass24) 4 (AU23) 7 (MSU24) 2 (2x/UAB23) 2 (TT24) 7 (TX24) 1 (2X/TT24)	ASSIST (G) 2 (UK24) 4 (OM24) 7 (2x/UK22) 1 (3x/OM23) 1 (TT24) - - 1 (2x/TT24) 4 (2x/OM24) 5 (2x/GT23) 1 (6x/TT24) 1 (UMass24) 4 (UF24)	TOTAL 2 (2x/MSU24) 4 (2x/OM24) 11 (2x/AU23) 2 (2x/OM23) 1 (TT24) - 1 (2x/TT24) 1 (3x/UMass24) 5 (3x/AU23) 10 (UT22) 3 (2x/UAB23) 2 (2x/UMass24) 8 (UT24) 1 (TT24)	- 1 - -
· · · · · · · · · · · · · · · · · · ·	· · · · · · · · · · · · · · · · · · ·	· · · · ·	· · · · · ·		* * * *	-	-	-	_
Chris Cole, LB	3 (UF24)	2 (UMass24)	· /	-		· · · · · ·		· /	
Daylen Everette, DB	7 (TX24)	2 (5x/UF24)	8 (UK24)	-	Ellis Robinson IV, DB	· · · · · · · · · · · · · · · · · · ·	· · · · · · · · · · · · · · · · · · ·	· · · · · · · · · · · · · · · · · · ·	-
Terrell Foster, ILB	1 (3x/FSU23)	2 (2x/CU24)	3 (UK23)	-	· · · · · · · · · · · · · · · · · · ·	· /	(-)	· · · ·	-
Jordan Hall, DL	2 (2x/UT23)	3 (UMass24)	4 (UT23)	_		· · · · · · · · · · · · · · · · · · ·	· · · · · ·	· · · · ·	1
Daniel Harris, DB	2 (3x/UMass24)	2 (UF24)	3 (UF24)	_	· · · ·	· · · · · · · · · · · · · · · · · · ·	· · · · · ·	· · · · · ·	
Gabe Harris, Jr., OLB	3 (UMass24)	3 (UA24)	3 (2x/UMass24)	_	· · · · · · · · · · · · · · · · · · ·	· · · · ·	· · · · · ·	· · · · · · · · · · · · · · · · · · ·	-
Julian Humphrey, DB	2 (4x/UA24)	1 (3x/TT24)	3 (UTM23)	_	· · · · · · · · · · · · · · · · · · ·	· · · ·	4 (UF24)	· /	-
Tyrion Ingram-D., DL	3 (TT24)	1(7x/UF24)	4 (TT24)	_	Justin Williams, ILB	1 (2X/TT24)	-	1 (TT24)	-
Dan Jackson, DB	7 (AU24)	4(2x/UA24)	10 (UA24)	1	Mykel Williams, DL	5 (UMass24)	3 (2x/UF22)	5 (2x/UMass24)	-
Jamaal Jarrett, DL	1 (4x/OM24)	2 (BSU23)	3 (BSU23)	_	Damon Wilson II, Jr., OLE	2 (MSU24)	4 (UK24)	4 (UK24)	-
Quintavius Johnson, LB	1 (2x/UF24)	1 (UMass24)	1 (3x/UMass24)	_	Raylen Wilson, ILB	4 (2x/AU24)	6 (UF24)	7 (UF24)	-
Joseph Jonah-Ajonye, DL	· · · · · ·	1 (UK24)	1 (UK24)	_					
Demello Jones, DB	1 (TT24)	_	1 (TT24)	_	*the following offensive player	s have tackles after tur	novers or on special	teams: Carson Beck,	Dillon
Kyron Jones, DB	2 (TT24)	1 (3x/UMass24)	· /	-	Bell, Oscar Delp, Daniel Harri Arian Smith, Brett Thorson and		Luckie, Micah Morr	is, Chris Peal, Cole S	Speer,

KIRBY SMART QUICK FACTS

STANTED FOR BUT IN 1000S

· Ninth season as Georgia coach

• Career Record: 103-18 (.851)

• 2021 & 2022 NATIONAL CHAMPIONS • 2017 CFP national runner-up

• One of just two active coaches with multiple national

titles (Dabo Swinney-Clemson, '16 & '18) • T5th fastest coach in NCAA FBS history to win 100

games, doing it in 117; Fastest to do it in SEC history

• Best record & winning percentage (85-15, .850) after

his first 100 games of any coach in SEC history • 2017, 2022 SEC Champions • SEC Eastern Division Champs 2017-19 & 21-23

• Georgia has been ranked in the top five nationally in Scoring Defense five times including leading the nation in 2019 & 2021; Been ranked in the top 10 in Scoring Offense the past three years (2021-23)

• 2017 George Munger award (National Coach of the Year by Maxwell Club)

• Three-Time SEC Coach of the Year, 2017, 2021-22

· Bulldogs have won two Butkus Awards and two Mackey Awards, One Outland Trophy, Bednarik Award, Thorpe Award, Groza Award, Manning Award & Burlsworth Trophy; Two NFF Scholar-Athlete Awards, One Heisman Trophy finalist

• 20 1st-team All-Americans

• 17 First Round NFL Draft picks

• 63 NFL Draft Picks

· 242 players on SEC Academic Honor Rolls, including a high of 43 on the 2023 team

• On midseason watch list for 2024 Paul "Bear" Bryant Coach of the Year Award and 2024 Dodd Trophy

THE SMART FILE

Full Name: Kirby Paul Smart Birthdate: Dec. 23, 1975 Birthplace: Montgomery, Ala. Wife: Mary Beth Children: Twins, Weston and Julia (16) and Andrew (12) High School: Bainbridge HS (Ga.) College: Georgia '98 (BBA/Finance); Florida State '03 (MS/Phys. Ed.)

COACHING EXPERIENCE

COACINIC		
Years	School/Team	Position
1999	Georgia	Admin. Asst.
2000	Valdosta State	Defensive Backs
2001	Valdosta State	Def. Coord.
2002-03	Florida State	Grad. Assistant
2004	LSU	Defensive Backs
2005	Georgia	Running Backs
2006	Miami (NFL)	Safeties
2007	Alabama	Asst. HC/DBs
2008-13	Alabama	Def. Coord./ILBs
2014	Alabama	Asst. HC/DC/Safeties
2015	Alabama	Def. Coord./ILBs
2016-Current	Georgia	Head Coach

THE SMART RECORD

Year	W	L	Pct.	SEC	Bowl AP Final R	ank
2016	8	5	.615	4-4	Liberty	NR
2017	13	2	.867	8-2 *	CFP Rose/NCG	2nd
2018	11	3	.786	7-2 *	Sugar	T7t
2019	12	2	.857	7-2 *	Sugar	4th
2020	8	2	.800	7-2	Peach	7th
2021	14	1	.933	9-1 *	CFP Orange/NCG	1st
2022	15	0	1.000	9-0 *	CFP Peach/NCG	1st
2023	13	1	.929	8-1 *	Orange	4th
2024	9	2	.818	6-2		

Total 103 18 .851 *65-16

*3-5 (includes 2017-19, '21, '22, '23 SECCGs, 2018 & 2022 CFPNC)

UGA PLAYING EXPERIENCE

Georgia (1995-98): Four-year letterman as defensive back. First team All-SEC in '98; 13 career interceptions; four-time member of SEC Academic Honor Roll.

TOP IND. SINGLE GAME PERFORMANCES IN THE SMART ERA

Rushing Yards: 222, Nick Chubb vs. #22 UNC in Atlanta (9/3/16)

Rushing TDs: 3, Sony Michel vs. UK (11/18/17); vs. #2 Oklahoma in CFP Semifinal Rose Bowl (1/1/18); Daijun Edwards vs. AU (10/8/22); Trevor Etienne @ #1 Texas (10/19/24); Nate Frazier vs. UMass (11/23/24) Longest Rush: 83-TD, D'Andre Swift @ #9 UK (11/3/18)

Passing Yards: 459, Carson Beck vs. MSU (10/13/24); Passing TDs: 5, C. Beck (TT-9/7/24), S. Bennett (UAB-9/11/21) Receiving Yards: 197 (8 rec.), Jermaine Burton vs. MSU (11/21/20); Receiving TDs: 2, by nine Bulldogs multiple times Longest Pass/TD Pass: 89-TD, S. Bennett to Brock Bowers vs. UAB (9/11/21)

Tackles: 15, Nakobe Dean vs. #8 UF in Jacksonville (11/7/20)

Sacks: 3, Trenton Thompson vs. TCU (12/30/16); Azeez Ojulari vs. #8 UC in Peach Bowl (1/1/21); Channing Tindall @ UT (11/13/21); Jalon Walker @ #1 Texas (10/19/24)

TFL: 3, Azeez Ojulari vs. #7 AU (10/3/20), vs. #8 UC in Peach Bowl (1/1/21); Trenton Thompson vs. Nicholls (9/10/16); Channing Tindall @ UT (11/13/21); Jalon Walker @ #1 Texas (10/19/24)

31 DEFENSE AND SPECIAL TEAMS SCORES UNDER SMART

* The Bulldogs are 28-1 (loss came versus #8 UF in 2020) when they register a non-offensive score under Smart. * In 2024, freshman LB Chris Cole returned a fumble 28 yards for a TD; In 2023, freshman DB Kyron Jones returned an INT versus UT Martin 26 yards for a score; redshirt sophomore Mekhi Mews took a punt return 69 yards for a TD against Ball State; and Joenel Aguero blocked a punt for a safety versus Florida.

* In 2022, the Bulldogs had a safety on a blocked punt versus Kent State and Chris Smith ran a blocked field goal back 96 yards for a TD versus No. 14 LSU.

* In 2021, Georgia had six of these scores: Smith's 74-yd INT return (#3 CU); Jamon Dumas-Johnson's 20-yd INT return (UAB); Safety (SC); Zamir White 0-yd return of blocked punt (#8 ARK); Nakobe Dean's 50-yd INT return (UF); Safety (UM); Kelee Ringo's 79-yd INT return (UA/CFP National Championship Game).

DEFENSIVE SCORING IN THE SMART ERA (114 Points: 16 TDs, 6 Safeties)

2016: 14 points in 3 different games (Pick-Six, Fumble Ret., Safety); 2017: 6 points in one game (Fumble Ret.); 2018: 12 points in 2 different games (Pick-Six, Fumble Ret.); 2019: 18 points in 3 different games (2 Fumble Ret., 1 Fumble Rec.); 2020: 22 points in 4 different games (2 Pick-Sixes 1 Fumble Ret., 2 Safeties); 2021: 28 points in 6 different games (4 Pick-Sixes, 2 Safeties); 2022: none; 2023: 8 points in two games (Pick-Six, Safety); 2024: 6 points in one game (Fumble Ret.)

48 POINTS ON BIG SPECIAL TEAMS PLAYS UNDER SMART

2016: 12 points in 2 games (KOR, PR); 2017: none; 2018: 12 points in 2 games (PR, Blocked Punt Ret.); 2019: none; 2020: none; 2021: 8 points in 2 games (Blocked Punt Ret.; Safety/Blocked Punt); 2022: 8 points in 2 games (Safety/Blocked Punt; Blocked FG Ret.); 2023: 8 points in 2 games (PR, Safety)

13 VICTORIES WHEN TIED OR TRAILING LATE

SEASON	OPPONENT	START OF 4TH QUARTER OR DEFICIT	FINAL
2016	% #22 UNC	Trailed 24-23	33-24
2016	@ Missouri	Trailed 27-21	28-27
2016	@ Kentucky	Trailed 21-16	27-24
2016	#8 Auburn	Tied 7-7	13-7
2016	^TCU	Trailed 23-21	31-23
2017	@ #24 Notre Dame	Trailed 17-16, trailed 19-17 with 10:21 left	20-19
2017	\$ #2 Oklahoma (CFP Semi)	Tied 31-31, trailed 45-38 with 0:55 left	54-48 2OT
2020	~ #8 Cincinnati	Trailed 21-10, trailed 21-19 with :03 left	24-21
2022	! #1 Alabama (CFP NCG)	Trailed 18-13 with 10:14 left	33-18
2022	@ Missouri	Trailed 19-12, trailed 22-12 with 14:09 left	26-22
2022	~ #4 Ohio State (CFP Semi)	Trailed 38-24, trailed 41-35 with 2:43 left	42-41
2023	@ Auburn	Tied 17-17, tied 20-20 with 6:21 left	27-20
2024	@ Kentucky	Trailed 9-6	13-12
2024	vs. Florida in Jax.	Tied 20-20 with 7:29 left	34-20
O. Chick fil A Kick	off Classic, Al iberty Powl, & Pose Pow	Came: Chick fil A Peach Bowl: ICEP National Cha	mnionshin

%Chick-fil-A Kickoff Classic; ^Liberty Bowl; \$Rose Bowl Game; ~Chick-fil-A Peach Bowl; !CFP National Championship

MOST GAMES COACHING AP NO. 1 TEAM

Rk.	Coach (School, Seasons at No. 1)	Games	Rec.	Pct.
1.	Nick Saban (UA, 2008-2022)	98	88-10	89.8
T2.	Woody Hayes (Ohio St., 1954-75)	45	40-4-1	90.0
T2.	Bobby Bowden (FSU, 1988-2000)	45	40-5	88.9
4.	Kirby Smart (Georgia, 2021-24)	*35	33-2	94.3

*In school history, Georgia has played 45 games as the No. 1 ranked team and has a record of 41-4 in those contests (91.1%). Prio to Smart, these games were in 1942 (2-1), 1980 (3-0), 1982 (2-1) and 2008 (1-0).

GEORGIA BULLDOG COVERAGE ON WAGA FOX 5 ATLANTA

"Kirby Smart All Access Presented by Piedmont Healthcare" - This half-hour program will air Monday at 7 p.m. during football season and offer viewers a behind-the-scenes look through the preparation ahead of each game, from exclusive interviews with coaches and players, to features showcasing what it takes to build and maintain a championship program.

"Bulldogs Final" - This short wrap-up program will air on Saturday nights of UGA football games, with a repeat Sunday mornings, and will include highlights, analysis, and exclusive content from that week's game. "Bulldogs Now Presented by Hoffman Financial" - This weekly, half-hour program on Saturdays at 8 a.m. will deliver exclusive access and the latest updates on the Georgia Bulldogs all year round. Outside of football season, the show will feature the latest news, in-depth features and updates on all 21 UGA sports programs.

INSIDE THE NUMBERS UNDER SMART

Overall	103-18
Home	49-4
Away	32-6
Neutral	22-8
College Football Playoffs	5-1
CFP National Championship	2-1
NFL Stadiums	20-8
Home vs Ranked Opponents	14-1
Away vs Ranked Opponents	8-6
Neutral vs Ranked Opponents	16-8
Versus #1 Ranked Opponents	3-1
Home vs Top-10 Opponents	7-0
Away vs Top-10 Opponents	2-3
Neutral vs Top-10 Opponents	12-6
	68-14
Day Game	
Night Game	35-4
After Bye Week	11-2
*SEC	*65-16
Non-Conference	37-2
UGA Scores First	72-10
Opponent Scores First	30-9
Leading at Half	84-4
Trailing at Half	15-13
Tied at Half	4-1
Overtime	1-2
Scoring 30 or More Points	76-2
Scoring 20 or More Points	97-10
Scoring 20 or Less Points	6-8
Rushing For Less Than 100 Yards	4-8
Rushing For Over 100 Yards	98-10
Rushing For Over 200 Yards	55-3
Passing For Less Than 100 Yards	4-0
Passing For Over 300 Yards	31-3
Total Offense Less Than 300 Yards	5-6
Total Offense More Than 400 Yards	75-8
Allowing 20 or Less Points	80-1
Allowing 20-29 Points	22-8
Allowing 30-39 Points	2-5
Allowing 40 or More Points	2-5
Allowing Less Than 100 Yards Rushing	60-1
Allowing Less Than 300 Yards Total Offense	
Allowing 400 or More Yards Total Offense	5-9
Having a 100 Yard Rusher	37-3
Allowing a 100 Yard Rusher	6-4
No Turnovers	38-3
No Takeaways	22-8
After A Loss	15-3
August	2-0
September	32-2
October	24-6
November	32-4
December	7-4
Ianuary	5-2

* Includes 2017 SECCG win; 2018 SECCG app.; 2018 CFP National Champ.; 2019 SECCG app.; 2021 SECCG App.; 2022 CFP National Champ. win; 2022 SECCG win; 2023 SECCG app.

Academic & Community Service In The Smart Era

* The University of Georgia ranked No. 20 in U.S. News & World Report's 2024 ranking of the best public universities in the nation, marking the eighth consecutive year that UGA has placed in the top 20.

*The 2024 Bulldogs feature nine players who will get to wear the "SEC Graduate" patch on their uniform: Carson Beck, Warren Brinson, Luke Collins, Beau Gardner (UCLA), Charlie Ham (Duke, also has a master's in management studies), Dan Jackson, Micah Morris, Xavier Truss and Benjamin Yurosek (Stanford). * In 2023, offensive lineman Chad Lindberg was named an Academic All-American.

* A total of 242 players have made the SEC Academic Honor Roll including a high of 43 from the 2023 team.

* Under Smart, 18 Bulldogs have been named National Football Foundation (NFF) Hampshire Society Members. The society is comprised of football players from all divisions who maintained a cumulative GPA of 3.2 or better in their career, were starters or significant contributors and have completed their final year of eligibility. The most recent members were Chad Lindberg, Ladd McConkey, Sedrick Van Pran and Jared Zirkel.

* McConkey, a 2nd round pick of the L.A. Chargers, became the 15th Bulldog since 1966 to be named a Campbell Trophy finalist and NFF National Scholar-Athlete Award winner. He received an \$18,000 postgraduate scholarship to use when he's done playing professional football. Georgia leads the SEC and is tied for sixth nationally with its 15 honorees.

* In the area of community service in 2024, Malaki Starks became the 24th Bulldog since 1992 to earn a spot on the AFCA Good Works Team, which honors 22 men annually. Georgia's 24 recipients leads the nation.

* Members of the 2024 squad took part in the 20th annual Bulldogs Battling Breast Cancer charity golf tournament this past summer. It has raised more than \$2 million since the event began in 2004.

*In October of 2023 and 2024, the team participated in the Chick-fil-A Dawg Bowl. It was led by former Bulldog coach Mark Richt and raised more than \$750,000 each year for Parkinson's and Crohn's disease.

* Former Bulldog defensive lineman Travon Walker, who was the No. 1 overall draft pick in 2022 (Jacksonville) donated \$44,000 to the UGA Athletic Association with the money earmarked for athletic training.

⁶ Former All-American and NFL linebacker Jarvis Jones, who currently serves as UGA football's Player Connection Coordinator, was one of three former Bulldog greats selected to the UGA Athletic Association's 2023 class for the Circle of Honor. It is the highest honor a Bulldog can receive.

* NFL veteran Fernando Velasco (UGA 2003-07) was named to UGA's 40 Under 40 Class of 2023. Currently, he is Director of Player Development for the Atlanta Falcons.

* In September of 2020, it was announced that Kirby and Mary Beth Smart contributed \$1 million to UGA and the Athletic Association's new social justice program, scholarships for senior athletes whose seasons were affected by the pandemic and the expansion of the football program.

Development Leads Bulldogs To NFL Career

A total of 63 Bulldogs have been selected in the NFL Draft under Smart.

• Eight Bulldogs were selected in the 2024 NFL draft including two in the first round.

• Georgia's total of 25 players selected in the 2022 & 2023 NFL Draft were the most by a single school in consecutive drafts in the modern era (since 1967).

 Georgia had a record 15 players selected in the 2022 draft including five in the first round starting with the No. 1 overall pick, Travon Walker, DL (Jacksonville).

Currently 56 Bulldogs On NFL Teams In 2024

Lorenzo Carter, LB Charlie Woerner, TE Ben Cleveland, OL Nick Moore, SN Roquan Smith, LB *Lewis Cine, S James Cook, RB *Zion Logue, DT Sedrick Van Pran, C D'Andre Swift, RB *Trey Hill, C *Kendall Milton, RB Amarius Mims OL Nick Chubb, RB *Jake Fromm, QB Javon Bullard, DB John FitzPatrick, TE Eric Stokes, DB Quay Walker, LB Devonte Wyatt, DL Kamari Lassiter, CB Tyson Campbell, DB Travon Walker, DL Mecole Hardman, WR Malik Herring, DL Brock Bowers, TE John Jenkins, DL Christopher Smith, DB Zamir White, RB Ladd McConkey, WR Jamaree Salyer, OL

Atlanta Falcons Atlanta Falcons Baltimore Ravens Baltimore Ravens Baltimore Ravens **Buffalo Bills Buffalo Bills Buffalo Bills Buffalo Bills** Chicago Bears Cincinnati Bengals Cincinnati Bengals Cincinnati Bengals Cleveland Browns Detroit Lions Green Bay Packers Houston Texans Jacksonville Jaguars Jacksonville Jaguars Kansas City Chiefs Kansas City Chiefs Las Vegas Raiders Las Vegas Raiders Las Vegas Raiders Las Vegas Raiders Los Angeles Chargers Los Angeles Chargers

Stetson Bennett, QB +Derion Kendrick, DB Warren McClendon, OL Matthew Stafford, QB Channing Tindall, LB Isaiah Wynn, OL +David Andrews, C *Monty Rice, LB *Kearis Jackson, WR Azeez Ojulari, LB +Andrew Thomas, OL Jalen Carter, DL Jordan Davis, DL Nakobe Dean, LB Kelee Ringo, DB *Marcus Rosemy-Jacksaint, WR Philadelphia Eagles Nolan Smith, LB Broderick Jones, OL George Pickens, WR Darnell Washington, TE Robert Beal, DL Chris Conley, WR Leonard Floyd, LB Kenny McIntosh, TB Tykee Smith, S

Los Angeles Rams Los Angeles Rams Los Angeles Rams Los Angeles Rams Miami Dolphins Miami Dolphins New England Patriots New England Patriots New York Giants New York Giants New York Giants Philadelphia Eagles Philadelphia Eagles Philadelphia Eagles Philadelphia Eagles Philadelphia Eagles Pittsburgh Steelers Pittsburgh Steelers Pittsburgh Steelers San Francisco 49ers San Francisco 49ers San Francisco 49ers Seattle Seahawks Tampa Bay Buccaneers

As of Nov. 24, 2024

*practice squad; +injured reserve; ^physically unable to perform

YEARLY RESULTS IN THE **SMART ERA**

2016 (8-5, 4-4 SEC); Final Rank: NR/NR Captains: M. Smith (Def.); N. Chubb, B. Kublanow, S. Michel (Off.)

Diffusiunow, Standard (Offi)									
Date	UGRk	OppRk	Opp.	Result City					
9/3	18	22	vs. UNC	W, 33-24Atlanta*					
9/10	9	-	Nicholls	W, 26-24 Athens					
9/17	16	-	@ Missouri	W, 28-27Columbia, MO*					
9/24	12	23	@ Ole Miss	L, 45-14 Oxford, MS					
10/1	25	11	Tennessee	L, 34-31 Athens					
10/9	-	-	@ S. Carolina	W, 28-14 Columbia, SC					
10/15	-	-	Vanderbilt	L, 17-16 Athens					
10/29	-	14	vs. Florida	L, 24-10 Jacksonville, FL					
11/5	-	-	@ Kentucky	W, 27-24Lexington, KY*					
11/12	-	9	Auburn	W, 13-7 Athens					
11/19	-	-	UL-Lafayette	W, 35-21 Athens					
11/26	-	-	Ga. Tech	L, 28-27 Athens					
		AUTO	ZONE LIBER	TY BOWL					
12/30	-	-	vs. TCU	W, 31-23 Memphis, TN					

2017 (13-2, 7-1 SEC); Final Rank: 2/2 SEC CHAMPIONS

Captains: R. Smith (Def.); N. Chubb, S. Michel, T WA (\mathbf{Off})

I. Wynn (Off.)					
UGRk	OppRk	Opp.	ResultCity		
15	-	App. State	W, 31-10 Athens*		
15	24	@ Notre Dam	eW, 20-19 South Bend, IN*		
13	-	Samford	W, 42-14 Athens		
11	17	Miss. State	W, 31-3 Athens*		
7	-	@ Tennessee	W, 41-0 Knoxville, TN		
5	-	@ Vanderbilt	W, 45-14Nashville, TN		
4		Missouri	W, 53-14 Athens*		
3		vs. Florida	W, 42-7 Jacksonville, FL		
2		S. Carolina	W, 24-10 Athens		
2	10	@ Auburn	L, 40-17 Auburn, AL		
7		Kentucky	W, 42-13 Athens		
7		@ Ga. Tech	W, 38-7Atlanta		
	SEC	CHAMPIONS	HIP GAME		
6	4	vs. Auburn	W, 28-7Atlanta		
F	ROSE BO	OWL GAME (O	CFP Semifinal)		
3	2	vs. Oklahoma	W, 54-48 (2OT)Pasadena, CA		
	CFP	CHAMPIONSI	HIP GAME		
3	4	vs. Alabama	L, 26-23 (OT)Atlanta*		
	15 15 13 11 7 5 4 3 2 2 7 7 7 6 3	15 24 13 - 11 17 7 - 5 - 4 2 10 7 7 8 8 8 8 8 8 10 7 7 8 8 8 8 10 7 7 8 8 8 10 7 7 7 8 8 10 7 7 8 10 10 10 10 10 10 10 10 10 10	UGRk OppRk Opp. 15 - App. State 15 24 @ Notre Dam 13 - Samford 11 17 Miss. State 7 - @ Tennessee 5 - @ Vanderbilt 4 Missouri Missouri 3 vs. Florida Vs. Florida 2 10 @ Auburn 7 @ Ga. Tech SEC CHAMPIONSI 6 4 vs. Auburn ROSE BOWL GAME (C) 3 2 3 2 vs. Oklahoma		

2018 (11-3, 7-1 SEC); Final Rank: 7/8 SEC EASTERN CHAMPIONS Captains: J. Ledbetter (Def.); J. Fromm (Off.), L. Gaillard, E. Holyfield

	L. Gallard, E. Holyneid					
Date	UGRk	OppRk	Opp.	ResultCity		
9/1	3	-	Austin Peay	W, 45-0 Athens		
9/8	3	24	@ S. Carolina	W, 41-17 Columbia, SC		
9/15	3	-	Mid. Tenn.	W, 49-7 Athens		
9/22	2	-	@ Missouri	W, 43-29Columbia, MO		
9/29	2	-	Tennessee	W, 38-12Athens		
10/6	2	-	Vanderbilt	W, 41-13 Athens*		
10/13	2	13	@ LSU	L, 36-16 Baton Rouge LA		
10/27	7	9	vs. Florida	W, 36-17 Jacksonville, FL		
11/3	6	9	@ Kentucky	W, 34-17 Lexington, KY		
11/10	5	24	Auburn	W, 27-10Athens*		
11/17	5	-	UMass	W, 66-27 Athens		
11/24	5	-	Ga. Tech	W, 45-21 Athens		
		SEC	CHAMPIONSH	IIP GAME		
12/1	4	1	vs. Alabama	L, 35-28 Atlanta		
		ALL	STATE SUGA	R BOWL		
1/1	5	15	vs. Texas	L, 28-21 New Orleans, LA		

2019 (12-2, 7-1 SEC); Final Rank: 4/4 SEC EASTERN CHAMPIONS

Captains: J. Fromm, A. Thomas, D. Swift (Off.), J.R. Reed (Def.)

Date	UGRk	OppRk	Opp.	Result City
8/31	3	-	@ Vanderbilt	W, 30-6Nashville, TN
9/7	3	-	Murray St.	W, 63-17 Athens
9/14	3	-	Arkansas St.	W, 55-0 Athens
9/21	2	7	Notre Dame	W, 23-17 Athens*
10/5	3	-	@ Tennessee	W, 43-14Knoxville, TN
10/12	3	-	S. Carolina	L, 20-17 (2OT)Athens
10/19	10	-	Kentucky	W, 21-0 Athens*
11/2	8	6	vs. Florida	W, 24-17 Jacksonville, FL
11/9	6	-	Missouri	W, 27-0 Athens*
11/16	5	12	@ Auburn	W, 21-14 Auburn, AL
11/23	4	24	Texas A&M	W, 19-13Athens
11/30	4	-	@ Ga. Tech	W, 52-7 Atlanta

	SEC CHAMPIONSHIP GAME					
12/1	10	2	vs. LSU	L, 37-10 Atlanta		
		A	LLSTATE SU	GAR BOWL		
1/1	5	7	vs. Baylor	W, 26-14.New Orleans, LA*		
	2020 (8-2, 7-2 SEC); Final Rank: 7/7 Captains: R. LeCounte, A. Ojulari, M. Rice,					
J. Salyer, Z. White						
D (UCDI					
Date	UGKI	с Орркк	COpp.	Result City		

Date	UGIAK	оррак	Opp.	Kesun City
9/26	4	-	@ Arkansas	W, 37-10 Fayetteville, AR
10/3	4	7	Auburn	W, 27-6 Athens*
10/10	3	14	Tennessee	W, 44-21 Athens
10/17	3	2	@ Alabama	L, 41-24 Tuscaloosa, AL
10/31	5	-	@ Kentucky	W, 14-3 Lexington, KY
11/7	5	8	vs. Florida	L, 44-28 Jacksonville, FL
11/21	13	-	Miss. State	W, 31-24 Athens*
11/28	13	-	@ S. Carolina	W, 45-16Columbia, SC
12/12	12	25	@ Missouri	W, 49-14 Columbia, MO
12/19	10	-	Vanderbilt	CanceledAthens
		CH	CK-FIL-A PE	ACH BOWL
1/1	10	8	vs. Cincinnati	W, 24-21Atlanta

2021 (14-1, 8-0 SEC); Final Rank: 1/1 **CFP NATIONAL CHAMPIONS**

C	Captains: J. Davis, N. Dean, J. Salyer, Z. White				
Date	ŪGRk	OppRk	Opp.	Result City	
9/4	5	3	vs. Clemson	W, 10-3 Charlotte, NC*	
9/11	2	-	UAB	W, 56-7 Athens	
9/18	2	-	S. Carolina	W, 40-13 Athens*	
9/25	2	-	@ Vanderbilt	W, 62-0 Nashville, TN	
10/2	2	8	Arkansas	W, 37-0 Athens	
10/9	2	18	@ Auburn	W, 34-10 Auburn, AL	
10/16	1	11	Kentucky	W, 30-13 Athens	
10/30	1	-	vs. Florida	W, 34-7Jacksonville, FL	
11/6	1	-	Missouri	W, 43-6 Athens	
11/13	1	-	@ Tennessee	W, 41-17 Knoxville, TN	
11/20	1	-	Char. Sou.	W, 56-7 Athens	
11/27	1	-	@ Ga. Tech	W, 45-0 Atlanta	
		SEC	CHAMPION	SHIP GAME	
12/4	1	4	vs. Alabama	L, 41-24Atlanta	
(CAPITA	L ONE O	RANGE BOW	L GAME (CFP Semifinal)	
12/31	3	2	vs. Michigan	W, 34-11 Miami, FL*	
		CFF	P CHAMPION	SHIP GAME	
1/10	3	1	vs. Alabama	W, 33-18 Indianapolis, IN*	

2022 (15-0, 8-0 SEC): Final Rank: 1/1 CFP NATIONAL CHAMPIONS, SEC CHAMPIONS

Captains: S. Bennett, Sedrick Van Pran (Off.), Christopher Smith, Nolan Smith (Def.) UGRk OppRk Opp. ResultCitv Date

			**		
9/3	3	11	vs. ^~Oregon	W, 49-3 Atlanta*	
9/10	2	-	Samford	W, 33-0 Athens	
9/17	1	-	@ S. Carolina	W, 48-7Columbia, SC	
9/24	1	-	Kent State	W, 39-22Athens	
10/1	1	-	@ Missouri	W, 26-22Columbia, MO*	
10/8	2	-	Auburn	W, 42-10Athens	
10/15	1	-	Vanderbilt	W, 55-0 Athens	
10/29	1	-	vs. Florida	W, 42-20Jacksonville, FL	
11/5	3	1	Tennessee	W, 27-13Athens	
11/12	1	-	@ Miss. State	W, 45-19Starkville, MS*	
11/19	1	-	@ Kentucky	W, 16-6 Lexington, KY	
11/26	1	-	Ga. Tech	W, 37-14Athens	
		SEC	CHAMPIONS	SHIP GAME	
12/3	1	14	vs. LSU	W, 50-30 Atlanta	
	CHICK-FIL-A PEACH BOWL GAME (CFP Semifinal)				
12/31	1	4	vs. Ohio State	W, 42-41 Atlanta*	
		CFF	P CHAMPIONS	SHIP GAME	
1/9/23	1	3	vs. TCU	W, 65-7Inglewood, CA*	

2023 (13-1, 8-0 SEC); Final Rank: 4/3 SEC EASTERN CHAMPIONS Captains: C. Beck, J. Bullard, K. Lassiter,

M. Rosemy-Jacksaint, S. Van Pran

Date	UGRk	OppRk	Ŏpp.	ResultCity
9/2	1	-	UT Martin	W, 48-7 Athens*
9/9	1	-	Ball State	W, 45-3 Athens
9/16	1	-	S. Carolina	W, 24-14Athens
9/23	1	-	UAB	W, 49-21 Athens*
9/30	1	-	@ Auburn	W, 27-20Auburn, AL
10/7	1	20	Kentucky	W, 51-13Athens*
10/14	1	-	@ Vanderbilt	W, 37-20Nashville, TN
10/28	1	-	vs. Florida	W, 43-20 Jacksonville, FL
11/4	2	12	Missouri	W, 30-21Athens
11/11	2	9	Ole Miss	W, 52-17Athens*
11/18	1	18	@ Tennessee	W, 38-10Knoxville, TN

11/25	1	-	@ Ga. Tech	W, 31-23 Atlanta
		SE	C CHAMPIONSI	HIP GAME
12/2	1	8	vs. Alabama	L, 27-24 Atlanta
		CAP	ITAL ONE ORA	NGE BOWL
12/30	6	5	vs. Fla. State	W, 63-3Miami Gardens, FL

2024 (9-2, 6-2 SEC) Current Rank: ^10 CFP/6 AP/6 Coaches

Current Kank	10 CF1/0 AI/0 Coaches
Captains: (TBA	, announced after the season)

Date	ŪGRk	OppRk	Opp.	Result/Time City
8/31	1	14	vs. ~Clemson	W, 34-3 Atlanta
9/7	1	-	Tenn. Tech	W, 48-3 Athens
9/14	1	-	@ Kentucky	W, 13-12Lexington, KY*
9/28	2	4	@ Alabama	L, 41-34 Tuscaloosa, AL*
10/5	5	-	Auburn	W, 31-13Athens
10/12	5	-	Miss. State	W, 41-31Athens
10/19	5	1	@ Texas	W, 30-15 Austin, TX*
11/2	2	-	vs. Florida	W, 34-20Jacksonville, FL
11/9	3	16	@ Ole Miss	L, 28-10 Oxford, MS
11/16	12	7	Tennessee	W, 31-17Athens*
11/23	10	-	UMass	W, 59-21Athens
11/29			Ga. Tech	7:30 pmAthens*
		SEC	CHAMPIONS	HP GAME
12/7			TBA	4 pm Atlanta

*Night Game; NOTE: AP rankings until CFP rankings began in Nov. ^CFP ranking starting weekly on Nov. 5

~Mercedes-Benz Stadium; \$SEC Championship Game

Longest Active Bowl Streaks

Rk	School	Start	2023 Bowl	Streak
1.	GEORGIA	1997	Orange	27
2.	Oklahoma	1999	Alaamo	25

Most Bowl Game Appearances

Rk 1.	School Alabama	Bowls 77
1.	GEORGIA	62
3.	Texas	59

No TiVo of Bevo As Bulldogs Reign Supreme

ABC reported the UGA-Texas game delivered 13.2 million viewers (peak of 14.4m) making it the most-watched regular season primetime game on any network since 2014. Georgia's 30-15 win over topranked Texas in Austin this season came in front of the largest crowd ever at DKR-Memorial Stadium at 105,215. That ranks seventh in Bulldog history.

Georgia has faced Tennessee in Knoxville multiple times in front of larger crowds with the biggest ever in 2005 when 108,470 watched No. 5 Georgia beat No. 7 Tennessee 27-14.

Georgiadogs.com & Collegepressbox

Along with the official Georgia Bulldog website, georgiadogs.com, information on other Division 1 football teams can be found on collegepressbox.com. Media can download game notes, quotes, statistics, media guide, headshots, logos and more for all FBS schools, conferences, postseason games, awards and the College Football Playoff. For access, register for an account at: collegepressbox.com/register.

university of georgia* home of the bulldogs* athens, ga 30602

THE LAST TIME IN A GAME GEORGIA HAD...

30 or more first downs - UMass (34) 25-29 first downs - #7 Tennessee 2024 (25) 11-15 first downs - at #1 Texas 2024 (14) 10 or fewer first downs – #4 Florida in Jax. 2016 (8) 500 or more yards rushing - South Carolina 1974 (502) 400-499 or more yards rushing - UMass 2018 (426) 300-399 yards rushing – #5 Florida State in Miami (372) 51-100 yards rushing - at #16 Ole Miss 2024 (59) 50 or fewer yards rushing – #8 Cincinnati in ATL 2021 (45) Two 100-yard rushers – at #25 Missouri 2020 – White (126) & Edwards (103) 400 or more yards passing - Miss. State (459) <u>300-399 yards passing - UMass 2024 (342)</u> 51-100 yards passing - at Tennessee 2017 (84) 50 or fewer yards passing – Kentucky 2019 (35) Zero yards passing - at Auburn 1976 Two 100-yard passers - at Vanderbilt 2021 - Bennett (151) & Daniels (129) Two 100-yard receivers - at #4 Alabama 2024 - Smith (132) & Bell (100) 100-yard rusher & receiver - UMass 2024 - Frazier (136) & Smith (110) 600 or more yards total offense - Miss. State 2024 (605) 500-599 yards total offense - UMass 2024 (550) **150 or fewer yards total offense –** at #16 Clemson 1990 (131) **100 or more plays total offense –** at Kentucky 1967 (105) 70 points - Northeast Louisiana 1994 (70) **60-69 points –** #5 Florida State in Miami 2024 (63) Zero points in the first half - Kentucky 2019 (0-0); Won 21-0 Zero points – #20 Alabama 1995 (31-0) Five or more rushing TDs – #5 Florida State in Miami 2024 (5) Five or more passing TDs - Tenn. Tech 2024 (5) Failed to score a TD - #11 Florida in Jax. 2015 Both Returned a punt & a kickoff for TDs - at Kentucky 2014 Recorded a safety – Florida in Jax. 2023 (Joenel Aguero) At least 5 sacks - #7 Tennessee 2024 (5); Seven or more sacks - at #1 Texas 2024 (7) Both Blocked a punt & a field goal - Texas A&M in Shreveport, La. 2009 Both Recovered & Returned Fumbles for TDs - Florida in Jax. 2017 Zero punts – at Vanderbilt 2023 Zero penalties – at Georgia Tech 2021 Zero penalties & Zero turnovers - Northeast Louisiana 1997

IN A GAME A GEORGIA PLAYER...

Rushed 45 or more times - Herschel Walker vs. Florida in Jax. 1981 (47) Rushed 30-44 times - Nick Chubb vs. #22 North Carolina in ATL 2016 (32) Rushed for over 250 yards - Nick Chubb vs. #21 Louisville in Charlotte 2014 (266) Rushed for 200-249 yards - Nick Chubb vs. #22 North Carolina in ATL 2016 (222) Rushed for 150-199 yards - Kendall Milton at Georgia Tech 2023 (156) Had a run of 80 yards or more – D'Andre Swift at #9 Kentucky 2018 (83) Had a run of 50-79 yards - Anthony Evans III vs. Miss. State 2024 (52) Attempted 60 or more passes - Cory Phillips vs. #18 Georgia Tech 2000 (62) Attempted 50-59 passes – Carson Beck at #4 Alabama 2024 (50) Attempted 40-49 passes - Carson Beck vs. #7 Tennessee 2024 (40) Completed 30 or more passes - Carson Beck vs. Miss. State 2024 (36) Completed 25-29 passes - Carson Beck vs. #7 Tennessee 2024 (25) Passed for 400 yards or more -Carson Beck vs. Miss. State 2024 (459) Passed for 350-399 yards - Carson Beck vs. #20 Kentucky 2023 (389) Caught 10 or more passes - Brock Bowers vs. #3 Alabama in ATL (SEC) 2021 (10) Caught for 200 or more yards - Tavarres King vs. #12 Mich. St. in Tampa 2012 (205) Caught for 150-199 yards - Brock Bowers at Auburn 2023 (157) Caught for 100-149 yards - Arian Smith vs. UMass 2024 (110) Had 400 yards total offense - Carson Beck vs. Miss. State 2024 (467) Scored four or more TDs - Stetson Bennett vs. #3 TCU in CFP NCG 2023 (4) Scored three TDs - Nate Frazier vs. UMass 2024 Rushed for four or more TDs – Washaun Ealey at Kentucky 2010 (5) Rushed for three TDs - Trevor Etienne at #1 Texas 2024 Passed for five or more TDs - Carson Beck vs. Tenn. Tech 2024 (5) Passed for four TDs – Carson Beck vs. UMass 2024 Caught three TD passes - Mohamed Massaquoi vs. #18 Georgia Tech 2008 Caught two TD passes - Oscar Delp vs. #7 Tennessee 2024 Rushed for and received a TD - Dillon Bell at #4 Alabama 2024 Passed for and received a TD – Dillon Bell at #21 Tennessee 2023 Kicked four or more FGs - Jack Podlesny at Missouri 2022 (4) Blocked a PAT – Jalen Carter vs. #11 Kentucky 2021 Blocked a FG - Dan Jackson vs. Auburn 2024 Blocked a FG & a PAT in a game – Ray Drew vs. #15 Georgia Tech 2014 Blocked a punt – Joenel Aguero vs. Florida in Jax. 2023 (Safety) Returned a punt for a TD - Mekhi Mews vs. Ball State 2023 (69) Returned a blocked FG for a TD – Christopher Smith vs. #11 LSU in ATL(SEC) 2022 (96) Returned a blocked punt for a TD – Eric Stokes Jr. at Missouri 2018 (8) Returned a kickoff for a TD - Terry Godwin at South Carolina 2016 (43) Returned a kickoff and a punt for a TD – Isaiah McKenzie at Kentucky 2014 (90,59) Returned an interception for a TD - Kyron Jones vs. UT-Martin 2023 (26) Recovered a fumble for a TD – Tyson Campbell at Georgia Tech 2019 (0) Returned a fumble for a TD – Chris Cole vs. UMass 2024 (28) Returned a blocked PAT for two points - Tim Wansley vs. Vanderbilt 2000 (86) Attempted a two-point conv. - C. Beck to Lawson Luckie at #4 Alabama 2024 (1-for-2) and Carson Beck rush (unsuccessful) vs. Alabama 2024

Attempted an onside kick - Rodrigo Blankenship vs. #24 Texas A&M 2019 (failed) Attempted a fake punt – Justin Fields vs. #1 Alabama in ATL(SEC) 2018 (2-yd.rush, failed) Attempted a fake FG - Jake Camarda vs. Baylor in New Orleans 2020 (rush, successful) Scored 10-14 points kicking - Peyton Woodring vs. UMass 2024 (11) Scored 15 or more points kicking - Peyton Woodring vs. #20 Kentucky 2023 (15) Kicked a 60-yard FG – Kevin Butler vs. #2 Clemson 1984 (60) Kicked a 50-yard FG - Peyton Woodring vs. UMass 2024 (53) Missed or had a PAT kick blocked - Jack Podlesny vs. #3 TCU in CFP NCG 2023 (miss) Threw five interceptions – Quincy Carter at South Carolina 2000 (5) Intercepted two passes - Javon Bullard vs. #3 TCU in CFP NCG 2023 Intercepted three passes - Tra Battle at #5 Auburn 2006 Recovered two fumbles – Roquan Smith vs. #10 Auburn in Atlanta (SEC) 2017 Had three or more sacks - Jalon Walker @ #1 Texas 2024 (3) Had four or more TFLs – Jordan Jenkins vs. Vanderbilt 2015 (5.5) Had a 70-yard punt – Brett Thorson vs. Tennessee 2022 (75) Had a 60-69 yard punt - Brett Thorson vs. Alabama in Atlanta (SEC) 2023 (60)

IN A GAME AN OPPOSING TEAM HAD...

30 or more first downs - Florida in Jax. 2020 (39) 25-29 first downs - Alabama in Atlanta (SEC) 2021 (25) 10 or fewer first downs – Tenn. Tech 2024 (9) **400 or more yards rushing –** Florida in Jax. 2014 (418) **300-399 yards rushing –** #15 Georgia Tech 2014 (399) 250-299 yards rushing – at #13 LSU 2018 (275) 11-50 yards rushing - at #1 Texas 2024 (29) 10 or fewer yards rushing – #3 Clemson in Charlotte 2021 (2) Negative yards rushing – Tennessee 2020 (-1) Two 100-vard rushers – Florida in Jax. 2014 – Taylor (197) & Jones (192) 500 or more yards passing – #11 LSU in Atlanta (SEC) 2022 (502) **400-499 yards passing –** #3 Alabama in Atlanta (SEC) 2021 (421) 350-399 yards passing - at #4 Alabama 2024 (374) 50 or fewer yards passing - Tenn. Tech 2024 (18) Zero yards passing - Cal State Fullerton 1992 Four or more TD rushes - at Missouri 2018 (4) Four or more TD passes – Florida in Jax. 2020 (4) Two 100-yard passers - LSU in ATL (SEC) 2022 - Daniels (208) & Nussmeier (294) Two 100-yard receivers - #4 OhioSt. in ATL (CFP) '22 - Egbuka(112) & Harrison, Jr.(106) 600 or more yards of total offense - at Kentucky 2000 (620) 500-599 yards of total offense - at #4 Alabama 2024 (547) 50 or more points – at #13 Tennessee 2006 (51) 40-49 points - at #4 Alabama 2024 (41) Zero points – Vanderbilt 2022 (55-0) More than 10 fumbles – Cal State Fullerton 1992 (13, lost 5) Recorded a safety - at #4 Alabama 2024 (Intentional Grounding) Five or more sacks - @ #16 Ole Miss 2024 (5) Blocked a punt - at #25 Missouri 2020 (Jake Camarda, punter) Blocked a FG - at Kentucky 2020 (Jack Podlesny, kicker)

IN A GAME AN OPPOSING PLAYER...

Rushed 40 or more times - Carnell Williams of Auburn 2001 (41) Rushed 35-39 times - Marcus Lattimore of South Carolina 2010 (37) Rushed 30-34 times – Najee Harris of Alabama 2020 (31) Rushed for 200 or more yards - Rodney Anderson of Oklahoma 2018 (201) Rushed for 150-199 yards - Najee Harris, at #2 Alabama 2020 (152) Had a run of 80 yards or more - Justin Vincent, #3 LSU in Atlanta 2003 SECCG (87) Had a run of 50-79 yards - Jalen John, UMass 2024 (68) Attempted 60 or more passes - Drew Brees, #19 Purdue in Tampa 1999 (60) Attempted 50-59 passes – Jacob Zeno, UAB 2023 (51) Attempted 45-49 passes – Ian Book, #7 Notre Dame 2019 (47) Completed 40 or more passes – Will Rogers, Mississippi State 2020 (41) Completed 35-39 passes - Bryce Young, #1 Alabama in Indianapolis/2021-22 CFP (35) Passed for 500 or more yards - Jared Lorenzen, at Kentucky 2000 (528) Passed for 400-499 yards - Bryce Young, #3 Alabama in Atlanta 2021 (421) Passed for 350-399 yards - Jalen Milroe, at #4 Alabama 2024 (374) Caught 15 or more passes – Andy Isabella, UMass 2018 (15) Caught 10-14 passes – Eugene Wilson III, at #21 Tennessee 2023 (11) Caught for 200 or more yards - Cedric Tillman, at Tennessee 2021 (200) Caught for 100-199 yards - Jakobie Keeney-James, UMass 2024 (101) Scored four TDs - James Whalen, Kentucky 1999 (4) Rushed for and received a TD – Rex Burkhead, #23 Nebraska in Orlando, Fla. 2013 Rushed for three or more TDs - Anthony Jennings, UL Lafayette 2016 (3) Returned a punt for a TD – Zavion Thomas, at Mississippi State 2022 (63) Returned a blocked punt for a TD – Minkah Fitzpatrick, #13 Alabama 2015 (1) Recovered a muffed punt for a TD - Nick Washington, #11 Florida in Jacksonville 2015 Returned a kickoff for a TD – Juanyeh Thomas, Georgia Tech 2018 (100) Returned an interception for a TD - Jordan Battle, #3 Alabama in Atlanta (SEC) 2021 (42) Recovered a fumble for a TD – Kivon Bennett, #14 Tennessee 2020 (0) Returned a fumble for a TD – Garris Schwarting, Charleston Southern 2021 (65) Attempted a fake punt - Fraser Masin, #10 Ole Miss 2023 (rush attempt, successful) Attempted a fake FG - Michael McNeely, vs. Florida 2014 (21 yard rush, successful) Attempted an onside kick - Jude Kelley, Georgia Tech 2022 (failed) Attempted a two-point conversion - J. Milroe to G. Bernard, at #4 Alabama 2024 (successful) Scored 10 or more points kicking - Caden Davis, at #16 Ole Miss 2024 (16) Kicked a 50-yard FG - Alex Raynor, at Kentucky 2024 (51 & school rec. 55) Intercepted two passes - Jahdae Barron, at #1 Texas 2024 (2)

2024 Georgia Numerical Roster

🕒 Georgia Bulldogs

			C1												
						-	Hometown (Previous School)		Name Detricts Heater					-	Hometown (Previous School)
-	-						Tampa, Fla. (Jesuit HS)		Patrick Hester						Johns Creek, Ga. (Army/Northview HS)
0							San Diego, Calif. (Lincoln HS)	45	Jacob Hardie						Olney, Md. (Our Lady of Good Counsel)
1	Trevor Etienne	RB					Jennings, La. (Florida/Jennings HS)	46	Danny Curran						Marietta, Ga. (Lassiter HS)
1							New Haven, Conn. (IMG Academy)	46	Luke Raab						Brentwood, Tenn. (Brentwood Academy)
2							Dallas, Ga. (Paulding County HS)	47	Sam Shurtleff						Watkinsville, Ga. (Nebraska/Oconee County HS)
2							Goshen, Ind. (Northwood HS)	47	Will Taylor						Milton, Ga. (Cambridge HS)
3							Barnesville, Ga. (Lamar County HS)	48	Cooper Johnson						Cumming, Ga. (West Forsyth HS)
3	Nate Frazier						Compton, Calif. (Mater Dei)	49	Luke Collins						Birmingham, Ala. (Birmingham Prep)
4	KJ Bolden	DB						51	Will Snellings						Fayetteville, Ga. (Whitewater HS)
4	Oscar Delp	TE					0, (), ,	51	Malachi Toliver						Cartersville, Ga. (Cartersville HS)
5							Converse, Texas (Judson HS)	52	Christen Miller						Ellenwood, Ga. (Cedar Grove HS)
5							Tallahassee, Fla. (Lincoln HS)	52	Michael Uini						Kempner, Texas (Copperas Cove HS)
6	Daylen Everette	DB	Jr.	6-1	190	2VL	Norfolk, Va. (IMG Academy)	53	Dylan Fairchild						Cumming, Ga. (West Forsyth HS)
6		WR	Sr.	5-10	187	1VL	Belleville, Ill. (Missouri/East St. Louis HS)	55	Jamaal Jarrett	DL	So.	6-5	350	1VL	Greensboro, N.C. (Grimsley HS)
7	Daniel Harris						Miami, Fla. (Gulliver Prep HS)	55	Jared Wilson						Winston-Salem, N.C. (West Forsyth HS)
7	Lawson Luckie						Norcross, Ga. (Norcross HS)	56	Micah Morris						Kingsland, Ga. (Camden County HS)
8	Joenel Aguero						Lynn, Mass. (St. John's Prep)	56	Nasir Johnson						Dublin, Ga. (Dublin HS)
8	-						Binghamton, N.Y. (Miami/Binghamton HS)		Monroe Freeling						Isle of Palms, S.C. (Oceanside Collegiate Academy)
9	Justyn Rhett						Las Vegas, Nev. (Bishop Gorman HS)	58	Marques Easley						Peoria, Ill. (Kankakee HS)
10	Jaden Rashada	QB	RFr.	6-4	190	TR	Pittsburg, Calif. (Arizona State/Pittsburg HS)	59	Bo Hughley						Fairburn, Ga. (Langston Hughes HS)
10							Nokomis, Fla. (Venice HS)	60	Beau Gardner						San Francisco, Calif. (UCLA/St. Ignatius College Prep)
11								60	Henry Peagler						Blackshear, Ga. (Pierce County HS)
11	Jalon Walker	ILB	Jr.	6-2	245	2VL	Salisbury, N.C. (Salisbury HS)	61	Nic Reeves	OL	Fr.	6-4	295	HS	Warner Robins, Ga. (Warner Robins HS)
12	Julian Humphrey	DB	RSo.	6-1	195	2VL	Webster, Texas (Clear Lake HS)	64	Jahzare Jackson	OL	Fr.	6-10	348	HS	San Diego, Calif. (Overtime Elite)
12	Ryan Puglisi	QB	Fr.	6-3	210	HS	Paxton, Mass. (Avon Old Farms HS)	66	Jonathan Washburn	SN	RJr.	6-2	230	SQ	Ringgold, Ga. (Heritage HS)
13	Michael Jackson III	WR	Sr.	6-0	209	TR	Las Vegas, Nev. (USC/Desert Pines HS)	67	Clinton Barlow	DL	RFr.	6-5	321	HS	Charlotte, N.C. (Charlotte Catholic)
13	Mykel Williams	DL	Jr.	6-5	265	2VL	Columbus, Ga. (Hardaway HS)	69	Tate Ratledge						Rome, Ga. (Darlington School)
14	Gunner Stockton	QB	RSo.	. 6-1	215	$1 \mathrm{VL}$	Tiger, Ga. (Rabun County HS)	70	Daniel Calhoun	OL	Fr.	6-6	325	HS	Marietta, Ga. (Walton HS)
15	Carson Beck	QB	RSr.	6-4	220	3VL	Jacksonville, Fla. (Mandarin HS)	71	Earnest Greene III	OL	RSo.	6-4	320	1VL	Los Angeles, Calif. (St. John Bosco HS)
15	Demello Jones	DB	Fr.	6-1	185	HS	Swainsboro, Ga. (Swainsboro HS)	72	Jamal Meriweather	OL	RFr.	6-7	305	HS	Brunswick, Ga. (Brunswick HS)
16	Maurice Hayes	CB	Fr.	6-0	180	HS	Perry, Ga. (Perry HS)	73	Xavier Truss	OL	RSr.	6-7	320	4VL	West Warwick, R.I. (Bishop Hendricken HS)
16	London Humphreys	WR	So.	6-2	200	TR	Nashville, Tenn. (Vanderbilt/Christ Presbyterian Academy)	74	Drew Bobo	OL	RSo.	6-5	305	$1 \mathrm{VL}$	Auburn, Ala. (Auburn HS)
17	Colter Ginn	QB	Fr.	6-3	203	HS	Perry, Ga. (Perry HS)	75	Tate Nelms	OL	Fr.	6-3	283	HS	Woodstock, Ga. (Etowah HS)
17	Dan Jackson	DB	RSr.	6-0	195	3VL	Gainesville, Ga. (North Hall HS)	76	Marcus Harrison	OL	Fr.	6-8	330	HS	Buffalo, N.Y. (St. Francis HS)
18	Chris Cole	ILB	Fr.	6-3	235	HS	Salem, Va. (Salem HS)	78	Nazir Stackhouse	DL	Sr.	6-3	320	4VL	Stone Mountain, Ga. (Columbia HS)
18	Sacovie White	WR	Fr.	5-9	180	HS	Cartersville, Ga. (Cass HS)	79	Nyier Daniels	OL	Fr.	6-8	345	HS	Newark, N.J. (Bergen Catholic HS)
19	Justin Williams	ILB	Fr.	6-2	220	HS	Conroe, Texas (Oak Ridge HS)	80	Brandon Moody	WR	Jr.	5-7	165	SQ	Monroe, Ga. (Berry College/Monroe Area HS)
20	Dwight Phillips Jr.	RB	Fr.	5-10	175	HS	Mableton, Ga. (Pebblebrook HS)	81	Jeremy Bell	WR	Fr.	6-0	175	HS	Homerville, Ga. (Clinch County HS)
20	JaCorey Thomas	DB	Jr.	6-0	205	2VL	Orlando, Fla. (Boone HS)	82	Colton Heinrich	TE	Fr.	6-4	235	HS	Coral Springs, Fla. (Cardinal Gibbons HS)
22	Jake Pope	DB	RSo.	.5-11	200	TR	Cumming, Ga. (Alabama/Buford HS)	83	Cole Speer	WR	Jr.	5-11	185	2VL	Calhoun, Ga. (Calhoun HS)
22	-						Canton, Miss. (Germantown HS)	84	Ben Yurosek	TE	Gr.	6-4	245	TR	Bakersfield, Calif. (Stanford/Bakersfield Christian)
23	Ondre Evans						Franklin, Tenn. (Christ Presbyterian Academy)	86	Dillon Bell	WR	Jr.	6-1	210	2VL	Houston, Texas (The Kinkaid School)
23	Jaden Reddell						Raymore, Mo. (Raymore-Peculiar HS)	87	Jordan White	TE	Fr.	6-2	225	HS	Carrollton, Ga. (Carrollton HS)
24	Malaki Starks						Jefferson, Ga. (Jefferson HS)	89	Henry Delp	TE	Fr.	6-2	205	HS	Cumming, Ga. (West Forsyth HS)
25	Collin Gill							90	Drew Miller	Р	Fr.	6-2	210	HS	Mediapolis, Iowa (Mediapolis HS)
26	Collin Drake						Ennis, Texas (Ennis HS)	91	Justin Greene	DE	Fr.	6-4	275	HS	Dacula, Ga. (Mountain View HS)
26	Sam M'Pemba	OLB	So.	6-3	250	1VL	Olivette, Mo. (IMG Academy)	91	Peyton Woodring	РК	So.	5-10	185	$1 \mathrm{VL}$	Lafayette, La. (Ascension Episcopal HS)
27	Sam Bush	QB	RFr.	5-11	185	SQ	Athens, Ga. (Athens Academy)	92	Jordan Thomas	DL	Fr.	6-5	315	HS	Hackensack, N.J. (Don Bosco Prep HS)
27	Chris Peal						Charlotte, N.C. (Providence Day School)	92	Brett Thorson	Р	Jr.	6-2	235	2VL	Melbourne, Australia (ProKick Australia)
28							Columbus, Ga. (Brookstone School)	93	Tyrion Ingram-Dawkins	DL	RJr.	6-5	280	3VL	Gaffney, S.C. (Gaffney HS)
28							Stafford, Va. (Fairfax HS)	94	Henry Bates	PK	RSo.	5-11	190	SQ	Waycross, Ga. (Ware County HS)
29							Blackshear, Ga. (Pierce County HS)	94	Xzavier McLeod						Camden, S.C. (South Carolina/Camden HS)
29	Gabe Harris, Jr.	OLB	So.	6-4	260	1VL	Thomasville, Ga. (IMG Academy)	95	Charlie Ham	PK	Gr.	6-2	200	TR	Atlanta, Ga. (Duke/Westminster School)
30							Kennesaw, Ga. (IMG Academy)	95	Nnamdi Ogboko						Durham, N.C. (South Garner HS)
30	Gannon Hearst						Johns Creek, Ga. (Limestone Univ/Greater Atlanta Christian School)	96	Liam Badger					-	Cumming, Ga. (Kennesaw State/West Forsyth HS)
31	Kyron Jones						Charlotte, N.C. (Charlotte Christian HS)	97	Warren Brinson						Savannah, Ga. (IMG Academy)
31	Wade Penn						Atlanta, Ga. (Westminster HS)	98	Noah Jones	Р	Jr.	6-0	180	SQ	Cairo, Ga. (Cairo HS)
32							Carrollton, Ga. (Carrollton HS)	99	Joseph Jonah-Ajony	e DL	Fr.	6-4	275	HS	Shenandoah, Texas (Oak Ridge HS)
32	Cash Jones						Brock, Texas (Brock HS)								
33							Port St. Lucie, Fla. (The Benjamin School)					P	roni	ıncia	ations
33	-						Atlanta, Ga. (Mays HS)	Io	enel AgueroJ	oe-ne	-11 uh.				oderick Robinson IIRod-er-rick
35	Jacob Fleming						Atlanta, Ga. (Westminster School)		seph Jonah-Ajonye J						Denton ShamburgerSham-burger
35	0						Conroe, Texas (El Camino College/Oak Ridge HS)	Tr	oy Bowles			F	Bowls	s S	am ShurtleffShirt-luff
37							Long Island, N.Y. (Charleston/Monacan HS)		naz Chambliss						Jazir Stackhousenah-ZEER
37	Henry Waller						Evans, Ga. (Westminster Schools of Augusta)		evor Etienne aylen Everette						Malaki Starks MAL-uh-KAI acorey Thomas Juh-corey
38	Brandon Mathis						Fayetteville, Ga. (West Georgia/Starrs Mill HS)		rrell Foster						Ichael Uini
39	Parker Jones						Albany, Ga. (Deerfield-Windsor School)	Co	olton Heinrich		1	nein-l	RICH	[Ja	alon Walker JAY-lun
39							Tyrone, Ga. (Sandy Creek HS)		o Hughley rion Ingram-Dawkin						Aykel Williamsmy-KELL
41	David Lalaian						Monroe, Ga. (Monroe Area HS)		maal Jarrett						amon Wilson IIDay-muhn aylen WilsonRay-lynn
41							Atlanta, Ga. (Westminster School)	Ky	yron Jones			ŀ	Kyrur	ı B	en Yurosek
43	-						Buford, Ga. (North Gwinnett HS)		avid Lalaian						
43	Ali Hall						Jacksonville, Fla. (GMC/Westside HS)		nael Mondon Jr m M'Pemba						
44	Jordan Hall						Jacksonville, Fla. (Westside HS)		namdi Ogboko						
	, Si uni Hall		50.	0-4	540	1 Y L	sacason mie, i at. (mestatic 116)	Ry	an Puglisi	p	ug-G	LEEO	CE-ee	;	
								Iza	ayah Reeves		E	YE-z	ay-uł	l	

university of georgia* home of the bulldogs* athens, ga 30602

 \mathbf{C}

2024 Georgia Alphabetical Roster

		_											
	Name Joenel Aguero			-	Hometown (Previous School) Lynn, Mass. (St. John's Prep)	<u>No.</u> 7	Name Lawson Luckie					-	Hometown (Previous School) Norcross, Ga. (Norcross HS)
3	CJ Allen				Barnesville, Ga. (Lamar County HS)	38	Brandon Mathis						Fayetteville, Ga. (West Georgia/Starrs Mill HS)
96	Liam Badger				Cumming, Ga. (Kennesaw State/West Forsyth HS)	94	Xzavier McLeod						Camden, S.C. (South Carolina/Camden HS)
67 04	Clinton Barlow				Charlotte, N.C. (Charlotte Catholic)	72 52	Jamal Meriweather Christen Miller						Brunswick, Ga. (Brunswick HS)
94 15	Henry Bates Carson Beck				Waycross, Ga. (Ware County HS) Jacksonville, Fla. (Mandarin HS)	52 90	Drew Miller	P					Ellenwood, Ga. (Cedar Grove HS) Mediapolis, Iowa (Mediapolis HS)
86	Dillon Bell				Houston, Texas (The Kinkaid School)	2							Dallas, Ga. (Paulding County HS)
81	Jeremy Bell	WR Fr. 6-	0 175	HS	Homerville, Ga. (Clinch County HS)	80	Brandon Moody	WR	Jr.	5-7	165	SQ	Monroe, Ga. (Berry College/Monroe Area HS)
29	Luke Bennett				Blackshear, Ga. (Pierce County HS)	56	Micah Morris						Kingsland, Ga. (Camden County HS)
28 74	Walter Blanchard Drew Bobo				Columbus, Ga. (Brookstone School) Auburn, Ala. (Auburn HS)	26 75	Sam M'Pemba Tate Nelms						Olivette, Mo. (IMG Academy) Woodstock, Ga. (Etowah HS)
4	KJ Bolden				Buford, Ga. (Buford HS)	95	Nnamdi Ogboko			6-4			Durham, N.C. (South Garner HS)
33	Chauncey Bowens	RB Fr. 5-1	1 225	HS	Port St. Lucie, Fla. (The Benjamin School)	60	Henry Peagler	OL	RFr.	6-3	290	HS	Blackshear, Ga. (Pierce County HS)
0	Troy Bowles				Tampa, Fla. (Jesuit HS)	27	Chris Peal			6-1		-	Charlotte, N.C. (Providence Day School)
43 97	Marek Briley Warren Brinson				Buford, Ga. (North Gwinnett HS) Savannah, Ga. (IMG Academy)	31 20	Wade Penn Dwight Phillips Jr.			5-10 5-10			Atlanta, Ga. (Westminster HS) Mableton, Ga. (Pebblebrook HS)
27	Sam Bush				Athens, Ga. (Athens Academy)	22	Jake Pope			5-11			Cumming, Ga. (Alabama/Buford HS)
70	Daniel Calhoun				Marietta, Ga. (Walton HS)	12	Ryan Puglisi	QB		6-3			Paxton, Mass. (Avon Old Farms HS)
32					Carrollton, Ga. (Carrollton HS)	46	Luke Raab	SN		6-2			Brentwood, Tenn. (Brentwood Academy)
18 49	Chris Cole Luke Collins				Salem, Va. (Salem HS) Birmingham, Ala. (Birmingham Prep)	10 69	Jaden Rashada Tate Ratledge	-		6-4			Pittsburg, Calif. (Arizona State/Pittsburg HS) Rome, Ga. (Darlington School)
46	Danny Curran				Marietta, Ga. (Lassiter HS)	23	Jaden Reddell						Raymore, Mo. (Raymore-Peculiar HS)
79	Nyier Daniels				Newark, N.J. (Bergen Catholic HS)	37	Izayah Reeves						Long Island, N.Y. (Charleston/Monacan HS)
89	Henry Delp				Cumming, Ga. (West Forsyth HS)	61	Nic Reeves						Warner Robins, Ga. (Warner Robins HS)
4 26	Oscar Delp Collin Drake				Cumming, Ga. (West Forsyth HS) Ennis, Texas (Ennis HS)	9 22	Justyn Rhett Branson Robinson						Las Vegas, Nev. (Bishop Gorman HS) Canton, Miss. (Germantown HS)
58	Marques Easley				Peoria, Ill. (Kankakee HS)	1	Ellis Robinson IV						New Haven, Conn. (IMG Academy)
1	Trevor Etienne				Jennings, La. (Florida/Jennings HS)	0	Roderick Robinson II						San Diego, Calif. (Lincoln HS)
5	-				Converse, Texas (Judson HS)	41	-						Atlanta, Ga. (Westminster School)
23 6	Ondre Evans Daylen Everette				Franklin, Tenn. (Christ Presbyterian Academy) Norfolk, Va. (IMG Academy)	11	Sam Shurtleff Arian Smith						Watkinsville, Ga. (Nebraska/Oconee County HS) Bradley, Fla. (Lakeland HS)
53	Dylan Fairchild				Cumming, Ga. (West Forsyth HS)	51	Will Snellings						Fayetteville, Ga. (Whitewater HS)
35	Jacob Fleming				Atlanta, Ga. (Westminster School)	83	Cole Speer						Calhoun, Ga. (Calhoun HS)
30	Terrell Foster				Kennesaw, Ga. (IMG Academy)	78	Nazir Stackhouse						Stone Mountain, Ga. (Columbia HS)
3 57	Nate Frazier Monroe Freeling				Compton, Calif. (Mater Dei) Isle of Palms, S.C. (Oceanside Collegiate Academy)	24 14	Malaki Starks Gunner Stockton						Jefferson, Ga. (Jefferson HS) Tiger, Ga. (Rabun County HS)
60	Beau Gardner					47	Will Taylor						Milton, Ga. (Cambridge HS)
25	Collin Gill				Fort Washington, Md. (Oregon/St. John's College HS)		JaCorey Thomas						Orlando, Fla. (Boone HS)
17	Colter Ginn				Perry, Ga. (Perry HS)	92	Jordan Thomas						Hackensack, N.J. (Don Bosco Prep HS)
71 91	Earnest Greene III Justin Greene				Los Angeles, Calif. (St. John Bosco HS) Dacula, Ga. (Mountain View HS)	39 92	Miles Thornton Brett Thorson	WR P					Tyrone, Ga. (Sandy Creek HS) Melbourne, Australia (ProKick Australia)
43	Ali Hall				Jacksonville, Fla. (GMC/Westside HS)	51	Malachi Toliver						Cartersville, Ga. (Cartersville HS)
44	Jordan Hall	DL So. 6-	4 320	1VL	Jacksonville, Fla. (Westside HS)	35	Kavon Townsend						Conroe, Texas (El Camino College/Oak Ridge HS)
95	Charlie Ham				Atlanta, Ga. (Duke/Westminster School)	73	Xavier Truss						West Warwick, R.I. (Bishop Hendricken HS)
45 7	Jacob Hardie Daniel Harris				Olney, Md. (Our Lady of Good Counsel) Miami, Fla. (Gulliver Prep HS)	2 52	Nitro Tuggle Michael Uini						Goshen, Ind. (Northwood HS) Kempner, Texas (Copperas Cove HS)
29					Thomasville, Ga. (IMG Academy)	11	Jalon Walker						Salisbury, N.C. (Salisbury HS)
76	Marcus Harrison				Buffalo, N.Y. (St. Francis HS)	37	Henry Waller	DB	RSo.	5-11	170	TR	Evans, Ga. (Westminster Schools of Augusta)
16 30	Maurice Hayes Gannon Hearst				Perry, Ga. (Perry HS) Johns Creek, Ga. (Limestone Univ/Greater Atlanta Christian School)	66							Ringgold, Ga. (Heritage HS)
82	Colton Heinrich				Coral Springs, Fla. (Cardinal Gibbons HS)	87 18	Jordan White Sacovie White						Carrollton, Ga. (Carrollton HS) Cartersville, Ga. (Cass HS)
44	Patrick Hester				Johns Creek, Ga. (Army/Northview HS)	19	Justin Williams						Conroe, Texas (Oak Ridge HS)
59	Bo Hughley				Fairburn, Ga. (Langston Hughes HS)	13	Mykel Williams						Columbus, Ga. (Hardaway HS)
12 16	Julian Humphrey	UB RSo. 6-	1 195 2 200	2VL TR	Webster, Texas (Clear Lake HS) Nashville, Tenn. (Vanderbilt/Christ Presbyterian Academy)	10							Nokomis, Fla. (Venice HS)
93	Tyrion Ingram-Dawkins	DL RJr. 6-	5 280	3VL	Gaffney, S.C. (Gaffney HS)		Jared Wilson						Winston-Salem, N.C. (West Forsyth HS)
17	Dan Jackson				Gainesville, Ga. (North Hall HS)	5 91	Raylen Wilson Peyton Woodring						Tallahassee, Fla. (Lincoln HS) Lafayette, La. (Ascension Episcopal HS)
64	Jahzare Jackson				San Diego, Calif. (Overtime Elite)	84	Ben Yurosek						Bakersfield, Calif. (Stanford/Bakersfield Christian)
13 55	Michael Jackson III Jamaal Jarrett				Las Vegas, Nev. (USC/Desert Pines HS) Greensboro, N.C. (Grimsley HS)	8	Colbie Young						Binghamton, N.Y. (Miami/Binghamton HS)
48	Cooper Johnson				Cumming, Ga. (West Forsyth HS)					-			
56	Nasir Johnson	DL Fr. 6-	6 340	HS	Dublin, Ga. (Dublin HS)								tions
33					Atlanta, Ga. (Mays HS)		enel AgueroJ						Nnamdi OgbokoNamuh-dee Oboko
99 32	Joseph Jonah-Ajonye Cash Jones				Shenandoah, Texas (Oak Ridge HS) Brock, Texas (Brock HS)	Tr	seph Jonah-Ajonye J oy Bowles			B	owls	Ŀ	tyan Puglisipug-GLEECE-ee zayah Reeves EYE-zay-uh
52 15	Demello Jones				Swainsboro, Ga. (Swainsboro HS)		naz Chambliss evor Etienne					R	Roderick Robinson IIRod-er-rick Denton ShamburgerSham-burger
28	Kris Jones				Stafford, Va. (Fairfax HS)	Da	aylen Everette			. Day	-lynn	S	am ShurtleffShirt-luff
31	Kyron Jones				Charlotte, N.C. (Charlotte Christian HS)		errell Foster olton Heinrich						Jazir Stackhousenah-ZEER Jalaki StarksMAL-uh-KAI
98 39	Noah Jones Parker Jones				Cairo, Ga. (Cairo HS) Albany, Ga. (Deerfield-Windsor School)	Bo	o Hughley			Hug	h-lee	J	acorey ThomasJuh-corey
39 41	David Lalaian				Monroe, Ga. (Monroe Area HS)	Ja	rion Ingram-Dawkin maal Jarrett			Juh	-mall	J	/lichael UiniYUNE-ee alon WalkerJAY-lun
6	Dominic Lovett				Belleville, Ill. (Missouri/East St. Louis HS)		yron Jones avid Lalaian						Aykel Williamsmy-KELL Damon Wilson IIDay-muhn
						Sn	nael Mondon Jr	Sı	nile N	ИÓN-	done	R	aylen Wilson Ray-lynn
						Sa	m M'Pemba		EN	1-pen	i-ouh	E	en Yurosek YOU-rah-sek

2024 GEORGIA FOOTBALL STATS

R	RECORD: 9-2 (HOME: 5-0; ROAD: 2-2; NEUTRAL: 2-0) • SEC: 6-2 (HOME: 3-0; ROAD: 2-2; NEUTRAL: 1-0)												
Date	Rank	Opponent	TV	W-L	Score /	Attend.	Top Rusher	Top Passer	Top Receiver	Top Tackler			
8/31	1/1	& vs. 14/14 Clemson	ABC	W	34-3	78,827	Frazier (11-83)	Beck (23-33-278)	Smith (5-56)	Walker (6)			
9/7	1/1	Tennessee Tech	SECN+	W	48-3	93,033	Etienne (5-78)	Beck (18-25-242)	Smith (4-73)	Allen (5)			
9/14	1/1	* at Kentucky	ABC	W	13-12	61,663	Etienne (19-79)	Beck (15-24-160)	Lovett (6-89)	Everette (8)			
9/28	2/1	* at 4/4 Alabama	ABC	L	34-41 1	00,077	Etienne (12-55)	Beck (27-50-439)	Smith (6-132)	D. Jackson (10)			
10/5	5/5	* Auburn	ABC	W	31-13	93,033	Etienne (16-88)	Beck (23-29-240)	Etienne (6-36)	D. Jackson (7)			
10/12	5/4	* Mississippi State	SECN	W	41-31	93,033	Evans (1-52)	Beck (36-48-459)	Etienne (6-35)	Starks (7)			
10/19	5/4	* at 1/1 Texas	ABC	W	30-15 1	05,215	Etienne (19-87)	Beck (23-41-175)	Smith (6-32)	Everette/Walker (7)			
11/2	2/2	* vs. Florida	ABC	W	34-20	76,307	Frazier (19-82)	Beck (25-40-309)	Lovett (7-52)	Allen (8)			
11/9	3/2/2	* at 16/16/12 Ole Miss	ABC	L	10-28	68,126	Frazier (12-27)	Beck (20-31-186)	Lovett (4-41)	Allen (8)			
11/16	12/11/10) * 7/6/4 Tennessee		W	31-17	93,033	Frazier (19-68)	Beck (25-40-347	Yurosek (5-51)	Bolden/Mondon (8)			
11/23	10/8/8	Massachusetts	SECN	W	59-21	93,033	Frazier (21-136)	Beck (20-31-297)	Luckie (4-41)	M. Williams/Brinson (5)			
11/29	6/6	Ga. Tech	ABC		7:30								

If two rankings listed AP/USA Today; If three, CFP/AP/USA Today 👌 vs. Clemson Aflac Kickoff Game at Mercedes Benz Stadium in Atlanta * - SEC Games 👌 vs. Florida at EverBank Stadium in Jacksonville, Fla.

TEAM STA	TISTI	rs		GA		ОРР
Scoring						204
Points per game						18.5
Points Off Turnov	ers					37
First Downs						186
Rushing						75
Passing						89
Penalty						22 1370
Rushing Yardag Yards gained rus						1708
Yards lost rushing	q					338
Rushing attempts	5					377
Average per rush						3.6 124 5
Average per gam TDs Rushing	e			130.1		124.5
Passing Yardag	A			3267		2052
Comp-Att-Int						183-319-6
Average per pass						6.4
Average per catc						11.2 186.5
Average per gam TDs Passing						180.5
Total offense						3422
Total plays						696
Average per play				6.3		4.9
Average per gam	е			427.1		311.1
Kick returns: #-						18-322
Kick return avera						17.9 6-18
Punt return avera						3.0
Int returns: #-Ya						12-139
Int return average						11.6
Fumbles-Lost				14-3		15-9
Penalties-Yards						63-492
Average per gam						44.7
Punts-Yards Average per punt						56-2405 42.9
Net punt average						38.3
Kickoffs-Yards.						49-3044
Average per kick				63.5		62.1
Net kick average						39.7
Time of possess						29:15
3rd-down conve						/148 (32%)
4rd-down conve					1	4/25 (56%) 16-117
Sacks by-Yards						-
Misc Yards Touchdowns sc						<u>0</u> 21
Field goals - atte						18-20
On-Side kicks	· ·					0-1
Red-zone scores					(2	24-29) 83%
Red-zone touchd	owns			5-48) 73%		4-29) 48%
PAT-attempts			(42-	42) 100%	(18	8-18) 100%
2-point conversio	n-attemp	ts		(1-3) 33%		(2-3) 67%
Attendance	aamo			465165		335081 4/83770
Games / Avg per Neutral site game	es / Ava n	er game				2/77567
SCORING	1ST	2ND	3RD	4TH	OT	TOTAL
Georgia	55	107	101	102	0	365
Opponents	57	52	58	37	0	204

CONTRACT STATES AND IN CONS

 \mathbf{C}

15T	2ND	3RD	4тн	TOTAL
6:58	7:41	8:02	7:49	30:45
8:02	7:19	6:58	7:11	29:15
		6:58 7:41	6:58 7:41 8:02	6:58 7:41 8:02 7:49

Nate Frazier Trevor Etienne Dillon Bell Carson Beck. Branson Robinson Chauncey Bowens. Anthony Evans III Cash Jones Dwight Phillips Jr Wade Penn Arian Smith Gunner Stockton Team Total Opponents PASSING Carson Beck. Gunner Stockton Total Opponents PASSING Carson Beck Gunner Stockton Total Opponents PASSING Carson Beck Gunner Stockton Total Opponents PASSING Carson Beck Gunner Stockton Total Opponents PASSING		112 95 8 46 25 16 1 9 3 3 3 3 3 3 3 3 3 3 3 7 EFFIC 145.4 152.1 145.7 118.0 NO. 48		10 12 0 117 3 4 0 9 0 0 0 7 16 178 338 IP/AT T/INT 255-392-12 13-16-0 268-408-12 183-319-6 YD5	537 477 106 76 73 58 52 21 19 15 11 2 -16 1431 1370 PCT 65.1 81.3 65.7 57.4	3132 135 3267 2052	7 7 1 1 3 0 0 0 1 1 1 0 0 0 0 2 1 11 1 2 3 0 0 2 3 10	LONG 67 UA 23 TTU 67 UA	6.5 1.9 SS 4.8 SS 15.0 1.0 0.7 -1.5
Dillon Bell	10-10 11-11 6-1 4-0 8-0 11-0 11-0 11-0 11 11 11 11 	8 46 25 16 1 9 3 3 3 3 3 3 3 3 3 3 7 3 77 EFFIC 145.4 152.1 145.7 118.0 NO. 48	106 193 76 62 52 30 199 15 11 15 11 9 0 1609 1708	0 117 3 4 0 9 0 0 0 0 7 16 178 338 IP/AT T/INT 255-392-12 13-16-0 268-408-12 183-319-6	106 76 73 58 52 21 19 15 11 2 -16 1431 1370 PCT 65.1 81.3 65.7 57.4	13.3 1.7 2.9 3.6 52.0 2.3 6.3 5.0 3.7 0.7 -1.2 4.2 3.6 YDS 3132 135 3267 2052	1 1 3 0 0 1 1 1 0 0 0 0 0 0 0 0 0 0 0 0	33 UF 14 TEN 13 TTU 11 UMA 52 MSU 15 CU 12 UMA 6 UMA 7 CU 8 TTU 0 52 MSU 68 UMA 652 MSU 68 UMA 67 UA 23 TTU 67 UA 75 UMA	10.6 6.9 12.2 SS 14.5 6.5 1.9 SS 4.8 SS 15.0 0.7 -1.5 130.1 SS 124.5 284.7 45.0 297.0 SS 186.5
Carson Beck Branson Robinson Chauncey Bowens Anthony Evans III Cash Jones Dwight Phillips Jr. Wade Penn Arian Smith Gunner Stockton Team DASSING Carson Beck Gunner Stockton. Total Opponents. PASSING RECEIVING Dominic Lovett	11-11 6-1 4-0 8-0 1-0 10 10 10 10 10 10 10 11 11 11 11 	46 25 16 3 3 3 3 3 3 3 3 3 3 3 3 3 3 3 3 3 7 3 77 EFFIC 145.4 152.1 145.7 118.0 NO. 48	193 76 62 52 30 19 15 11 19 0 1609 1708	117 3 4 0 9 0 0 7 16 178 338 IP/AT T/INT 255-392-12 13-16-0 268-408-12 183-319-6	76 73 58 52 21 19 15 11 2 -16 1431 1370 PCT 65.1 81.3 65.7 57.4	1.7 2.9 3.6 52.0 2.3 6.3 5.0 3.7 0.7 -1.2 4.2 3.6 3132 135 3267 2052	1 3 0 0 1 1 1 0 0 0 0 0 0 0 0 0 0 0 0 0	14 TEN 13 TTU 11 UMA 52 MSU 15 CU 12 UMA 6 UMA 7 CU 8 TTU 0 52 MSU 68 UMA 63 UMA 67 UA 75 UMA 75 UMA	6.9 12.2 SS 14.5 6.5 1.9 SS 4.8 SS 15.0 0.7 -1.5 130.1 SS 124.5 284.7 45.0 297.0 SS 186.5
Branson Robinson Chauncey Bowens Anthony Evans III Cash Jones Dwight Phillips Jr Wade Penn Arian Smith Gunner Stockton Total Opponents Total Opponents Total Opponents Total Opponents Total Opponents Total Opponents	GP-GS GP-GS GP-GS GP-GS 11-0 11-6 3-0 11-0 11-6 3-0 11-0 11-1 11 11 11 11 11 11-5 11-6	25 16 1 9 3 3 3 3 3 3 3 3 7 EFFIC 145.4 152.1 145.7 118.0 NO. 48	76 62 52 300 19 15 11 1708 1708	3 4 0 9 0 0 7 16 178 338 IP/AT T/INT 255-392-12 13-16-0 268-408-12 183-319-6	73 58 52 21 19 15 11 2 -16 1431 1370 PCT 65.1 81.3 65.7 57.4	2.9 3.6 52.0 2.3 6.3 5.0 3.7 0.7 -1.2 4.2 3.6 3132 135 3267 2052	3 0 0 1 1 0 0 0 0 21 11 11 23 0 23 10	13 TTU 11 UMA 52 MSU 15 CU 12 UMA 6 UMA 7 CU 8 TTU 0 52 MSU 68 UMA 67 UA 23 TTU 67 UA 75 UMA	12.2 SS 14.5 6.5 1.9 SS 4.8 SS 15.0 0.7 -1.5 130.1 SS 124.5 284.7 45.0 297.0 SS 186.5
Chauncey BowensAnthony Evans III Cash Jones	4-0 8-0 11-0 4-0 1-0 1-0 11-6 3-0 11-0 11 11 GP-GS 11-11 GP-GS 11-5 11-6	16 1 9 3 3 3 3 3 3 7 3 77 EFFIC 145.4 152.1 145.7 118.0 NO. 48	62 52 30 19 15 11 9 0 1609 1708	4 9 0 0 7 16 178 338 IP/AT T/INT 255-392-12 13-16-0 268-408-12 183-319-6	58 52 21 19 15 11 2 -16 1431 1370 PCT 65.1 81.3 65.7 57.4	3.6 52.0 2.3 6.3 5.0 3.7 -1.2 4.2 3.6 ¥DS 3132 135 3267 2052	0 0 1 1 0 0 0 0 21 11 11 23 0 23 10	11 UMA 52 MSU 15 CU 12 UMA 6 UMA 7 CU 8 TTU 0 52 MSU 68 UMA 67 UA 23 TTU 67 UA 75 UMA	SS 14.5 6.5 1.9 SS 4.8 SS 15.0 0.7 -1.5 130.1 SS 124.5 284.7 45.0 297.0 SS 186.5
Anthony Evans III Cash Jones Dwight Philips Jr Wade Penn Arian Smith Gunner Stockton Team Total Opponents PASSING Carson Beck Gunner Stockton Total Opponents Peter Stockton Total Opponents		1 9 3 3 3 3 3 3 3 7 3 77 EFFIC 145.4 152.1 145.7 118.0 NO. 48	52 30 19 15 11 9 0 1609 1708	0 9 0 0 7 16 178 338 19/AT T/INT 255-392-12 13-16-0 268-408-12 183-319-6	52 21 19 15 11 2 -16 1431 1370 PCT 65.1 81.3 65.7 57.4	52.0 2.3 6.3 5.0 3.7 0.7 -1.2 4.2 3.6 YDS 3132 135 3267 2052	0 1 1 0 0 0 0 21 11 11 23 0 23 10	52 MSU 15 CU 12 UMA 6 UMA 7 CU 8 TTU 0 52 MSU 68 UMA 68 UMA 67 UA 75 UMA	6.5 1.9 SS 4.8 SS 15.0 0.7 -1.5 130.1 SS 124.5 284.7 45.0 297.0 SS 186.5
Cash Jones. Dwight Phillips Jr. Wade Penn. Arian Smith. Gunner Stockton. Total. Opponents. DASSING Carson Beck. Gunner Stockton. Total. Opponents. RECEIVING Dominic Lovett.		9 3 3 3 3 3 3 3 3 7 7 7 7 7 7 7 7 7 7 7	30 19 15 11 9 0 1609 1708	9 0 0 7 16 178 338 IP/AT T/INT 255-392-12 13-16-0 268-408-12 183-319-6	21 19 15 11 2 -16 1431 1370 PCT 65.1 81.3 65.7 57.4	2.3 6.3 5.0 3.7 0.7 -1.2 4.2 3.6 ¥DS 3132 135 3267 2052	1 1 0 0 0 21 11 23 0 23 10	15 CU 12 UMA 6 UMA 7 CU 8 TTU 0 52 MSU 68 UMA 68 UMA 67 UA 23 TTU 67 UA 75 UMA	1.9 SS 4.8 SS 15.0 0.7 -1.5 130.1 SS 124.5 284.7 45.0 297.0 SS 186.5
Dwight Phillips Jr. Wade Penn. Arian Smith. Gunner Stockton. Team. Total Opponents PASSING Carson Beck. Gunner Stockton Total. Opponents PECEIVING Dominic Lovett.		3 3 3 3 3 3 3 3 7 7 EFFIC 145.4 152.1 145.7 118.0 NO. 48	19 15 11 9 0 1609 1708	0 0 7 16 178 338 IP/AT T/INT 255-392-12 13-16-0 268-408-12 183-319-6	19 15 11 2 -16 1431 1370 PCT 65.1 81.3 65.7 57.4	6.3 5.0 3.7 0.7 -1.2 4.2 3.6 ¥DS 3132 135 3267 2052	1 0 0 21 11 23 0 23 10	12 UMA 6 UMA 7 CU 8 TTU 0 52 MSU 68 UMA 67 UA 23 TTU 67 UA 75 UMA	SS 4.8 SS 15.0 0.7 -1.5 130.1 SS 124.5 AVG/G 284.7 45.0 297.0 SS 186.5
Wade Penn Arian Smith Gunner Stockton Total Opponents PASSING Carson Beck Gunner Stockton Total Opponents PECEIVING Dominic Lovett		3 3 3 3 3 3 3 3 7 3 77 EFFIC 145.4 152.1 145.7 118.0 NO. 48	15 11 9 0 1609 1708	0 7 16 178 338 IP/AT T/INT 255-392-12 13-16-0 268-408-12 183-319-6	15 11 2 -16 1431 1370 PCT 65.1 81.3 65.7 57.4	5.0 3.7 0.7 -1.2 4.2 3.6 YDS 3132 135 3267 2052	0 0 0 21 11 11 23 0 23 10	6 UMA 7 CU 8 TTU 0 52 MSU 68 UMA 68 UMA 67 UA 23 TTU 67 UA 75 UMA	SS 15.0 1.0 0.7 -1.5 130.1 SS 124.5 AVG/G 284.7 45.0 297.0 SS 186.5
Arian Smith	GP-GS GP-GS GP-GS 11-0 11-0 11 11-0 11 11-0 11 GP-GS 11-5 11-6	3 3 3 3 3 3 3 7 3 77 EFFIC 145.4 152.1 145.7 118.0 NO. 48	11 9 0 1609 1708	0 7 16 178 338 IP/AT T/INT 255-392-12 13-16-0 268-408-12 183-319-6	11 2 -16 1431 1370 PCT 65.1 81.3 65.7 57.4	3.7 0.7 -1.2 4.2 3.6 YDS 3132 135 3267 2052	0 0 21 11 TD 23 0 23 10	7 CU 8 TTU 0 52 MSU 68 UMA 68 UMA 67 UA 23 TTU 67 UA 75 UMA	1.0 0.7 -1.5 130.1 SS 124.5 284.7 45.0 297.0 SS 186.5
Gunner Stockton Team Total Opponents PASSING Carson Beck. Gunner Stockton Total Opponents RECEIVING Dominic Lovett	3-0 11-0 GP-GS 11-11 3-0 11 11 GP-GS 11-5 11-6	3 13 337 377 EFFIC 145.4 152.1 145.7 118.0 NO. 48	9 0 1609 1708	7 16 178 338 IP/AT T/INT 255-392-12 13-16-0 268-408-12 183-319-6	2 -16 1431 1370 PCT 65.1 81.3 65.7 57.4	0.7 -1.2 4.2 3.6 YDS 3132 135 3267 2052	0 0 21 11 23 0 23 10	8 TTU 0 52 MSU 68 UMA 68 UMA 67 UA 75 UMA	0.7 -1.5 130.1 SS 124.5 AVG/G 284.7 45.0 297.0 SS 186.5
Team Total Deponents Deponents Total Carson Beck Gunner Stockton Total Opponents RECEIVING Dominic Lovett	GP-GS 	13 337 377 EFFIC 145.4 152.1 145.7 118.0 NO. 48	0 1609 1708	16 178 338 IP/AT T/INT 255-392-12 13-16-0 268-408-12 183-319-6	-16 1431 1370 PCT 65.1 81.3 65.7 57.4	-1.2 4.2 3.6 YDS 3132 135 3267 2052	0 21 11 23 0 23 10	0 52 MSU 68 UMA 68 UMA 67 UA 23 TTU 67 UA 75 UMA	-1.5 130.1 SS 124.5 AVG/G 284.7 45.0 297.0 SS 186.5
Total Opponents PASSING Carson Beck Gunner Stockton Total Opponents RECEIVING Dominic Lovett	GP-GS 11-11 	337 377 EFFIC 145.4 152.1 145.7 118.0 NO. 48	1609 1708	178 338 IP/AT T/INT 255-392-12 13-16-0 268-408-12 183-319-6	1431 1370 PCT 65.1 81.3 65.7 57.4	4.2 3.6 YDS 3132 135 3267 2052	21 11 23 0 23 10	52 MSU 68 UMA 68 UMA 67 UA 23 TTU 67 UA 75 UMA	130.1 SS 124.5 AVG/G 284.7 45.0 297.0 SS 186.5
Opponents PASSING Carson Beck Gunner Stockton Total Opponents RECEIVING Dominic Lovett	GP-GS 11 	377 EFFIC 145.4 152.1 145.7 118.0 NO. 48	1708 CM	338 IP/ATT/INT 255-392-12 13-16-0 268-408-12 183-319-6	1370 PCT 65.1 81.3 65.7 57.4	3.6 YDS 3132 135 3267 2052	11 TD 23 0 23 10	68 UMA 67 UA 23 TTU 67 UA 75 UMA	SS 124.5 AVG/G 284.7 45.0 297.0 SS 186.5
Carson Beck Gunner Stockton Total Opponents RECEIVING Dominic Lovett		145.4 152.1 145.7 118.0 NO. 48		255-392-12 13-16-0 268-408-12 183-319-6	65.1 81.3 65.7 57.4	3132 135 3267 2052	23 0 23 10	67 UA 23 TTU 67 UA 75 UMA	284.7 45.0 297.0 SS 186.5
Carson Beck Gunner Stockton Total Opponents RECEIVING Dominic Lovett		145.4 152.1 145.7 118.0 NO. 48		255-392-12 13-16-0 268-408-12 183-319-6	65.1 81.3 65.7 57.4	3132 135 3267 2052	23 0 23 10	67 UA 23 TTU 67 UA 75 UMA	284.7 45.0 297.0 SS 186.5
Total Opponents RECEIVING Dominic Lovett	GP-GS	145.7 118.0 NO. 48		268-408-12 183-319-6	65.7 57.4	3267 2052	23 10	67 UA 75 UMA	297.0 SS 186.5
Opponents RECEIVING Dominic Lovett	GP-GS 11-5 11-6	118.0 NO. 48)	183-319-6	57.4	2052	10	75 UMA	SS 186.5
RECEIVING Dominic Lovett	GP-GS 11-5 11-6	NO. 48	. ,				-		
Dominic Lovett		48		YDS	AVG	TD	L	ONG	AVG/G
	11-6								
A minute O marithe		40		524	10.9			8 TEN	47.6
Arian Smith		40		695	17.4			5 MSU	63.2
Dillon Bell		35		405	11.6			7 UA	40.5
Trevor Etienne		23		140	6.1			4 MSU	17.5
Lawson Luckie		20		296	14.8			7 TTU	26.9
Cash Jones		18		185	10.3			0 UA	16.8
Oscar Delp		14		192	13.7			3 TEX	17.5
London Humphreys		12 11		223 149	18.6 13.5			0 CU 4 UA	22.3 29.8
Colbie Young Ben Yurosek		10		149	13.5			1 UF	29.0
Anthony Evans III		9		88	9.8			1 UA	11.0
Nate Frazier		7		41	5.9			4 CU	4.1
Branson Robinson		6		33	5.5			4 TTU	5.5
Sacovie White		4		38	9.5			1 TTU	12.7
Cole Speer		3		37	12.3			UMASS	
Nitro Tuggle		3		34	11.3			6 TEN	6.8
Dwight Phillips Jr.		2		24	12.0			5 UMASS	
Jaden Reddell		2		18	9.0	0	1	3 UMASS	6.0
Michael Jackson III		1		10	10.0	0	1	0 TTU	3.3
Total		268		3267	12.2			7 UA	297.0
Opponents		183	i	2052	11.2	10	1	5 UMASS	186.5
TOTAL OFFENSE	GP-GS	PLAYS	R	USH P	ASS	TOTAL	AV	/G/P	AVG/G
Carson Beck		438		76	3132	3208		7.3	291.6
Nate Frazier		112		537	0	537		4.8	53.7
Trevor Etienne		95		477	0	477		5.0	59.6
Gunner Stockton		19		2	135	137		7.2	45.7
Dillon Bell		8		106	0	106		13.3	10.6
Branson Robinson		25		73	0	73		2.9	12.2
Chauncey Bowens		16		58	0	58		3.6	14.5
Anthony Evans III	8-0	1		52	0	52		52.0	6.5
Cash Jones		9	1	21	0	21		2.3	1.9
Dwight Phillips Jr.		3)	19 15	0	19		6.3	4.8
Wade Penn		3 3 3)		0	15		5.0	15.0
Arian Smith Team		3 13		11 -16	0 0	11 -16		3.7 -1.2	1.0 -1.5
Total	-	745		1431	3267	4698		-1.2 6.3	427.1
Opponents		696		1370	2052	4698 3422		6.3 4.9	427.1 311.1

university of georgia* home of the bulldogs* athens, ga 30602

2024 GEORGIA FOOTBALL STATS

PUNT RETURNS	NO.	YDS	AVG	TD	LONG
Anthony Evans III	15	120	8.0	0	46 TTU
Malaki Starks	4	39	9.8	0	18 UMASS
Total	19	159	8.4	0	46 TTU
Opponents	6	18	3.0	0	26 TEN
INTERCEPTIONS	NO.	YDS	AVG	TD	LONG
Dan Jackson	2	13	6.5	0	13 OM
CJ Allen	1	8	8.0	0	8 UF
KJ Bolden	1	0	0.0	0	0 MSU
Daylen Everette	1	0 0	0.0 0.0	0 0	0 MSU 0 TEX
	1	•	0.0		
Daylen Everette	1 1	Õ	0.0	Ō	0 TEX

NO.	YDS	AVG	TD	LONG
6	105	17.5	0	28 UA
3	40	13.3	0	19 UMASS
1	4	4.0	0	4 UF
	149	14.9	0	28 UA
18	322	17.9	0	29 AU
				6 105 17.5 0

FUMBLE RETURN	5 NO.	YDS	AVG	TD	LONG
Chris Cole	2	28	14.0	1	28 UMASS
Jalon Walker	2	0	0.0	0	0 TEX/UF
Damon Wilson II	2	0	0.0	0	0 UK/TEX
Daylen Everette	1	0	0.0	0	0 TEX
Dan Jackson		0	0.0	0	0 TTU
Raylen Wilson	1	0	0.0	0	0 UMASS
Total	7	0	0.0	0	28 UMASS
Opponents	3	Ó	0.0	0	0

ALL PURPOSE	GP	RUSH	REC	RET	тот	AVG/G
Arian Smith	11	11	695	0	706	64.2
Trevor Etienne	8	477	140	0	617	77.1
Nate Frazier	10	537	41	0	578	57.8
Dominic Lovett	11	0	524	0	524	47.6
Dillon Bell		106	405	0	511	51.1
Anthony Evans III	8	52	88	225	365	45.6
Lawson Luckie	11	0	296	0	296	26.9
Cash Jones		21	185	40	246	22.4
London Humphreys		0	223	0	223	22.3
Oscar Delp	11	0	192	0	192	17.5
Colbie Young		0	149	0	149	29.8
Ben Yurosek		0	135	0	135	12.3
Branson Robinson		73	33	0	106	17.7
Carson Beck		76	0	0	76	6.9
Chauncey Bowens		58	0	0	58	14.5
Dwight Phillips Jr		19	24	0	43	10.8
Malaki Starks		0	0	39	39	3.5
Sacovie White		0	38	0	38	12.7
Cole Speer		0	37	0	37	3.4
Nitro Tuggle	5	0	34	0	34	6.8
Jaden Reddell	3	0	18	0	18	6.0
Wade Penn		15	0	0	15	15.0
Dan Jackson		0	0	13	13	1.2
Michael Jackson III		0	10	0	10	3.3
CJ Allen		0	0	8	8	0.7
Chaz Chambliss		0	0	4	4	0.4
Gunner Stockton		2	0	0	2	0.7
Team	11	-16	0	0	-16	-1.5
Total Opponents		1431 1370	3267 2052	329 479	5027 3901	457.0 354.6

PUNTING NO.	YDS	AVG	LONG TB	FC	120	50+	BLK
Brett Thorson	1622	46.3	58 UK/TEX 4	12	19	13	0
Total			58 UK/TEX 4 65 OM 5				

KICKOFFS NO.	YDS	AVG	TB	OB	RETN	NET	YDLN
Peyton Woodring 67	4260	63.6	37	1			
Charlie Ham5	314	62.8	2	0			
Total 72	4574	63.5	39	1	17	41.2	23
Opponents49	3044	62.1	33	1	11	39.7	25

DEFENSE	GP-GS	SOLO	AST	тот	TFL- YDS	SACK- YDS	INT	PBU	QBP
Malaki Starks		35	20	55	4-12		1-0	2	3
CJ Allen		34	21	55	2-4		1-8	1	14
Dan Jackson		40	10	50	1.5-1		2-13	3	
Jalon Walker		28	20	48	7.5-45	5.5-40		1	28
KJ Bolden		34	10	44	1-8	1-8	1-0	1	2
Daylen Everette		35	6	41	2-18	1-15	1-0	1	1
Raylen Wilson		19	19	38	4-41	1.5-29		1	8
Chaz Chambliss		20	13	33	7.5-29	5.5-27			12
Smael Mondon Jr.	7-5	16	13	29	1.5-5	1-5		3	8
Joenel Aguero	9-4	15	7	22	1.5-5				4
Christen Miller		10	12	22	3.5-12	1.5-10			16
Nazir Stackhouse	11-10	7	15	22	1-2				5
Damon Wilson II	11-2	9	9	18	4.5-19	2-14			24
Warren Brinson	9-1	14	3	17	3.5-10	1-7			13
Mykel Williams	9-3	12	4	16	6.5-42	3-33		1	17
Chris Cole	11-0	11	5	16	2-4			1	1
Tyrion Ingram-Dawkins	11-10	11	4	15	8-28	3-18		2	20
Daniel Harris		10	4	14	0.5-1			2	
Gabe Harris Jr		7	5	12	3.5-19	2-16			11
Julian Humphrey		9	1	10				4	
Kyron Jones		4	3	7					
Xzavier McLeod		4	3	7	0.5-1			2	1
JaCorey Thomas		4	2	6	. :			2	1
Jordan Thomas		4	;	4	1-8	1-8		•	2
Jamaal Jarrett		2	1	3	•	•		•	3
Quintavius Johnson		2	1	3			•	•	•
Ellis Robinson IV		1	2	3			•	•	•
Jordan Hall			3	3 2 2			•	•	•
Justyn Rhett		2 2	•	2			•	•	•
Justin Williams		2		2	1-1		•	•	
Terrell Foster			2	2	•		•	•	•
Demello Jones		I		1	•	•	•	•	2
Joseph Jonah-Ajonye Chris Peal		•	1	1	•	•	•	•	2
	-		220	1					
Totals		402	220	622	68-315	29-230	6-21	27	196
	QB	pressure	s compile	ed from c	oaches' film	ו			

CAUSED FUMBLES (10): Everette (2); Harris (2); M. Williams (2) D. Wilson (2); Bolden (1); R. Wilson

(1). **FUMBLE RECOVERIES (9):** Cole (2); J. Walker (2); D. Wilson (2); Everette (1); D. Jackson (1); R.

Witson (1). BLOCKED KICKS (1): D. Jackson (1 FG vs. AU).

				PATS				
SCORING TD	FGS	KICK	RUSH	RCV	PASS	DXP	SAF	PTS
Peyton Woodring	- 17-18	42-42	-	-	-	-	-	93
Trevor Etienne	· -	-	-	-	-	-	-	42
Nate Frazier7		-	-	-	-	-	-	42
Dillon Bell5		-	-	-	-	-	-	30
Dominic Lovett4		-	-	-	-	-	-	24
Arian Smith4	- 1	-	-	-	-	-	-	24
Oscar Delp	3 -	-	-	-	-	-	-	18
Cash Jones	3 -	-	-	-	-	-	-	18
Lawson Luckie	3 -	-	-	1	-	-	-	20
Branson Robinson	3 -	-	-	-	-	-	-	18
Colbie Young2	- 2	-	-	-	-	-	-	12
Carson Beck1		-	-	-	1	-	-	6
Chris Cole1	-	-	-	-	-	-	-	6
London Humphreys 1		-	-	-	-	-	-	6
Dwight Phillips Jr 1	-	-	-	-	-	-	-	6
Total	5 17-18	42-42	0	1	1	0	0	365
Opponents21	18-20	18-18	Ó	2	2	0	1	204

CONSECUTIVE PAT KICKS MADE: Georgia, 112 (Woodring 112); Opponents, 78.

FIELD GOALS FGM-FGA	РСТ	01-19	20-29	30-39	40-49	50-99	LG	BLK
Peyton Woodring 17-18	94.4	0-0	3-3	7-7	4-4	3-4	55 CU	0
Total 17-18	94.4	0-0	3-3	7-7	4-4	3-4	55 CU	0
Opponents18-19	94.7	0-0	6-6	4-4	3-3	5-6	55 UK	1

2024 GEORGIA FOOTBALL STATS GAME-BY-GAME INDIVIDUAL OFFENSIVE STATISTICS

A STATE OF A

G

Mississippi St.

Texas

Florida

Ole Miss

Tennessee

Massachusetts

36 48

23 41

25 40

20 31

25

20 31

40

2 75.0

3 56.1

3 62.5

1 64.5

0 62.5

0 64.5

459

175

309

186

347

297

3

0

2

0

2

4

55

43

34

29

38

49

0 0

1

2 16

5 40

0 0

1 10

2

167.6

77.3

128.9

108.5

151.9

187.6

RUSHING	NO-YC			U	TTU	UK		UA	AU	MSU	TEX	U		OM		TENN	UMASS		5T
Nate Frazier	112-5		11-		6-28/0	3-2/0		DNP	7-38/0		4-10/0	19-8		12-47		19-68/1	21-136/3	}	
Frevor Etienne Dillon Bell	95-4 8-10			NP 27/0	5-78/0	19-79/0		2-55/1 2-9/1	16-88/2 1-18/0		19-87/3 1-5/0	7-31 1-33		6-24/ 1-12/		DNP 1-2/0	DNP DNP		
Carson Beck	46-7			19/0	- 3-18/0	5-18/0			315/0		4-8/0	36		820		3-32/1	5-5/0		
Branson Robinson	25-7			2/0	3-22/1	2-5/1		2-8/0	8-14/0		DNP	DN		DNF		DNP	DNP		
Chauncey Bowens	16-5	58/0		6/0	3-14/0	DNP		DNP	DNP	DNP	DNP	DN		DNF		5-7/0	5-31/0		
Anthony Évans III	1-5			-	-	-			-	1-52/0	-	DN	IP	DNF		-	DNP		
Cash Jones	9-2			5/1	1-4/0	-		21/0	-			-	14	43/		-	1-6/0		
Dwight Phillips Jr. Wade Penn	3-1 3-1			NP NP	DNP	DNP DNP		DNP DNP	DNP DNP	DNP DNP	DNP DNP	1-4 DN		DNF DNF		DNP	2-15/0 3-15/0		
Arian Smith	3-1			7/0				-			DINF -	1-4		1-0/0			5-15/0		
Gunner Stockton	3-2			-	3-2/0	DNP		DNP	DNP	DNP	DNP	DN		DNF		DNP	-		
RECEIVING	NO-YE)C/TD		U	TTU	UK		UA	AU	MSU	TEX	U	-	OM		TENN	UMASS		iT
Dominic Lovett	48-5			33/0	3-33/1	6-89/0	6		4-38/1		4-35/0	7-52		4-41		3-59/0	3-35/1		
Arian Smith	40-5			56/0	4-73/1	2-13/0		132/1	1-4/0	5-134/1	6-32/0	2-59		3-32		3-50/0	3-110/1		
Dillon Bell	35-4			32/0	4-46/1	1-20/0			4-18/1		3-12/0	4-50		3-33		2-12/0	DNP		
Trevor Etienne	23-1			NP	2-14/0	1-11/0			6-36/0		3-23/0			3-10		DNP	DNP		
Lawson Luckie	20-2			37/0	2-43/1	-			1-33/0		2-18/0	1-21	1/0	2-30		1-23/0	4-60/0		
Cash Jones	18-1			4/0	-	-			1-17/0		1-2/0	3-37		3-33		1-4/0	4-27/1		
Oscar Delp	14-1	92/3		-	1-13/0	2-12/0		-	-	2-28/0	2-45/0	2-2		-		4-56/2	1-17/1		
London Humphreys	12-2	23/1	2-6	63/1	-	-		DNP	2-40/0	2-25/0	-	2-23	3/0	-		3-63/0	1-9/0		
Colbie Young	11-1			5/1	1-6/1	2-20/0	3	-57/0	3-51/0		DNP	DN		DNF		DNP	DNP		
Ben Yurosek	10-1			-	-	-		-	-	1-29/0	-	2-39		1-7/		5-51/0	1-9/0		
Anthony Evans III	9-8			-	1-11/0	-		-28/0	-	4-41/0	2-8/0	DN		DNF		-	DNP		
Nate Frazier	7-4			24/0	-	15/0		DNP	-		-	2-7		1-0/		1-4/0	1-11/0		
Branson Robinson	6-3			4/0	2-21/0	-		-	1-3/0	1-5/0	DNP	DN		DNF		DNP	DNP		
Sacovie White	4-3		DI	NP	2-22/0	DNP		DNP	DNP	DNP	DNP	-		DNF	J	DNP	2-16/0		
Cole Speer	3-3			-	2-17/0	-		-	-	-	-	-		-	_	-	1-20/0		
Nitro Tuggle	3-3			NP	1-9/0	DNP		DNP	DNP	-		DN		DNF		2-25/0	-		
Dwight Phillips Jr.	2-2		DI	NP	1-9/0	DNP		DNP	DNP	DNP	DNP	-		DNF		-	1-15/0		
Jaden Reddell Michael Jackson III	2-1 1-1		וח	- NP	1-5/0 1-10/0	DNP DNP		DNP DNP	DNP DNP	DNP DNP	DNP DNP	DN DN		DNF -		DNP -	1-13/0 DNP		
	1-1	0/0	DI		1-10/0	DINF		DINF	DINF	DINF	DINF	DN	IF	-		-	DINF		
PUNT RETURNS				U	TTU	UK		UA	AU	MSU	TEX	U		OM		TENN	UMASS		ίT
Anthony Evans III	15-	120	3-	23	5-62	-		2-1	1-5	1-6	2-21	DN	IP	DNF	D	1-2	DNP		
Malaki Starks	4-3	39		-	-	-		-	-	-	-	3-2	21	-		-	1-18		
KICK RETURNS	NO-	VDS		U	TTU	UK		UA	AU	MSU	TEX	U	F	OM		TENN	UMASS		БТ
Anthony Evans III	6-1			-		-		3-69	2-25	-	1-11	DN		DNF		-	DNP		
Cash Jones		40		-	-	-		-	2-25	-	-	-		1-5		1-16	1-19		
Chaz Chambliss	1-			-	-	-		-	-	-	-	1-	4	-	,	-	-		
INT RETURNS	NO-			U	TTU	UK		UA	AU	MSU	TEX	U		OM		TENN	UMASS		āΤ
Dan Jackson	2-			-	-	-		1-0	-	-	-	-		1-13	3	-	-		
CJ Allen	1-			-	-	-		-	-	-	-	1-		-		-	-		
KJ Bolden	1- 1-			-	-	-		-	-	1-0	1.0	-		-		-	-		
Daylen Everette Malaki Starks	1- 1-			- -0	-	-		-	-	-	1-0	-		-		-	-		
IVIDIARI SLAIKS	1.	-0	I	-0	-	-		-	-	-	-	-		-		-	-		
FUMBLE RETURN	IS NO-	YDS	c	U	TTU	UK		UA	AU	MSU	TEX	U	F	ОМ		TENN	UMASS		āΤ
Chris Cole	2-2	28		-	-	-		-	-	-	-	-		-		1-0	1-28		
Jalon Walker	2-	-0		-	-	-		-	-	-	1-0	1-	0	-		-	-		
Damon Wilson II	2-	-0		-	-	1-0		-	-	-	1-0	-		-		-	-		
Daylen Everette	1-			-	-	-		-	-	-	1-0	-		-		-	-		
Dan Jackson	1-			-	1-0	-		-	-	-	-	-		-		-	-		
Raylen Wilson	1-	-0		-	-	-		-	-	Totals	255	392 -	12	65.1	3132	23	67 ¹⁻⁰ 15	5 110	145.4
PASSING AT	гт смр	шт	DCT	YDS	TRIA	NG SACK	VDC	EFFIC		PASSING		СМР		PCT	YDS		ONG SACK	YDS	EFFIC
Carson Beck			PLI	205	ID LO	AJAC DA	כעז	EFFIC		Gunner Stockt Tennessee Tec		12	0	83.3	90	0	21 1	7	146.3
	23 33	0	69.7	278	2	40 1	4	160.5		Massachusetts		4	0	75.0	45	0	23 0		169.5
	18 25		72.0	242	5	50 0	0	219.3		Totals	13	16	0	81.3	135		23 C		152.1
	15 24		62.5	160	0	33 0	0	118.5		iolais	13	10	U	01.3	100	U	23	(152.1
	27 50		54.0	439	3	67 3	22	135.6											
					-														
	23 29 36 48		79.3	240	2	33 2 55 0	16	171.6											
		<u></u>																	

university of georgia* home of the bulldogs* athens, ga 30602

 (\mathbf{C})

2024 GEORGIA FOOTBALL STATS GAME-BY-GAME INDIVIDUAL DEFENSIVE STATISTICS

TACKLES	S-A	тот	CU	TTU	UK	UA	AU	MSU	TEX	UF	ОМ	TENN	UMASS	GT
Malaki Starks	35-20	55	2-0	0-1	4-4	5-3	3-3	7-0	5-2	1-3	4-2	2-0	2-2	91
CJ Allen	35-20	55	2-0 3-1	3-2	4-4 3-3	5-3 4-2	3-3 2-3	7-0 1-0	5-2 4-2	3-5	4-2 7-1	2-0 2-1	2-2 2-1	
Dan Jackson	40-10		3-0	2-0	2-2	6-4	7-0	5-0	6-0	0-2	3-1	4-0	2-1	
Jalon Walker	28-20	48	3-3	0-3	1-1	1-3	1-2	4-0	7-0	1-4	4-2	6-2	-	
KJ Bolden	34-10		4-0	1-1	3-2	3-2	1-2	2-0	3-0	3-2	5-0	7-1	2-0	
Daylen Everette Raylen Wilson	35-6 19-19	41 38	4-0 2-2	- 2-1	6-2 4-1	5-1 2-1	1-0 4-1	2-1 0-1	7-0 0-4	2-2 1-6	2-0 2-1	3-0 1-1	3-0 1-0	
Chaz Chambliss	20-13	33	0-2	2-1	4-1	1-1	1-1	3-0	0-4	4-2	1-3	4-0	2-0	
Smael Mondon Jr.	16-13	29	1-3	2-1	2-3	1-4	DNP	DNP	DNP	DNP	0-1	7-1	3-0	
Joenel Aguero	15-7	22	DNP	2-0	3-2	2-0	1-0	3-1	3-2	0-1	1-1	DNP	-	
Christen Miller Nazir Stackhouse	10-12 7-15	22 22	1-0 1-1	2-2 1-0	1-2 2-2	1-0 0-1	0-1 0-1	0-1	1-1 0-3	0-1 0-3	0-4 1-4	3-0 2-0	1-0	
Damon Wilson II	9-9	18	-	1-0	0-4	-	1-2	2-0	1-0	1-2	1-4	1-0	1-0	
Warren Brinson	14-3	17	-	DNP	DNP	2-0	-	-	1-1	1-0	2-2	3-0	5-0	
Mykel Williams	12-4	16	2-0	DNP	DNP	-	1-0	-	3-0	0-3	0-1	1-0	5-0	
Chris Cole	11-5	16	-	1-1	-	-	1-0	-	2-0	3-1	1-1	2-0	1-2	
Tyrion Ingram-Dawkins Daniel Harris	11-4 10-4	15 14	0-1 1-1	3-1 2-0	2-1 DNP	- 0-1	2-0 2-0	2-0 1-0	-	0-1 1-2	2-0	- 1-0	2-0	
Gabe Harris Jr.	7-5	12	0-1	2-0	2-0	0-3	2-0	-	0-1	-		-	3-0	
Julian Humphrey	9-1	10	1-0	0-1	1-0	2-0	1-0	1-0	1-0	-	1-0	-	1-0	
Kyron Jones	4-3	7	-	2-1	-	1-0	DNP	DNP	-	0-1	-	-	1-1	
Xzavier McLeod	4-3 4-2	7 6	DNP	DNP 0-1	0-2	- 1-0	1-0	2-0	DNP	- 1-0	0-1	- 1-0	1-0 1-1	
JaCorey Thomas Jordan Thomas	4-2 4-0	о 4	- 1-0	2-0	DNP	DNP	DNP	DNP	DNP	DNP	DNP	DNP	1-1	
Jamaal Jarrett	2-1	3	-	1-0	-	DNP	-	-	DNP	0-1	1-0	-	-	
Quintavius Johnson	2-1	3	-	1-0	DNP	DNP	-	-	-	1-0	-	-	0-1	
Ellis Robinson IV	1-2	3	0-1	0-1	DNP	DNP	DNP		DNP	DNP	DNP	DNP	1-0	
Jordan Hall Justyn Rhett	0-3 2-0	3 2	DNP 1-0	DNP 1-0	DNP DNP	DNP DNP	DNP DNP	DNP DNP	DNP DNP	DNP DNP	- DNP	- DNP	0-3 DNP	
Justin Williams	2-0	2	1-0	1-0	DNP	DNP	DNP -	DNP -	-	DNP -	DNP -	DNP -		
Terrell Foster	0-2	2	0-2	-	-	-	-	-	DNP	-	-	-	-	
Demello Jones	1-0	1	DNP	1-0	DNP	DNP	DNP	-	DNP	DNP	DNP	DNP	-	
Chris Peal	0-1	1	-	0-1	- 0-1	DNP	DNP	DNP	DNP DNP	DNP DNP	DNP	DNP DNP	- DNP	
Joseph Jonah-Ajonye	0-1	I	-	-	U-1	DNP	-	DNP			DNP	DINE		
TFLs	S-A	TOT	CU	TTU	UK	UA	AU	MSU	TEX	UF	OM	TENN	UMASS	GT
Tyrion Ingram-Dawkins Jalon Walker	8-0 7-1	8.0 7.5	- 1.5-13	3.0-3	2.0-8	- 1.0-1	2.0-12	1.0-5	- 3.0-23	-	- 1.0-4	- 1.0-4	-	
Chaz Chambliss			1.0-10	-	-	1.0-1	-	-		-		1.0-4	-	
	6-3	(.5	-	-	-	-	1.0-7	1.0-1	0.5-1	2.5-10	0.5-3	2.0-7	-	
Mykel Williams	6-3 6-1	7.5 6.5	2.0-8	DNP	DNP	-	1.0-7 1.0-1	1.0-1 -	0.5-1 2.0-10	2.5-10 0.5-0	0.5-3	2.0-7	1.0-23	
Mykel Williams Damon Wilson II	6-1 4-1	6.5 4.5	-		DNP 0.5-0		1.0-1			0.5-0 1.0-3	-	- 1.0-3	1.0-23	
Mykel Williams Damon Wilson II Raylen Wilson	6-1 4-1 3-2	6.5 4.5 4.0	- 0.5-1	DNP - -	DNP 0.5-0 1.0-28	-	1.0-1 - 1.0-4	1.0-2	2.0-10 1.0-11 -	0.5-0 1.0-3 0.5-1	- 1.0-7	1.0-3	-	
Mykel Williams Damon Wilson II Raylen Wilson Malaki Starks	6-1 4-1 3-2 4-0	6.5 4.5 4.0 4.0	-	DNP	DNP 0.5-0 1.0-28	- - 2.0-10	1.0-1	-	2.0-10	0.5-0 1.0-3	-	- 1.0-3		
Mykel Williams Damon Wilson II Raylen Wilson	6-1 4-1 3-2	6.5 4.5 4.0	- 0.5-1 -	DNP - -	DNP 0.5-0 1.0-28	-	1.0-1 - 1.0-4 -	1.0-2	2.0-10 1.0-11 - 1.0-1	0.5-0 1.0-3 0.5-1	- 1.0-7 1.0-1	1.0-3 - -	-	
Mykel Williams Damon Wilson II Raylen Wilson Malaki Starks Gabe Harris Jr. Christen Miller Warren Brinson	6-1 4-1 3-2 4-0 3-1 3-1 3-1	6.5 4.5 4.0 3.5 3.5 3.5	0.5-1 - -	DNP - - - -	DNP 0.5-0 1.0-28 - 1.0-8	- - 2.0-10 0.5-1	1.0-1 - 1.0-4 -	1.0-2 - - -	2.0-10 1.0-11 - 1.0-1 - 0.5-0	0.5-0 1.0-3 0.5-1 - - - -	- 1.0-7 1.0-1 -	1.0-3 - -		
Mykel Williams Damon Wilson II Raylen Wilson Malaki Starks Gabe Harris Jr. Christen Miller Warren Brinson Daylen Everette	6-1 4-1 3-2 4-0 3-1 3-1 3-1 2-0	6.5 4.5 4.0 3.5 3.5 3.5 2.0	0.5-1 - 1.0-1 -	DNP - - 1.0-7 DNP -	DNP 0.5-0 1.0-28 - - - - - - - - - - - - - -	- 2.0-10 0.5-1 1.0-1 1.0-1	1.0-1 - 1.0-4 -	- - - - - - - -	2.0-10 1.0-11 - 1.0-1 - 0.5-0 1.0-15	0.5-0 1.0-3 0.5-1 - - - 1.0-3	1.0-7 1.0-1 0.5-3	1.0-3 - - 1.0-2	- - 2.0-10	
Mykel Williams Damon Wilson II Raylen Wilson Malaki Starks Gabe Harris Jr. Christen Miller Warren Brinson Daylen Everette CJ Allen	6-1 4-1 3-2 4-0 3-1 3-1 2-0 2-0	6.5 4.5 4.0 3.5 3.5 2.0 2.0	0.5-1 - 1.0-1 - -	DNP - - 1.0-7 DNP - 1.0-3	DNP 0.5-0 1.0-28 - 1.0-8 - - - - - -	- 2.0-10 0.5-1 1.0-1 1.0-1 -	1.0-1 - 1.0-4 -	1.0-2 - - - - - -	2.0-10 1.0-11 - 1.0-1 - 0.5-0 1.0-15	0.5-0 1.0-3 0.5-1 - - - 1.0-3	- 1.0-7 1.0-1 - 0.5-3 - - 1.0-1	1.0-3 - - 1.0-2 -	- - 2.0-10	
Mykel Williams Damon Wilson II Raylen Wilson Malaki Starks Gabe Harris Jr. Christen Miller Warren Brinson Daylen Everette CJ Allen Chris Cole	6-1 4-1 3-2 4-0 3-1 3-1 3-1 2-0 2-0 2-0	6.5 4.0 4.0 3.5 3.5 2.0 2.0 2.0	0.5-1	DNP - - 1.0-7 DNP - 1.0-3 1.0-2	DNP 0.5-0 1.0-28 - - - - - - - - - - - - - -	- 2.0-10 0.5-1 1.0-1 1.0-1	1.0-1 - 1.0-4 -	- - - - - - - -	2.0-10 1.0-11 - - - 0.5-0 1.0-15 - -	0.5-0 1.0-3 0.5-1 - - - 1.0-3	1.0-7 1.0-1 0.5-3	1.0-3 - - 1.0-2 -	- - 2.0-10	
Mykel Williams Damon Wilson II Raylen Wilson Malaki Starks Gabe Harris Jr. Christen Miller Warren Brinson Daylen Everette CJ Allen Chris Cole Joenel Aguero Smael Mondon Jr.	6-1 4-1 3-2 4-0 3-1 3-1 3-1 2-0 2-0 2-0 1-1 1-1	6.5 4.0 4.0 3.5 3.5 2.0 2.0 2.0 1.5	0.5-1 - 1.0-1 - -	DNP - - 1.0-7 DNP - 1.0-3 1.0-2 1.0-4 -	DNP 0.5-0 1.0-28 - - DNP - - - -	2.0-10 0.5-1 1.0-1 1.0-1 - - 0.5-0	1.0-1 - 1.0-4 -	1.0-2 - - - - - -	2.0-10 1.0-11 - 1.0-1 - 0.5-0 1.0-15	0.5-0 1.0-3 0.5-1 - - - 1.0-3	- 1.0-7 1.0-1 - 0.5-3 - - 1.0-1	1.0-3 - - 1.0-2 -	- - 2.0-10	
Mykel Williams Damon Wilson II Raylen Wilson Malaki Starks Gabe Harris Jr. Christen Miller Warren Brinson Daylen Everette CJ Allen Chris Cole Joenel Aguero Smael Mondon Jr. Dan Jackson	6-1 4-1 3-2 4-0 3-1 3-1 3-1 2-0 2-0 2-0 1-1 1-1	6.5 4.5 4.0 3.5 3.5 2.0 2.0 2.0 1.5 1.5	0.5-1 - 1.0-1 - - DNP -	DNP - - - 1.0-7 DNP - 1.0-3 1.0-2 1.0-4 - 1.0-1	DNP 0.5-0 1.0-28 - - 1.0-8 - - - - - - - -	2.0-10 0.5-1 1.0-1 1.0-1 - - -	1.0-1 - - - - - - - - - - -	- - - - - - - - - - - - -	2.0-10 1.0-11 - 1.0-1 - 0.5-0 1.0-15 - - 0.5-1	0.5-0 1.0-3 0.5-1 - - 1.0-3 - - - - - - - - - - - - - - - - - -	- 1.0-7 1.0-1 - 0.5-3 - 1.0-1 1.0-2 -	1.0-3 - - 1.0-2 - DNP 1.0-5	- - 2.0-10	
Mykel Williams Damon Wilson II Raylen Wilson Malaki Starks Gabe Harris Jr. Christen Miller Warren Brinson Daylen Everette CJ Allen Chris Cole Joenel Aguero Smael Mondon Jr. Dan Jackson KJ Bolden	6-1 4-1 3-2 4-0 3-1 3-1 2-0 2-0 2-0 1-1 1-1 1-1	6.5 4.0 4.0 3.5 3.5 2.0 2.0 2.0 1.5 1.5 1.5	0.5-1 1.0-1 - - - DNP - -	DNP - - - - - - - - - - - - - - - - - - -	DNP 0.5-0 1.0-28 - - DNP - - - - - - - - - - - - - - - - - -	- 2.0-10 0.5-1 1.0-1 1.0-1 - - 0.5-0 0.5-0 -	1.0-1 1.0-4 - - - - - - - - - - - - - - - - - -	1.0-2 - - - - - - - - - - - - - - - - - -	2.0-10 1.0-11 - 0.5-0 1.0-15 - 0.5-1 DNP	0.5-0 1.0-3 0.5-1 - - 1.0-3 - - - DNP	- 1.0-7 1.0-1 - - - 1.0-1 1.0-2 - - -	1.0-3 - - 1.0-2 - - DNP 1.0-5 -	- - 2.0-10	
Mykel Williams Damon Wilson II Raylen Wilson Malaki Starks Gabe Harris Jr. Christen Miller Warren Brinson Daylen Everette CJ Allen Chris Cole Joenel Aguero Smael Mondon Jr. Dan Jackson KJ Bolden Jordan Thomas	6-1 4-1 3-2 4-0 3-1 3-1 2-0 2-0 2-0 1-1 1-1 1-1 1-0 1-0	6.5 4.0 4.0 3.5 3.5 2.0 2.0 1.5 1.5 1.5 1.0 1.0	0.5-1 - 1.0-1 - - DNP -	DNP - - - 1.0-7 DNP - 1.0-3 1.0-2 1.0-4 - 1.0-1	DNP 0.5-0 1.0-28 - - - - - - - - - - - - -	2.0-10 0.5-1 1.0-1 1.0-1 - - 0.5-0	1.0-1 1.0-4 - - - - - DNP	1.0-2 - - - - - - - - - - - - DNP	2.0-10 1.0-11 - - 0.5-0 1.0-15 - - 0.5-1 DNP - - DNP	0.5-0 1.0-3 0.5-1 - - 1.0-3 - - DNP - DNP	- 1.0-7 1.0-1 0.5-3 - 1.0-1 1.0-2 -	1.0-3 - - 1.0-2 - DNP 1.0-5	- - 2.0-10	
Mykel Williams Damon Wilson II Raylen Wilson Malaki Starks Gabe Harris Jr. Christen Miller Warren Brinson Daylen Everette CJ Allen Chris Cole Joenel Aguero Smael Mondon Jr. Dan Jackson KJ Bolden	6-1 4-1 3-2 4-0 3-1 3-1 2-0 2-0 2-0 1-1 1-1 1-1	6.5 4.0 4.0 3.5 3.5 2.0 2.0 2.0 1.5 1.5 1.5	0.5-1 - - - - - - - - - - - - - - - - - -	DNP - - - - - - - - - - - - - - - - - - -	DNP 0.5-0 1.0-28 - - DNP - - - - - - - - - - - - - - - - - -	- 2.0-10 0.5-1 1.0-1 1.0-1 - - 0.5-0 0.5-0 -	1.0-1 1.0-4 - - - - - - - - - - - - - - - - - -	1.0-2 - - - - - - - - - - - DNP - DNP	2.0-10 1.0-11 - 0.5-0 1.0-15 - 0.5-1 DNP	0.5-0 1.0-3 0.5-1 - - 1.0-3 - - - DNP	- 1.0-7 1.0-1 - - 1.0-1 1.0-2 - - - DNP	1.0-3 - - 1.0-2 - - DNP 1.0-5 -	- - 2.0-10	
Mykel Williams Damon Wilson II Raylen Wilson Malaki Starks Gabe Harris Jr. Christen Miller Warren Brinson Daylen Everette CJ Allen Chris Cole Joenel Aguero Smael Mondon Jr. Dan Jackson KJ Bolden Jordan Thomas Nazir Stackhouse Daniel Harris Xzavier McLeod	6-1 4-1 3-2 4-0 3-1 3-1 2-0 2-0 2-0 2-0 1-1 1-1 1-1 1-0 1-0 0-2 0-1 0-1	$\begin{array}{c} 6.5\\ 4.5\\ 4.0\\ 3.5\\ 3.5\\ 2.0\\ 2.0\\ 1.5\\ 1.5\\ 1.0\\ 1.0\\ 0.5\\ 0.5\\ \end{array}$	0.5-1 - - - - - - - - - - - - - - - - - -	DNP - - - - - - - - - - - - - - - - - - -	DNP 0.5-0 1.0-28 - - DNP - - - - - - - - - - - - - DNP 0.5-1	- 2.0-10 0.5-1 1.0-1 1.0-1 - - 0.5-0 0.5-0 DNP - 0.5-1 -	1.0-1 1.0-4 - - - - DNP - - DNP	1.0-2 - - - - - - DNP - - DNP - -	2.0-10 1.0-11 - - 0.5-0 1.0-15 - - 0.5-1 DNP - - DNP	0.5-0 1.0-3 0.5-1 - - 1.0-3 - - DNP - DNP	- 1.0-7 1.0-1 - - 1.0-1 1.0-2 - - - - - - - - - - - - - - - - - -	1.0-3 - - - - - - - - - - - - - - - - - -	- - 2.0-10	
Mykel Williams Damon Wilson II Raylen Wilson Malaki Starks Gabe Harris Jr. Christen Miller Warren Brinson Daylen Everette CJ Allen Chris Cole Joenel Aguero Smael Mondon Jr. Dan Jackson KJ Bolden Jordan Thomas Nazir Stackhouse Daniel Harris	6-1 4-1 3-2 4-0 3-1 3-1 2-0 2-0 2-0 1-1 1-1 1-1 1-0 1-0 0-2 0-1	$\begin{array}{c} 6.5\\ 4.5\\ 4.0\\ 3.5\\ 3.5\\ 2.0\\ 2.0\\ 1.5\\ 1.5\\ 1.0\\ 1.0\\ 0.5\\ \end{array}$	0.5-1 1.0-1 - - - - - - - - - - - - - - - -	DNP - - - - - - - - - - - - - - - - - - -	DNP 0.5-0 1.0-28 - - - - - - - - - - - - - - - - - -	- 2.0-10 0.5-1 1.0-1 1.0-1 - - 0.5-0 0.5-0 0.5-0 - -	1.0-1 1.0-4 - - - - DNP - - DNP	1.0-2 - - - - - - DNP - - DNP - -	2.0-10 1.0-11 - 0.5-0 1.0-15 - 0.5-1 DNP 0.5-1 -	0.5-0 1.0-3 0.5-1 - - 1.0-3 - - DNP - DNP	- 1.0-7 1.0-1 - - 1.0-1 1.0-2 - - - - - - - - - - - - - - - - - -	1.0-3 - - - - - - - - - - - - - - - - - -	- - 2.0-10	
Mykel Williams Damon Wilson II Raylen Wilson Malaki Starks Gabe Harris Jr. Christen Miller Warren Brinson Daylen Everette CJ Allen Chris Cole Joenel Aguero Smael Mondon Jr. Dan Jackson KJ Bolden Jordan Thomas Nazir Stackhouse Daniel Harris Xzavier McLeod	6-1 4-1 3-2 4-0 3-1 3-1 2-0 2-0 2-0 2-0 1-1 1-1 1-1 1-0 1-0 0-2 0-1 0-1	$\begin{array}{c} 6.5\\ 4.5\\ 4.0\\ 3.5\\ 3.5\\ 2.0\\ 2.0\\ 1.5\\ 1.5\\ 1.0\\ 1.0\\ 0.5\\ 0.5\\ \end{array}$	0.5-1 - - - - - - - - - - - - - - - - - -	DNP - - - - - - - - - - - - - - - - - - -	DNP 0.5-0 1.0-28 - - DNP - - - - - - - - - - - - - DNP 0.5-1	- 2.0-10 0.5-1 1.0-1 1.0-1 - - 0.5-0 0.5-0 DNP - 0.5-1 -	1.0-1 1.0-4 - - - - - - - - - - - - - - - - - -	1.0-2 - - - - - - - - - - - - - - - - - -	2.0-10 1.0-11 - 0.5-0 1.0-15 - 0.5-1 DNP 0.5-1 -	0.5-0 1.0-3 - - - - - - - - - - - - - - - - - -	- 1.0-7 1.0-1 - - 1.0-1 1.0-2 - - - - - - - - - - - - - - - - - -	1.0-3 - - - - - - - - - - - - - - - - - -	- - 2.0-10	GT
Mykel Williams Damon Wilson II Raylen Wilson Malaki Starks Gabe Harris Jr. Christen Miller Warren Brinson Daylen Everette CJ Allen Chris Cole Joenel Aguero Smael Mondon Jr. Dan Jackson KJ Bolden Jordan Thomas Nazir Stackhouse Daniel Harris Xzavier McLeod Justin Williams SACKS Jalon Walker	6-1 4-1 3-2 4-0 3-1 3-1 3-1 2-0 2-0 2-0 2-0 1-1 1-1 1-1 1-1 1-0 0-2 0-1 0-1 1-0 5-A 5-1	6.5 4.6 4.0 3.5 3.5 3.5 2.0 2.0 2.0 2.0 1.5 1.5 1.5 1.0 1.0 0.5 0.5 1.0 5.5	0.5-1 1.0-1 - DNP - - DNP 1.0-1 CU 1.5-13	DNP - - - 1.0-7 DNP - 1.0-3 1.0-2 1.0-4 - 1.0-1 1.0-8 - - DNP -	DNP 0.5-0 1.0-28 - - - - - - - - - - - - - - - - - -	- 2.0-10 0.5-1 1.0-1 1.0-1 - - - - 0.5-0 0.5-0 0.5-0 0.5-0 0.5-0 - DNP - 0.5-1 - DNP	1.0-1 1.0-4 - - - - - DNP - - - - - - - - - - - - -	1.0-2 - - - - - - - - - - - - - - - - - -	2.0-10 1.0-11 - 0.5-0 1.0-15 - 0.5-1 DNP 0.5-1 - DNP - TEX 3-23	0.5-0 1.0-3 - - 1.0-3 - DNP 0.5-1 - - - UF - - - - - - - - - - - - -	- 1.0-7 1.0-1 - 0.5-3 - 1.0-1 1.0-2 - - - - - - - - - - - - - - - - - -	- - - - - - - - - - - - - - - - - - -	2.0-10 1.0-7 - - - - - - - - - - - - - -	GT
Mykel Williams Damon Wilson II Raylen Wilson Malaki Starks Gabe Harris Jr. Christen Miller Warren Brinson Daylen Everette CJ Allen Chris Cole Joenel Aguero Smael Mondon Jr. Dan Jackson KJ Bolden Jordan Thomas Nazir Stackhouse Daniel Harris Xzavier McLeod Justin Williams SACKS Jalon Walker Chaz Chambliss	6-1 4-1 3-2 4-0 3-1 3-1 2-0 2-0 2-0 2-0 2-0 1-1 1-1 1-1 1-0 0-2 0-1 1-0 0-2 0-1 1-0 5-1 5-1	6.5 4.5 4.0 3.5 3.5 3.5 2.0 2.0 2.0 1.5 1.5 1.5 1.0 1.0 0.5 1.0 5.5 5.5	0.5-1 1.0-1 - DNP - - DNP 1.0-1 CU	DNP - - - - - - - - - - - - - - - - - - -	DNP 0.5-0 1.0-28 - - DNP - - - - - - - - - - - - - - - - - - -	- 2.0-10 0.5-1 1.0-1 1.0-1 - - 0.5-0 0.5-0 0.5-0 0.5-0 - - 0.5-1 - DNP - 0.5-1 - DNP	1.0-1 1.0-4 - - - - DNP - - - - - - - - - - - - -	1.0-2 - - - - - - - - - - - - - - - - - -	2.0-10 1.0-11 0.5-0 1.0-15 0.5-1 DNP 0.5-1 DNP 0.5-1 DNP 0.5-1	0.5-0 1.0-3 - - 1.0-3 - DNP 0.5-1 - - - - - - - - - - - - -	- 1.0-7 1.0-1 0.5-3 - 1.0-1 1.0-2 - - - - - - - - - - - - -	- 1.0-3 - - - - - - - - - - - - - - - - - -	2.0-10 1.0-7 - - - - - - - - - - - - - - - - - -	GT
Mykel Williams Damon Wilson II Raylen Wilson Malaki Starks Gabe Harris Jr. Christen Miller Warren Brinson Daylen Everette CJ Allen Chris Cole Joenel Aguero Smael Mondon Jr. Dan Jackson KJ Bolden Jordan Thomas Nazir Stackhouse Daniel Harris Xzavier McLeod Justin Williams SACKS Jalon Walker Chaz Chambliss Mykel Williams	6-1 4-1 3-2 4-0 3-1 3-1 3-1 2-0 2-0 2-0 2-0 2-0 2-0 2-0 1-1 1-1 1-1 1-1 1-0 0-2 0-1 1-0 5-1 5-1 3-0	6.5 4.5 4.0 3.5 3.5 3.5 2.0 2.0 2.0 2.0 2.0 2.0 2.0 2.0 2.0 2.0	0.5-1 1.0-1 - DNP - - - DNP 1.0-1 CU - - - - - - - - - - - - -	DNP - - - 1.0-7 DNP - - 1.0-3 1.0-2 1.0-4 - - 1.0-4 - - 1.0-8 1.0-8 1.0-8 1.0-8 - - DNP - - - - - - - - - - - - - - - - - - -	DNP 0.5-0 1.0-28 - - - - - - - - - - - - - - - - - -	- 2.0-10 0.5-1 1.0-1 1.0-1 - - 0.5-0 0.5-0 0.5-0 DNP - 0.5-1 DNP - UA	1.0-1 - - - - - - - - - - - - - - - - - -	1.0-2 - - - - - - - - - - - - - - - - - -	2.0-10 1.0-11 0.5-0 1.0-15 0.5-1 DNP 0.5-1 DNP 0.5-1 DNP	0.5-0 1.0-3 0.5-1 - - - - - - DNP 0.5-1 - - DNP 0.5-1 - - - - - - - - - - - - -	- 1.0-7 1.0-1 0.5-3 - 1.0-1 1.0-2 - - - DNP - - - - - - - - - - - - - - - - - - -	- 1.0-3 - - 1.0-2 - - - DNP 1.0-5 - - DNP - - - - - - - - - - - - - - - - - - -	2.0-10 1.0-7 - - - - - - - - - - - - - - - - - -	GT
Mykel Williams Damon Wilson II Raylen Wilson Malaki Starks Gabe Harris Jr. Christen Miller Warren Brinson Daylen Everette CJ Allen Chris Cole Joenel Aguero Smael Mondon Jr. Dan Jackson KJ Bolden Jordan Thomas Nazir Stackhouse Daniel Harris Xzavier McLeod Justin Williams SACKS Jalon Walker Chaz Chambliss Mykel Williams Tyrion Ingram-Dawkins	6-1 4-1 3-2 4-0 3-1 3-1 2-0 2-0 2-0 2-0 2-0 2-0 1-1 1-1 1-1 1-0 0-2 0-1 0-1 0-1 0-1 5-1 5-1 3-0 3-0 3-0	6.5 4.0 3.5 3.5 3.5 2.0 2.0 2.0 2.0 2.0 2.0 2.0 2.0 2.0 1.5 1.5 1.5 1.0 1.0 0.5 0.5 5.5 5.5 3 3 3	0.5-1 1.0-1 - - DNP - - - - - - - - - - - - -	DNP - - - 1.0-7 DNP - 1.0-3 1.0-2 1.0-4 - - 1.0-4 - - - - DNP - - - DNP - - - - - - - - - - - - - - - - - - -	DNP 0.5-0 1.0-28 - DNP - - - - - - - - - - - - - - - - - - -	- 2.0-10 0.5-1 1.0-1 1.0-1 - - 0.5-0 0.5-0 0.5-0 DNP - 0.5-1 DNP - UA - - - - - - - - - - - - - - - - -	1.0-1 - 1.0-4 - - - - - - DNP - - - - - - - - - - - - -	1.0-2 - - - - - - - - - - - - - - - - - -	2.0-10 1.0-11 0.5-0 1.0-15 0.5-1 DNP 0.5-1 DNP 0.5-1 DNP	0.5-0 1.0-3 - - 1.0-3 - DNP 0.5-1 - - - - - - - - - - - - -	- 1.0-7 1.0-1 0.5-3 - 1.0-1 1.0-2 - - - DNP - - - - - - - - - - - - -	- 1.0-3 - - - - - - - - - - - - - - - - - -	2.0-10 1.0-7 - - - - - - - - - - - - - - - - - -	GT
Mykel Williams Damon Wilson II Raylen Wilson Malaki Starks Gabe Harris Jr. Christen Miller Warren Brinson Daylen Everette CJ Allen Chris Cole Joenel Aguero Smael Mondon Jr. Dan Jackson KJ Bolden Jordan Thomas Nazir Stackhouse Daniel Harris Xzavier McLeod Justin Williams SACKS Jalon Walker Chaz Chambliss Mykel Williams Tyrion Ingram-Dawkins Gabe Harris Jr.	6-1 4-1 3-2 4-0 3-1 3-1 3-1 2-0 2-0 2-0 2-0 2-0 1-1 1-1 1-1 1-0 0-2 0-1 0-1 0-2 0-1 0-1 5-1 5-1 3-0 3-0 2-0	6.5 4.0 3.5 3.5 3.5 3.5 2.0 2.0 2.0 2.0 2.0 2.0 2.0 2.0 1.5 1.5 1.0 1.0 0.5 0.5 1.0 5.5 5.5 3.3 2 2.0 2.0 2.0 2.0 2.0 2.0 2.0 2.0 2.0 2	0.5-1 1.0-1 - DNP - - - DNP 1.0-1 CU - - - - - - - - - - - - -	DNP - - - 1.0-7 DNP - - 1.0-3 1.0-2 1.0-4 - - 1.0-4 - - 1.0-8 1.0-8 1.0-8 1.0-8 - - DNP - - - - - - - - - - - - - - - - - - -	DNP 0.5-0 1.0-28 - - - - - - - - - - - - - - - - - -	- 2.0-10 0.5-1 1.0-1 1.0-1 - - 0.5-0 0.5-0 0.5-0 DNP - 0.5-1 DNP - UA	1.0-1 - - - - - - - - - - - - - - - - - -	1.0-2 - - - - - - - - - - - - - - - - - -	2.0-10 1.0-11 - 0.5-0 1.0-15 - 0.5-1 DNP - DNP - DNP - TEX 3-23 - 2-10 - -	0.5-0 1.0-3 0.5-1 - - - - - - DNP 0.5-1 - - DNP 0.5-1 - - - - - - - - - - - - -	- 1.0-7 1.0-1 0.5-3 - 1.0-1 1.0-2 - - - - DNP - - - - - - - - - - - - -	1.0-3 - - 1.0-2 - - - - - - - - - - - - - - - - - -	- 2.0-10 1.0-7 - - - - - - - - - - - - - - - - - -	GT
Mykel Williams Damon Wilson II Raylen Wilson II Raylen Wilson Malaki Starks Gabe Harris Jr. Christen Miller Warren Brinson Daylen Everette CJ Allen Chris Cole Joenel Aguero Smael Mondon Jr. Dan Jackson KJ Bolden Jordan Thomas Nazir Stackhouse Daniel Harris Xzavier McLeod Justin Williams SACKS Jalon Walker Chaz Chambliss Mykel Williams Tyrion Ingram-Dawkins Gabe Harris Jr. Damon Wilson II	6-1 4-1 3-2 4-0 3-1 3-1 2-0 2-0 2-0 2-0 2-0 1-1 1-1 1-1 1-0 0-2 0-1 1-0 5-1 3-0 3-0 2-0 2-0 2-0	6.5 4.0 3.5 3.5 2.0 2.0 2.0 2.0 1.5 1.5 1.5 1.0 1.0 0.5 1.0 5.5 5.5 3 3 2 2 2 2 2	0.5-1 1.0-1 - DNP - - - - - - - - - - - - -	DNP - - - 1.0-7 DNP - 1.0-3 1.0-2 1.0-4 - - 1.0-4 - - - - DNP - - - DNP - - - - - - - - - - - - - - - - - - -	DNP 0.5-0 1.0-28 - - - - - - - - - - - - - - - - - -	- 2.0-10 0.5-1 1.0-1 1.0-1 1.0-1 - - - - 0.5-0 0.5-0 0.5-0 0.5-0 - - - - - DNP - 0.5-1 - - - - - - - - - - - - - - - - - -	1.0-1 1.0-4 - - - - - - - - - - - - -	1.0-2 - - - - - - - - - - - - - - - - - -	2.0-10 1.0-11 0.5-0 1.0-15 0.5-1 DNP 0.5-1 DNP 0.5-1 DNP	0.5-0 1.0-3 0.5-1 - - - - - - - - - - - - -	- 1.0-7 1.0-1 0.5-3 - 1.0-1 1.0-2 - - - DNP - - - - - - - - - - - - -	- 1.0-3 - - - - - - - - - - - - - - - - - -	2.0-10 1.0-7 - - - - - - - - - - - - - - - - - -	GT
Mykel Williams Damon Wilson II Raylen Wilson Malaki Starks Gabe Harris Jr. Christen Miller Warren Brinson Daylen Everette CJ Allen Chris Cole Joenel Aguero Smael Mondon Jr. Dan Jackson KJ Bolden Jordan Thomas Nazir Stackhouse Daniel Harris Xzavier McLeod Justin Williams SACKS Jalon Walker Chaz Chambliss Mykel Williams Tyrion Ingram-Dawkins Gabe Harris Jr.	6-1 4-1 3-2 4-0 3-1 3-1 3-1 2-0 2-0 2-0 2-0 2-0 1-1 1-1 1-1 1-0 0-2 0-1 0-1 0-2 0-1 0-1 5-1 5-1 3-0 3-0 2-0	6.5 4.0 3.5 3.5 3.5 3.5 2.0 2.0 2.0 2.0 2.0 2.0 2.0 2.0 1.5 1.5 1.0 1.0 0.5 0.5 1.0 5.5 5.5 3.3 2 2.0 2.0 2.0 2.0 2.0 2.0 2.0 2.0 2.0 2	0.5-1 1.0-1 - - DNP - - - - - - - - - - - - -	DNP - - - - - - - - - - - - - - - - - - -	DNP 0.5-0 1.0-28 - - - - - - - - - - - - - - - - - -	- 2.0-10 0.5-1 1.0-1 1.0-1 - - - - 0.5-0 0.5-0 0.5-0 0.5-0 0.5-0 - - - - - - - - - - - - - - - - - -	1.0-1 1.0-4 - - - - - - - - - - - - -	1.0-2 - - - - - - - - - - - - - - - - - -	2.0-10 1.0-11 0.5-0 1.0-15 0.5-1 DNP 0.5-1 DNP 0.5-1 DNP TEX 3-23 2-10 1-11	0.5-0 1.0-3 0.5-1 - - - - - - - - - - - - -	- 1.0-7 1.0-1 0.5-3 - 1.0-1 1.0-2 - - - - - - - - - - - - - - - - - -	1.0-3 - 1.0-2 - - - - - - - - - - - - -	2.0-10 1.0-7 - - - - - - - - - - - - - - - - - -	GT
Mykel Williams Damon Wilson II Raylen Wilson Malaki Starks Gabe Harris Jr. Christen Miller Warren Brinson Daylen Everette CJ Allen Chris Cole Joenel Aguero Smael Mondon Jr. Dan Jackson KJ Bolden Jordan Thomas Nazir Stackhouse Daniel Harris Xzavier McLeod Justin Williams SACKS Jalon Walker Chaz Chambliss Mykel Williams Tyrion Ingram-Dawkins Gabe Harris Jr. Damon Wilson II Raylen Wilson Christen Miller Daylen Everette	6-1 4-1 3-2 4-0 3-1 3-1 3-1 2-0 2-0 2-0 2-0 2-0 2-0 1-1 1-1 1-0 0-2 0-1 0-1 0-1 0-1 0-1 5-1 5-1 5-1 5-1 3-0 2-0 2-0 2-0 0 1-1 1-1 3-0 1-0 1-0 1-0 1-0 1-0 1-0 1-0 1-0 1-0 1	6.5 4.0 3.5 3.5 3.5 3.5 2.0 2.0 2.0 2.0 2.0 2.0 2.0 1.5 1.5 1.5 1.0 1.0 0.5 5.5 5.5 3 3 2 2 5.5 5.5 3 3 2 2 5.5 1.5 1.5 1.5 1.5 1.5 1.5 1.5 1.5 1.5	0.5-1 1.0-1 - DNP - - - - - - - - - - - - -	DNP - - - - - - - - - - - - - - - - - - -	DNP 0.5-0 1.0-28 - - DNP - - - - - - - - - - - - - - - - - - -	- 2.0-10 0.5-1 1.0-1 1.0-1 - - - 0.5-0 0.5-0 0.5-0 0.5-0 - - - - - - - - - - - - - - - - - -	1.0-1 - - - - - - - - - - - - - - - - - -	1.0-2 - - - - - - - - - - - - - - - - - -	2.0-10 1.0-11 0.5-0 1.0-15 0.5-1 DNP 0.5-1 DNP 0.5-1 DNP TEX 3-23 2-10 1-11	0.5-0 1.0-3 0.5-1 - - - - - - DNP 0.5-1 - - DNP 0.5-1 - - - - - - - - - - - - -	- 1.0-7 1.0-1 0.5-3 - 1.0-1 1.0-2 - - - - - - - - - - - - -		2.0-10 1.0-7 - - - - - - - - - - - - - - - - - -	GT
Mykel Williams Damon Wilson II Raylen Wilson Malaki Starks Gabe Harris Jr. Christen Miller Warren Brinson Daylen Everette CJ Allen Chris Cole Joenel Aguero Smael Mondon Jr. Dan Jackson KJ Bolden Jordan Thomas Nazir Stackhouse Daniel Harris Xzavier McLeod Justin Williams SACKS Jalon Walker Chaz Chambliss Mykel Williams Tyrion Ingram-Dawkins Gabe Harris Jr. Damon Wilson II Raylen Wilson Christen Miller Daylen Everette KJ Bolden	6-1 4-1 3-2 4-0 3-1 3-1 3-1 2-0 2-0 2-0 2-0 2-0 1-1 1-1 1-0 0-2 0-1 0-1 0-2 0-1 0-1 5-1 3-0 3-0 2-0 2-0 2-0 1-1 1-1 1-1 1-0 1-0 1-0 1-0 1-0 1-0 1	6.5 4.0 3.5 3.5 3.5 2.0 2.0 2.0 2.0 2.0 2.0 2.0 1.5 1.5 1.0 0.5 0.5 5.5 3.3 2 2 2 1.5 5.5 3.3 2 2 2 1.5 1.5 1.5 1.5 1.5 1.5 1.5 1.5 1.5 1.5	0.5-1 1.0-1 - DNP - - - - - - - - - - - - -	DNP - - - - - - - - - - - - - - - - - - -	DNP 0.5-0 1.0-28 - - - - - - - - - - - - - - - - - -	- 2.0-10 0.5-1 1.0-1 1.0-1 - - - - 0.5-0 0.5-0 0.5-0 0.5-0 0.5-0 - - - - - - - - - - - - - - - - - -	1.0-1 - - - - - - - - - - - - - - - - - -	1.0-2 - - - - - - - - - - - - - - - - - -	2.0-10 1.0-11 0.5-0 1.0-15 0.5-1 DNP 0.5-1 DNP TEX 3-23 2-10 1-11 1-15 	0.5-0 1.0-3 0.5-1 - - - - - - - - - - - - -	- 1.0-7 1.0-1 0.5-3 - 1.0-1 1.0-2 - - - - - - - - - - - - -		2.0-10 1.0-7 - - - - - - - - - - - - - - - - - -	GT
Mykel Williams Damon Wilson II Raylen Wilson Malaki Starks Gabe Harris Jr. Christen Miller Warren Brinson Daylen Everette CJ Allen Chris Cole Joenel Aguero Smael Mondon Jr. Dan Jackson KJ Bolden Jordan Thomas Nazir Stackhouse Daniel Harris Xzavier McLeod Justin Williams SACKS Jalon Walker Chaz Chambliss Mykel Williams Tyrion Ingram-Dawkins Gabe Harris Jr. Damon Wilson II Raylen Wilson Christen Miller Daylen Everette KJ Bolden Jordan Thomas	6-1 4-1 3-2 4-0 3-1 3-1 2-0 2-0 2-0 2-0 2-0 2-0 1-1 1-1 1-0 0-2 0-1 1-0 5-1 5-1 5-1 5-1 5-1 5-0 2-0 2-0 0-1 1-1 1-0 1-0 2-0 0-1 1-1 1-1 1-1 0 1-0 2-0 0-1 1-1 1-0 1-0 1-0 1-0 1-1 1-0 1-0 1	6.5 4.0 3.5 3.5 2.0 2.0 2.0 2.0 2.0 2.0 2.0 1.5 1.5 1.0 1.0 0.5 1.0 5.5 5.5 3 3 2 2 2 1.5 1.5 1.5 1.0 1.0 1.0 5 1.5 1.0 1.0 1.0 1.0 1.0 1.0 1.0 1.0 1.0 1.0	0.5-1 1.0-1 - DNP - - DNP 1.0-1 CU 1.5-13 - - 0.5-1 - - - - - - - - - - - - -	DNP - - - - - - - - - - - - - - - - - - -	DNP 0.5-0 1.0-28 - - DNP - - - - - - - - - - - - - - - - - - -	- 2.0-10 0.5-1 1.0-1 1.0-1 - - - - 0.5-0 0.5-0 0.5-0 0.5-0 0.5-0 0.5-1 - - - - - - - - - - - - - - - - - -	1.0-1 - 1.0-4 - - - - - - DNP - - DNP - - - - - - - - - - - - -	1.0-2 - - - - - - - - - - - - - - - - - -	2.0-10 1.0-11 0.5-0 1.0-15 0.5-1 DNP 0.5-1 DNP TEX 3-23 2-10 1-11 1-15	0.5-0 1.0-3 0.5-1 - - - 1.0-3 - - DNP 0.5-1 - - - - - - - - - - - - -	- 1.0-7 1.0-1 0.5-3 - 1.0-1 1.0-2 - - - DNP - - - - - - - - - - - - -		2.0-10 1.0-7 - - - - - - - - - - - - - - - - - -	GT
Mykel Williams Damon Wilson II Raylen Wilson Malaki Starks Gabe Harris Jr. Christen Miller Warren Brinson Daylen Everette CJ Allen Chris Cole Joenel Aguero Smael Mondon Jr. Dan Jackson KJ Bolden Jordan Thomas Nazir Stackhouse Daniel Harris Xzavier McLeod Justin Williams SACKS Jalon Walker Chaz Chambliss Mykel Williams Tyrion Ingram-Dawkins Gabe Harris Jr. Damon Wilson II Raylen Wilson Christen Miller Daylen Everette KJ Bolden	6-1 4-1 3-2 4-0 3-1 3-1 3-1 2-0 2-0 2-0 2-0 2-0 1-1 1-1 1-0 0-2 0-1 0-1 0-2 0-1 0-1 5-1 3-0 3-0 2-0 2-0 2-0 1-1 1-1 1-1 1-0 1-0 1-0 1-0 1-0 1-0 1	6.5 4.0 3.5 3.5 3.5 2.0 2.0 2.0 2.0 2.0 2.0 2.0 1.5 1.5 1.0 0.5 0.5 5.5 3.3 2 2 2 1.5 5.5 3.3 2 2 2 1.5 1.5 1.5 1.5 1.5 1.5 1.5 1.5 1.5 1.5	0.5-1 1.0-1 - DNP - - - - - - - - - - - - -	DNP - - - - - - - - - - - - - - - - - - -	DNP 0.5-0 1.0-28 - - - - - - - - - - - - - - - - - -	- 2.0-10 0.5-1 1.0-1 1.0-1 - - - - 0.5-0 0.5-0 0.5-0 0.5-0 0.5-0 - - - - - - - - - - - - - - - - - -	1.0-1 - - - - - - - - - - - - - - - - - -	1.0-2 - - - - - - - - - - - - - - - - - -	2.0-10 1.0-11 0.5-0 1.0-15 0.5-1 DNP 0.5-1 DNP TEX 3-23 2-10 1-11 1-15 	0.5-0 1.0-3 0.5-1 - - - - - - - - - - - - -	- 1.0-7 1.0-1 0.5-3 - 1.0-1 1.0-2 - - - - - - - - - - - - -		2.0-10 1.0-7 - - - - - - - - - - - - - - - - - -	GT

2024 GEORGIA FOOTBALL STATS GAME-BY-GAME INDIVIDUAL PARTICIPATION

🕞 Georgia Bulklogs

P	AYER	GP/GS		TTU	UK	UA	AU	MSU	TEX	UF	ОМ	TENN	UMASS	GT
0 1	Troy Bowles Trevor Etienne		XXX	XXX START	START	START	START	START	START	START	START			
1	Ellis Robinson IV	4/0	XXX	XXX				XXX					XXX	
2 2	Smael Mondon Jr Nitro Tuggle		START	START XXX	START	START		XXX	XXX		XXX	XXX XXX	START XXX	
3	CJ Allen	11/9	START	START	START	START	START	START	START	START	START	XXX	XXX	
3 4	Nate Frazier Oscar Delp		XXX START	XXX START	XXX START	START	XXX START	XXX START	XXX START	XXX XXX	XXX XXX	START START	START XXX	
4	KJ Bolden	11/2	XXX	XXX	XXX	XXX	XXX	XXX	XXX	START	XXX	START	XXX	
5 5	Raylen Wilson Anthony Evans III	8/0	XXX XXX	XXX XXX	XXX XXX	XXX XXX	XXX XXX	XXX XXX	XXX XXX	XXX	XXX	START XXX	XXX	
6 6	Dominic Lovett	11/5	XXX	XXX	XXX	START	XXX	XXX	START	START START	START	XXX	START START	
7	Daylen Everette Lawson Luckie	11/6	START START	START START	START XXX	START XXX	START XXX	START START	START XXX	START	START START	START XXX	START	
7 8	Daniel Harris Colbie Young		XXX XXX	XXX START	START	XXX XXX	XXX XXX	XXX	XXX	XXX	XXX	XXX	START	
8	Joenel Aguero	9/4		START	XXX	XXX	START	XXX	START	XXX	START		XXX	
9 10	Justyn Rhett Damon Wilson II		XXX XXX	XXX XXX	START	xxx	xxx	START	xxx	xxx	xxx	xxx	XXX	
11	Arian Smith	11/6	START	XXX	XXX	START	START	START	START	XXX	XXX	START	XXX	
11 12	Jalon Walker Julian Humphrey		XXX START	START START	XXX START	START START	START XXX							
	Michael Jackson III Mykel Williams	3/0	START	XXX		START	xxx	xxx	xxx	xxx	XXX START	XXX XXX	xxx	
14	Gunner Stockton	3/0	XXX	XXX									XXX	
	Carson Beck Demello Jones		START	START XXX	START	START	START	START XXX	START	START	START	START	START XXX	
16	London Humphreys	10/2	XXX	XXX	START	 	XXX	XXX	XXX	XXX	XXX	XXX	START	
	Dan Jackson Chris Cole		START XXX	START XXX	START XXX	START XXX	START XXX	START XXX	START XXX	XXX XXX	START XXX	START XXX	START XXX	
18	Sacovie White	3/0		XXX			xxx			XXX			XXX	
20	Justin Williams JaCorey Thomas	11/3	XXX START	XXX XXX	XXX	XXX	XXX	XXX XXX	XXX XXX	XXX START	XXX XXX	XXX XXX	XXX START	
20 22	Dwight Phillips Jr Branson Robinson	4/0 6/1	START	XXX XXX	XXX	XXX	XXX	XXX		XXX		XXX	XXX	
22	Jake Pope	4/0		XXX				XXX		XXX			XXX	
23 24	Jaden Reddell Malaki Starks		XXX START	XXX START	START	START	START	STÄRT	START	START	START	START	XXX START	
25	Collin Gill	1/0											XXX XXX	
26	Collin Drake Sam M'Pemba		XXX	XXX	XXX	XXX								
	Chris Peal Walter Blanchard		XXX 	XXX XXX	XXX 								XXX XXX	
29	Luke Bennett	1/0		XXX										
	Gabe Harris Jr Terrell Foster		XXX XXX	START XXX	XXX XXX	XXX XXX	XXX XXX	XXX XXX	XXX	XXX XXX	XXX XXX	XXX XXX	XXX XXX	
31 31	Kyron Jones Wade Penn		XXX	XXX	XXX	XXX			XXX	XXX	XXX	XXX	XXX XXX	
32	Chaz Chambliss	11/8	START	XXX	START	XXX	START	START	START	START	XXX	START	START	
	Cash Jones Chauncey Bowens		XXX XXX	XXX XXX	XXX 	XXX 	XXX 	XXX 	XXX 	XXX 	XXX 	XXX XXX	XXX XXX	
33	Quintavius Johnson Jordan Hall	9/0	XXX 	XXX			XXX	XXX	XXX	XXX	XXX XXX	XXX XXX	XXX XXX	
47	Will Taylor	1/0											XXX	
49 51	Luke Collins Will Snellings	1/0		XXX XXX									XXX	
52	Christen Miller Michael Uini	11/10	START	XXX XXX	START	START	START	START	START	START	START	START	START XXX	
53	Dylan Fairchild	11/11	START	START	START	START	START	START	START	START	START	START	START	
	Jared Wilson Jamaal Jarrett		START XXX	START XXX	START XXX	START	XXX	XXX	START	START XXX	START XXX	START XXX	START XXX	
56	Micah Morris Nasir Johnson	9/5	XXX	XXX XXX	XXX	START	START	START	START	START			XXX XXX	
57	Monroe Freeling	11/2	XXX	XXX	XXX	XXX	XXX	XXX	XXX	XXX	XXX	START	START	
58 59	Marques Easley Bo Hughley		XXX	XXX XXX									XXX XXX	
60 60	Beau Ğardner Henry Peagler		XXX	XXX	XXX	XXX	XXX	XXX	XXX	XXX	XXX	XXX	XXX XXX	
64	Jahzare Jackson	11/0	XXX	XXX	XXX	XXX	XXX	XXX	XXX	XXX	XXX	XXX	XXX	
69 70	Tate Ratledge Daniel Calhoun		START XXX	START XXX	START					XXX	START	START	START XXX	
71	Earnest Greene III Jamal Meriweather		START XXX	START XXX	START	START	START	START	START	START	START		xxx	
73	Xavier Truss	11/11	START	START	START	START	START	START	START	START	START	START	START	
	Drew Bobo Nazir Stackhouse		XXX START	XXX START	XXX START	XXX START	START START	START START	XXX START	XXX XXX	XXX START	XXX START	XXX START	
79	Nyier Daniels	1/0		XXX										
82	Jeremy Bell Colton Heinrich	4/0	XXX	XXX XXX						XXX			XXX	
	Cole Speer Ben Yurosek		XXX XXX	XXX XXX	XXX XXX	XXX XXX	XXX START	XXX XXX	XXX XXX	XXX START	XXX START	XXX START	XXX START	
86	Dillon Bell	10/10	START	START	START	START	START	START	START	START	START	START		
91	Peyton Woodring	1/0	XXX	XXX XXX	XXX	XXX	XXX	XXX	XXX	XXX	XXX	XXX	XXX	
	Brett Thorson Jordan Thomas	11/0	XXX XXX	XXX XXX	XXX	XXX	XXX	XXX	XXX	XXX	XXX	XXX	XXX XXX	
93	Tyrion Ingram-Dawkins	11/10	XXX	START	START	START	START	START	START	START	START	START	START	
	Xzavier McLeod Charlie Ham			xxx	XXX 	XXX 	XXX 	XXX XXX		XXX 	XXX 	XXX 	XXX XXX	
	Nnamdi Ogboko Warren Brinson		XXX	XXX		xxx	xxx	xxx	xxx	START	xxx	xxx	XXX XXX	
	Joseph Jonah-Ajonye		XXX	XXX	XXX		XXX							

 (\mathbf{C})

2024 GEORGIA FOOTBALL STATS 5

		YDS 1	ING rn	LG	-		VING TD LG	PA: CMP-ATT-INT	SSING YDS	TD	LG	KICI NO. 1			LG	PUN NO. Y				5 TOT OFF
OFFENSE I GEORGIA	27	169	2	40	23	278	2 40	23-33-0	278	2	40	0	0	0	0	3	23	0	14	447
vs. Clemson	23	46	0	9	18	142	0 36	18-29-1	142	0	36	1	19	0	19	0	0	0	0	188
GEORGIA	24	166	1	45	28	332	5 50	28-37-0	332	5	50	0	0	0	0	5	62	0	46	498
vs. Tennessee Tech	40	116	0	26	5	18	0 12	5-8-0	18	0	12	0	Ő	0	Ő	0	0	0	0	134
GEORGIA	30	102	1	17	24	160	0 33	15-24-0	160	0	33	0	0	0	0	0	0	0	0	262
at Kentucky	45	170	0	17	25	114	0 18	14-27-0	114	0	18	1	17	0	17	0	0	0	0	284
GEORGIA	26	80	2	12	27	439	3 67	27-50-3	439	3	67	3	69	0	28	2	1	0	1	519
at Alabama	32	183	3	36	27	374	2 75	27-33-1	374	2	75	4	54	0	25	1	-4	0	0	547
GEORGIA	37	141	2	23	23	240	2 33	23-29-0	240	2	33	2	25	0	17	1	5	0	5	381
vs Auburn	31	137	1	38	16	200	0 23	16-27-0	200	0	23	5	102	0	29	0	0	0	0	337
GEORGIA	29	146	2	52	36	459	3 55	36-48-2	459	3	55	0	0	0	0	1	6	0	6	605
vs Mississippi Sta	te26	79	1	19	20	306	3 72	20-37-1	306	3	72	0	0	0	0	0	0	0	0	385
GEORGIA	30	108	3	18	23	175	0 43	23-41-3	175	0	43	1	11	0	11	2	21	0	19	283
atTexas	27	29	0	21	28	230	2 34	28-49-1	230	2	34	2	36	0	20	2	-5	0	0	259
GEORGIA	33	146	2	33	25	309	2 34	25-40-3	309	2	34	1	4	0	4	3	21	0	11	455
vs Florida	38	115	1	18	9	113	1 43	9-30-1	113	1	43	2	34	0	18	1	-1	0	0	228
GEORGIA	33	59	1	12	20	186	0 29	20-31-1	186	0	29	1	5	0	5	0	0	0	0	245
at Ole Miss	36	134	1	28	18	263	1 33	18-28-1	263	1	33	0	0	0	0	1	2	0	2	397
GEORGIA	31	106	2	16	25	347	2 38	25-40-0	347	2	38	1	16	0	16	1	2	0	2	453
vsTennessee	39	152	2	27	20	167	0 17	20-33-0	167	0	17	1	13	0	13	1	26	0	26	319
GEORGIA	37	208	3	19	23	342	4 49	23-35-0	342	4	49	1	19	0	19	1	18	0	18	550
vs UMass	40	226	2	68	16	125	1 75	8-17-0	125	1	75	2	47	0	26	0	0	0	0	351
GEORGIA																				

vs. Georgia Tech

						FR	INT-			BLK/		PAT	5		-1
DEFENSE	SOLO	AST	TOTAL	TFL-YDS SAC	KS-YDS	FF YDS	YDS	QBH	PBU	кіск	ATT-MADE	RU	RC	SAF	PTS
GEORGIA	32	18	50	6-24	2-14	0 0-0	1-0	16	2	0	4-4	0	0	0	34
vs. Clemson	47	17	64	5-13	1-4	0 0-0	0-0	2	4	0	0-0	0	0	0	3
GEORGIA	31	18	49	10-36	3-23	0 1-0	0-0	8	0	0	6-6	0	0	0	48
vs. Tennessee Tech	39	14	53	3-11	1-7	0 0-0	0-0	2	1	0	0-0	0	0	0	3
GEORGIA	41	34	75	5-45	3-42	3 1-0	0-0	36	4	0	1-1	0	0	0	13
at Kentucky	28	22	50	3-14	0-0	1 0-0	0-0	3	3	0	0-0	0	0	0	12
GEORGIA	40	26	66	7-15	0-0	0 0-0	1-0	12	3	0	2-2	0	0	1	34
at Alabama	34	34	68	6-28	3-22	2 1-0	3-31	2	9	0	4-4	0	0	0	41
GEORGIA	34	16	50	5-24	3-19	0 0-0	0-0	18	2	1	4-4	0	0	0	31
vs Auburn	51	8	59	3-17	2-16	0 0-0	0-0	3	0	0	1-1	0	0	0	13
GEORGIA	35	4	39	3-8	0-0	0 0-0	1-0	19	2	0	5-5	0	0	0	41
vs Mississippi State	49	12	61	5-11	0-0	1 0-0	2-0	2	2	0	4-4	0	0	0	31
GEORGIA	48	18	66	10-63	7-59	3 3-0	1-0	28	6	0	3-3	0	0	0	30
atTexas	36	26	62	4-13	1-2	0 0-0	3-36	5	4	0	1-1	0	0	0	15
GEORGIA	26	42	68	6-18	2-10	0 1-0	1-8	8	3	0	4-4	0	0	0	34
vs Florida	32	40	72	4-20	2-16	0 0-0	3-62	4	3	0	2-2	0	0	0	20
GEORGIA	38	26	64	6-21	1-6	0 0-0	1-13	4	1	0	1-1	0	0	0	10
at Ole Miss	42	22	64	9-49	5-40	4 2-0	1-10	5	5	0	1-1	0	0	0	28
GEORGIA	51	6	57	6-21	5-19	1 1-0	0-0	24	3	0	4-4	0	0	0	31
vsTennessee	42	10	52	2-3	0-0	1 0-0	0-0	0	6	0	2-2	0	0	0	17
GEORGIA	41	12	53	4-40	3-38	3 2-28	0-0	17	1	0	8-8	0	0	0	59
vs UMass	49	8	57	1-10	1-10	2 0-0	0-0	1	1	0	3-3	0	0	0	21
GEORGIA vs. GeorgiaTech															

2024 GEORGIA FOOTBALL STATS SUPERLATIVES / KICK BY KICK

LONGEST RUN FROM SCRIMMAGE: 52 yards by Anthony Evans III vs. MSU LONGEST TD RUN: 15 yards by Jones (Clemson), Etienne (Texas), Frazier (UMass) LONGEST TD PASS: 67 yards, Carson Beck to Dillon Bell vs. Alabama LONGEST PUNT RETURN: 46 yards by Anthony Evans III vs. TTU LONGEST INT. RETURN: 13 yards by Dan Jackson vs. Ole Miss LONGEST PUNT: 58 yards by Brett Thorson vs. Kentucky & vs. Texas MOST RUSHING ATTEMPTS: 21 by Narte Frazier vs. UMass MOST PASS COMPLETIONS: 36 by Carson Beck vs. MSU MOST YARDS PASSING: 459 by Carson Beck vs. MSU MOST TOUCHDOWN PASSES THROWN: 5 by Carson Beck vs. TTU MOST TOUCHDOWN PASSES CAUGHT: 2 by Oscar Delp vs. Tennessee MOST PASSES CAUGHT: 7 by Dominic Lovett vs. Florida MOST YARDS RECEIVING: 134 yards by Arian Smith vs. MSU MOST POINTS SCORED BY NON-KICKER: 18 Trevor Etienne vs. Texas & Nate Frazier vs. UMass MOST POINTS SCORED BY KICKING: 12 by Peyton Woodring vs. TTU & Texas MOST TOTAL TACKLES: 10 by Dan Jackson vs. Alabama MOST SOLO TACKLES: 8 by Jalon Walker vs. Texas MOST SACKS: 3 by Jalon Walker vs. Texas MOST TACKLES FOR LOSS: 3 by Tyrion Ingram-Dawkins vs. TTU & Jalon Walker vs. Texas

LONGEST PASS PLAY: 67 yards, Carson Beck to Dillon Bell vs. Alabama LONGEST KICKOFF RETURN: 28 yards by Anthony Evans III LONGEST FUMBLE RETURN: N/A LONGEST FIELD GOAL: 55 yards by Peyton Woodring vs. Clemson

MOST YARDS RUSHING: 136 by Nate Frazier vs. UMass

MOST INTERCEPTIONS: 1 by M. Starks vs. Clemson & D. Jackson vs. Alabama, Ole Miss & K. Bolden vs. MSU & D. Everette vs. Texas & C. Allen vs. Florida MOST FUMBLES RECOVERED: 1 by Dan Jackson vs. TTU & Damon Wilson II vs. Kentucky & Daylen Everette, Jalon Walker, Damon Wilson II vs. Texas & Jalon Walker vs. Florida & Chris Cole vs. Tennessee & Chris Cole, Raylen Wilson vs. UMass

MOST EXTRA POINTS/FIELD GOALS BLOCKED: 1 by Dan Jackson vs. Auburn

MOST PUNTS: 6 by Brett Thorson vs. Kentucky

BEST PUNTING AVERAGE: 55.0 yards by Brett Thorson vs. TTU

	UGA High	UGA Low	Opponent High	Opponent Low
POINTS SCORED:	59 vs. UMass	10 vs. Ole Miss	41 by Alabama	3 by Clemson, TTU
FIRST DOWNS:	34 vs. UMass	12 vs. Kentucky	23 by Kentucky	9 by TTU
by Rushing	15 vs. UMass	4 vs. Texas	12 by Kentucky	3 by MSU
by Passing	21 vs. MSU	7 vs. Kentucky, Ole Miss	15 by Alabama	1 by TTU
by Penalty	2 vs. 7x (last UMass)	0 vs. Clemson, Kentucky	6 by Texas	0 by 3x (last UMass)
RUSHING YARDS:	208 vs. UMass	59 vs. Ole Miss	226 by UMass	29 by Texas
PASSING YARDS:	459 vs. MSU	160 vs. Kentucky	374 by Alabama	18 by TTU
TOTAL OFFENSE:	605 vs. MSU	245 vs. Ole Miss	547 by Alabama	134 by TTU
TOTAL PLAYS:	77 vs. MSU	54 vs. Kentucky	76 by Texas	48 by TTU
RUSHING ATTEMPTS:	37 vs. Auburn, UMass	24 vs. TTU	45 by Kentucky	23 by Clemson
PASSING ATTEMPTS:	50 vs. Alabama	24 vs. Kentucky	49 by Texas	8 by TTU
PASSES COMPLETED:	36 vs. MSU	15 vs. Kentucky	28 by Texas	5 by TTU
PASSES INTERCEPTED:	3 vs. 3x (last Florida)	0 vs. 6x (last UMass)	1, 6x (last Ole Miss)	0, 5x (last UMass)
FUMBLES:	4 vs. Ole Miss	0 vs. 5x (last Florida)	3 by 3x (last UMass)	0 by 4x (last Ole Miss)
FUMBLES LOST:	2 vs. Ole Miss	0 vs. 8x (last UMass)	3 by Texas	0 by 5x (last Ole Miss)
TURNOVERS FORCED:	4 vs. Texas	0 vs. Auburn	4 by Alabama	0 by 6x (last UMass)
QUARTERBACK SACKS:	7 vs. Texas	0 vs. Alabama, MSU	5 by Ole Miss	0 by 3x (last Tennessee)
TACKLES FOR LOSS:	10 vs. TTU, Texas	3 vs. MSU	9 by Ole Miss	1 by UMass

SEASON KICKING STATISTICS

KICKOFFS	No.	Yds	Avq	тв	OB	Ret.	Yds
P. Woodring	67	4,260	63.6	37	1	17	296
Charlie Ham	5	314	62.8	2	0	1	26
Totals	72	4,574	63.5	39	1	18	322
FG Sequence	(make	s in par	enthes	es)			
Clemson	(30), (55)					
Tennesse Tech	(27), (32)					
Kentucky	(34), (30)					
Alabama	N/A	A					
Auburn	(47)					
Mississippit St.	(45), (32), 5	5				
Texas	(33), (48), (4	-4)				
Florida	(23), (53)					
Ole Miss	(23)					
Tennessee	(36)					
UMass	(53)					

CAREER KICKING STATISTICS

FIELD GOALS		FGM-	FGA	Pc	t	0-19	20-29	30-3	39 4	0-49	50-	59	Long	Blk
Peyton Woodrin	g													
2023		1	9-22	86.	3	0-0	3-5	14-1	14	4-5	()-1	48	0
2024		1	7-18	93.	В	0-0	3-3	7	-7	4-4	3	3-4	55	0
Total		3	6-40	90.	0	0-0	6-8	21-2	21	8-9	3	3-5	55	0
				No	Ret	Re	t Pct		Net			Pct	t	
NET PUNTING	No.	Yds	Avg	Ret	Yds	Avg	g Ret	ΤВ	Avg	Blk	120	120) Long	j 50+
Brett Thorson			-			-	-		-					-
2023	67	2,975	44.4	6	110	18.3	3 8.9	3	41.8	-	31	46.2	2 75	15
2024	35	1,622	46.3	6	18	3.0	0 17.1	4	43.5	-	19	54.3	58	13
Totals	102	4,597	45.1	12	128	10.7	7 11.8	7	42.4	-	50	49.0) 75	28

university of georgia* home of the bulldogs* athens, ga 30602

 (\mathbf{C})



GEORGIA SEASON - WEEK FOURTEEN SANFORD STADIUM



Athens, Ga. // Nov. 29, 2024 // 7:30 p.m. ET

SCORE BY QUARTER	1ST	2ND	3RD	4TH	ОТ	TOTAL
GEORGIA	55	107	101	102	_	365
GEORGIA TECH	83	81	48	95	_	307

OFFENSE	GEORGIA BULLDOGS	GEORGIATECH
Average Points Per Game	33.2	27.9
First Downs	247	229
RUSHING YARDS	1431	1981
Number of Rushing Plays	337	408
Average Yards Per Rush	4.2	4.9
Average Rushing Yards Per Game	130.1	180.1
PASSING YARDS	3267	2581
Number of Passing Plays	408	342
Average Yards Per Completion	12.2	11.8
Average Passing Yards Per Game	297	234.6
TOTAL OFFENSIVE YARDS	4698	4562
AVERAGE YARDS PER GAME	427.1	414.7
Average Kickoff Return	14.9	19.1
Average Punt Return	8.4	7.1
Third Down Conversions	56 of 137 (41%)	57 of 142 (40%)

DEFENSE	GEORGIA BULLDOGS	GEORGIATECH
Average Points Per Game	18.5	23.1
First Downs Allowed	186	194
RUSHING YARDS ALLOWED	1370	1334
Number of Rushing Plays	377	326
Average Yards Per Rush	3.6	4.1
Average Rushing Yards Per Game	124.5	121.3
PASSING YARDS ALLOWED	2052	2412
Number of Passing Plays	319	337
Average Yards Per Completion	11.2	11.4
Average Passing Yards Per Game	186.5	219.3
OPPONENTTOTAL OFFENSIVE	3422	3746
OPPONENT AVERAGE YARDS PER GAME	311.1	340.5
Opponent Average Kickoff Return	17.9	23.4
Opponent Average Punt Return	3	9.4
Opponent Third Down Conversions	47 of 148 (32%)	42 of 137 (31%)

MISCELLANEOUS	GEORGIA BULLDOGS	GEORTGIA TECH
Time of Possession	30:45 (29:15 Opp.)	30:27 (28:58 Opp.)
Penalties	67 — 639 Yards	55 – 434 Yards
Fumbles – Lost	14 – 3	8-1
Opponent Fumbles — Lost	15–9	6 — 5
Interceptions Caught	6	5
Interceptions Thrown	12	6
TURNOVER MARGIN	0	+3

No. 1 GEORGIA 34, No. 14 CLEMSON 3 Aug. 31, 2024 • Mercedes-Benz Stadium • Atlanta

ATLANTA, Ga. — Led by a stifling performance from its defense, the top-ranked Georgia football team opened its 2024 season Saturday with a dominant 34-3 win over No. 14 Clemson in the Aflac Kickoff Game in front of a sellout crowd of 78,827 inside Mercedes-Benz Stadium and a national audience on ABC.

The Bulldogs (1-0) were leading 20-3 in the fourth quarter when quarterback Carson Beck hit sophomore wide receiver London Humphreys for a 40-yard touchdown to lift much of the crowd of 78,827 to its feet and blow the game open with 9:57 remaining. Beck finished 23 of 33 passing for 278 yards and two touchdowns, the Georgia offense racked up 447 yards, and the Bulldog defense, which got an interception from safety Malaki Starks in the fourth quarter, held the Tigers (0-1) to just 188 yards.

The Bulldogs opened their season with a win for the 11th year in a row. In 2021, the Bulldogs pulled out a 10-3 win over the Tigers in Charlotte, N.C., to open the season. Not unlike that defense-dominated matchup, neither offense got much going early in this year's meeting, and the game was scoreless after the opening quarter. In the second, Georgia's offense continued what became a methodical, 12-play drive that ended with a 30-yard Peyton Woodring field goal and a 3-0 lead.

Later in the second, Woodring blasted a career-long 55-yard field goal to make it 6-0 Georgia with 4:16 to play in the quarter.

Georgia got the ball to start the second half and quickly went to work. Receiver Arian Smith ran the ball for seven yards on first down and then had a 32-yard reception on the next play. Wideout Dillon Bell ran for 27 yards up the left side, and soon after, Beck hit receiver Colbie Young for a seven-yard touchdown and a 13-0 lead with 12:01 to play in the third.

Clemson put together its best drive on the ensuing possession and had a first down at the Georgia 7. But the Bulldogs held the Tigers to a 26-yard Nolan Hauser field goal that cut the Georgia lead to 13-3 with 6:34 to go in the third quarter.

The Bulldogs responded with another touchdown drive. This one began with a short pass from Beck to tailback Nate Frazier that led to a 24yard gain — and ended with a 1-yard Frazier run for the score and a 20-3 lead with 3:15 remaining in the quarter. Georgia also got a 23-yard completion from Beck to wideout London Humphrey on third-and-10 to keep the drive going.

Early in the fourth, Beck found Humphrey for the 40-yard score that made it 27-3. Later in the period, after Starks' interception, Cash Jones ran the ball in from the 15 to push the lead to 34-3. Linebacker Jalon Walker led the defense with six tackles, including 1.5 sacks.

Coach Kirby Smart said...

"Anytime you play in Atlanta in this facility and it's part of a title-sponsor game where you're playing another top-15, top-20 (team), to me it feels like a playoff game. It's a great way to try to assess where you are as a team."



Freshman Nate Frazier ran for 83 yards and scored on a 1-yard run.

SCORING SUMMARY

Clemson (0-1)	0	0	3	0	=	3
Georgia (1-0)	0	6	14	14	=	34

UGA - Woodring 30 field goal, 8:49, 2Q

UGA - Woodring 55 field goal, 4:16, 2Q

UGA - Young 7 pass from Beck (Woodring kick), 12:01, 3Q

CLEM - Hauser 26 field goal, 6:34, 3Q

UGA - Frazier 1 run (Woodring kick), 3:15, 3Q

UGA - Humphreys 40 pass from Beck (Woodring kick), 9:57, 4Q

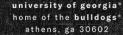
UGA - Jones 15 rush (Woodring kick), 6:09, 4Q

Weather: Indoors

GAME STATISTICS

			(CLEM	UGA
First Downs				13	19
Rushing: AttYards		23-46	27-169		
Passing: CompAttYds-I	nt		18-29-	142-1	
23-33-278-0					
Total Plays-Total Net Yards	5		5	2-188	60-447
Fumbles: Number-Lost				0-0	0-0
Penalties: Number-Yards				3-15	7-70
Punts: Number-Yards (Avg			7-302	(43.1) 4-1	92 (48.0)
Kickoff Returns: Number-Y	ards (Avg	g.)		9 (19)	0-0 (0)
Time of Possession				27:18	32:42
Third Down Conversions			-	of 13	4 of 11
Fourth Down Conversions				0 of 1	0-0
Sacks By: Number-Yards				1-4	2-14
	VIDU/				
Rushing	Att.	Yds.	TD	Long	
CLEM - Phil Mafah	16	59	0	9	
UGA - Nate Frazier	11	82	1	40	
Passing	Cmp.	Att.	Yds.	TD	
CLEM - Cade Klubnik	18	29	142	0	
UGA - Carson Beck	23	33	278	2	
Receiving	Rec.	Yds.	TD	Long	
CLEM - Antonio Williams	6	76	0	36	
UGA - Arian Smith	5	56	0	32	
Punting	No.	Yds.	Avg.	Long	
CLEM - Aidan Swanson	7	302	43.1	54	
UGA - Brett Thorson	4	192	48.0	57	
Tackles	UT	AT	Tot.		
CLEM - Wade Woodaz	7	1	8		
UGA - Jalon Walker	3	3	6		

- With the win, Georgia has won 11 straight season-openers and 40 consecutive regular-season games, a run that began in 2020. The Bulldogs have won 47 of their last 49 games.
- Linebacker Jalon Walker's six tackles led a group of 13 Bulldogs with at least two stops. Walker also led the defense with 1.5 sacks, while linebacker Mykel Williams had a team-high 2.0 tackles for loss.
- Malaki Starks' leaping fourth-quarter interception was the sixth of his career and looked almost exactly like his interception against Oregon in the 2021 Aflac Kickoff Game at Mercedes-Benz Stadium.
- Arian Smith led a large group of pass-catchers with a career-high five receptions for 56 yards. Nine different Bulldogs had at least one catch and eight caught at least two.
- Running back Brandon Robinson, in his first game since the 2022 College Football Playoff National Championship Game on Jan. 9, 2023, got the start in the backfield for Georgia. Robinson suffered a season-ending ruptured patella tendon less than two weeks before the 2023 opener. In his return, Robinson had seven carries for 12 yards.
- The captains for the Clemson game were quarterback Carson Beck, offensive lineman Tate Ratledge, Starks and Williams. All four were among Georgia's conference-leading 15 preseason All-SEC selections.
- Former Georgia coach Mark Richt gave the invocation on the field prior to kickoff Saturday, while legendary kicker Kevin Butler was the Bulldogs' honorary captain.



No. 1 GEORGIA 48, TENNESSEE TECH 3

Sept. 7, 2024 • Dooley Field at Sanford Stadium • Athens

ATHENS, Ga. — Led by five touchdown passes from quarterback Carson Beck, the top-ranked Georgia football team earned its 26th consecutive win at Sanford Stadium on Saturday, routing Tennessee Tech 48-3 in the Bulldogs' home opener. The victory, in front of a crowd of 93,033 and a national audience on SEC Network+.

Beck completed his first 11 passes, for 111 yards, and threw three touchdown passes in the first half. Beck sat out much of the second half after the game was a runaway, ending up 18 of 25 passing for 242 yards and five touchdowns. Beck is the eighth Georgia passer to throw five TD passes in a game.

While the Georgia (2-0) offense piled up 498 yards, averaging 8.2 yards per play, the Bulldog defense held the Golden Eagles (0-2) to 134 yards of total offense and just 2.8 yards per play. Tech's only points came on a 32-yard field goal on the game's final play.

On Tech's first play from scrimmage, the Golden Eagles were stopped for a four-yard loss. The first time a Georgia player got his hands on the ball was when Anthony Evans III returned the Golden Eagles' first punt, going 46 yards down to the Tech 22-yard line. On the Bulldogs' first offensive play, Beck hit wide receiver Dillon Bell on the left edge of the end zone for a touchdown and a 7-0 lead less than three minutes into the game.

After the Bulldog defense forced another punt, the Georgia offense kept rolling. On third-and-11 at the UGA 41, Beck hit Oscar Delp for 13 yards. On the next play, Beck hit Dominic Lovett for 12, followed by a 14-yard completion to Arian Smith. A short pass to Brandon Robinson on the next play resulted in a 14-yard gain, and on first-and-goal at the 6, Beck connected with Colbie Young for a six-yard touchdown and a 14-0 lead.

The Bulldogs later got a 27-yard Peyton Woodring to push their lead to 17-0 with 11:45 to play in the half. And just before halftime, Georgia took a 24-0 lead after Beck hit Lovett for a 10-yard touchdown.

Georgia got the ball to open the second half, and soon another Beck pass was in the air for a touchdown. This time, on first down at the 50, Beck lofted one deep to Smith for the 50-yard score and a 31-0 lead.

Tech fumbled on its next drive, the game's first turnover, and safety Dan Jackson recovered the loose ball at the 27. Soon after, following a penalty, Beck lofted an easy pass to an open Lawson Luckie on the left side for a 37-yard touchdown and a 37-0 lead.

Gunner Stockton took over at quarterback midway through the third quarter and led the Bulldogs on another touchdown drive, with Branson Robinson scoring on a 13-yard rush. Stockton finished the game 10 of 12 passing for 90 yards. Woodring kicked a 32-yard field goal with 3:07 remaining in the game to make it 48-0 Bulldogs.

Coach Kirby Smart said...

"It's awesome being home. Every time you walk into Sanford Stadium and see it packed — I give our fans credit, they were in the heat, they fought the heat and came and were loud, especially early. I think it was good entertainment; we scored on that first play on offense and got things rolling in the first half. I was proud of our fans."



Carson Beck threw five touchdown passes against Tennessee Tech.

SCORING SUMMARY

Tennessee Tech (0-2)	0	0	0	3	=	3
Georgia (2-0)	14	10	21	3	=	48

- UGA Bell 22 pass from Beck (Woodring kick), 12:27, 1Q
- UGA Young 6 pass from Beck (Woodring kick),6:37,1Q
- UGA Woodring 27 field goal, 11:45, 2Q
- UGA Lovett 10 pass from Beck (Woodring kick), 1:11, 2Q
- UGA Smith 50 pass from Beck (Woodring kick), 12:54, 3Q
- UGA Robinson 13 rush (Woodring kick), 6:46, 3Q
- UGA Woodring 32 field goal, 3:09, 4Q

TECH - Olsen 32 field goal, 0:00, 4Q

Weather: Sunny, 86 degrees, wind 4 W

GAME STATISTICS

	TECH	UGA
First Downs	9	27
Rushing: AttYards	40-116	24-166
Passing: CompAttYds-Int	5-8-18-0	28-37-332-0
Total Plays-Total Net Yards	48-134	61-498
Fumbles: Number-Lost	2-1	0-0
Penalties: Number-Yards	5-51	8-85
Punts: Number-Yards (Avg.)	8-315 (39.4)	1-55 (55.0)
Kickoff Returns: Number-Yards (Ave	g.) 0-0 (0)	0-0 (0)
Time of Possession	28:35	31:25
Third Down Conversions	3 of 12	4 of 9
Fourth Down Conversions	1 of 1	1 of 2
Sacks By: Number-Yards	1-7	3-23

INDI	VIDU	AL LE	ADER	25
Rushing	Att.	Yds.	TD	Long
TECH - Aidan Littles	6	45	0	26
UGA - Trevor Etienne	5	78	0	45
Passing	Cmp.	Att.	Yds.	TD
TECH - Jordyn Potts	5	8	18	0
UGA - Carson Beck	18	25	242	5
Receiving	Rec.	Yds.	TD	Long
TECH - Tremel Jones	2	5	0	9
UGA - Arian Smith	4	73	1	50
Punting	No.	Yds.	Avg.	Long
TECH - Spencer Ashby	8	315	39.4	46
UGA - Brett Thorson	1	55	55.0	55
Tackles	UT	AT	Tot.	
TECH - Kalvyn Crummie	4	2	6	
UGA - CJ Allen	3	2	5	

- The win was Georgia's 26th in a row at Sanford Stadium and the Bulldogs' 41st straight regular-season victory — both are the most in program history and are the longest active streaks among all FBS teams. Georgia has now won 48 of its last 50 games.
- Georgia's 2024 senior class is now 44-2, including a 38-0 record in the regular season. This year's seniors are chasing the all-time mark set by the Class of 2023, which went 50-4 overall, won two national titles, an SEC crown, and went 6-0 in bowl/CFP games.
- In his first appearance as a Bulldog, running back Trevor Etienne rushed for 78 yards on five carries, including a 45-yarder, and caught two passes for 14 yards. As a group, Georgia's backs rushed for 166 yards on 24 attempts.
- This was Georgia's third win over Tennessee Tech in three meetings. The Bulldogs won 67-0 in 1943 and 38-0 in 2009.
- During a timeout in the opening quarter, longtime Georgia Director of Sports Communications Claude Felton, who retired in January after 45 years on the job, was recognized on the field. Saturday also marked the debut of the Dooley Field at Sanford Stadium Press Box, which has a floor honoring Felton and one honoring his predecessor, Dan Magill.
- The captains were offensive lineman Xavier Truss, running back Cash Jones, nose guard Nazir Stackhouse and linebacker Chaz Chambliss.
 The Bulldogs won the toss and elected to defer to the second half.

No. 1 GEORGIA 13, KENTUCKY 12 Sept. 14, 2024 • Kroger Field • Lexington, Ky.

LEXINGTON, Ky. — The top-ranked Georgia football team scratched and clawed its way to a 13-12 win over Kentucky in the Bulldogs' SEC opener Saturday night in front of a crowd of 61,663 at Kroger Field and a national television audience on ABC. Down 9-3 in the third quarter of a game dominated by the defenses, the Bulldogs got a 30-yard Peyton Woodring field goal and a three-yard Branson Robinson touchdown to take the lead for good.

The win is Georgia's 42nd in a row during the regular season, 28th straight in SEC regular-season games, and the program's 15th straight over Kentucky. Georgia had just 63 yards of offense in the first half before finding some rhythm and hitting some big plays in the second to finish with 262.

Georgia's defense held Kentucky to 284 yards, 3.9 yards per play, and forced a turnover that led to a Bulldog field goal. Cornerback Daylen Everette led the defense with eight tackles, including six solo. Eleven Bulldogs had at least four stops.

Kentucky took a 3-0 lead on a school-record 55-yard Alex Raynor field goal with 2:45 left in the opening quarter. The field goal marked the first firsthalf points that the Bulldogs had allowed this season.

In the second quarter, consecutive 15-yard penalties on Georgia's defense, plus a 15-yard Brock Vandagriff run on third-and-12, put the Wildcats in Georgia territory. A Tyrion Ingram-Dawkins sack led to a six-yard loss. On the next play, Raylen Wilson sacked and stripped Vandagriff, and Damon Wilson II recovered the ball for Georgia at the Kentucky 23.

The turnover led to a 34-yard Woodring field goal, tying the game 3-3 with 3:48 to play in the half. The Wildcats answered with a drive inside the Georgia 20 and another Raynor field goal, this one a 32-yarder that put Kentucky ahead 6-3 at the half.

The Wildcats got the ball to start the second half and drove down to the Bulldog 22 before having to settle for a 40-yard Raynor field goal that pushed the Kentucky lead to 9-3.


Georgia's offense had its best drive of the game on the ensuing possession, with Beck completing a 33-yard pass to Lovett, followed soon after by a 20-yard completion to Dillon Bell. However, the Bulldogs eventually had to settle for a 30-yard Woodring field goal.

The Bulldog defense forced a three-and-out on Kentucky's next drive, and the offense took over at the Georgia 32. Trevor Etienne touched the ball on five straight plays on the drive, resulting in 49 yards, and Robinson ran the ball in from the 3 for a touchdown and the Bulldogs' first lead of the game, 13-9, with 12:20 to play.

Kentucky answered with an 11-play drive that resulted in a 51-yard Raynor field goal, cutting the Bulldog lead to 13-12 with 8:01 remaining. Neither team was able to produce any points after that.

Coach Kirby Smart said...

"I don't know that we can rest and recover (next week). I mean, that's what people think bye weeks mean. We've got to find a way to improve and get better. You know, we were really beat up coming into this game, specifically at one position (defensive line), and it was a really tough week for us.'



Damon Wilson II recovered a fumble in the second guarter of the Bulldogs' 15th straight win over Kentucky. (Conor Dillon/UGAAA)

SCORING SUMMARY

Georgia (3-0, 1-0)	0	3	3	7	=	13
Kentucky (1-2, 0-2)	3	3	3	3	=	12

UK - Raynor 55 field goal, 2:45, 1Q UGA - Woodring 34 field goal, 3:48, 2Q UK - Raynor 32 field goal, :05, 2Q UK - Raynor 40 field goal, 9:03, 3Q UGA - Woodring 30 field goal, 3:52, 3Q UGA - Robinson 3 rush (Woodring kick), 12:20, 4Q UK - Raynor 51 field goall, 8:01, 4Q

Weather: 79 degrees, clear, wind East 6 mph

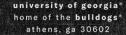
GAME STATISTICS

	UGA	UK
First Downs	12	23
Rushing: AttYards	30-102	45-170
Passing: CompAttYds-Int	15-24-160-0	14-27-114-0
Total Plays-Total Net Yards	54-262	73-284
Fumbles: Number-Lost	3-0	3-1
Penalties: Number-Yards	9-85	4-23
Punts: Number-Yards (Avg.)	6-297 (49.5)	4-154 (38.5)
Kickoff Returns: Number-Yards (A	Avg.) 0-0 (0)	1-17 (17.0)
Time of Possession	24:58	35:02
Third Down Conversions	5-13	9-16
Fourth Down Conversions	0-0	0-0
Sacks By: Number-Yards	3-42	0-0

INDI\	/IDU	AL LE	ADER	25
Rushing	Att.	Yds.	TD	Long
UGA - Trevor Etienne	19	79	0	17
UK - D. Sumo-Karngbaye	22	98	0	12
Passing	Cmp.	Att.	Yds.	TD
UGA - Carson Beck	15	24	160	0
UK - Brock Vandagriff	14	27	114	0
Receiving	Rec.	Yds.	TD	Long
UGA - Dominic Lovett	6	89	0	33
UK - Barion Brown	3	34	0	18
Punting	No.	Yds.	Avg.	Long
UGA - Brett Thorson	6	297	49.5	58
UK - Wilson Berry	4	154	38.5	41
Tackles	UT	AT	Tot.	
UGA - Daylen Everette	6	2	8	
UK - Zion Childress	5	1	6	

Worth Noting...

- · The Bulldogs were held to three first downs and 63 total yards in the first half, their lowest yardage output in an opening half since 2009. The offense produced some big plays (and 199 yards) in the second half, including a pair of 33-yard completions to Dominic Lovett. Lovett led all receivers with six catches for 89 yards.
- · Facing off against his former (and hometown) team, Kentucky quarterback Brock Vandagriff threw for 114 yards and ran for 26. Georgia sacked Vandagriff three times and forced a fumble on two of them, one of which the Bulldogs recovered and led to a field goal in the second quarter.
- Eight Bulldogs had at least five tackles, led by cornerback Daylen Everett and safety Malaki Starks with eight each. Georgia's defense has yet to allow a touchdown through three games.
- After punting a total of five times in Georgia's first two games, Brett Thorson punted six times against Kentucky. He averaged 49.5 yards per boot, with a long a 58. Seven of Thorson's 11 punts this season have been downed inside the opponent's 20-yard line.
- Not only has Georgia won 15 straight games against Kentucky, the Bulldogs have also won eight in a row in the Wildcats' stadium. Georgia is 22-4 all-time at Kroger Field.
- The captains against Kentucky were linebacker Smael Mondon Jr., safety Malaki Starks, running back Trevor Etienne and offensive lineman Tate Ratledge. Kentucky won the toss and deferred to the second half.



No. 4 ALABAMA 41, No. 2 GEORGIA 34 Sept. 28, 2024 • Bryant-Denny Stadium • Tuscaloosa, Ala.

TUSCALOOSA, Ala. — The No. 2-ranked Georgia football team suffered its first regular-season defeat since 2020 on Saturday night, falling 41-34 to No. 4 Alabama in a wild game in front of a crowd of 100,077 at Bryant-Denny Stadium and a national audience on ABC.

The Crimson Tide jumped out in front early with three first-quarter touchdowns, forcing the Bulldogs to play catch-up. Despite outscoring the Tide 27-11 in the second half, and briefly taking the lead late in the fourth quarter, the Bulldogs came up short in the end.

In a game with more than 1,000 yards of offense, Alabama finished with 547, while Georgia gained 519. Georgia's defense had allowed just 18 points on six field goals coming into the game, and the offense had zero turnovers through three games before committing four Saturday.

Quarterback Jalen Milroe scored on a seven-yard run for a Tide 7-0 lead with 10:11 left in the first quarter. Alabama went ahead 14-0 on a Milroe 16-yard touchdown pass to Jamarion Miller.

The Bulldogs' next drive ended when Domani Jackson intercepted a Carson Beck pass in Georgia territory and returned it to the UGA 22. Three plays later, Germie Bernard ran for a seven-yard touchdown and a 21-0 lead. Alabama scored again on its next drive when Milroe got free on fourth-and-1 and ran 36 yards for the touchdown and a 28-0 lead.

The Bulldog offense got going on its next possession, scoring on Trevor Etienne's seven-yard run to cut the lead to 28-7 with 6:43 left in the half. Alabama's final points of the half came on a safety, pushing the lead to 30-7 at halftime.

The Bulldogs cut Alabama's lead to 30-15 with 5:06 left in the third on a 12-yard touchdown catch by Arian Smith. Georgia converted two fourthdown plays on the drive and drew a penalty on Alabama on a third attempt. Beck hit Lawson Luckie in the end zone to convert the two-point attempt.

Alabama's Graham Nicholson kicked a 28-yard field goal with 1:23 to play in the third to push the Tide's lead to 33-15. Georgia cut the lead to 33-21 with 9:46 left in the game when Beck hit Luckie for an eight-yard touchdown.

Two big completions got the Bulldogs to the Tide 1 on their next drive. Beck connected with Cash Jones for a 30-yard gain, followed immediately by a 47-yard strike to Smith. Two plays later, Dillon Bell ran the ball in for a three-yard touchdown, trimming Alabama's lead to 33-27 with 5:39 to go.

Georgia's defense forced Alabama to punt on its next drive and the Bulldogs got the ball back at their 33 with a chance for the lead with 2:42 remaining. And on the first play, Beck hit Bell down the middle for a 67-yard touchdown to take a 34-33 lead with 2:31 remaining.

But the lead was short-lived. On the first play of Alabama's ensuing drive, Milroe connected with Ryan Williams for a 75-yard touchdown, and a successful two-point conversion made it 41-34 Tide with 2:18 to play.

Georgia had one last possession and drove into Alabama territory. On fourth-and-8 at the Tide 34, Beck hit Luckie for 14 yards to the 22. Beck's next pass was intercepted in the end zone with 43 seconds left.

Coach Kirby Smart said...

"In the second half, we played some tighter coverage. We made some stops. We possessed the ball on offense. When you make stops, you give yourself a chance."



Dan Jackson had a career-high 10 tackles and an interception.

SCORING SUMMARY

Georgia (3-1, 1-1)	0	7	8	19	=	34
Alabama (4-0, 1-0)	21	9	3	8	=	41

BAMA - Milroe 7 rush (Nicholson kick), 10:11, 1Q

BAMA - Miller 16 pass from Milroe (Nicholson kick), 4:39, 1Q

BAMA - Bernard 7 rush (Nicholson kick), 2:21, 1Q

BAMA - Milroe 36 rush (Nicholson kick), 12:24, 2Q

UGA - Etienne 7 rush (Woodring kick), 6:43, 2Q

BAMA - Safety, 1:39, 2Q

UGA - Smith 12 pass from Beck (Luckie pass from Beck), 5:06, 3Q

BAMA - Nicholson 28 field goal, 1:23, 3Q

UGA - Luckie 8 pass from Beck (pass failed), 9:46, 4Q

UGA - Bell 3 rush (Woodring kick), 5:39, 4Q

UGA - Bell 67 pass from Beck (run failed), 2:31, 4Q

BAMA - Williams 75 pass from Milroe (Bernard pass from Milroe), 2:18, 4Q

Weather: 71 degrees, clear and calm

GAME STATISTICS

	UGA	BAMA
First Downs	25	21
Rushing: AttYards	26-80	32-173
Passing: CompAttYds-Int	27-50-439-3	27-33-374-1
Total Plays-Total Net Yards	76-519	65-547
Fumbles: Number-Lost	3-1	1-0
Penalties: Number-Yards	6-50	10-90
Punts: Number-Yards (Avg.)	3-140 (46.7)	5-217 (43.4)
Kickoff Returns: Number-Yards (Av	/g.) 3-69 (23.0)	4-54 (13.5)
Time of Possession	27:26	32:34
Third Down Conversions	3 of 15	3 of 11
Fourth Down Conversions	5 of 5	1 of 2
Sacks By: Number-Yards	0-0	3-22

INDIVIDUAL LEADERS

Rushing	Att.	Yds.	TD	Long		
UGA - Trevor Etienne	12	55	1	12		
BAMA - Jalen Milroe	16	117	2	36		
Passing	Cmp.	Att.	Yds.	TD		
UGA - Carson Beck	27	50	439	3		
BAMA - Jalen Milroe	27	33	374	2		
Receiving	Rec.	Yds.	TD	Long		
UGA - Arian Smith	6	132	1	47		
BAMA - Ryan Williams	6	177	1	75		
Punting	No.	Yds.	Avg.	Long		
UGA - Brett Thorson	3	140	46.7	56		
BAMA - James Burnip	5	217	43.4	48		
Tackles	UT	AT	Tot.			
UGA - Dan Jackson	6	4	10			
BAMA - Deontae Lawson	7	3	10			

- The loss snapped a run of 42 consecutive regular-season wins, as well as 28 straight in SEC regular-season games, for the Bulldogs. Georgia's last regular-season loss came against Florida on Nov. 7, 2020. The game was the first regular-season loss for Georgia's 2024 senior class, which is now 45-3 overall and 39-1 in the regular season.
- After getting behind 28-0 and trailing 30-7 at halftime, the Bulldogs outscored Alabama 27-11 in the second half.
- Georgia and Alabama combined for more than 1,000 yards of offense, with the Tide gaining 547 and Georgia getting 519 after being held to just 153 in the first half.
- The Bulldogs had two receivers finish with at least 100 yards: Arian Smith caught six passes for a career-high 132 and Dillon Bell had five receptions for a career-high 100.
- Six Georgia defenders had at least five tackles, led by Dan Jackson's career-high 10 and Malaki Starks' eight. Jackson also intercepted the third pass of his career.
- The captains for the game were quarterback Carson Beck, running back Trevor Etienne, linebacker Jalon Walker and safety Malaki Starks. Georgia won the toss and deferred to the second half.

No. 5 GEORGIA 31, AUBURN 13 Oct. 5, 2024 • Dooley Field at Sanford Stadium • Athens

ATHENS, Ga. — Trevor Etienne rushed for two touchdowns, Carson Beck threw for two more, and the No. 5-ranked Georgia football team earned its eighth straight win over Auburn, 31-13, in front of a sellout, homecoming crowd of 93,033 at Sanford Stadium and a national audience on ABC.

Georgia finished with 381 yards, while the Tigers gained 337. Georgia now leads the all-time series with Auburn 65-56-8. Beck completed 23 of 29 passes for 240 yards and the two touchdowns, while Etienne did it all, rushing 16 times for 88 yards and the two TDs and catching six passes for 36. Defensive end Tyrion Ingram-Dawkins had a pair of sacks to help pace the strong showing from the defense.

The Bulldog offense got the scoring started with an 11-play, 75-yard drive that ended with an Etienne two-yard rush up the middle for a touchdown and a 7-0 lead with 6:24 remaining in the first quarter. Etienne had three rushes and two receptions on the drive, including a nine-yarder on a screen pass down to the 1-yard line.

The Tigers drove deep into Georgia territory on their next possession and had a first down at the 12. On third-and-6 at the 8, defensive end Mykel Williams tackled Thorne for a 1-yard loss. Auburn's Towns McGough kicked a 27-yard field goal to cut the Georgia lead to 7-3.

The second quarter was scoreless until the Bulldogs got the ball back with 1:02 on the clock. On first down at the Auburn 49, Beck hit Dominic Lovett for eight yards, followed by a one-yard completion to Etienne. On the next play, Etienne got loose on the right side for a 23-yard gain to the Tiger 17. Two plays later, Beck found Lovett on the left hash for an 11-yard touchdown, and a 14-3 lead.

Auburn managed to complete a couple of passes to get into field-goal range before halftime, and McGough's 54-yard attempt as time expired was blocked by safety Dan Jackson.

With 9:45 left in the third, Tigers running back Jarquez Hunter got free around the right side and went 38 yards for a touchdown, cutting the UGA lead to 14-10. But the game got no closer.

Georgia ran the ball on nine of 12 plays on the ensuing drive and scored a touchdown on Etienne's one-yard plunge. The back's second TD of the game pushed the Bulldogs' lead to 21-10 with 3:50 to play in the third.

Auburn got aggressive on its next possession and went for it on fourth and-1 at its 44-yard line. A Thorne run play was blown up from the start and linebacker Raylen Wilson got the tackle for a loss of four at the 40. Georgia took advantage of the great field position and later scored on a three-yard pass from Beck to Bell, making it a 28-10 game with 12:34 remaining.

The Tigers cut the lead to 28-13 with 7:38 left on McGough's 26-yard field goal. Auburn had a first-and-goal at the 10 but the Bulldog defense kept them out of the end zone. Kicker Peyton Woodring added a bit of insurance with a 47-yard field goal with 1:50 to make it 31-13.

Coach Kirby Smart said...

"I thought the run game was good for us. I thought we were really close to hitting those explosives, and I feel like we left more out there. We have good backs. ... A couple of those times I thought we could cash them in, but we did make a lot of plays in the run game."



Dillon Bell (86) caught a 3-yard touchdown in the fourth quarter.

SCORING SUMMARY

Auburn (2-4, 0-3)	3	0	7	3	=	13
Georgia (4-1, 2-1)	7	7	7	10	=	31

UGA - Etienne 2 rush (Woodring kick), 6:24, 1Q

AUB - McGough 27 field goal, :56, 1Q

UGA - Lovett 11 pass from Beck (Woodring kick), :17, 2Q

AUB - Hunter 38 rush (McGough kick), 9:45, 3Q

UGA - Etienne 1 rush (Woodring kick),3:50, 3Q

UGA - Bell 3 pass from Beck (Woodring kick), 12:34, 4Q

AUB - McGough 26 field goal, 7:38, 4Q

UGA - Woodring 47 field goal, 1:50, 4Q

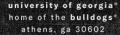
Weather: 82 degrees, sunny, wind 7 mph NE

GAME STATISTICS

	AUB	UGA
First Downs	18	21
Rushing: AttYards	31-137	37-141
Passing: CompAttYds-Int	16-27-200-0	23-29-240-0
Total Plays-Total Net Yards	58-337	66-381
Fumbles: Number-Lost	0-0	0-0
Penalties: Number-Yards	5-25	7-85
Punts: Number-Yards (Avg.)	3-119 (39.7)	3-127 (42.3)
Kickoff Returns: Number-Yards (A	vg.)5-102 (20.4)	2-25 (12.5)
Time of Possession	28:32	31:28
Third Down Conversions	4 of 13	7 of 13
Fourth Down Conversions	1 of 3	2 of 2
Sacks By: Number-Yards	2-16	3-19

INDI	VIDU	AL LE	ADER	15
Rushing	Att.	Yds.	TD	Long
AUB - Jarquez Hunter	13	91	1	38
UGA - Trevor Etienne	16	88	2	23
Passing	Cmp.	Att.	Yds.	TD
AUB - Payton Thorne	16	27	200	0
UGA - Carson Beck	23	29	240	2
Receiving	Rec.	Yds.	TD	Long
AUB - K. Lambert-Smith	7	95	0	23
UGA - Trevor Etienne	6	36	0	9
Punting	No.	Yds.	Avg.	Long
AUB - Oscar Chapman	3	119	39.7	46
UGA - Brett Thorson	3	127	42.3	44
Tackles	UT	AT	Tot.	
AUB - Dorian Mausi	6	2	8	
UGA - Dan Jackson	7	0	7	

- Trevor Etienne led the Bulldogs in rushing and receptions. On the ground, the running back had 16 carries for 88 yards and two touchdowns. Through the air, he caught six passes for 36 yards.
- Twenty Bulldogs had at least one tackle, including seven with three or more stops each. Safeties Dan Jackson and Malaki Starks led the way with seven and six, respectively. Jackson also blocked a 54-yard fieldgoal attempt on the final play of the first half. Georgia's defense held Auburn to a season-low 13 points.
- Saturday's win extended the Bulldogs run of consective wins between the hedges to 27 games, the longest streak in the FBS. It was also Georgia's eighth win in a row over the Tigers.
- With 1:50 to play in the game, kicker Peyton Woodring connected on a 47-yard field goal. The sophomore is 7-for-7 on field-goal attempts this season.
- The Bulldogs had one first-time starter against Auburn, redshirt sophomore center Drew Bobo, the son of John and Alice Sands Offensive Coordinator Mike Bobo.
- Defensive end Tyrion Ingam-Dawkins got the defense off to a good start with a five-yard sack on Auburn's first offensive play. He added another sack later in the first guarter.
- Georgia's captains against Auburn were linebacker CJ Allen, Jackson, offensive lineman Earnest Greene III and wide receiver Dillon Bell. Georgia won the toss and elected to defer to the second half.



No. 5 GEORGIA 41, MISS STATE 31

Oct. 12, 2024 • Dooley Field at Sanford Stadium • Athens

ATHENS, Ga. — Fifth-ranked Georgia amassed 605 yards of offense in a 41-31 win over Mississippi State in front of a sellout crowd of 93,033 at Sanford Stadium and a national audience on SEC Network.

Quarterback Carson Beck threw for a career-high 459 yards and three touchdowns, completing passes to 11 different receivers. Five different Bulldogs caught four or more passes; wideout Arian Smith had five for a career-high 134 yards and a touchdown.

On Georgia's second offensive play, a Beck pass was tipped and intercepted by cornerback Brice Pollock at the UGA 26-yard line. State's Kyle Ferrie later kicked a 47-yard field goal to put MSU ahead 3-0.

Georgia answered with a 10-play drive that ended with a 45-yard Peyton Woodring field goal to tie the game. Woodring later added a 32-yarder in the second quarter.

After the defense got another quick stop — State had a total of seven yards after three possessions — Georgia's offense drove 81 yards for the game's first touchdown. Branson Robinson put Georgia up 10-3 with a 5-yard run with 2:13 left in the quarter.

State cut the lead to 13-10 on a 24-yard touchdown pass from Michael Van Buren Jr. to Kelly Akharaiyi. Georgia produced some big plays of its own on the ensuing possession, and Beck hit Dillon Bell in the back of the end zone for a 31-yard score and a 20-10 lead.

Later in the second, Beck found Smith down the left hash for a 55-yard gain to the MSU 25. A few plays later, running back Cash Jones caught a direct snap in the backfield, handed the ball off to Beck, and the quarterback then lofted a pass to tight end Oscar Delp for a 17-yard gain to the 1. Tight end Lawson Luckie caught a 1-yard TD pass for a 27-10 lead.

Safety KJ Bolden picked off the first pass of his career on State's final drive of the half, giving UGA the ball at its 19 with 27 seconds left. Woodring attempted a 55-yard field goal as time expired but was wide left.

During the Bulldogs' first drive of the third, Beck hit tight end Ben Yurosek up the left side for a 29-yard gain, and on the next play, Beck found Smith for a 42-yard touchdown and a 34-10 lead.

State answered with a 19-yard rushing touchdown by Johnnie Daniels, cutting Georgia's lead to 34-17 with 8:27 left in the third. After another Beck interception, Van Buren hit running back Davon Booth for a touchdown on fourth-and-goal from the 2.

At the end of the 16-play, 81-yard drive that took 7:26 off the clock, running back Trevor Etienne plowed into the end zone from the 1 to give Georgia a 41-24 lead with 3:33 to play. Beck's 36th completion of the game, a 21-yarder to Bell on the left side to the MSU 4, gave the quarterback a new career-high in passing yardage and tied the school single-game record for completions.

State's final touchdown was a 35-yard completion to Akharaiyi with 1:47 remaining that made it a 41-31 game.

Coach Kirby Smart said...

"We started fast and did some good things. ... I thought we gave them 14 points on defense, and if you take those 14 points away, I feel pretty good about the game. But we absolutely just handed them 14."



Branson Robinson scored on a 5-yard run in the second quarter.

SCORING SUMMARY

Mississippi St. (1-5, 0-3	3) 3	7	14	7	=	31
Georgia (5-1, 3-1)	10	17	7	7	=	41

- MSU Ferrie 47 field goal, 12:05, 1Q
- UGA Woodring 45 field goal,7:09, 1Q
- UGA Robinson 5 rush (Woodring kick), 2:13, 1Q
- UGA Woodring 32 field goal, 10:51, 2Q

MSU - Akharaiyi 24 pass from Van Buren (Ferrie kick), 8:46, 2Q

- UGA Bell 31 pass from Beck (Woodring kick), 6:32, 2Q
- UGA Luckie 1 pass from Beck (Woodring kick), 1:56, 2Q
- MSU Daniels 19 rush (Ferrie kick), 8:27, 3Q

MSU - Booth 2 pass from Van Buren (Ferrie kick), 2:40, 3Q

UGA - Etienne 1 rush (Woodring kick), 3:33, 4Q

MSU - Akharaiyi 35 pass from Van Buren (Ferrie kick), xx, 4Q

Weather: Sunny, 77 degrees, wind 3 west

GAME STATISTICS

<u></u>					
	MSU	UGA			
First Downs	17	28			
Rushing: AttYards	26-79	29-146			
Passing: CompAttYds-Int	20-37-306-1	36-48-459-2			
Total Plays-Total Net Yards	63-385	77-605			
Fumbles: Number-Lost	0-0	1-0			
Penalties: Number-Yards	8-65	5-54			
Punts: Number-Yards (Avg.)	5-223 (44.6)	1-36 (36.0)			
Kickoff Returns: Number-Yards (Avg	.) 0-0	0-0			
Time of Possession	26:22	33:38			
Third Down Conversions	2-12	5-11			
Fourth Down Conversions	3-3	2-2			
Sacks By: Number-Yards	0-0	0-0			

INDIVIDUAL LEADERS

Rushing	Att.	Yds.	TD	Long
MSU - Davon Booth	10	32	0	18
UGA - Anthony Evans	1	52	0	52
Passing	Cmp.	Att.	Yds.	TD
MSU - Michael Van Buren	20	37	306	3
UGA - Carson Beck	36	48	459	3
Receiving	Rec.	Yds.	TD	Long
MSU - Kevin Coleman Jr.	8	103	0	42
UGA - Arian Smith	5	134	1	55
Punting	No.	Yds.	Avg.	Long
MSU - Nick Barr-Mira	5	223	44.6	56
UGA - Brett Thorson	1	36	36.0	36
Tackles	UT	AT	Tot.	
MSU - Stone Blanton	8	1	9	
UGA - Malaki Starks	7	0	7	

- With the win, Georgia extended its school-record win streak on Dooley Field to 28 games. The Bulldogs haven't lost between the hedges since 2019.
- Not only did Carson Beck throw for a career-high 459 yards, topping the 439 he threw for at Alabama this season, he also tied the Georgia single-game record for completions with 36.
- Kicker Peyton Woodring connected on attempts of 45 and 32 yards, making him 9-for-9 this season, before missing wide left on a 55-yard attempt at the end of the first half.
- This was the 27th meeting between Georgia and Mississippi State, and Georgia's 21st win. Georgia is now 13-2 in the battle of the Bulldogs in Athens, and has won five straight overall in the series.
- The Bulldogs wore green ribbon decals on their helmets to raise awareness that Mental Health Matters in conjunction with Hilinski's Hope, a national organization whose mission is to promote mental health support and suicide prevention for student-athletes.
- Georgia's captains were defensive lineman Nazir Stackhouse, linebacker Chaz Chambliss, running back Cash Jones and wide receiver Arian Smith. Georgia won the toss and deferred to the second half.

No. 5 GEORGIA 30, No. 1 TEXAS 15 Oct. 19, 2024 • DKR-Texas Memorial Stadium • Austin, Texas

AUSTIN, Texas — The fifth-ranked Georgia football team went on the road and knocked off top-ranked Texas, 30-15, in front of a sellout crowd of 105,215 at Darrell K Royal-Texas Memorial Stadium and a national audience on ABC.

The Bulldogs overcame three interceptions by Carson Beck thanks in large part to a defensive effort that largely held one of college football's top offenses — 43.2 points per game coming into the game — in check. Georgia finished with 10 tackles for loss and seven sacks, with linebacker Jalon Walker getting three sacks and a fumble recovery.

Georgia was held to 283 yards of offense and converted just 6 of 17 third-down attempts, but it made enough plays when it had to, including running back Trevor Etienne's three touchdown runs. And kicker Peyton Woodring connected on field goals from 33, 48 and 44 yards. Texas, which was held to 38 yards in the first half, finished with 259.

The win was No. 100 for Kirby Smart, who improved to 100-17 in his ninth season as Georgia's head coach.

Two of Beck's interceptions came in the first quarter, but the UGA defense didn't allow Texas to capitalize. Meanwhile, the Bulldogs forced their own turnover when cornerback Daylen Everette blitzed, sacked quarterback Quinn Ewers, forced a fumble, and recovered it at the Texas 13.

Georgia made the most of the turnover, scoring on a two-yard run by Etienne to take a 7-0 lead with six seconds left in the quarter. Etienne had 33 yards rushing and 23 receiving on seven touches in the opening quarter. Woodring's 33-yard field goal pushed the Bulldogs' lead to 10-0 with 10:46 left in the half.

Everette produced another turnover on Texas' next drive, intercepting Ewers at the Longhorn 34. Three plays later, after a 17-yard completion to Dominic Lovett, Etienne ran the ball in for a 15-yard touchdown. After another defensive stop, Woodring booted a 48-yard field goal to push the lead to 20-0.

Later in the half, Damon Wilson II sacked Arch Manning and forced a fumble that Walker recovered at the Texas 30 with 25 seconds left. Georgia then closed out the half with a 44-yard Woodring field goal to go up 23-0.

The Longhorns' first drive of the second half ended with a two-yard touchdown pass to Isaiah Bond, followed by a successful two-point attempt, cutting the Georgia lead to 23-8. Late in the third, after a controversial UT interception, Ewers hit Jaydon Blue for a 17-yard touchdown, cutting the lead to 23-15.

Georgia's final touchdown came on fourth down at the 1, when Etienne scored to make it 30-15 with 12:04 remaining. The Bulldog defense held off the Longhorns the rest of the way.

Coach Kirby Smart said...

"It's pretty cool to hit that number (100 wins) because when I started I thought that was unreachable, unattainable. Now in 10 years, 9 years, I don't know how many years it is, we get there. It's a credit to this university and the support we have that we've been able to do that."



Jalon Walker led the defense with three sacks and a fumble recovery.

SCORING SUMMARY

Georgia (6-1, 4-1)	7	16	0	7	=	30
Texas (6-1, 2-1)	0	0	15	0	=	15

UGA - Etienne 2 rush (Woodring kick), :06, 1Q

UGA - Woodring 33 field goal, 20:46, 2Q

UGA - Etienne 15 rush (Woodring kick), 8:30, 2Q

UGA - Woodring 48 field goal, 4:43, 2Q

UGA - Woodring 44 field goal, :00, 2Q

UT - Bond 2 pass from Ewers (Bond pass from Ewers), 10:57, 3Q

UT - Blue 17 pass from Ewers (Auburn kick), 2:12, 3Q

UGA - Etienne 1 rush (Woodring kick), 12:04, 4Q

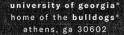
Weather: Clear, 81 degrees

GAME STATISTICS

	UGA	UT
First Downs	14	19
Rushing: AttYards	30-108	27-29
Passing: CompAttYds-Int	23-41-175-3	28-49-230-1
Total Plays-Total Net Yards	71-283	76-259
Fumbles: Number-Lost	0-0	3-3
Penalties: Number-Yards	7-78	8-40
Punts: Number-Yards (Avg.)	4-216 (54.0)	5-219 (43.8)
Kickoff Returns: Number-Yards (A	Avg.) 1-11 (11.0)	2-36 (18.0)
Time of Possession	30:26	29:34
Third Down Conversions	6-17	2-15
Fourth Down Conversions	1-2	1-5
Sacks By: Number-Yards	7-59	1-2

INDI	VIDU	AL LE	ADER	25
Rushing	Att.	Yds.	TD	Long
UGA - Trevor Etienne	19	87	3	18
UT - Quintrevion Wisner	15	52	0	10
Passing	Cmp.	Att.	Yds.	TD
UGA - Carson Beck	23	41	175	0
UT - Quinn Ewers	25	43	211	2
Receiving	Rec.	Yds.	TD	Long
UGA - Arian Smith	6	32	0	21
UT - Jaydon Blue	7	48	1	17
Punting	No.	Yds.	Avg.	Long
UGA - Brett Thorson	4	216	54.0	58
UT - Ian Ratliff	5	219	43.8	52
Tackles	UT	AT	Tot.	
UGA - Jalon Walker	7	0	7	
UT - Michael Taafe	7	2	9	

- Georgia's defense spent a lot of time in Texas' backfield, sacking the quarterback seven times and finishing with 10 tackles for loss. Linebacker Jalon Walker led the way with three sacks, four QB hurries and seven tackles. Defensive lineman Mykel Williams added two sacks and a forced fumble. Cornerback Daylen Everette added a sack, a forced fumble, a fumble recovery, seven tackles and an interception.
- Running back Trevor Etienne paced the Bulldog offense with 110 yards of total offense and three touchdowns. He left his mark on the game early with 33 yards rushing and 23 receiving on seven touches in the opening quarter.
- At halftime, Georgia had 170 yards of offense to just 38 for Texas. The Bulldogs held UT to just 1.1 yards per play in the half and got stops for loss on seven of the Longhorns' 34 offensive plays, with five sacks.
- Georgia has now won 45 of its past 46 games including 31 of its past 32 SEC regular season games. The Bulldogs are 52-3 in their last 55 games. With the latest victory, Georgia's 2024 senior class improves to 48-3 overall and 42-1 in the regular season.
- Punter Brett Thorson averaged 54 yards on four punts, with two returned for minus-9 yards. Georgia has not allowed a positive yard on a return this season.
- Georgia's captains were quarterback Carson Beck, safety Malaki Starks, Walker and Etienne. The Longhorns won the toss and elected to defer to the second half.



No. 2 GEORGIA 34, FLORIDA 20

Nov. 2, 2024 • EverBank Stadium • Jacksonville, Fla.

JACKSONVILLE, Fla. — The No. 2-ranked Georgia football came up with several big plays late in the game to knock off Florida, 34-20, on Saturday afternoon in front of a crowd of 73,607 at EverBank Stadium and a national audience on ABC.

With the game tied 20-20, Georgia quarterback Carson Beck connected with wide receiver Dominic Lovett for a 10-yard touchdown with 4:01 to go. That was followed soon after by an interception by linebacker CJ Allen, and Dwight Phillips, Jr. later scored on a 4-yard run to seal the victory.

The Bulldogs moved the ball all the way down to the Florida 5-yard line on their second drive of the game before having to settle for a 23-yard Peyton Woodring field goal and a 3-0 lead with 2:10 left in the first guarter.

Florida produced the first turnover of the game early in the second quarter, intercepting a Beck pass at the Georgia 43. On the next play, Gator quarterback DJ Lagway hit wideout Aidan Mizell for a 43-yard touchdown and a 7-3 Florida lead with 13:42 left in the half.

The Gators picked off another Beck pass on Georgia's next drive, taking over at the Florida 49. The Gators drove inside the 15 before the Bulldog defense forced them to settle for a 32-yard Trey Smack field goal.

With 43 seconds left in the half, Woodring kicked a 53-yard field goal to cut the Florida lead to 10-6. The Gators, playing with backup quarterback Aidan Warner after Lagway left the game earlier in the quarter with an injury, answered with a 53-yarder from Smack to make it 13-6 Florida at halftime.

The Gators forced another turnover over on Georgia's first drive of the third, intercepting Beck, who was hit as he threw, for the third time. The Bulldog defense forced a quick three-and-out, with cornerback Daylen Everette tackling Warner for a 3-yard loss on third down, to get the ball back.

Georgia then tied things up 13-13 with 7:01 left in the third. Beck completed passes of 9 and 17 yards to Lovett, Dillon Bell ran 33 yards to the Florida 15 and later caught an 11-yard pass to the 2, and Frazier capped the drive with a 2-yard touchdown run.

Florida's next drive ended with a bad snap on a long field-goal attempt, with the Gators losing 31 yards on the play and Georgia taking over at the Florida 36. The Bulldogs then went ahead 20-13 on a 22-yard touchdown catch by Cash Jones out of the backfield.

The Gators tied the game on a 15-yard Ja'Kobi Jackson touchdown run, making it 20-20 with 7:29 remaining. Georgia then drove 75 yards in seven plays and scored on the 10-yard touchdown pass from Beck to Lovett. Earlier in the drive, facing a third-and-7 at the Bulldog 28, Beck connected with Arian Smith for a 34-yard gain to the Gator 38. That was followed by a 21-yard completion to Lawson Luckie down to the 17.

Allen picked off Warner on Florida's next drive, and Phillips ran the ball in soon after to put the game away with 3:03 remaining.

Coach Kirby Smart said...

"The difference in the game was our fans gave us some momentum, gave us some energy there, (and we) had some big defensive stops. Obviously you cannot turn the ball over and beat good teams. And make no mistake about it, Florida's a much improved team."



Dominic Lovett had seven catches for 52 yards and a touchdown.

SCORING SUMMARY

Florida (4-4, 2-3)	0	13	0	7	=	20
Georgia (7-1, 5-1)	3	3	14	14	=	34

UGA - Woodring 23 field goal, 2:10, 1Q

UF - Mizell 43 pass from Lagway (Smack kick), 13:42, 2Q UF - Smack 32 field goal, 7:22, 2Q

UGA - Woodring 53 field goal, :43, 2Q

UF - Smack 53 field goal, :03, 2Q

UGA - Frazier 2 rush (Woodring kick), 7:01, 3Q

UGA - Jones 22 pass from Beck (Woodring kick), 1:20, 3Q

UF - Jackson 15 rush (Smack kick), 7:29, 4Q

UGA - Lovett 10 pass from Beck (Woodring kick), 4:01, 4Q

UGA - Phillips 4 rush (Woodring kick), 3:03, 4Q

Weather: 82 degrees, sunny, wind SW 11 mph

GAME STATISTICS

	UF	UGA
First Downs	13	26
Rushing: AttYards	38-115	33-146
Passing: CompAttYds-Int	9-30-113-1	25-40-309-3
Total Plays-Total Net Yards	68-228	73-455
Fumbles: Number-Lost	2-1	0-0
Penalties: Number-Yards	5-42	5-48
Punts: Number-Yards (Avg.)	8-393 (49.1)	5-210 (42.0)
Kickoff Returns: Number-Yards (A	vg.)2-34 (17.0)	1-4 (4.0)
Time of Possession	26:25	33:30
Third Down Conversions	3-16	4-11
Fourth Down Conversions	2-4	0-0
Sacks By: Number-Yards	2-16	2-10

INDIVIDUAL LEADERS

Rushing	Att.	Yds.	TD	Long
UF - Ja'Kobi Jackson	12	74	1	18
UGA - Nate Frazier	19	82	1	11
Passing	Cmp.	Att.	Yds.	TD
UF - Aidan Warner	7	22	66	0
UGA - Carson Beck	25	40	309	2
Receiving	Rec.	Yds.	TD	Long
UF - Aidan Mizell	4	66	1	43
UGA - Dominic Lovett	7	52	1	17
Punting	No.	Yds.	Avg.	Long
UF - Jeremy Crawshaw	8	393	49.1	59
UGA - Brett Thorson	5	210	42.0	51
Tackles	UT	AT	Tot.	
UF - Trikweze Bridges	4	4	8	
UGA - CJ Allen	3	5	8	

- Georgia has now won 46 of its past 47 games, including 32 of its past 33 SEC regular-season games. The Bulldogs are 53-3 in their last 56 games. With the latest victory, Georgia's 2024 senior class improves to 49-3 overall and 43-1 in the regular season.
- Linebacker CJ Allen led the Bulldogs with eight tackles and picked off the first pass of the sophomore's career. Allen's late INT set up two firsts for freshman running back Dwight Phillips, Jr., who soon after scored his first touchdown, a 4-yarder, on the first carry of his career.
- Another freshman, Nate Frazier, carried the bulk of the load in the rushing attack, gaining 82 yards on 19 carries and scoring on a 2-yard rush to tie the game at 13 in the third quarter.
- This game was the third time this season at the Bulldogs were held to just two field goals in the first half. It also happened in the opener against Clemson and against Kentucky. Georgia won all three games.
- Peyton Woodring is now 14 of 15 on field-goal attempts this season.
- Georgia now leads the all-time series with Florida 57-44-2, including 50-41-2 in Jacksonville. Along with winning four straight in the series, the Bulldogs have won seven of the last eight.
- Georgia's captains against the Gators were quarterback Carson Beck, offensive lineman Tate Ratledge, Allen and outside linebacker Chaz Chambliss. Florida won the coin toss and deferred to the second half.

No. 16 OLE MISS 28, No. 3 GEORGIA 10 Nov. 9, 2024 • Vaught-Hemingway Stadium • Oxford, Miss.

OXFORD, Miss. — The No. 3-ranked Georgia football team fell to No. 16 Ole Miss, 28-10, on a rainy Saturday afternoon in front of a crowd of 68,126 at Vaught-Hemingway Stadium and a national audience on ABC.

The Bulldogs went ahead 7-0 early but struggled to get much going after that, suffering a second regular-season loss for the first time since 2020. Quarterback Carson Beck completed 20 of 31 passes for 185 yards, while the Georgia rushing attack was held to 76 yards on 31 attempts.

The Georgia defense got off to a great start, stopping Rebel quarterback Jaxson Dart for a 1-yard run on the first play, sacking him for a loss of 6 on the second, and then safety Dan Jackson intercepted a Dart pass at the Rebel 34 and returned it 13 yards to the 21 on the third play.

Georgia's offense took full advantage of the turnover. Trevor Etienne ran the ball four times in a row to get to the Rebel 4. Later, on fourth-and-goal at the 2, Nate Frazier ran the ball in on the right side for a touchdown and a 7-0 lead with 10:32 left in the opening quarter.

Austin Simmons took over at quarterback for Ole Miss on its second drive and led the Rebels 75 yards for a touchdown. The Rebels converted a fourth-and-1 at the Georgia 44 and later scored on a 9-yard run by Ulysses Bentley, tying the game with 6:53 to play in the first.

Dart returned for the Rebels' third drive and led them down to the UGA 6-yard line, where the Bulldogs forced Ole Miss to settle for a 33-yard Caden Davis field goal and a 10-7 Rebel lead with 3:01 on the clock.

The Rebels added a 43-yard Davis field goal with 12:12 left in the half to push their lead to 13-7. Ole Miss later got a 53-yard Davis field goal to make it 16-7 with 2:55 to play until halftime.

Georgia opened the second half with a 70-yard drive that included four plays of at least 12 yards, but the Bulldogs ultimately had to settle for a 23-yard Peyton Woodring field goal that cut the Rebels' lead to 16-10.

Ole Miss answered with a 75-yard touchdown drive that ended with a 10-yard pass to Antwane Wells in the back of the end zone. Georgia stopped the two-point attempt, holding the Rebels' lead to 22-10.

After being held to 69 yards in the first half, Georgia gained 138 in the third quarter, but only managed a field goal. The Bulldogs had the ball as the fourth began and moved the ball down to the Rebel 27, but a fourthand-10 Beck pass was tipped and intercepted with 7:22 left in the game.

Ole Miss added a 25-yard Davis field goal with 3:22 remaining to extend the Rebels' lead to 25-10. Ole Miss sacked and stripped Beck on Georgia's next drive, recovering the fumble at the Georgia 19. The Rebels tacked on a 32-yard Davis field goal with 1:11 remaining to make it 28-10.

Linebacker CJ Allen led the Georgia defense with eight tackles and two QB hurries. Linebacker Jalon Walker and defensive back Malaki Starks had six tackled each.

Coach Kirby Smart said...

"We obviously struggled in a lot of areas. We had miscues, mistakes, penalties, things that are really hard to overcome, especially when you play a really good football team — and they are."



Trevor Etienne and the Georgia ground attack were held to 59 yards.

SCORING SUMMARY

Georgia (7-2, 5-2)	7	0	3	0	=	10
Ole Miss (8-2, 4-2)	10	6	6	6	=	28

UGA - Frazier 2 rush (Woodring kick), 10:32, 1Q OM - Bentley 9 rush (Davis kick), 6:53, 1Q OM - Davis 33 field goal, 3:01, 1Q

OM - Davis 43 field goal, 12:12, 2Q

OM - Davis 53 field goal, 2:55, 2Q

UGA - Woodring 23 field goal, 9:44, 3Q

OM - Wells 10 pass from Dart (pass failed), 6:10, 3Q

OM - Davis 24 field goal, 3:22, 4Q

OM- Davis 32 field goal, 1:11, 4Q

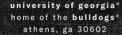
Weather: Rain, 67 degrees, wind SE 6 mph

GAME STATISTICS

	UGA	OM
First Downs	16	19
Rushing: AttYards	33-59	36-134
Passing: CompAttYds-Int	20-31-186-1	18-28-263-1
Total Plays-Total Net Yards	64-245	64-397
Fumbles: Number-Lost	4-2	0-0
Penalties: Number-Yards	4-20	3-30
Punts: Number-Yards (Avg.)	4-172 (43.0)	2-108 (54.0)
Kickoff Returns: Number-Yards (Av	/g.) 1-5 (5.0)	0-0
Time of Possession	32:15	27:45
Third Down Conversions	6-14	4-13
Fourth Down Conversions	1-3	1-1
Sacks By: Number-Yards	1-6	5-40

INDI	VIDU/	AL LE	ADER	25
Rushing	Att.	Yds.	TD	Long
UGA - Nate Frazier	12	47	1	8
OM - Jaxson Dart	8	50	0	28
Passing	Cmp.	Att.	Yds.	TD
UGA - Carson Beck	20	31	186	0
OM — Jaxson Dart	13	22	199	1
Receiving	Rec.	Yds.	TD	Long
UGA - Dominic Lovett	4	41	0	20
OM - Cayden Lee	4	81	0	26
Punting	No.	Yds.	Avg.	Long
UGA - Brett Thorson	4	172	43.0	48
OM - Fraser Masin	2	108	54.0	65
Tackles	UT	AT	Tot.	
UGA - CJ Allen	7	1	8	
OM - TJ Dottery	5	5	10	

- Senior Tate Ratledge returned to start at right guard, his first start since the Kentucky game on Sept. 14. He missed the next four games with an ankle injury and then saw action last week versus Florida. Also of note, senior linebacker Smael Mondon Jr., saw his first action after missing the past four games due to injury.
- The Bulldog offense turned the ball over three times, but the defense limited Ole Miss to just three points off those takeaways. Georgia has scored 55 points off 12 turnovers this season, while its opponents have scored 37 points off 15 turnovers
- Kicker Peyton Woodring's 23-yard field goal in third quarter was his 15th make in 16 attempts this season. The sophomore is 36-for-41 in his career.
- Dominic Lovett led the receivers with four catches for 41 yards, while four other Bulldogs had three receptions. Nine players had at least one catch.
- Ole Miss' Micah Davis had a 2-yard return after a 48-yard Brett Thorson punt in the first quarter. It was the first punt return for positive yards that Georgia has allowed all season.
- The captains for the game were wide receiver Dillon Bell, linebacker Jalon Walker, defensive lineman Mykel Williams and tight end Ben Yurosek. The Bulldogs won the toss and deferred to the second half.



No. 12 GEORGIA 31, No. 7 TENNESSEE 17 Nov. 16, 2024 • Dooley Field at Sanford Stadium • Athens

ATHENS, Ga. — The No. 12-ranked Georgia football team rallied from a 10-0 deficit and held No. 7 Tennessee scoreless in the second half in the Bulldogs' 31-17 win in front of a sellout crowd of 93,033 at Sanford Stadium and a national audience on ABC.

Quarterback Carson Beck paced the Bulldogs offense with 347 yards passing, throwing a pair of first-half touchdown passes to tight end Oscar Delp and running for the go-ahead score in the third quarter. Beck completed passes to 10 different receivers, with tight ends Ben Yurosek and Delp combining for nine receptions for 106 yards.

Relying heavily on the passing attack, Georgia finished with 453 yards of offense while holding Tennessee to 313 yards, more than 150 below the Vols' average. Linebackers Jalon Walker and Smael Mondon Jr. and defensive back KJ Bolden all had eight tackles. Linebacker Chaz Chambliss added a pair of sacks.

The Volunteers went ahead on their first drive, scoring on third-andgoal at the 1 when tight end Miles Kitselman lined up in the backfield, took the handoff and dove over the pile for a 7-0 Tennessee lead.

Later in the first, Georgia punter Brett Thorson saved a touchdown with an open-field tackle after a 26-yard return. The Vols started their next drive at the UGA 37, but they didn't get much closer. The defense forced Tennessee to settle for a 52-yard Max Gilbert field goal and a 10-0 lead.

On the second play of the second quarter, Beck scrambled for 14 yards to the 21. Two plays later, he found Delp in the back of the end zone for a touchdown, cutting the UT lead to 10-7 with 13:30 until halftime.

After a defensive stop, the Bulldog offense embarked on one of the more unusual drives of the season. There was a fumble that the officials after review ruled an incomplete pass, and then wideout Arian Smith caught a pass, fumbled and then recovered the ball about 10 yards down field, making it a 23-yard gain. Beck later found Delp in the back of the end zone for a 4-yard touchdown and a 14-10 lead.

Tennessee answered with a touchdown drive of its own, going ahead 17-14 with 1:54 to play in the half on Dylan Sampson's 27-yard run. Georgia was able to drive into Tennessee territory and tie the game 17-17 on Peyton Woodring's 36-yard field goal with 5 seconds to play in the half.

Georgia went on a long drive to take the lead in the third quarter, covering 87 yards in 12 plays. Beck ran through a big hole in the middle for the touchdown and a 24-17 lead — it's the first time the Vols have yielded more than 18 points all season — with 5:32 remaining in the period.

Frazier scored on a 2-yard run with 2:26 remaining in the game to put the Bulldogs ahead 31-17, capping a clock-bleeding drive that covered 92 yards in 12 plays.

Coach Kirby Smart said...

"It was probably the best atmosphere that I've ever been a part of for a game like this. It was better than Notre Dame (in 2019) to me. It was a more meaningful game, a conference game at the end of the year. The crowd was electric."



Tight end Ben Yurosek led the Bulldogs with five receptions.

SCORING SUMMARY

Tennessee (8-2, 5-2)	10	7	0	0	=	17
Georgia (8-2, 6-2)	0	17	7	7	=	31

UT - Kitselman 1 rush (Gilbert kick), 10:09, 1Q

UT - Gilbert 52 field goal, :43, 1Q

UGA - Delp 19 pass from Beck (Woodring kick), 13:30, 2Q

UGA - Delp 4 pass from Beck (Woodring kick),6:36, 2Q

UT - Sampson 27 rush (Gilbert kick), 1:54, 2Q

UGA - Woodring 36 field goal, :05, 2Q

UGA - Beck 10 rush (Woodring kick), 5:32, 3Q

UGA - Frazier 2 rush (Woodring kick), 2:26, 4Q

Weather: Clear, 55 degrees, wind South 1 mph

GAME STATISTICS

	UT	UGA
First Downs	20	25
Rushing: AttYards	39-152	31-106
Passing: CompAttYds-Int	20-33-167-0	25-40-347-0
Total Plays-Total Net Yards	72-319	71-453
Fumbles: Number-Lost	1-1	1-0
Penalties: Number-Yards	9-70	7-59
Punts: Number-Yards (Avg.)	5-210 (42.0)	4-177 (44.2)
Kickoff Returns: Number-Yards (Avg.) 1-13 (13.0)	1-16 (16.0)
Time of Possession	29:31	30:29
Third Down Conversions	10-18	8-14
Fourth Down Conversions	1-2	0-0
Sacks By: Number-Yards	0-0	5-19

INDI	VIDU	AL LE	ADER	15
Rushing	Att.	Yds.	TD	Long
UT - Dylan Sampson	19	101	1	27
UGA - Nate Frazier	29	68	1	16
Passing	Cmp.	Att.	Yds.	TD
UT - Nico lamaleava	20	33	167	0
UGA - Carson Beck	25	40	347	2
Receiving	Rec.	Yds.	TD	Long
UT - Squirrel White	6	45	0	17
UGA - Ben Yurosek	5	51	0	21
Punting	No.	Yds.	Avg.	Long
UT - Jackson Ross	5	210	42.0	53
UGA - Brett Thorson	4	177	44.2	53
Tackles	UT	AT	Tot.	
UT - Will Brooks	7	0	7	
UGA - Smael Mondon Jr.	7	1	8	

- The win was the Bulldogs' eighth in a row over the Volunteers, who went ahead 10-0 in the first quarter and were outscored 31-7 the rest of the way. Tennessee's last win the series came in 2016 in Athens, on a Hail Mary on the game's final play.
- Georgia's defense held the Vols to 313 yards just 235 after Tennessee's opening drive which was well below the Vols' average of 471.6 coming into the game. The Bulldogs also held UT well below its scoring average of 37.6 points per game.
- Georgia's defense sacked quarterback Nico lamaleava five times, with linebacker Chaz Chambliss getting two and linebackers Jalon Walker, Smael Mondon, Jr. and Damon Wilson II getting one each.
- With the victory, the 2024 senior class is an FBS-leading 50-4 which ties the school mark set by the 2023 Bulldog seniors who finished with a 50-4 record over their four seasons.
- The Bulldogs' TD drives covered 75, 84, 87 and a season-long 92 yards
- Sophomore Monroe Freeling made his first career start at left tackle, joining left guard Dylan Fairchild, center Jared Wilson, right guard Tate Ratledge and right tackle Xavier Truss on the offensive line. Fairchild and Truss are the only Bulldog linemen to start every game this season.
- Georgia's captains were wide receiver Dominic Lovett, offensive lineman Tate Ratledge, linebacker CJ Allen and linebacker Chaz Chambliss. Tennessee won the toss and deferred to the second half.

No. 10 GEORGIA 59, UMASS 21 Nov. 23, 2024 • Dooley Field at Sanford Stadium • Athens

ATHENS, Ga. — The No. 10-ranked Georgia football team extended its school-record home winning streak to 30 games on Saturday with a 59-21 victory over UMass in front of a sellout crowd of 93,033 at Sanford Stadium and a national audience on SEC Network.

The Bulldogs celebrated Senior Day on Dooley Field prior to kickoff, and with the win the 2024 senior class became the most successful in program history with its 51st victory.

Georgia quarterback Carson Beck threw four touchdown passes and 297 yards. Running back Nate Frazier finished with career-highs in yards (136), touchdowns (3) and carries (21). Georgia ended up with 550 yards of offense to the Minutemen's 351.

On their first drive, the Minutemen got a 38-yard run from quarterback Ahmad Haston and CJ Hester later scored on a 1-yard run for a 7-0 lead. Georgia soon tied the game on tight end Oscar Delp's a 17-yard touchdown catch. Georgia's next drive featured a 49-yard completion from Beck to Arian Smith — plus a 15-yard penalty on UMass for roughing the passer. Later, on fourth-and-4 at the 8, Beck hit Cash Jones out of the backfield for an easy touchdown and a 14-7 lead.

The Bulldog offense was soon back on the field after defensive back KJ Bolden forced a fumble and linebacker Raylen Wilson recovered it at the UMass 28. A few plays later, senior wideout Dominic Lovett hauled in a 15-yard touchdown pass in the left corner of the end zone.

On their next drive, the Minutemen converted a pair of fourth-down plays and Jalen John capped a 14-play drive with a 3-yard touchdown run, cutting the UGA lead to 21-14 with 1:55 left in the half.

Beck led the Bulldogs on a quick scoring drive before halftime. Beck ran for 10 on one play, completed a 20-yard pass to wideout Cole Speer on another, and found Smith for a 34-yard touchdown down the middle with 43 seconds left for a 28-14 lead at halftime.

Georgia got a 53-yard Peyton Woodring field goal to start the third quarter, extending the lead to 31-14. UMass only needed two plays to answer with a touchdown. Quarterback AJ Hairston hit wideout Jakobie James-Keeney for a 75-yard score to cut Georgia's lead to 31-21.

Frazier did much of the work on Georgia's next drive, including scoring on a 9-yard run to push the Bulldog lead to 38-21. Despite fumbling twice on its next drive, Georgia was able to go ahead 45-21 on a 15-yard touchdown run by Frazier.

Frazier added a third touchdown, this one a 2-yarder, to make it 52-21 with 6:33 remaining. After linebacker Gabe Harris' sack and strip of the quarterback, linebacker Chris Cole returned the fumble 28 yards for the first defensive touchdown of the season for the Bulldogs.

Coach Kirby Smart said...

"We were able to run the ball. When you can run the ball efficiently and you can throw and convert third downs, you're going to be really good — and we were able to run the ball and control the line of scrimmage."



Nate Frazier ran for 136 yards and three touchdowns in the win.

SCORING SUMMARY

UMass (2-9)	7	7	7	0	=	21
Georgia (9-2)	7	21	17	14	=	59

MASS - Hester 1 rush (Lurie kick), 9:15, 1Q

UGA - Delp 17 pass from Beck (Woodring kick), 5:05, 1Q

UGA - Jones 8 pass from Beck (Woodring kick), 10:30, 2Q

UGA - Lovett 15 pass from Beck (Woodring kick), 8:56, 2Q

- MASS John 3 rush (Lurie kick), 1:55, 2Q
- UGA Smith 34 pass from Beck (Woodring kick), :43, 2Q
- UGA Woodring 53 field goal, 13:08, 3Q

MASS - Keeney-James 75 pass from Hairston (Lurie kick), 12:53, 3Q

- UGA Frazier 9 rush (Woodring kick), 8:44, 3Q
- UGA Frazier 15 rush (Woodring kick), 1:39, 3Q
- UGA Frazier 2 rush (Woodring kick), 6:33, 4Q

UGA - Cole 28 fumble return (Woodring kick), 3:28, 4Q

Weather: Sunny, 58 degrees, 10 mph west wind

GAME STATISTICS

	MASS	UGA
First Downs	14	34
Rushing: AttYards	40-226	37-208
Passing: CompAttYds-Int	8-17-125-0	23-35-342-0
Total Plays-Total Net Yards	57-351	72-550
Fumbles: Number-Lost	3-2	2-0
Penalties: Number-Yards	3-40	1-5
Punts: Number-Yards (Avg.)	4-145 (36.3)	0-0
Kickoff Returns: Number-Yards (A	Avg.) 2-47 (23.5)	1-19 (19.0)
Time of Possession	30:04	29:56
Third Down Conversions	3-11	4-9
Fourth Down Conversions	3-3	3-4
Sacks By: Number-Yards	1-10	4-40

INDIVIDUAL LEADERS

Rushing	Att.	Yds.	TD	Long
MASS - Jalen John	9	107	1	68
UGA - Nate Frazier	21	136	3	19
Passing	Cmp.	Att.	Yds.	TD
MASS - AJ Hairston	7	16	121	1
UGA - Carson Beck	20	31	297	4
Receiving	Rec.	Yds.	TD	Long
MASS - J. Keeney-James	3	101	1	75
UGA - Lawson Luckie	4	60	0	23
Punting	No.	Yds.	Avg.	Long
MASS - CJ Kolodziey	4	145	36.3	45.0
UGA - Brett Thorson	0	0	0	0
Tackles	UT	AT	Tot.	
MASS - Jalen Stewart	6	1	7	
UGA - Mykel Williams	5	0	5	

- Georgia's 2023 senior class finished its four-year run with a then-schoolrecord (and FBS-leading) mark of 50-4. The 2024 seniors are now the top Bulldogs with a four-year record of 51-4.
- Running back Nate Frazier ran for a career-high 136 yards and scored a career-high three touchdowns, while fellow freshmen Chauncey Bowens and Dwight Phillips, Jr., combined for 46 yards on seven attempts.
- The win was Georgia's 30th in a row on Dooley Field, a streak that's the longest in program history and the longest active run in the FBS. The streak began in 2019 with a 21-0 win over Kentucky. The Bulldogs are 5-0 at home this season. The Bulldogs are now 37-2 in non-conference games under coach Kirby Smart, including 25 wins in a row.
- After finishing 3-for-4 on fourth-down attempts against UMass, the Bulldogs are now 15 of 20 with four TDs when going for it this season.
- Georgia did not punt in a game for the first time since an Oct. 14, 2023 win over Vanderbilt. Brett Thorson ranks third in the SEC with a net average of 43.5 yards per punt.
- The captains for Georgia were offensive linemen Xavier Truss and Jared Wilson, safety Dan Jackson and defensive end Mykel Williams. Georgia won the toss and deferred to the second half.