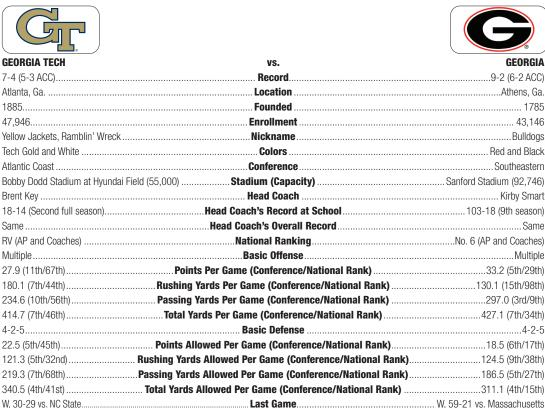
IRGIA TE

132[№] SEASON • 4 NATIONAL CHAMPIONSHIPS • 15 CONFERENCE CHAMPIONSHIPS • 46 BOWL APPEARANCES • 26 BOWL VICTORIES

GEORGIA TECH (7-4, 5-3 ACC) AT NO. 6 GEORGIA (9-2, 6-2 SEC)

FRIDAY, NOVEMBER 29, 2024 • 7:30 P.M. ET • ATHENS, GA. • SANFORD STADIUM

MATCHUP AT A GLANCE



TOP STORYLINES

• Georgia Tech travels to Athens, Ga. for the 118th edition of Clean, Old-Fashioned Hate versus archrival and No. 6-ranked Georgia on Friday night.

• This year's matchup marks only the second time in the 118-game history of the Georgia Tech-Georgia rivalry - which dates back to 1893 - that the teams will square off on a Friday. The previous Friday matchup came on Nov. 25, 1994 in Athens.

• While Georgia has won 18 of the last 21 matchups in the rivalry, the Yellow Jackets' most recent success in the series has come in Athens, where Tech has won twice in its last four trips and three times in its last seven visits.

• The Yellow Jackets are facing their third top-10 opponent of the season. Tech is 2-0 in its previous two matchups against top-10 teams - a 24-21 win over then-No. 10-ranked Florida State in the season opener in Dublin, Ireland on Aug. 24 and a 28-23 triumph over then-No. 4 Miami (Fla.) on Nov. 9. The Jackets are one of only 12 unranked teams that have beaten a top-10 opponent this season, and the only unranked squad that has done it twice.

• With a win on Friday, this season's Yellow Jackets would become only the second team in Georgia Tech history with three wins over top-10 opponents in one season. The 1959 Jackets defeated No. 6 SMU (16-12), No. 6 Clemson (16-6) and No. 8 Tennessee (14-7) in three-consecutive weeks - Sept. 26, Oct. 3 and Oct. 10, 1959

• With seven regular-season victories (its most since 2017), Georgia Tech has clinched back-to-back winning seasons for the first time since 2013 and 2014.

SERIES HISTORY	GT trails 71-41-5 (Georgia: W6) GT trails 26-39-4
Series Record (Streak):	GT trails 71-41-5 (Georgia: W6)
at Georgia Tech:	GT trails 26-39-4
at Georgia:	GT trails 15-32-1
Neutral Sites:	None b. 1 UGA 31, GT 23 (Nov. 25, 2023 - Atlanta, Ga.)
Last Meeting: No	o. 1 UGA 31, GT 23 (Nov. 25, 2023 - Atlanta, Ga.)

TALE OF THE TAPE

Average heights and weights of players listed on both teams' depth charts: Georgia Tech Georgia 6-5, 309. **Offensive Line** 6-6, 322 0.40

0-0, 240	right chus	0-4, 241
5-11, 200	Offensive Backs (QB and RB)	6-0, 207
6-0, 191	Receivers	6-0, 191
6-4, 273	Defensive Line	6-4, 308
6-2, 229	Linebackers	6-2, 239
6-1, 189	Defensive Backs	6-0, 199

TOP PE	RFORM	IERS	AT A	GL	NCE	
PASSING	C	OMP.	ATT.	TD	YDS.	INT
Georgia Tech						
Haynes King		145	200	9	1,607	1
<u>Georgia</u>						
Carson Beck	2	255	392	23	3,132	12
RUSHING	A	TT.	YDS	.	AVG.	TD
Georgia Tech						
Jamal Haynes	1	38	717	7	5.2	9
<u>Georgia</u>						
Nate Frazier	1	12	537	7	4.8	7
RECEIVING	NC).	YDS.		AVG.	TD
Georgia Tech						
Eric Singleton Jr.	48	3	668		13.9	2
<u>Georgia</u>						
Arian Smith	4()	695		17.4	4
TACKLES	UT	AT		тт	TFL	SACI
Georgia Tech						
Kyle Efford	30	31		61	5.5	3.0
<u>Georgia</u>						
CJ Allen	34	21		55	2.0	

2024 (GEORGIA TECH SCHED	ULE/RESU	LTS
Overall	: 7-4 ACC: 5-3 Place:	t-4th	
Home:	5-1 Away: 1-3 Neutra	al: 1-0 Str	eak: W2
Date	Opponent	Time/Result	TV
Aug. 24	No. 10 Florida State*^	W, 24-21	ESPN
Aug. 31	GEORGIA STATE	W, 35-12	ACC Network
Sept. 7	at -/rv Syracuse*	L, 31-28	ACC Network
Sept. 14	VMI	W, 59-7	ACCNX
Sept. 21	at No. 19/20 Louisville*	L, 31-19	ESPN2
Oct. 5	-/rv DUKE*	W, 24-14	ACC Network
Oct. 12	at North Carolina*	W, 41-34	The CW
Oct. 19	No. 12/11 NOTRE DAME#	L, 31-13	ESPN
Oct. 26	at Virginia Tech	L, 21-6	ACC Network
Nov. 9	No. 4 MIAMI (FLA.)*	W, 28-23	ESPN
Nov. 21	NC STATE* (Thur.)	W, 30-29	ESPN
Nov. 29	at No. 6 Georgia (Fri.)	7:30 p.m.	ABC
	for current/future games = curre for past games = AP/Coaches ra E AIR		
TV: ABC			
• Play-l	by-Play		Joe Tessitore
• Analy	st		Jesse Palmer
	ne Reporter		Katie George
Mobile A Online:	App: ESPN WatchESPN.com		
	Georgia Tech Sports Network		De
	by-Play st		
-	ne Reporter		
	a: 680 AM/93.7 FM The Fan		
	Georgia: Visit RamblinWreck.com	n for station af	filiate list
	: SiriusXM 81 Apps: GT Yellow Jackets, 680 Th	e Fan SiriusYl	M Tuneln
	RamblinWreck.com, 680TheFan		wi, runoin
GEORG	IA TECH'S LAST GAME		
vs NC S	tate		
	1 Atlanta, Ga. (Bobby Dodd S		
Total Of	iense	·····	
	shing ssing		
	www.ee.W		279
	rnovers		1
	rnovers fense		1
Ru	rnovers		1

	Passing
9	Takeaways
	Passing Leader
7	Aaron Philo
'	Haynes King
TD	Receiving Leaders
	Eric Singleton Jr5 rec., 106 yds.
2	Bailey Stockton54 yds.
	Rushing Leaders
4	Aaron Philo7 carries, 57 yds., TD
	Jamal Haynes 13 carries, 36 yds.
SACK	Haynes King
	Defensive Leaders
3.0	Clayton Powell-Lee8 TKL
	E.J. Lightsey 1 TKL, 1 Int., TD

Thomas Gore......2 TKL. 2.0 TFL

L



MON 25 Approx. Noon ET – Head coach Brent Key media availability (Bobby Dodd Stadium - Gate 6)	A AVAILABILIT TUE 266 Approx. 11:30 a.m. ET- Media availability with selected student-athletes (Bobby Dodd Stadium - Gate 6)	WED 27 Approx. 11:30 a.m. ET - Head coach Brent Key media availability (Bobby Dodd Stadium - Gate 6) To T, En. ET - Brent Key Coach's Show — Georgia Tech Sports Network (80 AM/93.7 FM The Fan in Atlanta)	NO AVAILABILITY Happy Thanksgiving	! at 0 Sar TV: Rac Net The Pos pre Hea sele (Loo	RI 0 p.m. ET - Georgi àeorgia (Athens, Ga ford Stadium) ABC tio: Georgia Tech SI work (680 AM/93.: e Fan in Atlanta) stgame iss conference - ad coach Brent Key acted student-athle cation: TBA) DRGIA TECI	ia Tech I	SAT NO AVAILABILITY	30	SUN No availability	1
 Assistant A.D./Communi Mobile: (828) 964-6406 Email: mflynn@athletics.gat Assistant Director/Comm Mobile: (817) 757-6979 Email: abrandt@athletics.gat 	ications & P.R. (Primary Foot ech.edu nunications & P.R. (Secondary tech.edu munications & P.R. (Football	ball Contact): Mike Flynn 1 Football Contact): Anthony Br	OFF V		GTAthletics GeorgiaTechFB TAthletics		@GTAthletics @GeorgiaTechF			
2-0 Georgia Tech is 2-0 this s Aug. 24 in Dublin, Ireland unranked teams that have is also only the ninth team Florida State - 1993, Flori Florida State - 2013 and 0 2 Georgia Tech is tied for se nation in fewest sacks allo attempts, GT - 342). 4 The Yellow Jackets are on	and a 28-23 victory over th e beaten a top-10 opponent n in ACC history to knock off da State - 1999, Florida Sta Georgia Tech - 2024). woond nationally in fewest sa owed (440/game), but ha he of only four ACC teams th 114.7 ypg), joining the top th	ents — a season-opening 2 en-No. 4 Miami (Fla.) on No this season, and the only ur two top-10 opponents in th te - 2000, Miami - 2004, Vi cks allowed this season (5 - s attempted 264 fewer pass att rank in the top 50 national tree teams in the conference	v. 9. The Yellow Jacke nranked team that has e same regular seaso irginia Tech - 2004, M · .45/game). Army Wes ses than the Yellow Jac ally in both total defens	s are one c done it twic n (Clemson aryland - 20 st Point lead skets (Army se (41st - 3	of only 12 ce. Tech - 1981, 007, ds the - 78 pass 40.5 ypg)	 give it a be its best 2016; be its the which wou also bre ponents in up it to 3 be its fir ping a six- up it to 4 	t regular-season ird win of the sea ald match the sch ak the ACC recon a single regular 3-2 against natio st win over archr game losing stre 42-71-5 all-time	ason recc mark sin ason ove hool reco rd for mo r season; onally ran rival Geo eak in the e against	rd of 8-4, which would ice it also went 8-4 in r a top-10 opponent, ord originally set in 1959 ost wins over top-10 op- iked teams this season; rgia since 2016, snap- e series;	9;
16 Georgia Tech went 5-0 in finish unbeaten and untied first Tech team since 1999 1118 Friday's game is the 118t began in 1893 and has be and tied for the 19th most in-state rivalry in FBS. 2665/3222 Fr. QB Aaron Philo's 265 g	games played at Bobby Doo d at Bobby Dodd since the s 9 and only the third since 19 h edition of the Clean, Old-F een played every year since t-played series in NCAA Divi	he ACC) with a .725 complet dd Staium at Hyundai Field th tadium opened as Grant Fie 266 (1990 and '99) to be ur Fashioned Hate rivalry betwe except 1894-96, 1901, 190 sion I FBS. It is also the sixth ay's 30-29 win over NC Stat 12, 2020 at Florida State. Pf	his season, becoming Id in 1913. This seaso abeaten and untied at en Georgia Tech and (08, 1917-24 and 202 n-oldest and tied for th te were the most by a	the 16th Te n's Jackets 3obby Dodo Georgia, The D. It is the 1 D. It is the 1 the 11th most true freshm	s were the d. e series I4th-oldest st-played nan at	 give it a be its best 2018; be its set be its set 	t regular-season eventh-straight lo	ason reco mark sin oss to arc at at UGA	ord of 7-5, which would ice it also went 7-5 in chrival Georgia; \'s Sanford Stadium;	

GEORGIA TECH HEAD COACH BRENT KEY

Brent Key, a Georgia Tech alumnus and football letterwinner, was officially named the 21st head coach in Tech football history on Nov. 29, 2022.

After winning just 10 of its previous 38 games, Georgia Tech is 11-10 in Key's 21 games as the head coach at his alma mater, including a 7-6 mark in his first full season at the helm in 2023. The winning season was Tech's first since 2018 and was capped by a 30-17 win over UCF in the 2023 Union Home Mortgage Gasparilla Bowl in Tampa, Fla., which was the Yellow Jackets' first postseason victory since 2016.

The Jackets' 7-6 mark in 2023 included wins over No. 17 Miami (Fla.) and No. 17 North Carolina, which moved Georgia Tech to 4-0 against nationally ranked Atlantic Coast Conference opponents in Key's 21 games as head coach. Tech finished 5-3 overall in ACC play in '23, good for a tie for fourth place in the 14-team conference after being picked to finish 12th in the league's preseason poll.

The Yellow Jackets' success in 2023 was highlighted by one of the nation's most prolific offenses. Befitting Key's background as an all-ACC offensive lineman and one of college football's most successful offensive line coaches, the Jackets led the ACC and ranked among the top 15 nationally in rushing offense (203.8 ypg - 12th nationally) and sacks allowed (1.15 pg - 15th) in '23.

However, the offense wasn't the only area where the Jackets reflected their head coach's identity in '23, as they also ranked among the ACC and national leaders in blocked kicks (four - good for first in the ACC and a tie for third nationally), turnovers forced (25 - second in the ACC and ninth nationally) and fewest penalties (5.15 pg - third in the ACC).

Seven different Yellow Jackets earned all-ACC recognition in 2023, highlighted by all-America safety Jaylon King, Additionally, three freshmen – PK Aidan Birr, OL Ethan Mackenny and WR Eric Singleton Jr. - earned freshman all-America honors, putting a spotlight on the Jackets' bright future under Key.

Key took the reins of the program on a full-time basis after leading the Yellow Jackets to a 4-4 record over the final eight games of the 2022 season as interim head coach. The four wins included two road victories over nationally ranked opponents - a 26-21 win at No. 24 Pitt in his first game at the helm on Oct. 1 and a 21-17 triumph at No. 11 North Carolina on Nov. 19. The Jackets overcame a plethora of injuries – including to its top two quarterbacks – to finish 5-7 overall and 4-4 in Atlantic Coast Conference play after a 1-3 (0-1 ACC) start. The overall and conference win totals were Tech's highest since 2018, as was its fourth-place finish in the ACC Coastal Division standings (the Jackets defeated all three teams that finished ahead of them in the division standings – North Carolina, Pitt and Duke)

A 2001 Georgia Tech graduate (management), Key is the fifth Tech alumnus to serve as the Yellow Jackets' head coach, joining William Alexander (1912 graduate; head coach from 1920-44), Bill Fulcher (1956; 1972-73), Pepper Rodgers (1955; 1974-79) and Bill Curry (1965; 1980-86). Key played offensive line for the Jackets from 1996-2000.

Prior to being named Georgia Tech's interim head coach on Sept. 26 of this season, Key was in his fourth season as the Yellow Jackets' assistant head coach, run game coordinator and offensive line coach. In his four seasons at his alma mater, Georgia Tech's run game produced an all-American, three all-Atlantic Coast Conference honorees and finished in the top half of the ACC in rushing offense twice. Key has also mentored a pair of all-ACC offensive linemen.

Despite battling a rash of injuries across the offensive front throughout the season, 2021 marked the second-straight season that Tech's rushing offense ranked in the top half of the ACC under Key's watch, with tackle Devin Cochran earning honorable-mention all-ACC recognition before going on to sign with the National Football League's Cincinnati Bengals.

In 2020, the Jackets ranked fourth in the ACC in fewest sacks allowed (2.3 per game) and fifth in the league in rushing (190.8 yards per game), all with a true freshman (Jordan Williams) starting 9-of-10 games at right tackle.

Despite a multitude of injuries, the Jackets' offensive line improved throughout the 2019 season, as it went through the monumental transition from an option-based scheme to a pro-style, spread attack. During a one late-season three-game stretch, Tech faced teams that ranked first (Pitt), fourth (Miami) and eighth (Virginia) nationally in sacks. Tech's offensive front allowed just five total sacks in those three games, including none against eventual ACC Coastal Division champion Virginia. In all, the Jackets didn't surrender a sack in two of its final four contests.

Key came back to his alma mater after three seasons as offensive line coach at Alabama (2016-18), where he helped lead the Crimson Tide to two Southeastern Conference championships, three College Football Playoff championship games and the 2017 national title.

In each of his three seasons at Alabama, Key's offensive lines were finalists for the Joe Moore Award, which is presented annually to the nation's top offensive front, and was the only group in the nation to receive the honor all three seasons. He also coached four All-Americans (including two unanimous picks - tackle Cam Robinson in 2016 and tackle Jonah Williams in 2018) and nine all-SEC selections (including seven first-teamers) during his time with the Tide. In addition to being unanimous All-Americans, Robinson won the 2016 Outland Trophy as the nation's best interior lineman and Williams was a finalist for the award in '18. They also won the Jacobs Blocking Trophy (SEC's top offensive lineman) in '16 and '18, respectively.

Seven linemen that Key coached in his three seasons at Alabama went on to be selected in the National Football League Draft — Jedrick Wills (No. 10 overall, Cleveland Browns, 2020), Williams (No. 11 overall, Cincinnati Bengals, 2019), Alex Leatherwood (No. 17 overall, Las Vegas Raiders, 2021), Robinson (No. 34 overall, Jacksonville Jaguars, 2017), Ross Pierschbacher (fifth round, Washington Redskins, 2019), Bradley Bozeman (sixth round, Baltimore Ravens, 2018) and Deonte Brown (sixth round, Carolina Panthers, 2021).

Key was also lauded for his work on the recruiting trail at Alabama. He was tabbed as the nation's No. 2 recruiter by 247Sports for his work in landing the Crimson Tide's 2019 class and the No. 1 recruiter in the nation for his efforts with the 2020 class.

Prior to his three-year stint at Alabama, Key spent 11 seasons at UCF (2005-15). He started at UCF as a graduate assistant and worked his way up to assistant head coach (2012-15) and offensive coordinator (2014-15). He also coached tight ends for three seasons (2006-08), offensive line for six seasons (2009-14), running backs for one season (2015), was special teams coordinator for one season (2008) and recruiting coordinator for six seasons (2007, 2010-14) with the Knights. In 2012, 2013 and 2014, Key was nominated for the Broyles Award, given to the top assistant coach in college football

During Key's 11 seasons at UCF, the Knights won four conference championships (2007, 2010, 2013 and 2014), highlighted by a 12-1 campaign in 2013, which culminated with a 52-42 win over No. 5 Baylor in the Fiesta Bowl. The Knights beat two top-10 teams in '13 (Baylor and No. 8 Louisville) and Key's offensive front, which did not allow a sack against Penn State, Louisville, UConn or Baylor, helped pave the way for UCF to average 441.5 yards and 34.6 points per game, both among the highest marks in program history. His offensive line also provided protection for American Athletic Conference Offensive Player of the Year Blake Bortles.

In his six seasons as UCF's offensive line coach, eight different linemen earned all-conference recognition a total of 16 times and four went on to play in the NFL, including 2011 third-round draft pick Jah Reid. He also coached an NFL draft pick at tight end in Mike Merritt (2008).

During his time at UCF, Key coached under his head coach as a student-athlete at Georgia Tech, George O'Leary.

Key got his start in coaching as a graduate assistant at Georgia Tech in 2001-02 and served as tight ends and running backs coach at Western Carolina in 2004.

After redshirting as a true freshman, Key was a four-year starter at Georgia Tech (1997-2000). While making 44-straight starts at right guard, Key was a part of a senior class that led Georgia Tech to four-straight bowl appearances for the first time since 1953-56. As a sophomore in 1998, he helped lead Tech to a 10-2 record and a share of the ACC championship. During his junior campaign in 1999, the Jackets ranked No. 1 nationally in total offense (509.0 ypg). He was voted a team captain and all-ACC as a senior in 2000. In all, he was a key cog in an offensive front that helped the Yellow Jackets lead the ACC in rushing three times.

A Clay, Ala. native, Key, 46, was an all-state performer at Hewitt-Trussville H.S. He and his wife, Danielle, have a daughter, Harper.

THE BRENT KEY FILE	GEORGIA TECH ALUMNI TO SERVE AS
Personal	TECH FOOTBALL'S HEAD COACH
Hometown: Clay, Ala.	William Alexander
Education: Georgia Tech, 2001	Graduated from Georgia Tech: 1912
Family: Wife: Danielle; Child: Harper	Seasons as head coach: 1920-44 (25 seasons) Record as head coach: 134-95-15 (.580)
Coaching Experience	Bill Fulcher
2001-02 – Georgia Tech (Graduate Assistant)	Graduated from Georgia Tech: 1956
2004 – Western Carolina (Tight Ends/Running Backs)	Seasons as head coach: 1972-73 (Two seasons)
2005 – UCF (Graduate Assistant)	Record as head coach: 12-10-1 (.543)
2006 – UCF (Tight Ends)	Pepper Rodgers
2007 – UCF (Tight Ends/Recruiting Coordinator)	Graduated from Georgia Tech: 1955
2008 – UCF (Tight Ends/Special Teams Coordinator)	Seasons as head coach: 1974-79 (Six seasons)
2009 – UCF (Offensive Line)	Record as head coach: 34-31-2 (.522)
2010-11 – UCF (Offensive Line/Recruiting Coordinator)	Bill Curry
2012-13 – UCF – (Asst. Head Coach/OL/Recruiting Coord.)	Graduated from Georgia Tech: 1965
2014 – UCF (Asst. Head Coach/OC/OL/Recruiting Coord.)	Seasons as head coach: 1980-86 (Seven seasons)
2015 – UCF (Asst. Head Coach/OL/Running Backs	Record as head coach: 31-43-4 (.423)
2016-18 – Alabama (Offensive Line)	Brent Key
2019-22 – Georgia Tech (Asst. HC/Run Game Coord./OL)	Graduated from Georgia Tech: 2001
2022 – Georgia Tech (Interim Head Coach)	Seasons as head coach: 2022 (interim); 2023-pres. (pe
2023- – Georgia Tech (Head Coach)	Record as head coach: 18-14 (.563)

2023- - Georgia Tech (Head Coach)

(permanent)

GAME 12 AT NO. 6 GEORGIA • FRIDAY, NOV. 29

NOTING TECH'S WIN OVER NC STATE

• True Fr. QB **Aaron Philo** engineered a seven-play, 75-yard drive that spanned 1:08 and was capped by his 18-yard touchdown run that lifted Georgia Tech to a 30-29 come-from-behind victory over NC State last Thursday at Bobby Dodd Stadium at Hyundai Field.

• The heart-stopping triumph clinched back-to-back winning seasons for Tech (7-4, 5-3 ACC) for the first time in a decade (2013-14) and its first perfect record at Bobby Dodd Stadium in a quarter century (1999).

• Georgia Tech led 23-14 with just over four minutes to go in the ballgame, but NC State scored two touchdowns in a 2:37 span to take a 29-23 lead with 90 seconds remaining.

 Philo was responsible for all 75 yards on the gamewinning drive, completing 4-of-4 passes for 33 yards and running three times for 42 yards and the go-ahead score.

• Despite Philo's heroics on the game-winning drive, victory was not assured for the Jackets until NC State kicker Collin Smith's 58-yard field goal attempt sailed wide left as time ran out.

 After Georgia Tech took a 16-7 lead into the fourth quarter, the team combined for 36 points in the final period (22 for NC State, 14 for Tech).

Tech intercepted NC State Fr. QB C.J. Bailey three times, which was a season high for the Yellow Jackets in both interceptions (prev.: 1 - twice) and total takeaways (prev.: 2 - Oct. 12 at North Carolina). The Jackets' three interceptions surpassed their season total (2) going into the game.

• r-So. LB **E.J. Lightsey** returned his first collegiate interception 21 yards for a touchdown, while r-Jr. DL **Romello Height** returned his first collegiate INT 16 yards to the 3 yard line, setting up a 3-yard touchdown run by QB Haynes King one play later.

• The Yellow Jackets' other INT by Sr. LB **Trenilyas Tatum** was also the first of his career.

• Philo's 265 passing yards, 57 rushing yards and 322 yards of total offense were all career highs.

• Philo's 265 passing yards were the most by a Georgia Tech true freshman since Jeff Sims threw for 277 on Sept. 12, 2020 at Florida State and the third-most by a Tech true freshman since 2000.

• Philo's 322 yards of total offense were the most by a true freshman at Tech since Sims had 326 against UCF on Sept. 19, 2020 and the third-most by a Tech true freshman since 2000.

• Philo's 19 completions are tied for the fourth-most by a Georgia Tech true freshman since 2000.

• So. WR **Eric Singleton, Jr.** had five receptions for 106 yards. It was Singleton's second 100-yard receiving game of the season (prev.: 102 vs. VMI – Sept. 14) and third of his career.

r-So. PK Aidan Birr's three made field goals (44, 41 and 45 yards) were a season high (prev.: 2 at North Carolina
 Oct. 12 and at Virginia Tech – Oct. 26) and matched a career high (3 – three times last season).

• Birr became the first Yellow Jacket to make three 40-yard field goals in a game since Scott Blair vs. Duke on Nov. 20, 2010.

CLEAN, OLD-FASHIONED HATE

 Georgia Tech and Georgia are meeting for the 118th edition of their "Clean, Old-Fashioned Hate" rivalry.

• The series dates back to 1893, Georgia Tech's second season of football. Tech won the first meeting, 28-6, in Athens.

• After a three-year break in the series from 1894-96, the teams have met annually since 1897 with the exception of 1901, 1908, an eight-year gap from 1917-24 and 2020.

 In 2020, Georgia Tech and Georgia did not play for the first time since 1924. The Southeastern Conference's decision to play only conference games due to the Covid-19 pandemic snapped a string of 96-consecutive annual meetings between the in-state rivals.

 The Georgia Tech-Georgia series is one of major college football's oldest and most-played rivalries. Only 13 NCAA Division I FBS rivalries began before Georgia Tech and Georgia played for the first time in 1893 and only 18 FBS rivalries have been played more often than "Clean, Old-Fashioned Hate."

• Clean, Old-Fashioned Hate is also the sixth-oldest and tied for the 11th-most-played in-state rivalry in FBS.

NCAA DIVISION I FBS MOST-PLAYED RIVALRIES

NGAA	DIVISION I FRS MOSI-61	LATED KIVAI	LKIES
Games'	* Teams	First Game	Last Game
134	Minnesota-Wisconsin	1890	Friday
129	North Carolina-Virginia	1892	Oct. 26
129	Auburn-Georgia	1892	Oct. 5
128	Cincinnati-Miami (Ohio)	1888	Sept. 14
128	Oregon-Oregon State	1894	Sept. 14
127	California-Stanford	1892	Nov. 23
126	Indiana-Purdue	1891	Saturday
125	Army-Navy	1890	Dec. 14
122	Kansas-Kansas State	1902	Oct. 26
121	Clemson-South Carolina	1896	Saturday
121	Mississippi State-Ole Miss	1901	Friday
120	Kansas-Missouri	1891	2011
120	Kentucky-Tennessee	1893^	Nov. 2
120	Michigan-Ohio State	1897	Saturday
120	Baylor-TCU	1899	Nov. 2
120	Oklahoma-Texas	1900	Oct. 12
119	Tennessee-Vanderbilt	1892	Saturday
119	Texas-Texas A&M	1894	Saturday
118	lowa-Minnesota	1891	Sept. 21
118	Illinois-Northwestern	1892	Saturday
118	Georgia-Georgia Tech	1893+	Friday
118	NC State-Wake Forest	1895	Oct. 5
118	Oklahoma-Oklahoma State	1904	2023
117	Kansas-Nebraska	1892	2010
117	LSU-Mississippi State	1896	2023
117	Michigan-Michigan State	1898	Oct. 26
117	Oregon-Washington	1900	Saturday
116	Colorado State-Wyoming	1899	Nov. 15
116	Washington-Washington Stat	te 1900	Sept. 14
* includes	all 2024 games		
∧ first ga	me played on Oct 21 1803		

^ first game played on Oct. 21, 1893

+ first game played on Nov. 4, 1893

Georgia is by far Georgia Tech's most common all-time opponent.

GEORGIA TECH'S MOST COMMON OPPONENTS

	Games	First Meeting	Series Record
Georgia	117	1893	UGA leads 71-41-5
Auburn	92	1892	AU leads 47-41-4
Duke	91	1933	GT leads 55-35-1
Clemson	89	1898	GT leads 50-36-2*
North Carolina	59	1915	GT leads 34-22-3

* GT vacated its win in the 2009 ACC Championship Game due to NCAA sanctions

• Georgia leads the all-time series, 71-41-5, including a 32-15-1 advantage in Athens.

 Tech has lost the last five games in the series, with its last win over UGA coming in a 28-27 thriller in Athens on Nov. 26, 2016.

However, the Jackets' most recent success in the series
has been at UGA's Sanford Stadium, where Tech has won
two of the last four and three of the last seven matchups.

GEORGIA TECH-GEORGIA SERIES RESULTS

DATE GT UGA H/A W/L/T S 11/4/1893 - - a W 2 10/23/1897 - - a L 0 10/22/1898 - - a L 0 10/23/1890 - - h L 0 10/25/1902 - - h L 0 10/25/1902 - - h W 0 11/12/1904 - - h W 0 11/12/1905 - - h W 0 11/12/1907 - - h W 0 11/12/1907 - - h W 0 11/12/1907 - - h W 0 11/12/1916 - - h W 0 11/13/1916 - - h W 0 11/13/1926 - <th>GEORGIA</th> <th>TECH-GE</th> <th></th> <th>SERIES</th> <th></th> <th></th>	GEORGIA	TECH-GE		SERIES		
$\begin{array}{c c c c c c c c c c c c c c c c c c c $			RANK			
$\begin{array}{c c c c c c c c c c c c c c c c c c c $		GT	UGA			28-6
$\begin{array}{c c c c c c c c c c c c c c c c c c c $		-	-			0-28
$\begin{array}{c c c c c c c c c c c c c c c c c c c $						0-20
$\begin{array}{cccccccccccccccccccccccccccccccccccc$						0-20
$\begin{array}{cccccccccccccccccccccccccccccccccccc$			_			0-12
$\begin{array}{c c c c c c c c c c c c c c c c c c c $		_	_			0-0
$\begin{array}{cccccccccccccccccccccccccccccccccccc$		_	_			0-38
$\begin{array}{cccccccccccccccccccccccccccccccccccc$		-	_		W	23-6
$\begin{array}{cccccccccccccccccccccccccccccccccccc$	11/18/1905	_	-	h	W	46-0
$\begin{array}{cccccccccccccccccccccccccccccccccccc$	11/10/1906	-	-	h	W	17-0
$\begin{array}{cccccccccccccccccccccccccccccccccccc$	11/2/1907	-	-	h	W	10-6
11/18/1911 - - h L 11/16/1912 - - h L 0 11/16/1913 - - h L 0 11/14/1914 - - h W 0 11/13/1915 - - h W 0 11/14/1925 - - h W 0 11/13/1926 - - h W 0 12/3/1927 - - h W 0 12/2/1928 - - h L 0 12/2/1929 - - a L 0 11/26/1930 - - h L 0 11/26/1933 - - a L 0 11/26/1936 - - a L 0 11/26/1937 - - h W 0 11/26/1938 - - a L 0 11/26/1939 - - h W	11/20/1909	-	-	h	W	12-6
11/16/1912 - - h L (1) 11/14/1913 - - h L (1) 11/13/1915 - - h T (1) 11/13/1916 - - h W (1) 11/13/1926 - - h W (1) 12/3/1927 - - h W (1) 12/3/1928 - - h L (1) 11/26/1930 - - h L (1) 11/26/1933 - - a L (1) 11/26/1938 -	11/19/1910	-	-	h	L	6-11
11/15/1913 - - h L 0 11/14/1914 - - h W 1 11/18/1916 - - h W 1 11/18/1916 - - h W 1 11/18/1925 - - h W 1 11/12/1926 - - h W 1 12/3/1927 - - h W 1 12/3/1928 - - h W 1 12/3/1929 - - h L 0 11/28/1930 - - h L 0 11/28/1933 - - h W 0 11/28/1936 - - a L 0 11/28/1938 - - a L 0 11/28/1938 - - a L 0 11/29/1940 - - h W 0 11/29/1940 - - hW	11/18/1911	-	-	h	L	0-5
11/14/1914 - - h W 11/13/1915 - - h T 11/14/1925 - - h W 11/14/1926 - - h W 11/13/1926 - - h W 12/8/1927 - - h W 12/2/1929 12/2/1929 - - h L 0 12/2/1920 - - h L 0 11/28/1931 - - h L 0 11/26/1932 - - h L 0 11/26/1933 - - a L 0 11/26/1936 - - a L 0 11/26/1938 - - a L 1 11/29/1940 - - h W 0 11/29/1941 20 h L 0 0 11/20/1945 - - h W 0 12/2/1944 <td></td> <td>-</td> <td>-</td> <td></td> <td></td> <td>0-20</td>		-	-			0-20
11/13/1915 - - h T 11/14/1925 - - h W 1 11/13/1926 - - h W 1 11/13/1926 - - h W 1 12/3/1927 - - h W 1 12/3/1928 - - h W 1 12/3/1928 - - h U 1 12/3/1929 - - h L 0 11/26/1930 - - h L 0 11/26/1933 - - h T 1 11/27/1937 - - h W 1 11/27/1938 - - a L 0 11/28/1940 - - a L 0 11/28/1943 14 - h W 0 11/27/1943 14 - h W 0 11/28/1949 - - a L		-	-			0-14
11/18/1916 - - h W 11/14/1925 11/13/1926 - - h W 11/13/1926 12/3/1927 - - h W 11/12/1929 12/7/1928 - - h W 11/21/1929 12/7/1929 - - h L 0 11/26/1930 - - h L 0 11/26/1933 - - h L 0 11/26/1933 - - h K 0 11/26/1936 - - a L 0 11/26/1938 - - a L 0 11/26/1938 - - a L 0 11/26/1938 - - a L 0 11/28/1942 2 5 a L 0 11/28/1943 14 - h W 0 11/28/1944 - - h W 0 11/28/1949 - <td></td> <td>-</td> <td>-</td> <td></td> <td></td> <td>7-0</td>		-	-			7-0
$\begin{array}{cccccccccccccccccccccccccccccccccccc$		-	-			0-0
11/13/1926 - - h L 1 12/3/1927 - - h W 1 12/3/1927 - - h W 1 12/3/1928 - - h W 1 12/3/1929 - - h L 0 12/3/1929 - - h L 0 11/26/1930 - - h L 0 11/25/1933 - - h W 0 11/26/1936 - - a L 0 11/26/1938 - - a L 0 11/29/1939 - - h W 0 11/29/1941 - 20 h L 0 11/29/1941 - 20 h L 0 11/29/1943 14 - h W 0 11/29/1944 - - h W 0 11/29/1945 - - h		-	-			21-0
$\begin{array}{c ccccccccccccccccccccccccccccccccccc$		-	-			3-0
12/8/1928 - - h W $21/2/1929$ $12/7/1929$ - - h L (1) $11/28/1931$ - - h L (1) $11/28/1931$ - - h L (1) $11/28/1932$ - - h L (1) $11/25/1933$ - - h W (1) $11/28/1936$ - - a L (1) $11/28/1938$ - - a T (1) $11/28/1938$ - - a L (1) $11/29/1937$ - - h W (1) $11/29/1938$ - - a L (1) $11/28/1942$ 2 5 a L (1) $11/29/1943$ 14 - h W (1) $11/29/1943$ 14 - h W (1) $11/29/1944$ - - h W (1)		-	-			13-14
12/7/1929 - - a L 0 $12/6/1930$ - - h L 0 $11/26/1930$ - - h L 0 $11/26/1933$ - - h L 0 $11/26/1933$ - - h L 0 $11/26/1933$ - - h W 0 $11/26/1933$ - - h W 0 $11/26/1938$ - - a T 0 $11/26/1938$ - - a L 0 $11/28/1940$ - - h W 0 $11/28/1941$ - 20 h L 0 $11/28/1942$ 2 5 a L 0 $11/28/1943$ 14 - h W 0 $11/29/1944$ - - h W 0 $11/29/1945$ - - h W 0 $11/29/1946$ -		-	-			12-0
$\begin{array}{c ccccccccccccccccccccccccccccccccccc$		-	-			20-6
$\begin{array}{c ccccccccccccccccccccccccccccccccccc$		-	-			6-12 0-13
11/26/1932 - - h T 11/25/1933 - - h L 11/30/1935 - - h L 11/20/1936 - - a L 11/27/1937 - - h T 11/26/1938 - - a T 11/20/1939 - - h W T 11/29/1941 - 20 h L C 11/29/1941 - 20 h L C 11/29/1943 14 - h W C 11/29/1943 14 - h W C 11/20/1946 7 3 a L C 11/29/1947 9 - h W C 11/29/1947 9 - h W C 11/29/1947 9 - h W C 11/29/1950 - - a W C 11/29/1951 6		-	-			6-35
$\begin{array}{c ccccccccccccccccccccccccccccccccccc$		-	-			0-35
$\begin{array}{c ccccccccccccccccccccccccccccccccccc$		-				6-7
$\begin{array}{c ccccccccccccccccccccccccccccccccccc$		-				0-7
$\begin{array}{c ccccccccccccccccccccccccccccccccccc$			_			19-7
$\begin{array}{c ccccccccccccccccccccccccccccccccccc$		_	_			6-16
$\begin{array}{c ccccccccccccccccccccccccccccccccccc$		_	_			6-6
$\begin{array}{c ccccccccccccccccccccccccccccccccccc$		-	-		T	0-0
$\begin{array}{c ccccccccccccccccccccccccccccccccccc$	12/2/1939	-	_	h	W	13-0
11/28/1942 2 5 a L (1) $11/27/1943$ 14 - h W (1) $12/2/1943$ 14 - h W (1) $12/1/1943$ 14 - h W (1) $11/20/1943$ - - h L (1) $11/20/1946$ 7 3 a L (1) $11/29/1947$ 9 - h W (1) $11/26/1948$ - 12 a L 1 $11/26/1949$ - - h W (1) $11/26/1950$ - - a W (1) $11/28/1952$ 3 - a W (1) $11/28/1953$ 10 - h W (1) $11/28/1953$ 10 - h W (1) $11/28/1955$ 9 - h W (1) $11/28/1956$ - - a L (1) 1	11/30/1940	-	-	а	L	19-21
11/27/1943 14 - h W A 12/2/1944 - - h W A 12/1/1945 - - h U A 11/30/1946 7 3 a L C 11/29/1947 9 - h W M 11/27/1948 - 12 a L 1 11/26/1949 - - h W M 12/2/1950 - - a W M 11/29/1952 3 - a W M 11/28/1953 10 - h W M 11/28/1953 10 - h W M 11/26/1955 9 - h W M M 11/26/1956 4 - a W M M M 11/28/1959 - 6 h L 1 1 M M M 11/26/1960 - - a <	11/29/1941	-	20	h	L	0-21
$\begin{array}{cccccccccccccccccccccccccccccccccccc$	11/28/1942	2	5	а	L	0-34
$\begin{array}{c ccccccccccccccccccccccccccccccccccc$	11/27/1943	14	-	h	W	48-0
$\begin{array}{c ccccccccccccccccccccccccccccccccccc$	12/2/1944	-	-	h	W	44-0
$\begin{array}{c ccccccccccccccccccccccccccccccccccc$		-	-			0-33
$\begin{array}{c ccccccccccccccccccccccccccccccccccc$						7-35
$\begin{array}{c ccccccccccccccccccccccccccccccccccc$		9				7-0
$\begin{array}{c ccccccccccccccccccccccccccccccccccc$		-				13-21
$\begin{array}{c ccccccccccccccccccccccccccccccccccc$		-	-			7-6
$\begin{array}{c ccccccccccccccccccccccccccccccccccc$		-	-			7-0
$\begin{array}{c ccccccccccccccccccccccccccccccccccc$			-			48-6 23-9
$\begin{array}{c ccccccccccccccccccccccccccccccccccc$			-			23-9
$\begin{array}{c ccccccccccccccccccccccccccccccccccc$			_			7-3
$\begin{array}{c ccccccccccccccccccccccccccccccccccc$			_			21-3
$\begin{array}{c ccccccccccccccccccccccccccccccccccc$					147	35-0
$\begin{array}{c ccccccccccccccccccccccccccccccccccc$			-			0-7
$\begin{array}{c ccccccccccccccccccccccccccccccccccc$		-				3-16
$\begin{array}{c ccccccccccccccccccccccccccccccccccc$		-				14-21
$\begin{array}{c ccccccccccccccccccccccccccccccccccc$		-				6-7
$\begin{array}{c ccccccccccccccccccccccccccccccccccc$		-	-		W	22-7
$\begin{array}{c ccccccccccccccccccccccccccccccccccc$		-	-	а	W	37-6
$\begin{array}{c ccccccccccccccccccccccccccccccccccc$					W	14-3
$\begin{array}{c ccccccccccccccccccccccccccccccccccc$			-	а	L	0-7
$\begin{array}{c ccccccccccccccccccccccccccccccccccc$		-	-	h		7-17
11/30/1968 - 4 a L 2 11/29/1969 - - h W 11/28/1970 16 - a W 1 11/25/1971 16 - a W 1 11/25/1971 16 - a W 1 11/25/1971 - - h L 2 12/2/1972 - - a L 1 12/2/1973 - - h L 2 11/27/1975 - - h L 2 11/27/1975 - - 4 a L 1 11/27/1976 - 4 a L 1 1 11/26/1977 - - h W 1 1 1 2 11/24/1978 - 11 a L 2 1 1 1 2 1 11/24/1979 - - h L 2 1 1 2 2						14-23
$\begin{array}{c ccccccccccccccccccccccccccccccccccc$		_				14-21
$\begin{array}{c ccccccccccccccccccccccccccccccccccc$		-				8-47
$\begin{array}{cccccccccccccccccccccccccccccccccccc$						6-0
12/2/1972 - - a L 12/1/1973 - - h L 3 11/27/1973 - - h L 3 11/27/1975 - - h L 3 11/27/1976 - 15 h L 2 11/27/1976 - 4 a L 1 11/26/1977 - - h W 3 11/20/1978 - 11 a L 2 11/24/1979 - - h L 3 11/29/1980 - 1 a L 2						17-7
$\begin{array}{cccccccccccccccccccccccccccccccccccc$,				24-28
$\begin{array}{cccccccccccccccccccccccccccccccccccc$		-	-			7-27
11/27/1975 (TH) - 15 h L 2 11/27/1976 - 4 a L 1 11/26/1977 - - h W 1 12/2/1978 - 11 a L 2 11/24/1979 - - h L 2 11/24/1979 - - h L 2 11/29/1980 - 1 a L 2		-	-			3-10
11/27/1976 - 4 a L 1 11/26/1977 - - h W 1 12/2/1978 - 11 a L 2 11/24/1979 - - h L 2 11/29/1980 - 1 a L 2						34-14
11/26/1977 – – h W 12/2/1978 – 11 a L 2 11/24/1979 – – h L 3 11/29/1980 – 1 a L 2		H) —				26-42
12/2/1978 – 11 a L 2 11/24/1979 – – h L 3 11/29/1980 – 1 a L 2		-				10-13
11/24/1979 – – h L 3 11/29/1980 – 1 a L 2		-				16-7 28-29
11/29/1980 – 1 a L 2		-				3-16
		-				20-38
- 17 LOT 1001 J II L		-				7-44
						18-38
						24-27

GAME 12 AT NO. 6 GEORGIA • FRIDAY, NOV. 29

12/1/1984	_	18	а	W	35-18
11/30/1985	-	20	h	W	20-16
11/29/1986	-	18	а	L	24-31
11/28/1987	-	14	h	L	16-30
11/26/1988	-	20	а	L	3-24
12/2/1989	-	_	h	W	33-22
12/1/1990	2/3	-	а	W	40-23
11/30/1991	-	25/-	h	L	15-18
11/28/1992	-	9/10	а	L	17-31
11/25/1993 (TH)	-	_	h	L	10-43
11/25/1994 (FR)	-	-	а	L	10-48
11/23/1995 (TH)	-	-	h	L	17-18
11/30/1996	-	-	а	L	10-19
11/29/1997	-	14/14	h	L	24-27
11/28/1998	17/18	12/12	а	W	21-19
11/27/1999	20/16	16/21	h	Wot	51-48
11/25/2000	18/19	19/18	а	W	27-15
11/24/2001	21/19	19/23	h	L	17-31
11/30/2002	-	5/5	а	L	7-51
11/29/2003	-	5/5	h	L	17-34
11/27/2004	-	8/7	а	L	13-19
11/26/2005	20/24	13/13	h	L	7-14
11/25/2006	16/15	-	а	L	12-15
11/24/2007	-	6/7	h	L	17-31
11/29/2008	23/18	13/13	а	W	45-42
11/28/2009	7/7	-	h	L	24-30
11/27/2010	-	-	а	L	34-42
11/26/2011	25/21	13/14	h	L	17-31
11/24/2012	-	3/3	а	L	10-42
11/30/2013	-	-	h	L20T	34-41
11/29/2014	17/16	9/10	а	Wot	30-24
11/28/2015	-	rv/rv	h	L	7-13
11/26/2016	-	-	а	W	28-27
11/25/2017	-	7/7	h	L	7-38
11/24/2018	-	5/5	а	L	21-45
11/30/2019	-	4/4	h	L	7-52
11/27/2021	-	1/1	h	L	0-45
11/26/2022	-	1/1	а	L	14-37
11/25/2023	-	1/1	h	L	23-31

• Both Georgia Tech head coach **Brent Key** (2001) and Georgia head coach Kirby Smart (1998) are alumni of their respective schools. Their matchups the last two seasons have marked the first time since 1927 that both teams' head coaches are alumni of their respective schools (GT's William Alexander and UGA's George "Kid" Woodruff). Key and Smart played against each other in "Clean, Old-Fashioned Hate in 1997 and 1998.

2024 ACC STANDINGS

			Overall		
	A	CC	OV	erail	
SMU	7-0	1.000	10-1	.909	
Clemson	7-1	.875	9-2	.818	
Miami (Fla.)	6-1	.857	10-1	.909	
Georgia Tech	5-3	.625	7-4	.636	
Louisville	5-3	.625	7-4	.636	
Syracuse	4-3	.571	8-3	.727	
Duke	4-3	.571	8-3	.727	
Pitt	3-4	.429	7-4	.636	
North Carolina	3-4	.429	6-5	.545	
Boston College	3-4	.429	6-5	.545	
Virginia Tech	3-4	.429	5-6	.455	
Virginia	3-4	.429	5-6	.455	
California	2-5	.286	6-5	.545	
NC State	2-5	.286	5-6	.455	
Wake Forest	2-5	.286	4-7	.364	
Stanford	2-6	.250	3-8	.273	
Florida State	1-7	.125	2-9	.182	

GEORGIA TECH ON FRIDAYS

IN-SEASON

Georgia Tech (Nov. 9 vs. Miami (Fla.))

 This week's game marks only the 14th time in school history that Georgia Tech will play a regular-season game on a Friday.

• The Yellow Jackets are 8-5 in regular-season games played on Fridays.

• This season marks only the second time that Clean, Old-Fashioned Hate has been played on a Friday. On Friday, Nov. 25, 1994, Georgia defeated Georgia Tech, 48-10 in Athens, Ga.

• Georgia Tech has also played six bowl games on Fridays, most recently last season's 30-17 win over UCF in the Union Home Mortgage Gasparilla Bowl, played on Friday, Dec. 22 in Tampa, Fla. The Jackets are 4-2 in bowl games played on Fridays, upping their overall Friday record to 12-7.

CHEEZ-IT NATIONAL TEAM OF THE WEEK

ACC QUARTERBACK OF THE WEEK

ACC RUNNING BACK OF THE WEEK

r-Jr. RB Jamal Haynes (Aug. 24 vs. Florida State)

r-Jr. RB Jamal Haynes (Oct. 12 at North Carolina)

Sr. C Weston Franklin (Aug. 24 vs. Florida State)

Sr. RT Jordan Williams (Nov. 9 vs. Miami (Fla.))

ACC LINEBACKER OF THE WEEK

r-So. Kyle Efford (Aug. 24 vs. Florida State)

r-So, PK Aidan Birr (Nov. 21 vs. NC State)

ACC ROOKIE OF THE WEEK

Fr. QB Aaron Philo (Nov. 21 vs. NC State)

r-Jr. QB Haynes King (Nov. 9 vs. Miami (Fla.)

TYLER ROSE PLAYER OF THE WEEK (from Texas)

r-Jr. QB Haynes King (Nov. 9 vs. Miami (Fla.)) - honorable mention

BEAR BRYANT AWARDS COACH OF THE WEEK

CAMPBELL TROPHY SEMIFINALIST (Scholar-Athlete)

JOHNNY UNITAS GOLDEN ARM AWARD TOP 25

DODD TROPHY COACH OF THE WEEK

Head Coach Brent Key (Aug. 24 vs. Florida State)

Head Coach Brent Key (Nov. 9 vs. Miami (Fla.))

Head Coach Brent Key (Nov. 9 vs. Miami (Fla.))

Sr. I S Henry Freer

(Quarterback) r-Jr. QB Haynes King

r-Jr. QB Haynes King (Oct. 12 at North Carolina) - honorable mention

ACC SPECIALIST OF THE WEEK

Jr. RG Keylan Rutledge (Oct. 12 at North Carolina)

ACC OFFENSIVE LINEMAN OF THE WEEK

r-Jr. QB Haynes King (Aug. 24 vs. Florida State)

Nov. 25, 1892	Auburn	L, 26-0
Dec. 7, 1900	Davidson	L, 38-6
Oct. 18, 1901	Wofford	W, 33-0
Sept. 24, 1937	Presbyterian	W, 59-0
Jan. 1, 1943	vs. Texas (Cotton Bowl)	L, 14-7
Oct. 27, 1944	Georgia Navy PF	W, 13-7
Jan. 1, 1954	vs. West Virginia (Sugar Bowl)	W, 42-19
Sept. 26, 1958	Florida State	W, 17-3
Sept. 22, 1961	at USC	W, 27-7
Oct. 9, 1964	vs. Navy (Jacksonville, Fla.)	W, 17-0
Dec. 31, 1965	vs. Texas Tech (Gator Bowl)	W, 31-21
Nov. 10, 1967	at Miami (Fla.)	L, 49-7
Nov. 25, 1994	at Georgia	L, 48-10
Jan. 1, 1999	vs. Notre Dame (Gator Bowl)	W, 35-28
Dec. 29, 2000	vs. LSU (Peach Bowl)	L, 28-14
Oct. 5, 2018	at Louisville	W, 66-31
Oct. 9, 2020	Louisville	W, 46-27
Sept. 1, 2023	Louisville (Chick-fil-A Kickoff Game*)	L, 39-34
Dec. 22, 2023	vs. UCF (Gasparilla Bowl)	W, 30-17
Regular-Season R	ecord	8-5
Bowl Record		4-2
Overall Record		12-7

* Mercedes-Benz Stadium

2024 HONORS AND AWARDS

PRESEASON MAXWELL AWARD WATCH LIST

r-Jr. QB Haynes King

r-Jr. RB Jamal Haynes

DAVEY O'BRIEN AWARD WATCH LIST (Quarterback) r-Jr. QB Haynes King

MANNING AWARD WATCH LIST (Quarterback) r-Jr. QB Haynes King

JOHNNY UNITAS GOLDEN ARM AWARD WATCH LIST (Quarterback)

r-Jr. QB Haynes King

OUTLAND TROPHY WATCH LIST (Offensive Line) Sr. C Weston Franklin

RIMINGTON TROPHY WATCH LIST (Center)

Sr. C Weston Franklin

PAUL HORNUNG AWARD WATCH LIST (Most Versatile) r-Jr. RB Jamal Haynes

LOU GROZA AWARD WATCH LIST (Kicker) r-So. Aidan Birr

DAVEY O'BRIEN AWARD GREAT 8 (Quarterback) r-So. Ai

WALTER CAMP PLAYER OF THE YEAR WATCH LIST r-Jr. RB Jamal Haynes

DOAK WALKER AWARD WATCH LIST (Running Back) r-Jr. RB Jamal Haynes

COMEBACK PLAYER OF THE YEAR WATCH LIST

r-Sr. DL Sylvain Yondjouen r-Jr. WR Leo Blackburn

GEORGIA TECH ON FRIDAY — ALL-TIME

ASSOCIATED PRESS TOP 25 POLL (NOV 24)

TECH vs. RANKED OPPONENTS

• Georgia Tech is 6-5 against ranked opponents under head coach **Brent Key**.

• The Yellow Jackets are an ultra-impressive 6-1 against ranked Atlantic Coast Conference competition under Key, with four of the six wins coming away from home (26-21 at No. 24 Pitt - Oct. 1, 2022; 21-17 at No. 13/11 North Carolina - Nov. 19, 2022; 23-20 at No. 17 Miami (Fla.) - Oct. 7, 2023; 46-42 vs. No. 17 North Carolina - Oct. 28, 2023; 24-21 vs. No. 10 Florida State - Aug. 24, 2024; 28-23 vs. No. 4 Miami (Fla.) - Nov. 9, 2024). The Jackets suffered their only defeat to a ranked ACC opponent under Key in their 31-19 loss at Louisville on Sept. 21.

• With a pair of wins over nationally ranked teams in each of the last three seasons, the Yellow Jackets have defeated multiple ranked teams in three-consecutive seasons for the first time since 1955-57.

• Key became the second coach in Georgia Tech history to ever defeat a ranked opponent in his first game as the Yellow Jackets' head coach when the Yellow Jackets knocked off No. 24 Pitt, 26-21, on Oct. 1, 2022. Tech head coaches were previously 1-4 when facing nationally ranked teams in their GT debuts (Bill Fulcher – L, 34-3 vs. No. 15 Tennessee – 1972; Pepper Rodgers – L, 31-7 vs. No. 2 Notre Dame – 1974; Bill Curry – L, 26-3 vs. No. 2 Alabama – 1980; Mac McWhorter – W, 24-14 vs. No. 11 Stanford – 2001 Seattle Bowl; Geoff Collins – L, 52-14 vs. No. 1 Clemson – 2019).

GEORGIA TECH ALL-TIME vs. AP TOP 25

	ALL	H	Α	Ν	BOWL
Top 25	94-178-5	48-79-4	29-87-1	16-12*	16-8
vs. ACC	34-59	21-24	12-32	1-3	0-0
vs. No. 1	2-13-1	1-4-1	1-9	0-0	0-0
vs. No. 2	0-9-1	0-5-1	0-3	0-1	0-0
vs. No. 3	1-9	0-4	1-5	0-0	0-0
vs. No. 4	3-11	2-8	1-3	0-0	0-0
vs. No. 5	3-13	1-8	2-5	0-0	0-0
vs. No. 6	5-8	3-5	1-3	1-0	1-0
vs. No. 7	3-11	2-4	0-6	1-1	1-1
vs. No. 8	5-7	3-2	1-5	1-0	1-0
vs. No. 9	6-9	3-3	1-5	1-1	1-1
vs. No. 10	5-8	0-3	1-4	4-1	3-1
vs. No. 11	4-7	1-2	1-4	2-1	2-1
vs. No. 12	5-7	2-3	2-4	1-0	1-0
vs. No. 13	6-7	2-2	3-3	1-2	1-1
vs. No. 14	2-12	1-6	1-6	0-0	0-0
vs. No. 15	4-7-1	3-5-1	0-2-1	1-0	1-0
vs. No. 16	5-3-2	4-0-1	1-3-1	0-1	0-0
vs. No. 17	11-5	7-1	2-2	2-2	2-2
vs. No. 18	6-8	4-3	2-5	0-0	0-0
vs. No. 19	7-5	2-1	3-4	2-0	2-0
vs. No. 20	2-9	1-5	1-3	0-0	0-0
vs. No. 21	2-1	2-1	0-0	0-0	0-0
vs. No. 22	2-4	2-2	0-2	0-0	0-0
vs. No. 23	3-1	1-0	2-0	0-1	0-1
vs. No. 24	1-0	0-0	1-0	0-0	0-0
vs. No. 25	1-4*	1-2	0-1	0-1*	0-0

* One win vacated due to NCAA sanctions

TECH vs. TOP-10 OPPONENTS

 For only the second time in program history, Georgia Tech has two regular-season wins over top-10 opponents this season — Aug. 24 vs. No. 10 Florida State (24-21 in Dublin, Ireland) and Nov. 9 vs. No. 4 Miami (28-23 at Bobby Dodd Stadium at Hyundai Field).

• With a win over No. 6 Georgia on Friday night, Georgia Tech would match the school record for wins over top-10 opponents. The 1959 Yellow Jackets defeated No. 6 SMU (16-12), No. 6 Clemson (16-6) and No. 8 Tennessee (14-7) in three-consecutive weeks — Sept. 26, Oct. 3 and Oct. 10, 1959.

• Tech has already tied the ACC record for most regularseason wins over top-10 opponents. They are the only the ninth team in ACC history to knock off two top-10 opponents in the same regular season (joining Clemson - 1981, Florida State - 1993, Florida State - 1999, Florida State - 2000, Miami - 2004, Virginia Tech - 2004, Maryland - 2007, Florida State - 2013).

• The Yellow Jackets are one of 12 unranked teams to defeat a top-10 opponent in 2024, and the only team to do it twice.

JNRANKED TEAMS TO BEAT TOP-10 TEAMS — 2024				
Opponent	Score	Date		
vs. No. 10 Florida State*	24-21	Aug. 24		
at No. 10 Florida State	28-13	Sept. 2		
at No. 5 Notre Dame	16-14	Sept. 7		
at No. 6 Ole Miss	20-17	Sept. 28		
at No. 10 Utah	23-10	Sept. 28		
No. 1 Alabama	40-35	Oct. 5		
No. 4 Tennessee	19-14	Oct. 5		
No. 10 Michigan	27-17	Oct. 5		
No. 10 Texas A&M	44-20	Nov. 2		
No. 4 Miami (Fla.)	28-23	Nov. 9		
at No. 7 BYU	17-13	Nov. 16		
No. 7 Alabama	24-3	Nov. 23		
No. 9 Ole Miss	24-17	Nov. 23		
	Opponent vs. No. 10 Florida State* at No. 10 Florida State at No. 5 Notre Dame at No. 6 Ole Miss at No. 10 Utah No. 1 Alabama No. 4 Tennessee No. 10 Michigan No. 10 Texas A&M No. 4 Miami (Fla.) at No. 7 BYU No. 7 Alabama	Opponent Score vs. No. 10 Florida State 24-21 at No. 10 Florida State 28-13 at No. 5 Notre Dame 16-14 at No. 6 Ole Miss 20-17 at No. 10 Utah 23-10 No. 1 Alabama 40-35 No. 4 Tennessee 19-14 No. 10 Michigan 27-17 No. 10 Texas A&M 44-20 No. 4 Miami (Fla.) 28-23 at No. 7 BYU 17-13 No. 7 Alabama 24-3		

TECH IN THE NATIONAL RANKINGS

• Georgia Tech was nationally ranked for the first time since 2015 when it came in at No. 23 in the *Associated Press* Top 25 poll on Sept. 3.

• The Yellow Jackets' ranking was their first since they were No. 20 in AP poll on Sept. 20, 2015.

 Tech has been ranked in the AP poll 308 times since the poll's inception in 1936 (the poll listed 20 teams from 1936-88, except for from 1961-67, when only 10 teams were ranked; it began ranking 25 teams in 1989).

• The Yellow Jackets have received a vote in each of the last two week's AP polls, coming in at 38th overall with one point on Nov. 18 and tied for 34th overall with two points this week.

 Tech also received one vote in this week's U.S. LBM coaches poll, which tied it for 34th overall with one point.

ASS	SOCIATED PRESS	TOP 25	POLL (NO	JV. 24)	
Tear	n (1st-place votes)	Points	Record	Prev.	
1	Oregon (61)	1525	11-0	1	
2	Ohio State	1463	10-1	2	
3	Texas	1395	10-1	3	
4	Penn State	1301	10-1	4	
5	Notre Dame	1278	10-1	6	
6	Georgia	1242	9-2	8	
7	Tennessee	1110	9-2	10	
8	Miami (FL)	1096	10-1	11	
9	SMU	1001	10-1	13	
10	Indiana	998	10-1	5	
11	Boise State	984	10-1	12	
12	Clemson	789	9-2	17	
13	Alabama	739	8-3	7	
14	Arizona State	727	9-2	21	
15	Ole Miss	661	8-3	9	
16	South Carolina	639	8-3	19	
17	Iowa State	498	9-2	22	
18	Tulane	446	9-2	20	
19	BYU	445	9-2	14	
20	Texas A&M	399	8-3	15	
21	UNLV	231	9-2	23	
22	Illinois	188	8-3	24	
23	Colorado	161	8-3	16	
24	Missouri	142	8-3	NR	
25	Army	133	9-1	18	

Other receiving votes: Kansas St. 98, Memphis 46, *Syracuse 37, Louisville 24,* Washington St. 10, *Duke 6*, Louisiana-Lafayette 5, Florida 4, LSU 2, **Georgia Tech 2.**

U.S. LBM	COACHES	TOP 25	POLL	(Nov. 24)
----------	----------------	---------------	------	-----------

0.3	. LRIM COACHES	10P 25 P		DV. 24)
Tea	m (1st-place votes)	Points	Prev.	Record
1	Oregon (55)	1,375	1	11-0
2	Ohio State	1,318	2	10-1
3	Texas	1,267	3	10-1
4	Penn State	1,175	4	10-1
5	Notre Dame	1,150	6	10-1
6	Georgia	1,103	8	9-2
7	Miami (Fla.)	1,023	10	10-1
8	Tennessee	972	11	9-2
9	SMU	917	12	10-1
10	Indiana	867	5	10-1
11	Boise State	838	13	10-1
12	Clemson	780	16	9-2
13	Alabama	621	7	8-3
14	South Carolina	596	19	8-3
15	Arizona State	592	22	9-2
16	Mississippi	569	9	8-3
17	Iowa State	473	21	9-2
18	Tulane	434	20	9-2
19	Texas A&M	357	14	8-3
20	BYU	329	15	9-2
21	UNLV	205	23	9-2
22	Army	165	17	9-1
23	Memphis	151	24	9-2
24	Missouri	148	NR	8-3
25	Illinois	132	NR	8-3
Othe	ers receiving votes: Kans	as State 124,	Colorado 1	15, <i>Duke 31,</i>
Syra	<i>cuse 19, Louisville 8</i> , Lo	uisiana 7, Was	shington St	ate 6, LSU 3,
lowa	1, James Madison 1, B	aylor 1, Miami	(OH) 1, Ge	orgia Tech 1
Geo	rgia Tech opponents in it	talics		

• Through eight games, Georgia Tech's offense ranks among the top 45 nationally in eight official statistical rankings.

OFFENSIVE STATISTICAL RANKINGS — FBS, 2024

Fumbles Lost	1	1st	1st	
Sacks Allowed	0.45 pg	2nd	1st	
Turnovers Lost	7	4th	1st	
Passes Had Intercepted	6	22nd	2nd	
Tackles for Loss Allowed	4.45 pg	32nd	3rd	
Completion Percentage	.637	43rd	7th	
Red Zone Offense	.878	44th	4th	
Rushing Offense	180.1 pg	44th	7th	

• Georgia Tech has allowed just five sacks this season and is tied for second nationally with 0.45 sacks allowed per game.

FEWEST SACKS ALLOWED — FBS, 2024

Team	Games	Sacks	Sacks/Gm	Pass Att.
Army West Point	10	4	0.40	78
Georgia Tech	11	5	0.45	342
New Mexico	11	5	0.45	359

• Prior to allowing its first sack of the season on Oct. 5 versus Duke, the Yellow Jackets had gone six-consecutive games overall without surrendering a sack, dating back to last year's season-ending win over UCF in the Union Home Mortgage Gasparilla Bowl.

• The string of six-straight games without a sack allowed, doubled Georgia Tech's previous record for consecutive games with no sacks allowed since sacks became an official NCAA statistic in 2000.

MOST CONSECUTIVE GAMES WITH 0 SACKS ALLOWED — georgia tech history*

Games	Dates	Opponents
6	Dec. 22, 2022-Sept 21, 2024	UCF, FSU, GSU, SYR, VMI, LOU
3	Oct. 25-Nov. 8, 2014	PITT, UVA, NCSU
3	Sept. 29-Oct. 13, 2007	CLEM, MD, MIA
3	Oct. 6-29, 2005	NCSU, DUKE, CLEM
3	Nov. 9-25, 2000	UVA, MD, UGA

* since sacks became an official NCAA statistic in 2000

• Dating back to the final two games of the 2022 season, Georgia Tech has not surrendered a sack in 13 of its last 26 games.

• Prior to allowing not allowing a sack in 13 of their last 26 games, the Yellow Jackets had surrendered a sack in 27-of-28 games.

• After finishing 93rd nationally with 21 turnovers lost last season, Georgia Tech is tied for fourth nationally with just seven turnovers lost through 11 games this season.

• In addition to being tied for first nationally in fewest turnovers lost, the Yellow Jackets are also tied for first nationally in fewest fumbles lost (1) and tied for 22nd nationally in fewest interceptions thrown (6).

FEWEST FUMBLES LOST — FBS, 2024				
Team	Games	Fumbles Lost	Rush Att.	
Georgia Tech	11	1	408	
Louisiana	11	1	366	
San Diego State	11	1	361	
Ball State	11	1	318	

• Tech has lost just six fumbles since the beginning of the 2023 season (24 games), which is tied for the second-fewest in the nation.

FEWEST FUMBLES LOST — FBS, 2023-PRES.

	Team	2024	2023	Total
1)	Fresno State	2	2	4
2)	Georgia Tech	1	5	6
-	Iowa State	3	3	6
	Kansas State	4	2	6
	LSU	3	3	6
	Missouri	4	2	6
	Oregon	4	2	6
-				

• The Yellow Jackets are 36-for-41 in the red zone this season, with 29 touchdowns and seven field goals. The Jackets rank fourth in the ACC and 44th nationally in red-zone offense (.878).

• Tech's .637 completion percentage (218-of-342) ranks 43rd nationally. Prior to QB **Haynes King** missing two games due to injury (Oct. 19 vs. Notre Dame and Oct. 26 at Virginia Tech), the Yellow Jackets had a .706 completion percentage (144-of-204), which led the ACC, ranked 10th nationally and was on pace to shatter the single-season school record of .652 (208-of-319), set in 1999.

• Georgia Tech has rushed for at least 245 yards in a game three times this season — 245 vs. Duke (Oct. 5), 371 at North Carolina (Oct. 12) and 271 vs. No. 4 Miami (Nov. 9).

 \bullet Tech's three games with at least 245 rushing yards are tied for the second-most in the ACC (Clemson - 4) and 20th nationally this season.

• Tech's 371 rushing yards against North Carolina were its most in a game since it ran for 377 yards against Duke on Nov. 28, 2020.

• The Yellow Jackets' 271 rushing yards against Miami are the most that the Hurricanes — which came into the game allowing just 95.2 yards per game on the ground, good for eighth nationally — have allowed this season (prev.: 206 vs. Virginia Tech - Sept. 27).

• With four 200-yard rushing games this season (225 vs. Georgia State on Aug. 31 245 vs. Duke, 371 vs. UNC and 271 vs. Miami), Georgia Tech has rushed for at least 200 yards in 10 of its last 18 games (dating back to Oct. 21, 2023 vs. Boston College).

 A dominant ground game has been a predictor of Georgia Tech's success in recent seasons, as Tech has run for at least 200 yards in 16 of its last 28 wins.

• The Yellow Jackets' five touchdown runs at UNC were tied for their most TD runs in a game over their previous 74 contests (dating back to Oct. 13, 2018). During that 74-game span, the Jackets also rushed for five TDs in wins over Western Carolina (Sept. 10, 2022) and Virginia (Nov. 4, 2023).

• On Sept. 14 vs. VMI, Georgia Tech set season highs in nearly every other offensive category, including points (59), passing yards (382) and total yards (572).

• Tech's 59 points against VMI were its most in a game since a 66-31 win over Louisville on Oct. 5, 2018.

• The Yellow Jackets' 30 first downs vs. VMI were tied for the ninth-most in program history and the most since the Jackets had a program-record 35 at Virginia Tech on Oct. 25, 2018.

• Georgia Tech's 382 passing yards vs. VMI were the sixthmost in program history and were the most since the Yellow Jackets had a program-record 486 versus Virginia on Nov. 10, 2001. • Tech's 38 first-half points against VMI were tied for the 10th-most points in any half in program history and were the most since the Jackets scored 48 points in the first half vs. Alcorn State on Sept. 3, 2015.

• The Yellow Jackets' five touchdowns in the first half vs. VMI were tied for the 10th-most in a half in program history and were the Jackets' most since they scored five TDs in the second half vs. Louisville on Oct. 9, 2020.

• Georgia Tech's 363 yards of total offense in the first half against VMI were the 11th-most in any half in program history and were the Yellow Jackets' most since they had 364 yards in the second half vs. Tennessee on Sept. 4, 2017.

• On Aug. 31 vs. Georgia State, Georgia Tech had a relatively slow start on offense. The Yellow Jackets had just 79 total yards, including only 8 rushing yards, with 3:49 to go in the first half. However, the Jackets went on to amass 420 yards, including 217 on the ground, over the final 33:49 of the game and finished with 499 yards of total offense.

• On Sept. 7 at Syracuse, Georgia Tech was also relatively contained offensively through the first three-and-a-half quarters, as it had just 247 yards of offense with 8:39 to go in the game. However, the Yellow Jackets exploded for 131 yards in a 6:08 span late in the final period, scoring two touchdowns and cutting their deficit from 31-14 to 31-28.

• Georgia Tech has scored 30 or more points eight times since the beginning of the 2023 season, after only scoring 30 or more a total of nine times in the previous four seasons combined (2019-22).

• Georgia Tech has completed at least 21 passes in 7-of-11 games this season (25 vs. Georgia State - Aug. 31; 29 at Syracuse - Sept. 7; 23 vs. VMI - Sept. 14, 21 at Louisville - Sept. 21, 23 vs. Duke - Oct. 5 22 vs. NC State - Nov. 21 and 21 at Virginia Tech - Oct. 26), which all rank among the Yellow Jackets' top-20 single-game completions totals over the last 22 seasons.

• Tech's 29 completions at Syracuse were tied for the fourth-most in program history and were the Yellow Jackets' most in a game since they completed 30 vs. Maryland on Oct. 17, 2002.

MOST COMPLETIONS IN A GAME (SINCE 2003)

	Completions	Opponent	Year	Result
1.	29	at Syracuse	2024	L, 31-28
2. 3.	28	at Ole Miss	2023	L, 48-23
3.	27	at Virginia	2021	L, 48-40
	27	at Duke	2003	L, 41-17
5.	25	Georgia State	2024	W, 35-12
	25	North Carolina	2005	W, 27-21
7.	24	Virginia	2023	W, 45-17
	24	S.C. State	2022	W, 48-13
	24	Miami (Fla.)	2022	L, 35-14
	24	Pitt	2020	L, 52-21
	24	NC State	2003	W, 29-21
12.	23	Duke	2024	W, 24-14
	23	VMI	2024	W, 59-7
	23	North Carolina	2023	W, 46-42
	23	Bowling Green	2023	L, 38-27
	23	Duke	2022	W, 23-20
	23	Clemson	2022	L, 41-10
	23	at Florida State	2020	W, 16-13
19.	22	NC State	2024	W, 30-29
20.	21	at Virginia Tech	2024	L, 21-6
	21	at Louisville	2024	L, 31-19
	21	at UCF	2022	L, 27-10
	21	at Miami (Fla.)	2021	L, 33-30

• Georgia Tech completed passes to 12 different receivers vs. VMI (Sept. 14), which tied a school record originally set on Dec. 5, 1981 vs. Georgia.

• Georgia Tech's 12 different players with a reception vs. VMI not only matched the school record, but also marked the second time this season that at least 11 different Yellow Jackets have had a reception in a game (11 vs. Georgia State - Aug. 31) and the fourth time in 20 games since the beginning of last season that at least 10 different players have caught passes in a game for Tech (10 at Ole Miss - Sept. 16, 2023 and 10 at Virginia - Nov. 4, 2023).

• Prior to having at least 10 different players with a reception four times over the last two seasons, the feat had only been accomplished 16 times in the 130 previous seasons of Georgia Tech football.

MOST PLAYERS WITH A RECEPTION — GT HISTORY

	Players	Opponent	Date
1.	12	VMI	Sept. 14, 2024
	12	Georgia	Dec. 5, 1981
3.	11	Georgia State	Aug. 31, 2024
	11	Virginia	Nov. 9, 2000
	11	Duke	Sept. 24, 1994
	11	Furman	Sept. 11, 1993
	11	Virginia	Sept. 19, 1992
	11	Penn State	Aug. 28, 1991
-	11	Chattanooga	Sept. 22, 1990
	11	Auburn	Oct. 18, 1986
11.	10	10 times	
-	most recently:	Virginia	Nov. 4, 2023

• The most consistent mark of Georgia Tech's success on offense is its ability to take care of the football. Since the beginning of 2020, Georgia Tech has averaged just 0.9 turnovers per game in wins but has averaged 1.9 turnovers per game in losses.

 In its 31-19 loss at No. 19/20 Louisville (Sept. 21), Georgia Tech had its streak of 17-straight games scoring at least 21 points snapped. The 17-game string of consecutive 21-point games was Tech's longest since it scored at least 21 in 17 games in a row from 2014-15 (all 14 games in '14 plus first three contests in '15).

• When Georgia Tech was limited to just six points on two field goals at Virginia Tech (Oct. 26), it marked the only time in **Brent Key's** 32 games as head coach that the Yellow Jackets haven't score a touchdown in a game. Prior to Oct. 26, the last time the Jackets didn't find the end zone in a game was in a 42-0 loss to Ole Miss on Sept 17, 2022.

• Georgia Tech's offense is guided by second-year offensive coordinator **Buster Faulker**, who came to Tech after winning two national championships in three seasons as a quality control assistant at Georgia (2020-22).

 Faulker boasts 19 years of experience on college football staffs, including 13 seasons as an offensive coordinator at Valdosta State (2008), Murray State (2010), Middle Tennessee (2011-15), Arkansas State (2016-18), Southern Miss (2019) and Georgia Tech (2023-pres.).

In Faulkner's first season at the helm of Georgia Tech's offense in 2023, the Yellow Jackets ranked among the nation's leaders in rushing offense (12th - 203.8 ypg), fewest sacks allowed (15th - 1.15/gm) and fewest fumbles lost (15th - 4).

QUARTERBACKS

• r-Jr. **Haynes King** has added to his resume as one of college football's top signal-callers this season.

• Despite missing two games due to injury (Oct. 19 vs. No. 12/11 Notre Dame and Oct. 26 at Virginia Tech) and being limited in his ability to pass in his return to the lineup vs. No. 4 Miami (Fla.) (Nov. 9) and NC State (Nov. 21), King continues to rank among the top 30 nationally in three official statistical categories this season.

HAYNES KING STATISTICAL RANKINGS - 2024

Category	No.	National	ACC
Completion %	.725	4th	1st
Passing Efficiency	153.8	20th	3rd
Yards/Pass Attempt	8.04	30th	4th

• Most notably, King has completed 72.5% of his passes this season (145-of-200) with nine touchdowns and just one interception.

• King's .725 completion percentage ranks fourth nationally and leads the ACC.

 If King's .725 completion percentage were to stand up through the season, it would shatter the single-season school record of .666, set by Joe Hamilton in 1999 (203of-305), when he finished second in voting for the Heisman Trophy.

King has connected on at least better than 70% of his passes in 6-of-9 games this season — 82.8% vs. Georgia State (24-of-29 - Aug. 31), 74.4% at Syracuse (29-of-39 - Sept. 7), 77.3% vs. VMI (17-of-22 - Sept. 14), 74.2% vs. Duke (23-of-31 - Oct. 5) and 100% vs. No. 4 Miami (6-of-6 - Nov. 9) and NC State (3-of-3 - Nov. 21).

• King has completed 100% of his passes in two games since returning to the lineup against No. 4 Miami on Nov. 9. His last incomplete pass came on the first play of the fourth quarter at North Carolina on Oct. 12 (his next-to-lass pass attempt of the game).

• King's .828 completion percentage vs. Georgia State is the second-highest in Georgia Tech history (min. 20 attempts).

 King is one of only two players in Georgia Tech history that has completed at least 80% of his passes in a game with at least 20 attempts, a feat that he has now accomplished twice.

COMPLETION PERCENTAGE — GT HISTORY (MIN. 20 ATT.)							
Comp.%	Player	Opponent	Date				
.880 (22-25)	Joe Hamilton	Florida State	9/11/99				
.828 (24-29)	Haynes King	Georgia State	8/31/24				
.809 (17-21)	Joe Hamilton	Maryland	11/22/97				
.808 (21-26)	Joe Hamilton	Virginia	11/8/97				
.800 (16-20)	Haynes King	Syracuse	11/18/23				

 King holds three of the four highest single-game completion percentages in Georgia Tech history for passers with at least 30 attempts.

COMPLETION PERCENTAGE — GT HISTORY (MIN. 30 ATT.)						
Comp.%	Player	Opponent	Date			
.784 (29-37)	George Godsey	Virginia	11/9/00			
.767 (23-30)	Haynes King	North Carolina	10/28/23			
.767 (23-30)	Haynes King	Virginia	11/4/23			
.742 (23-31)	Haynes King	Duke	10/5/24			
.733 (22-30)	Joe Hamilton	Clemson	11/13/99			
.733 (22-30)	Joe Hamilton	Duke	11/15/97			

• King's 29 completions at Syracuse (Sept. 7) tied for the third-most in Georgia Tech single-game history and tied for the second-most without an interception in the school's all-time annals. Both were the most by a Yellow Jacket since George Godsey also completed 29 passes without an INT vs. Virginia on Nov. 9, 2000.

• His performance at Syracuse marked the second time in his Georgia Tech career that King has completed at least 28 passes, both times doing so without an interception.

MOST SINGLE-GAME COMPLETIONS — GT HISTORY

Completions	Player	Opponent	Date
39	George Godsey	Virginia	11/10/01
35*	George Godsey	Clemson	10/28/00
29*	Haynes King	Syracuse	9/7/24
29*	George Godsey	Virginia	11/9/00
28*	Haynes King	Ole Miss	9/16/23
28*	A.J. Suggs	Maryland	10/17/02
* Without an INT			

vitnout an INT

• King completed 17-of-22 passes for 275 yards and three touchdowns in just one half of action vs. VMI (Sept. 14). He did not see action in the second half after helping stake the Yellow Jackets to a 38-0 halftime lead.

• King has accounted for more than 300 yards of total offense three times this season — 302 on Aug. 31 vs. Georgia State (275 passing, 27 rushing), 333 on Sept. 7 at Syracuse (266 passing, 67 rushing) and 370 on Sept. 21 at Louisville (312 passing, 58 rushing).

• King's 370 yards of total offense at Louisville (Sept. 21) were his most since he accounted for 377 in a 46-42 win over No. 17 North Carolina on Oct. 28 of last season.

• King has been responsible for three touchdowns in a game twice this season (two passing and one rushing vs. Georgia State on Aug. 31; one passing and two rushing at Syracuse on Sept. 7).

Total

HAYNES KING — GAME-BY-GAME

							Iotai
2023	Rush	Yds.	TD	C-A-I.	Yds.	TD	Off.
Louisville	10	53	0	19-32-1	313	3	366
S.C. State	1	0	0	21-29-0	290	4	290
Ole Miss	13	51	1	28-41-0	307	2	358
Wake Forest	6	53	0	16-27-1	222	2	275
Bowling Green	10	28	0	23-37-2	348	4	376
Miami (Fla.)	10	46	1	12-25-2	151	1	197
Boston College	10	150	1	14-32-3	204	1	354
North Carolina	8	90	0	23-30-1	287	4	377
Virginia	7	83	2	23-30-0	208	1	291
Clemson	11	-3	1	13-31-4	129	2	126
Syracuse	11	82	1	16-20-1	138	2	220
Georgia	10	24	2	11-20-0	158	0	182
UCF	12	89	1	7-13-1	87	1	176
2023 Total	120	737	10	226-367-16	2,842	27	3,579
							Total
2024	Rush	Yds.	TD	C-A-I.	Yds.	TD	Off.
Florida State	14	64	0	11-16-0	146	0	210
Georgia State	5	27	1	24-29-1	275	2	302
Syracuse	6	67	2	29-39-0	266	1	333
VMI	0	0	0	17-22-0	275	3	275
Louisville	14	58	1	21-32-0	312	0	370
Duke	12	30	0	23-31-0	167	2	197
		00	0	20 01 0	107		
North Carolina	11	107	2	11-22-0	127	0	244
North Carolina Notre Dame					127		244
				11-22-0	127 ′		244
Notre Dame				11-22-0 - DID NOT PLAY	127 ′		244
<u>Notre Dame</u> Virginia Tech	11	107	2	11-22-0 - DID NOT PLAY - DID NOT PLAY	127 ′ ′	0	
Notre Dame Virginia Tech Miami (Fla.)	11 20	93	2	11-22-0 - DID NOT PLAY - DID NOT PLAY 6-6-0	127 ' ' 32	0	125
Notre Dame Virginia Tech Miami (Fla.) NC State	11 20 8	107 93 22	2 	11-22-0 - DID NOT PLAY - DID NOT PLAY 6-6-0 3-3-0	127 7 7 7	0 1 0	125 29
Notre Dame Virginia Tech Miami (Fla.) NC State 2024 Total	11 20 8 90	107 93 22 468	2 	11-22-0 - DID NOT PLAY - DID NOT PLAY 6-6-0 3-3-0 145-200-1	127 ' 32 7 1,607	0 1 0 9	125 29 2,075

• With 312 passing yards at No. 19/20 Louisville (Sept. 21) — just his 18th game at Georgia Tech — King became the 10th player in Tech history with 4,000 passing yards as a Yellow Jacket.

• King ranks eighth in Georgia Tech history with 4,449 career passing yards as a Yellow Jacket. He needs just 16 yards through the air on Friday against Georgia to pass Jeff Sims for seventh on the Jackets' all-time passing list.

CAREER PASSING YARDS — GT HISTORY

Yards	Player	Years
8,882	Joe Hamilton	1996-99
8,441	Shawn Jones	1989-92
8,128	Reggie Ball	2003-06
6,137	George Godsey	1998-01
5,249	Mike Kelley	1978-81
4,754	Justin Thomas	2013-16
4,464	Jeff Sims	2020-22
4,449	Haynes King	2023-pres.
4,193	John Dewberry	1983-85
4,080	Eddie McAshan	1970-72
	8,882 8,441 8,128 6,137 5,249 4,754 4,464 4,464 4,449 4,193	8,882 Joe Hamilton 8,441 Shawn Jones 8,128 Reggie Ball 6,137 George Godsey 5,249 Mike Kelley 4,754 Justin Thomas 4,464 Jeff Sims 4,449 Haynes King 4,193 John Dewberry

• With 32 passing yards on 6-of-6 passing against Miami (Nov. 9), King surpassed 6,000 passing yards for his collegiate career. He is one of 46 active NCAA Division I FBS players — but one of only 10 juniors — with 6,000 career passing yards.

JUNIORS WITH 6,000 CAREER PASSING YARDS — Active NCAA Division I FBS

Yards	Player	Team
8,384	E.J. Warner	Rice
8,026	Mikey Keene	Fresno State
7,745	Quinn Ewers	Texas
7,268	Nicholas Vattiato	Middle Tennessee
6,471	Jalon Daniels	Kansas
6,378	Taylen Green	Arkansas
6,302	Cade Klubnik	Clemson
6,128	T.J. Finley	Western Kentucky
6,028	Haynes King	Georgia Tech
6,027	Chandler Morris	North Texas

• King's 300-yard passing game at Louisville (Sept. 21) was his fourth as a Yellow Jacket, which moved him alone into third place for the most 300-yard passing games in Georgia Tech history.

MOST CAREER 300-YARD PASSING GAMES — GT HISTORY

	300-yd Games	Player	Years
1.	7	Joe Hamilton	1996-99
2. 3.	6	George Godsey	1998-01
3.	4	Haynes King	2023-pres.
	3	Jeff Sims	2020-22
5.	2	Taylor Bennett	2005-07
	2	Tom Luginbill	1994
	2	Michael Kelley	1978-81

• In all, King owns four of the 32 300-yard passing performances in Georgia Tech history.

 With 370 yards of total offense against Louisville, King also became only the 10th player in Georgia Tech history with at least 5,000 yards of total offense as a Yellow Jacket.

UAII	Total Yards	Player	Years		
1.	10,640	Joe Hamilton	1996-99		
	(1,758 rush, 8,8	82 pass pass)			
2.	9,579	Reggie Ball	2003-06		
	(1,451 rush, 8,1				
3.	9,296	Shawn Jones	1989-92		
	(855 rush, 8,44	1 pass)			
4.	7,166	Justin Thomas	2013-16		
	(2,412 rush, 4,7				
5.	6,125	George Godsey	1998-01		
	(-12 rush, 6,137				
6.	6,082	Joshua Nesbitt	2007-10		
	(2,806 rush, 3,2				
7.	5,654	Haynes King	2023-pres.		
	(1,205 rush, 4				
8.	5,616	Jeff Sims	2020-22		
	(1,152 rush, 4,4	64 pass)			
9.	5,537	Tevin Washington	2009-12		
	(2,225 rush, 3,3				
10.	5,198	Mike Kelley	1978-81		
	(-51 rush, 5,249				
11.		John Dewberry	1983-85		
	(630 rush, 4,193 pass)				
12.	4,262	Eddie McAshan	1970-72		
	(182 rush, 4,080				
13.	4,093	Robert Lavette	1981-84		
	(4,066 rush, 27				
14.	4,025	TaQuon Marshall	2015-18		
	(2,189 rush, 1,8				
15.	4,010	Donnie Davis	1992-95		
	(749 rush, 3,26	1 pass)			

CAREER TOTAL OFFENSE — GT HISTORY

 With 234 yards of total offense at North Carolina (Oct. 12), King surpassed 7,000 yards of total offense in his collegiate career. He is one of 41 active NCAA Division I FBS players — but one of only nine juniors — with 7,000 yards of total offense in his career.

JUNIORS WITH 7,000 CAREER TOTAL OFFENSE YARDS — ACTIVE NCAA DIVISION I FBS

Yards	Player	Team
8,357	E.J. Warner	Rice
7,872	Taylen Green	Arkansas
7,789	Kaidon Salter	Liberty
7,736	Nicholas Vattiato	Middle Tennessee
7,704	Quinn Ewers	Texas
7,655	Mikey Keene	Fresno State
7,475	Jalon Daniels	Kansas
7,383	Haynes King	Georgia Tech
7,034	Jalen Milroe	Alabama

 At Syracuse (Sept. 7), King became the eighth player in Georgia Tech history with at least 30 touchdown passes as a Yellow Jacket.

CAREER TOUCHDOWN PASSES — GT HISTORY

	TD Passes	Player	Years
1.	65	Joe Hamilton	1996-99
2.	57	Reggie Ball	2003-06
3.	51	Shawn Jones	1989-92
4. 5.	41	George Godsey	1998-01
5.	40	Justin Thomas	2013-16
6.	36	Haynes King	2023-pres.
7.	32	Eddie McAshan	1970-72
8.	30	Jeff Sims	2020-22
9.	27	John Dewberry	1983-85
10.	23	Mike Kelley	1978-81

• With 107 rushing yards at North Carolina (his 20th game at Georgia Tech), King became the 10th quarterback in Tech history with 1,000 rushing yards as a Yellow Jacket.

• King's 100-yard rushing game at UNC was his second as a Yellow Jacket (prev.: 150 vs. Boston College - Oct. 21, 2023).

• King's 20 rushing attempts against No. 4 Miami (Nov. 9) were his most as a Yellow Jacket (prev.: 14 - twice, most recently at No. 19/20 Louisville - Sept. 21).

• King ranks seventh among QBs in Tech history with 1,205 rushing yards as a Yellow Jacket.

CAR	CAREER RUSHING YARDS BY A QB — GT HISTORY		
	Rushing Yds.	Player	Years
1.	2,806	Joshua Nesbitt	2007-10
2.	2,412	Justin Thomas	2013-16
3.	2,225	Tevin Washington	2009-12
4.	2,131	TaQuon Marshall	2015-18
5.	1,758	Joe Hamilton	1996-99
6.	1,451	Reggie Ball	2003-06
7.	1,205	Haynes King	2023-pres.
8.	1,152	Jeff Sims	2020-22
9.	1,136	Tobias Oliver	2018-21
10.	1,057	Vad Lee	2012-13

• King was one of only two Power Five conference players that had at least 2,800 passing yards, 700 rushing yards, 25 touchdown passes and 10 touchdown runs last season, joining Heisman Trophy winner and the eventual No. 2 pick in the 2024 NFL Draft, Jayden Daniels (LSU).

2,800 PASS YDS, 700 RUSH YDS, 25 TD PASSES, 10 TD RUNS — POWER FIVE CONFERENCES, 2023 Player Team Pass Yds. Rush Yds. Pass TD Rush TD Jayden Daniels LSU 3,812 1,134 40 10 Haynes King GT 2,842 737 27 10

• Since 2000, the only other ACC players that have matched King's 2,800 passing yards, 700 rushing yards, 25 touchdown passes and 10 touchdown runs in a season are Louisville Heisman Trophy winner Lamar Jackson (2016 and 2017), Virginia Tech's Jerod Evans (2016) and Clemson's Deshaun Watson (2015).

2,800 PASS YDS, 700 RUSH YDS, 25 TD PASSES, 10 TD RUNS — ACC, SINCE 2000

Player	Team	Year(s)
Haynes King	Georgia Tech	2023
Lamar Jackson	Louisville	2016, 2017
Jerod Evans	Virginia Tech	2016
Deshaun Watson	Clemson	2015

• King's 27 touchdown passes last season were the second-most in Georgia Tech single-season history, just two shy of the single-season school record of 29, set by Joe Hamilton in 1999, when he finished second in voting for the Heisman Trophy.

SINGLE-SEASON TOUCHDOWN PASSES — GT HISTORY

	TD Passes	Player	Year
1.	29	Joe Hamilton	1999
2.	27	Haynes King	2023
3.	23	George Godsey	2000
4.	20	Reggie Ball	2006
5.	18	Justin Thomas	2014
	18	George Godsey	2001
7.	17	Joe Hamilton	1998
8.	16	Reggie Ball	2004
	16	Eddie McAshan	1972
10.	15	Shawn Jones	1992

• King's 2,842 passing yards last season were the fourthmost in Georgia Tech single-season history, just 243 shy of the school record of 3,085 set by George Godsey in 2001.

SINGLE-SEASON PASSING YARDS — GT HISTORY

	Passing Yards	Player	Year
1.	3,085	George Godsey	2001
2. 3.	3,060	Joe Hamilton	1999
3.	2,906	George Godsey	2000
4.	2,842	Haynes King	2023
5.	2,397	Shawn Jones	1992
6.	2,314	Joe Hamilton	1997
7.	2,288	Shawn Jones	1991
8.	2,424	A.J. Suggs	2002
9.	2,166	Joe Hamilton	1998
10.	2,165	Reggie Ball	2005
11.	2,147	Reggie Ball	2004
12.	2,136	Taylor Bennett	2007
13.	2,128	Tommy Luginbill	1994
14.	2,051	Mike Kelley	1979

GAME 12 AT NO. 6 GEORGIA • FRIDAY, NOV. 29

OFFENSE

• King's 3,579 yards of total offense last season were the second-most in Georgia Tech single-season history, just 215 shy of the school record of 3,794, set by Joe Hamilton in 1999.

	Total Yards	Player	Year
1.	3,794	Joe Hamilton	1999
	(734 rush, 3,06	O pass)	
2.	3,579	Haynes King	2023
	(737 rush, 2,8	342 pass)	
3.	3,094	George Godsey	2000
	(11 rush, 3,083	pass)	
4.	3,040	George Godsey	2001
	(-45 rush, 3,08	5 pass)	
5.	2,805	Justin Thomas	2014
	(1,086 rush, 1,1	719 pass)	
6.	2,792	Joe Hamilton	1997
	(478 rush, 2,31	4 pass)	
7.	2,738	Joshua Nesbitt	2009
	(1,037 rush, 1,1	701 pass)	
8.	2,649	Shawn Jones	1991
	(361 rush, 2,28	8 pass)	
9.	2,638	Tevin Washington	2011
	(987 rush, 1,65	2 pass)	
10.	2,546	Reggie Ball	2005
	(381 rush, 2,16	65 pass)	

• King's 226 pass completions last season ranked third in Georgia Tech single-season history, just 23 shy of the school record of 249 set by George Godsey in 2001.

SINGLE-SEASON PASS COMPETIONS — GT HISTORY

	Completions	Player	Year
1.	249	George Godsey	2001
2.	226	Haynes King	2023
3.	222	George Godsey	2000
4.	208	A.J. Suggs	2002
5.	203	Joe Hamilton	1999
6.	190	Shawn Jones	1992
7.	182	Tommy Luginbill	1994
	182	Reggie Ball	2005
9.	181	Reggie Ball	2003
10.	178	Shawn Jones	1991
11.	173	Joe Hamilton	1997

• King's 367 pass attempts last season ranked third in Georgia Tech single-season history, just 17 shy of the school record of 384 set by George Godsey in 2001.

SINGLE-SEASON PASS ATTEMPTS — GT HISTORY

Attempts	Player	Year
384	George Godsey	2001
379	Reggie Ball	2005
367	Haynes King	2023
363	A.J. Suggs	2002
362	Shawn Jones	1992
350	Reggie Ball	2003
349	George Godsey	2000
339	Shawn Jones	1991
330	Reggie Ball	2004
327	Tommy Luginbill	1994
327	Taylor Bennett	2007
	384 379 367 363 362 350 349 339 330 327	384 George Godsey 379 Reggie Ball 367 Haynes King 363 A.J. Suggs 362 Shawn Jones 350 Reggie Ball 349 George Godsey 330 Shawn Jones 330 Reggie Ball 327 Tommy Luginbill

• Three times last season (Sept. 9 vs. South Carolina State, Sept. 30 vs. Bowling Green, Oct. 28 vs. North Carolina), King threw four touchdown passes in a game, which is tied for the third-most in Georgia Tech single-game history.

• King's three games with at least four touchdown passes last season is also tied for the most in Georgia Tech singleseason history (Joe Hamilton also had three games with at least four TD passes in 1999).

MOST SINGLE-GAME TOUCHDOWN PASSES — GT HISTORY

TD Passes	Player	Opponent	Date
5	Eddie McAshan	Rice	9/30/72
5 5 4 4	Joe Hamilton	Clemson	11/13/99
4	Eddie Prokop	Tulane	11/13/43
	Frank Broyles	Tulane	11/11/44
$\frac{4}{4}$	Darrell Crawford	Auburn	10/20/51
4	Shawn Jones	Maryland	10/7/89
	Shawn Jones	Georgia	12/1/90
$\frac{4}{4}$	Tom Luginbill	Western Carolina	9/10/94
4	Joe Hamilton	Florida State	9/11/99
	Joe Hamilton	Georgia	11/27/99
4	George Godsey	Wake Forest	10/14/09
4 4	Reggie Ball	Clemson	9/11/04
4	Reggie Ball	NC State	11/4/06
4	Vad Lee	Duke	9/14/13
4 4	Justin Thomas	Georgia Southern	9/13/14
	Jordan Yates	Kennesaw State	9/11/21
4	Haynes King	S. Carolina St.	9/9/23
4	Haynes King	Bowling Green	9/30/23
4	Haynes King	North Carolina	10/28/23
3	39 times, most	recently:	
	Haynes King	VMI	9/14/24

• King's 348 passing yards last season vs. Bowling Green (Sept. 30) were the 10th-most in Georgia Tech single-game history.

MOST SINGLE-GAME PASSING YARDS — GT HISTORY

Pass Yards	Player	Opponent	Date
486	George Godsey	Virginia	11/10/01
454	George Godsey	Clemson	10/28/00
416	Darrell Gast	Duke	10/31/87
387	Joe Hamilton	Florida State	9/11/99
387	Joe Hamilton	Maryland	9/30/99
371	Eddie McAshan	Rice	9/30/72
361	Michael Kelley	Navy	11/17/79
359	Jeff Sims	Pitt	10/2/21
354	George Godsey	Maryland	11/18/00
348	Haynes King	Bowling Green	9/30/23

 King threw for at least 300 yards three times last season (313 vs Louisville - Sept. 1; 307 at Ole Miss - Sept 16; 348 vs. Bowling Green - Sept. 30), good for the third-most in Georgia Tech single-season history.

MOST SINGLE-SEASON 300-YARD PASSING GAMES — GT HISTORY

	300-yd Games	Player	Year
1.	6	Joe Hamilton	1999
2.	4	George Godsey	2000
3.	3	Haynes King	2023
4.	2	Jeff Sims	2021
	2	George Godsey	2001

 King made a record-breaking debut in the White and Gold, throwing for 313 yards and three touchdowns on 19-of-32 passing in last season's opener against Louisville (Sept. 1).

• King's 313 passing yards last season against Louisville marked the first time that a Georgia Tech player ever threw for 300 yards in his GT debut.

• King ran for career-high 150 yards last season vs. Boston College (Oct. 21). His 150 rushing yards were the most by a Tech quarterback since Tobias Oliver ran for 215 yards at Virginia Tech on Oct. 25, 2018.

• Georgia Tech has the luxury of having two quarterbacks that have started and won college football games, including r-So. **Zach Pyron**.

• Pyron has made two starts in place of King this season (Oct. 19 vs. No. 12/11 Notre Dame and Oct. 26 at Virginia Tech). The starts were the third and fourth of his career, and his first since Nov. 12, 2022 vs. Miami (Fla.).

• Pyron set four career highs against Notre Dame.

ZACH PYRON	CAREER H	IIGHS — OCT. 19 vs. NOTRE DAME
Category	No.	Prev. Career High
Passing Yards	269	253 at Virginia Tech (Nov. 5, 2022)
Completions	20	19 at Virginia Tech (Nov. 5, 2022)
Attempts	36	32 at Virginia Tech (Nov. 5, 2022)
TD Passes	1	1 - 4x, last vs. VMI (Sept. 14, 2024)

• Pyron's 314 yards of total offense against Notre Dame (269 passing, team-high 45 rushing) were just five shy of his career high of 319 (253 passing, 66 rushing), set in a 28-27 win at Virginia Tech on Nov. 5, 2022.

• Pyron ranks third on the team with four touchdowns this season (all rushing), behind only RB **Jamal Haynes** (10 TD, nine rushing) and King (eight TD, all rushing).

• Pyron scored his fourth TD of the season on a 2-yard run vs. Duke (Oct. 5).

• Pyron had one of the best performances of his collegiate career vs. VMI (Sept. 14), rushing for a pair of 1-yard scores in the first half, then completing 3-of-5 passes for 58 yards and a touchdown in the second half.

• Pyron's two rushing touchdowns against VMI were a career high. He had previously scored one touchdown on the ground in three different games (last: vs. Florida State – Aug. 24).

• Pyron scored Georgia Tech's first touchdown of the season on a 1-yard quarterback draw in the first quarter vs. Florida State.

• Pyron's touchdown against Florida State was his first since a 9-yard touchdown run in his first-career start at Virginia Tech on Nov. 5, 2022.

• Pyron's 24-yard touchdown pass against VMI was his first since Nov. 12, 2022 vs. Miami (Fla.).

• Pyron amassed an impressive 692 yards of total offense (565 passing, 127 rushing) and five touchdowns (three passing, two rushing) in just three games (two starts) as a true freshman in 2022.

• True Fr. **Aaron Philo** had a coming out party with 265 passing yards, 57 rushing yards and 322 yards of total offense in Georgia Tech's 30-29 win over NC State (Nov. 21).

• Despite splitting time with starting QB **Haynes King**, Philo's 265 passing yards against NC State were the thirdmost by a Georgia Tech true freshman since 2000.

MOST SINGLE-GAME PASSING YARDS BY A TRUE FRESHMAN — GT SINCE 2000

Pass Yards	Player	Opponent	Date
283	Reggie Ball	NC State	10/4/03
277	Jeff Sims	Florida State	9/12/20
265	Aaron Philo	NC State	11/21/24
253	Zach Pyron	Virginia Tech	11/5/22
259	Jeff Sims	Louisville	10/9/20
248	Reggie Ball	Clemson	9/20/03
247	Reggie Ball	Duke	11/8/03
244	Jeff Sims	UCF	9/19/20
238	Jeff Sims	Pitt	12/10/20
230	Jaybo Shaw	Duke	10/4/08

• Philo's 322 yards of total offense against NC State were also the third-most by a Georgia Tech true freshman since 2000.

GAME 12 AT NO. 6 GEORGIA • FRIDAY, NOV. 29

OFFENSE

MOST SINGLE-GAME YARDS OF TOTAL OFFENSE BY A TRUE FRESHMAN — GT SINCE 2000

Total Yards	Player	Opponent	Date		
341	Jeff Sims	Florida State	9/12/20		
326	Jeff Sims	UCF	9/19/20		
322	Aaron Philo	NC State	11/21/24		
319	Zach Pyron	Virginia Tech	11/5/22		
313	Jeff Sims	Louisville	10/9/20		
276	Reggie Ball	NC State	10/4/03		
273	Reggie Ball	Duke	11/8/03		
254	Jeff Sims	Duke	11/28/20		
254	Reggie Ball	Clemson	9/20/03		
252	Jeff Sims	Pitt	12/10/20		

• Philo's 19 completions against NC State are tied for the fourth-most by a Georgia Tech true freshman since 2000.

MOST SINGLE-GAME COMPLETIONS BY A TRUE FRESHMAN — GT SINCE 2000

Comp.	Player	Opponent	Date
27	Reggie Ball	Duke	11/8/03
24	Reggie Ball	NC State	10/4/03
23	Jeff Sims	Florida State	9/12/20
19	Aaron Philo	NC State	11/21/24
19	Zach Pyron	Virginia Tech	11/5/22
19	Reggie Ball	Clemson	9/20/03
18	Zach Pyron	Florida State	10/29/22
18	Jeff Sims	UCF	9/19/20
17	Jeff Sims	Pitt	12/10/20
16	Reggie Ball	Virginia	11/22/03

• Philo's performance against NC State included him leading the Yellow Jackets on a seven-play, 75-yard drive that spanned 1:08, capped by a 18-yard touchdown run with 22 seconds remaining that lifted Tech to a 30-29 come-frombehind victory over the Wolfpack.

• Philo was responsible for all 75 yards on the gamewinning drive, completing 4-of-4 passes for 33 yards and running three times for 42 yards and the go-ahead score.

• Philo was the nation's highest-graded quarterback of the week by *Pro Football Focus* (93.7 grade) following his performance versus NC State.

• Philo saw the first extensive action of his career at Virginia Tech (Oct. 26), then also played extensively against No. 4 Miami (Nov. 9), sharing snaps with King.

• Philo threw for 184 yards after coming into the game in relief of Pyron late in the third quarter at VT.

• Philo earned a grade of 78.3 from *Pro Football Focus* for his performance at VT, which was the fourth-highest PFF grade for a Power Four conference true freshman in Week 9 of the season.

• Philo completed 5-of-10 passes for 67 yards and his first-career touchdown pass — a 15-yarder to WR **Chase Lane** that gave Georgia Tech a 21-10 lead in the third quarter — in the Yellow Jackets' 28-23 win over Miami.

• Philo made his collegiate debut on Sept. 14 against VMI, completing 3-of-5 passes for 49 yards in the fourth quarter of the Yellow Jackets' 59-7 victory.

RUNNING BACKS

 Georgia Tech r-Jr. Jamal Haynes, one of the nation's top running backs, has rushed for 717 yards and nine touchdowns in 11 games this season.

JAMAL HAYNES STATISTICAL RANKINGS - 2024

Category	No.	National	ACC
Rushing Touchdowns	9	50th	6th
Total Touchdowns	10	54th	7th
Rush Yards/Carry	5.20	78th	8th
Rushing Yards	717	76th	11th

 In the first two games of last month, Haynes rushed for a whopping 298 yards on just 38 carries (7.8 avg.) over two games — 128 vs. Duke (Oct. 5) and a career-high 170 at North Carolina (Oct. 12).

• Haynes' career-best 170 rushing yards against UNC came on just 19 carries (8.9 avg.).

• Haynes capped the 170-yard performance at UNC with one of the Yellow Jackets' signature plays of the season to date, a 68-yard touchdown run with 16 seconds remaining that broke a 34-34 tie and lifted Tech to a 41-34 victory.

• The week before his career-best performance against UNC, Haynes had matched his previous career high with 128 rushing yards against Duke (Oct. 5).

• Haynes totaled 140 yards from scrimmage against Duke with his 128 rushing yards and 12 yards on three receptions.

 Haynes also scored the winning points for Georgia Tech against Duke, as his 3-yard touchdown reception — his first receiving TD of the season and second of his career — gave the Yellow Jackets' a 17-14 lead with 10:40 to go in the game and proved to be the winning points in the Jackets' 24-14 victory.

• With his back-to-back 100-yard rushing games against Duke and UNC, Haynes has gone over the century mark on the ground twice this season and six times in his career.

• Haynes is just two 100-yard rushing games shy of cracking into Georgia Tech's all-time top 10 for 100-yard rushing games in a career.

• Haynes was well on his way to a third 100-yard game against No. 4 Miami (Nov. 9), rushing for 83 yards on just three carries, including a 65-yard gain and a 16-yard touchdown on the opening drive of the game. However, he was forced to leave the game due to injury after the first play of the Yellow Jackets' second possession.

• Haynes has averaged more than 6.5 yards per rush four times this season — 27.7 vs. Miami, 8.9 at UNC, 6.8 vs. Florida State (Aug. 24) and 6.7 vs. Duke.

 In the season opener against No. 10 Florida State (Aug. 24), Haynes ran for 75 yards and two touchdowns on just 11 carries, while also catching two passes for 16 yards.

• Haynes had 84 yards and a touchdown on 17 carries (4.9 avg.) against Georgia State (Aug. 31).

• Haynes has scored at least one touchdown in 8-of-10 games this season and 15-of-23 games since the beginning of last season.

JAMAL HAYNES — GAME-BY-GAME

								All-
2023	Rush	Yds.	TD	YPC	Rec.	Yds.	TD	Purp.
Louisville	11	51	0	4.6	4	56	0	107
S.C. State	9	113	1	12.5	2	2	0	146
Ole Miss	19	72	0	3.8	3	28	0	116
Wake Forest	18	95	1	5.3	2	13	0	108
Bowling Green	8	45	0	5.6	1	13	0	58
Miami (Fla.)	7	33	1	4.7	0	0	0	33
Boston College	9 12	56	1	4.7	1	10	0	66
North Carolina	14	80	1	5.7	1	3	0	83
Virginia	17	119	1	7.0	3	7	0	126
Clemson	15	104	0	6.9	0	0	0	104
Syracuse	11	82	1	7.5	2	17	1	99
Georgia	11	81	0	5.4	1	2	0	83
UCF	18	128	0	7.1	0	0	0	128
2023 Total	174	1,059	7	6.09	20	151	1	1,257
								All-
2024	Rush	Yds.	TD	YPC	Rec.	Yds.	TD	Purp.
Florida St.	11	75	2	6.8	2	16	0	91
Georgia St.	17	84	1	4.9	2	6	0	90
Syracuse	11	35	1	3.2	5	26	0	61
VMI	7	19	0	2.7	1	5	0	24
Louisville	12	25	1	2.1	1	11	0	36
Duke	19	128	0	6.7	3	12	1	140
North Carolina	19	170	2	8.9	1	9	0	179
Notre Dame	8	15	1	1.9	2	12	0	27
Virginia Tech	18	47	0	2.6	0	0	0	47
Miami (Fla.)	3	83	1	27.7	0	0	0	83

• Haynes' 1,776 career rushing yards rank 22nd in Georgia Tech history.

5.2 21 131

5.7 41 282

34

70

1 848

2 2,035

0

36 0 2.8

138 717 9

312 1,776 16

13

NC State

Career

2024 Total

• Haynes, who made the switch to running back from wide receiver during the 2023 offseason, ran for 1,059 yards in his first season at the position in '23. He became Georgia Tech's first 1,000-yard rusher since QB TaQuon Marshall (1,146 yds.) and RB KirVonte Benson (1,053 yds.) both reached the 1,000-yard plateau in 2017.

• Haynes' 1,059 rushing yards last season were the 15thmost in Georgia Tech single-season history.

• Haynes' four 100-yard rushing games last were the most by a Yellow Jacket in a single season since QB Tobias Oliver had four 100-yard rushing games in 2018 and the most by a Tech RB since KirVonte Benson had five 100-yard games in 2017.

• A quartet of running backs — So. **Chad Alexander**, true Fr. **Anthony Carrie** and **Trelain Maddox** and Sr. **Trey Cooley** — have shown the depth of Tech's running backs room behind Haynes.

GEORGIA TECH RUNNING BACKS — 2024

								All-
Player	Rush	Yds.	TD	YPC	Rec.	Yds.	TD	Purp.
r-Jr. Jamal Haynes	138	717	9	5.2	21	131	1	848
So. Chad Alexander	47	248	1	5.3	4	22	0	270
Fr. Anthony Carrie	25	120	1	4.8	3	4	0	124
Fr. Trelain Maddox	17	67	1	3.9	1	9	0	76
Sr. Trey Cooley	6	26	0	4.3	1	4	0	32
TOTAL	233	1,178	12	5.1	30	170	1	1,350

• Alexander, a walk-on who played in nine games on special teams as a true freshman last season, did not have a carry in 2023.

• In eight games this season, Alexander has averaged 5.3 yards per carry (248 yards on 47 attempts).

• Alexander rushed for 120 yards over the first two games of last month — 59 vs. Duke (Oct. 5) and 61 at North Carolina (Oct. 12).

• Alexander's 61 rushing yards at UNC included his firstcareer touchdown on a 2-yard run.

• Making Alexander's career-high 61 rushing yards and first-career TD at UNC even more special was the fact that it came just four days after the former walk-on was put on scholarship on Tuesday, Oct. 8.

• Alexander opened the season by rushing for 41 yards on seven carries (5.9 avg.) against Florida State (Aug. 24).

• Carrie has rushed for 120 yards on just 25 carries (4.8 avg.) and a touchdown over six games as a true freshman.

• In the most extensive action of his young career, Carrie ran for 33 yards on a season-high eight carries at Virginia Tech (Oct. 26).

• Carrie's career-high 41 rushing yards came on just four attempts in his collegiate debut vs. Georgia State (Aug. 31).

• Carrie has averaged at least 9 yards per rush twice in five games this season — 10.3 vs. Georgia State and 9.3 vs. VMI (37 yards on four carries — Sept. 14).

• The depth of Georgia Tech's running backs room became even more apparent when Maddox made his collegiate debut vs. VMI (Sept. 14). Just a year removed from a serious knee injury sustained as a senior at nearby Parkview H.S., Maddox ran nine times for a game-high 53 yards and his first collegiate TD (3 yards) vs. VMI.

• Maddox has run for 67 yards and a score in two games as a true freshman.

 Cooley, who was injured on the Yellow Jackets' first kickoff return of the season vs. Florida State (Aug. 24) and subsequently missed the next eight games, returned to action and provided Tech with six carries for 26 valuable yards (4.3 avg.) and caught a 4-yard pass against No. 4 Miami (Nov. 9).

WIDE RECEIVERS

• Georgia Tech has nine wide receivers on its roster that have combined for 5,307 receiving yards, 409 receptions and 228 games played at the collegiate level.

GEORGIA TECH WIDE RECEIVERS EXPERIENCE

	Career	Career	Career	Career
	Games	Starts	Rec.	Rec. Yds
r-Sr. Chase Lane^	44	23	71	908
r-Sr. Abdul Janneh@	42	14	60	854
r-Jr. Malik Rutherford	38	18	129	1,416
Sr. Avery Boyd	38	5	28	373
So. Eric Singleton, Jr.	23	21	96	1,382
r-Jr. Leo Blackburn	15	1	6	105
r-Fr. Bailey Stockton	13	_	15	193
Fr. Isiah Canion	8	_	3	33
r-Fr Chris Elko	7	_	1	41
TOTALS AT GT	162	60	320	4,019
CAREER TOTALS	228	78	409	5,307

^ includes 27 games, 48 catches and 617 yards at Texas A&M (2019-22) @ includes 20 games, 51 catches and 671 yards at Duquesne (2020-22)

• r-Jr. **Malik Rutherford** has led Georgia Tech in receptions in 8-of-11 games this season and in receiving yards in 5-of-11 contests.

MALIK RUTHERFORD	STATISTICA	L RANKING	GS - 2024
Category	No.	Nationa	ACC
Receptions/game	5.0	60th	8th
Receiving Yards/game	57.0	117th	14th

• Rutherford has caught at least one pass in 27-straight games, dating back to Nov. 12, 2022 vs. Miami (Fla.). His 27-consecutive games with a catch is tied for the sixth-longest streak in Georgia Tech history.

CONSECUTIVE	GAMES WITH	A RECEPTION —	GT HISTORY

	Games	Player	Years
1.	40	Harvey Middleton	1994-97
2.	32	Kelly Campbell	1999-01
3.	30	Calvin Johnson	2004-06
4.	29*	Demaryius Thomas	2008-09
	29	Kerry Watkins	2000-02
7.	27	Malik Rutherford	2022-pres.
	27	Robert Lavette	1981-83
8.	24	Dez White	1997-99
	24	Jerry Mays	1986-89
10.	20	Marlon Heggs	1979-80
	20	John Sias	1967-68

 Rutherford's 27-consecutive games with a reception is also tied for the 25th-longest active streak in the nation and the third-longest active streak in the ACC, behind only Duke's Jordan Moore (37) and Wake Forest's Taylor Morin (30).

MALIK RUTHERFORD — GAME-BY-GAME

2021	Rec.	Yds.	<u>с-вт-ц/</u> TD	AIVIE Avg.	Long
Kennesaw State					
Pitt	0	0 62	0	0.0	24
Duke	0	02	0	0.0	0
	-		-		
2021 Total	5	62	0	12.4	24
2022	Rec.	Yds.	TD	Avg.	Long
Clemson	1	10	0	10.0	10
Western Carolina	1	0	0	0.0	0
Ole Miss	4	52	0	13.0	38
UCF	2	31	0	15.5	29
Pitt	0	0	0	0.0	0
Duke	1	-1	0	-1.0	0
Virginia	2	4	0	2.0	6
Florida State	1	14	0	14.0	14
Virginia Tech	0	0	0	0.0	0
Miami (Fla.)	2	33	0	16.5	27
North Carolina	6	68	0	11.3	21
Georgia	3	14	0	4.7	13
2022 Total	23	225	0	9.8	38
2023	Rec.	Yds.	TD	Avg.	Long
Louisville	5	85	0	17.0	55
S.C. State	5	60	0	12.0	19
Ole Miss	4	34	0	8.5	17
Wake Forest	2	11	0	5.5	13
Bowling Green	6	67	1	11.2	20
Miami (Fla.)	3	33	0	11.0	30
Boston College	3	43	0	14.3	17
North Carolina	6	83	2	13.8	42
Virginia	3	16	0	5.3	11
Clemson	1	-4	0	-4.0	0
Syracuse	3	14	0	4.7	7
Georgia	3	20	0	6.7	12
UCF	2	40	1	20.0	41
2023 Total	46	502	4	10.9	55
2024	Rec.	Yds.	TD	Avg.	Long
Florida State	4	66	0	16.5	42
Georgia State	7	131	1	18.7	52
Syracuse	7	38	0	5.4	15
VMI	4	50	1	12.5	35
Louisville	7	113	0	16.1	45
Duke	8	76	0	9.5	24
North Carolina	3	35	0	11.7	18
Notre Dame	4	32	0	8.0	16
Virginia Tech	6	53	0	8.8	21
Miami (Fla.)	4	28	1	7.0	16
NC State	1	5	0	5.0	5
2024 Total	55	627	3	11.4	52
	129		7	11.4	<u> </u>
Career	129	1,416	1	11.0	20

• Rutherford ranks sixth in Georgia Tech history with 129 career receptions.

• Rutherford's 129 career receptions are the most by a Yellow Jacket since College and Pro Football Hall of Famer Calvin Johnson finished his Georgia Tech career with 178 receptions in 2006.

CAREER RECEPTIONS — GT HISTORY				
Receptions	Player	Years		
195	Kelly Campbell	1998-2001		
178	Calvin Johnson	2004-06		
174	Jonathan Smith	2000-03		
171	Kerry Watkins	1999-2002		
165	Harvey Middleton	1994-97		
128	Malik Rutherford	2021-pres.		
122	Will Glover	1999-2002		
115	Bobby Rodriguez	1989-92		
115	Jerry Mays	1985-89		
114	Robert Lavette	1981-84		
113*	Demaryius Thomas	2007-09		
110	John Sias	1966-68		
101	Jimmy Robinson	1972-74		
	Receptions 195 178 174 171 165 128 122 115 114 113* 110	Receptions Player 195 Kelly Campbell 178 Calvin Johnson 174 Jonathan Smith 171 Kerry Watkins 165 Harvey Middleton 128 Malik Rutherford 122 Will Glover 115 Bobby Rodriguez 115 Jerry Mays 114 Robert Lavette 113* Demarylus Thomas 110 John Sias		

• Rutherford ranks 15th in Georgia Tech history with 1,416 career receiving yards.

• Rutherford needs just 223 yards to crack into Tech's alltime top 10 for career receiving yards.

• From Aug. 31-Oct. 5, Rutherford was on a torrid stretch with at least seven receptions in 4-of-5 games (seven vs. Georgia State, Syracuse and Louisville, eight vs. Duke). He is the only Yellow Jacket to have seven or more receptions four times in a five-game stretch since at least 2000.

• After hauling in seven receptions three times in the previous four games, Rutherford set a new career high with eight catches vs. Duke (Oct. 5).

• Rutherford had 113 receiving yards at No. 19/20 Louisville (Sept. 21), good for the second 100-yard receiving game of his career and season. It was also the second-highest yard-age total of his career, behind only his 131 yards vs. Georgia State (Aug. 31).

 Rutherford's 131 receiving yards against Georgia State (Aug. 31) are tied for the most by a Yellow Jacket since DeAndre Smelter — currently a graduate assistant coach at Tech — had 132 receiving yards against Wofford on Aug. 30, 2014. (Former Yellow Jacket Dominick Blaylock also had 131 receiving yards against Bowling Green on Sept. 30 of last season).

 Rutherford had 50 yards on four receptions, including a 35-yard touchdown, in just one half of action against VMI (Sept. 14). He did not play in the second half after helping stake the Yellow Jackets to a 38-0 halftime lead.

 Rutherford led all players with a game-high 66 receiving yards on a game-high-tying four receptions in Tech's season-opening win over No. 10 Florida State (Aug. 24).

• Two of Rutherford's receptions against FSU had a huge impact on the game. The first was a 42-yard gain on Tech's first possession of the game, which set up a 1-yard touch-down run by QB Zach Pyron three plays later. The second was a 15-yard catch over the middle on third-and-12 that kept the Yellow Jackets' final touchdown drive alive late in the third quarter.

• So. WR **Eric Singleton, Jr.** leads Georgia Tech with 668 receiving yards and ranks second on the team behind Rutherford with 48 receptions on the season.

• Singleton's two touchdown receptions are tied for third on the team.

• Georgia Tech also utilizes Singleton's blazing speed in the run game, as he ranks fifth on the team with 117 rushing yards on just 18 carries, good for a team-high 6.5-yard average (min. three carries).



• On Sept. 21 at Louisville, Singleton surpassed 1,000 career receiving yards in the second-fewest games in Georgia Tech history.

• Singleton reached the 1,000-yard plateau in his 17th game as a Yellow Jacket. Only College and Pro Football Hall of Famer Calvin Johnson eclipsed the 1,000-yard mark in fewer games as a Yellow Jacket.

FASTEST TO 1,000 CAREER RECEIVING YARDS — GT HISTORY

Player	Games to 1,000 Yards (Years)
Calvin Johnson	14 (2004-05)
Eric Singleton, Jr.	17 (2023-24)
Jimmy Robinson	18 (1972-73)
Kelly Campbell	20 (1998-99)

• Singleton has led Tech in receiving yards five times this season, including in three of the last four contests — 59 yds. vs. No. 12/11 Notre Dame (Oct. 19), 90 yds. at Virginia Tech (Oct. 26) and 106 yds. vs. NC State (Nov. 21).

• Despite being just 23 games into his collegiate career, Singleton already ranks 18th in Georgia Tech history with 1,276 career receiving yards.

ERIC SINGLETON, JR. — GAME-BY-GAME

2023	Rec.	Yds.	TD	Avg.	Long
Louisville	2	34	1	17.0	29
S.C. State	3	39	1	23.0	40
Ole Miss	5	97	1	19.4	51
Wake Forest	4	50	1	12.5	31
Bowling Green	4	85	1	21.3	53
Miami (Fla.)	2	20	0	10.0	14
Boston College			DNP		
North Carolina	8	117	0	14.6	43
Virginia	5	80	1	16.0	58
Clemson	5	28	0	5.6	11
Syracuse	5	30	0	6.0	14
Georgia	4	96	0	24.0	57
UCF	1	8	0	8.0	8
2023 Total	48	714	6	14.9	58
2024	Rec.	Yds.	TD	Avg.	Long
Florida State	2	19	0	9.5	12
Georgia State	4	43	0	10.8	12
Syracuse	5	86	0	17.2	45
VMI	5	102	1	20.4	50
Louisville	5	88	0	17.6	51
Duke	6	42	1	7.0	16
North Carolina	3	19	0	6.3	14
Notre Dame	6	59	0	9.8	17
Virginia Tech	5	90	0	18.0	57
Miami (Fla.)	2	14	0	7.0	11
NC State	5	106	0	21.2	49
2024 Total	48	668	2	13.9	57
Career	96	1,382	8	14.4	58

• Singleton posted his second 100-yard receiving game of the season and third of his career when he caught five passes for a season-best 106 yards in last Thursday's 30-29 win over NC State.

• Although he was limited to just two catches for 14 yards in Georgia Tech's win over No. 4 Miami (Nov. 9), Singleton made one of the Yellow Jackets' biggest plays of the season when he caught an 11-yard pass from QB **Haynes King** on third-and-8 with a minute-and-a-half to go in the game. Singleton's first down — and subsequent decision to fall to the ground at the 4-yard line rather than score — allowed the Jackets to kneel out the remaining time in their 28-23 win over the previously unbeaten Hurricanes.

• Singleton caught his second touchdown of the season vs. Duke (Oct. 5), a 9-yard reception midway through the fourth quarter that capped the scoring in the Yellow Jackets' 24-14 win.

• Singleton had five catches for 88 yards against No. 19/20 Louisville (Sept. 21).

• Against VMI (Sept. 14), Singleton caught five passes for 102 yards, including a 14-yard touchdown, in just one half of action. He did not play in the second half after helping stake the Yellow Jackets to a 38-0 halftime lead.

• Singleton's breakout performance this season came at Syracuse (Sept. 7), when he 86 yards on five receptions, nearly doubling his total receptions through the first two games of the season (6) and more than doubling his yardage output from the first two contests (62).

• Despite his relatively slow start to the season as a passcatcher, Singleton impacted each of the first two games as a ball-carrier, with a 10-yard run in the season-opener at Florida State (Aug. 24) and a 35-yard touchdown run against Georgia State (Aug. 31).

• The touchdown run against GSU was Singleton's first TD of the season and the first rushing score of his career.

 Singleton pulled off one of the biggest plays of the seasonopening win against Florida State when he had a 12-yard gain on a screen pass on the Yellow Jackets' final offensive play of the game. One play after Singleton Jr.'s 12-yard pickup, PK Aidan Birr made a 44-yard field goal as time expired to lift Tech to the 24-21 victory.

• Singleton led Georgia Tech with 48 receptions, 714 receiving yards and six touchdown catches as a true freshman last season.

• Singleton's 59.5 receiving yards per game and six touchdown receptions last season both ranked second among all true freshmen nationally.

RECEIVING YARDS PER GAME — FBS TRUE FRESHMEN, 2023

	Player	Team	Rec. Yds./Gm.
1)	Kevin Concepcion	NC State	64.5
2)	Eric Singleton, Jr.	Georgia Tech	59.5

TOUCHDOWN RECEPTIONS — FBS TRUE FRESHMEN, 2023

	Player	Team	Rec. TD
1)	Kevin Concepcion	NC State	10
2)	Eric Singleton, Jr.	Georgia Tech	6
	Eugene Wilson III	Florida	6
4)	London Humphreys	Vanderbilt	4
	Landon Sides	North Texas	4

• Singleton's six touchdown receptions last season were just one shy of the Georgia Tech freshman record.

TOUCHDOWN RECEPTIONS BY A FRESHMAN — GT HISTORY

	Player	Year	Rec. TD	
1)	Calvin Johnson	2004	7	
	Ahmarean Brown	2019	7	
3)	Eric Singleton, Jr.	2023	6	

With touchdown catches in each of Georgia Tech's first five games of last season — 5 yds. vs. Louisville (Sept. 1), 40 yds. vs. S.C. State (Sept. 9), 15 yds. at Ole Miss (Sept. 16), 31 yds. at Wake Forest (Sept. 23) and 53 yds. vs. Bowling Green (Sept. 30) — Singleton became the first Yellow Jacket ever with a touchdown reception in each of the first five games of his career.

• Singleton also became the first Yellow Jacket with a touchdown reception in five-consecutive games since Kelly Campbell caught touchdown passes in six-straight games in 2000 (Sept. 30 vs. North Carolina-Nov. 18 vs. Maryland).

• After an injury that caused him to miss six games and limited his effectiveness over the final five games following his return to action last season, r-Sr. **Chase Lane** picked up this season right where he left off at the beginning of 2023.

• Lane, who like QB **Haynes King**, transferred to Georgia Tech from Texas A&M prior to the 2023 season, has caught 16 passes for 186 yards and a team-high-tying three touchdown receptions through 11 games this season.

• Thirteen of Lane's 16 receptions and 159 of his 186 receiving yards came in the Yellow Jackets' first five games of the season.

• Lane has been held to three catches for 27 yards over the last six games, but two of the three catches have been touchdowns — a 6-yarder vs. No. 12/11 Notre Dame on Oct. 19 and a 15-yarder vs. No. 4 Miami on Nov. 9).

• Despite the relatively slow last six games, Lane's 186 receiving yards and 15 receptions both still rank fifth on the team this season (third among wideouts).

• Against VMI (Sept. 14), Lane had a season-high 54 receiving yards in just one half of action. He did not play in the second half after helping stake the Yellow Jackets to a 38-0 halftime lead.

• On Sept. 7 at Syracuse, Lane caught a 4-yard touchdown pass, which was his first touchdown since a 48-yard TD catch in last season's opener versus Louisville (Sept. 1, 2023).

• Last season, Lane caught six passes for 105 yards and a touchdown over the first two games of the campaign, but was injured in the second game of the year versus South Carolina State. He would go on to miss the next six games, then had just one catch for 0 yards over the final five games of the season.

* - Per NCAA sanctions, Demarylus Thomas' statistics from the final three games of the 2009 season are not included in official records (seven receptions, 204 yards, two touchdowns)

TIGHT ENDS

• Five Georgia Tech tight ends have combined for 43 catches for 549 yards and two touchdowns this season.

• Leading the way is Sr. **Avery Boyd**, who has settled into the tight ends room after spending much of his first four seasons as a Yellow Jacket at wide receiver.

• Boyd leads Georgia Tech's tight ends with 292 receiving yards on 22 receptions (both good for third on the team) and two touchdowns (t-third).

 Prior to catching multiple passes in 6-of-11 games this season (four vs. Georgia State, four at Syracuse, two vs.
 VMI, two at North Carolina, three at Virginia Tech, four vs.
 NC State), Boyd had never had more than one reception in a game in his collegiate career.

• After not having a reception over the first 17 games of his career, Boyd has at least one catch in 15 of the last 22 contests.

• The 6-foot-3, 240-pound Boyd got the start at tight end in the season opener against No. 10 Florida State (Aug. 24) and made a 14-yard reception deep in Georgia Tech territory to kickstart an 89-yard touchdown drive that gave the Yellow Jackets a 21-14 lead early in the fourth quarter.

• Boyd scored his first touchdown of the season on a 22yard reception vs. Georgia State (Aug. 31).

• Boyd's second TD of the season and fourth of his career came on a 33-yard catch against VMI.

• Boyd hauled in his third-, fourth- and fifth-longest receptions of the season over the last four games — a 25-yarder vs. No. 12/11 Notre Dame (Oct. 19), a 24-yarder at Virginia Tech (Oct. 26) and a 23-yarder vs. NC State (Nov. 21). Only his 33-yard TD vs. VMI and a 28-yard catch at Louisville (Sept. 21) have been longer.

• A trio of tight ends that transferred to Georgia Tech in the offseason — r-Sr. **Jackson Hawes** (Yale), r-Sr. **Ryland Goede** (Mississippi State) and r-Jr. **Josh Beetham** (Michigan) — have combined for 18 catches for 214 yards this season, led by Hawes' 11 catches for 142 yards.

 In addition to becoming a part of the passing game, Hawes, Beetham and Goede have all played a critical role in the run game through their blocking at the point of attack.

• Hawes has accepted an invitation to play in the 2025 Senior Bowl. He is the first Yellow Jacket to receive a Senior Bowl invite since Billy Martin in 1964.

• With Hawes, Goede and Beetham all out due to injuries at North Carolina (Oct. 12), true Fr. **Luke Harpring** saw the first significant action of his career and responded with two receptions for a team-high 36 yards.

• Harpring has caught three passes for 43 yards on the season.

OFFENSIVE LINE

• One of Georgia Tech's most experienced overall positions, the offensive linemen on the Yellow Jackets' 2024 roster have combined for 278 collegiate games played and 180 career starts.

GEORGIA TECH OFFENSIVE LINE START CHART

	Games	Career Starts	2024 Starts	Starts
RT/RG Jordan Williams	54	51	11	17
C Weston Franklin	41	36	11	35
LG Joe Fusile	34	32	11	24
LT Corey Robinson II	34	22	6	6
RG Keylan Rutledge^	33	29	11	20
RG Brandon Best	25	_	—	
LT Ethan Mackenny	13	9	_	_
LT Jordan Brown@	12	5	5	_
C Tana Alo-Tupuola	11	_	—	
LG/TE Harrison Moore	10	1	1	_
RT Ben Galloway	10	_	_	_
G Will Scissum	1	_	—	
TOTALS AT GT	249	157		
CAREER TOTALS	278	180		

^ includes 22 games and 17 starts at Middle Tennessee (2022-23) @ includes seven games at UNC Charlotte (2021-22)

• Most notably, Sr. **Jordan Williams** is the first five-year starter in Georgia Tech football history, as he has been in the Yellow Jackets' starting lineup since he arrived as a true freshman in 2020.

 On Oct. 26 at Virginia Tech, Williams made his 49th-career start, setting a new Georgia Tech record for most starts by an offensive lineman (breaking the previous record of 48, which was held by current Georgia Tech Sports Network radio analyst Andrew Gardner).

• On Nov. 9 vs. No. 4 Miami (Fla.), Williams became only the third player to ever make 50 starts at Georgia Tech.

• Assuming he makes the start on Friday at No. 6 Georgia, Williams will match Georgia Tech's all-time record with his 52nd-career start.

CAREER STARTS — GT HISTORY

Unit				
	Starts	Player	Pos.	Years
1.	52	Roddy Jones	RB	2008-11
2.	51	Jordan Williams	OL	2020-pres.
3.	50	Recardo Winbush	LB	1999-2002
4.	49	Reggie Ball	QB	2003-06
5.	48	Andrew Gardner	0L	2005-08

• Tech's offensive line has lived up to its billing as one of the nation's best through 11 games this season.

• Most notably, Georgia Tech has allowed five sacks this season and is tied for second nationally with 0.45 sacks allowed per game.

• Tech is one of only two NCAA Division I FBS teams that has surrendered as few as four sacks this season.

FEWEST SACKS ALLOWED — FBS, 2024

Games	Sacks	Sacks/Gm	Pass Att.
10	4	0.40	78
11	5	0.45	342
11	5	0.45	359
	10	10 4	10 4 0.40 11 5 0.45

• Prior to allowing its first sack of the season on Oct. 5 versus Duke, the Yellow Jackets had gone six-consecutive games overall without surrendering a sack, dating back to last year's season-ending win over UCF in the Union Home Mortgage Gasparilla Bowl.

• The string of six-straight games without a sack allowed, doubled Georgia Tech's previous record for consecutive games with no sacks allowed since sacks became an official NCAA statistic in 2000.

MOST CONSECUTIVE GAMES WITH 0 SACKS ALLOWED — Georgia tech history*

Games	Dates	Opponents
6	Dec. 22, 2022-Sept 21, 2024	UCF, FSU, GSU, SYR, VMI, LOU
3	Oct. 25-Nov. 8, 2014	PITT, UVA, NCSU
3	Sept. 29-Oct. 13, 2007	CLEM, MD, MIA
3	Oct. 6-29, 2005	NCSU, DUKE, CLEM
3	Nov. 9-25, 2000	UVA, MD, UGA
* 0/000 0	acka bacama an official NCAA	atatiatia in 2000

since sacks became an official NCAA statistic in 2000

 Dating back to the final two games of the 2022 season, Georgia Tech has not surrendered a sack in 13 of its last 26 games.

• Prior to allowing not allowing a sack in 13 of their last 26 games, the Yellow Jackets had surrendered a sack in 27-of-28 games.

• Tech's pass blocking was especially impressive in its win over Georgia State (Aug. 31), as all five starters (RG **Keylan Rutledge** - 84.2, LG **Joe Fusile** - 83.9, RT **Jordan Williams** - 82.8, LT **Jordan Brown** - 82.7 and C **Weston Franklin** - 81.3), as well as reserve LT **Corey Robinson II** (81.2), received pass-blocking grades of 80 or higher from *Pro Football Focus.*

• On Sept. 7 at Syracuse, Rutledge (86.6) and Robinson (85.2) once again received pass-blocking grades of 80 or higher from PFF.

• Against VMI (Sept. 14), Robinson (84.9) and Rutledge (84.0) once again led the Yellow Jackets in pass-blocking grades from PFF. They were among five Jackets that had pass-blocking grades of 80 or higher in the romp over VMI, joining Franklin (81.5), Williams (81.5) and reserve RG **Brandon Best** (80.3).

• Against Duke (Oct. 5), four of the Yellow Jackets' five starters had pass-blocking grades of 80 or higher — Robinson (87.5), Rutledge (86.1), Fusile (86.1), Williams (81.3). Franklin just missed the 80 threshold with a grade of 79.0.

• Against North Carolina (Oct. 12), three of the Yellow Jackets' five starters had pass-blocking grades of 80 or higher — Fusile (83.6), Williams (82.2) and Franklin (81.5). Robinson just missed the 80 threshold with a grade of 79.3.

• The Yellow Jackets once again had 3-of-5 starting linemen earn pass-blocking grades of 80 or better against No. 12/11 Notre Dame (Oct. 19) — Rutledge (86.6), Robinson (81.6) and Williams (81.1).

• Franklin (82.1) was the only starter with a pass-blocking grade of 80 or higher at Virginia Tech (Oct. 26), but Robinson was right on the cusp with a 79.3.

 Rutledge (87.5) and Robinson (83.5) both had pass-blocking grades of 80 or higher in the Yellow Jackets' 28-23 win over previously unbeaten and No. 4-ranked Miami (Nov. 9).

• Three Tech starters had pass-blocking grades of 80 or higher in last Thursday's 30-29 win over NC State — Robinson (85.9), Fusile (84.5) and Franklin (80.7).

• Robinson has earned a pass-blocking grade of 80 or better in 8-of-11 games this season, as he was the only Yellow Jacket with a pass-blocking grade of 80-plus in the season opener against Florida State (81.9).

• For the season, Robinson has PFF's second-highest passblocking grade among all offensive lineman nationally (92.0), and the highest among Power Four conference players (min. 50% of pass-block snaps).

 Robinson is one of only two Power 4 tackles with a pass-blocking grade of 90 or higher (Texas' Kelvin Banks Jr. - 90.5).

• Georgia Tech has rushed for at least 245 yards in a game three times this season — 245 vs. Duke (Oct. 5), 371 at North Carolina (Oct. 12) and 271 vs. No. 4 Miami (Nov. 9).

• Tech's three games with at least 245 rushing yards are tied for the second-most in the ACC and 20th nationally this season.

• Tech's 371 rushing yards against North Carolina were its most in a game since it ran for 377 yards against Duke on Nov. 28, 2020.

• The Yellow Jackets' 271 rushing yards against Miami are the most that the Hurricanes — which came into the game allowing just 95.2 yards per game on the ground, good for eighth nationally — have allowed this season (prev.: 206 vs. Virginia Tech - Sept. 27).

• With four 200-yard rushing games this season (225 vs. Georgia State on Aug. 31 245 vs. Duke, 371 vs. UNC and 271 vs. Miami), Georgia Tech has rushed for at least 200 yards in 10 of its last 18 games (dating back to Oct. 21, 2023 vs. Boston College).

• Williams was named ACC Offensive Lineman of the Week after helping Tech rush for 271 yards (including providing key blocks on both of the Jackets' touchdown runs) and not allowing a sack in the 28-23 win over Miami (Nov. 9).

• Rutledge was named ACC Offensive Lineman of the Week after helping pave the way for Tech to rush for 371 yards and not allow a sack in the Jackets' win over UNC (Oct. 12).

• Tech returned four starters and five significant contributors this season from an offensive line that paved the way for the Yellow Jackets to lead the ACC and rank among the top 15 nationally in rushing offense (203.8 ypg - 12th nationally) and fewest sacks allowed (1.15/gm - 15th) in 2023.

DEFENSE TEAM

• Through 11 games under the tutelage of first-year defensive coordinator Tyler Santucci, Georgia Tech's defense is allowing 22.5 points, 340.5 total yards and 121.3 rushing vards per game, all down significantly from the Yellow Jackets' averages a year ago, while the Jackets' 5.8 tackles for loss per game are more than one per game better than they averaged 2023.

GEORGIA TECH DEFENSIVE COMPARISON -2024 vs. 2023

Category	2024	2023	Difference
Scoring Defense	22.5 ppg	29.5 ppg	-7.0
Total Defense	340.5 ypg	437.1 ypg	-96.6
Rushing Defense	121.3 ypg	221.3 ypg	-100
Tackles for Loss	5.8 pg	4.6 pg	+1.2

• Tech's defense is the fourth-most improved in the nation this season in terms of total yards allowed per game.

MOST IMPROVED DEFENSES — FBS

Теа	m	2024	2023	Difference
1.	Indiana	261	394.1	-133.1
2.	Louisiana Tech	316.1	418.2	-102.1
3.	Houston	321.9	423.9	-102
4.	Georgia Tech	340.5	437.1	-96.6
5.	Vanderbilt	360.2	454.9	-94.7
6.	BYU	323.1	417.7	-94.6
7.	Washington	312.7	406.7	-94
8.	South Carolina	303.6	395.7	-92.1
9.	Texas	247.5	336.7	-89.2
10.	Colorado	372.5	453.3	-80.8

• Georgia Tech's 7.0-point improvement in scoring defense ranks 19th nationally and is tied for second in the ACC, behind only Cal (-12.1 ppg).

• Most impressively, the Yellow Jackets have the secondmost improved rushing defense in the nation this season (and the most improved among Power Four conference teams).

MOST IMPROVED RUSHING DEFENSES - FBS

Теа	m	2024	2023	Difference
1.	Louisiana Tech	125.7	232.8	-107.1
2.	Georgia Tech	121.3	221.3	-100
3.	Indiana	76.1	156.3	-80.2
4.	Army West Point	101.6	176.3	-74.7
5.	UCF	123.5	194.3	-70.8
6.	Boston College	121.8	187.9	-66.1
7.	Ole Miss	87.5	152.8	-65.3
8.	UNLV	104.2	161.8	-57.6
9.	Southern California	130.1	186.5	-56.4
10.	Vanderbilt	123.5	175.3	-51.8

• Tech's rushing defense ranks fifth in the ACC and 32nd nationally, just one year removed from finishing last in the ACC and 128th out of 130 NCAA Division I FBS teams.

• The Yellow Jackets have surrendered less than 100 yards on the ground in 6-of-11 games this season. The six games allowing less than 100 rushing yards are the most for Georgia Tech in any season since it held 6-of-14 opponents to less than 100 yards on the ground in 2013.

GAME-BY-GAME RUSHING DEFENSE - 2024

Date	Opponent	Rushing Yards Allowed
Aug. 24	vs. Florida State	98
Aug. 31	Georgia State	150
Sept. 7	at Syracuse	134
Sept. 14	VMI	12
Sept. 21	at Louisville	57
Oct. 5	Duke	74
Oct. 12	at North Carolina	201
Oct. 19	Notre Dame	168
Oct. 26	at Virginia Tech	99
Nov. 9	Miami (Fla.)	88
Nov. 21	NC State	253

• When Georgia Tech held three-straight opponents to less than 100 rushing yards - Sept. 14 vs. VMI (12), Sept. 21 at Louisville (57) and Oct. 5 vs. Duke (74) - it marked the first time that Tech allowed less than 100 rushing yards in threestraight games since Oct. 19-Nov. 2, 2013 (Svracuse - 75 yds., at Virginia - 68, Pitt - minus-5).

• Prior to this season, Tech had surrendered at least 100 rushing yards in 33-consecutive games, dating back to allowing 68 yards on the ground in a 45-22 win over North Carolina on Sept. 25, 2021.

• On Nov. 9 vs. No. 4 Miami (Fla.), Georgia Tech held the Hurricanes' top-ranked offense to season lows for points (23), yards (436), rushing yards (88), third-down conversion percentage (.300) and time of possession (25:11).

GEORGIA TECH DEFENSE vs. MIAMI - Nov. 9

Category	Nov. 9*	Miami Avg. Going in
Points Allowed	23	47.4 ppg
Yards Allowed	436	556.9 ypg
Rushing Yards Allowed	88	186.4 ypg
3rd-Down Conversion Pct.	.300	.588
Time of Possession	25:11	34:02
* all season lows for Miami		

• In the Jackets' previous game at Virginia Tech (Oct. 26), Georgia Tech limited the Hokies to just 233 yards of offense, which was:

- 124 yards below VT's season average going into the game;
- the fewest that Georgia Tech has allowed to an NCAA Division I FBS opponent in a decade, dating back to holding Clemson to 190 yards in a 28-6 win on Nov. 15, 2014;
- the fewest that Georgia Tech has allowed away from home since it held USC to 205 in the 2012 Sun Bowl (a 21-7 GT win);
- the fewest that Georgia Tech has allowed in a true road game since they surrendered just 198 yards in a 34-9 win at Virginia on Oct. 24, 2009.

• The Yellow Jackets also held Virginia Tech - the ACC's top rushing team going in to the game at 209.3 yards per contest - to just 99 yards on the ground.

 Virginia Tech RB Bhavshul Tuten, who was the nation's leading rusher with 871 yards going into the game, managed just 79 yards against Georgia Tech.

· Georgia Tech not only limited Duke (Oct. 5) to just 74 yards on the ground (46.6 yards less than it was averaging coming in), but also held the Blue Devils to 279 total yards (88.2 yards less than their 367.2-yard average) and 14 points (14.8 points less than their 28.8-point average).

 Georgia Tech's defense was dominant across the board in the Yellow Jackets 59-7 win over VMI (Sept. 14), limiting the Keydets to 104 total yards (2.2 yards per play), including just 28 rushing yards (0.4 avg.) and five total first downs.

· VMI's five first downs were tied for the second-fewest that Georgia Tech has ever surrendered in a game and the fewest since Miami (Fla.) had five first downs against the Yellow Jackets on Sept. 26, 1964.

• Four of VMI's five first downs came on their lone scoring drive of the game in the fourth guarter. The Keydets combined for just one first down on their other 12 possessions.

• VMI's seven points were the fewest allowed by Georgia Tech since a 41-0 win over Alcorn State in the 2018 season opener (Sept. 1, 2018).

· Georgia Tech's 12 tackles for loss against VMI were the most in a game for the Yellow Jackets since they had 12 in a 21-17 win over No. 13 North Carolina on Nov. 19, 2022.

• Tech has had six or more TFL in 5-of-10 games this season - 7 vs. Florida State (Aug. 24), 8 vs. Georgia State (Aug. 31), 12 vs. VMI (Sept 14), 6 vs. Notre Dame (Oct. 19) and 11 at Virginia Tech (Oct. 26).

. In his first game as Tech's defensive coordinator, Santucci's defense limited No. 10 Florida State, which averaged 401.6 yards of total offense per game in 2023, to just 291 yards in the Yellow Jackets' 24-21 win over the Seminoles (Aug. 24).

· Georgia Tech's rushing defense limited Florida State to just 98 rushing yards on 31 carries (3.2 avg.).

• Even more impressively, after FSU ran for 58 yards on five carries on its first possession of the game (11.6 avg.), Tech surrendered just 40 yards on 26 carries over the rest of the game (1.5 avg.).

• Perhaps the lone defensive area where Georgia Tech strives to return to its form from recent seasons is in turnover creation

• The Yellow Jackets uncharacteristically rank 117th out of 133 NCAA Division I FBS teams this season with just 10 takeaways through 11 games (five fumble recoveries and five interceptions).

• Last Thursday versus NC State, Georgia Tech season highs for takeaways (3) and interceptions (3).

• The Jackets' three interceptions against NC State surpassed their season total for INTs going into the game (2).

• Tech has only forced multiple turnovers one other time this season, when it recovered a pair of fumbles in a 41-34 win at North Carolina (Oct. 12).

• Tech has been one of the nation's leaders in takeaways for each of the last two seasons — tied for ninth nationally with 25 takeaways in 2023 and tied for seventh with 24 forced turnovers in 2022.

· Georgia Tech's 60 fumble recoveries since the beginning of the 2019 season are the second-most in the nation during that span.

MOST FUMBLE RECOVERIES SINCE 2019 (FBS)

1.	Notre Dame	62
2.	Georgia Tech	60
3.	Tulsa	55
4.	Penn State	54
5.	Illinois	53

• Since the beginning of the 2020 season. Georgia Tech has forced an average of 2.5 turnovers per game in wins but has averaged just 0.9 takeaways per game in losses.

GAME 12 AT NO. 6 GEORGIA • FRIDAY, NOV. 29

DEFENSE

• Despite missing two games due to injury (Oct. 19 vs. No. 12/11 Notre Dame and Oct. 26 at Virginia Tech), r-So. LB **Kyle Efford** remains the Yellow Jackets' leading tackler with 61 total tackles this season, six more than anyone else on the squad.

• Efford ranks among the top 20 in the ACC with 6.8 tackles per game.

• Efford was named ACC Linebacker of the Week for the second time in his career after tallying 10 tackles in this season's opener vs. Florida State (Aug. 24).

• Efford's 13 tackles against Georgia State (Aug. 31) surpassed his previous career high of 11, set in last season's win over Syracuse (Nov. 18), when Efford was named the ACC Linebacker of the Week for the first time in his career.

• In all, Efford has recorded double-digit tackles five times in 16 games he's played since moving into the starting lineup midway through last season.

KYLE EFFORD — GAME-BY-GAME

2022	TT-S-A	TFL	Sacks	FF	FR	INT
Ole Miss	0-0-0	0	0	0	0	0
UCF	0-0-0	0	0	0	0	0
Duke	0-0-0	0	0	0	0	0
Georgia	1-0-1	0	0	0	0	0
2022 Total	1-0-1	0	0	0	0	0
2023	TT-S-A	TFL	Sacks	FF	FR	INT
Louisville	1-1-0	0	0	0	0	0
S.C. State	7-3-4	0	0	0	0	0
Ole Miss	5-2-3	0	0	0	0	0
Wake Forest	1-0-1	0	0	0	0	0
Bowling Green	5-1-4	0	0	0	0	0
Miami (Fla.)	5-3-2	0	0	0	0	0
Boston College		0	0	0	0	0
North Carolina	6-3-3	0	0	0	0	0
Virginia	10-3-7	0	0	0	0	0
Clemson	7-3-4	1.0	1.0	0	0	0
Syracuse	11-5-6	0	0	0	0	1
Georgia	8-5-3	0	0	0	0	0
UCF	9-6-3	0	0	0	0	0
2023 Total	81-37-44	1.0	1.0	0	0	1
2024	TT-S-A	TFL	Sacks	FF	FR	INT
Florida State	10-1-9	0.5	0	0	0	0
Georgia State	13-5-8	1.0	0	0	0	0
Syracuse	6-5-1	1.0	1.0	0	0	0
VMI	3-1-2	1.0	0	0	0	0
Louisville	7-6-1	0	0	0	0	0
Duke	3-1-2	0	0	0	0	0
North Carolina	10-6-4	0	0	0	0	0
Notre Dame						
Virginia Tech		_	DID NOT P	'LAY —		
Miami (Fla.)	6-2-4	1.0	1.0	0	0	0
NC State	3-3-0	1.0	1.0	0	0	0
2024 Total	61-30-31	5.5	3.0	0	0	0
Career	143-67-76	6.5	4.0	0	0	1

• Despite not moving into the starting lineup until midway through last season, Efford led Georgia Tech with 81 tackles in 2023, 12 more than any other player on the squad.

• Efford became the first freshman to lead Georgia Tech in tackles since Darryl Smith tied for the team lead as a freshman in 1999 before going on to a 12-year NFL career with the Jacksonville Jaguars and Baltimore Ravens.

• Efford was the first Tech freshman to lead the team in tackles outright since Richardo Wimbush (91) in 1999.

• Leading the way for Georgia Tech's much improved defensive front, which is averaging 1.2 tackles per loss more in 2024 (5.8) than it did in 2023 (4.6), is a corps of defensive linemen that have combined for 24 TFL.

DEFENSIVE LINEMEN	TACKLES	FOR LOSS	— GT (2024)

Player	Yr.	Pos.	TFL	
Romello Height	r-Jr.	DE	6.5	
Sylvain Yondjouen	r-Sr.	DE	6.0	
Thomas Gore	r-Sr.	DT	4.0	
Jordan van den Berg	r-Jr.	DT	4.0	
Zeek Biggers	Sr.	DT	2.5	
Joshua Robinson	Sr.	DE	2.0	
Kevin Harris	Sr.	DE	1.5	
Jason Moore	r-Sr.	DT	1.0	
Makius Scott	Sr.	DT	0.5	
Total			28.0	

 In his first season with the Yellow Jackets after transferring to Tech from USC, DE **Romello Height** leads the team with 6.5 tackles for loss and is tied for the team lead with 2.5 sacks.

• Height made perhaps the biggest defensive play of the season for the Yellow Jackets against No. 4 Miami (Nov. 9), when he forced a fumble on his sack of QB Cam Ward with less than two minutes to go. The loose ball was recovered by DT **Jordan van den Berg** to all but seal the Jackets' 28-23 victory over the previously unbeaten Hurricanes.

• Height had his first collegiate interception against NC State (Nov. 21), which he returned 16 yards to the 3, setting up a 3-yard touchdown run on the very next play by QB **Haynes King**.

• van den Berg has perhaps flown under the radar this season in terms of stats (16 tackles, 4.0 TFL in 11 games) but he caught the attention *Pro Football Focus*.

• PFF ranks van den Berg as the No. 1 interior defensive lineman in the ACC and No. 8 overall interior DL in the nation against the run (89.4 grade).

• PFF also tabs van den Berg as the No. 6 interior DL in the ACC and No. 30 at the position nationally in overall defensive grading (78.9).

• Perhaps another Tech DT who has flown under the radar stats-wise but rates with PFF is Sr. **Thomas Gore**. In his first season with the Yellow Jackets after transferring to Tech from Miami (Fla.), Gore is rated as the No. 11 interior DL in overall defensive grade (76.5) by PFF.

• Gore had a season-high 2.0 TFL last Thursday vs. NC State.

• A fifth-year senior from Ruisbroek, Belgium, **Sylvain Yondjoeun** entered this season as one of the oldest players in college football at 26 years of age.

• Born on June 21, 1998, Yondjouen is the second-oldest player in the ACC, the fourth-oldest defensive lineman in the nation and the 17th-oldest player in NCAA Division I FBS.

OLDEST STUDENT-ATHLETES, FBS (2024)

	Player (Pos.), School	Birthday	Age
1.	Luke Larsen (P), East Carolina	7/18/1992	32
2.	Jordan Noyes (K), Colorado State	8/3/1992	32
3.	Hugh Robertson (P), Illinois	1/16/1993	31
4.	Eric Goins (K), Notre Dame	12/25/1993	30
5.	Mark Crawford (P), Minnesota	12/28/1993	30
6.	Colby Brewer (EDGE), New Mexico	5/30/1995	29
7.	Monte Harrison (WR), Arkansas	8/10/1995	29
8.	Alex Raich (LB), Kansas	11/17/1996	28
9.	Mark Vassett (P), Colorado	12/4/1996	27
10.	Adam Jacklin (P), UTEP	8/2/1997	27
11.	David Marshall (DL), Baylor	11/11/1997	27
12.	Cam McCormack (TE), Miami (Fla.)	4/2/1998	26
13.	Johnny Mawa (OL), Utah	4/27/1998	26
14.	Keenan Pili (LB), Tennessee	5/29/1998	26
15.	Wilson Berry (P), Kentucky	6/18/1998	26
16.	James Hansen (DL), Texas Tech	6/16/1998	26
17.	Sylvain Yondjouen (DL), Georgia Tech	6/21/1998	26
18.	Aliki Vimahi (DT), Utah	8/3/1998	26

Research courtesy of the University New Mexico

• Yondjouen sustained a season-ending knee injury in last season's opener against Louisville (Sept. 1). He medically redshirted to return to Georgia Tech for a sixth season in 2024.

• Now over a year removed from the knee injury, Yondjouen is beginning to return to form with 2.5 sacks and 6.0 tackles for loss on the season, which includes 2.5 sacks and 5.5 TFL over the past eight games.

• Yondjouen is tied with Height for the team lead with 2.5 sacks, while his six TFL are good for second on the squad, 0.5 behind Height.

• Yondjouen also leads the team with seven QB hurries and is tied for the team lead with four pass breakups.

• Sr. DT **Zeek Biggers** has accepted an invitation to play in the 2025 East-West Shrine Bowl.

• Sr. LB **Trenilyas Tatum** has already set a career high for tackles for loss in a single season with 5.5 through 11 games this season (prev.: 4.0 in 2023).

• Jr. DBs **Clayton Powell-Lee** and **Rodney Shelley** rank No. 3 and No. 7 in the ACC and No. 8 and No. 31 nationally in slot pass coverage, allowing just one reception every 19.8 and 13.4 coverage snaps in the slot, respectively.

• Shelley ranks fourth on the team with 5.0 tackles for loss this season after not recording a TFL in his first two collegiate campaigns.

• Shelley's career-high 3.0 TFL at Virginia Tech (Oct. 26) are the most by Yellow Jacket in a game this season (prev.: 2.5 by Tatum vs. Georgia State - Aug. 31).

• Shelley is also tied for the team lead with four pass breakups.

 \bullet Another DB, r-So. Syeed Gibbs, is tied for fifth on the team with 4.0 TFL.

2024 GEORGIA TECH FOOTBALL GAME NOTES GAME 12 AT NO. 6 GEORGIA • FRIDAY, NOV. 29

DEFENSE

• r-Jr. DB **Omar Daniels** had perhaps the finest performance of his collegiate career against No. 4 Miami (Nov. 9), recording a career-high eight tackles (prev.: 5 at Syracuse – Sept. 7), including a tackle for loss. He also had a pass break-up in the Yellow Jackets' win over the previously unbeaten Hurricanes.

• r-Jr. DB **Ahmari Harvey** ranks second on the team with 55 tackles from his cornerback position.

• Harvey is the only Yellow Jacket with an interception, a fumble recovery and a forced fumble this season.

• Harvey recorded his first fumble recovery of the season and second of his career at North Carolina (Oct. 12).

• Harvey's interception vs. Duke (Oct. 5) not only sealed the Yellow Jackets' 24-14 win over the Blue Devils, but was also the Jackets' first INT of the season.

 Harvey's forced fumble vs. VMI was his first of the season and second of his career (his previous FF sealed Tech's 46-42 win over No. 17 North Carolina on Oct. 28 of last season).

 Harvey had a big day in Georgia Tech's season-opening win over Florida State (Aug. 24), finishing with a career-high eight tackles from his cornerback position.

• Two of Harvey's eight stops were among the most critical plays of the game. In the first quarter, his open-field tackle on fourth-and-4 forced a turnover on downs and squelched an FSU scoring threat with the Seminoles deep in GT territory. In the second quarter, he took down FSU QB D.J. Uiagalelei in the backfield on third-and-3 for his first-career tackle for loss, forcing the Seminoles to settle for a field goal.

 r-Sr. DB Warren Burrell, has relatively quiet numbers in nine games (24 tackles, one interception and a teamhigh-tying four pass breakups), but that is likely a result of opposing teams not challenging him.

• *Pro Football Focus* ranks Burrell as the No. 3 cornerback in the ACC and tied for the 26th-best CB in the nation this season with a 82.6 pass coverage grade.

• Burrell notched his first interception as a Yellow Jacket against No. 12/11 Notre Dame (Oct. 19), when he picked off a pass in the end zone and returned it 27 yards.

 Powell-Lee and Sr. DB LaMiles Brooks are among five Yellow Jackets in the last 32 games with an interception and a fumble recovery in the same game (Charlie Thomas – Oct. 1, 2022 vs. Pitt, Brooks – Oct. 20, 2022 vs. Virginia, Powell-Lee vs. Virginia Tech – Nov. 5, 2022, Kyle Kennard vs. South Carolina State - Sept. 9, 2023 and Jaylon King vs. Wake Forest - Sept. 23, 2023 and Virginia - Nov. 4, 2023).

 Prior to five Tech players recording an interception and a fumble recovery in the last 31 games, only two other Yellow Jackets had accomplished the feat since 2000 (Quayshawn Nealy – Oct. 19, 2013 vs. Syracuse and Nov. 8, 2014 vs. NC State and Jordan-Swilling – Nov. 4, 2017 vs. Virginia).

SPECIAL TEAMS

• As it has been since **Brent Key** took over as head coach in 2022, Georgia Tech is one of the nation's most prolific kick-blocking teams once again in 2024.

 Tech has blocked five kicks (four field goals and a punt) in 11 games this season, which is tied for third-most in the nation.

MOST BLOCKED KICKS - FBS, 2024

	Team	Blocked Kicks
1.	Louisville	6
	Notre Dame	5
3.	Georgia Tech	5
	Florida State	5
	UNLV	5
6.	Eastern Michigan	4
	TCU	4
	Utah	4

• 6-foot-6, 320-pound Sr. DL **Zeek Biggers** has recorded two of Georgia Tech's five blocked kicks this season, with blocked field goals at Syracuse (Sept. 7) and Virginia Tech (Oct. 26).

• Biggers two blocked kicks this season give him four for his career. He previously blocked field goals vs. Virginia (Oct. 20, 2022) and at Ole Miss (Sept. 16, 2023).

 Biggers field-goal block at VT was Georgia Tech's 12th blocked kick in 30 games since Oct. 1, 2022 (Key's first game as the Yellow Jackets' interim head coach). The Yellow Jackets' 12 blocks are the second-most in the nation during that span.

MOST BLOCKED KICKS SINCE OCT. 1, 2022 (BRENT KEY'S FIRST GAME AS GT'S HEAD COACH) — FBS

(bitent her of mor dame ao di o head oordin)	1 00
Notre Dame	14
Georgia Tech	12
Miami (Ohio)	9
Florida State	9
Indiana	8
Army West Point	8
Illinois	8
Nebraska	8
South Carolina	8
Eastern Michigan	7
Louisville	7
Tennessee	7

• On Sept. 7 at Syracuse, Georgia Tech matched a school record with two blocked kicks (a blocked field goal by Biggers in the first quarter and a blocked punt by Fr. DL **Amontrae Bradford** in the second quarter).

 It was the 11th time in program history that Georgia Tech blocked two kicks in a game and the second time in Key's first 24 games as the Yellow Jackets' head coach. The Jackets also blocked two kicks versus Virginia on Oct. 20, 2022.
 In that game, Tech also blocked a field goal and a punt, and the blocked field goal was by Biggers.

 In addition to Biggers' FG blocks vs. Syracuse and VT and Bradford's blocked punt at Syracuse, r-So. DB Syeed Glbbs (Sept. 21 at Louisville) and Jr. DB Rodney Shelley (Oct. 12 at North Carolina) have also blocked field goals for the Yellow Jackets this season.

• Tech has finished among the top 10 nationally in blocked kicks each of the last two seasons (t-10th in 2022 - four; t-third in 2023 - four).

• Since the beginning of the 2013 season, Georgia Tech has blocked 36 kicks, which are tied for the most by an NCAA Division I FBS team during that span.

MOST BLOCKED KICKS SINCE 2013 (FBS)

Georgia Tech	36
Army West Point	36
Oklahoma State	35
Notre Dame	34
Temple	34
Rutgers	33
Indiana	32
SMU	32
Texas A&M	32
Utah State	30
BYU	29
Middle Tennessee	29

• Despite having played in just 23 games as a Yellow Jacket, r-So. PK **Aidan Birr** is already tied for seventh in Georgia Tech history with 159 career points by kicking.

CAREER POINTS BY KICKING - GT HISTORY

	Pts.	Player	Years
1.	337	Harrison Butker	2013-16
2.	322	Luke Manget	1999-2002
3.	321	Travis Bell	2004-07
4.	299	Scott Sisson	1989-92
5.	239	Scott Blair	2007-10
6.	172	David Bell	1983-86
7.	159	Aidan Birr	2023-pres.
	159	Johnny Smith	1977-80
9.	158	Brad Chambers	1995-98
10.	150	Ron Rice	1980-83

• Birr's 28 career field goals are tied for eighth in Georgia Tech history.

CAREER FIELD GOALS — GT HISTORY

	Pts.	Player	Years
1.	61	Travis Bell	2004-07
2.	60	Scott Sisson	1989-92
3.	54	Luke Manget	1999-2002
4.	43	Harrison Butker	2013-16
4. 5.	41	Scott Blair	2007-10
6.	32	David Bell	1983-86
7.	29	Ron Rice	1980-83
8.	28	Aidan Birr	2023-pres.
	28	Johnny Smith	1977-80
	28	Thomas Palmer	1985-88

 Birr's .778 career field goal percentage (28-of-36) is tops in Georgia Tech history among kickers with at least 20 attempts.

	Pct. (FG-A)	Player	Years
1.	.778 (28-36)	Aidan Birr	2023-pres.
2.	.732 (41-56)	Travis Bell	2004-07
3.	.717 (43-60)	Harrison Butker	2013-16
4.	.701 (54-77)	Luke Manget	1999-2002
5.	.700 (14-20)	Gavin Stewart	2020-23

• In Georgia Tech's 30-29 win over NC State (Nov. 21), Birr made 44-, 41- and 45-yard field goals. His three FG were a season high and equaled a career high that he matched three times as a redshirt freshman in 2023.

• Birr's three 40-yard field goals against NC State were the most by a Yellow Jacket in a single game since Scott Blair made 41-, 43- and 44-yarders in a 30-20 win over Duke on Nov. 20, 2010.

• In this year's season opener against Florida State (Aug. 24), Birr made a 44-yard field goal as time expired to lift Georgia Tech to a 24-21 win over the 10th-ranked Seminoles.

• Birr's game-winning field goal was the first "walk-off" field goal by a Yellow Jacket since current Kansas City Chief and three-time Super Bowl champion Harrison Butker made a 24-yarder as time expired in the Yellow Jackets' 27-24 victory at Virginia Tech on Sept. 20, 2014.

SPECIAL TEAMS

• Birr's game winning field goal was only the fifth "walk-off" field goal in Georgia Tech history, and the longest.

"WALK-OFF" FIELD GOALS (SCORED WINNING POINTS ON FINAL PLAY OF GAME) — GT HISTORY

22	01.01	
55	24-21	9/19/91
29	16-13	10/3/92
38	51-48	11/27/99
24	27-24	9/20/14
t. 44	24-21	8/24/24
	29 38 24	38 51-48 24 27-24

• Birr — an honorable mention freshman all-America selection by *College Football News* — established himself as one of the nation's top place kickers as a redshirt freshman in 2023.

• After missing the entire 2022 campaign due to a knee injury sustained while still in high school in Kennedale, Texas (Kennedale H.S.), Birr made 17-of-19 field goals as a redshirt freshman in 2023, good for a .895 percentage

• Birr's .895 field-goal percentage last season was the second-highest in Georgia Tech single-season history (behind only former teammate Gavin Stewart's .923 in 2022), the highest by a freshman in Tech history, the ninth-best in the nation in 2023 and the third-best among freshmen nationally.

• Birr's 17 field goals made 88 total points last season were also the most ever by a Tech freshman.

• Seven of Birr's 17 field goals last season came from 40 yards or more, which were the most field goals of 40-plus yards by a Yellow Jacket since three-time Super Bowl champion Harrison Butker (Kansas City Chiefs) made eight field goals from 40 yards or more as a senior at Tech in 2016

• Sr. P **David Shanahan** is averaging 43.5 yards per punt this season, which ranks 32nd nationally.

• Thirteen of Shanahan's 45 punts (28.9%) this season have been downed inside the 20 and 8-of-45 (17.8%) have traveled 50 yards or more.

• Shanahan, who has been Georgia Tech's starting punter since his first game with the program in 2021, ranks second in Tech history in punts (224) and punting yards (9,588) and third in punting average (42.8).

CAREER PUNTS — GT HISTORY

Punts	Player	Years
252	Jeff Pierce	1978-81
224	David Shanahan	2021-pres.
210	Pressley Harvin III	2017-20
204	Jason Bender	1991-94
195	Tommy Chapman	1967-69
	252 224 210 204	252 Jeff Pierce 224 David Shanahan 210 Pressley Harvin III 204 Jason Bender

CAREER PUNTING YARDS — GT HISTORY

	Yards	Player	Years
1.	10,271	Jeff Pierce	1978-81
2.	9,588	David Shanahan	2021-pres.
3.	9,396	Pressley Harvin III	2017-20
4.	8,348	Jason Bender	1991-94
5.	7,516	Tommy Chapman	1967-69

CAREER PUNTING AVERAGE (MIN. 75 PUNTS) — GT HISTORY

	Yards	Player	Years
1.	45.31	Durant Brooks	2006-07
2.	44.74	Pressley Harvin III	2017-20
3.	42.80	David Shanahan	2021-pres.
4.	41.42	Rodney Williams	1995-98
5.	41.37	Dan Dyke	1999-2000

• Shanahan, who hails from Castleisland in County Kerry, about three hours southwest of Dublin, is believed to be the first Ireland native ever awarded a full scholarship to play American college football. • Playing in front of more than 100 family and friends in Tech's season opener versus No. 10 Florida State in Dublin, Ireland (Aug. 24), Shanahan averaged 46.5 yards over two punts and, perhaps more notably, was on the field for the game-winning field goal as Birr's holder.

• In addition to blocking a field goal, Shelley also contributes on special teams as the Yellow Jackets' primary punt returner. He ranks 38th nationally with a 6.7-yard punt return average.



• Georgia Tech is one of only four ACC teams that rank in the top 50 nationally in both total defense (41st - 340.5 ypg) and total offense (46th - 414.7 ypg), joining the top three teams in the conference standings — No. 8/7 Miami and No. 9 SMU and No. 12 Clemson.

• As is often the case, turnover margin has been a strong indicator of whether Georgia Tech wins or loses over the last four-plus seasons. In their 25 wins since the beginning of the 2020 campaign, the Yellow Jackets have won the turnover battle in 18-of-25 games and are plus-38 overall in turnover margin. On the flip side, Tech has lost the turnover battle in 21 of its 33 defeats since the beginning of 2020 and is minus-31 overall in turnover margin in those 33 losses.

• This season, Georgia Tech is plus-7 in turnover margin in its seven wins and minus-4 in its four defeats.

• Last season, the Yellow Jackets were plus-11 in turnover margin in their seven wins and minus-seven in their six defeats.

• While Georgia Tech has only forced 10 turnovers this season, it has made the most of those takeaways. The Yellow Jackets have scored following six of their 10 takeaways this season, good for a total of 38 points off turnovers (five touchdowns and one field goal).

• The half or game has ended on three of Georgia Tech's four remaining possesions following takeaways. The only time that Tech either didn't score or run out the half/game following a turnover is when it missed a field goal following a fumble recovery at North Carolina (Oct. 12).

 One of those times that the Yellow Jackets ended a half following a takeaway was after DL Romello Height's stripsack of Miami QB Cam Ward that was recovered by DL Jordan van den Berg with 1:36 remaining in Tech's 28-23 win over No. 4 Miami (Fla.) on Nov. 9. The Jackets passed up an opportunity to score following the biggest takeaway of the season in lieu of kneeling out the clock inside the Miami 10 to seal the victory.

• As has become commonplace at Georgia Tech, the Yellow Jackets are once again navigating one of the nation's toughest schedules in 2024.

• In particular, the Yellow Jackets' November schedule, which included Tech's third and fourth top-15 opponents of the season — No. 4 Miami (Nov. 9) and No. 6 Georgia (Nov. 29) — is the nation's hardest slate in the month of November.

Ν	OVEMBER'S TOUGHEST	SCHEDULES — 2024 (FBS)
	Team	Opp. Win% Heading Into Nov.
4	Oceannie Tech	000

1.	Georgia Tech	.808
2.	Mississippi State	.800
	Wyoming	.800
4.	Virginia	.794
	Purdue	.794

• All 11 of Georgia Tech's 2024 NCAA Division I opponents appeared in bowl games in 2023. The Yellow Jackets are the only team in the nation with that distinction.

 Tech's 2024 opponents had a combined record of 103-54 in 2023, which gave the Jackets the nation's fourthtoughest schedule in terms of opponents' 2023 winning percentage.

TOUGHEST SCHEDULES — 2024 (FBS)

	Team	2024 Opponents' 2023 Record (Pct.)
1.	Florida	106-50 (.679)
2.	USC	106-53 (.667)
3.	Northwestern	104-53 (.662)
4.	Georgia Tech	103-54 (.656)
5.	Oregon	101-57 (.639)

 Facing a daunting schedule is nothing new for Georgia Tech, as its 2021 schedule was the nation's toughest and its 2022 slate ranked sixth, based on opponents' final winning percentage.

• Georgia Tech is tied for 20th in NCAA Division I FBS history with 763 all-time victories.

ALL-TIME WINS — NCAA DIVISION I FBS

	Wins	Team
1.	1010	Michigan
2.	973	Alabama
	973	Ohio State
4.	957	Notre Dame
	957	Texas
6.	949	Oklahoma
7.	939	Penn State
8.	922	Nebraska
9.	889	Georgia
10.	880	USC
11.	873	Tennessee
12.	812	LSU
13.	806	Clemson
14.	803	Auburn
15.	786	West Virginia
	786	Texas A&M
17.	781	Washington
18.	777	Virginia Tech
19.	768	Pittsburgh
20.	763	Georgia Tech
	763	Florida
22.	750	Syracuse
23.	747	Wisconsin
24.	745	Arkansas
	745	Navy

• Georgia Tech has won 14 games since **Brent Key** was named the Yellow Jackets' permanent head coach prior to the 2023 season. Key's 14 wins in his first two full seasons as head coach are tied for the third-most by any Georgia Tech head coach in his first two full seasons at the helm of the Jackets. Of the four others that had at least 14 wins in their first two full seasons as Georgia Tech's head coach, three are in the College Football Hall of Fame.

MOST WINS IN FIRST TWO FULL SEASONS AS HEAD COACH — GT (ALL-TIME)

Wins	Coach	Years
19	Paul Johnson*	2008-09
16	William Alexander*	1920-21
14	Brent Key	2023-24
14	John Heisman*	1904-05
14 14	Chan Gailey	2002-03
13	Bobby Dodd*	1945-46
13	Pepper Rodgers	1974-75
* 0-11	Faathall Hall of Fama industry	

College Football Hall of Fame inductee

• Key is the fifth Georgia Tech alumnus to ever serve as the Yellow Jackets' football head coach, joining William Alexander (1920-44), Bill Fulcher (1972-73), Pepper Rodgers (1974-79) and Bill Curry (1980-86). Georgia Tech's 10 full-time coaches have combined to win 74 championships at high school (state), college (division/ conference/national) and NFL (division/conference/Super Bowl) levels as players and coaches.

CHAMPIONSHIPS WON BY GEORGIA TECH STAFF

HC Brent Key17
(9 division, 7 conference, 1 national)
OC/TE Buster Faulkner14
(1 HS state, 4 division, 6 conference, 3 national)
Asst. HC/Co-OC/QB Chris Weinke9
(1 division, 4 conference, 2 national, 1 NFL division, 1 NFL conf.)
RB/Run-Game Coord. Norv McKenzie4
(2 division, 2 conference)
OL Geep Wade2
(1 division, 1 conference)
WR Trent McKnight2
(1 division, 1 conference)
DC/LB Tyler Santucci4
(4 conference)
DL Jess Simpson12
(1 division, 1 conference, 10 HS state)
DB Cory Peoples4
(1 conference, 1 national, 1 CFL division, 1 NFL division)
OLB/DE Kyle Pope6
(2 division, 3 conference, 1 national)
TOTAL

• Since the beginning of the 2014 season, Georgia Tech has played games in eight different National Football League stadiums (Mercedes-Benz Stadium - Atlanta; Bank of America Stadium - Carolina; Ford Field - Detroit; TIAA Bank Field - Jacksonville; Hard Rock Stadium - Miami; Lincoln Financial Field - Philadelphia; Acrisure Stadium - Pittsburgh; Raymond James Stadium - Tampa Bay), which is tied for the fifth-most NFL stadiums that any college football team has played in during that span.

MOST NFL STADIUMS PLAYED IN

BY COLLEGE FOOTBALL TEAMS (SINCE 2014) 16 – Notre Dame – Arizona, Atlanta, Baltimore, Carolina, Chicago, Dallas, Indianapolis, Jacksonville, Las Vegas, Los Angeles (Coliseum), Miami, New York, Philadelphia, Pittsburgh, Tennessee, Washington

10 – Clemson – Arizona, Atlanta, Carolina, Dallas, Jacksonville, Miami, New Orleans, Pittsburgh, San Francisco, Tampa Bay

10 – Wisconsin – Carolina, Chicago, Dallas, Green Bay, Houston, Indianapolis, Las Vegas, Miami, San Diego, Tampa Bay

9 – BYU – Arizona, New England, Kansas City, Las Vegas, Los Angeles (Coliseum), New Orleans, San Diego, Tampa Bay, Washington

8 – GEORGIA TECH – Atlanta, Carolina, Detroit, Jacksonville, Miami, Philadelphia, Pittsburgh, Tampa Bay

8 – Alabama – Arizona, Atlanta, Dallas, Indianapolis, Miami, New Orleans, San Francisco, Tampa Bay

8 – LSU – Atlanta, Arizona, Green Bay, Houston, Las Vegas, New Orleans, Tampa Bay, Tennessee

8 – Maryland – Baltimore, Carolina, Detroit, Philadelphia,

San Francisco, Tampa Bay, Tennessee, Washington

8 – Navy – Baltimore, Jacksonville, New England, New York, Philadelphia, San Diego, Tampa, Washington

7 – Cincinnati – Atlanta, Cincinnati, Dallas, Miami, Philadelphia, Pittsburgh, Tampa Bay

7 – Florida State – Atlanta, Carolina, Dallas, Miami, New Orleans, Pittsburgh, Tampa Bay

7 – Georgia – Atlanta, Carolina, Indianapolis, Jacksonville, New Orleans, Miami, Los Angeles (SoFi)

7 – Ohio State – Atlanta, Baltimore, Dallas, Indianapolis, Miami, New Orleans, Phoenix

7 – Tennessee – Atlanta, Carolina, Jacksonville, Miami, Pittsburgh, Tampa Bay, Tennessee

7 – Texas A&M – Carolina, Dallas, Denver, Houston, Jacksonville, Miami, Tennessee

2024 GEORGIA TECH FOOTBALL GAME NOTES

GAME 12 AT NO. 6 GEORGIA • FRIDAY, NOV. 29

DEPTH CHART

OFFENSE

LEFT TACKLE													
	55 COREY ROBINSON II 6-5305 r-Jr												
	78	Ethan Mackenny6-4310So.											
	LEFT GUARD												
LEF													
	67 52	JOE FUSILE											
	52	Harrison Moore6-5290 Fr.											
CEN	ITER												
	72	WESTON FRANKLIN 6-4310 Sr.											
	50	Tana Alo-Tupuola6-1310 Fr.											
RIG		UARD											
	77 58	KEYLAN RUTLEDGE 6-4310 Jr.											
or	58 70	Brandon Best											
<u>or</u>	70	Jameson Riggs											
RIG	нт т/	ACKLE											
	54	JORDAN WILLIAMS 6-6315 Sr.											
	74	Benjamin Galloway6-4310 r-Fr.											
TIG	ht ei												
	9	AVERY BOYD 6-3240 Sr.											
<u>or</u>	85	JACKSON HAWES 6-5 260 r-Sr.											
	15												
<u>or</u>	17	Josh Beetham											
<u>or</u>	86	Ryland Goede6-6255 r-Sr.											
WID)E RE	CEIVER											
	8	MALIK RUTHERFORD 5-9170 r-Jr.											
	87	Bailey Stockton 5-11 185 r-Fr.											
WIC		CEIVER											
	7	CHASE LANE 6-0 195 r-Sr.											
	1	Leo Blackburn6-5220 r-Jr.											
WID)E RE	CEIVER											
	2	ERIC SINGLETON JR 5-11 190 So.											
	4	Abdul Janneh, Jr											
RUN		G BACK											
	11	JAMAL HAYNES 5-9 180 r-Jr.											
	6	Anthony Carrie											

	6	Anthony Carrie
or	27	Chad Alexander

QUARTERBACK

	10	HAYNES KING	6-3	215 r-Jr.
	5	Zach Pyron	6-3	220 r-So.
or	12	Aaron Philo	6-2	215 Fr.

DEFENSE

END

- 27 JOSHUA ROBINSON 6-6265.... Sr. or 32 Sylvain Yondjouen .. 6-4260.... r-Sr.
- 90 Jordan Boyd6-3......6-3......

NOSE

 88
 ZEEK BIGGERS
 6-6
 320...
 Sr.

 59
 Thomas Gore
 6-0
 290
 r-Sr.

 13
 Horace Lockett
 6-6
 315
 r-So.

TACKLE

- 95 Jason Moore6-2......65.....r-Jr.

RUSH

- 9 ROMELLO HEIGHT 6-3240.... r-Jr.
- or 98 Amontrae Bradford6-5......250 Fr.

LINEBACKER

LINEBACKER

NICKEL/SAM

- 6 RODNEY SHELLEY 5-11 ... 180.... Jr.
- or 16 SYEED GIBBS...... 6-0190.... r-So.

STRONG SAFETY

- 5 CLAYTON POWELL-LEE... 6-2195.... Jr.
- 20 01113010111101160.....0-2.....130....11.

FREE SAFETY

- 7 TAYE SEYMORE...... 5-11 ... 205.... So.
- 1 LaMiles Brooks6-2......200 Sr.

RIGHT CORNERBACK

- 3 AHMARI HARVEY 6-0 190.... r-Jr.
- 23 Zachary Tobe......6-2.....195....So.

LEFT CORNERBACK

- 4 WARREN BURRELL...... 6-0 195.... r-Sr.

SPECIALISTS

PLACE KICKER										
33	AIDAN BIRR	6-1	200 r-So.							
39	James Whatley	6-2	195 Fr.							
PUNTER			105 0							

43	DAVID SHANAHAN 6-2 195 Sr.
39	James Whatley6-2 195 Fr.

LONG SNAPPER

46	HENRY FREER	6-0	205	r-Sr .
48	Joseph Stoever	6-2	210	r-Fr.

GEORGIA TECH COACHES ON GAMEDAY ON THE FIELD

Head Coach

Brent Key — Second season (Georgia Tech, 2001)

Asst. Head Coach/Co-Offensive Coord./Quarterbacks: Chris Weinke — Third season (Florida State, 2000)

Running Backs/Run Game Coordinator: Norv McKenzie — Second season (Vanderbilt, 2005)

Offensive Line: Geep Wade — Second season (Chattanooga, 2002)

Wide Receivers: Trent McKnight — First season (Samford, 2010)

Tight Ends: Nathan Brock — Fourth season (Ohio State, 2020)

Defensive Line: Jess Simpson — First season (Auburn, 1993)

Defensive Backs: Cory Peoples — First season (South Carolina, 2005)

Defensive Line: Kyle Pope — First season (Jacksonville State, 2015)

IN THE BOOTH

Offensive Coordinator: Buster Faulkner — Second season (Valdosta State, 2005)

H-Backs: Dylan Dockery — Second season (East Tennessee State, 2019)

Defensive Coordinator/Linebackers: Tyler Santucci — First season (Stony Brook, 2010)

PRONUNCIATION GUIDE

Student-Athletes

0	TRENILYAS Tatum	trin-NIL-yus
3	AHMARI Harvey	ah-MAHR-ee
4	ABDUL JANNEH, Jr.	ab-DOOL juh-NUH
5	Zach PYRON	PYE-rin
8	MALIK Rutherford	muh-LEEK
8	MAKIUS Scott	muh-KYE-yus
12	Aaron PHILO	FY-loh
15	TAH'J Butler	TAH-jay
16	SYEED Gibbs	sy-EED
17	Josh BEETHAM	BEE-thum
23	Zachary TOBE	TOH-bee
25	TAYE SEYMORE	TAY SEE-more

28	TRELAIN Maddox	TRAY-lin_
32	Sylvain YONDJOUEN	yun-JEW-in
42	Luke LAUGHTER	LAW-ter
44	Kyle EFFORD	EE-ferd
49	CHUMA OKYOE	CHEW-muh oh-KOY-yay
50	TANA ALO-TUPUOLA	TAN-uh AH-loh too-poo-OHL-uh
54	Caleb DOZIER	DOH-sher
59	Will SCISSUM	SIZ-um
64	Ryan PURVES	purvs
67	Joe FUSILE	FEW-sill
80	Brett SEITHER	SY-ther
86	Ryland GOEDE	GOH-dee
93	JAAYMEN ROCHELL	JAY-min roh-SHELL

00-chay EE-loe
SHY-meek
uh-MAHN-tray
san-TOO-chee

2024 ROSTERS

Ho. Number PSS HT VT CL HOME TWO/HIGH SCRUD_ () 36 Mace Science Rest Science		HABETICAL		NU	MERICAL					
Str. Optimized Statum Display Process Statum Process Statum Process Statum Str. Adverter Fill Latter Statum Statum Adverter Adverter Str. Adverter Fill Latter Str. Statum Adverter Fill Str. Adverter Fill E E E Str. Adverter Fill Str. Adverter Fill E E E Str. Adverter Fill Str. Adverter Fill E E E Str. Adverter Str. Str. Adverter Str.	NO.	NAME		NO.	NAME	POS.	HT.	WT.	CL.	HOMETOWN/HIGH SCHOOL (PREVIOUS COLL.)
State Theory Theory Constraint With Solution Constraint Constraint <thconstraint< th=""> <thconstraint< th=""> <thcon< th=""><th>57</th><th>Cade Adams</th><th>DL</th><th></th><th></th><th></th><th></th><th></th><th></th><th></th></thcon<></thconstraint<></thconstraint<>	57	Cade Adams	DL							
21 Data Macroson 1 Lakine Stroke Dis Lakine Macroson 11 Lakine Stroke C. Exercise Stroke Million Since Stroke Since Stroke 12 Lakine Stroke C. Exercise Stroke Since Stroke Since Stroke 13 Banda Dista C. Exercise Stroke Since Stroke Since Stroke 14 Minister Stroke C. Exercise Stroke Since Stroke Since Stroke 15 Manual Inserve Distance Since Stroke Since Stroke Since Stroke 16 Loc Discole Mill Since Stroke Since Stroke Since Stroke 16 Loc Discole Since Stroke Since Stroke Since Stroke Since Stroke 16 Loc Discole Since Stroke Since Stroke Since Stroke Since Stroke 16 Loc Discole Since Stroke Since Stroke Since Stroke Since Stroke 16 Loc Discole Since Stroke Since Stroke Since Stroke Since Stroke	36	Kace Adams			2					,
Box Provide Disc Provide Disc Provide Disc Decision Disc <thdecision disc<="" th=""> Decision Disc</thdecision>	27			1						
J Just President Process 2 E July Transmit 150 Program Line Amproprint PS Consolit 17 Judy Party Presson 0 3 Anne Honey 18 570 (2004) 18 510 (2004) 18 Stratus PS 10 <				——						, , , ,
Sol. Toy, Docky BE Sol. Description Description Sol. Rendmines 0 3 Two Theory DE 6:0 100 1:0 Description Des	17	Josh Beetham								
Bit Bit <td>56</td> <td>Jacob Benjamin</td> <td>OL</td> <td></td> <td></td> <td></td> <td></td> <td></td> <td></td> <td></td>	56	Jacob Benjamin	OL							
Bit Add Jameh, Jr. Processor Add Jameh, Jr. With a stressor 1 Inskilkun With Add Jameh, Jr. With a stressor Add Jameh, Jr. Mark B stressor Add Jameh, Jr. Tele stressor Mark B stressor Add Jameh, Jr. Mark B stressor Mark	58	Brandon Best	OL							
Ball Annual Lanze, L. Wite 6.3 Use laceback 1 Aux Base Wite 5 Dayn Pront Hile B Anthe Sig, Marce Charlet Association 14 System 20 Aux Base Wite 5 Dayn Pront Hile 6 Anthe Sig, Marce Charlet Association 14 System 20 Aux Base Wite 6 Anthe Sig, Marce Charlet Association 14 System 21 Aux Base Bite 6 16 16 F. Barter Association 14 System 21 Aux Base Bite F. The Sistem Association 14 System F. F. F. 21 Aux Base Bite Bite F. The Sistem F.	88	Zeek Biggers			,					
Iso PackBarn With 5 Cogton Twait Lee 03 6.2 1155 J. Atoms (DA Medded PL) 3 Aver Study Tit Stath Pron 03 6.2 20 F/S Press, Ala, Press Nale, Pres	33	Aidan Birr	PK							
21 Mark Biss With 5 2 and Prym 08 6-3 220 FSb Prison Ad-Prior Nuclei Philes 00 Jonda Boyd 0L 6 Anthron Carlie Reading Walky DB FSb FSb Prison Ad-Prior Nuclei Philes 1 Judites Boxice DB 7 Crass I and WR 6-0 105 FSb Hoxicin, TeasyRE Rev X-MAR 1 Judites Boxice DB 7 Crass I and WR 6-0 105 FSb Hoxicin, TeasyRE Rev X-MAR 1 Judites Boxice DB Mark Duration WR 6-0 10 FSb FSb Mark Duration FSb	1	Leo Blackburn		——	,					
B Amery Stade Fr. Lingua, Flux, Carrelevoid Day School Bit Antonice Rotativity E. 6 Roting Staley Bit Status Rotativity Bit Status Sta				——	,					
Bit Bit <td>9</td> <td></td> <td></td> <td></td> <td>,</td> <td></td> <td></td> <td></td> <td></td> <td></td>	9				,					
Bit Autor Bound Participant Statution Participant Statution 1 Justice Bound 7 Tores Lance VR 6-11 205 So Autors Turners/Statuting 1 March Bound DB 5-11 205 So Autors Turners/Statuting So 15 Tarly Buter LB Mark Buthrond WR So Garacevite, GarAppart EA Statut 15 Tarly Buter LB Mark Baund Res So Garacevite, GarAppart EA Statut 16 Mark Baund Res 10 6-3 240 F.J. Mark Baund Statut 16 Mark Baund Res 10 6-4 250 Statut Longranite, GarAppoint HS (Boos ASM) 18 Autorskin Res 10 Res 10 Fr. Mark Baund Longranite, GarAppoint HS (Mark Baund) 28 Autorskin Res 10 Res 21 Fr. Mark Mark Baund) Res 10 Fr. Mark Baund) Res 10	90	Jordan Boyd								
Leikki Brocks Lid Provide Segme DB 6-11 206 So Alartia, Bu/South Alarita H.S. 4 Waren Bundi 00 8 Mark Ruter/ord WR 6-9 70 F-JL Markin, Bu/South Alarita H.S. 16 Tarje Bouter 18 Markin, South Carling 16 Advant Router 50 South Alarita H.S. Control 16 16 Tarje Segmeze 0.6 6-14 200 Sr. Tarjeges, Control 10 16 Barthy Carlot 0.0 6-3 200 Sr. Tarjeges, Control 10 16 Haynes Krig CB 6-3 200 Sr. Loganite, Gr.Agroon H.S. 10000 38 Audres Bouter 10 6-4 210 Fr. Bouter, Garwon H.S. 10000 38 Audres Bouter 13 Haran Garwon File 10 10 10 10 10 10 10 10 10 10 10 10 10 10 10	98									
T. Joshia Rown OL	_1	LaMiles Brooks								
a Number Bolin DE 6 200 Sr. Generatie Conformation St. Statut 10 Body Campoil 0 Avery Boyd TE 6-3 240 St. Tablatassee, Ru. Rody H.S. Statut 0 11 Jash Camou Min Bandle weight DL 6-3 240 St. Tablatassee, Ru. Rody H.S. Statut DL 6-3 240 St. Tablatassee, Ru. Rody H.S. Statut DL 6-3 240 St. Camprelle, Caultin, Cau. Nature St. Use AMM Statut DL 6-3 240 St. Lagranile, Cau. Analy St. Statut DL 6-3 240 St. Lagranile, Cau. Analy St. Statut DL 6-3 240 St. Lagranile, Cau. Analy St. Statut DL	71									
B B Avery Boyd TE 6.3 240 SX Tabitassen, Fu/Coday HS 13 bitch Carrbon MR 9 Ronello Height DL 6.3 200 F.M. Dublin, Gar Undy, MLS (SD) 13 bitch Carrbon MR MR 6.4 250 F.M. Dublin, Gar Undy, MLS (SD) 14 Marken Tocoder MR 5.9 190 F.M. Loganella Back Quegon HS. (Back Action) 33 Dex Cheine LB 11 Janai Haynes PR 5.9 190 F.M. Loganella School Marken Cheine Cheine 33 Text Codeny HB 13 Back Carline L Acar Philo Back Carline L Acar Philo Back Carline L Acar Philo Back Carline L Back Carlin										
00 00000 Validities U. 9 Remelo Height D. 6.3 240 r.k. Datin (g.An/Disch III) & (J.S) 6 Marcel Field 10 Hayres King DB 6.4.1 Chasks 18 14 Neersinic Dravels DB 10.4.4.2.2.2.2.2.2.2.2.2.2.2.2.2.2.2.2.2.							-			
13 Ban Larbon WR 10 Haynes Kag 0.6 6.3 20.4 r.k. Langview, Tescal angview, HS, (Fess A&M) 14 Mathomiah Charder DB 11 Avant Haynes RB 5.9 10 r.k. Laganille, GA.Gayson HS, (Hastama), 38 A.J. Oberks LB 11 Avant Haynes RB 5.9 100 r.k. Laganille, GA.Gayson HS, (Mastama), 38 A.J. Oberks LB 11 Avant Haynes RB 5.9 100 r.k. Laganille, GA.Gayson HS, (Mastama), 33 Teyr Codely RB 5.4 10 RF Warner Abrins Can/Mestame HS 34 March Carler DB 6.4 170 Fr. Maston Carler DB 35 Juber Hayning TE 6.3 220 Fr. Sauthäle, Tessa/Carnill HS 24 Tent Davis Warner Dava Carler DB 6.0 100 Fr.Sa Laganille, Bayning Carler DAvanta Abrin School 36 Audor Abrin S					, ,					
1 Netwin Formation 11 Keyn Hamis II DL 6-4 260 Sr. Logarville Ga.Gragson H.S. (Aladama). 38 ALL Orbeids DB 11 Jama Hapnes R8 5-9 190 r.Jt. Logarville, Ga.Gragson H.S. 39 Drew Caten LB 13 Haran Hapnes R8 5-9 190 r.Jt. Logarville, Ga.Gragson H.S. 30 Tery Cooley R8 13 Horace Lockett DL 6-6 315 r.So. Attartin Gairis, Ga.Wataris H.S. 35 Jackin Davis D8 6-1 230 Fr. New Oftears, La.Fairk Rim H.S. 24 Trent Davis WR 6-1 230 Fr. New Oftears, La.Fairk Rim H.S. 24 Trent Davis WR 16 Speed Gibbs D8 6-1 200 F.J.t. Cartino, Ga.Orbestarch H.S. 24 Tert Davis WR 6-0 230 r.J.t. Cartino, Ga.Orbestarch H.S. Davis H.S. 24 Tororin Earst DB					0					, , , ,
14 Methodin Landbel UB 11 Jamel Haynes RB 5-9 190 r-L Loganville, Ga/Gragson H.S. 13 Drew Cohen LB 12 Accon Philo OB 6-2 215 Fr. Bogan Alexane Christen School 13 Isai Cacino WR 6-4 210 Fr. Warner Rolins, Ga/Marene Rolons, Ca/Marene Rolons, Ga/Marene Rolons, Ga/Marene Rolons, Ga/Mar										
33 Aut Oragins LB 33 Dew Cohen LB 33 Dew Cohen LB 33 Dew Cohen LB 33 Tery Ocdy RB 34 Mark Collins LB 35 Jack Collins LB 34 Mark Collins LB 35 Jack Collins LB 35 Jack Collins LB 36 Jack Collins LB 36 Jack Collins LB 36 Jack Collins LB 36 Jack Collins LB 37 Mark Collins LB 38 Jack Collins LB 39 Mark Collins LB 30 Mark Collins LB 31 Mark Collins LB 31 Mark Collins LB 33 Mark Collins LB 34 Key Efford LB 35 Mark Colins LB				I — — —			5-9			
33 David Journel LB 33 Jack Carlon WR 6.4 210 Fr. Warner Robins, Ga. Warner Robins, H.S. 33 Jack Conley RB 13 Honce Lockett DL 6.6 315 r.S. Authority, Ga. Westelve H.S. 34 Jackabo Cruz LB 14 Arbennia Phane Ph					· · · · · · · · · · · · · · · · · · ·					
B3 B4 B4<										
J Bit Voluey HB 21 Oraz Daniels DB 21 Oraz Daniels DB 24 Jaydon Davis DB 24 Jaydon Davis DB 24 Jaydon Davis DB 24 Text Davis MR 28 Austin Dean LB 6-1 230 Fr. Netholitels, Flaz-Maca/Carroll H.S. 29 Nao Dowdell DB Syleed Gibbs DB 6-0 1300 F-So. Eventl, Mass/Eventl H.S. (Phode Island) 29 Koa Dowdell DB Gabb Davier LB 6-0 230 F-L Woodstock, Gaz/Biessed Timly H.S. (Louisville) 29 Jordan Floyd UR Berle Duran LB 200 F-L Woodstock, Gaz/Biessed Timly H.S. (Louisville) 31 Jonorian Floyd UR Berle Duran DB 6-0 230 F-L Narcruss, Gaz/Norcruss H.S. 20 Jonorian Floyd UR Berle Duran DB 6-10 185 F-Fr. <				13	Horace Lockett	DL	6-6	315		Atlanta, Ga./Westlake H.S.
33 340 340 340 341 Gran Banks 14 Gran Mrowles 08 6-7 220 Fr. Southlake, Texas/Carroll H.S. 24 Jayden Davis DB 15 Taril Buller LB 6-1 230 Fr. Austin, Ga./Markt School 24 Territ Davis WR 15 Luke Harpring TE 6-3 225 Fr. Austin, Ga./Markt School 28 Austin Deam LB 16 Syeed Gibbs DB 6-0 190 Fr.So. Everett, Mass/Everett H.S. (Nichigan) 29 Noco Dowdell DB 16 Brody Phodes 0B 6-1 200 Fr. Austin Ga./Getwiew H.S. 44 Kyle Elford LB 17 Jakson Hamilton LB 6-0 200 Fr. Augers, Ga./Norross H.S. 29 Ordrán Flord UB 20 Taris Souro Hamilton LB 5-10 185 Fr. Augers, Ga./Norross H.S. 20 Ordris Flankin II DB 20					Nehemiah Chandler	DB	6-1			Jacksonville, Fla./Wakulla H.S.
24 Jayden Davis DB Fit Tail) Buffer LB 6-1 230 Fit New Orbears, La/Edna Karr H.S. 24 Teret Davis WR 15 Luke Harpring TE 6-3 225 Fit. Atlanta, Ga, Marist School 28 Austin Dean LB 16 Sreed Gibbs DB 6-0 190 Fis. Atlanta, Ga, Marist School 54 Caleb Doxier LB 17 Jackson Hamilton LB 6-0 230 Fit. Canton, Ga, // Creakview H.S. 54 Caleb Doxier LB 17 Jackson Hamilton LB 6-0 230 Fit. Morons, Ga, // Creakview H.S. 71 Jackson Hamilton LB 6-0 230 Fit. Natoross, Ga, // Creakview H.S. 73 Jonorán Foyd OL 20 Christan Pritchent DB 6-0 190 Fit. Alpharetta, Ga, // Alpharett	-			14	Graham Knowles	QB	6-7	220		
24 Trent Davis WR 15 Luke Harpring TE 6-3 225 Fr. Attarta, Ga./Advist School 28 Austin Dean LB 16 Brodov Rhodes DB 6-0 190 r-So. Everett, Mass/Everett H.S. (Rhode Island) 29 Nico Dowdell DB 16 Brodov Rhodes 0.8 6-1 200 r-Jr. Control, Ga.//Creekriew H.S. 41 Kide Efford LB 17 Jackson Hamilton LB 6-1 200 r-Jr. Wordstock, Ga.//Breested Timity H.S. (Luisville) 42 Kide Efford LB Tory Stevenson IV DB 5-11 180 Fr. Huger, SC.//Phillp Simmors H.S. 89 Orris Eko WR 18 Zon Taylor WB 6-2 190 Fr. Huger, SC.//Phillp Simmors H.S. 31 Jonorán Foots LB 20 Christan Philotett DB 6-2 190 Fr. Harper, La, SA.// Augustine H.S. 34 Myles Forristall LB 20 Christan Princ				15	Tah'j Butler	LB	6-1	230	Fr.	New Orleans, La./Edna Karr H.S.
28 Austin Dean LB 16 Syeed Globs DB 6-0 190 r-So. Everett. Mass./Everett. HS. (Phode Island) 29 Nico Dowdell DB 16 Brody Phodes OB 6-1 200 r-Jr. Canton, Ga //Creekview H.S. 54 Calde Dozier LB 17 Jock Beetham TE 6-5 250 r-Jr. Vorkkille, IL//Ovkulle, ILS, Mukulle, ILS, Mukull				15	Luke Harpring	TE	6-3	225	Fr.	Atlanta, Ga./Marist School
29 Nico Dowdell DB 16 Brody Rhodes OB 6-1 200 r-Jr. Carton, Ga/Creekview H.S. 54 Caleb Dozier LB 17 Josh Beetham TE 6-5 250 r-Jr. Vorkville, III./Yorkville, H.S. (Michigan) 45 Bayler Duncan LB 17 Josh Beetham TE 6-5 250 r-Jr. Vorkville, III./Yorkville, H.S. (Michigan) 44 Kyle Efford LB 18 Troy Stevenson IV DB 6-10 185 r-Fr. Norcross, Ga./Norcross, H.S. 20 Ben Guthrie DB 6-10 185 r-Fr. Norcross, Ga./Norcross, H.S. 21 Onristan Pritchett DB 6-2 190 Fr. Hapharetta, Ga./Apharetta H.S. 22 Onristan Pritchett DB 6-2 190 Fr.Jr. Eastman, Ga./Dodge County H.S. 22 D.J. Moore DB 6-1 195 F.So. Loganville, Ga./Archer H.S. 22 D.J. Moore DB 6-1 195				16	Syeed Gibbs	DB	6-0	190	r-So.	Everett, Mass./Everett H.S. (Rhode Island)
54 Caleb Dozier LB 17 Josh Beetham TE 6-5 250 r-Jr. Yorkille, III/Yorkville H, S. (Mchigan) 44 Kyle Efford LB 17 Jackson Hamilton LB 6-0 230 r-Jr. Woodstock, Ga./Biessed Trinity H.S. (Luisville) 44 Kyle Efford LB Tory Stevenson IV DB 5-11 180 Fr. Huger, SC.//Philp Simmons H.S. 90 Ordna Floyd OL 20 Ben Guthrie OB 5-10 185 r-Fr. Alpharetta, Ga./Alpharetta H.S. 31 Jonorian Foots LB 20 Christian Pritchett DB 6-2 190 Fr. Harvey, La./St. Augustine H.S. 34 Myles Foristall LB 21 Ornar Daniels DB 6-10 190 r-Jr. Moutling, Ga./Achter H.S. 24 Jaylon Gordon RB 5-9 185 r-Jr. Eastman, Ga./Dodge County H.S. 25 Jakkon Bass WR 5-11 175 Fr.K Sunana, Ga./Colins Hill H.S.				16	Brody Rhodes	QB	6-1	200	r-Jr.	Canton, Ga./Creekview H.S.
46 Bayler Duncan LB 6-0 230 r-Jr. Woodstock, Ga./Bessed Trinity H.S. (Louisville) 44 Kyle Efford LB 18 Tory Stevenson IV DB 5-11 180 Fr. Huger, SC./Philip Simmons H.S. 99 Jordan Royd OL 20 Ben Guthrie OB 5-10 185 r.Fr. Apparetta, Ga./Norcross, Ha.S. 31 Jonorian Foots LB 20 Christan Pritchett DB 6-2 190 Fr. Harvey, La./St. Augustine H.S. 34 Myles Forristall LB 21 Orario Cordon RB 5-9 185 r.Fr. Apparetta, Ga./Norcross, H.S. 20 Christan Pritchett DB 6-2 190 Fr.Jr. Eastman, Ga./Obqitt County H.S. (kansas State) 21 Daylon Gordon RB 5-9 185 r.Jr. Source RA Cocee RA Coc				17	Josh Beetham	TE	6-5	250	r-Jr.	Yorkville, III./Yorkville H.S. (Michigan)
44 Kyle Efford LB 18 Toy Stevenson IV DB 5-11 180 Fr. Huger, SC//Philp Simmons H.S. 89 Orins Elko WR 2/0 Fr. Morcross, Ga./Norcross, H.S. 2/0 Endunia QB 5-10 185 Fr. Apharetta, Ga./Apharetta H.S. 31 Jonorian Foots LB 2/0 Christian Prichett DB 6-0 190 Fr. Harvey, La.ZSL Augustine H.S. 24 Myles Forristall LB 2/1 Draylon Gordon RB 5-9 185 r-Jr. Eastman, Ga./Dodge County H.S. 22 Destina DB 6-1 195 r-So. Loganville, Ga./Acher H.S. 23 Zachary Tobe DB 6-2 195 So. Occee, Fla./Occee H.S. (liniois) 24 Jayden Davis DB 6-2 195 Fr.M. Douglas, Ga./Outpet H.S. 16 Sveed Gibbs DB 6-2 185 Fr. Mableton, Ga./Colline Mill H.S. 16 Sveed Gibbs D				17	Jackson Hamilton	LB	6-0	230	r-Jr.	Woodstock, Ga./Blessed Trinity H.S. (Louisville)
Bit Diris Eliko WR 6-0 205 r-Fr. Norcross, Ga./Norcross H.S. 31 Jonorian Foots LB 20 Ben Guthrie 0.B 5-10 185 r-Fr. Alpharetta, Ga./Alpharetta H.S. 34 Myles Forristall LB 20 Christian Pritchett DB 6-0 190 Fr. Harvey, La./St. Augustine H.S. 34 Myles Forristal LB 20 Christian Pritchett DB 6-0 190 Fr.Jr. Harvey, La./St. Augustine H.S. 34 Myles Forristal LB 21 Daylon Gordon RB 5-9 185 r-Jr. Eastman, Ga./Dodge County H.S. 22 D.J. Moore DB 6-1 195 r-So. Loganville, Ga./Acher H.S. 23 Zachary Tobe DB 6-2 195 So. Occee, Ha./Occee H.S. (Illinois) 24 Jayden Davis DB 6-2 185 r-Fr. Suvanee, Ga./Collins Hill H.S. (Zincinnati) 24 Tent Davis WR 5-10 180 </td <td></td> <td></td> <td></td> <td>18</td> <td>Troy Stevenson IV</td> <td>DB</td> <td>5-11</td> <td>180</td> <td>Fr.</td> <td>Huger, S.C./Philip Simmons H.S.</td>				18	Troy Stevenson IV	DB	5-11	180	Fr.	Huger, S.C./Philip Simmons H.S.
79 Jordan Floyd 0L 20 Ben Guthrie 0B 5-10 185 r-Fr. Alpharetta, Ga./Alpharetta H.S. 31 Jonorian Foots LB 20 Christlan Pritchett DB 6-2 190 Fr. Harvey, La./St. Augustine H.S. 34 Myles Forristall LB 21 Omar Daniels DB 6-0 190 r-Jr. Moultrie, Ga./Alpharetta H.S. 35 Cadric Franklin DB 21 Daylon Gordon RB 5-9 185 r-Jr. Eastman, Ga./Dodge County H.S. 72 Weston Franklin DL 22 D.J. Moore DB 6-1 195 r-So. Loganville, Ga./Archer H.S. 74 Benjamin Galloway OL 24 Jayden Davis DB 6-2 185 r-Fr. Sumane, Ga./Collins Hill H.S. (Cincinnati) 74 Benjamin Galloway OL 24 Trent Davis WR 5-10 180 Fr. Richmond Hill, Ga./Collins Hill H.S. Cincinnati) 74 Benjamin Galloway				18	Zion Taylor	WR	6-0	205	r-Fr.	Norcross, Ga./Norcross H.S.
31 Jonorian Foots LB 20 Christian Pritchett DB 6-2 190 Fr. Harvey, La./St. Augustine H.S 34 Myles Forristall LB 21 Omar Danielis DB 6-0 190 r-Jr. Moutirie, Ga./Colquitt County H.S. (Kansas State) 25 Cedric Franklin DB 6-1 195 r-So. Loganville, Ga./Archer H.S. 24 Weston Franklin OL 22 D.J. Moore DB 6-1 195 r-So. Loganville, Ga./Archer H.S. 24 Jayden Davis DB 6-2 195 So. Occee, Ra./Collins Hill H.S. (Unicrinati) 24 Jayden Davis DB 6-2 185 r-Fr. Suwanee, Ga./Collins Hill H.S. (Cincinnati) 24 Jayden Davis WR 5-10 180 Fr. Mableton, Ga./Collins Hill H.S. 25 Nick Bliss WR 5-10 180 Fr. Mableton, Ga./Collins Hill H.S. 26 Ben Hollerbach DB 5-10 180 r-So. Savannah, G				20	Ben Guthrie	QB	5-10	185	r-Fr.	Alpharetta, Ga./Alpharetta H.S.
34 Myles Forristal LB 21 Omar Daniels DB 6-0 190 r-Jr. Moultrie, Ga./Colquitt County H.S. (Kansas State) 25 Cedric Franklin DB 6-0 190 r-Jr. Eastman, Ga./Dodge County H.S. 72 Weston Franklin OL 22 D.J. Moore DB 6-1 195 r-So. Loganville, Ga./Acher H.S. 46 Henry Freer LS 23 Zachary Tobe DB 6-2 195 So. Occee, Fla./Occee H.S. (llinois) 46 Henry Freer LS 24 Jayden Davis DB 6-2 185 r-Fr. Suwanee, Ga./Collins Hill H.S. (Cincinnati) 74 Benjamin Galloway OL 24 Trent Davis WR 5-10 180 Fr. Suwanee, Ga./Collins Hill H.S. Collassian 86 Ryland Goede TE 25 Cedric Franklin II DB 6-0 185 Fr. Mableton, Ga./Kell H.S. 21 Daylon Gordon RB 5-9 185 So.				20	Christian Pritchett	DB	6-2	190	Fr.	Harvey, La./St. Augustine H.S.
25 Cedric Franklin II DB 21 Daylon Gordon RB 5-9 185 r-Jr. Eastman, Ga/Dodge County H.S. 72 Weston Franklin OL 22 D.J. Moore DB 6-1 195 r-So. Logarville, Ga/Archer H.S. 46 Henry Freer LS 23 Zachary Tobe DB 6-2 195 So. Occee, Fla./Occee H.S. (Illinois) 74 Benjamin Galloway OL 24 Jayden Davis DB 6-2 185 r-Fr. Suwanee, Ga./Collins Hill H.S. (Cincinnati) 74 Benjamin Galloway OL 24 Trent Davis WR 5-11 175 r-Jr. Douglas, Ga./Coffee H.S. 76 Kai Greed TE 25 Nick Bliss WR 5-10 180 Fr. Mableton, Ga./Kell H.S. 76 Kai Greer OL 27 Chad Alexander RB 5-9 185 So. Lawrenceville, Ga./Logalas County H.S. 71 Jackson Hamilton LB 6-2 225				21	Omar Daniels	DB	6-0	190	r-Jr.	Moultrie, Ga./Colquitt County H.S. (Kansas State)
Z2 Weston Franklin OL 46 Henry Freer LS 67 Joe Fusile OL 74 Benjamin Galloway OL 24 Trent Davis WR 750 Nick Bliss WR 76 Kai Greer OL 70 Dackon Hamilton LB 71 Jackson Hamilton LB 72 Chad Alexander RB 5-9 73 Jackson Hamilton LB 6-2 225 r-Jr. 74 Jackson Hamilton LB 6-2 225 r-Jr. Tampa, Flaz/Berkeley Prep (Rutgers) 75 Jackison Hamilton LB 6				21	Daylon Gordon	RB	5-9	185	r-Jr.	Eastman, Ga./Dodge County H.S.
Holiny FrickLo67Joe FusileOL74Benjamin GallowayOL16Syeed GibbsDB86Ryland GoedeTE21Daylon GordonRB59Thomas GoreDL76Kai GreerOL20Ben GuthrieOB17Jackson HamiltonLB15Luke HarpringTE16Sylead GibbsDB17Jackson HamiltonLB18DerawingChinomethil19Nico DowdellDB10Luke HarpringTE20Ben GuthrieOB15Luke HarpringTE20Son DowdellDB21Jackson HamiltonLB22Sylvain YondjouenDL23Ahmari HarveyDB24Jaronian FootsLB25Sylvain YondjouenDL26Sylvain YondjouenDL27Oba DawisChinomatile28Austin DeanLB29Nico DowdellDB29Nico DowdellDB20Lawson PritchettDB20Lawson PritchettDB23Jackson HawesTE24Jackson HawesTE25Sylvain YondjouenDL26Gala BirrPK27Sylvain YondjouenDL28Austin DeanLB29Nico DowdellDB20 <td< td=""><td>72</td><td></td><td></td><td>22</td><td>D.J. Moore</td><td>DB</td><td>6-1</td><td>195</td><td>r-So.</td><td>Loganville, Ga./Archer H.S.</td></td<>	72			22	D.J. Moore	DB	6-1	195	r-So.	Loganville, Ga./Archer H.S.
67Joe FusileOL24Jayden DavisDB6-2185r-Fr.Suwanee, Ga./Collins Hill H.S. (Cincinnati)74Benjamin GallowayOL24Trent DavisWR5-11175r-Jr.Douglas, Ga./Coffee H.S.16Syeed GibbsDB86Ryland GoedeTE21Daylon GordonRB59Thomas GoreDL76Kai GreerOL20Ben GuthrieOB17Jackson HamiltonLB15Luke HarpringTE16Kevin Harris IIDL16Sylaxin FreitDB11Jamai HarveyDB86Jackson HawesTE11Jamai HaynesWR9Romello HeightDL9Romello HeightDL14Myles ForristallLB6-0230r-Fr.18Ga./ 20019Romello Height10DL11Janal Haynes11Sala11Sala11Sala12Sylvain Yondjouen13Aidan Birr14Ga./15Lieght16Sylvain Yondjouen17Ga./18Ga./19Romello Height11Jamai Haynes12Sylvain Yondjouen1314Myles Forristall15Lieght16Ga./17					,					
14Deright inf GalowayOL16Syeed GibbsDB36Ryland GoedeTE21Daylon GordonRB59Thomas GoreDL76Kai GreerOL20Ben GuthrieQB27Chad AlexanderRB29Nick BlissDL20Ben GuthrieQB21Jackson HamiltonLB22Ben GuthrieQB23Alustin DeanLB24Austin DeanLB25Like HarpringTE29Nico DowdellDB29Nico DowdellDB20Lawson PritchettDB23Ahmari HarveyDB31Jonorian FootsLB32Sylvain YondjouenDL34Myles ForristallLB4Myles ForristallLB4Myles ForristallLB34Myles Forristall<	67	Joe Fusile	OL		,	DB			r-Fr.	
16Syeed GibbsDB25Nick BlissWR5-10180Fr.Richmond Hill, Ga./Richmond Hill, Ga./Richmond Hill, S.86Ryland GoedeTE21Daylon GordonRB59Thomas GoreDL76Kai GreerOL20Ben GuthrieOB17Jackson HamiltonLB15Luke HarpringTE28Trelain MaddoxRB15Luke HarpringTE29Nico DowdellDB3Ahmari HarveyDB85Jackson HawesTE32Sylvain YondjouenDL34Myles ForristallLB6-0230r-Fr.20Beng HeightDL										5
100Hyant CookHz21Daylon GordonRB59Thomas GoreDL76Kai GreerOL20Ben GuthrieQB20Ben GuthrieQB17Jackson HamiltonLB15Luke HarpringTE16Luke HarpringTE29Nico DowdellDB3Ahmari HarveyDB85Jackson HawesTE11Jamal HaynesWR9Romello HeightDL34Myles ForristallLB64200r-Fr.20Sylvain YondjouenDL34Myles ForristallLB6-0230r-Fr.20Cartersville, Ga./Cartersville, Ga./Cartersville, Ga./Cartersville H.S.34Myles ForristallLB6-0230r-Fr.20Cartersville, Ga./Cartersville H.S.	16	Syeed Gibbs	DB				5-10			
21Duly for GordonHD59Thomas GoreDL76Kai GreerOL20Ben GuthrieQB17Jackson HamiltonLB15Luke HarpringTE11Kevin Harris IIDL3Ahmari HarveyDB85Jackson HawesTE11Jamal HaynesWR9Romello HeightDL4Myles ForristallLB6-0230r-Fr.11Jamal HaynesWR	86	Ryland Goede	TE							
Job Hindles GoldDL76Kai GreerOL20Ben GuthrieQB17Jackson HamiltonLB15Luke HarpringTE15Luke HarpringTE11Kevin Harris IIDL3Ahmari HarveyDB85Jackson HawesTE11Jamai HaynesWR9Romello HeightDL4Myles ForristallLB6-0230r-Fr.76Kai Greer77Joshua RobinsonDL6-6265Sr.78Austin Dean10LB79Nico Dowdell70DB70Call70Call70Call70Call70Call70Call70Call70Call70Call70Call70Call70Call70Call71Call72Call73Call74Call75Call76Call77Call78Call79Call70Call70Call70Call71Call75Call76Call77Call78Call79Call79Call79Call <td>21</td> <td>Daylon Gordon</td> <td>RB</td> <td></td> <td></td> <td></td> <td></td> <td></td> <td></td> <td></td>	21	Daylon Gordon	RB							
10NorotectOL20Ben GuthrieQB17Jackson HamiltonLB15Luke HarpringTE15Luke HarpringTE11Kevin Harris IIDL3Ahmari HarveyDB35Jackson HawesTE11Jamal HaynesWR9Romello HeightDL4Myles ForristallLB6230r-Fr.11Laws on PritchettDE12Sylvain YondjouenDL13Aidan BirrPK6-1200r-Sr.14Myles ForristallLB15Luke HarpringStata Birr16C-4200r-Sr.17Stata Birr18C-4200r-So.19Romello HeightDL11LBC-0230r-Fr.Cartersville, Ga./Cartersville H.S.	59	Thomas Gore	DL							Lawrenceville, Ga./Archer H.S.
20DerivativityColor17Jackson HamiltonLB15Luke HarpringTE15Luke HarpringTE11Kevin Harris IIDL3Ahmari HarveyDB3Ahmari HarveyDB55Jackson HawesTE11Jonorian FootsLB33Aidan BirrPK9Romello HeightDL34Myles ForristallLB6-0230r-Fr.230r-Fr.240r-So.250Kennedale, Texas/Kennedale H.S.260r-So.270Kennedale H.S.280r-Fr.290Nico Dowdell290Nico Dowdell30Lawson Pritchett31Jonorian Foots32Sylvain Yondjouen33Aidan Birr9Romello Height34Myles Forristall4LB6-02307-Fr.3434343435353636373738393931303434343434343535363637383939303034	76	Kai Greer	OL							Douglasville, Ga./Douglas County H.S.
17 Jackson Haminion LB 15 Luke Harpring TE 15 Luke Harpring TE 11 Kevin Harris II DL 3 Ahmari Harvey DB 85 Jackson Hawes TE 11 Jamai Haynes WR 9 Romello Height DL 34 Myles Forristall LB 6-0 230 r-Fr. 11 Jamai Haynes WR	20	Ben Guthrie	QB							
10 Lote Haiping L 11 Kevin Harris II DL 3 Ahmari Harvey DB 36 Jackson Hawes TE 31 Jonorian Foots LB 5-10 225 r-Fr. Swainsboro, Ga./Swainsboro H.S. 32 Sylvain Yondjouen DL 6-4 260 r-Sr. Ruisbroek, Belgium/Don Bosco School 11 Jamal Haynes WR 33 Aidan Birr PK 6-1 200 r-So. Kennedale, Texas/Kennedale H.S. 9 Romello Height DL 34 Myles Forristall LB 6-0 230 r-Fr. Cartersville, Ga./Cartersville H.S.	17	Jackson Hamilton	LB							
11 John ari Harvey DB 3 Ahmari Harvey DB 35 Jackson Hawes TE 11 Jamal Haynes WR 9 Romello Height DL 34 Myles Forristall LB 6-0 230 r-Fr. Swainsboro, Ga./Swainsboro H.S.	15	Luke Harpring	TE							
Solution DL 6-4 260 r-Sr. Ruisbroek, Belgium/Don Bosco School 11 Janal Haynes WR 33 Aidan Birr PK 6-1 200 r-So. Kennedale, Texas/Kennedale H.S. 9 Romello Height DL 34 Myles Forristall LB 6-0 230 r-Fr. Cartersville, Ga./Cartersville H.S.	11	Kevin Harris II	DL							
11 Jamal Haynes WR 9 Romello Height DL 33 Aidan Birr PK 6-1 200 r-So. Kennedale, Texas/Kennedale H.S.	3	Ahmari Harvey	DB							
9 Romello Height DL 34 Myles Forristall LB 6-0 230 r-Fr. Cartersville, Ga./Cartersville H.S.	85	Jackson Hawes	TE		, ,					
	11	Jamal Haynes	WR							
35 Jacob Uruz LB 6-4 245 So. Kennesaw. Ga./North Cobb Christian School	9	Romello Height	DL		,					
				35	Jacob Cruz	LB	6-4	245	50.	Kennesaw, Ga./North Cobb Christian School



2024 ROSTERS

Gr -----

NO.	NAME	POS.	HT.	WT.	CL.	HOMETOWN/HIGH SCHOOL (PREVIOUS COLL.)	NO.	NAME	POS.
36	Kace Adams	DB/LS	5-11	190	r-Fr.	Cartersville, Ga./Cartersville H.S.	26	Ben Hollerbach	DB
37	Joseph Moseley	DB	6-0	185	Fr.	Marietta, Ga./Marietta H.S.	81	Trey Horne	WR
38	A.J. Cheeks	DB	5-10	180	r-Fr.	Lawrenceville, Ga./Mountain View H.S.	94	Uche lloh	DL
39	Will Kiker	DB	6-1	190	r-Fr.	Ellijay, Ga./Gilmer County H.S.	4	Abdul Janneh, Jr.	WR
39	James Whatley	P/PK	6-2	195	Fr.	Birmingham, Ala./Oak Mountain H.S.	96	Shymeik Jones	DL
40	Joshua Taylor	Р	6-3	220	r-Fr.	Sharpsburg, Ga./Trinity Christian School	39	Will Kiker	DB
42	Luke Laughter	LB	6-0	220	Fr.	Atlanta, Ga./St. Pius X H.S.	10	Haynes King	QB
43	David Shanahan	Р	6-2	195	Sr.	Castleisland, Co. Kerry, Ireland/St. Patrick's Sec. School	14	Graham Knowles	QB
44	Kyle Efford	LB	6-2	230	r-So.	Dacula, Ga./Dacula H.S.		Chase Lane	WR
45	Bayler Duncan	LB	6-0	195	Fr.	Cumming, Ga./South Forsyth H.S.	42	Luke Laughter	LB
45	Andrew Nelms	PK/P	6-1	195	Fr.	Marietta, Ga./Pope H.S.	2	E.J. Lightsey	LB
46	Henry Freer	LS	6-0	205	r-Sr.	College Park, Ga./Woodward Academy	13	Horace Lockett	DL
47	Joshua Ruder	OL	6-5	270	r-Fr.	Loganville, Ga./Loganville H.S.	82	Jackson Long	TE
48	Joseph Stoever	LS	6-2	210	r-Fr.	Savannah, Ga./Benedictine Military Academy	78	Ethan Mackenny	OL
49	Chuma Okoye	DL	6-0	230	r-Fr.	Dacula, Ga./Dacula H.S.	28	Trelain Maddox	RB
49	Ronnie Thomas	LS	5-10	215	r-So.	Warner Robins, Ga./Houston County H.S. (Kennesaw St.)			DL
50	Tana Alo-Tupuola	OL	6-1	310	Fr.	Brownsburg, Ind./IMG (Fla.) Academy	<u> </u>	Landen Marshall	DE DB
52	Harrison Moore	OL	6-5	290	Fr.	Southlake, Texas/Carroll H.S.		D.J. Moore	
53	Jack Collins	LB	6-1	225	r-Fr.	Weddington, N.C./Weddington H.S.	<u>52</u>	Harrison Moore	OL
54	Caleb Dozier	LB	6-2	225	Fr.	Dothan, Ala./Headland H.S.	<u>95</u>	Jason Moore	DL
54	Jordan Williams	OL	6-6	315	Sr.	Gainesville, Ga./Gainesville H.S.	<u>37</u>	Joseph Moseley	DB
55	Corey Robinson II	OL	6-5	305	r-Jr.	Roswell, Ga./Roswell H.S. (Kansas)	45	Andrew Nelms	PK/P
	,	OL	6-4	295	r-Fr.		49	Chuma Okoye	LB
56	Jacob Benjamin		-			Flowery Branch, Ga./Cherokee Bluff H.S. (Army West Point)	<u>60</u>	Nick Pearson	OL
57	Cade Adams	DL	6-0	285	r-Fr.	Dawsonville, Ga./Dawson County H.S.	<u>12</u>	Aaron Philo	QB
58	Brandon Best	OL	6-4	305	r-So.	Tucker, Ga./Milton H.S.	5	Clayton Powell-Lee	DB
59	Thomas Gore	DL	6-0	290	r-Sr.	Nashville, Ga./Brentwood Academy (Miami (Fla.))	84	David Prince	TE
59	Will Scissum	LS	6-2	260	r-Sr.	Marietta, Ga./The Walker School	20	Christian Pritchett	DB
60	Nick Pearson	OL	6-3	305	r-Fr.	Milton, Ga./Blessed Trinity H.S. (Kentucky)		Lawson Pritchett	LB
64	Ryan Purves	OL	6-3	300	r-So.	Marietta, Ga./Walton H.S.	64	Ryan Purves	OL
67	Joe Fusile	OL	6-6	315	r-Jr.	Richmond Hill, Ga./Richmond Hill H.S.	5	Zach Pyron	QB
68	Bobby Campbell	OL	6-3	285	Fr.	Adairsville, Ga./Adairsville H.S.	83	Blake Ragsdale	TE
70	Jameson Riggs	OL	6-6	310	Fr.	Douglasville, Ga./Hiram H.S.	16	Brody Rhodes	QB
71	Jordan Brown	OL	6-5	315	r-Jr.	Long Beach, Calif./Jireh (N.C.) Prep Acad. (UNC Charlotte)	70	Jameson Riggs	OL
72	Weston Franklin	OL	6-4	310	Sr.	Jesup, Ga./Wayne County H.S.	55	Corey Robinson II	OL
73	Patrick Screws, Jr.	OL	6-5	310	r-Fr.	Eufaula, Ala./Eufaula H.S.	27	Joshua Robinson	DL
74	Benjamin Galloway	OL	6-4	310	r-Fr.	Powder Springs, Ga./Hillgrove H.S.	91	Jaaymen Rochell	DL
76	Kai Greer	OL	6-6	280	Fr.	Charlotte, N.C./Marvin Ridge H.S.	47	Joshua Ruder	OL
77	Keylan Rutledge	OL	6-4	310	Jr.	Royston, Ga./Franklin County H.S. (Middle Tennessee)	8	Malik Rutherford	WR
78	Ethan Mackenny	OL	6-4	310	Fr.	Marietta, Ga./Lassiter H.S.	77	Keylan Rutledge	OL
79	Jordan Floyd	OL	6-6	315	Fr.	Lilburn, Ga./Parkview H.S.	59	Will Scissum	LS
80	Brett Seither	TE	6-5	240	r-Sr.	Clearwater, Fla./Clearwater Cent. Catholic H.S. (Georgia)	8	Makius Scott	DL
81	Trey Horne	WR	6-3	195	Fr.	Columbia, S.C./Raybun Gap-Nacoochee (Ga.) School	73	Patrick Screws, Jr.	OL
82	Jackson Long	TE	6-4	225	r-So.	Hendersonville, Tenn./Beech H.S. (South Florida)	80	Brett Seither	TE
83	Blake Ragsdale	TE	6-4	235	Fr.	Nashville, Tenn./Montgomery Bell Academy		Taye Seymore	DB
84	David Prince	TE	6-4	230	Fr.	Brunswick, Ga./Glynn Academy	43	David Shanahan	P
85	Jackson Hawes	TE	6-5	260	r-Sr.	Salt Lake City, Utah/Highland H.S. (Yale)	6	Rodney Shelley	DB
86	Ryland Goede	TE	6-6	255	r-Sr.	Kennesaw, Ga./Kennesaw Mountain H.S. (Mississippi St.)		Eric Singleton, Jr.	WR
87	Bailey Stockton	WR	5-11	185	r-Fr.	Bogart, Ga./Prince Avenue Christian School	18	Troy Stevenson IV	DB
88	Zeek Biggers	DL	6-6	320	Sr.	Salisbury, N.C./West Rowan H.S.	87	Bailey Stockton	WR
89	Chris Elko	WR	6-1	195	r-Fr.	Roswell, Ga./Roswell H.S.	48	Joseph Stoever	LS
90	Jordan Boyd	DL	6-3	260	Fr.	Beech Island, S.C./Silver Bluff H.S.		Trenilyas Tatum	LB
90	Jaaymen Rochell	DL	6-4	200	r-So.	Duluth, Ga./North Gwinnett H.S.			P
		LB			Fr.		40	Joshua Taylor Zion Taylor	
93	Drew Cohen		6-3	240		Milton, Ga./Milton H.S.	18	Zion Taylor Roppio Thomas	WR
94	Uche Iloh	DL	6-5	275	Fr.	Fayetteville, Ga./McIntosh H.S.		Ronnie Thomas	LS
95	Jason Moore	DL	6-2	295	r-Jr.	Hampton, Ga./Dutchtown H.S.	23	Zachary Tobe	DB
96	Shymeik Jones	DL	6-5	300	Fr.	Camden, S.C./Camden H.S.		Jordan van den Berg	DL
97	Landen Marshall	DL	6-2	285	Fr.	Andalusia, Ala./Andalusia H.S.		James Whatley	P/PK
98	Amontrae Bradford	DL	6-5	250	Fr.	Statesboro, Ga./Statesboro H.S.	54	Jordan Williams	OL
99	Jordan van den Berg	DL	6-3	305	r-Jr.	Johannesburg, S. Africa/Providence Christ. Acad. (Penn St.)	32	Sylvain Yondjouen	DL

2024 GEORGIA TECH FOOTBALL GAME NOTES GAME 12 AT NO. 6 GEORGIA • FRIDAY, NOV. 29



GAME 12 AT NO. 6 GEORGIA • FRIDAY, NOV. 29
RECORD BREAKDOWN
Current Streak Won 2 Current Home Streak Won 2 Current Road Streak Lost 1 Current Neutral Streak Won 2 Last Win 30-29 vs NC State (11/21/24) Last Home Win 30-29 vs NC State (11/21/24) Last Home Loss 31-13 vs. No. 12/11 Notre Dame (10/19/24) Last Win Away From Home 41-34 at North Carolina (10/12/24) Last Loss Away from Home 21-6 at Virginia Tech (10/27/24) Last True Road Loss 21-6 at Virginia Tech (10/27/24)
Under Key 2024
Overall 18-14 7-4 Playing at home 9-7 5-1 Playing on the road 7-7 1-3 Playing at a neutral site 2-0 1-0 In bowl games 1-0 0-0 In overtime 1-0 0-0 More than 7 days to prepare 6-3 4-0
In August
In September 3-5 1-2 In October 6-5 2-2 In November 6-4 2-0 In December 1-0 0-0 In January 0-0 0-0
Outrushing opponent
When rushing for 300 yards 3-0 1-0 When rushing for 400 yards 0-0 0-0
When rushing for 500 yards
When rushing for 600 yards 0-0 Outrushed by opponent 3-13
When allowing 300 yards rushing 0-0
Rushing yards the same
Outpassing opponent 8-8 3-3 When passing for 300 yards 2-4 1-1
Outpassed by opponent 10-5 4-1
When allowing 300 yards passing
More total offense than opponent $12-4$ $5-2$ When having 400+ total offense $8-4$ $4-1$ When having 500+ total offense $4-0$ $2-0$ When having 600+ total offense $1-0$ $0-0$ Less total offense than opponent $6-10$ $2-2$ When allowing 400+ total offense $6-9$ $3-1$ When allowing 500+ total offense $0-1$ $0-1$
•
Committing fewer turnovers 12-3 5-0 Committing more turnovers 0-8 0-3 Turnovers are even 6-3 2-1
< 30:00 of time of possession
Scoring first
Leading after the 1st quarter .9-6 .3-2 Trailing after the 1st quarter .6-6 .2-0 Tied after the 1st quarter .3-2 .2-2 Leading at halftime .11-1 .6-0 Trailing at halftime .11-1 .6-0 Trailing at halftime .10 .0-4 Tied at halftime .2-0 .1-0 Leading after the 3rd quarter .13-2 .5-0 Trailing after the 3rd quarter .4-12 .1-4 Tied at halftime .1-0 .1-0
Scoring 0-10 points 0-2 0-1 Scoring 11-20 points 0-5 0-2 Scoring 21-30 points 11-6 4-1 Scoring 31-40 points 2-1 1-0 Scoring 41-plus points 5-0 2-0
Opponent scores 0-10 points 1-0 1-0 Opponent scores 11-20 points 9-1 2-0 Opponent scores 21-30 points 6-1 3-1 Opponent scores 31-40 points 1-9 1-3 Opponent scores 41-plus points 1-3 0-0

GAMES PL	.AYE	d ai	ND S	TARTS	5 AT	GEO	RGIA	TEC
	'19	'20	'21	'22	'23	'24	TOT.	CONS.
J. Williams		10	11	12	11	11	54	18
L. Brooks	-	4	12	12	13	10	51	7
	11	3	12	12	1	11	50	11
S. Yondjouen								
D. Shanahan	-	-	12	12	13	11	48	48
M. Scott	-	-	11	12	13	11	47	36
J. Robinson	-	-	10	12	13	11	46	37
T. Tatum	-	-	10	12	12	11	45	11
Z. Biggers	-		9	12	13	11	45	36
K. Harris			12	9	13	11	44	25
W. Franklin	-	-	5	12	13	11	41	37
	-	2			13		39	
A. Boyd			6	7				27
H. Freer	-	-	4	11	13	11	39	30
M. Rutherford	-	-	3	12	13	11	39	36
C. Powell-Lee	-	-	-	12	13	11	36	36
C. Robinson II	-	-	-	12	13	11	36	36
J. Haynes	-	-	2	9	13	11	35	26
J. Fusile	-	-	-	10	13	11	34	26
	-		-	-				
R. Shelley		-	-	10	13	10	33	3
J. Moore	-	-	-	10	12	11	33	11
A. Harvey	-	-	-	9	11	11	31	14
D. Gordon	-	-	-	10	10	11	31	15
B. Best	-	-	-	4	13	11	28	26
K. Efford	-	-		4	12	9	26	2
A. Birr	-	-	-	-	12	11	23	23
	-			-	12	11	23	23
A. Janneh	-	-	-					
E. Singleton, Jr.	-	-	-	-	12	11	23	17
T. Seymore	-	-	-	-	12	10	22	-
H. King	-	-	-	-	13	9	22	2
0. Daniels	-	-	-	-	11	10	21	2
C. Alexander	-	-	-	-	12	8	20	2
C. Lane	-	-		-	7	11	18	13
J. Cruz	-	-	-	-	10	7	17	-
Z. Pyron	-	-	-	3	4	9	16	-
L. Blackburn	-	-	-	6	-	9	15	-
H. Lockett	-	-	-	3	11	-	14	-
T. Cooley	-	-	-	-	12	2	14	-
B. Seither	-	-	-	-	13	-	13	-
E. Mackenny					10	3	13	3
B. Stockton	-	-		-	2	11	13	11
K. Rutledge	-	-	-	-	-	11	11	11
R. Height	-	-	-	-	-	11	11	11
T. Butler	-	-	-	-	-	11	11	11
J. Hamilton	-	-	-	-	-	11	11	11
Z. Tobe	-		-	-		11	11	11
A. Dean	-		-	-		11	11	11
T. Alo-Tupuola	-	-			-	11	11	11
T. Gore	-	-	-	-	-	11	11	11
J. van den Berg	-	-	-	-	-	11	11	11
J. Hawes	-	-	-	-	-	10	10	4
W. Burrell	-	-	-	-	-	9	9	-
R. Goede	-	-		-	-	9	9	2
B. Galloway	-	-	-		4	4	8	-
	-	-	-		-			
H. Moore	-	-	-	-		9	9	8
C. Pritchett	-	-	-	-	-	9	9	9
S. Gibbs	-	-	-	-	-	8	8	1
A. Bradford	-	-	-	-	-	8	8	3
J. Boyd	-	-	-	-	-	8	8	1
. Canion	-	-		-		8	8	8
J. Beethum	-	-	-	-	-	8	8	3
E.J. Lightsey	-	-	-	-	-	7	7	5
C. Elko	-	-	-	-	-	7	7	6
A. Carrie	-	-	-	-	-	6	6	-
J. Brown	-	-	-	-	-	5	5	-
J. Davis		-	-	-	-	6	6	1
						4	4	
Z. Taylor	-	-	-	-	-			-
L. Harpring	-	-	-	-	-	4	4	-
A. Philo	-	-	-	-	-	4	4	3
W. Kiker	-	-	-	-	-	4	4	4
B. Hollerbach	-	-	-	-	-	3	3	-
L. Pritchett	-	-	-	-	-	3	3	-
					-	2		
	-	-	-	-			2	-
T. Maddox								
N. Chandler	-	-	-	-	-	1	1	-
	-	-	-	-	-	1	1	-

STARTS								
NAME	'19	'20	'21	'22	'23	'24	TOT.	CONS.
J. Williams	-	9	9	12	10	11	51	17
W. Franklin	-	-	-	12	13	11	36	36
J. Fusile	-	-	-	8	13	11	32	24
M. Scott	-	-	-	12	11	6	29	1
L. Brooks	-	-	-	10	12	5	27	2
Z. Biggers	-	-	-	-	13	11	24	24
J. Haynes	-	-	-	-	12	11	23	23
H. King	-	-	-	-	13	9	22	2
T. Tatum	-	-	1	4	6	11	22	11
C. Robinson II	-	-	-	12	4	5	21	5
E. Singleton, Jr.	-	-	-	-	10	11	21	17
M. Rutherford	-	-	-	1	10	8	19	1
C. Powell-Lee	-	-	-	6	2	11	19	11
A. Harvey	-	-	-	-	6	11	17	12
K. Efford	-	-	-	-	7	9	16	2
K. Rutledge	-	-	-	-	-	11	11	11
R. Height	-	-	-	-	-	11	11	11
S. Yondjouen	2	2	-	1	1	5	11	4
E. Mackenny	-	-	-	-	9	-	9	-
K. Harris	-	-	-	1	7	1	9	-
J. Hawes	-	-	-	-	-	8	8	4
W. Burrell	-	-	-	-	-	8	8	-
J. Robinson	-	-	2	-	-	6	8	-
C. Lane	-	-	-	-	1	6	7	-
T. Seymore	-	-	-	-	-	7	7	-
S. Gibbs	-	-	-	-	-	6	6	-
J. Brown	-	-	-	-	-	5	5	-
A. Boyd	-	-	-	-	2	3	5	-
J. van den Berg	-	-	-	-	-	5	5	-
Z. Pyron	-	-	-	2	-	2	4	-
R. Shelley	-	-	-	-	2	3	5	3
O. Daniels	-	-	-	-	1	3	4	1
R. Goede	-	-	-	-	-	4	4	2
A. Janneh	-	-	-	-	-	2	2	-
L. Blackburn	-	-	-	1	-	-	1	-
N. Collins	-	-	-	1	-	-	1	-
B. Seither	-	-	-	-	1	-	1	-
J. Beetham	-	-	-	-	-	1	1	-
H. Moore	-	-	-	-	-	1	1	-
T. Butler	-	-	-	-	-	1	1	-
E.J. Lightsey	-	-	-	-	-	1	1	-

Gr

GAMES PLAYED AND STARTS AT GEORGIA TECH



CAREER HIGHS AT GEORGIA TECH

CHAD ALEXANDER

Rush Attempts: 10, twice - last at North Carolina (Oct. 12, 2024) Rushing Yards: 61, at North Carolina (Oct. 12, 2024) Rushing Touchdowns: 1, at North Carolina (Oct. 12, 2024) Receptions: 2, vs No. 12/11 Notre Dame (Oct. 19, 2024) Receiving Yards: 18, vs No. 12/11 Notre Dame (Oct. 19, 2024) Longest Reception: 12, vs No. 12/11 Notre Dame (Oct. 19, 2024) Tackles: 1, 3x - last vs. No. 1Georgia (Nov. 25, 2023) Solo Tackles: 1 at No. 17 Miami (Oct. 7, 2023) Fumbles Recovered: 1 at Wake Forest (Sept. 23, 2023)

JOSH BEETHAM

Receptions: 2, at Virginia Tech (Oct. 26, 2024) Receiving Yards: 23, at Virginia Tech (Oct. 26, 2024) Longest Reception: 17, at Virginia Tech (Oct. 26, 2024)

ZEEK BIGGERS

Tackles: 9 at Wake Forest (Sept. 23, 2023) Solo Tackles: 4 vs. USF (Dec. 22, 2023 - Gasparilla Bowl) Tackles for Loss: 2.0, vs No. 12/11 Notre Dame (Oct. 19, 2024) Sacks: 0.5, twice - last vs. Bowling Green (Sept. 30, 2023) Fumbles Recovered: 1, twice - last vs Georgia St (Aug. 31, 2024) Blocked Kicks: 1, 4x - last at Virginia Tech (Oct. 26, 2024) Pass Breakups: 2 at Wake Forest (Sept. 23, 2023)

AIDAN BIRR

Field Goals Made: 3, 4x - last vs. NC State (Nov. 21, 2024) Field Goal Attempts: 4 vs. No. 1 Georgia (Nov. 25, 2023) Longest Field Goal Made: 51, at Virginia Tech (Oct. 26, 2024)

LEO BLACKBURN

Receptions: 3 vs. Duke (Oct. 8, 2022) Receiving Yards: 49 vs. Duke (Oct. 8, 2022) Longest Reception: 37 vs. Duke (Oct. 8, 2022) Receiving TDs: 1, twice - last vs. VMI (Sept. 14, 2024)

AVERY BOYD

 Rush Attempts:
 1, at No. 19/20 Louisville (Sept. 21, 2024)

 Rushing Yards:
 -2, at No. 19/20 Louisville (Sept. 21, 2024)

 Receiving Yards:
 -1, ast vs. NC State (Nov. 21, 2024)

 Receiving Yards:
 56, at Syracuse (Sept. 7, 2024)

 Receiving TDs:
 1, 3x - last vs. Receiving State (Aug. 31, 2024)

 Longest Reception:
 33 vs. VMI (Sept. 14, 2024)

JORDAN BOYD

Tackles: 3, vs. VMI (Sept. 14, 2024) Solo Tackles: 1, vs. VMI (Sept. 14, 2024)

AMONTRAE BRADFORD

Tackles: 1, twice - last at North Carolina (Oct. 12, 2024) Solo Tackles: 1, vs. VMI (Sept. 14, 2024) Blocked Kicks: 1, at Syracuse (Sept. 7, 2024)

LAMILES BROOKS

 Tackles: 9, 4x - last vs. No. 17 North Carolina (Oct. 28, 2023)

 Solo Tackles: 7 vs. Bowling Green (Sept. 30, 2023)

 Interceptions: 1, 4x - last at No. 17 Miami (FL) (Oct. 7, 2023)

 Long. Interception Return: 37 vs. Virginia (Oct. 20, 2022)

 Touchdowns: 1 vs. Virginia (Oct. 20, 2022)

 Pass Breakups: 3, at No. 17 Miami (FL) (Oct. 7, 2023)

 Fumbles Recovered: 1 vs. Virginia (Oct. 20, 2022)

WARREN BURRELL

Tackles: 6, vs Georgia State (Aug. 31, 2024) Solo Tackles: 5, twice - last at Syracuse (Sept. 7, 2024) Pass Breakups: 2, vs Georgia State (Aug. 31, 2024) Interceptions: 1, vs No. 12/11 Notre Dame (Oct. 19, 2024)

TAH'J BUTLER

 Tackles:
 5 vs. VMI (Sept. 14, 2024)

 Solo Tackles:
 4 vs. VMI (Sept. 14, 2024)

 Tackles for Loss:
 1, 3x - last vs. No. 12/11 Notre Dame (Oct. 19, 2024)

ISIAH CANION

Receptions: 2, at Virginia Tech (Oct. 26, 2024) Receiving Yards: 29, at Virginia Tech (Oct. 26, 2024) Longest Reception: 21, at Virginia Tech (Oct. 26, 2024) Rush Attempts: 8, at Virginia Tech (Oct. 26, 2024) Rushing Yards: 41 vs Georgia State (Aug. 31, 2024) Longest Rush: 30 vs Georgia State (Aug. 31, 2024) Rushing TDs: 1, vs. VMI (Sept. 14, 2024) Receptions: 1, 3x - last vs Duke (Oct. 5, 2024) Receiving Yards: 3, at Syracuse (Sept. 7, 2024) Longest Reception: 3, at Syracuse (Sept. 7, 2024)

TREY COOLEY

Rush Attempts: 13 at No. 17/19 Ole Miss (Sept. 16, 2023) Rushing Yards: 93 vs. South Carolina State (Sept. 9, 2023) Rushing TDs: 2 vs. Louisville (Sept. 1, 2023) Longest Rush: 23 vs. Louisville (Sept. 1, 2023) Receiving Yards: 61 vs. South Carolina State (Sept. 9, 2023) Receiving TDs: 1 vs. South Carolina State (Sept. 9, 2023) Longest Reception: 55 vs. South Carolina State (Sept. 9, 2023)

OMAR DANIELS

 Tackles:
 8, vs No. 4. Miami (Fla.) (Nov. 9, 2024)

 Solo Tackles:
 4, twice - last at Syracuse (Sept. 7, 2024)

 Tackles for Loss:
 1, 3x - last , vs No. 4 Miami (Fla.) (Nov. 9, 2024)

 Pass Breakups:
 1, 3x - last vs Duke (Oct. 5, 2024)

AUSTIN DEAN

Tackles: 1, 3x - last vs Duke (Oct. 5, 2024)

KYLE EFFORD

Tackles: 13 vs Georgia State (Aug. 31, 2024) Solo Tackles: 6 vs. USF (Dec. 22, 2023 - Gasparilla Bowl) Sacks: 1.0, 3x - last, vs No. 4 Miami (Fla.) (Nov. 9, 2024) Tackles for Loss: 1.0, 3x - last at Syracuse (Sept. 7, 2024) Pass Breakups: 1 vs. Syracuse (Nov. 18, 2023) Interceptions: 1 vs. Syracuse (Nov. 18, 2023)

CHRIS ELKO

Receptions: 1, vs. VMI (Sept. 14, 2024) Receiving Yards: 41, vs. VMI (Sept. 14, 2024) Longest Reception: 41, vs. VMI (Sept. 14, 2024) Tackles: 1, vs. NC State (Nov. 21, 2024)

SYEED GIBBS

Tackles: 3, twice - last vs Duke (Oct. 5, 2024) Solo Tackles: 2, twice - last at No. 19/20 Louisville (Sept. 21, 2024) Tackles for Loss: 1.0, 3x - last at North Carolina (Oct. 12, 2024) Sacks: 1, at North Carolina (Oct. 12, 2024) Forced Fumbles: 1, at North Carolina (Oct. 12, 2024) Pass Breakups: 1, vs No. 12/11 Notre Dame (Oct. 19, 2024) Blocked Kicks: 1, at No. 19/20 Louisville (Sept. 21, 2024)

RYLAND GOEDE

Receptions: 2, vs Duke (Oct. 5, 2024) Receiving Yards: 16 vs Georgia State (Aug. 31, 2024) Longest Reception: 16 vs Georgia State (Aug. 31, 2024)

DAYLON GORDON

Rush Attempts: 2, vs. VMI (Sept. 14, 2024) Rushing Yards: 5, vs. VMI (Sept. 14, 2024) Longest Rush: 3, vs. VMI (Sept. 14, 2024) Tackles: 3, at Vriginia Tech (Oct. 26, 2024) Blocked Kicks: 1 vs. Virginia (Oct. 20, 2022)

THOMAS GORE

Tackles: 1, 4x - last at No. 19/20 Louisville (Sept. 21, 2024) Tackles for Loss: 2.0, vs. NC State (Nov. 21, 2024)

JACKSON HAMILTON

Tackles: 6, vs. NC State (Nov. 21, 2024) Solo Tackles: 2, at Syracuse (Sept. 7, 2024) Tackles for Loss: 1.0, at No. 19/20 Louisville (Sept. 21, 2024)

LUKE HARPRING

Receptions: 2, at North Carolina (Oct. 12, 2024) Receiving Yards: 36, at North Carolina (Oct. 12, 2024) Longest Reception: 27, at North Carolina (Oct. 12, 2024)

KEVIN HARRIS II

Tackles: 5, vs. USF (Dec. 22, 2023 - Gasparilla Bowl) Solo Tackles: 3 vs. Bowling Green (Sept. 30, 2023) Sacks: 1.0, twice - last vs No. 10 Florida State (Aug. 24, 2024) Tackles for Loss: 1.0, twice - last vs. Bowling Green (Sept. 30, 2023)

AHMARI HARVEY

Tackles: 8, 3x - last , vs No. 4 Miami (Fla.) (Nov. 9, 2024) Solo Tackles: 6, twice - last vs No. 10 Florida State (Aug. 24, 2024) Tackles for Loss: 1, twice - last at Virginia Tech (Oct. 26, 2024) Fumbles Forced: 1, twice - last vs. VMI (Sept. 14, 2024) Fumbles Recovered: 1 vs. Virginia (Oct. 20, 2022) Pass Breakups: 2, vs. UCF (Dec. 22, 2023 - Gasparilla Bowl) Interceptions: 1, 4x - last vs Duke (Oct. 5, 2024)

JACKSON HAWES

Receptions: 2, twice - last at No. 19/20 Louisville (Sept. 21, 2024) Receiving Yards: 41 at No. 19/20 Louisville (Sept. 21, 2024) Longest Reception: 33 at No. 19/20 Louisville (Sept. 21, 2024) Longest Kick Return: 17 at No. 19/20 Louisville (Sept. 21, 2024)

JAMAL HAYNES

Rush Attempts: 19, 3x - last at North Carolina (Oct. 12, 2024) Rushing Yards: 170, at North Carolina (Oct. 12, 2024) Rushing TDs: 2, twice - last at North Carolina (Oct. 12, 2024) Longest Rush: 68, at North Carolina (Oct. 12, 2024) Receiving Yards: 56 vs. Louisville (Sept. 1, 2023) Longest Reception: 46 vs. Louisville (Sept. 1, 2023) Receiving TDs: 1, twice - last vs Duke (Oct. 5, 2024)

ROMELLO HEIGHT

Tackles: 5, at No. 19/20 Louisville (Sept. 21, 2024) Solo Tackles: 2, twice - last at Virginia Tech (Oct. 26, 2024) Tackles for Loss: 1.5, at Virginia Tech (Oct. 26, 2024) Sacks: 1.5, at Virginia Tech (Oct. 26, 2024) QB Hurries: 1, 3x - last at Virginia Tech (Oct. 26, 2024) Forced Fumbles: 1, at Virginia Tech (Oct. 26, 2024) Interceptions: 1, vs. NC State (Nov. 21, 2024)

ABDUL JANNEH JR

Receptions: 2 at Wake Forest (Sept. 23, 2023) Receiving Yards: 47 at Wake Forest (Sept. 23, 2023) Receiving TDs: 1, twice - last vs. Bowling Green (Sept. 30, 2023) Longest Reception: 60, vs No. 12/11 Notre Dame (Oct. 19, 2024) Tackles: 2, at North Carolina (Oct. 12, 2024)

WILL KIKER

Tackles: 1, at Virginia Tech (Oct. 26, 2024)

HAYNES KING

Rushing Attempts: 20, , vs No. 4 Miami (Fla.) (Nov. 9, 2024) Rushing Yards: 150 vs. Boston College (Oct. 21, 2023) Rushing TDs: 2, 3x - last at Syracuse (Sept. 7, 2024) Longest Rush: 71 vs. Boston College (Oct. 21, 2023) Pass Attempts: 41 at No. 17/19 Ole Miss (Sept. 16, 2023) Passing Yards: 348 vs. Bowling Green (Sept. 30, 2023) Passing TDs: 4, 3x - last vs. No. 17 North Carolina (Oct. 28, 2023) Longest Pass: 58 at Virginia (Nov. 4, 2023)

CHASE LANE

Receptions: 3, 3x - last at Syracuse (Sept. 7, 2024) Receiving Yards: 69 vs. Louisville (Sept. 1, 2023) Receiving TDs: 1, 3x - last vs No. 12/11 Notre Dame (Oct. 19, 2024) Longest Reception: 48 vs. Louisville (Sept. 1, 2023)

E.J. LIGHTSEY

Tackles: 6, , vs No. 4 Miami (Fla.) (Nov. 9, 2024) Tackles for Loss: 0.5, vs No. 12/11 Notre Dame (Oct. 19, 2024) Interceptions: 1, vs. NC State (Nov. 21, 2024)

HORACE LOCKETT

Tackles: 6 at Wake Forest (Sept. 23, 2023) Tackles for Loss: 1.0 at No. 17 Miami (FL) (Oct. 7, 2023)

TRELAIN MADDOX

Rush Attempts: 9, vs. VMI (Sept. 14, 2024) Rushing Yards: 53, vs. VMI (Sept. 14, 2024) Rushing TDs: 1, vs. VMI (Sept. 14, 2024) Longest Rush: 14, vs. VMI (Sept. 14, 2024) Receptions: 1, at No. 19/20 Louisville (Sept. 21, 2024) Receiving Yards: 9, at No. 19/20 Louisville (Sept. 21, 2024) Longest Reception: 9, at No. 19/20 Louisville (Sept. 21, 2024)

D.J. MOORE

Tackles: 1 at Virginia (Nov. 4, 2023) Solo Tackles: 1 at Virginia (Nov. 4, 2023)

2024 GEORGIA TECH FOOTBALL GAME NOTES GAME 12 AT NO. 6 GEORGIA • FRIDAY, NOV. 29

CAREER HIGHS AT GEORGIA TECH

JASON MOORE

Tackles: 2, 4x - last at Virginia (Nov. 4, 2023) Solo Tackles: 1, 7x - last vs No. 12/11 Notre Dame (Oct. 19, 2024) Sacks: 1.0, twice - last at North Carolina (Nov. 19, 2022) Tackles for Loss: 1.0, 3x - last vs No. 12/11 Notre Dame (Oct. 19, 2024) Fumbles Forced: 1, at Florida St. (Oct. 29, 2022) Pass Breakups: 1, at Florida St. (Oct. 29, 2022)

AARON PHILO

 Rushing Attempts: 7, vs. NC State (Nov. 21, 2024)

 Rushing Yards: 57, vs. NC State (Nov. 21, 2024)

 Longest Rush: 18, vs. NC State (Nov. 21, 2024)

 Rushing TDs: 1, vs. NC State (Nov. 21, 2024)

 Passing Attempts: 33, vs. NC State (Nov. 21, 2024)

 Passing Completions: 19, vs. NC State (Nov. 21, 2024)

 Passing Touchdowns: 1, vs. NC State (Nov. 21, 2024)

 Passing Yards: 265, vs. NC State (Nov. 21, 2024)

 Longest Pass: 57, at Virginia Tech (Oct. 26, 2024)

CLAYTON POWELL-LEE

Tackles: 14 at Florida State (Oct. 29, 2022) Solo Tackles: 7 at Florida State (Oct. 29, 2022) Tackles for Loss: 1.0 at No. 1 Georgia (Nov. 26, 2022) Fumbles Recovered: 1, 3x - last at No. 1 Georgia (Nov. 26, 2022) Interceptions: 1, twice - last vs. Louisville (Sept. 1, 2023) Pass Breakups: 2 vs. Louisville (Sept. 1, 2023) QB Hurries: 1, at Virginia Tech (Oct. 26, 2024)

CHRISTIAN PRITCHETT

Tackles: 1, 3x - last at Virginia Tech (Oct. 26, 2024)

ZACH PYRON

Rushing Attempts: 17 at Virginia Tech (Nov. 5, 2022) Rushing Yards: 66, twice - last vs. Miami (Nov. 12, 2022) Longest Rush: 20, vs No. 12/11 Notre Dame (Oct. 19, 2024) Rushing TDs: 2, vs. WII (Sept. 14, 2024) Passing Attempts: 36, vs No. 12/11 Notre Dame (Oct. 19, 2024) Passing Completions: 20, vs No. 12/11 Notre Dame (Oct. 19, 2024) Passing Yards: 269, vs No. 12/11 Notre Dame (Oct. 19, 2024) Longest Pass: 60, vs No. 12/11 Notre Dame (Oct. 19, 2024) Passing TDs: 1, 5x - last vs No. 12/11 Notre Dame (Oct. 19, 2024)

BRODY RHODES

Rushing Attempts: 2, vs. VMI (Sept. 14, 2024) Rushing Yards: 17, vs. VMI (Sept. 14, 2024) Longest Rush: 9, vs. VMI (Sept. 14, 2024)

JOSH ROBINSON

 Tackles:
 4, vs. No. 10 Florida State (Aug. 24, 2024)

 Solo Tackles:
 2 at Virginia Tech (Nov. 5, 2022)

 Tackles for Loss:
 1.0, 3x - last vs. VMI (Sept. 14, 2024)

 Pass Breakups:
 1 vs. Boston College (Oct. 21, 2023)

 Sacks:
 1.0, vs. VMI (Sept. 14, 2024)

MALIK RUTHERFORD

Receptions: 8, vs Duke (Oct. 5, 2024) Receiving Yards: 131 vs Georgia State (Aug. 31, 2024) Longest Reception: 55 vs. Louisville (Sept. 1, 2023) Receiving TDs: 2 vs. No. 17 North Carolina (Oct. 28, 2023) Rushing Attempt: 2, twice - last at North Carolina (Oct. 12, 2024) Rushing Yards: 19, at North Carolina (Oct. 12, 2024) Longest Rush: 12 vs. No. 1 Georgia (Nov. 25, 2023)

MAKIUS SCOTT

Tackles: 7 at Wake Forest (Sept. 23, 2023) Solo Tackles: 3, twice - last at Wake Forest (Sept. 23, 2023) Tackles for Loss: 1.0 at No. 13 North Carolina (Nov. 19, 2022) Fumbles Forced: 1 vs. Boston College (Oct. 21, 2023) Fumbles Recovered: 1 at Virginia Tech (Nov. 5, 2022) Pass Breakups: 1, twice - last at Clemson (Nov. 11, 2023)

BRETT SEITHER

 Receptions:
 2 vs. No. 17 North Carolina (Oct. 28, 2023)

 Receiving Yards:
 40 vs. No. 17 North Carolina (Oct. 28, 2023)

 Receiving TDs:
 2 vs. No. 17 North Carolina (Oct. 28, 2023)

 Longest Reception:
 35 vs. No. 17 North Carolina (Oct. 28, 2023)

TAYE SEYMORE

Tackles: 10, at Syracuse (Sept. 7, 2024) Solo Tackles: 6, at Syracuse (Sept. 7, 2024) Tackles for Loss: 1, twice - last vs. VMI (Sept. 14, 2024) Pass Breakups: 1, twice - last at North Carolina (Oct. 12, 2024)

DAVID SHANAHAN

Punts: 10, twice - last vs. Virginia (Oct. 20, 2022) Puntsing Yards: 430 vs. Virginia (Oct. 20, 2022) Punting Avg.: 56.5 at No. 19/20 Louisville (Sept. 21, 2024) Longest Punt: 71 at Duke (Oct. 9, 2021) RODNEY SHELLEY Tackles: 8 at Clemson (Nov. 11, 2023) Solo Tackles: 4 at Clemson (Nov. 11, 2023) Blocked Kicks: 1, at Clemson (Nov. 11, 2023) Tackles for Loss: 3.0, at Virginia Tech (Oct. 26, 2024) Pass Breakups: 2 vs. No. 1 Georgia (Nov. 25, 2023) Longest Punt Return: 26 vs. VMI (Sept. 14, 2024)

ERIC SINGLETON, JR.

Receptions: 8 vs. No. 17 North Carolina (Oct. 28, 2023) Receiving Yards: 117 vs. No. 17 North Carolina (Oct. 28, 2023) Receiving TDs: 1, 8x - last vs. Duke (Oct. 5, 2024) Longest Reception: 58 at Virginia (Nov. 4, 2023) Rushing Attempts: 6, vs. No. 4 Miami (Fla.) (Nov. 9, 2024) Rushing Yards: 35, vs. Georgia State (Aug. 31, 2024) Longest Rush: 35, vs. Georgia State (Aug. 31, 2024) Longest Kick Return: 40, vs. Duke (Oct. 5, 2024)

BAILEY STOCKTON

Receptions: 5, vs. NC State (Nov. 21, 2024) Receiving Yards: 54, vs. NC State (Nov. 21, 2024) Rushing Attempts: 1, vs. NC State (Nov. 21, 2024) Rushing Yards: 4, vs. NC State (Nov. 21, 2024) Longest Rush: 4, vs. NC State (Nov. 21, 2024) Longest Reception: 27, vs No. 4 Miami (Fla.) (Nov. 9, 2024) Longest Punt Return: 20 vs. VMI (Sept. 14, 2024) Longest Kick Return: 23 at No. 19/20 Louisville (Sept. 21, 2024)

TRENILYUS TATUM

Tackles: 8 vs. Louisville (Sept. 1, 2023) Solo Tackles: 5 vs. Boston College (Nov. 13, 2021) Sacks: 1.0, twice - last vs. VMI (Sept. 14, 2024) Tackles for Loss: 2.5, vs Georgia State (Aug. 31, 2024) Fumbles Forced: 1, twice - last at North Carolina (Oct. 12, 2024) Pass Breakups: 1 vs. Louisville (Sept. 1, 2023) Interceptions: 1, vs. NC State (Nov. 21, 2024)

JOSHUA TAYLOR

Punt Attempts: 1 at No. 17/19 Ole Miss (Sept. 16, 2023) Punt Yards: 40 at No. 17/19 Ole Miss (Sept. 16, 2023) Longest Punt: 40 at No. 17/19 Ole Miss (Sept. 16, 2023)

ZION TAYLOR

Longest Kick Return: 15, vs Duke (Oct. 5, 2024)

ZACHARY TOBE

 Tackles:
 2, vs No. 10 Florida State (Aug. 24, 2024)

 Solo Tackles:
 2, vs No. 10 Florida State (Aug. 24, 2024)

 Pass Breakups:
 2, vs. VMI (Sept. 14, 2024)

JORDAN van den BERG

 Tackles:
 3, vs Duke (Oct. 5, 2024)

 Solo Tackles:
 3, vs Duke (Oct. 5, 2024)

 Tackles for Loss:
 2.0, vs Duke (Oct. 5, 2024)

 Sacks:
 1.0, vs Duke (Oct. 5, 2024)

SYLVAIN YONDJOUEN

 $\label{eq:second} \begin{array}{l} \textbf{Tackles: 4, 3x - last vs No. 12/11 Notre Dame (Oct. 19, 2024)} \\ \textbf{Solo Tackles: 4 at UCF (Sept. 24, 2022)} \\ \textbf{Tackles for Loss: 2.5 at Virginia Tech (Oct. 26, 2024)} \\ \textbf{Sacks: 1.0, 5x - last at North Carolina (Oct. 12, 2024)} \\ \textbf{Forced Fumbles: 1 at No. 6 Notre Dame (Nov. 20, 2021)} \\ \textbf{Pass Breakups: 2, at North Carolina (Oct. 12, 2024)} \\ \textbf{QB Hurries: 2, twice - last at Virginia Tech (Oct. 26, 2024)} \\ \end{array}$



GAME 12 AT NO. 6 GEORGIA • FRIDAY, NOV. 29

STARTING LINEUPS, ETC.

	0.0		WD	WD	WB			10	•		DT
OFFENSIVE STARTERS	QB	RB	WR	WR	WR	TE	LI	LG	C	RG	RT
Florida State	King	Haynes	Singleton Jr.	Lane	Rutherford	Avery	Brown	Fusile	Franklin	Rutledge	Williams
Georgia State	King	Haynes	Singleton Jr.	Rutherford	Beetham*	Hawes	Brown	Fusile	Franklin	Rutledge	Williams
Syracuse	King	Haynes	Singleton Jr.	Rutherford	Lane	Hawes	Brown	Fusile	Franklin	Rutledge	Williams
VMI	King	Haynes	Singleton Jr.	Lane	Boyd*	Hawes	Brown	Fusile	Franklin	Rutledge	Williams
Louisville	King	Haynes	Singleton Jr.	Rutherford	Goede*	Hawes	Brown	Fusile	Franklin	Rutledge	Williams
Duke	King	Haynes	Singleton Jr.	Janneh	Lane	Goede	Robinson	Fusile	Franklin	Rutledge	Williams
North Carolina	King	Haynes	Singleton Jr.	Lane	Rutherford	Avery	Robinson	Fusile	Franklin	Rutledge	Williams
Notre Dame	Pyron	Haynes	Singleton Jr.	Rutherford	Moore*	Hawes	Robinson	Fusile	Franklin	Rutledge	Williams
Virginia Tech	Pyron	Haynes	Singleton Jr.	Rutherford	Lane	Hawes	Robinson	Fusile	Franklin	Rutledge	Williams
Miami (Fla.)	King	Haynes	Singleton Jr.	Janneh Jr.	Goede*	Hawes	Robinson	Fusile	Franklin	Rutledge	Williams
NC State	King	Haynes	Singleton Jr.	Rutherford	Goede*	Hawes	Robinson	Fusile	Franklin	Rutledge	Williams
Georgia											

*Tight End

DEFENSIVE STARTERS	DE	DT (NOSE)	DT	DE (RUSH)	LB	LB	NIC	SS	FS	CB	CB
Florida State	Yondjouen	Biggers	Scott	Height	Efford	Tatum	Daniels	Brooks	Powell-Lee	Harvey	Burrell
Georgia State	Robinson	Biggers	Scott	Height	Efford	Tatum	Daniels	Brooks	Powell-Lee	Harvey	Burrell
Syracuse	Robinson	Biggers	Scott	Height	Efford	Tatum	Harris*	Brooks	Powell-Lee	Harvey	Burrell
VMI	Robinson	Biggers	Scott	Height	Efford	Tatum	Gibbs	Seymore	Powell-Lee	Harvey	Burrell
Louisville	Robinson	Biggers	Scott	Height	Efford	Tatum	Gibbs	Seymore	Powell-Lee	Harvey	Burrell
Duke	Robinson	Biggers	van den Berg	Height	Efford	Tatum	Gibbs	Seymore	Powell-Lee	Harvey	Burrell
North Carolina	Robinson	Biggers	van den Berg	Height	Efford	Tatum	Gibbs	Seymore	Powell-Lee	Harvey	Burrell
Notre Dame	Yondjouen	Biggers	van den Berg	Height	Butler	Tatum	Gibbs	Seymore	Powell-Lee	Harvey	Burrell
Virginia Tech	Yondjouen	Biggers	van den Berg	Height	Lightsey	Tatum	Gibbs	Seymore	Powell-Lee	Harvey	Shelley
Miami (Fla.)	Yondjouen	Biggers	van den Berg	Height	Efford	Tatum	Brooks	Seymore	Powell-Lee	Harvey	Shelley
NC State	Yondjouen	Biggers	Scott	Height	Efford	Tatum	Daniels	Brooks	Powell-Lee	Harvey	Shelley
Georgia											

*Outside Linebacker

GAME INFORMATION

	TECH Captains	COIN Toss	GT Ko/Rec.	GT 1ST OFF. PLAY	GT 1ST POSSESSION	OPP. 1ST POSSESSION	KICKOFF TIME	GAME LENGTH	GT HELMET	GT JERSEY	GT Pants
Florida State	King, Franklin, Biggers, Efford	GT	ko	Haynes 14-yd Rush	Touchdown	Touchdown	12:09	2:59	White	White	White
Georgia State	Fusile, Rutherford, Brooks, Scott	GT	ko	Haynes 1-yd Rush	Punt	Punt	8:05	3:11	White	White	White
Syracuse	Powell-Lee, Harris Haynes, Janneh, Lane	GT	ko	Haynes -1-yd Rush	Touchdown	Touchdown	12:03	3:21	Gold	White	Gold
VMI	Hawes, Janneh, Burrell	VMI	ko	Haynes -7 yd Rush	Punt	Punt	3:32	3:03	Gold	White	White
Louisville	van den Berg, Boyd Harvey, Rutledge	GT	rec.	Incomplete Pass King to Singleton Jr.	Punt	Blocked FG	3:35	3:30	Gold	White	Navy
Duke	Fusile, J. Moore Freer	DUKE	rec.	Haynes 11-yd Rush	Touchdown	Punt	8:06	3:04	Gold	White	Gold
North Carolina	Haynes, Height Singleton, Seymore	UNC	rec.	11-yd Pass King to Boyd	Punt	Fumble	12:11	3:33	White	White	Gold
Notre Dame	Scissum, Yondjouen Williams, Boyd, Brooks	GT	ko	1-yd Pass Pyron to Singleton Jr.	Punt	Punt	3:35	3:16	White	White	White
Virginia Tech	Robinson III, Gore	GT	ko	Incomplete Pass Pyron to Lane	Field Goal	Punt	12:05	3:17	Gold	White	Gold
Miami (Fla.)	Haynes, King Efford, Tatum	MIA	rec.	Singleton -1-yd Rush	Touchdown	Touchdown	12:08	3:33	Gold	White	Navy
NC State	Brooks, Yondjouen Williams, Boyd	NCST	rec.	5-yd pass King to Rutherford	Punt	Punt	7:36	3:35	White	White	White

TURNOVERS GEORGIA TECH TAKEAWAYS

						PTS.
NO.	OPP.	QTR	TURNOVER	DEFENDER(S)	LED TO	OFF
1	GSU	1st	Fumble	Zeek Biggers (FR)/No FF	Touchdown	7
2.	VMI	1st	Fumble	Ahmari Harvey (FF)/Powell-Lee (FR)	FG	3
3.	Duke	4th	Interception	Ahmari Harvey (15-yd return)	End of Game	0
4.	UNC	1st	Fumble	Syeed Gibbs (FF)/van den Berg (FR)	Touchdown	7
5.	UNC	4th	Fumble	Trenilyas Tatum (FF)/Harvey (FR)	Missed FG	0
6.	ND	1st	Interception	Warren Burrell (27-yd return)	Touchdown	7
7.	MIA	4th	Fumble	Romello Height (FF)/van den Berg (FR)	End of Game	0
8.	NCST	1st	Interception	E.J. Lightsey (21-yd return)	Touchdown*	7
9.	NCST	2nd	Interception	Trenilyas Tatum (9-yd return)	End of Half	0
10.	NCST	4th	Interception	Romello Height (16-yd return)	Touchdown	7
* Defe	ensive tou	chdown			Points	38

GEORGIA TECH GIVEAWAYS

NO.	OPP.	QTR	TURNOVER	OFFENSIVE PLAYER	LED TO	PTS. OFF
NU.		ųin	TUNNUVEN	UFFENSIVE FLATEN		ULL
1.	GSU	3rd	Interception	Haynes King	Touchdown	6
2.	LOU	1st	Fumble	Haynes King	Touchdown*	7
3.	ND	4th	Interception	Zach Pyron	FG	3
4.	ND	4th	Interception	Zach Pyron	Touchdown*	7
5.	VT	3rd	Interception	Zach Pyron	Touchdown	7
6.	VT	4th	Interception	Aaron Philo	End of Game	0
7.	NCST	4th	Interception	Aaron Philo	Interception	0
* Defe	ensive tou	chdown			Points	30

2024 GEORGIA TECH FOOTBALL GAME NOTES GAME 12 AT NO. 6 GEORGIA • FRIDAY, NOV. 29

DRIVES													
DRIVE CHART											DISPLAYE	D GEORGIA TEC	H/OPPONENT
			FGs	FGs								80+yard	3 and
	Possessions	TDs	Made	Missed	Fum.	Int.	Safety	Punt	Downs	Half	Game	Drives	Out
Florida State	7/7	3/2	1/2	1/0	0/0	0/0	0/0	2/2	0/1	0/0	0/0	1/1	2/0
Georgia State	10/10	5/1	0/2	0/0	0/1	1/0	0/0	3/3	0/2	0/1	1/0	0/1	0/2
Syracuse	10/9	4/4	0/1	1/1	0/0	0/0	0/0	4/2	1/0	0/0	0/1	0/1	2/0
VMI	13/13	8/1	1/0	0/0	0/1	0/0	0/0	3/10	0/0	0/1	1/0	0/0	1/9
Louisville	10/8	2/2	1/1	2/1	1/0	0/0	0/1	2/2	2/0	0/0	0/1	0/0	2/0
Duke	11/10	3/2	1/0	0/1	0/0	0/1	0/0	5/5	0/1	1/0	1/0	1/1	2/3
North Carolina	13/12	5/4	2/2	1/1	0/2	0/0	0/0	5/2	0/1	0/0	0/1	0/0	4/1
Notre Dame	11/11	2/3	0/1	1/1	0/0	2/1	0/0	4/2	2/1	0/1	0/1	1/0	2/1
Virginia Tech	14/15	0/3	2/0	0/1	0/0	2/0	0/0	7/10	3/0	0/0	0/1	0/0	5/7
Miami (Fla.)	11/10	4/3	0/1	0/0	0/1	0/0	0/0	5/2	0/3	1/0	1/0	1/1	4/0
NC State	13/14	2/4	3/0	0/1	0/0	1/3	0/0	5/5	1/1	1/0	0/0	0/0	2/4
Georgia													
TOTALS	123/119	38/29	11/10	6/7	1/5	6/5	0/1	43/43	9/13	3/3	4/5	4/5	26/27

Georgia								
TOTALS				123/119 38/29	11/10 6/7		1/5	6
GEORG				CORING DRIVES				
	QTR	TD	FG	PLAYERS	PLAY	PL	YDS	TIME
1. FSU	1	Х		Zach Pyron	1-yd rush	6	79	3:24
	2	Х		Jamal Haynes	1-yd rush	14	75	7:53
	4	Х		Jamal Haynes	2-yd rush	11	89	6:22
	4		Х	Aidan Birr	44-yd FG	12	49	6:33
2. GSU	1	Х		Jamal Haynes	1-yd rush	6	20	2:34
	2	Х		Haynes King	2-yd rush	11	75	3:45
	3	Х		Eric Singleton Jr	35-yd rush	4	65	1:59
	3	Х		M. Rutherford from H. King	52-yd pass	1	52	0:08
	4	Х		A. Boyd from H. King	22-yd pass	9	75	4:28
3. SYR	1	Х		Haynes King	21-yd rush	10	75	4:29
	2	Х		Haynes King	26-yd rush	4	75	1:40
	4	Х		C. Lane from H. King	4-yd pass	12	75	3:31
	4	Х		Jamal Haynes	15-yd rush	9	56	2:35
4. VMI	1		Х	Aidan Birr	28-yd FG	8	50	2:14
	1	Х		M. Rutherford from H. King	35-yd pass	2	50	0:41
	1	Х		Zach Pyron	1-yd rush	7	73	3:13
	2	Х		Zach Pyron	1-yd rush	6	55	2:41
	2	Х		E. Singleton Jr. from H. Kin	g 14-yd pass	4	42	1:10
	2	Х		A. Boyd from H. King	33-yd pass	5	73	0:53
	3	Х		Trelain Maddox	3-yd rush	5	60	2:17
	3	Х		L. Blackburn from Z. Pyron	24-yd pass	3	40	1:19
	4	Х		Anthony Carrie	2-yd rush	7	65	2:05
5. LOU	1	Х		Haynes King	23-yd rush	6	65	2:34
	2	Х		Jamal Haynes	1-yd rush	10	75	1:52
	3		Х	Aidan Birr	26-yd FG	16	67	7:22
6. Duke	1	Х		Zach Pyron	2-yd rush	12	60	6:16
	2		Х	Aidan Birr	23-yd FG	13	62	5:23
	4	Х		J. Haynes from H. King	3-yd pass	14	85	7:07
	4	Х		E. Singleton Jr. from H. Kin	g 9-yd pass	7	70	3:13
7. UNC	1	Х		Chad Alexander	2-yd rush	6	38	2:50
	2		Х	Aidan Birr	26-yd FG	13	66	6:26
	2	Х		Haynes King	20-yd rush	8	62	3:31
	2		Х	Aidan Birr	29-yd FG	5	63	0:31
	3	Х		Haynes King	7-yd rush	8	67	4:19
	4	Х		Jamal Haynes	4-yd rush	10	75	4:52
	4	Х		Jamal Haynes	68-yd rush	2	75	0:28
8. ND	1	Х		Jamal Haynes	1-vd rush	13	71	7:06
	4	Х		C. Lane from Z. Pyron	6-yd pass	9	80	2:08
9. VT	1		Х	Aidan Birr	34-yd FG	12	59	5:52
	2		Х	Aidan Birr	51-yd FG	9	36	3:51
10. MIA	1	Х		Jamal Haynes	16-yd rush	4	85	2:06
	2	Х		M. Rutherford from H. King		17	75	10:45
	3.	Х		C. Lane from A. Philo	15-yd pass	8	61	4:27
	4.	Х		Haynes King	5-yd rush	9	75	4:34
11. NCST	2		Х	Aidan Birr	44-yd FG	10	49	4:58
	2		X	Aidan Birr	41-yd FG	11	43	6:17
	3		X	Aidan Birr	45-yd FG	7	60	3:34
	4	Х		Haynes King	3-yd rush	1	3	0:04
	4	Х		Aaron Philo	18-yd rush	7	75	1:08
								-

0	/1		43/4	3 9/13	3/3	4/5	4/5	26	6/27
OPPON				NG DRIVES					
-	QTF	R TD	FG	PLAYERS		PLAY	PL	YDS	TI
1. FSU	1	Х	Х	L.Toafili		28-yd rush	7	75	4:
	2		Х	R.Fitzgerald		52-yd FG	8	41	5:
	2		Х	R.Fitzgerald		59-yd FG	9	34	3:
	4	Х		R. Williams		1-yd rush	15	84	8:
2. GSU	2		Х	L. Rickman		21-yd FG	16	87	8:
	3		Х	L. Rickman		47-yd FG	6	45	1:
	3	Х		D. Fleming from	C. Veilleux	24-yd pass	9	68	4:
3. SYR	1	Х		T. Pena from K. N	AcCord	11-yd pass	7	75	2:
	2	Х		T. Pena from K. N	AcCord	11-yd pass	7	70	3:
	2	Х		0. Gadsden from	K. McCord	20-yd pass	9	89	4:
	3.		Х	B.Denaburg		33-yd FG	15	65	6:
	4.	Х		0. Gadsden from	K. McCord	17-yd pass	7	32	4:
4. VMI	4	Х		E. Horne from B.	Hammonds	2-yd pass	10	75	9:
5. LOU	2	Х		C. Bell from T. Sh	ough	37-yd pass	7	71	3:
	2		Х	B. Travelstead	0	27-yd FG	11	75	1:
	3	Х		J. Brooks from T.	Shough	57-yd pass	3	75	1:
6. Duke	2	Х		E. Pancol from M	. Murphy	20-yd pass	7	50	2:
	3	Х		S. Hagans from M	Л. Murphy	65-yd pass	1	65	0:
7. UNC	1	Х		J. Criswell		1-yd rush	3	78	1:
	2	Х		J. Jones from J.	Criswell	4-yd pass	4	75	1:
	3		Х	N. Burnette		50-yd FG	9	28	3:
	4	Х		J. Criswell		1-yd rush	13	68	5:
	4		Х	N. Burnette		26-yd FG	9	56	1:
8. ND	2	Х		R. Leonard		1-yd rush	14	75	8:
	2	Х		R. Leonard		12-yd rush	5	68	2:
	3	Х		J. Love		1-yd rush	6	60	3:
	4		Х	Z. Yoakam		42-yd FG	11	32	3:
9. VT	2	Х		B. Gosnell from k	C. Drones	20-yd pass	4	72	1:
	2	Х		K. Drones from J	. Lane	6-yd pass	9	75	3:
	3	Х		K. Drones		1-yd rush	5	42	1:
10. MIA	1	Х		E. Arroyo from C.	Ward	74-yd pass	2	75	:5
	1		Х	A. Borregales		41-yd FG	8	44	2:
	3	Х		I. Horton from C.	Ward	8-yd pass	9	83	3:
	4	Х		Z. Restrepo from	C. Ward	38-yd pass	7	78	2:
11. NCST	1	Х		C. Bailey		16-yd rush	9	75	4:
	4	Х		C. Bailey		28-yd rush	7	75	4:
	4	Х		C. Bailey		1-yd rush	6	75	2:
	4	Х		H. Smothers		53-yd rush	4	72	1:

TOUCHDOWN DRIVES SUMMA	RY GT	OPP
Touchdown plays of 20-plus yards	11	12
Touchdown plays of 50-plus yards	2	4
Touchdown drives of 80-plus yards	4	3
Touchdown drives of 90-plus yards	-	-
Touchdown drives of 20 yards or less	2	-
Touchdown drives of 5:00 or more	6	4
Touchdown drives of 7:00 or more	4	3
Touchdown drives of 3:00 or less	21	11
Touchdown drives of 2:00 or less	11	8
Touchdown drives of 1:00 or less	5	4
Touchdown drives of 5 plays or less	11	9
Touchdown drives of 10 plays or more	11	4
Touchdown drives of 1 play	2	1
	does not include special teams or o	lefensive touchdowns

Gr

ĴΕ(DRGIA TECH	BIG PLAYS (20+ YARDS)		* Touchd	lown		PON
IO .	OPPONENT	PLAYER(S)	PLAY	DOWN-DIST	YDS	NO.	OPPO
	Florida State	Malik Rutherford from Haynes King	Pass	1-10	42	1.	Florida
		Jamal Haynes	Rush	1-10	36	2.	
		Chase Lane from Haynes King	Pass	2-10	20	3.	
		Haynes King	Rush	2-5	21	4.	Georgia
	Georgia State	Malik Rutherford from Haynes King	Pass	1-10	20	5.	
		Jamal Haynes	Rush	1-10	35	6.	
		Haynes King	Rush	2-10	28	7.	
		Eric Singleton Jr	Rush	1-10	35*	8.	
		Malik Rutherford from Haynes King	Pass	1-10	52*	9.	
0.		Avery Boyd from Haynes King	Pass	2-14	22*	10.	Syracu
1.		Anthony Carrie	Rush	2-6	30	11.	Oyracu
2.	Syracuse	Haynes King	Rush	2-2	21*	12.	
3.		Eric Singleton Jr. from Haynes King	Pass	1-10	45	13.	
4.		Avery Boyd from Haynes King	Pass	3-6	20	13.	
D.	VMI	Chase Lane from Haynes King	Pass	1-10	22	14.	
5.		Malik Rutherford from Haynes King	Pass	1-10	35*		
7.		Eric Singleton Jr. from Haynes King	Pass	1-10	50	16.	
В.		Chase Lane from Haynes King	Pass	1-10	32	17.	
9.		Avery Boyd from Haynes King	Pass	1-10	33*	18.	VMI
0.		Leo Blackburn from Zach Pyron	Pass	2-7	24*	19.	Louisvi
1.		Anthony Carrie	Rush	2-9	29	20.	
2.		Chris Elko from Aaron Philo	Pass	4-8	41	21.	
3.	Louisville	Haynes King	Rush	3-1	23*	22.	
4.		Malik Rutherford from Haynes King	Pass	1-10	45	23.	Duke
5.		Eric Singleton Jr. from Haynes King	Pass	2-14	51	24.	
б.		Avery Boyd from Haynes King	Pass	2-10	28	25.	
7.		Haynes King	Rush	2-12	26	26.	
3.		Jackson Hawes from Haynes King	Pass	3-10	33	27.	North (
9	Duke	Jamal Haynes	Rush	2-7	39	28.	
).		Malik Rutherford from Haynes King	Pass	2-5	24	29.	
1.		Chad Alexander	Rush	1-10	22	30.	
2.	North Carolina	Chad Alexander	Rush	3-6	28	31.	
3.		Haynes King	Rush	1-10	20*	32.	Notre [
1.		Jamal Haynes	Rush	1-10	37	33.	NULCL
5.		Luke Harpring from Haynes King	Pass	2-5	27	34.	
<u>3.</u>	Natur Da	Jamal Haynes	Rush	2-3	68*	<u>34.</u> 35.	Vicala
7.	Notre Dame	Jackson Hawes from Zach Pyron	Pass	3-7	20		Virginia
3.		Avery Boyd from Zach Pyron	Pass	1-10	25	36.	
9.		Abdul Janneh from Zach Pyron	Pass	1-10	60	37.	
0.		Zach Pyron Daileu Charlithea faran Zach Duran	Rush	4-10 4-7	20	38.	
1.	10 · · · T ·	Bailey Stockton from Zach Pyron	Pass		22	39.	Miami
2.	Virginia Tech	Eric Singleton Jr. from Aaron Philo	Pass	3-15	22	40.	
3.		Eric Singleton Jr. from Aaron Philo	Pass	1-10	57	41.	
4.		Malik Rutherford from Aaron Philo	Pass	1-10	21	42.	
5.		Isiah Canion from Aaron Philo	Pass	2-8	21	43.	
6.		Avery Boyd from Aaron Philo	Pass	1-10	24	44.	NC Sta
7.	Miami (Fla.)	Jamal Haynes	Rush	2-11	65	45.	
8.		Chad Alexander	Rush	2-9	21	46.	
9.		Haynes King	Rush	1-10	30	47.	
).		Bailey Stockton from Aaron Philo	Pass	3-18	27	48.	
	NC State	Jackson Hawes from Aaron Philo	Pass	2-10	20	49.	
2.		Eric Singleton from Aaron Philo	Pass	3-3	49	-+3.	
3.		Avery Boyd from Aaron Philo	Pass	1-10	23		
4.		Eric Singleton from Aaron Philo	Pass	2-6	38	1	

		i PLAYS (20+ YARDS)		* Touchd	
<u>NO.</u>		PLAYER(S)	PLAY	DOWN-DIST	YDS
1.	Florida State	L. Toafili	Rush	1-10	28*
2.		L. Toafili. from D.J. Uiagalelei	Pass	3-5	21
<u>3.</u>		J. Douglas from D.J. Uiagalelei	Pass	4-7	20
4.	Georgia State	S. Wilkerson	Rush	2-10	41
5.		T. Williams from C. Veilleux	Pass	4-2	24
6.		F. Brock	Rush	2-3	23
7.		D. Fleming from C. Veilleux	Pass	1-10	24*
8.		M. Dukes	Rush	1-15	21
9.		D. Fleming from C. Veilleux	Pass	1-10	28
10.	Syracuse	W. Nixon from K. McCord	Pass	2-4	20
11.		L. Allen from K. McCord	Pass	3-10	28
12.		T. Pena from K. McCord	Pass	1-10	21
13.		T. Pena from K. McCord	Pass	3-15	32
14.		O. Gadsdden from K. McCord	Pass	1-10	32
15.		O. Gadsdden from K. McCord	Pass	3-2	20*
16.		U. Hatcher from K. McCord	Pass	1-20	30
17.		L. Allen	Rush	2-6	24
18.	VMI	O. Sweeney from B. Hammonds	Pass	1-10	34
19.	Louisville	J. Brooks from T. Shough	Pass	1-10	42
20.		C. Bell from T. Shough	Pass	2-10	37*
21.		C. Bell from T. Shough	Pass	3-9	45
22.		J. Brooks from T. Shough	Pass	2-10	57*
23.	Duke	E. Pancol from M. Murphy	Pass	3-4	26
24.		E. Pancol from M. Murphy	Pass	1-10	30*
25.		S. Thomas	Rush	2-11	20
26.		S. Hagans from M. Murphy	Pass	1-10	65*
27.	North Carolina	K.Paysour from J. Criswell	Pass	3-5	24
28.		J. Jones from J. Criswell	Pass	1-10	53
29.		O. Hampton	Rush	1-10	71
30.		J. Shipp from J. Criswell	Pass	1-10	22
31.		J. Criswell	Rush	1-10	20
32.	Notre Dame	J. Love from R. Leonard	Pass	1-10	25
33.		J.Greathousefrom R. Leonard	Pass	1-10	28
34.		J. Love	Rush	1-10	23
35.	Virginia Tech	B. Gosnell from K. Drones	Pass	1-10	31
36.		B. Gosnell from K. Drones	Pass	1-10	20
37.		B. Tuten	Rush	1-10	41
38.		S. Gosnell from K. Drones	Pass	1-10	28
39.	Miami (Fla.)	E. Arroyo from C. Ward	Pass	2-9	74*
40.		X. Restrepo from C. Ward	Pass	2-6	21
41.		J. George from C. Ward	Pass	1-10	23
42.		J. George from C. Ward	Pass	1-10	22
43.	NOOL	X. Restrepo from C. Ward	Pass	1-10	38
44.	NC State	J. Waters from C. Bailey	Pass	2-9	24
45.		C. Bailey	Rush	2-4	28*
46.		C. Bailey	Rush	1-10	31
47.		K.Raphael	Rush	2-11	25
48.		H.Smothers	Rush	3-2 1-10	53* 28
49.		D. Collins from C. Bailey	Pass	1-10	20

BIG PLAYS FR	IOM SCRIMM	AGE SUMM	ARY						
RUSH/CATCH	20-29	30-39	40-49	50-59	60-69	70-79	80-89	90-99	TOTAL
Eric Singleton Jr	1(0/1)	2 (1/1)	2 (0/2)	3 (0/3)	-	-	-	-	8
Haynes King	6 (6/0)	1(1/0)	-	-	-	-	-	-	7
Avery Boyd	6 (0/6)	1 (0/1)	-	-	-	-	-	-	7
Malik Rutherford	3 (0/3)	1 (0/1)	2 (0/2)	1 (0/1)	-	-	-	-	7
Jamal Haynes	-	4 (4/0)	-	-	2 (2/0)	-	-	-	6
Chase Lane	2 (0/2)	1 (0/1)	-	-	-	-	-	-	3
Chad Alexander	3 (3/0)	-	-	-	-	-	-	-	3
Jackson Hawes	2(0/2)	1 (0/1)	-	-	-	-	-	-	3
Anthony Carrie	1 (1/0)	1 (1/0)	-	-	-	-	-	-	2
Bailey Stockton	2 (0/2)	-	-	-	-	-	-	-	2
Leo Blackburn	1 (0/1)	-	-	-	-	-	-	-	1
Chris Elko	-	-	1(0/1)	-	-	-	-	-	1
Luke Harpring	1 (0/1)	-	-	-	-	-	-	-	1
Zach Pyron	1(1/0)	-	-	-	-	-	-	-	1
Abdul Janneh	-	-	-	-	1 (0/1)	-	-	-	1
Isiah Canion	1(0/1)	-	-	-	-	-	-	-	1
Totals	30 (11/19)	12 (7/5)	5 (0/5)	4 (0/4)	3 (2/1)	-	-	-	54
Opponents	30 (9/21)	8 (1/7)	4 (2/2)	3 (1/2)	1 (0/1)	2 (1/1)	-	-	49
PASSING	20-29	30-39	40-49	50-59	60-69	70-79	80-89	90-99	TOTAL
Haynes King	8	4	3	3	-	-	-	-	18
Aaron Philo	7	1	2	1	-	-	-	-	7
Zach Pyron	4	-	-	-	1	-	-	-	5
Totals	19	5	5	4	1	-	-	-	34
Opponents	20	7	1	1	1	1	-	-	31

Gr -

THE LAST TIME IT HAPPENED ...

TEAM

IEAM	GEORGIA TECH	OPPONENT
Scored 50 Points	Sept. 14, 2024 vs. VMI (59)	Nov. 20, 2021 by No. 6 Notre Dame (55)
Scored 50 Points, ACC Game	Nov. 28, 2020 vs. Duke (56)	Oct. 2, 2021 by Pitt (52)
Scored 35 Points, Half	Sept. 14, 2024 vs. VMI (38/1st)	Nov. 20, 2021 by No. 6 Notre Dame (45/1st)
Scored 28 Points, Quarter	Sept. 1, 2023 vs. Louisville (28/2nd)	Oct. 17, 2020 by No. 1 Clemson (2nd/35)
Scored 0 Points	Sept. 10, 2022 vs. No. 20/17 Ole Miss	Sept. 1, 2018 by Alcorn State
Scored 0 Points, Half	Oct. 7, 2023 vs. No. 17 Miami (Fla.)	Sept. 14, 2024 by VMI (1st)
Overcame 10-Point Deficit, Win	Dec. 22, 2023 vs. UCF (17-3)	Sept. 1, 2023 by Louisville (28-13)
Overcame 10-Point Halftime Deficit, Win	Nov. 19, 2022 vs. No. 13/11 North Carolina (17-7)	Sept. 1, 2023 by Louisville (28-13)
40-Point Margin of Victory	Sept. 14, 2024 vs. VMI (59-7)	Sept. 10, 2022 by No. 20/17 Ole Miss (42-0)
30-39-Point Margin of Victory	Sept. 9, 2023 vs. South Carolina State (48-13)	Sept. 5, 2022 by No. 4 Clemson (41-10)
Scored 30 Points or more, Loss	Nov. 13, 2021 vs. Boston College (30)	Oct. 12, 2024 by North Carolina (34)
Scored fewer than 10 Points, Win	Nov. 11, 2006 at North Carolina (7-0)	Dec. 2, 2006 by Wake Forest (9-6)
7 Touchdowns	Sept. 14, 2024 vs. VMI (8)	Nov. 20, 2021 by No. 6 Notre Dame (7)
0 Touchdowns	Oct. 26, 2024 at Virginia Tech	Sept. 1, 2018 by Alcorn State
5+ Rushing Touchdowns	Oct. 12, 2024 at North Carolina (5)	Sept. 16, 2023 by No. 17/19 Ole Miss (5)
4+ Passing Touchdowns	Sept. 14, 2024 vs. VMI (4)	Oct. 23, 2021 by Virginia (4)
Interception Return for TD	Nov. 21, 2024 vs. NC State; E.J. Lightsey (21 yards)	Oct. 19, 2024 by No. 12/11 Notre Dame; A. Shuler (36 yards
	(CJ Bailey pass)	(Zach Pyron pass)
Fumble Return for TD	Nov. 6, 2021 at Miami (Fla.); Jaylon King (40 yds)	Sept. 21, 2024 by No. 19/20 Louisville; Ramon Puryear (0 yds)
Punt Return for TD	Sept. 10, 2009 vs. Clemson; Jerrard Tarrant (85 yards)	Oct. 12, 2024 by North Carolina; Alijah Huzzie (69 yards)
Blocked Punt Return for TD	Sept. 27, 1997 vs. Clemson	Sept. 24, 2022 by UCF
	Block: Ajenavi Eziemefe; Rec: Djay Jones	Block: Jarvis Ware; Rec: Quadric Bullard
Kickoff Return for TD	Nov. 13, 2021 vs. Boston College;	Sept. 8, 2018 by USF; Terrence Horne (98 yards)
	Jahmyr Gibbs (98-yard return)	Sept. 8, 2018 by USF; Terrence Horne (97 yards)
2 Non-Offensive TDs	Nov. 8, 2014 at NC State (INT return, fumble return)	Sept. 21, 2024 by No. 19/20 Louisville (FG Block return; Fumble return)
4 Field Goals Made	Oct. 1, 2022 at No. 24 Pitt (4)	Oct. 30, 2021 by Virginia Tech (4)
3 Field Goals Missed	Sept. 4, 2021 vs. Northern Illinois (3)	Oct. 19, 2019 by Miami (3)
5 Field Goals Attempted	Dec. 31, 2011 vs. Utah (5)	Nov. 17, 2007 by North Carolina (5)
50-yard Field Goal Made	Oct. 26, 2024 at Virginia Tech (Aidan Birr, 51 yards)	Oct. 12, 2024 by North Carolina (Noah Burnette, 50 yards)
Missed PAT	Oct. 21, 2023 by Boston College	Nov. 18, 2023 by Syracuse
Missed more than 1 PAT	Nov. 3, 2012 at Maryland (2)	Nov. 5, 1977 by Notre Dame (2)
Made 2-Point Conversion	Oct. 28, 2023 vs. No. 17 UNC (M. Rutherford from H. King)	Nov. 21, 2024 by NC State (CJ Bailey rush)
Failed 2-Point Conversion	Oct. 29, 2024 vs. No. 12/11 Notre Dame	Nov. 9, 2024 by No. 4 Miami (C. Ward pass failed)
	(Zach Pyron pass failed)	Nov. 9, 2024 by No. 4 Ivitariti (C. Wald pass failed)
Two+ 2-Point Conversions Att.	Nov. 5, 2022 at Virginia Tech (2, 2 failed)	Nov. 11, 2017 by No. 17 Virginia Tech (2, 2 failed)
Defensive Extra Point Scored	Nov. 6, 2021 at Miami (Fla.)	None recorded
Delensive Extra Politi Scoreu		None recorded
Described Cofety	Juanyeh Thomas 100-yard INT return (Tyler Van Dyke pass)	Nov. 28, 2020 by Duke
Recorded Safety	Sept. 21, 2024 at No. 19/20 Louisville	
Disalasi Pisti Ossi	QB (Tyler Shough) fell in endzone	GT fumbled a punt return into the endzone
Blocked Field Goal	Oct. 26, 2024 at Virginia Tech	Oct. 29, 2024 by No. 12/11 Notre Dame
	Zeek Biggers blocked John Love's attempt	Bryce Young blocked Aidan Birr's attempt
Blocked PAT	Nov. 5, 2022 at Virginia Tech (D'Quon Douse)	Oct. 23, 2021 at Virginia (N. Taylor)
Blocked Punt	Sept. 7, 2024 at Syracuse	Sept. 24, 2022 by UCF
	Amontrae Bradford blocked punt of J.Stonehouse	Jarvis Ware blocked punt of David Shanahan
Blocked 2 Kicks/Punts	Sept. 7, 2024 at Syracuse (field goal/punt)	Sept. 5, 2022 by No. 4 Clemson (2 punts)
30+ First Downs	Sept. 14, 2024 vs. VMI (30)	Oct. 29, 2022 by Florida State (32)
10 (or fewer) First Downs	Nov. 27, 2021 vs. No. 1 Georgia (9)	Sept. 14, 2024 by VMI (5)
500-599 Yards Total Offense	Oct. 12, 2024 at North Carolina (505)	Sept. 7, 2024 by Syracuse (515)
600+ Yards Total Offense	Oct. 28, 2023 vs. No. 17 North Carolina (635)	Oct. 29, 2022 by Florida State (642)
< 200 Yards Total Offense	Nov. 16, 2019 vs. Virginia Tech (134)	Sept. 14, 2024 by VMI (104)
< 100 Yards Total Offense	Nov. 18, 1961 at Alabama (96)	Oct. 9, 2004 by Maryland (82)
300+ Yards Total Offense, Half	Sept. 14, 2024 vs. VMI (363/1st)	Sept. 7, 2024 by Syracuse (334/1st)
< 50 Yards Total Offense, Half	Oct. 29, 2022 at Florida State (24/1st)	Sept. 14, 2024 by VMI (35/1st)
90 Offensive Plays	Sept. 4, 2017 vs. No. 25/24 Tennessee (20T) (96)	Oct. 9, 2021 by Duke (91)
50 (or fewer) Offensive Plays	Nov. 2, 2019 vs. Pitt (50)	Sept. 21, 2024 by No. 19/20 Louisville (46)
300-399 Yards Rushing	Oct. 12, 2024 at North Carolina (371)	Oct. 21, 2023 by Boston College (308)
400+ Yards Rushing	Nov. 3, 2018 at North Carolina (461)	Aug. 29, 2019 by No. 1 Clemson (411)
50 Yards (or less) Rushing	Nov. 27, 2004 at Georgia (24)	Sept. 14, 2024 by VMI (12)
0 Yards (or less) Rushing	1968 (two times – vs. Notre Dame and Navy)	Nov. 2, 2013 by Pittsburgh (-5)
60+ Rushing Attempts	Oct. 25, 2018 at Virginia Tech (78)	Sept. 10, 2022 by No. 20/17 Ole Miss (62)
30 (or fewer) Rushing Attempts	Oct. 29, 2024 vs. No. 12/11 Notre Dame (29)	Nov. 21, 2022 by NC State (29)
25+ Pass Completions	Sept. 7, 2024 vs. No. 12/11 Notre Dame (29)	Nov. 9, 2024 by No. 4 Miami (25)
•		
5 (or fewer) Pass Completions	Nov. 24, 2018 at No. 5 Georgia (5)	Sept. 14, 2019 by The Citadel (1)

THE LAST TIME IT HAPPENED ...

GAME 12 AT NO. 6 GEORGIA • FRIDAY, NOV. 2	9
---	---

THE LAST TIME IT HAFFENED		
ТЕАМ		
	GEORGIA TECH	OPPONENT
40+ Pass Attempts	Oct. 26, 2024 at Virginia Tech (48)	Sept. 7, 2024 by Syracuse (46)
10 (or fewer) Pass Attempts	Nov. 17, 2018 vs. Virginia (OT) (8)	Sept. 14, 2019 by The Citadel (4)
Threw 3 Interceptions	Nov. 11, 2023 at Clemson (4)	Nov. 21, 2024 by NC State (3)
300-399 Yards Passing	Sept. 21, 2024 at No. 19/20 Louisville (312)	Nov. 9, 2024 by No. 4 Miami (348)
400+ Yards Passing	Nov. 10, 2001 at Virginia (486)	Oct. 17, 2020 by No. 1 Clemson (500)
100 (or less) Yards Passing	Nov. 9, 2024 vs. No. 4 Miami (99)	Sept. 14, 2024 by VMI (92)
Completed 70 Percent of Passes	Sept. 14, 2024 vs. VMI (.719, 23-of-32)	Oct. 29, 2024 by. No. 12/11 Notre Dame (.700, 21-of-30)
5+ Fumbles	Oct. 13, 2018 vs. Duke (6)	Oct. 25, 2014 by Pittsburgh (7)
4+ Fumbles Lost	Sept. 23, 2017 vs. Pittsburgh (4)	Nov. 28, 2020 by Duke (4)
5 Turnovers	Sept. 26, 2020 vs. Syracuse (5)	Sept. 23, 2023 by Wake Forest (5)
0 Turnovers	Nov. 9, 2024 vs. No. 4 Miami	Oct. 26, 2024 by Virginia Tech
10 Penalties	Sept. 23, 2023 at Wake Forest (14)	Nov. 18, 2023 by Syracuse (12)
2 (or fewer) Penalties	Sept. 16, 2023 at No. 17/19 Ole Miss (0)	Aug. 24, 2024 by No. 10 Florida State (1)
100+ Penalty Yards	Sept. 23, 2023 at Wake Forest (142)	Sept. 30, 2023 (113)
10 (or fewer) Penalty Yards	Oct. 14, 2017 vs. No. 11/10 Miami (6)	Aug. 24, 2024 by No. 10 Florida State (10)
10 Punts	Oct. 20, 2022 vs. Virginia (10)	Oct. 26, 2024 by Virginia Tech (10)
0 Punts	Sept. 9, 2023 vs. South Carolina State	Oct. 29, 2022 by No. 10 Florida State
10 Third-Down Conversions	Sept. 16, 2023 at No. 17/19 Ole Miss (11)	Sept. 7, 2024 by Syracuse (10)
2+ Fourth-Down Conversions	Oct. 29, 2024 vs. No. 12/11 Notre Dame (3-of-5)	Oct. 29, 2024 by No. 12/11 Notre Dame (3-of-4)
4 Fourth-Down Attempts	Oct. 26, 2024 at Virginia Tech (1-of-5)	Nov. 9, 2024 by No. 4 Miami (1-of-4)
37:00 or higher TOP	Oct. 5, 2024 vs. Duke (39:27)	Sept. 30, 2023 by Bowling Green (42:45)
15 Tackles for Loss	Sept. 1, 2007 at Notre Dame (19)	None Recorded
10 Sacks	Oct. 9, 1993 vs. Maryland (11)	None Recorded
5 Players to Score TD	Sept. 14, 2024 vs. VMI (7)	Nov. 11, 2023 by Clemson (6)
4 Players to Rush for TD	Oct. 9, 2020 vs. Louisville (4)	Sept. 16, 2023 by No. 17/19 Ole Miss (4)
3 Players to Catch TD Pass	Sept. 14, 2024 vs. VMI (4)	Nov. 11, 2023 by Clemson (4)
2 Players to Throw TD Pass	Nov. 9, 2024 vs. No. 4 Miami	Sept. 5, 2022 by No. 4 Clemson
	(1 - Haynes King; 1 - Aaron Philo)	(1- DJ Uiagalelei; 1 - Cade Klubnik)
15-Play+ Touchdown Drive	Nov. 9, 2024 vs. No. 4 Miami (17)	Aug. 24, 2024 by No. 10 Florida State (15)
8-Minute+ Touchdown Drive	Nov. 9, 2024 vs. No. 4 Miami (10:45)	Oct. 29, 2024 by No. 12/11 Notre Dame (8:00)
90-Yard+ Touchdown Drive	Nov. 12, 2022 vs. Miami (99)	Dec. 22, 2023 by UCF (98)
1-Play Touchdown Drive	Aug. 31, 2024 vs. Georgia State	Oct. 5, 2024 by Duke
	(M. Rutherford from H. King - 52-yd pass)	(S. Hagans from M. Murphy - 65-yd pass)
TD on First Offensive Play of Game	Sept. 30, 2023 vs. Bowling Green	Nov. 19, 2022 by No. 11/13 North Carolina
	(E. SIngleton 53-yd pass from H. King)	(E. Green 80-yd rush)
Won an Overtime Game	Oct. 8, 2022 vs. Duke (OT) (23-20)	Sept. 14, 2019 by The Citadel (OT) (27-24)
Game Won on Final Play	Aug. 24, 2024 vs. Florida State (Dublin, Ireland)	Sept. 14, 2019 by The Citadel
	(Aidan Birr 44-yard FG)	(37-yard FG in overtime)

BOTH TEAMS COMBINED

90 Points	Oct. 5, 2018 at Louisville (97) (66-31)	6 Field Goals	Nov. 17, 2018 vs. Virginia (OT) (6)
100+ Rushing Attempts	Oct. 9, 2021 at Duke (101)	5 Fumbles Lost	Sept. 23, 2017 vs. Pittsburgh (5)
20 (or fewer) Points	Nov. 28, 2015 vs. Georgia (20) (13-7)	4 Field Goals Missed	Oct. 20, 2012 vs. Boston College (4)
60 (or fewer) Rushing Att.	Sept. 9, 2006 vs. Samford (51)	10 Turnovers	Nov. 17, 1990 at Wake Forest (10)
10 (or fewer) Points	Nov. 11, 2006 at North Carolina (7) (7-0)	8 Field Goals Att.	Nov. 17, 2007 vs. North Carolina (8)
700+ Yards Passing	Oct. 2, 2021 by Pitt (758)	0 Turnovers	Sept. 7, 2024 at Syracuse
50 Points in a Half	Oct. 2, 2021 by Pitt (56)	50 First Downs	Oct. 28, 2023 vs. No. 17 North Carolina (54)
150 (or fewer) Passing Yds.	Nov. 3, 2012 at Maryland (146)	20 Penalties	Oct. 29, 2022 at Florida State (22)
0 Points in a Half	Nov. 11, 2006 at North Carolina (2nd)	25 (or fewer) First Downs	Oct. 18, 2008 at Clemson (24) (12-12)
50 Pass Completions	Sept. 7, 2024 at Syracuse (61)	5 (or fewer) Penalties	Aug. 24, 2024 vs No. 10 Florida State (4)
30 Points in a Quarter	Nov. 21, 2024 vs. NC State (36/4th)	1,000+ Yards Total Offense	Oct. 28, 2023 vs. No. 17 North Carolina (1,212)
20 (or fewer) Completions	Sept. 14, 2019 vs. The Citadel (8)	200 Penalty Yards	Oct. 29, 2022 at Florida State (211)
10+ Touchdowns	Oct. 28, 2023 vs. No. 17 North Carolina (12)	500 Yds (or fewer) Total Off.	Oct. 22, 2011 at Miami (473)
90 Pass Attempts	Oct. 26, 2002 vs. Virginia (101)	25 (or fewer) Penalty Yards	Oct. 22, 2011 at Miami (15)
0 Touchdowns	Dec. 2, 2006 vs. Wake Forest	160+ Offensive Plays	Sept. 19, 2020 vs. No. 14 UCF (173)
30 (or fewer) Pass Att.	Sept. 14, 2019 vs. The Citadel (17)	15+ Punts	Oct. 26, 2024 at Virginia Tech)17)
5 Touchdowns in a Quarter	Oct. 28, 2023 vs. No. 17 North Carolina (5/2nd)	120 (or fewer) Off. Plays	Sept. 21, 2024 at No.19/20 Louisville (115)
5 Passes Intercepted	Nov. 11, 2023 at Clemson (5)	0 Punts	Dec. 5, 2009 vs. Clemson
8 Touchdowns in a Half	Oct. 2, 2021 by Pitt (8/1st)	600+ Yards Rushing	Oct. 28, 2023 vs. No. 17 North Carolina (615)
10 Fumbles	Oct. 13, 2018 vs. Duke (10)	10 Sacks	Nov. 10, 2007 at Duke (10)
		150 (or fewer) Rushing Yds.	Nov. 19, 2005 at Miami (150)

C	7	
C	21	ŗ.
		_

GAME 12 AT NO. 6 GEORGIA • FRIDAY, NOV. 29		
THE LAST TIME IT HAPPENED		
INDIVIDUAL		
	GEORGIA TECH	OPPONENT
30+ Rushing Attempts	Oct. 25, 2018 at Virginia Tech, Tobias Oliver (40)	Nov. 6, 2021 by Miami (Fla.), Jaylan Knighton (32)
50-199 Yards Rushing	Oct. 12, 2024 at North Carolina, Jamal Haynes (170)	Nov. 25, 2023 by No. 1 Georgia, Kendall Milton (156)
00+ Yards Rushing	Oct. 25, 2018 at Virginia Tech, Tobias Oliver (215)	Aug. 29, 2019 by No. 1 Clemson, Travis Etienne (205)
0+ Pass Attempts	Oct. 6, 2005 vs. NC State, Reggie Ball (53)	Oct. 5, 2019 by North Carolina, Sam Howell (51)
0+ Pass Attempts	Sept. 16, 2023 vs. No. 17/19 Ole Miss, Haynes King (41)	Oct. 1, 2022 by No. 24 Pitt, Kedon Slovis (45)
5+ Pass Completions	Sept. 7, 2024 at Syracuse, Kyle McCord (32), Haynes King (29	
hrew 3 Interceptions	Nov. 11, 2023 at Clemson, Haynes King (4)	Nov. 21, 2024 by NC State, CJ Bailey (3)
800-399 Yards Passing	Sept. 30, 2023 vs. Bowling Green, Haynes King (348)	Sept. 7, 2024 at Syracuse, Kyle McCord (381)
00+ Yards Passing	Nov. 10, 2001 at Virginia, George Godsey (486)	Oct. 17, 2020 by No. 1 Clemson, Trevor Lawrence (404)
Sushed & Passed for 100+ Yds.	Oct. 12, 2024 at North Carolina, Haynes King (107/127)	Oct. 21, 2023 vs. Boston College, Haynes King (128/255)
lushed & Received for 100+ Yds.	Nov. 14, 2013 at Clemson	Oct. 30, 1997 by North Carolina
	Robert Godhigh (126/203)	J. Linton (138/137)
00-399 Yards Total Offense	Oct. 19, 2024 vs No. 12/11 Notre Dame, Zach Pyron (314)	Sept. 7, 2024 at Syracuse, Kyle McCord (391)
00+ Yards Total Offense	Oct. 29, 2016 vs. Duke, Justin Thomas (459)	Oct. 6, 2012 by Clemson, Tajh Boyd (460)
0+ Receptions	Oct. 7, 2006 vs. Maryland, Calvin Johnson (10)	Oct. 7, 2023 by No. 17 Miami (Fla.), Xavier Restrepo (12)
00-199 Yards Receiving	Sept. 21, 2024 at No. 19/20 Louisville, Malik Rutherford (113)	Sept. 21, 2024 by No. 19/20 Louisville, Ja'Corey Brooks (125)
200+ Yards Receiving	Oct. 4, 2008 vs. Duke, Demaryius Thomas (230)	Nov. 6, 2021 by Miami (Fla.), Charleston Rambo (210)
+ Touchdowns Scored	Sept. 4, 2017 vs. No. 25/24 Tennessee (20T)	Sept. 4, 2017 by No. 25/24 Tennessee (20T)
	TaQuon Marshall (5)	John Kelly (4)
+ Touchdowns Rushing	Sept. 10, 2022 vs. Western Carolina	Nov. 13, 2021 by Boston College
+ Touchuowns Rusning	Dontae Smith (3)	Phil Jurkovec (3)
· Touchdowno Boooiving		Nov. 29, 2008 by Georgia, Mohamed Massaquoi (3)
+ Touchdowns Receiving	Sept. 11, 2004 vs. Clemson, Calvin Johnson (3)	
+ Touchdowns Passing	Oct. 28, 2023 vs. No. 17 North Carolina, Haynes King (4)	Nov. 11, 2023 by Clemson, Cade Klubnik (4)
Rushing & Receiving TDs	Nov. 18, 2023 vs. Syracuse, Jamal Haynes (1/1)	Oct. 14, 2017 by No. 11/10 Miami, Travis Homer (1/1)
Rushing & Passing TDs	Sept. 14, 2024 vs. VMI, Zach Pyron (2/1)	Nov. 16, 2019 by Virginia Tech, Hendon Hooker (1/2)
Passing & Receiving TDs	Nov. 17, 2007 vs. North Carolina	Nov. 18, 2017 by Duke
	Taylor Bennett (1/1)	Shaun Wilson (1/2)
3 Field Goals	Dec. 22, 2023 vs. UCF	Sept. 1, 2023 by Louisville
	Aidan Birr (3-of-3)	Brock Travelstead (4-of-4)
I+ Field Goals	Oct. 1, 2022 at No. 24 Pitt	Sept. 1, 2023 by Louisville
	Gavin Stewart (4-of-4)	Brock Travelstead (4-of-4)
5 Field Goal Attempts	Sept. 1, 2007 vs. Notre Dame	Oct. 30, 2021 by Virginia Tech
	Travis Bell (5)	John Parker Romo (5)
Aade a 50-yard Field Goal	Oct. 26, 2024 at Virginia Tech (Aidan Birr, 51 yards)	Oct. 12, 2024 by North Carolina (Noah Burnette, 50 yards)
ttempted a 60-yard Field Goal	Sept. 4, 2021 vs. Northern Illinois	Nov. 17, 2007 by North Carolina
	Gavin Stewart (60/miss)	Connor Barth (63/miss)
0+ Punts	Oct. 20, 2022 vs. Virginia, David Shanahan (10)	Oct. 26, 2024 by Virginia Tech Peter Moore (10)
60-69 yard Punt	Sept. 7, 2024 at Syracuse, David Shanahan (61)	Nov. 19, 2022 by No. 13/11 North Carolina, Ben Kiernan (60
'0-yard+ Punt	Oct. 9, 2021 at Duke	Sept. 4, 2017 by No. 25/24 Tennessee (20T)
	David Shanahan (71)	Trevor Daniel (70)
00+ Punt Return Yards	Aug. 31, 2002 vs. Vanderbilt, Kelley Rhino (110)	None recorded
70-89 yard Punt Return	Sept. 10, 2009 vs. Clemson	Sept. 23, 2017 by Pittsburgh
	Jerrard Tarrant (85 TD)	Quadree Henderson (80 TD)
Punt Return for a Touchdown	Sept. 10, 2009 vs. Clemson, Jerrard Tarrant	Oct. 12, 2024 by North Carolina (Alijah Huzzie)
0-yard+ Kickoff Return	Nov. 24, 2018 at No. 5 Georgia	Sept. 8, 2018 by USF
	Juanyeh Thomas (100 TD)	Terrence Horne (98 TD, 97 TD)
Kickoff Return for a Touchdown	Nov. 13, 2021 vs. Boston College	Sept. 8, 2018 by USF
	Jahmyr Gibbs (98 TD)	Terrence Horne (98 TD, 97 TD)
O-yard+ Interception Return	Aug. 31, 2013 vs. Elon, Tyler Marcordes (95)	Nov. 12, 2022 by Miami, Kamren Kinchens (99)
<u> </u>	Nov. 5, 2022 at Virginia Tech, Charlie Thomas (16)	Oct. 13, 2018 by Duke, Joe Giles-Harris (15)
5+ lackles		
15+ Tackles 3.0+ Sacks	Sept. 23, 2023 at Wake Forest, Kyle Kennard (4,0)	Oct. 12, 2019 by Duke, Victor Dimukeie (3,0)
3.0+ Sacks	Sept. 23, 2023 at Wake Forest, Kyle Kennard (4.0) Sept. 11, 2021 vs. Kennesaw State, Charlie Thomas (2)	Oct. 12, 2019 by Duke, Victor Dimukeje (3.0) Oct. 21, 2023 by Boston College, Elijah Jones (2)
	Sept. 23, 2023 at Wake Forest, Kyle Kennard (4.0) Sept. 11, 2021 vs. Kennesaw State, Charlie Thomas (2) Oct. 5, 2018 at Louisville, Charlie Thomas (2)	Oct. 12, 2019 by Duke, Victor Dimukeje (3.0) Oct. 21, 2023 by Boston College, Elijah Jones (2) Nov. 21, 2019 by NC State, Larrell Murchison (2)

TWO PLAYERS

GEORGIA TECH	OPPONENT	
Oct. 12, 2024 at North Carolina	Oct. 21, 2023 by Boston College	
Jamal Haynes (170) and Haynes King (107)	Kye Robichaux (165) and Thomas Castellanos (128)	
Sept. 10, 2005 vs. North Carolina	Dec. 22, 2023 by UCF	
Damarius Bilbo (131) and Calvin Johnson (114)	RJ Harvey (120) and Javon Baker (173)	
Sept. 8, 2018	Oct. 29, 2022 by Florida State	
TaQuon Marshall (113) and Clinton Lynch (111)	Trey Benson (111) and Johnny Wilson (111)	
Oct. 12, 2024 at North Carolina	Oct. 21, 2023 by Boston College	
Jamal Haynes and Haynes King (277)	Kye Robichaux and Thomas Castellanos (290)	
Jan. 1, 2007 vs. West Virginia	Oct. 23, 2021 by Virginia	
Calvin Johnson and James Johnson (254)	Dontayvion Wicks and Keytaon Thompson (257)	
Nov. 10, 2001 at Virginia	Oct. 26, 2013 by Virginia	
Will Glover and Kerry Watkins (21)	Darius Jennings and Tim Smith (23)	
	Oct. 12, 2024 at North Carolina Jamal Haynes (170) and Haynes King (107) Sept. 10, 2005 vs. North Carolina Damarius Bilbo (131) and Calvin Johnson (114) Sept. 8, 2018 TaQuon Marshall (113) and Clinton Lynch (111) Oct. 12, 2024 at North Carolina Jamal Haynes and Haynes King (277) Jan. 1, 2007 vs. West Virginia Calvin Johnson and James Johnson (254) Nov. 10, 2001 at Virginia	

GAME 12 AT NO. 6 GEORGIA • FRIDAY, NOV. 29



TEAM STATISTICS

	FSU	GT
First Downs		
Rushes-Yards		
Passing Yards		
Pass Comp-Att-Int		
Total Offense		
Fumbles-Lost		
Penalties-Yards	1-10	
Punts-Yards (Avg./Net)		
Kickoffs-Yards (Avg./Net)		
Punt Returns (NoYdsTD)		
Kickoff Returns (NoYdsTD)		
Interceptions (NoYdsTD)		0-0-0
Fumble Returns (NoYdsTD)		0-0-0
Time of Possession		
Third-Down Conversions	5-of-12	5-of-9
Fourth-Down Conversions		0-of-0
Red-Zone Scores-Chances		
Sacks By (NoYds.)		
Field Goals		
Points Off Turnovers	0	0

INDIVIDUAL STATISTICS

RUSHING: FSU — Roydell Williams 12-38; Lawrance Toafili 8-32; Jaylin Lucas 2-13; Caziah Holmes 2-8; DJ Uiagalelei 6-7; Kam Davis 1-0

GT — Jamal Haynes 11-75; Haynes King 14-64; Chad Alexander 7-41; Eric Singleton Jr. 1-10; Malik Rutherford 1-9; Zach Pyron 1-1

PASSING: FSU - DJ Uiagalelei 19-27-0, 193

GT — Haynes King 11-16-0, 146

RECEIVING: FSU — Ja'Khi Douglas 4-55; Malik Benson 4-39; Roydell Williams 3-32; Lawrance Toafili 3-25; Jalen Brown 2-11; Kentron Poitier 1-15; Kyle Morlock 1-12; Jaylin Lucas 1-5

GT — Malik Rutherford 4-66; Chase Lane 2-31; Eric Singleton Jr. 2-19; Jamal Haynes 2-16; Avery Boyd 1-14 INTERCEPTIONS: FSU — None

GT — None

FUMBLE RECOVERIES: FSU — None GT — None

FORCED FUMBLES: FSU - None

GT - None

TACKLES FOR LOSS: FSU — Shyheim Brown 1.0-10; DJ Lundy 1.0-2; Daniel Jones/Blake Nichelson 1.0-3 GT — Kevin Harris II 1.0-4; Ahmari Harvey 1.0-3; Romello Height 1.0-3; Tah'J Butler 1.0-3; LaMiles Brooks 1.0-1; Taye Seymore 1.0-1; Kyle Efford/Clayton Powell-Lee 1.0-1 SACKS: FSU — None

GT — Kevin Harris II 1 0-4



Game 2 • Aug. 31, 2024 • Atlanta, Ga. • Bobby Dodd Stadium (40,113)

SCORING SUMMARY

30011110	301								
		1	2	3	4	F			
Georgia State		0	3	9	0	12			
Georgia Tech		7	7	14	7	35			
1st 3:01	GT	J.Haynes 1	yd rus	sh (A.Birr	kick),	6-20, 02	::34		GSU 0 - GT 7
2nd 3:49	GSU	L. Rickmar	i 21 yc	I FĠ, 16-	-87, 08	3:24			GSU 3 - GT 7
0:04	GT	H. King 2 y	d rush	(A.Birr k	kick), 1	1-75, 03	:45		GSU 3 - GT 14
3rd 13:01	GT	E. Singletor	n Jr 35	i yd rush	ı (A. Bir	r kick), 4	-65, 01:59		GSU 3 - GT 21
11:19	GT	M. Rutherfo	ord 52	yd pass	from H	. King (A	. Birr kick), '	1-52, 0:08	GSU 3 - GT 28
9:52	GSU	L.Rickman	47 yd	FG, 6-4	5, 01:2	27			GSU 6 - GT 28
3:42	GSU	D.Fleming	24 yd	bass fror	n C.Vei	leux (2 P	T failed), 9-	68, 04:08	GSU 12 - GT 28
4th 14:14	GT	A.Boyd 22	yd pa	ss from H	H.King	(A.Birr kic	k), 9-75, 0	4:28	GSU 12 - GT 35

TEAM STATISTICS

	GSU	GT
First Downs	19	
Rushes-Yards	29-150	
Passing Yards	210	
Pass Comp-Att-Int	19-34-0	
Total Offense		
Fumbles-Lost	1-1	0-0
Penalties-Yards	4-40	
Punts-Yards (Avg./Net)	3-138 (46/38.7)	
Kickoffs-Yards (Avg./Net)	4-255 (63.8/37.5)	
Punt Returns (NoYdsTD)	1-0-0	
Kickoff Returns (NoYdsTD)		
Interceptions (NoYdsTD)	1-0-0	
Fumble Returns (NoYdsTD)	0-0-0	1-0-0
Time of Possession	29:58	
Third-Down Conversions	3-of-12	4-of-9
Fourth-Down Conversions	2-of-4	
Red-Zone Scores-Chances	1-3	
Sacks By (NoYds.)	0-0	0-0
Field Goals	1-1	
Points Off Turnovers	6	7

INDIVIDUAL STATISTICS

RUSHING: GSU — Freddie Brock 10-61; Sy'veon Wilkerson 8-43; Michel Dukes 3-25; Christian Veilleux 3-22; Jordan Ford 2-3; Tailique Williams 1--1; TEAM 2--3

GT — Jamal Haynes 17-84; Anthony Carrie 4-41; Eric Singleton Jr. 1-35; Haynes King 5-27; Chad Alexander 5-23; Zach Pyron 2-11

PASSING: GSU — Christian Veilleux 19-34-0, 210, 1 TD GT — Haynes King 24-29-1, 275, 2 TDs; Zach Pyron 1-1-0 -1

RECEIVING: GSU — Tailique Williams 5-47; Dorian Fleming 4-68, 1 TD; Ted Hurst 2-26; DJ Riles 2-16; Petey Tucker 2-15; Michel Dukes 2-10; Freddie Brock 1-15; Ja'Cyais Credle 1-13 GT — Malik Rutherford 7-131, 1 TD; Eric Singleton Jr. 4-43; Avery Boyd 4-27, 1 TD; Chase Lane 2-25; Jamal Haynes 2-12; Ryland Goede 1-16; Jackson Hawes 1-10; Bailey Stockton 1-9; Josh Beetham 1-6; Christian Leary 1-2; Anthony Carrie 1--1.

INTERCEPTIONS: GSU — Kenyatta Watson (1)

GT — None.

FUMBLE RECOVERIES: GSU — None GT — Zeek Biggers (1)

FORCED FUMBLES: GSU --- None

GT — None.

TACKLES FOR LOSS: GSU — Justin Abraham 1.0-1; Jyron Gilmore 1.0-3; Cam Williams 1.0-1; K.D. McDaniel 0.5-3; Gavin Pringle 0.5-3; Dorian Royal 0.5-2; Kevin Swint 0.5-2 GT — Trenilyas Tatum2.5-8; Rodney Shelley 2.0-2; LaMiles Brooks 1.0-2; Kyle Efford 1.0-1; Romello Height 0.5-1; Sylvain Youndjouen 0.5-1; Jordan van den Berg 0.5-0

SACKS: GSU — None GT — None.

2024 GEORGIA TECH FOOTBALL GAME NOTES

GAME 12 AT NO. 6 GEORGIA • FRIDAY, NOV. 29

					N O. 2-1,		GEORGIA TEC	H 28
	1	G					USE	31
	Game	3•5		024 •	2-0, Svra		N.Y. • JMA Wireless Do	me (39.550)
SC			IMARY					
~	· • •		1 7	2	3	4	F	
Geor	gia Tech		7	7 14	0 3	14 7	28 31	
Syrad	cuse		/					
Syrao 1st	12:21	SYR		vd pas	s from K	.McCor	d (B.Denaburg kick), 7-75, 2:39	GT 0 - SYR 7
		SYR GT	T.Pena 11				d (B.Denaburg kick), 7-75, 2:39 0-75, 04:29	GT 0 - SYR 7 GT 7 - SYR 7
1st	12:21		T.Pena 11 H.King 21	yd rush	n (A.Birr	kick), 1	(, ,	
1st	12:21 7:52	GT	T.Pena 11 H.King 21 T.Pena 11	yd rush yd pas	n (A.Birr s from K	kick), 1 (.McCor	0-75, 04:29	GT 7 - SYR 7 GT 7 - SYR 14
1st	12:21 7:52 12:27	GT SYR	T.Pena 11 H.King 21 T.Pena 11	yd rush yd pas n II 20 y	n (A.Birr s from K rd pass f	kick), 1 (.McCor from K.I	0-75, 04:29 d (B.Denaburg kick), 7-70, 3:18 McCord (B.Denaburg kick) 9-89, 4	GT 7 - SYR 1 GT 7 - SYR 1 1:18 GT 7 - SYR 2
1st	12:21 7:52 12:27 6:19	GT SYR SYR	T.Pena 11 H.King 21 T.Pena 11 O.Gadsder	yd rush yd pas n II 20 y yd rush	n (A.Birr s from K rd pass f n (A.Birr	kick), 1 (.McCor from K.I kick), 4	0-75, 04:29 d (B.Denaburg kick), 7-70, 3:18 AcCord (B.Denaburg kick) 9-89, 4 -75, 1:40	GT 7 - SYR 7 GT 7 - SYR 14
1st 2nd	12:21 7:52 12:27 6:19 4:39	GT SYR SYR GT	T.Pena 11 H.King 21 T.Pena 11 O.Gadsder H.King 26 B.Denabur	yd rush yd pas n ll 20 y yd rush g 33 yd	n (A.Birr s from K nd pass f n (A.Birr d FG, 15	kick), 1 McCor from K.I kick), 4 i-65, 6:	0-75, 04:29 d (B.Denaburg kick), 7-70, 3:18 AcCord (B.Denaburg kick) 9-89, 4 -75, 1:40	GT 7 - SYR 7 GT 7 - SYR 14 1:18 GT 7 - SYR 21 GT 14 - SYR 22 GT 14 - SYR 22 GT 14 - SYR 24
1st 2nd 3rd	12:21 7:52 12:27 6:19 4:39 6:51	GT SYR SYR GT SYR	T.Pena 11 H.King 21 T.Pena 11 O.Gadsder H.King 26 B.Denabur O.Gadsder	yd rush yd pas n II 20 y yd rush g 33 yc n II 17 y	n (A.Birr s from K nd pass f n (A.Birr d FG, 15 nd pass f	kick), 1 McCor from K.I kick), 4 i-65, 6: from K.I	0-75, 04:29 d (B.Denaburg kick), 7-70, 3:18 McCord (B.Denaburg kick) 9-89, 4 -75, 1:40 55	GT 7 - SYR 1 GT 7 - SYR 1 1:18 GT 7 - SYR 2 GT 14 - SYR 2 GT 14 - SYR 2 GT 14 - SYR 2

TEAM STATISTICS

	GT	SYR
First Downs		
Rushes-Yards		
Passing Yards		
Pass Comp-Att-Int		
Total Offense		
Fumbles-Lost		
Penalties-Yards		
Punts-Yards (Avg./Net)		
Kickoffs-Yards (Avg./Net)		
Punt Returns (NoYdsTD)		
Kickoff Returns (NoYdsTD)		
Interceptions (NoYdsTD)		
Fumble Returns (NoYdsTD)		
Time of Possession		
Third-Down Conversions		10-of-17
Fourth-Down Conversions	1-of-2	
Red-Zone Scores-Chances		
Sacks By (NoYds.)		
Field Goals		
Points Off Turnovers	0	0

INDIVIDUAL STATISTICS

RUSHING: GT — Haynes King 6-67; Jamal Haynes 11-35; Anthony Carrie 5-5; Eric Singleton Jr. 1-3; Zach Pyron 1-2

SYR — LeQuint Allen 15-83; Will Nixon 9-38; Zeed Haynes 1-11; Kyle McCord 3-10; Trebor Pena 1--3 PASSING: GT ---- Haynes King 29-39-0, 266, 1 TD

SYR - Kyle McCord 32-46-0, 4 TDs

RECEIVING: GT — Malik Rutherford 7-38; Eric Singleton Jr. 5-86; Jamal Haynes 5-26; Avery Boyd 4-56; Chase Lane 3-27; Bailey Stockton 2-17; Jackson Hawes 2-13; Anthony Carrie 1-3

SYR — Oronde Gadsden II 6-93; Trebor Pena 5-88; Umari Hatcher 5-67; LeQuint Allen 5-47; Jackson Meeks 4-32; Zeed Haynes 4-27; Will Nixon 1-20; Dan Villari 1-7 INTERCEPTIONS: GT --- None.

SYR — None FUMBLE RECOVERIES: GT --- None

SYB --- None

FORCED FUMBLES: GT --- None.

SYR - None

TACKLES FOR LOSS: GT — Kyle Efford 1.0-5; Syeed Gibbs 1.0-3; Jordan van den Berg 1.0-2 SYR — Fadil Diggs 2.0-4; Maraad Watson 0.5-1; Kevin Jobity Jr. 0.5-1 SACKS: FSU - None

GT — Kyle Efford 1.0-5



Game 4 • Aug. 31, 2024 • Atlanta, Ga. • Bobby Dodd Stadium (31,729)

SCORING SUMMARY

		1	2	3	4	F				
VMI		0	0	0	7	7				
Georgia T	fech	17	21	14	7	59				
1st 7:	39 A. Birr 2	8 yd FG,	8-50, 2	2:14					V	'MI 0 - GT 3
4:	52 M.Ruthe	rford 35	yd pass	from H	.King (A	.Birr kick)	, 2-50, 0:4	1	VN	/I 0 - GT 10
0:0	08 Z.Pyron	1 yd rush	n (A.Birr	kick), 7	-73, 3:	13			VN	/I 0 - GT 17
2nd 11:0	04 Z.Pyron	1 yd rush	n (A.Birr	kick), 6	-55, 3:	41			VN	11 O - GT 24
1:4	49 E.Singlet	on, Jr. 14	4 yd pa	ss from	H.King	(A.Birr kic	k), 4-42, 1:	10	VN	/I O - GT 31
0:3	30 A.Boyd 3	33 yd pa	ss from	H.King	(A.Birr I	, kick), 5-73	3, 0:53		VN	1I O - GT 38
3rd 7:	38 T.Maddo	x 3 yd ru	ish (A.B	irr kick),	5-60,	2:17			VN	11 O - GT 45
1:	32 L.Blackb	urn 24 y	d pass	from Z.F	vron (A	.Birr kick)	, 3-40, 1:1	9	VN	11 O - GT 52
4th 6:	37 E.Horne	2 vd pas	s from I	B.Hamm	ionds ((). Beck kić	k), 10-75, 9	9:55	VN	/I 7 - GT 52
4::					,		,,		VIV	/I 7 - GT 59

TEAM STATISTICS

	VMI	GT
First Downs	5	30
Rushes-Yards		
Passing Yards	92	382
Pass Comp-Att-Int	13-19-0	23-32-0
Total Offense		
Fumbles-Lost	1-1	0-0
Penalties-Yards	5-50	6-47
Punts-Yards (Avg./Net)	10-449 (44.9/38)	3-116 (38.7/38.7)
Kickoffs-Yards (Avg./Net)	2-71 (35.5/27.5)	10-648 (64.8/41)
Punt Returns (NoYdsTD)	1-0-0	7-69-0
Kickoff Returns (NoYdsTD)	1-14-0	2-16-0
Interceptions (NoYdsTD)	0-0-0	0-0-0
Fumble Returns (NoYdsTD)	0-0-0	1-0-0
Time of Possession	30:16	29:44
Third-Down Conversions	1-of-13	3-of-8
Fourth-Down Conversions	1-of-1	1-of-1
Red-Zone Scores-Chances	1-1	6-6
Sacks By (NoYds.)	0-0	3-23
Field Goals	0-0	1-1
Points Off Turnovers	0	3

INDIVIDUAL STATISTICS

RUSHING: VMI — JoJo Crump 5-16; Brady Hammonds 1-14; Hunter Rice 7-10; Aslin Shipe 2-2; Asa Locks 1-2; Cade Cox 4-1; Destin Moore 1--1; Luke Schalow 3--4; TEAM 1--5; Chandler Wilson 3--23 GT — Trelain Maddox 9-53, 1 TD; Anthony Carrie 4-37, 1 TD; Zach Pyron 4-25, 2 TDs; Jamal Haynes 7-19; Chad Alexander 4-18; Brody Rhodes 2-17; Eric Singleton Jr. 1-15; Daylon Gordon 2-5; Malik Rutherford 1-1

PASSING: VMI — Chandler Wilson 10-15-0, 51; Brady Hammonds 3-4-0, 41, 1 TD GT — Haynes King 17-22-0, 275, 3 TDs; Zach Pyron 3-5-0, 58, 1 TD; Aaron Philo 3-5-0, 49

RECEIVING: VMI - Ivan Thorpe 3-24; Hunter Rice 3-13; Ethen Horne 2-7, 1 TD; Owen Sweeney 1-34; Aslin Shipe 1-6; Julio DaSilva 1-5; Luke Schalow 1-2; Destin Moore 1-1 GT — Eric Singleton Jr. 5-102, 1 TD; Malik Rutherford 4-50, 1 TD; Chase Lane 2-54; Avery Boyd 2-36, 1 TD; Christian Leary 2-25; Bailey Stockton 2-24; Chris Elko 1-41; Leo Blackburn 1-24, 1 TD; Jackson Hawes 1-13; Luke Harpring 1-7; Jamal Haynes 1-5; Abdul Janneh 1-2

INTERCEPTIONS: VMI --- None

GT --- None.

FUMBLE RECOVERIES: VMI --- None

GT --- Clavton Powell-Lee (1)

FORCED FUMBLES: VMI --- None

GT - Ahmari Harvey (1)

TACKLES FOR LOSS: VMI — Dorien Starnes 1.0-7; Noel Innocent 1.0-4; Isaiah Grevious 1.0-1 GT — Trenilyas Tatum 2.0-10; Sylvain Yondjouen 1.0-9; Tah'j Butler 1.0-5; Josh Robinson 1.0-5; Taye Seymore 1.0-3; Kyle Efford 1.0-3; Syeed Gibbs 1.0-1; Jordan van den Berg 0.5-1; Romello Height 0.5-1; Kevin Harris 0.5-1; Thomas Gore 0.5-0

SACKS: VMI --- None

GT — Trenilyas Tatum 1.0-9; Sylvain Yondjouen 1.0-9; Josh Robinson 1.0-5

GAME 12 AT NO. 6 GEORGIA • FRIDAY, NOV. 29



TEAM STATISTICS

	GT	LOU
First Downs		
Rushes-Yards		
Passing Yards		
Pass Comp-Att-Int		13-19-0
Total Offense	410	
Fumbles-Lost		0-0
Penalties-Yards		
Punts-Yards (Avg./Net)		
Kickoffs-Yards (Avg./Net)		
Punt Returns (NoYdsTD)		
Kickoff Returns (NoYdsTD)		
Interceptions (NoYdsTD)		0-0-0
Fumble Returns (NoYdsTD)		
Time of Possession		
Third-Down Conversions	4-of-15	
Fourth-Down Conversions		1-of-1
Red-Zone Scores-Chances		
Sacks By (NoYds.)		0-0
Field Goals		
Points Off Turnovers	0	7

INDIVIDUAL STATISTICS

RUSHING: GT — Haynes King 14-58, 1 TD; Jamal Haynes 12-25, 1 TD; Trelain Maddox 8-14; Zach Pyron 1-2; Malik Rutherford 1-1; Avery Boyd 1--2

LOU — Donald Chaney Jr. 10-23; Tyler Shough 4-19; Keyjuan Brown 5-10; Isaac Brown 3-7; Duke Watson 2-4; TEAM 3--6

PASSING: GT — Haynes King 21-32-0, 312

LOU — Tyler Shough 13-19-0, 269, 2 TDs

RECEIVING: GT — Malik Rutherford 7-113; Eric Singleton Jr. 5-88; Chase Lane 4-22; Jackson Hawes 2-41; Avery Boyd 1-28; Jamal Haynes 1-11; Trelain Maddox 1-9

LOU — Ja'Corey Brooks 4-125, 1 TD; Chris Bell 2-82, 1 TD; Jamari Johnson 2-20; Donald Chaney Jr. 1-17; Mark Redman 1-12; Ahmari Huggins-Bruce 1-8; Isaac Brown 1-3; Jadon Thompson 1-2 INTERCEPTIONS: GT — None.

LOU — None.

FUMBLE RECOVERIES: GT --- None

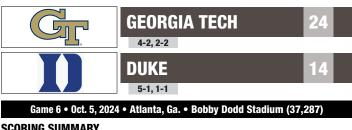
LOU — Ramon Puryear (1)

FORCED FUMBLES: GT --- None.

LOU — None.

TACKLES FOR LOSS: GT — Romello Height 1-3; Jackson Hamilton 1-2; Thomas Gore 1-2 LOU — Tramel Logan 2-2; Quincy Riley 1-9; Tahveon Nicholson 1-2; Antonio Watts 1-2; Thor Griffeth 1-1; Rene Konga 0.5-2; T.J. Quinn 0.5-2 SACKS: LOU — None

GT — None



SCORING S	UIVIIVIARI						
-	1	2	3	4	F	-	
Duke	0	7	7	0	14		
Georgia Tech	7	3	0	14	24		
	T A.Birr 23 uke E.Pancol 2 uke S.Hagans T J.Haynes	yd FG, 1 20 yd pa 65 yd p 3 yd pas	3-62, (iss from ass fror is from	05:23 n M.Mur n M.Mu H.King	phy (T.Peli Irphy (T.Pel (A.Birr kick	16 ino kick), 7-50, 02:48 lino kick), 1-65, 00:11 <), 14-85, 07:07 irr kick), 7-70, 03:13	Duke 0 - GT 7 Duke 0 - GT 10 Duke 7 - GT 10 Duke 14 - GT 10 Duke 14 - GT 17 Duke 14 - GT 24

TEAM STATISTICS

	DUKE	GT
First Downs	15	
Rushes-Yards		
Passing Yards	205	167
Pass Comp-Att-Int	18-31-1	
Total Offense		
Fumbles-Lost	0-0	0-0
Penalties-Yards		5-45
Punts-Yards (Avg./Net)	5-210 (42/42)	5-203 (40.6/31.8)
Kickoffs-Yards (Avg./Net)		
Punt Returns (NoYdsTD)		
Kickoff Returns (NoYdsTD)	1-67-0	3-70-0
Interceptions (NoYdsTD)	0-0-0	1-15-0
Fumble Returns (NoYdsTD)		
Time of Possession	20:33	
Third-Down Conversions	3-of-11	7-of-16
Fourth-Down Conversions	1-of-2	3-of-3
Red-Zone Scores-Chances	1-2	
Sacks By (NoYds.)	1-1	1-7
Field Goals.		
Points Off Turnovers	0	0

INDIVIDUAL STATISTICS

RUSHING: Duke — Star Thomas 14-48; Peyton Jones 5-33; Maalik Murphy 1--7 GT — Jamal Haynes 19-128; Chad Alexander 10-59; Haynes King 12-30; Eric Singleton Jr. 3-16; Zach Pyron 3-9, 1 TD; Malik Rutherford 1-4; TEAM 1--1

PASSING: Duke — Maalik Murphy 18-31-1, 2 TDs GT — Haynes King 23-31-0, 167, 2 TDs

RECEIVING: Duke — Eli Pancol 5-63, 1 TD; Star Thomas 4-7; Que'Sean Brown 3-18; Jordan Moore 2-23; Nicky Dalmolin 2-17; Sahmir Hagans 1-65, 1TD; Javon Harvey 1-12 GT — Malik Rutherford 8-76; Eric Singleton Jr. 6-42, 1 TD; Jamal Haynes 3-12, 1 TD; Ryland Goede 2-11; Bailey Stockton 1-18; Isiah Canion 1-4; Anthony Carrie 1-2; Chad Alexander 1-2

INTERCEPTIONS: Duke --- None

GT — Ahmari Harvey (1)

FUMBLE RECOVERIES: Duke — None GT — None

FORCED FUMBLES: Duke — None GT — None


TACKLES FOR LOSS: Duke — Tre Freeman 2.5-5; Ryan Smith 1-3; Joshua Pickett 1,0-1; Aaron Hall 1.0-1; Alex Howard 0.5-1

GT — Jordan van den Berg 2.0-9; Sylvain Yondjouen 1.0-1; Ahmari Harvey 0.5-2; Taye Seymore 0.5-1

SACKS: Duke — Aaron Hall 1.0-1 GT — Jordan van den Berg 1.0-7

2024 GEORGIA TECH FOOTBALL GAME NOTES

GAME 12 AT NO. 6 GEORGIA • FRIDAY, NOV. 29



TEAM STATISTICS

	GT	UNC
First Downs		
Rushes-Yards	48-371	
Passing Yards	134	
Pass Comp-Att-Int		
Total Offense		
Fumbles-Lost	1-0	
Penalties-Yards		
Punts-Yards (Avg./Net)		
Kickoffs-Yards (Avg./Net)		
Punt Returns (NoYdsTD)		
Kickoff Returns (NoYdsTD)		
Interceptions (NoYdsTD)		
Fumble Returns (NoYdsTD)		
Time of Possession		
Third-Down Conversions	4-of-11	4-of-14
Fourth-Down Conversions		
Red-Zone Scores-Chances		
Sacks By (NoYds.)	3-21	
Field Goals		
Points Off Turnovers		0

INDIVIDUAL STATISTICS

RUSHING: GT — Jamal Haynes 19-170, 2 TD; Haynes King 11-107, 2 TDs; Chad Alexander 10-61, 1 TD; Mali kRutherford 2-19; Eric Singleton Jr. 1-8; Zach Pyron 5-6

UNC — Omarion Hampton 18-137; Jacolby Criswell 13-81, 2 TDs; Caleb Hood 2-4; Jordan Shipp 1--13 PASSING: GT — Haynes King 11-22-0, 127; Zach Pyron 1-1-0, 7

UNC — Jacolby Criswell 17-31-0, 209, 1 TD; Conner Harrell 1-2-0 7; Caleb Hood 0-1-0 0 **RECEIVING:** GT — Malik Rutherford 3-35; Eric Singleton Jr. 3-19; Luke Harpring 2-36; Avery Boyd 2-19;

Ryland Goede 1-16; Jamal Haynes 1-9

UNC — Omarion Hampton 4-14; J.J. Jones 3-64, 1 TD; Kobe Paysour 3-51; Bryson Nesbit 3-22; John Copenhaver 2-15; Jordan Shipp 1-22; Darwin Barlow 1-17; Nate McCollum 1-13 INTERCEPTIONS: GT — None.

UNC — None.

FUMBLE RECOVERIES: GT — Ahmari Harvey (2); Jordan van den Berg (1) UNC — None.

FORCED FUMBLES: GT — Trenilyas Tatum (1); Syeed Gibbs (1)

UNC — None.

TACKLES FOR LOSS: GT — Trenilyas Tatum 0.5-7; Makius Scott 0.5-6; Syeed Gibbs 1-5; Sylvain Yondjouen 1-3; Romello Height 1-2

UNC - Travis Shaw 1-4; Antavious Lane 0.5-2; Amare Campbell 0.5-1

SACKS: GT — Trenilyas Tatum 0.5-7; Makius Scott 0.5-6; Syeed Gibbs 1-5; Sylvain Yondjouen 1-3 UNC — None



Game 8 • Oct. 19, 2024 • Atlanta, Ga. • Mercedes-Bnez Stadium (59,021)

SCORING	SUN	IMARY						
		1	2	3	4	F		
Notre Dame		0	14	7	10	31		
Georgia Tech		7	0	0	6	13		
1st 0:00	GT	J.Haynes	1 yd rus	h (A.Bir	r kick),	13-71,	7:06	ND 0 - GT 7
2nd 7:00	ND	R.Leonard	d 1 yd ru	ish (Z.Y	oakam I	kick), 14	-75, 8:00	ND 7 - GT 7
1:53	ND	R.Leonard	R.Leonard 12 vd rush (Z.Yoakam kick), 5-68, 2:51					ND 14 - GT 7
3rd 11:01	ND	J.Love 1	/d rush (Z.Yoaka	am kick)	, 6-60,	3:10	ND 21 - GT 7
4th 10:01	ND	Z.Yoakam	42 yd F	G, 11-	32, 3:5	9		ND 24 - GT 7
2:37	ND	A.Shuler 3	36 yd int	erceptio	on returr	n (Z.Yoa	kam kick), 0:10	ND 31 - GT 7
0:23	GT	C.Lane 6	yd pass	from Z.	Pyron (2	2-pt faile	ed), 9-80, 2:08	ND 31 - GT 13

TEAM STATISTICS

	ND	GT
First Downs		
Rushes-Yards		
Passing Yards		
Pass Comp-Att-Int		
Total Offense		
Fumbles-Lost		
Penalties-Yards	5-37	
Punts-Yards (Avg./Net)		
Kickoffs-Yards (Avg./Net)	6-390 (65/40.3)	
Punt Returns (NoYdsTD)		
Kickoff Returns (NoYdsTD)		
Interceptions (NoYdsTD)		
Fumble Returns (NoYdsTD)		
Time of Possession		
Third-Down Conversions	4-of-12	4-of-14
Fourth-Down Conversions	3-of-4	
Red-Zone Scores-Chances		
Sacks By (NoYds.)		0-0
Field Goals	1-2	0-1
Points Off Turnovers	10	7

INDIVIDUAL STATISTICS

RUSHING: ND — Jadarian Price 8-69; Riley Leonard 10-51, 2 TDs; Jeremiyah Love 14-36, 1 TD; Devyn Ford 2-5; Aneyas Williams 2-5; Tyler Buchner 1-4; TEAM 2--2

GT — Zach Pyron 13-45; Chad Alexander 5-19; Jamal Haynes 8-15, 1 TD; Eric Singleton Jr. 2-1; TEAM 1--16

PASSING: ND — Riley Leonard 20-29-1, 203; Davis Sherwood 1-1, 14 GT — Zach Pyron 20-36-2, 269, 1 TD; TEAM 0-2

RECEIVING: ND — Beaux Collins 5-51; Mitchell Evans 4-26; Jeremiyah Love 3-57; Jaden Greathouse 3-43; Jayden Harrison 2--1; Kris Mitchell 1-14; Aneyas Williams 1-10; Eli Raridon 1-9; Jayden Thomas 1-8 GT — Eric Singleton Jr. 6-59; Malik Rutherford 4-32; Bailey Stockton 2-37; Chad Alexander 2-18; Jamal Haynes 2-12; Abdul Janneh 1-60; Avery Boyd 1-25; Jackson Hawes 1-20; Chase Lane 1-6, 1 TD

INTERCEPTIONS: ND — Adon Shuler (1), Xavier Watts (1) GT — Warren Burrell (1)

FUMBLE RECOVERIES: ND — None

GT — None

FORCED FUMBLES: ND — None GT — None

TACKLES FOR LOSS: ND — Rylie Mills 1.5-12; Leonard Moore 1.0-16; Jaiden Ausberry 1.0-1; Jaylen Sneed 0.5-2 GT — Zeek Biggers 2.0-4; Omar Daniels 1.0-3; Jason Moore 1.0-3; Tah'J Butler 1.0-1; Taye Seymore 0.5-2; E.J. Lightsey 0.5-1

SACKS: ND — Rylie Mills 1.5-12; Jaylen Sneed 0.5-2 GT — None

2024 GEORGIA TECH FOOTBALL GAME NOTES

GAME 12 AT NO. 6 GEORGIA • FRIDAY, NOV. 29



	GT	VT
First Downs	17	11
Rushes-Yards		
Passing Yards	260	134
Pass Comp-Att-Int		
Total Offense	356	233
Fumbles-Lost	0-0	1-0
Penalties-Yards	4-23	3-22
Punts-Yards (Avg./Net)	7-318 (45.4/36.1)	10-490 (49.0/46.8)
Kickoffs-Yards (Avg./Net)	3-195 (65/40)	7-453 (64.7/40.3)
Punt Returns (NoYdsTD)	4-22-0	. 7-65-0
Kickoff Returns (NoYdsTD)		
Interceptions (NoYdsTD)	0-0-0	. 2-39-0
Fumble Returns (NoYdsTD)	0-0-0	0-0-0
Time of Possession	32:03	27:57
Third-Down Conversions	5-of-19	. 2-of-15
Fourth-Down Conversions	1-of-5	. 1-of-1
Red-Zone Scores-Chances	1-2	3-3
Sacks By (NoYds.)	2-19	1-5
Field Goals		
Points Off Turnovers	0	7

INDIVIDUAL STATISTICS

RUSHING: GT — Jamal Haynes 18-47; Anthony Carrie 8-33; Zach Pyron 5-10; Aaron Philo 2-6 VT — Bhayshul Tuten 17-79; Ayden Greene 1-14; Kyron Drones 8-6, 1 TD; Malachi Thomas 3-2; Jaylin Lane 1-2; TEAM 3--4

PASSING: GT — Aaron Philo 11-26-1, 184; Zach Pyron 10-22-1, 76

VT — Kyron Drones 16-27-0, 128, 1 TD; Jaylin Lane 1-1, 6, 1 TD

RECEIVING: GT — Malik Rutherford 6-53; Eric Singleton Jr. 5-90; Avery Boyd 3-42; Isiah Canion 2-29; Josh Beetham 2-23; Jackson Hawes 1-14; Bailey Stockton 1-7; Abdul Janneh 1-2

VT — Benji Gosnell 5-59, 1 TD; Da'Quan Felton 3-25; Jaylin Lane 2-6; Bhayshul Tuten 2-5; Kyron Drones 2--2, 1 TD, Stephen Gosnell 1-28; Harrison Saint Germain 1-8; Malachi Thomas 1-5

INTERCEPTIONS: GT — None. VT — Jaylen Jones (1-25), Keli Lawson (1-14) FUMBLE RECOVERIES: GT — None

VT — None. FORCED FUMBLES: GT — Romello Height (1) VT — None.

TACKLES FOR LOSS: GT — Rodney Shelley (3.0-6); Sylvain Yondjouen (2.5-17); Romello Height (1.5-14); Josh Robinson (1.0-3); Syeed Gibbs (1.0-2); Ahmari Harvey (1.0-1); Tah'J Butler (0.5-1); Zeek Biggers (0.5-0) VT — Keonta Jenkins (2.0-3); Wilfried Pene (1.0-5); Aycen Stevens (1.0-3)

SACKS: GT — Romello Height (1.5-14); Sylvain Yondjouen (0.5-5)

VT --- Wilfried Pene (1.0-5)



Game 10 • Nov. 9, 2024 • Atlanta, Ga. • Bobby Dodd Stadium (47,358)

SCORING SUMMARY								
		1	2	3	4	F		
Miami		10	0	6	7	23		
Georgia Tech		7	7	7	7	28		
1st 12:49	GT	J.Haynes 1	6 yd ru	ısh (A.Bi	rr kick)	, 4-85, 2	:06	MIA 0 - GT 7
11:59	MIA	E.Arroyo 7	4 yd pa	iss from	C.Ward	d (A.Borre	gales kick), 2-75, 00:50	MIA 7 - GT 7
7:47	MIA	A.Borregales 41 yd FG, 8-44, 02:35					MIA 10 - GT 7	
2nd 12:02	GT	M. Rutherford 5 yd pass from H. King (A.Birr kick), 17-75, 10:45					MIA 10 - GT 14	
3rd 6:46	GT	C.Lane 15 yd pass from A.Philo (A.Birr kick), 8-61, 04:27						MIA 10 - GT 21
2:43	MIA	I.Horton 8 yd pass from C.Ward (2-pt failed), 9-83, 03:58					MIA 16 - GT 21	
4th 13:09	GT	H.King 5 yd rush (A.Birr kick), 9-75, 04:34					MIA 16 - GT 28	
6:07	MIA	X.Restrepc) 38 yd	pass fro	m C.W	'ard (A.Bo	rregales kick), 7-78, 02:17	MIA 23 - GT 28

TEAM STATISTICS

	MIA	GT
First Downs		
Rushes-Yards		
Passing Yards		
Pass Comp-Att-Int		11-16-0
Total Offense		
Fumbles-Lost		
Penalties-Yards		
Punts-Yards (Avg./Net)		
Kickoffs-Yards (Avg./Net)		
Punt Returns (NoYdsTD)		
Kickoff Returns (NoYdsTD)		
Interceptions (NoYdsTD)		
Fumble Returns (NoYdsTD)		
Time of Possession		
Third-Down Conversions	3-of-10	
Fourth-Down Conversions	1-of-4	0-of-0
Red-Zone Scores-Chances		
Sacks By (NoYds.)		
Field Goals		
Points Off Turnovers	0	0

IMIAIVIDUAL STATISTICS

RUSHING: MIA — Damien Martinez 15-81; Mark Fletcher Jr. 4-12; Cam Ward 5--5 GT — Haynes King 20-93, 1 TD; Jamal Haynes 3-83, 1 TD; Eric Singleton Jr. 6-34; Trey Cooley 6-26; Chad Alexander 3-18; Aaron Philo 3-13; Malik Rutherford 1-4; Anthony Carrie 4-4; TEAM 2--4

PASSING: MIA — Cam Ward 25-39-0, 348, 3 TD

GT — Aaron Philo 5-10-0, 67, 1 TD; Haynes King 6-6-0, 32, 1 TD

RECEIVING: MIA — Jacolby George 7-88; Isiah Horton 5-37, 1 TD; Xavier Restrepo 4-78, 1 TD; Elijah Arroyo 3-82, 1 TD; Samuel Brown 3-27; Mark Fletcher Jr. 2-26; Damien Martinez 1-10 GT — Malik Rutherford 4-28, 1 TD; Eric Singleton Jr. 2-14; Jackson Hawes 2-11; Bailey Stockton 1-27; Chase Lane 1-15, 1 TD; Trey Cooley 1-4

INTERCEPTIONS: MIA --- None

GT — None

FUMBLE RECOVERIES: MIA --- None

GT — Jordan van den Berg (1)

FORCED FUMBLES: MIA — None GT — Romello Height (1)

TACKLES FOR LOSS: MIA — Jaylin Alderman 2.5-3; Francisco Mauigoa 1-2; Ahmad Moten 1-2; Chase Smith 0.5-2; Rueben Bain Jr. 0.5-2; Tyler Baron 0.5-1 GT — Kyle Efford 1-10; Romello Height 1-2; Omar Daniels 1-1; Trenilyas Tatum 0.5-3; Thomas Gore 0.5-3

SACKS: MIA - None

GT — Kyle Efford 1-10; Romello Height 1-2; Trenilyas Tatum 0.5-3; Thomas Gore 0.5-3

2024 GEORGIA TECH FOOTBALL GAME NOTES

GAME 12 AT NO. 6 GEORGIA • FRIDAY, NOV. 29

				STA 2-5	TE	29
G			GEC	DRG	IA TECH	30
Game 11 • L	5. Nov 21	2024		5-3 nta (ia. • Bobby Dodd S	Stadium (34 591)
SCORING SUM				inta, t	-	staulum (54,591)
	1	2	3	4	F	
NC State	7	0	0	22	29	
Georgia Tech	7	6	3	14	30	
	E.J. Lights					NCST 0 - GT 7
					ck), 9-75, 04:51	NCST 7 - GT 7
	A.Birr 44					NCST 7 - GT 10
	A.Birr 41					NCST 7 - GT 13
	A.Birr 45				1) 7 75 04 00	NCST 7 - GT 16
					ck), 7-75, 04:08	NCST 14 - GT 16
	H.King 3 y					NCST 14 - GT 23
	,	·	·		<), 6-75, 02:33	NCST 21 - GT 23
			,		rush), 4-72, 01:00 '-75, 01:08	NCST 29 - GT 23 NCST 29 - GT 30
0.22 01	A.FHIU IC	yu Tusi	i (A.DIII	r_{IU} , I	-73,01.00	11031 29 - 01 30

TEAM STATISTICS

	NCST	GT
First Downs	. 16	. 19
Rushes-Yards	. 29-253	. 36-119
Passing Yards		
Pass Comp-Att-Int	. 17-30-3	. 22-36-1
Total Offense	. 400	. 391
Fumbles-Lost	. 0-0	1-0
Penalties-Yards		
Punts-Yards (Avg./Net)	. 5-217 (43.4/43)	5-189 (37.8/33.8)
Kickoffs-Yards (Avg./Net)	. 5-325 (65/40)	7-440 (62.9/39.6)
Punt Returns (NoYdsTD)	. 0-0-0	1-2-0
Kickoff Returns (NoYdsTD)		
Interceptions (NoYdsTD)	. 1-18-0	. 3-46-1
Fumble Returns (NoYdsTD)	. 0-0-0	0-0-0
Time of Possession		
Third-Down Conversions	. 5-of-12	5-of-14
Fourth-Down Conversions	. 0-of-1	0-of-1
Red-Zone Scores-Chances		
Sacks By (NoYds.)	. 1-6	. 1-1
Field Goals	. 0-1	. 3-3
Points Off Turnovers	. 0	14

INCSTIVIDUAL STATISTICS

RUSHING: NCST — CJ Bailey 9-83, 3 TDs; Holleywood Smothers 7-79, 1 TD; Kendrick Raphael 9-78; Jordan Waters 3-10; KC Concepcion 1-3

GT — Aaron Philo 7-57, 1 TD; Jamal Haynes 14-37; Haynes King 8-22, 1 TD; Chad Alexander 3-9; Bailey Stockton 1-4; TEAM 1--4; Eric Singleton 2--5

PASSING: NCST — CJ Bailey 17-30-3, 147 GT — Aaron Philo 19-33-1, 265; Haynes King 3-3-0, 7

RECEIVING: NCST — Jordan Waters 3-45; Dacari Collins 3-42; KC Concepcion 3-21; Justin Joly 3-11; Noah Rogers 2-10; Holleywood Smothers 1-8; Keenan Jackson 1-6; Wesley Grimes 1-4 GT — Eric Singleton Jr. 5-106; Bailey Stockton 5-54; Avery Boyd 4-45; Jamal Haynes 4-34; Jackson Hawes 1-20; Chase Lane 1-6; Malik Rutherford 1-5; Chad Alexander 1-2

INTERCEPTIONS: NCST — Bishop Fitzgerald GT — E.J. Lightsey, Romello Height, Trenilyas Tatum

FUMBLE RECOVERIES: NCST — None GT — None

FORCED FUMBLES: NCST — None GT — None

TACKLES FOR LOSS: NCST — Devon Betty 2-9; DK Kaufman 1-8; Isaiah Crowell 1-2; Karnal Bonner 1-1 GT — Thomas Gore 2-2; LaMiles Brooks 1-4; Kyle Efford 1-1

SACKS: NCST — Devon Betty 1-6 GT — Kyle Efford 1-1





2024-25 Georgia Tech Football Game Results All games

Team Results

	Date	Opponent		Score	Overall	Conf	Time	Attend
*	08/24/2024	vs Florida St.	W	24-21	1-0	1-0	3:00	47998
	08/31/2024	Georgia St.	W	35-12	2-0	1-0	3:12	40113
*	09/07/2024	at Syracuse	L	28-31	2-1	1-1	3:18	39550
	09/14/2024	VMI	W	59-7	3-1	1-1	3:03	31729
*	09/21/2024	at Louisville	L	19-31	3-2	1-2	3:30	50727
*	10/05/2024	Duke	W	24-14	4-2	2-2	3:05	37287
*	10/12/2024	at North Carolina	W	41-34	5-2	3-2	3:33	44482
	10/19/2024	vs Notre Dame	L	13-31	5-3	3-2	3:17	59021
*	10/26/2024	at Virginia Tech	L	6-21	5-4	3-3	3:17	65633
*	11/09/2024	Miami (FL)	W	28-23	6-4	4-3	3:34	47358
*	11/21/2024	NC State	W	30-29	7-4	5-3	3:36	34591





Team Statistics

	GATECH	OPP
Scoring	307	254
Points per game	27.9	23.1
Points Off Turnovers	31	30
First Downs	229	194
Rushing	104	77
Passing	114	101
Penalty	11	16
Rushing Yardage	1981	1334
Yards gained rushing	2158	1539
Yards lost rushing	177	205
Rushing attempts	408	326
Average per rush	4.9	4.1
Average per game	180.1	121.3
TDs Rushing	26	12
Passing Yardage	2581	2412
Comp-Att-Int	218-342-6	212-337-5
Average per pass	7.5	7.2
Average per catch	11.8	11.4
Average per game	234.6	219.3
TDs Passing	12	16
Total offense	4562	3746
Total plays	750	663
Average per play	6.1	5.7
Average per game	414.7	340.5
Kick returns: #-Yards	18-343	13-304
Punt returns: #-Yards	17-120	22-207
Int returns: #-Yards	5-88	6-93
Kick return average	19.1	23.4
Punt return average	7.1	9.4
Int return average	17.6	15.5
Fumbles-Lost	8-1	6-5
Penalties-Yards	55-434	45-418
Average per game	39.5	38.0
Punts-Yards	45-1956	45-1959
Average per punt	43.5	43.5
Net punt average	37.1	40.4
Kickoffs-Yards	58-3690	53-3345
Average per kick	63.6	63.1
Net kick average	39.0	40.0
Time of possession / game	30:27	28:58
3rd-down conversion	57/142	42/137
3rd-down pct	40%	31%
4rd-down conversion	14/24	16/26





2024-25 Georgia Tech Football Overall Team Statistics All games

	GATECH	OPP
4rd-down pct	58%	62%
Sacks by-Yards	15-98	5-26
Misc Yards	0	0
Touchdowns scored	39	32
Field goals - attempts	11-17	10-17
On-Side kicks	1-2	0-0
Red-zone scores	(36-41) 88%	(24-28) 86%
Red-zone touchdowns	(29-41) 71%	(19-28) 68%
PAT-attempts	(38-38) 100%	(28-28) 100%
2-point conversion-attempts	(0-1) 0%	(2-4) 50%
Attendance	191078	200392
Games / Avg per game	5/38216	4/50098
Neutral site games	-	2/53510

Score by Periods

Team	1st	2nd	3rd	4th	ОТ	тот
Georgia Tech	83	81	48	95	0	307
Opponents	46	75	56	77	0	254





2024-25 Georgia Tech Football Individual Statistics All games

us		

Rusning									
Player	gp	att	gain	loss	net	avg	td	lg	avg/g
Jamal Haynes	11	138	763	46	717	5.2	9	68	65.2
Haynes King	9	90	517	49	468	5.2	8	30	52.0
Chad Alexander	8	47	253	5	248	5.3	1	28	31.0
Anthony Carrie	6	25	127	7	120	4.8	1	30	20.0
Eric Singleton, Jr.	11	18	127	10	117	6.5	1	35	10.6
Zach Pyron	9	35	137	22	115	3.3	4	20	12.8
Aaron Philo	4	12	76	0	76	6.3	1	18	19.0
Trelain Maddox	2	17	68	1	67	3.9	1	14	33.5
Malik Rutherford	11	7	38	0	38	5.4	0	10	3.5
Trey Cooley	3	6	26	0	26	4.3	0	8	8.7
Brody Rhodes	1	2	17	0	17	8.5	0	9	17.0
Daylon Gordon	11	2	5	0	5	2.5	0	3	0.5
Bailey Stockton	11	1	4	0	4	4.0	0	4	0.4
Leo Blackburn	10	1	0	0	0	0.0	0	0	0.0
Avery Boyd	11	1	0	2	-2	-2.0	0	0	-0.2
Team	11	6	0	35	-35	-5.8	0	0	-3.2
Total	11	408	2158	177	1981	4.9	26	68	180.1
Opponents	11	326	1539	205	1334	4.1	12	71	121.3

Punt Returns

Player	no.	yds	avg	td	lg
Rodney Shelley	14	94	6.7	0	26
Bailey Stockton	3	26	8.7	0	20
Total	17	120	7.1	0	26
Opponents	22	207	9.4	1	69

Interceptions

Player	no.	yds	avg	td	lg
Warren Burrell	1	27	27.0	0	27
Romello Height	1	16	16.0	0	16
Ahmari Harvey	1	15	15.0	0	15
Trenilyas Tatum	1	9	9.0	0	9
E.J. Lightsey	1	21	21.0	0	21
Total	5	88	17.6	0	27
Opponents	6	93	15.5	1	36

Kick Returns

Player	no.	yds	avg	td	lg
Eric Singleton, Jr.	10	222	22.2	0	40
Ryland Goede	2	16	8.0	0	12
Christian Leary	2	35	17.5	0	20
Zion Taylor	2	30	15.0	0	15
Jackson Hawes	1	17	17.0	0	17
Bailey Stockton	1	23	23.0	0	23
Total	18	343	19.1	0	40
Opponents	13	304	23.4	0	67

Fumbles Recovered

Player	no.	yds	avg	td	lg
Jordan van den Berg	2	0	0.0	0	0
Ahmari Harvey	1	0	0.0	0	0
Zeek Biggers	1	0	0.0	0	0
Clayton Powell-Lee	1	0	0.0	0	0
Total	5	0	0.0	0	0
Opponents	1	0	0.0	1	0

Passing

Player	gp	effic	comp-att-int	pct	yds	td	lg	avg/g
Haynes King	9	153.8	145-200-1	72.5	1607	9	52	178.6
Aaron Philo	4	114.5	38-74-2	51.4	565	1	57	141.3
Zach Pyron	9	107.6	35-65-3	53.8	409	2	60	45.4
Team	11	0.0	0-3-0	0.0	0	0	0	0.0
Total	11	135.2	218-342-6	63.7	2581	12	60	234.6
Opponents	11	135.7	212-337-5	62.9	2412	16	74	219.3

Receiving

j	-						
Player	gp	no.	yds	avg	td	lg	avg/g
Malik Rutherford	11	55	627	11.4	3	52	57.0
Eric Singleton, Jr.	11	48	668	13.9	2	57	60.7
Avery Boyd	11	22	292	13.3	2	33	26.5
Jamal Haynes	11	21	131	6.2	1	17	11.9
Chase Lane	11	16	186	11.6	3	32	16.9
Bailey Stockton	11	15	193	12.9	0	27	17.5
Jackson Hawes	10	11	142	12.9	0	33	14.2
Ryland Goede	9	4	43	10.8	0	16	4.8
Chad Alexander	8	4	22	5.5	0	12	2.8
Josh Beetham	8	3	29	9.7	0	17	3.6
Abdul Janneh	11	3	63	21.0	0	60	5.7
Christian Leary	4	3	27	9.0	0	17	6.8
Luke Harpring	4	3	43	14.3	0	27	10.8
Anthony Carrie	6	3	4	1.3	0	3	0.7
Isiah Canion	8	3	33	11.0	0	21	4.1
Trey Cooley	3	1	4	4.0	0	4	1.3
Leo Blackburn	10	1	24	24.0	1	24	2.4
Chris Elko	7	1	41	41.0	0	41	5.9
Trelain Maddox	2	1	9	9.0	0	9	4.5
Total	11	218	2581	11.8	12	60	234.6
Opponents	11	212	2412	11.4	16	74	219.3





2024-25 Georgia Tech Football Individual Statistics All games

Total Offense Scoring PAT Player total g plays rush pass avg/g Player 290 td fg kick rush rcv pass dxp saf pts Haynes King 9 468 1607 2075 230.6 Jamal Haynes 11 138 717 0 717 65.2 38-38 Aidan Birr 11-17 71 -----10 Aaron Philo 4 86 76 565 641 160.3 Jamal Haynes --60 _ _ 9 Zach Pyron 100 115 409 524 58.2 Haynes King 8 _ _ _ -_ _ 48 Chad Alexander 8 47 248 0 248 31.0 Zach Pyron 4 -24 -----3 Anthony Carrie 6 25 120 0 120 20.0 Chase Lane 18 ----Malik Rutherford 3 -Eric Singleton, Jr. 11 18 117 0 117 10.6 -18 _ _ ---2 3 18 Trelain Maddox 17 67 0 67 33.5 Eric Singleton, Jr. _ ------11 Avery Boyd 2 _ -_ _ -12 Malik Rutherford 7 38 0 38 3.5 Leo Blackburn 1 6 Trey Cooley 3 6 26 0 26 8.7 _ _ ---2 17 6 **Brody Rhodes** 1 0 17 17.0 E.J. Lightsey 1 ------2 5 0.5 Chad Alexander 6 Daylon Gordon 11 0 5 1 _ ------Aaron Philo 1 -_ --_ -6 **Bailey Stockton** 11 1 4 0 4 0.4 Trelain Maddox 1 6 Avery Boyd 11 1 -2 0 -2 -0.2 _ _ _ _ _ _ Team 11 0 -35 0 -35 -3.2 Anthony Carrie 1 _ 6 _ _ _ _ -11 750 Total 1981 2581 4562 414.7 Total 39 11-17 38-38 0 0 0 0 1 307 32 10-17 28-28 0 254 11 1334 2412 3746 340.5 Opponents 2 0 0 0 Opponents 663

Field Goals

Player	fg	pct.	01-19	20-29	30-39	40-49	50-99	lg	blk
Aidan Birr	11-17	64.7	0-0	5-5	1-2	4-7	1-3	51	2
Opponents	10-17	58.8	0-0	3-3	1-1	3-7	3-6	59	4

FG Sequence

Team Name	Georgia Tech	Opponents
Florida St.	51,(44)	(52),(59)
Virginia Tech	(34),(51)	55
Notre Dame	35	(42),46
Louisville	46,(26),50	52,(27)
Syracuse	45	43,(33)
VMI	(28)	
Duke	(23)	43
North Carolina	(26),(29),49	42,(50),(26)
NC State	(44),(41),(45)	58
Georgia St.		(21),(47)
Miami (FL)		(41)

Punting

Player	no.	yds	avg	lg	tb	fc	i20	50+	blk
David Shanahan	45	1956	43.5	61	4	7	13	8	0
Total	45	1956	43.5	61	4	7	13	8	0
Opponents	45	1959	43.5	57	1	15	16	13	1

Kickoffs								
Player	no.	yds	avg	tb	ob	retn	net	ydln
Aidan Birr	58	3690	63.6	44	0			
Total	58	3690	63.6	44	0	13	39	26
Opponents	53	3345	63.1	32	2	18	40	24

Numbers in (parentheses) indicate field goal was made





All Purpose

Player	g	rush	rcv	pr	kr	ir	total	avg/g
Eric Singleton, Jr.	11	117	668	0	222	0	1007	91.5
Jamal Haynes	11	717	131	0	0	0	848	77.1
Malik Rutherford	11	38	627	0	0	0	665	60.5
Haynes King	9	468	0	0	0	0	468	52.0
Avery Boyd	11	-2	292	0	0	0	290	26.4
Chad Alexander	8	248	22	0	0	0	270	33.8
Bailey Stockton	11	4	193	26	23	0	246	22.4
Chase Lane	11	0	186	0	0	0	186	16.9
Jackson Hawes	10	0	142	0	17	0	159	15.9
Anthony Carrie	6	120	4	0	0	0	124	20.7
Zach Pyron	9	115	0	0	0	0	115	12.8
Rodney Shelley	10	0	0	94	0	0	94	9.4
Aaron Philo	4	76	0	0	0	0	76	19.0
Trelain Maddox	2	67	9	0	0	0	76	38.0
Abdul Janneh	11	0	63	0	0	0	63	5.7
Christian Leary	4	0	27	0	35	0	62	15.5
Ryland Goede	9	0	43	0	16	0	59	6.6
Luke Harpring	4	0	43	0	0	0	43	10.8
Chris Elko	7	0	41	0	0	0	41	5.9
Isiah Canion	8	0	33	0	0	0	33	4.1
Trey Cooley	3	26	4	0	0	0	30	10.0
Zion Taylor	4	0	0	0	30	0	30	7.5
Josh Beetham	8	0	29	0	0	0	29	3.6
Warren Burrell	9	0	0	0	0	27	27	3.0
Leo Blackburn	10	0	24	0	0	0	24	2.4
E.J. Lightsey	7	0	0	0	0	21	21	3.0
Brody Rhodes	1	17	0	0	0	0	17	17.0
Romello Height	11	0	0	0	0	16	16	1.5
Ahmari Harvey	11	0	0	0	0	15	15	1.4
Trenilyas Tatum	11	0	0	0	0	9	9	0.8
Daylon Gordon	11	5	0	0	0	0	5	0.5
Team	11	-35	0	0	0	0	-35	-3.2
Total	11	1981	2581	120	343	88	5113	464.8
Opponents	11	1334	2412	207	304	93	4350	395.5





2024-25 Georgia Tech Football Overall Defense Statistics All games

Team Defense

				Та	ckles		Sacks	Pass	defen	se	Fumble	es	blk	d
##	Player	gp	ua	а	tot	tfl/yds	no-yds	int-yds	brup	qbh	fr-yds	ff	kick	saf
44	Kyle Efford	9	30	31	61	5.5-21	3-16	•	•	1			•	
3	Ahmari Harvey	11	42	13	55	2.5-6	•	1-15	2		1-0	1		
0	Trenilyas Tatum	11	31	18	49	5.5-28	2-19	1-9	2			1		
7	Taye Seymore	10	28	18	46	3-7			2				•	
5	Clayton Powell-Lee	11	25	18	43	0.5-1			3	1	1-0			
21	Omar Daniels	10	27	11	38	2-4			3					
1	LaMiles Brooks	10	20	15	35	3-7			2	1			•	
9	Romello Height	11	18	16	34	6.5-26	2.5-16	1-16		4		2		
4	Warren Burrell	9	21	3	24			1-27	4				•	
32	Sylvain Yondjouen	11	13	8	21	6-31	2.5-17		4	7				
15	Tah'j Butler	11	13	7	20	3.5-10				1				
17	Jackson Hamilton	11	9	10	19	1-2								
88	Zeek Biggers	11	10	9	19	2.5-4			3	1	1-0		2	
27	Josh Robinson	11	9	10	19	2-8	1-5		1	1				
16	Syeed Gibbs	8	12	7	19	4-11	1-5		1			1	1	
6	Rodney Shelley	10	15	3	18	5-8			4	1			1	
99	Jordan van den Berg	11	9	7	16	4-12	1-7			1	2-0		•	
2	E.J. Lightsey	7	8	7	15	0.5-1		1-21						
59	Thomas Gore	11	6	5	11	4-7	0.5-3		•					
8	Makius Scott	11	2	8	10	0.5-6	0.5-6		1	1				
11	Kevin Harris	11	7	2	9	1.5-5	1-4			2				
21	Daylon Gordon	11	7	1	8									
23	Zachary Tobe	10	6	1	7				3					
90	Jordan Boyd	8	2	4	6									
28	Austin Dean	10	5	1	6				•					
95	Jason Moore	11	2	3	5	1-3								
20	Christian Pritchett	9	2	2	4									
4	Abdul Janneh	11	2	2	4									
98	Amontrae Bradford	8	1	1	2								1	
86	Ryland Goede	9	1		1									
2	Eric Singleton, Jr.	11	1		1									
39	Will Kiker	4		1	1				•					
89	Chris Elko	7	1		1									
12	Aaron Philo	4	1		1									
	Totals	11	386	242	628	64-208	15-98	5-88	35	22	5-0	5	5	1
	Opponents	11	399	338	737	49-167	5-26	6-93	33	31	1-0	3	2	0





2024-25 Georgia Tech Football Passing Game-by-Game All games

#5 Zach Pyron	Comp	Att	Int	Pct	Yards	TD	Long	Sacked	Effic.
Georgia St.	1	1	0	100.0	-1	0	0	0-0	91.6
VMI	3	5	0	60.0	58	1	24	0-0	223.4
North Carolina	1	1	0	100.0	7	0	7	0-0	158.8
Notre Dame	20	36	2	55.6	269	1	60	2-14	116.4
Virginia Tech	10	22	1	45.5	76	0	17	1-5	65.4
Totals	35	65	3	53.8	409	2	60	3-19	107.6
#10 Haynes King	Comp	Att	Int	Pct	Yards	TD	Long	Sacked	Effic.
Florida St.	11	16	0	68.8	146	0	42	0-0	145.4
Georgia St.	24	29	1	82.8	275	2	52	0-0	178.3
Syracuse	29	39	0	74.4	266	1	45	0-0	140.1
VMI	17	22	0	77.3	275	3	50	0-0	227.3
Louisville	21	32	0	65.6	312	0	51	0-0	147.5
Duke	23	31	0	74.2	167	2	24	1-1	140.7
North Carolina	11	22	0	50.0	127	0	27	0-0	98.5
Miami (FL)	6	6	0	100.0	32	1	11	0-0	199.8
NC State	3	3	0	100.0	7	0	5	1-6	119.6
Totals	145	200	1	72.5	1607	9	52	2-7	153.8
#12 Aaron Philo	Comp	Att	Int	Pct	Yards	TD	Long	Sacked	Effic.
VMI	3	5	0	60.0	49	0	41	0-0	142.3
Virginia Tech	11	26	1	42.3	184	0	57	0-0	94.1
Miami (FL)	5	10	0	50.0	67	1	27	0-0	139.3
NC State	19	33	1	57.6	265	0	49	0-0	119.0
Totals	38	74	2	51.4	565	1	57	0-0	114.5





Rushing

Player	No-Yds/TD	FSU	GSU	SU	VMI	LOU	DU	UNC	ND	VT	UM	NCSU
Jamal Haynes	138-717/9	11-75/2	17-84/1	11-35/1	7-19/0	12-25/1	19-128/0	19-170/2	8-15/1	18-47/0	3-83/1	13-36/0
Haynes King	90-468/8	14-64/0	5-27/1	6-67/2	-	14-58/1	12-30/0	11-107/2	DNP	DNP	20-93/1	8-22/1
Chad Alexander	47-248/1	7-41/0	5-23/0	DNP	4-18/0	DNP	10-59/0	10-61/1	5-19/0	DNP	3-18/0	3-9/0
Zach Pyron	35-115/4	1-1/1	2-15/0	1-2/0	4-25/2	1-2/0	3-9/1	5-6/0	13-45/0	5-10/0	DNP	DNP
Anthony Carrie	25-120/1	DNP	4-41/0	5-5/0	4-37/1	DNP	-	DNP	DNP	8-33/0	4-4/0	DNP
Eric Singleton, Jr.	18-117/1	1-10/0	1-35/1	1-3/0	1-15/0	-	3-16/0	1-8/0	2-1/0	-	6-34/0	25/0
Trelain Maddox	17-67/1	DNP	DNP	DNP	9-53/1	8-14/0	DNP	DNP	DNP	DNP	DNP	DNP
Aaron Philo	12-76/1	DNP	DNP	DNP	-	DNP	DNP	DNP	DNP	2-6/0	3-13/0	7-57/1
Malik Rutherford	7-38/0	1-9/0	-	-	1-1/0	1-1/0	1-4/0	2-19/0	-	-	1-4/0	-
Trey Cooley	6-26/0	-	DNP	DNP	DNP	DNP	DNP	DNP	DNP	DNP	6-26/0	-
Brody Rhodes	2-17/0	DNP	DNP	DNP	2-17/0	DNP	DNP	DNP	DNP	DNP	DNP	DNP
Daylon Gordon	2-5/0	-	-	-	2-5/0	-	-	-	-	-	-	-
Bailey Stockton	1-4/0	-	-	-	-	-	-	-	-	-	-	1-4/0
Leo Blackburn	1-0/0	-	-	-	-	-	-	-	DNP	-	-	1-0/0
Avery Boyd	12/0	-	-	-	-	12/0	-	-	-	-	-	-

Receiving												
Player	No-Yds/TD	FSU	GSU	SU	VMI	LOU	DU	UNC	ND	VT	UM	NCSU
Malik Rutherford	55-627/3	4-66/0	7-131/1	7-38/0	4-50/1	7-113/0	8-76/0	3-35/0	4-32/0	6-53/0	4-28/1	1-5/0
Eric Singleton, Jr.	48-668/2	2-19/0	4-43/0	5-86/0	5-102/1	5-88/0	6-42/1	3-19/0	6-59/0	5-90/0	2-14/0	5-106/0
Avery Boyd	22-292/2	1-14/0	4-27/1	4-56/0	2-36/1	1-28/0	-	2-19/0	1-25/0	3-42/0	-	4-45/0
Jamal Haynes	21-131/1	2-16/0	2-6/0	5-26/0	1-5/0	1-11/0	3-12/1	1-9/0	2-12/0	-	-	4-34/0
Chase Lane	16-186/3	2-31/0	2-25/0	3-27/1	2-54/0	4-22/0	-	-	1-6/1	-	1-15/1	1-6/0
Bailey Stockton	15-193/0	-	1-9/0	2-17/0	2-24/0	-	1-18/0	-	2-37/0	1-7/0	1-27/0	5-54/0
Jackson Hawes	11-142/0	-	1-10/0	2-13/0	1-13/0	2-41/0	-	DNP	1-20/0	1-14/0	2-11/0	1-20/0
Ryland Goede	4-43/0	-	1-16/0	-	-	-	2-11/0	1-16/0	DNP	DNP	-	-
Chad Alexander	4-22/0	-	-	DNP	-	DNP	1-2/0	-	2-18/0	DNP	-	1-2/0
Abdul Janneh	3-63/0	-	-	-	1-1/0	-	-	-	1-60/0	1-2/0	-	-
Luke Harpring	3-43/0	DNP	DNP	-	1-7/0	DNP	DNP	2-36/0	-	DNP	DNP	DNP
Isiah Canion	3-33/0	DNP	DNP	DNP	-	-	1-4/0	-	-	2-29/0	-	-
Josh Beetham	3-29/0	-	1-6/0	-	-	-	DNP	DNP	DNP	2-23/0	-	-
Christian Leary	3-27/0	-	1-2/0	-	2-25/0	DNP	DNP	DNP	DNP	DNP	DNP	DNP
Anthony Carrie	3-4/0	DNP	11/0	1-3/0	-	DNP	1-2/0	DNP	DNP	-	-	DNP
Chris Elko	1-41/0	DNP	DNP	DNP	1-41/0	DNP	-	-	-	-	-	-
Leo Blackburn	1-24/1	-	-	-	1-24/1	-	-	-	DNP	-	-	-
Trelain Maddox	1-9/0	DNP	DNP	DNP	-	1-9/0	DNP	DNP	DNP	DNP	DNP	DNP
Trey Cooley	1-4/0	-	DNP	DNP	DNP	DNP	DNP	DNP	DNP	DNP	1-4/0	-





Total Tackles

Player	S-A	Total	FSU	GSU	SU	VMI	LOU	DU	UNC	ND	VT	UM	NCSU
Kyle Efford	30-31	61	1-9	5-8	5-1	1-2	6-1	1-2	6-4	DNP	DNP	2-4	3-0
Ahmari Harvey	42-13	55	6-2	3-0	5-3	3-0	1-0	5-2	3-2	3-1	4-0	6-2	3-1
Trenilyas Tatum	31-18	49	3-3	2-1	3-1	2-0	3-0	3-2	4-2	2-2	3-4	4-3	2-0
Taye Seymore	28-18	46	1-0	1-1	6-4	0-4	4-0	2-3	2-1	5-2	4-2	3-1	DNP
Clayton Powell-Lee	25-18	43	3-1	3-4	1-2	-	2-2	1-1	2-1	4-1	1-1	2-3	6-2
Omar Daniels	27-11	38	4-0	2-0	4-1	2-1	1-1	3-0	1-3	2-2	DNP	5-2	3-1
LaMiles Brooks	20-15	35	3-4	4-0	1-1	DNP	-	1-0	-	4-1	2-4	2-3	3-2
Romello Height	18-16	34	2-1	1-3	2-2	0-4	3-2	1-1	3-0	1-1	2-2	2-0	1-0
Warren Burrell	21-3	24	-	5-1	5-0	1-0	1-1	2-0	3-0	1-0	3-1	DNP	DNP
Sylvain Yondjouen	13-8	21	1-0	1-2	1-1	1-0	1-1	1-0	2-0	2-2	2-1	0-1	1-0
Tah'j Butler	13-7	20	1-1	1-0	-	4-1	2-1	-	-	3-0	1-3	-	1-1
Syeed Gibbs	12-7	19	DNP	DNP	1-1	2-1	2-0	1-2	2-2	3-1	1-0	DNP	-
Zeek Biggers	10-9	19	1-2	1-0	1-1	0-1	0-2	-	2-1	5-0	0-1	0-1	-
Jackson Hamilton	9-10	19	-	-	2-0	1-0	1-1	0-1	0-2	2-0	0-2	0-1	3-3
Josh Robinson	9-10	19	1-3	1-1	1-2	2-1	0-1	-	1-1	1-0	2-0	0-1	-
Rodney Shelley	15-3	18	1-1	3-0	1-0	-	-	1-0	2-0	DNP	4-0	1-1	2-1
Jordan van den Berg	9-7	16	-	0-2	1-0	2-2	-	3-0	2-1	-	1-0	-	0-2
E.J. Lightsey	8-7	15	1-0	1-0	DNP	DNP	DNP	DNP	0-1	2-1	1-1	3-3	0-1
Thomas Gore	6-5	11	-	0-1	0-1	0-1	1-0	-	-	3-0	0-1	0-1	2-0
Makius Scott	2-8	10	0-1	-	0-1	-	0-1	-	1-3	1-0	0-1	0-1	-
Kevin Harris	7-2	9	2-0	-	2-0	2-1	-	-	-	-	0-1	1-0	-
Daylon Gordon	7-1	8	1-0	-	-	-	-	1-0	1-0	1-0	2-1	1-0	-
Zachary Tobe	6-1	7	2-0	-	-	3-0	0-1	-	DNP	1-0	-	-	-
Austin Dean	5-1	6	1-0	1-0	-	-	-	1-0	DNP	1-0	1-1	-	-
Jordan Boyd	2-4	6	DNP	DNP	-	1-2	0-1	1-1	-	-	-	DNP	-
Jason Moore	2-3	5	-	-	-	-	-	0-1	0-1	1-0	1-1	-	-
Abdul Janneh	2-2	4	-	-	-	-	-	-	0-2	1-0	-	1-0	-
Christian Pritchett	2-2	4	DNP	DNP	-	0-1	-	-	1-0	-	0-1	1-0	-
Amontrae Bradford	1-1	2	DNP	-	-	1-0	-	DNP	0-1	DNP	-	-	-
Eric Singleton, Jr.	1-0	1	-	-	-	-	-	-	-	-	1-0	-	-
Aaron Philo	1-0	1	DNP	DNP	DNP	-	DNP	DNP	DNP	DNP	1-0	-	-
Ryland Goede	1-0	1	-	-	-	-	-	-	-	DNP	DNP	-	1-0
Chris Elko	1-0	1	DNP	DNP	DNP	-	DNP	-	-	-	-	-	1-0
Will Kiker	0-1	1	DNP	-	0-1	-	-						





2024-25 Georgia Tech Football Team Game-by-Game All games

			Rushi	ng		F	Receivi	ing		Pas	ssing			Kic	k Re	tur	ns	Pu	nt Re	turn	s	tot
Date	Opponent	no.	yds	td	lg	no.	yds	td	lg	cmp-att-int	yds	td	lg	no.	yds	td	lg	no.	yds	td	lg	off
08/24/2024	vs Florida St.	36	190	3	36	11	146	0	42	11-16-0	146	0	42	1	20	0	20	1	0	0	0	336
08/31/2024	Georgia St.	34	225	3	35	25	274	2	52	25-30-1	274	2	52	0	0	0	0	2	22	0 1	L5	499
09/07/2024	at Syracuse	24	112	3	26	29	266	1	45	29-40-0	266	1	45	1	15	0	15	0	0	0	0	378
09/14/2024	VMI	34	190	4	29	23	382	4	50	23-32-0	382	4	50	2	16	0	12	7	69	0 2	26	572
09/21/2024	at Louisville	37	98	2	26	21	312	0	51	21-32-0	312	0	51	2	40	0	23	1	1	0	1	410
10/05/2024	Duke	49	245	1	39	23	167	2	24	23-31-0	167	2	24	3	70	0	40	0	0	0	0	412
10/12/2024	at North Carolina	48	371	5	68	12	134	0	27	12-23-0	134	0	27	1	21	0	21	0	0	0	0	505
10/19/2024	vs Notre Dame	29	64	1	20	20	269	1	60	20-38-2	269	1	60	4	98	0	31	1	4	0	4	333
10/26/2024	at Virginia Tech	33	96	0	17	21	260	0	57	21-48-2	260	0	57	1	16	0	16	4	22	0 1	16	356
11/09/2024	Miami (FL)	48	271	2	65	11	99	2	27	11-16-0	99	2	27	3	47	0	17	0	0	0	0	370
11/21/2024	NC State	36	119	2	18	22	272	0	49	22-36-1	272	0	49	0	0	0	0	1	2	0	2	391
Georgia Te	ch	408	1981	26	68	218	2581	12	60	218-342-6	2581	12	60	18	343	0	40	17	120	0 2	26	4562
Opponents	•	326	1334	12	71	212	2412	16	74	212-337-5	2412	16	74	13	304	0	67	22	207	16	59	3746

Georgia Tech Averages

Games	Avg/ rush	Avg/ catch	Pass effic	KR avg	PR avg	All purpose avg/game	Total offense avg/game
11	4.9	11.8	135.2	19.1	7.1	464.8	414.7

			Т	ackle	S	Sacks	F	umble	Pass I	Defe	nse	blkd	PAT at	ttemp	ots		off	
Date	Opponent	ua	a	total	tfl-yds	no-yds	ff	fr-yds	int-yds	qbh	brup	kick	kick	rush	rcv	saf	t/o	pts
08/24/2024	vs Florida St.	35	28	63	7.0-17	1-4	0	0-0	0-0	1	1	0	3-3	0	0	0	0	24
08/31/2024	Georgia St.	35	24	59	8.0-15	0-0	0	1-0	0-0	1	4	0	5-5	0	0	0	7	35
09/07/2024	at Syracuse	42	22	64	3.0-10	1-5	0	0-0	0-0	1	6	2	4-4	0	0	0	0	28
09/14/2024	VMI	28	22	50	10.0-39	3-23	1	1-0	0-0	0	2	0	8-8	0	0	0	3	59
09/21/2024	at Louisville	28	16	44	3.0-7	0-0	0	0-0	0-0	4	0	1	2-2	0	0	1	0	19
10/05/2024	Duke	28	16	44	4.0-13	1-7	0	0-0	1-15	1	4	0	3-3	0	0	0	0	24
10/12/2024	at North Carolina	38	28	66	4.0-23	3-21	2	2-0	0-0	6	6	1	5-5	0	0	0	0	41
10/19/2024	vs Notre Dame	49	14	63	6.0-14	0-0	0	0-0	1-27	1	1	0	1-1	0	0	0	7	13
10/26/2024	at Virginia Tech	37	30	67	11.0-44	2-19	1	0-0	0-0	4	3	1	0-0	0	0	0	0	6
11/09/2024	Miami (FL)	34	28	62	4.0-19	3-18	1	1-0	0-0	3	3	0	4-4	0	0	0	0	28
11/21/2024	NC State	32	14	46	4.0-7	1-1	0	0-0	3-46	0	5	0	3-3	0	0	0	14	30
Georgia Te	ch	386	242	628	64.0-208	15-98	5	5-0	5-88	22	35	5	38-38	0	0	1	31	307
Opponents	;	399	338	737	49.0-167	5-26	3	1-0	6-93	31	33	2	28-28	2	0	0	30	254

				Punt	ing					Field	d Goa	ls		Kic	koffs		
Date Opponent	no.	yds	avg	long	blkd	tb	fc	50+	i20	md-att	long	blkd	no.	yds	avg	tb	ob
08/24/2024 vs Florida St.	2	93	46.5	49	0	0	0	0	0	1-2	44	0	4	260	65.0	3	0
08/31/2024 Georgia St.	3	123	41.0	47	0	0	2	0	1	0-0	0	0	6	385	64.2	4	0
09/07/2024 at Syracuse	4	193	48.3	61	0	1	1	1	2	0-1	0	0	4	260	65.0	4	0
09/14/2024 VMI	3	116	38.7	41	0	0	0	0	2	1-1	28	0	10	648	64.8	8	0
09/21/2024 at Louisville	2	113	56.5	58	0	0	0	2	2	1-3	26	1	4	248	62.0	3	0
10/05/2024 Duke	5	203	40.6	53	0	0	1	2	2	1-1	23	0	5	324	64.8	4	0
10/12/2024 at North Carolir	ia 5	208	41.6	52	0	0	0	1	1	2-3	29	0	8	475	59.4	4	0
10/19/2024 vs Notre Dame	4	180	45.0	54	0	2	0	1	0	0-1	0	1	2	130	65.0	2	0
10/26/2024 at Virginia Tech	7	318	45.4	54	0	0	0	1	0	2-2	51	0	3	195	65.0	3	0
11/09/2024 Miami (FL)	5	220	44.0	47	0	0	1	0	1	0-0	0	0	5	325	65.0	4	0
11/21/2024 NC State	5	189	37.8	46	0	1	2	0	2	3-3	45	0	7	440	62.9	5	0
Georgia Tech	45	1956	43.5	61	0	4	7	8	13	11-17	51	2	58	3690	63.6	44	0
Opponents	45	1959	43.5	57	1	1	15	13	16	10-17	59	4	53	3345	63.1	32	2





2024-25 Georgia Tech Football Opponents Game-by-Game All games

			Rushi	ng		F	Receiv	ing		Pas	ssing			Kic	k Re	tur	ns	Pu	nt Re	tur	ns	tot
Date	Opponent	no.	yds	td	lg	no.	yds	td	lg	cmp-att-int	yds	td	lg	no.	yds	td	lg	no.	yds	td	lg	off
08/24/2024	vs Florida St.	31	98	2	28	19	193	0	21	19-27-0	193	0	21	1	16	0	16	1	3	0	3	291
08/31/2024	Georgia St.	29	150	0	41	19	210	1	28	19-34-0	210	1	28	2	48	0	30	1	0	0	0	360
09/07/2024	at Syracuse	32	134	0	24	32	381	4	32	32-46-0	381	4	32	0	0	0	0	1	0	0	0	515
09/14/2024	VMI	28	12	0	14	13	92	1	34	13-19-0	92	1	34	1	14	0	14	1	0	0	0	104
09/21/2024	at Louisville	27	57	0	9	13	269	2	57	13-19-0	269	2	57	1	15	0	15	2	3	0	3	326
10/05/2024	Duke	20	74	0	20	18	205	2	65	18-31-1	205	2	65	1	67	0	67	3	44	0	23	279
10/12/2024	at North Carolina	34	201	2	71	18	216	1	53	18-34-0	216	1	53	4	89	0	39	2	76	1	69	417
10/19/2024	vs Notre Dame	39	168	3	23	21	217	0	28	21-30-1	217	0	28	0	0	0	0	2	14	0	12	385
10/26/2024	at Virginia Tech	33	99	1	41	17	134	2	31	17-28-0	134	2	31	0	0	0	0	7	65	0	25	233
11/09/2024	Miami (FL)	24	88	0	14	25	348	3	74	25-39-0	348	3	74	1	17	0	17	2	2	0	2	436
11/21/2024	NC State	29	253	4	53	17	147	0	28	17-30-3	147	0	28	2	38	0	22	0	0	0	0	400
Opponents	;	326	1334	12	71	212	2412	16	74	212-337-5	2412	16	74	13	304	0	67	22	207	1	69	3746
Georgia Te	ch	408	1981	26	68	218	2581	12	60	218-342-6	2581	12	60	18	343	0	40	17	120	0	26	4562

Opponents Averages

Games	Avg/ rush	Avg/ catch	Pass effic	KR avg	PR avg	All purpose avg/game	Total offense avg/game
11	4.1	11.4	135.7	23.4	9.4	395.5	340.5

			Т	ackle	S	Sacks	Fι	umble	Pass I	Defe	nse	blkd	PAT at	ttemp	ots		off	
Date	Opponent	ua	a	total	tfl-yds	no-yds	ff	fr-yds	int-yds	qbh	brup	kick	kick	rush	rcv	saf	t/o	pts
08/24/2024	vs Florida St.	35	20	55	3.0-18	0-0	0	0-0	0-0	1	1	0	1-1	1	0	0	0	21
08/31/2024	Georgia St.	41	20	61	5.0-15	0-0	0	0-0	1-0	1	4	0	0-0	0	0	0	6	12
09/07/2024	at Syracuse	30	22	52	3.0-5	0-0	0	0-0	0-0	3	3	0	4-4	0	0	0	0	31
09/14/2024	VMI	38	18	56	3.0-12	0-0	1	0-0	0-0	1	3	0	1-1	0	0	0	0	7
09/21/2024	at Louisville	32	50	82	7.0-20	0-0	1	1-0	0-0	6	1	1	4-4	0	0	0	7	31
10/05/2024	Duke	47	38	85	6.0-11	1-1	0	0-0	0-0	1	1	0	2-2	0	0	0	0	14
10/12/2024	at North Carolina	37	32	69	2.0-7	0-0	0	0-0	0-0	7	2	0	4-4	0	0	0	0	34
10/19/2024	vs Notre Dame	36	22	58	4.0-31	2-14	1	0-0	2-36	4	5	1	4-4	0	0	0	10	31
10/26/2024	at Virginia Tech	33	44	77	5.0-16	1-5	0	0-0	2-39	7	5	0	3-3	0	0	0	7	21
11/09/2024	Miami (FL)	33	36	69	6.0-12	0-0	0	0-0	0-0	0	3	0	2-2	0	0	0	0	23
11/21/2024	NC State	37	36	73	5.0-20	1-6	0	0-0	1-18	0	5	0	3-3	1	0	0	0	29
Opponents	;	399	338	737	49.0-167	5-26	3	1-0	6-93	31	33	2	28-28	2	0	0	30	254
Georgia Te	ch	386	242	628	64.0-208	15-98	5	5-0	5-88	22	35	5	38-38	0	0	1	31	307

					Punt	ing					Field	d Goa	ls		Kic	koffs		
Date C	Opponent	no.	yds	avg	long	blkd	tb	fc	50+	i20	md-att	long	blkd	no.	yds	avg	tb	ob
08/24/2024	vs Florida St.	2	86	43.0	44	0	1	0	0	1	2-2	59	0	4	259	64.8	3	0
08/31/2024	Georgia St.	3	138	46.0	55	0	0	0	1	1	2-2	47	0	4	255	63.8	3	1
09/07/2024 a	at Syracuse	2	38	19.0	38	1	0	0	0	1	1-2	33	1	6	373	62.2	4	1
09/14/2024	VMI	10	449	44.9	57	0	0	1	3	1	0-0	0	0	2	71	35.5	0	0
09/21/2024	at Louisville	2	95	47.5	56	0	0	1	1	1	1-2	27	1	7	443	63.3	5	0
10/05/2024 I	Duke	5	210	42.0	50	0	0	5	1	3	0-1	0	0	3	191	63.7	0	0
10/12/2024 a	at North Carolina	2	79	39.5	40	0	0	0	0	0	2-3	50	1	7	453	64.7	5	0
10/19/2024	vs Notre Dame	2	75	37.5	51	0	0	0	1	0	1-2	42	0	6	390	65.0	2	0
10/26/2024 a	at Virginia Tech	10	490	49.0	57	0	0	3	5	5	0-1	0	1	4	260	65.0	3	0
11/09/2024 I	Miami (FL)	2	82	41.0	44	0	0	1	0	2	1-1	41	0	5	325	65.0	2	0
11/21/2024	NC State	5	217	43.4	53	0	0	4	1	1	0-1	0	0	5	325	65.0	5	0
Opponents		45	1959	43.5	57	1	1	15	13	16	10-17	59	4	53	3345	63.1	32	2
Georgia Tec	:h	45	1956	43.5	61	0	4	7	8	13	11-17	51	2	58	3690	63.6	44	0





2024-25 Georgia Tech Football Team Game-by-Game Comparison All games

			First D	owns		Rushing	Passing		Total Offense	Return	Turn-
Opponent	Score	Total	Rush	Pass	Pen	Number-Yards	Comp-AttInt	Yards	Plays-Yards	Yards	Overs
Florida St.	24-21	18 / 20	12/6	6/12	0/2	36-190 / 31-98	11-16-0 / 19-27-0	146 / 193	52-336 / 58-291	20/19	0/0
Georgia St.	35-12	22 / 19	8/9	13/9	1/1	34-225 / 29-150	25-30-1 / 19-34-0	274 / 210	64-499 / 63-360	22 / 48	1/1
Syracuse	28-31	19/27	7/8	11/19	1/0	24-112 / 32-134	29-40-0 / 32-46-0	266 / 381	64-378 / 78-515	15/0	0/0
VMI	59-7	30 / 5	13/2	15/1	2/2	34-190 / 28-12	23-32-0 / 13-19-0	382 / 92	66-572 / 47-104	85 / 14	0/1
Louisville	19-31	18/14	6/4	11/7	1/3	37-98 / 27-57	21-32-0 / 13-19-0	312 / 269	69-410 / 46-326	41/18	1/0
Duke	24-14	25 / 15	14/4	9/9	2/2	49-245 / 20-74	23-31-0 / 18-31-1	167 / 205	80-412 / 51-279	85 / 111	0/1
North Carolina	41-34	25 / 21	18/10	7/8	0/3	48-371 / 34-201	12-23-0 / 18-34-0	134 / 216	71-505 / 68-417	21/165	0/2
Notre Dame	13-31	18/23	4/12	13/11	1/0	29-64 / 39-168	20-38-2 / 21-30-1	269 / 217	67-333 / 69-385	129/50	2/1
Virginia Tech	6-21	17 / 11	4/6	13/5	0/0	33-96 / 33-99	21-48-2 / 17-28-0	260 / 134	81-356 / 61-233	38 / 104	2/0
Miami (FL)	28-23	18/23	11/7	6/14	1/2	48-271 / 24-88	11-16-0 / 25-39-0	99 / 348	64-370 / 63-436	47 / 19	0/1
NC State	30-29	19/16	7/9	10/6	2/1	36-119 / 29-253	22-36-1 / 17-30-3	272 / 147	72-391 / 59-400	48 / 56	1/3
Totals	307-254	229 / 194	104 / 77	114 / 101	11/16	408-1981 / 326-1334	218-342-6 / 212-337-5	2581 / 2412	750-4562 / 663-3746	551 / 604	7/10

	3rd Down	4th Down	Time of	TOP	Avg	Avg	Avg	Punting	Penalties	
Opponents	Conversion	Conversion	Possession	Margin	Yds/Rush	Yds/Pass	Yds/Play	Number-Avg	Number-Yards	Sacks
Florida St.	5-9 / 5-12	0-0 / 2-3	29:21 / 30:39	-01:18	5.3 / 3.2	9.1 / 7.1	6.5 / 5.0	2-46.5 / 2-43.0	3-35.0 / 1-10.0	1/0
Georgia St.	4-9 / 3-12	2-2 / 2-4	30:02 / 29:58	00:04	6.6 / 5.2	9.1/6.2	7.8/5.7	3-41.0 / 3-46.0	8-72.0 / 4-40.0	0/0
Syracuse	7-13 / 10-17	1-2 / 2-2	21:37 / 36:54	-15:17	4.7 / 4.2	6.7 / 8.3	5.9/6.6	4-48.3 / 2-19.0	3-15.0 / 5-45.0	1/0
VMI	3-8 / 1-13	1-1 / 1-1	24:44 / 30:16	-05:32	5.6 / 0.4	11.9 / 4.8	8.7 / 2.2	3-38.7 / 10-44.9	6-47.0 / 5-50.0	3/0
Louisville	4-15 / 2-9	3-5 / 1-1	31:50 / 28:10	03:40	2.6 / 2.1	9.8/14.2	5.9/7.1	2-56.5 / 2-47.5	6-44.0 / 7-69.0	0/0
Duke	7-16 / 3-11	3-3 / 1-2	39:27 / 20:33	18:54	5.0/3.7	5.4 / 6.6	5.2 / 5.5	5-40.6 / 5-42.0	5-45.0 / 7-55.0	1/1
North Carolina	4-11 / 4-14	0-0 / 2-3	33:27 / 26:33	06:54	7.7 / 5.9	5.8/6.4	7.1/6.1	5-41.6 / 2-39.5	7-59.0 / 3-25.0	3/0
Notre Dame	4-14 / 4-12	3-5 / 3-4	24:15 / 35:45	-11:30	2.2 / 4.3	7.1/7.2	5.0/5.6	4-45.0 / 2-37.5	5-25.0 / 5-37.0	0/2
Virginia Tech	5-19 / 2-15	1-5 / 1-1	32:03 / 27:57	04:06	2.9/3.0	5.4 / 4.8	4.4 / 3.8	7-45.4 / 10-49.0	4-23.0 / 3-22.0	2/1
Miami (FL)	9-14 / 3-10	0-0 / 1-4	34:49 / 25:11	09:38	5.6 / 3.7	6.2 / 8.9	5.8/6.9	5-44.0 / 2-41.0	3-29.0 / 3-35.0	3/0
NC State	5-14 / 5-12	0-1/0-1	33:20 / 26:40	06:40	3.3 / 8.7	7.6/4.9	5.4/6.8	5-37.8 / 5-43.4	5-40.0 / 2-30.0	1/1
Totals	57-142 / 42-137	14-24 / 16-26	334:55 / 318:36	16:19	4.9 / 4.1	7.5 / 7.2	6.1 / 5.7	45-43.5 / 45-43.5	55-434.0 / 45-418.0	15 / 5

Note: Game totals are displayed in the format TEAM/OPPONENT for each category





3rd-Down Conversions

Date	Opponent		Score	Over	all	1st (Qtr	2nd	Qtr	3rd	Qtr	4th	Qtr	Over	time
08/24/2024	vs Florida St.	W	24-21	5-9	55.6	0-1	0.0	2-2	100.0	1-3	33.3	2-3	66.7	0-0	0.0
08/31/2024	Georgia St.	W	35-12	4-9	44.4	1-3	33.3	1-3	33.3	1-1	100.0	1-2	50.0	0-0	0.0
09/07/2024	at Syracuse	L	28-31	7-13	53.8	2-3	66.7	1-3	33.3	0-2	0.0	4-5	80.0	0-0	0.0
09/14/2024	VMI	W	59-7	3-8	37.5	1-3	33.3	1-2	50.0	0-1	0.0	1-2	50.0	0-0	0.0
09/21/2024	at Louisville	L	19-31	4-15	26.7	1-3	33.3	1-4	25.0	0-2	0.0	2-6	33.3	0-0	0.0
10/05/2024	Duke	W	24-14	7-16	43.8	2-4	50.0	1-4	25.0	2-4	50.0	2-4	50.0	0-0	0.0
10/12/2024	at North Carolina	W	41-34	4-11	36.4	1-4	25.0	2-3	66.7	0-1	0.0	1-3	33.3	0-0	0.0
10/19/2024	vs Notre Dame	L	13-31	4-14	28.6	2-4	50.0	1-3	33.3	1-4	25.0	0-3	0.0	0-0	0.0
10/26/2024	at Virginia Tech	L	6-21	5-19	26.3	3-5	60.0	0-3	0.0	1-5	20.0	1-6	16.7	0-0	0.0
11/09/2024	Miami (FL)	W	28-23	9-14	64.3	4-5	80.0	1-3	33.3	1-1	100.0	3-5	60.0	0-0	0.0
11/21/2024	NC State	W	30-29	5-14	35.7	1-3	33.3	1-4	25.0	1-3	33.3	2-4	50.0	0-0	0.0
	Georgia Tech			57-142	40.1	18-38	47.4	12-34	35.3	8-27	29.6	19-43	44.2	0-0	0.0
	Opponents			42-137	30.7	6-27	22.2	13-36	36.1	17-40	42.5	6-34	17.6	0-0	0.0

4th-Down Conversions

Date	Opponent		Score	Ove	rall	1s	t Qtr	2nd	d Qtr	3r	d Qtr	4th	Qtr	Over	time
08/24/2024	vs Florida St.	W	24-21	0-0	0.0	0-0	0.0	0-0	0.0	0-0	0.0	0-0	0.0	0-0	0.0
08/31/2024	Georgia St.	W	35-12	2-2	100.0	1-1	100.0	1-1	100.0	0-0	0.0	0-0	0.0	0-0	0.0
09/07/2024	at Syracuse	L	28-31	1-2	50.0	0-0	0.0	1-1	100.0	0-0	0.0	0-1	0.0	0-0	0.0
09/14/2024	VMI	W	59-7	1-1	100.0	0-0	0.0	0-0	0.0	0-0	0.0	1-1	100.0	0-0	0.0
09/21/2024	at Louisville	L	19-31	3-5	60.0	0-0	0.0	1-1	100.0	1-1	100.0	1-3	33.3	0-0	0.0
10/05/2024	Duke	W	24-14	3-3	100.0	1-1	100.0	1-1	100.0	0-0	0.0	1-1	100.0	0-0	0.0
10/12/2024	at North Carolina	W	41-34	0-0	0.0	0-0	0.0	0-0	0.0	0-0	0.0	0-0	0.0	0-0	0.0
10/19/2024	vs Notre Dame	L	13-31	3-5	60.0	1-1	100.0	0-1	0.0	0-0	0.0	2-3	66.7	0-0	0.0
10/26/2024	at Virginia Tech	L	6-21	1-5	20.0	0-0	0.0	0-0	0.0	0-0	0.0	1-5	20.0	0-0	0.0
11/09/2024	Miami (FL)	W	28-23	0-0	0.0	0-0	0.0	0-0	0.0	0-0	0.0	0-0	0.0	0-0	0.0
11/21/2024	NC State	W	30-29	0-1	0.0	0-0	0.0	0-1	0.0	0-0	0.0	0-0	0.0	0-0	0.0
	Georgia Tech			14-24	58.3	3-3	100.0	4-6	66.7	1-1	100.0	6-14	42.9	0-0	0.0
	Opponents					2-4	50.0	4-6	66.7	1-4	25.0	9-12	75.0	0-0	0.0

Time of Possession

Date	Opponent		Score	Overall	1st Qtr	2nd Qtr	3rd Qtr	4th Qtr	Overtime
08/24/2024	vs Florida St.	W	24-21	29:21	05:30	07:53	03:03	12:55	00:00
08/31/2024	Georgia St.	W	35-12	30:02	06:13	07:41	04:09	11:59	00:00
09/07/2024	at Syracuse	L	28-31	21:37	05:42	03:30	03:59	08:26	00:00
09/14/2024	VMI	W	59-7	24:44	07:20	07:41	05:06	04:37	00:00
09/21/2024	at Louisville	L	19-31	31:50	05:16	06:27	07:27	12:40	00:00
10/05/2024	Duke	W	24-14	39:27	11:44	07:41	05:51	14:11	00:00
10/12/2024	at North Carolina	W	41-34	33:27	07:52	10:28	05:56	09:11	00:00
10/19/2024	vs Notre Dame	L	13-31	24:15	10:27	04:04	05:43	04:01	00:00
10/26/2024	at Virginia Tech	L	6-21	32:03	05:52	10:35	07:17	08:19	00:00
11/09/2024	Miami (FL)	W	28-23	34:49	03:48	14:29	04:27	12:05	00:00
11/21/2024	NC State	W	30-29	33:20	06:06	12:46	05:33	08:55	00:00
	Georgia Tech		Total	334:55	75:50	93:15	58:31	107:19	00:00





2024-25 Georgia Tech Football By Quarter Statistics All games

Date	Opponent	Score	Overall	1st Qtr	2nd Qtr	3rd Qtr	4th Qtr	Overtime
		Avg.	30:27	06:54	08:29	05:19	09:45	00:00
	Opponents	Total	318:36	66:47	92:39	75:35	83:35	00:00
		Avg.	28:58	06:04	08:25	06:52	07:36	00:00





Georgia Tech Inside Opponent Red-Zone

				Times	Times	Total		Rush	Pass	FGs	F	ailed t	0 S(core in	side	RZ
Date	Opponent		Score	In RZ	Scored	Pts	TDs	TDs	TDs	Made	FGA	Down	Int	Fumb	Half	Game
08/24/2024	vs Florida St.	W	24-21	3	3	21	3	3	0	0	0	0	0	0	0	0
08/31/2024	Georgia St.	W	35-12	3	3	21	3	2	1	0	0	0	0	0	0	0
09/07/2024	at Syracuse	L	28-31	2	2	14	2	1	1	0	0	0	0	0	0	0
09/14/2024	VMI	W	59-7	6	6	38	5	4	1	1	1	0	0	0	0	0
09/21/2024	at Louisville	L	19-31	3	2	10	1	1	0	1	1	1	0	0	0	0
10/05/2024	Duke	W	24-14	4	4	24	3	1	2	1	1	0	0	0	0	0
10/12/2024	at North Carolina	W	41-34	6	6	34	4	4	0	2	2	0	0	0	0	0
10/19/2024	vs Notre Dame	L	13-31	3	2	13	2	1	1	0	1	0	0	0	0	0
10/26/2024	at Virginia Tech	L	6-21	2	1	3	0	0	0	1	1	1	0	0	0	0
11/09/2024	Miami (FL)	W	28-23	5	4	28	4	2	2	0	0	0	0	0	0	1
11/21/2024	NC State	W	30-29	4	3	17	2	2	0	1	1	0	1	0	0	0
	Totals 36 of 41	(87	.8%)	41	36	223	29	21	8	7	8	2	1	0	0	1

Opponents Inside Georgia Tech Red-Zone

				Times	Times	Total		Rush	Pass	FGs	F	ailed t	o se	core in	side	RZ
Date	Opponent		Score	In RZ	Scored	Pts	TDs	TDs	TDs	Made	FGA	Down	Int	Fumb	Half	Game
08/24/2024	Florida St.	W	24-21	1	1	7	1	1	0	0	0	0	0	0	0	0
08/31/2024	Georgia St.	W	35-12	3	1	3	0	0	0	1	1	2	0	0	0	0
09/07/2024	Syracuse	L	28-31	5	5	31	4	0	4	1	1	0	0	0	0	0
09/14/2024	VMI	W	59-7	1	1	7	1	0	1	0	0	0	0	0	0	0
09/21/2024	Louisville	L	19-31	1	1	3	0	0	0	1	1	0	0	0	0	0
10/05/2024	Duke	W	24-14	2	1	7	1	0	1	0	0	1	0	0	0	0
10/12/2024	North Carolina	W	41-34	4	4	24	3	2	1	1	1	0	0	0	0	0
10/19/2024	Notre Dame	L	13-31	4	4	24	3	3	0	1	1	0	0	0	0	0
10/26/2024	Virginia Tech	L	6-21	3	3	21	3	1	2	0	0	0	0	0	0	0
11/09/2024	Miami (FL)	W	28-23	2	1	6	1	0	1	0	0	1	0	0	0	0
11/21/2024	NC State	W	30-29	2	2	14	2	2	0	0	0	0	0	0	0	0
	Totals 24 of 2	8 (8	5.7%)	28	24	147	19	9	10	5	5	4	0	0	0	0





Georgia Tech - Game Highs

	40	Duly (10/05/2024)
RUSHES		Duke (10/05/2024)
YARDS RUSHING	371	
YARDS PER RUSH	7.7	at North Carolina (10/12/2024)
TD RUSHES	5	at North Carolina (10/12/2024)
PASS ATTEMPTS	48	at Virginia Tech (10/26/2024)
PASS COMPLETIONS	29	at Syracuse (09/07/2024)
YARDS PASSING	382	VMI (09/14/2024)
YARDS PER PASS	11.9	VMI (09/14/2024)
TD PASSES	4	VMI (09/14/2024)
TOTAL PLAYS	81	
TOTAL OFFENSE	572	VMI (09/14/2024)
YARDS PER PLAY	8.7	VMI (09/14/2024)
POINTS	59	VMI (09/14/2024)
SACKS BY	3	Miami (FL) (11/09/2024)
	3	at North Carolina (10/12/2024)
	3	VMI (09/14/2024)
FIRST DOWNS	30	VMI (09/14/2024)
PENALTIES	8	Georgia St. (08/31/2024)
PENALTY YARDS	72	Georgia St. (08/31/2024)
TURNOVERS	2	at Virginia Tech (10/26/2024)
	2	vs Notre Dame (N) (10/19/2024)
PUNTS	7	at Virginia Tech (10/26/2024)
PUNTING AVG	56.5	at Louisville (09/21/2024)
LONG PUNT	61	at Syracuse (09/07/2024)
PUNTS INSIDE 20	2	NC State (11/21/2024)
	2	Duke (10/05/2024)
	2	at Louisville (09/21/2024)
	2	VMI (09/14/2024)
	2	at Syracuse (09/07/2024)
LONG PUNT RETURN	26	VMI (09/14/2024)





Georgia Tech - Individual Game Highs

RUSHES	20	Haynes King vs Miami (FL) (11/09/2024)
YARDS RUSHING		Jamal Haynes at North Carolina (10/12/2024)
TD RUSHES	2	
ID ROSHES	2	Jamal Haynes at North Carolina (10/12/2024)
	2	Zach Pyron vs VMI (09/14/2024)
	2	Haynes King at Syracuse (09/07/2024)
	2	Jamal Haynes vs Florida St. (N) (08/24/2024)
LONG RUSH		Jamal Haynes at North Carolina (10/12/2024)
PASS ATTEMPTS		Haynes King at Syracuse (09/07/2024)
PASS COMPLETIONS		Haynes King at Syracuse (09/07/2024) Haynes King at Syracuse (09/07/2024)
YARDS PASSING		Haynes King at Louisville (09/21/2024)
TD PASSES		Haynes King vs VMI (09/14/2024)
LONG PASS		
RECEPTIONS		Zach Pyron vs Notre Dame (N) (10/19/2024) Malik Rutherford vs Duke (10/05/2024)
YARDS RECEIVING		Malik Rutherford vs Georgia St. (08/31/2024)
TD RECEPTIONS	1	Chase Lane vs Miami (FL) (11/09/2024)
	1	Malik Rutherford vs Miami (FL) (11/09/2024)
	1	Chase Lane vs Notre Dame (N) (10/19/2024)
		Jamal Haynes vs Duke (10/05/2024)
		Eric Singleton, Jr. vs Duke (10/05/2024)
		Avery Boyd vs VMI (09/14/2024)
		Leo Blackburn vs VMI (09/14/2024) Malik Rutherford vs VMI (09/14/2024)
		Eric Singleton, Jr. vs VMI (09/14/2024)
		Chase Lane at Syracuse (09/07/2024)
		Avery Boyd vs Georgia St. (08/31/2024)
		Malik Rutherford vs Georgia St. (08/31/2024)
LONG RECEPTION		Abdul Janneh vs Notre Dame (N) (10/19/2024)
PUNTS	7	David Shanahan at Virginia Tech (10/26/2024)
PUNTING AVG	, 56.5	
LONG PUNT		David Shanahan at Syracuse (09/07/2024)
PUNTS INSIDE 20	2	David Shanahan vs NC State (11/21/2024)
	2	David Shanahan vs Duke (10/05/2024)
	2	David Shanahan at Louisville (09/21/2024)
	2	David Shanahan vs VMI (09/14/2024)
	2	David Shanahan at Syracuse (09/07/2024)
LONG PUNT RETURN	26	-
LONG KICKOFF RETURN	40	
TACKLES	13	
SACKS	1.5	
TACKLES FOR LOSS	3	Rodney Shelley at Virginia Tech (10/26/2024)





Opponent - Game Highs

RUSHES	39	
YARDS RUSHING	253	NC State (11/21/2024)
YARDS PER RUSH	8.7	NC State (11/21/2024)
TD RUSHES	4	NC State (11/21/2024)
PASS ATTEMPTS	46	at Syracuse (09/07/2024)
PASS COMPLETIONS	32	at Syracuse (09/07/2024)
YARDS PASSING	381	at Syracuse (09/07/2024)
YARDS PER PASS	14.2	at Louisville (09/21/2024)
TD PASSES	4	at Syracuse (09/07/2024)
TOTAL PLAYS	78	at Syracuse (09/07/2024)
TOTAL OFFENSE	515	at Syracuse (09/07/2024)
YARDS PER PLAY	7.1	at Louisville (09/21/2024)
POINTS	34	at North Carolina (10/12/2024)
SACKS BY	2	vs Notre Dame (N) (10/19/2024)
FIRST DOWNS	27	at Syracuse (09/07/2024)
PENALTIES	7	Duke (10/05/2024)
	7	at Louisville (09/21/2024)
PENALTY YARDS	69	at Louisville (09/21/2024)
TURNOVERS	3	NC State (11/21/2024)
PUNTS	10	at Virginia Tech (10/26/2024)
	10	VMI (09/14/2024)
PUNTING AVG	49.0	at Virginia Tech (10/26/2024)
LONG PUNT	57	at Virginia Tech (10/26/2024)
	57	VMI (09/14/2024)
PUNTS INSIDE 20	5	at Virginia Tech (10/26/2024)
LONG PUNT RETURN	69	at North Carolina (10/12/2024)





Opponent - Individual Game Highs

PUCUEC	10	Orangian Hampton at North Coraline (10/12/2024)
RUSHES	18	
YARDS RUSHING	137	
TD RUSHES	3	
LONG RUSH	71	
PASS ATTEMPTS	46	Kyle McCord at Syracuse (09/07/2024)
PASS COMPLETIONS	32	Kyle McCord at Syracuse (09/07/2024)
YARDS PASSING	381	Kyle McCord at Syracuse (09/07/2024)
TD PASSES	4	Kyle McCord at Syracuse (09/07/2024)
LONG PASS	74	Cameron Ward vs Miami (FL) (11/09/2024)
RECEPTIONS	7	Jacolby George vs Miami (FL) (11/09/2024)
YARDS RECEIVING	125	Ja'Corey Brooks at Louisville (09/21/2024)
TD RECEPTIONS	2	Trebor Pena at Syracuse (09/07/2024)
	2	Oronde Gadsden II at Syracuse (09/07/2024)
LONG RECEPTION	74	Elijah Arroyo vs Miami (FL) (11/09/2024)
FIELD GOALS	2	Noah Burnette at North Carolina (10/12/2024)
	2	Liam Rickman vs Georgia St. (08/31/2024)
	2	Ryan Fitzgerald vs Florida St. (N) (08/24/2024)
LONG FIELD GOALS	59	Ryan Fitzgerald vs Florida St. (N) (08/24/2024)
PUNTS	10	Peter Moore at Virginia Tech (10/26/2024)
	10	Ben Shrewsbury vs VMI (09/14/2024)
PUNTING AVG	49.0	Peter Moore at Virginia Tech (10/26/2024)
LONG PUNT	57	Peter Moore at Virginia Tech (10/26/2024)
	57	Ben Shrewsbury vs VMI (09/14/2024)
PUNTS INSIDE 20	5	Peter Moore at Virginia Tech (10/26/2024)
LONG PUNT RETURN	69	Alijah Huzzie at North Carolina (10/12/2024)
LONG KICKOFF RETURN	67	Peyton Jones vs Duke (10/05/2024)
TACKLES	13	Shyheim Brown vs Florida St. (N) (08/24/2024)
SACKS	1.5	Rylie Mills vs Notre Dame (N) (10/19/2024)
TACKLES FOR LOSS	2.5	Jaylin Alderman vs Miami (FL) (11/09/2024)
	2.5	Tre Freeman vs Duke (10/05/2024)
INTERCEPTIONS	1	Bishop Fitzgerald vs NC State (11/21/2024)
	1	Jaylen Jones at Virginia Tech (10/26/2024)
	1	Keli Lawson at Virginia Tech (10/26/2024)
	1	Xavier Watts vs Notre Dame (N) (10/19/2024)
	1	Adon Shuler vs Notre Dame (N) (10/19/2024)
	1	Kenyatta Watson vs Georgia St. (08/31/2024)





2024-25 Georgia Tech Football Games Played All games

##	Player	GP-GS	FSU	GSU	SU	VMI	LOU	DU	UNC	ND	VT	UM	NCSU
0	Christian Leary	4/0	ХХХ	ХХХ	ХХХ	ХХХ							
0	Trenilyas Tatum	11/11	START	START	START	START	START	START	START	START	START	START	START
1	LaMiles Brooks	10/5	START	START	START		ххх	ххх	ххх	ххх	ххх	START	START
1	Leo Blackburn	10/0	ХХХ	XXX	XXX	ХХХ	ХХХ	ХХХ	ХХХ		XXX	ХХХ	XXX
2	E.J. Lightsey	7/1	ххх	ххх					ххх	ххх	START	ххх	ххх
2	Eric Singleton, Jr.	11/11	START	START	START	START	START	START	START	START	START	START	START
3	Ahmari Harvey	11/11	START	START	START	START	START	START	START	START	START	START	START
3	Trey Cooley	3/0	XXX									XXX	XXX
4	Warren Burrell	9/8	START	START	START	START	START	START	START	START	XXX		
4	Abdul Janneh	11/2	XXX	XXX	XXX	XXX	XXX	START	ХХХ	XXX	XXX	START	XXX
5	Zach Pyron	9/2	ххх	ххх	ххх	ххх	ххх	ххх	ххх	START	START		
5	Clayton Powell-Lee	11/11	START	START	START	START	START	START	START	START	START	START	START
6	Rodney Shelley	10/3	ХХХ	ХХХ	ХХХ	ХХХ	ХХХ	ХХХ	ХХХ		START	START	START
6	Anthony Carrie	6/0		XXX	XXX	XXX		ХХХ			XXX	XXX	
7	Chase Lane	11/6	START	ХХХ	START	START	ххх	START	START	ххх	START	ххх	XXX
7	Taye Seymore	10/7	ХХХ	XXX	XXX	START	START	START	START	START	START	START	
8	Makius Scott	11/6	START	START	START	START	START	ххх	ххх	ххх	XXX	ххх	START
8	Malik Rutherford	11/8	START	START	START	ХХХ	START	ХХХ	START	START	START	ХХХ	START
9	Avery Boyd	11/3	START	ххх	ххх	START	ххх	ххх	START	ххх	ххх	ххх	ххх
9	Romello Height	11/11	START	START	START	START	START	START	START	START	START	START	START
10	Haynes King	9/9	START	START	START	START	START	START	START			START	START
11	Kevin Harris	11/1	XXX	XXX	START	ХХХ	ХХХ	ХХХ	ХХХ	ххх	XXX	XXX	XXX
11	Jamal Haynes	11/11	START	START	START	START	START	START	START	START	START	START	
12	Aaron Philo	4/0				ХХХ					XXX	XXX	XXX
13	Horace Lockett	0/0											
13	Isiah Canion	8/0				XXX	XXX	XXX	XXX	XXX	XXX	XXX	XXX
14	Graham Knowles	0/0											
14	Nehemiah Chandler	1/0				XXX							
15	Luke Harpring	4/0			XXX	XXX			XXX	XXX			
15	Tah'j Butler	11/1	XXX	XXX	XXX	XXX	XXX	XXX	XXX	START	XXX	XXX	XXX
16	Brody Rhodes	1/0				XXX							
16	Syeed Gibbs	8/6			XXX	START	START	START	START	START	START		XXX
17	Josh Beetham	8/1	XXX	START	XXX	XXX	XXX				XXX	XXX	XXX
17	Jackson Hamilton	11/0	XXX	XXX	XXX	XXX	XXX	XXX	XXX	XXX	XXX	XXX	XXX
18	Zion Taylor	4/0		XXX		XXX	XXX	XXX					
18	Troy Stevenson IV	2/0									XXX		XXX
20	Christian Pritchett	9/0			XXX	XXX	XXX	XXX	XXX	XXX	XXX	XXX	XXX
20	Ben Guthrie	0/0											
21	Omar Daniels	10/3	START	START	ххх	ххх	ххх	ххх	ххх	ххх		ххх	START
21	Daylon Gordon	11/0	XXX	XXX	ххх	ххх	ХХХ	ххх	ххх	ХХХ	XXX	ХХХ	XXX
22	D.J. Moore	0/0											
23	Zachary Tobe	10/0	XXX	XXX	ХХХ	XXX	ХХХ	XXX		ХХХ	XXX	ХХХ	ххх
24		0/0											
24	Jayden Davis	6/0		ХХХ	ххх			ххх		ххх	XXX		ххх
25		0/0											
25	Nick Bliss	0/0											
26		3/0								XXX	XXX	XXX	
26	Evan Dickens	2/0	XXX	XXX									
27	Josh Robinson	11/6	XXX	START			START	START	START	XXX	XXX	XXX	XXX
27	Chad Alexander	8/0	XXX	XXX		XXX		XXX	XXX	XXX		XXX	XXX
28		10/0	XXX	XXX	XXX	XXX	XXX	XXX		XXX	XXX	XXX	XXX
28	Trelain Maddox	2/0				XXX	XXX						
20		0/0											
29		0/0											
30		3/0								 XXX	 XXX	 XXX	
31		0/0					•••	•••					
32	Sylvain Yondjouen	0/0 11/5	 START	 XXX	 XXX	 XXX	 XXX	 XXX	 XXX	 START	 START	 START	 START
33		11/5	XXX	XXX	XXX	XXX	XXX	XXX	XXX	XXX	XXX	XXX	XXX
34 35	Myles Forristall	0/0	 VVV	 YYY		 VVV	 VVV	 VVV	 VVV			 VVV	
30	Jacob Cruz	7/0	XXX	XXX		XXX	XXX	XXX	XXX			XXX	





2024-25 Georgia Tech Football Games Played All games

##	Player	GP-GS	FSU	GSU	SU	VMI	LOU	DU	UNC	ND	VT	UM	NCSU
36	Kace Adams	0/0											
37	Joseph Moseley	0/0											
38	A.J. Cheeks	0/0											
39	Will Kiker	4/0								XXX	XXX	XXX	XXX
39	James Whatley	0/0											
40	Joshua Taylor	0/0											
42	Luke Laughter	0/0											
43	David Shanahan	11/0	XXX										
44	Kyle Efford	9/9	START			START	START						
45	Andrew Nelms	0/0											
45	Bayler Duncan	0/0											
46	Henry Freer	11/0	XXX										
47	Joshua Ruder	0/0											
48	Joseph Stoever	0/0											
49	Ronnie Thomas	0/0											
49	Chuma Okoye	0/0											
50	Tana Alo-Tupuola	11/0	XXX										
52	Harrison Moore	8/1		XXX		XXX		XXX	XXX	START	XXX	XXX	XXX
53	Jack Collins	0/0											
54	Jordan Williams	11/11	START										
54	Caleb Dozier	0/0											
55	Corey Robinson II	11/6	XXX	XXX	XXX	XXX	XXX	START	START	START	START	START	START
56	Jacob Benjamin	0/0											
57	Cade Adams	0/0											
58	Brandon Best	11/0	XXX										
59	Thomas Gore	11/0	XXX										
59	Will Scissum	0/0											
60	Nick Pearson	0/0											
64	Ryan Purves	0/0											
67	Joe Fusile	11/11	START										
68	Bobby Campbell	0/0											
70	Jameson Riggs	0/0											
71	Jordan Brown	5/5	START	START	START	START	START						
72	Weston Franklin	11/11	START										
73	Patrick Screws, Jr.	0/0											
74	Benjamin Galloway	4/0	XXX	ХХХ	XXX	XXX							
76	Kai Greer	0/0											
77	Keylan Rutledge	11/11	START										
78	Ethan Mackenny	3/0									XXX	XXX	XXX
79	Jordan Floyd	0/0											
80	Brett Seither	0/0											
81		0/0											
82	Jackson Long	0/0											
83	Blake Ragsdale	0/0											
84	David Prince	0/0											
85	Jackson Hawes	10/8	XXX	START	START	START	START	XXX		START	START	START	START
86	Ryland Goede	9/4	XXX	ХХХ	ХХХ	XXX	START	START	XXX			START	START
87	Bailey Stockton	11/0	XXX	ХХХ	ХХХ	XXX	XXX	XXX	XXX	XXX	XXX	ХХХ	XXX
88	Zeek Biggers	11/11	START										
89	Chris Elko	7/0				XXX		XXX	XXX	XXX	XXX	ХХХ	XXX
90	Jordan Boyd	8/0			XXX		XXX						
91	Jaaymen Rochell	0/0											
92	Ty Thompson	0/0											
93	Drew Cohen	0/0											
94	Uche lloh	0/0											
95	Jason Moore	11/0	XXX	ХХХ	ХХХ	ХХХ	XXX	XXX	XXX	XXX	XXX	ХХХ	XXX
96	Shymeik Jones	1/0				ххх							
97	Landen Marshall	0/0											
98	Amontrae Bradford	8/0		ххх	ххх	ххх	ххх		ххх		ххх	ххх	ххх
99	Jordan van den Berg	11/5	XXX	XXX	XXX	XXX	XXX	START	START	START	START	START	XXX

