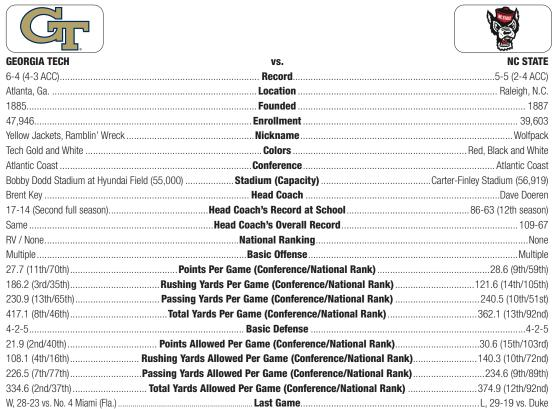
GEORGIA TECH

132ND SEASON ● 4 NATIONAL CHAMPIONSHIPS ● 15 CONFERENCE CHAMPIONSHIPS ● 46 BOWL APPEARANCES ● 26 BOWL VICTORIES

GEORGIA TECH (6-4, 4-3 ACC) vs. NC STATE (5-5, 2-4 ACC)

THURSDAY, NOVEMBER 21, 2024 • 7:30 P.M. ET • ATLANTA, GA. • BOBBY DODD STADIUM AT HYUNDAI FIELD

MATCHUP AT A GLANCE



TOP STORYLINES

• Georgia Tech wraps up the home portion of its 2024 schedule on Thursday night when it hosts NC State at Bobby Dodd Stadium at Hyundai Field.

• A lot is on the line for the Yellow Jackets in Thursday's home finale, highlighted by the opportunity to become the first Georgia Tech team since 1999 to go undefeated at Bobby Dodd Stadium. With a win over NC State, the Jackets would finish 5-0 this season at Bobby Dodd and become only the 16th Tech team with an unblemished record at the venerable stadium since it opened in 1913.

• With a win, the Jackets would also become only the third Tech team to go undefeated and untied at Bobby Dodd Stadium since 1966, joining the 1990 national championship team that went 6-0 at home and the 1999 squad that went 6-0 at Bobby Dodd during current head coach **Brent Key's** junior season.

• Georgia Tech (6-4, 4-3 ACC) is also looking to clinch a winning overall record for the second season in a row. The Yellow Jackets have not finished above .500 in back-to-back seasons since 2013 and 2014.

• A win would also secure a 5-3 final record in Atlantic Coast Conference play for the second-straight season, which would mark the first time that the Jackets have finished above .500 in ACC action since 2013 and '14.

• Thursday is Senior Day for Georgia Tech football, and the Yellow Jackets will honor 23 seniors prior to Thursday's kickoff — DL Zeek Biggers, TE Avery Boyd, DB LaMiles Brooks, DB Warren Burrell, RB Trey Cooley, WR Trent Davis, DB Kaleb Edwards, OL Weston Franklin, LS Henry Freer, TE Ryland Goede, DL Thomas Gore, DL Kevin Harris II, TE Jackson Hawes, WR Abdul Janneh, Jr., WR Chase Lane, QB Brody Rhodes, DL Joshua Robinson, LS Will Scissum, DL Makius Scott, P David Shanahan, LB Trenilyas Tatum, OL Jordan Williams and DL Sylvain Yondjouen.

SERIES HISTORY

ΘΕΝΙΕΘ ΠΙΘΙ UNI	
Series Record (Streak):	GT Leads, 20-11 (NC State: W1) GT leads 11-4
at Georgia Tech:	GT leads 11-4
at NC State:	GT leads 9-7
Neutral Sites:	None NC State 23, GT 13 (Dec. 5, 2020 - Raleigh, N.C.)
Last Meeting:	NC State 23, GT 13 (Dec. 5, 2020 - Raleigh, N.C.)

TALE OF THE TAPE

Average heights and weights of players listed on both teams' depth charts:

Georgia Tech		NC State
6-5, 309	Offensive Line	6-5, 313
6-5, 246	Tight Ends	6-4, 253
5-11, 200 Off	ensive Backs (QB and RB) 6-1, 217
6-0, 191	Receivers	6-1, 195
6-4, 273	Defensive Line	6-3, 273
6-2, 229	Linebackers	6-2, 226
6-1, 189	Defensive Backs	6-1, 196

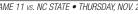
TOP PER	FORM	ERS	AT A	GLA	NCE	
PASSING	CO	MP.	ATT.	TD	YDS.	INT
Georgia Tech						
Haynes King	1	42	197	9	1,600	1
NC State						
CJ Bailey	1	46	226	12	1,794	5
RUSHING	A	IT.	YDS	-	AVG.	TD
Georgia Tech						
Jamal Haynes	1:	25	681		5.4	9
NC State						
Jordan Waters	8	32	400		4.9	4
RECEIVING	NO		YDS.		AVG.	TD
Georgia Tech						
Malik Rutherford	54		622		11.5	3
NC State						
KC Concepcion	47		395		8.4	5
TACKLES	UT	AT		п	TFL	SACK
Georgia Tech						
Kyle Efford	27	31	Į	58	4.5	2.0
NC State						
Sean Brown	36	37		73	7.5	3.0

2024 6	EORGIA TECH SCH	IEDIILE/RESI	ILTS
Overall:		Place: t-4th	
Home:	4-1 Away: 1-3 M	leutral: 1-0 Str	eak: W1
Date	Opponent	Time/Result	TV
Aug. 24	No. 10 Florida State*^	W, 24-21	ESPN
Aug. 31	GEORGIA STATE	W, 35-12	ACC Network
Sept. 7	at -/rv Syracuse*	L, 31-28	ACC Network
Sept. 14	VMI	W, 59-7	ACCNX
Sept. 21	at No. 19/20 Louisville*	L, 31-19	ESPN2
Oct. 5	-/rv DUKE*	W, 24-14	ACC Network
Oct. 12	at North Carolina*	W, 41-34	The CW
Oct. 19	No. 12/11 NOTRE DA	ME # L, 31-13	ESPN
Oct. 26	at Virginia Tech	L, 21-6	ACC Network
Nov. 9	No. 4 MIAMI (FLA.)*	W, 28-23	ESPN
Nov. 21	NC STATE* (Thur.)	7:30 p.m.	ESPN
Nov. 29	at No. 8 Georgia (Fri.)	7:30 p.m.	ABC
	astern; Home games in B	OLD CAPS	
* ACC gan ^ Aer Lind	ne jus College Football Classid	c (Dublin, Ireland)	
# at Merce	edes-Benz Stadium		
	for current/future games = for past games = AP/Coac		
ON TH	EAIR		
TV: ESPN	1		
• Play-t	y-Play		Matt Barrie
	st		
Sidelii Mobile A			Harry Lyles Jr.
	VatchESPN.com		
DADIO.	Coordia Toola Charta Nat	work	
	Georgia Tech Sports Net D y-Play		Andv Demetra
	st		,
	ne Reporter		
	a: 680 AM/93.7 FM The Fa		
	Georgia: Visit RamblinWrecl : SiriusXM 106 <u>or</u> 205	c.com for station at	tiliate list
	opps: GT Yellow Jackets, 68	30 The Fan, SiriusX	M, Tuneln
• Online: F	RamblinWreck.com, 680Th	eFan.com	
	IA TECH'S LAST G		
	Miami (Fla.)		
Location	Atlanta, Ga. (Bobby D	odd Stadium at H	yundai Field)
Total Off	ense		
	shing ssing		
Tu	novers		0
	fense shina		
	sning ssing		
	keaways		1
Passing Aar	Leader on Philo	5-10-0.	67 yds TD
Hay	/nes King		
Receivin	Ig Leaders lik Rutherford	1 roc	28 vds TD
Cha	ase Lane		
Rushing	Leaders	00	00 uda TD
	/nes King	20 carries,	93 yds., ID

Jamal Haynes......3 carries, 83 yds., TD

Defensive Leaders

GC -----



GEORGIA TECH MEE	DIA AVAILABILITY						
MON 18 Approx. 11:30 a.m. ET - Wedia availability with selected student-athletes (Bobby Dodd Stadium - Gate 6)	TUE 19 Approx. 11:30 a.m. ET - Head coach Brent Key media availability (Bobby Dodd Stadium - Gate 6) 6-7 p.m. ET - Brent Key Coach's Show — Georgia Tech Sports Network (680 AM/93.7 FM The Fan in Atlanta)	WED 20 NO AVAILABILITY	THU 221 7:30 p.m. ET - Georgia Tech vs. NC State (Atlanta, Ga Bobby Dodd Stadium at Hyundai Field) TV: ESPN Radio: Georgia Tech Sports Network (680 AM/93.7 FM The Fan in Atlanta) Postgame press conference - Head coach Brent Key and selected student-athletes (Location: Defensive Meeting Room – Bobby Dodd Stadium NW Tunnel)	FRI No availability		SAT 23 No availability	SUN 2
 Assistant A.D./Commun Mobile: (828) 964-6406 Email: mflynn@athletics.gat Assistant Director/Comm Mobile: (817) 757-6979 Email: abrandt@athletics.gat 	nunications & P.R. (Secondary	ball Contact): Mike Flynn y Football Contact): Anthony Bi	OFFICIAL	GEORGIA TEC WEBSITE: www.f @GTAthletics @GeorgiaTechFB /GTAthletics /GTAthletics /GTFootball	RamblinWree	CK.com @GTAthletics @GeorgiaTechFB	I
2 Georgia Tech is tied for se anked 93rd nationally wi 2 Georgia Tech is one of on ushing offense (35th - 1)	th 21 turnovers (1.6/game).	in fewest turnovers lost (6 - in the top 35 nationally in be	0.6/game). Last season, the oth rushing defense (16th - 1		up it to season w last 10 set clinch a to-back w and 2014 finalize back-to-b	RGIA TECH WIN WOU 7-4 overall, which would ins since 2018 and tied for easons (7 in 2018 and 8 i an above500 season, wh vinning seasons for the fir 4 (11-3); a 5-3 record in ACC play, pack winning records in cc since 2013 (5-3) and 201	be its most regular- or its second-most in t n 2016); ich would give it back st time since 2013 (7- which would give it onference action for th
and total offense (44th - 4 3/12 SMU and No. 17/1 4	422.3 ypg), joining the the to 6 Clemson.	op three teams in the confer	ally in both total defense (27 rence standings — No. 11/1	0 Miami and No.	 close of at Hyunda undefeate 	ut a perfect 5-0 campaigr ai Field, which would be th ad, untied season all-time n 1913, only their third sin	n at Bobby Dodd Stadiu ne Yellow Jackets' 16th at Bobby Dodd since i
12 Georgia Tech has blocked	12 kicks in 31 games since	e Brent Key took over as th	tion percentage (136-of-191 ne Yellow Jackets' interim he 2 blocked kicks are the most	ad coach in	since Tec • move to ing the A0	o 18-22 in regular-season h began ACC play in 1983 o 16-13 in Thursday night CC in 1983; 21-11 all-time versus NC	; home games since jo
lyundai Field (originally G 7th overall (5-0 at Bobb Ind '99 Jackets).	arant Field) opened in 1913.	With a win on Saturday, the	is now known as Bobby Doc 2024 Yellow Jackets would nly the third since 1966 (joir	become the	 be its for last 18 m move it 	purth win in its last five ga atchups with the Wolfpac to 12-4 all-time at home	mes and 14th win in i k; against NC State.
onsecutive games with a	a reception in program histor games from 2008-09. It is	ry and the Yellow Jackets' Ic	vhich is the seventh-longest ongest streak since Demaryiu st active streak in the nation	us Thomas had	 drop it be its o Hyundai F 	RGIA TECH LOSS WO to 6-5 overall and 4-4 in <i>I</i> nly defeat of the season a Field (4-1); nird-straight Thursday nigi	ACC play; t Bobby Dodd Stadium
	ow Jackets have played 28		n a Thursday night since it of r night games at home, and t		• drop it i	to 20-12 all-time against rst home loss to NC State	NC State;

GEORGIA TECH HEAD COACH BRENT KEY

Brent Key, a Georgia Tech alumnus and football letterwinner, was officially named the 21st head coach in Tech football history on Nov. 29, 2022.

After winning just 10 of its previous 38 games, Georgia Tech is 11-10 in Key's 21 games as the head coach at his alma mater, including a 7-6 mark in his first full season at the helm in 2023. The winning season was Tech's first since 2018 and was capped by a 30-17 win over UCF in the 2023 Union Home Mortgage Gasparilla Bowl in Tampa, Fla., which was the Yellow Jackets' first postseason victory since 2016.

The Jackets' 7-6 mark in 2023 included wins over No. 17 Miami (Fla.) and No. 17 North Carolina, which moved Georgia Tech to 4-0 against nationally ranked Atlantic Coast Conference opponents in Key's 21 games as head coach. Tech finished 5-3 overall in ACC play in '23, good for a tie for fourth place in the 14-team conference after being picked to finish 12th in the league's preseason poll.

The Yellow Jackets' success in 2023 was highlighted by one of the nation's most prolific offenses. Befitting Key's background as an all-ACC offensive lineman and one of college football's most successful offensive line coaches, the Jackets led the ACC and ranked among the top 15 nationally in rushing offense (203.8 ypg - 12th nationally) and sacks allowed (1.15 pg - 15th) in '23.

However, the offense wasn't the only area where the Jackets reflected their head coach's identity in '23, as they also ranked among the ACC and national leaders in blocked kicks (four - good for first in the ACC and a tie for third nationally), turnovers forced (25 - second in the ACC and ninth nationally) and fewest penalties (5.15 pg - third in the ACC).

Seven different Yellow Jackets earned all-ACC recognition in 2023, highlighted by all-America safety Jaylon King, Additionally, three freshmen – PK Aidan Birr, OL Ethan Mackenny and WR Eric Singleton Jr. - earned freshman all-America honors, putting a spotlight on the Jackets' bright future under Key.

Key took the reins of the program on a full-time basis after leading the Yellow Jackets to a 4-4 record over the final eight games of the 2022 season as interim head coach. The four wins included two road victories over nationally ranked opponents - a 26-21 win at No. 24 Pitt in his first game at the helm on Oct. 1 and a 21-17 triumph at No. 11 North Carolina on Nov. 19. The Jackets overcame a plethora of injuries – including to its top two quarterbacks – to finish 5-7 overall and 4-4 in Atlantic Coast Conference play after a 1-3 (0-1 ACC) start. The overall and conference win totals were Tech's highest since 2018, as was its fourth-place finish in the ACC Coastal Division standings (the Jackets defeated all three teams that finished ahead of them in the division standings – North Carolina, Pitt and Duke)

A 2001 Georgia Tech graduate (management), Key is the fifth Tech alumnus to serve as the Yellow Jackets' head coach, joining William Alexander (1912 graduate; head coach from 1920-44), Bill Fulcher (1956; 1972-73), Pepper Rodgers (1955; 1974-79) and Bill Curry (1965; 1980-86). Key played offensive line for the Jackets from 1996-2000.

Prior to being named Georgia Tech's interim head coach on Sept. 26 of this season, Key was in his fourth season as the Yellow Jackets' assistant head coach, run game coordinator and offensive line coach. In his four seasons at his alma mater, Georgia Tech's run game produced an all-American, three all-Atlantic Coast Conference honorees and finished in the top half of the ACC in rushing offense twice. Key has also mentored a pair of all-ACC offensive linemen.

Despite battling a rash of injuries across the offensive front throughout the season, 2021 marked the second-straight season that Tech's rushing offense ranked in the top half of the ACC under Key's watch, with tackle Devin Cochran earning honorable-mention all-ACC recognition before going on to sign with the National Football League's Cincinnati Bengals.

In 2020, the Jackets ranked fourth in the ACC in fewest sacks allowed (2.3 per game) and fifth in the league in rushing (190.8 yards per game), all with a true freshman (Jordan Williams) starting 9-of-10 games at right tackle.

Despite a multitude of injuries, the Jackets' offensive line improved throughout the 2019 season, as it went through the monumental transition from an option-based scheme to a pro-style, spread attack. During a one late-season three-game stretch, Tech faced teams that ranked first (Pitt), fourth (Miami) and eighth (Virginia) nationally in sacks. Tech's offensive front allowed just five total sacks in those three games, including none against eventual ACC Coastal Division champion Virginia. In all, the Jackets didn't surrender a sack in two of its final four contests.

Key came back to his alma mater after three seasons as offensive line coach at Alabama (2016-18), where he helped lead the Crimson Tide to two Southeastern Conference championships, three College Football Playoff championship games and the 2017 national title.

In each of his three seasons at Alabama, Key's offensive lines were finalists for the Joe Moore Award, which is presented annually to the nation's top offensive front, and was the only group in the nation to receive the honor all three seasons. He also coached four All-Americans (including two unanimous picks - tackle Cam Robinson in 2016 and tackle Jonah Williams in 2018) and nine all-SEC selections (including seven first-teamers) during his time with the Tide. In addition to being unanimous All-Americans, Robinson won the 2016 Outland Trophy as the nation's best interior lineman and Williams was a finalist for the award in '18. They also won the Jacobs Blocking Trophy (SEC's top offensive lineman) in '16 and '18, respectively.

Seven linemen that Key coached in his three seasons at Alabama went on to be selected in the National Football League Draft — Jedrick Wills (No. 10 overall, Cleveland Browns, 2020), Williams (No. 11 overall, Cincinnati Bengals, 2019), Alex Leatherwood (No. 17 overall, Las Vegas Raiders, 2021), Robinson (No. 34 overall, Jacksonville Jaguars, 2017), Ross Pierschbacher (fifth round, Washington Redskins, 2019), Bradley Bozeman (sixth round, Baltimore Ravens, 2018) and Deonte Brown (sixth round, Carolina Panthers, 2021).

Key was also lauded for his work on the recruiting trail at Alabama. He was tabbed as the nation's No. 2 recruiter by 247Sports for his work in landing the Crimson Tide's 2019 class and the No. 1 recruiter in the nation for his efforts with the 2020 class.

Prior to his three-year stint at Alabama, Key spent 11 seasons at UCF (2005-15). He started at UCF as a graduate assistant and worked his way up to assistant head coach (2012-15) and offensive coordinator (2014-15). He also coached tight ends for three seasons (2006-08), offensive line for six seasons (2009-14), running backs for one season (2015), was special teams coordinator for one season (2008) and recruiting coordinator for six seasons (2007, 2010-14) with the Knights. In 2012, 2013 and 2014, Key was nominated for the Broyles Award, given to the top assistant coach in college football

During Key's 11 seasons at UCF, the Knights won four conference championships (2007, 2010, 2013 and 2014), highlighted by a 12-1 campaign in 2013, which culminated with a 52-42 win over No. 5 Baylor in the Fiesta Bowl. The Knights beat two top-10 teams in '13 (Baylor and No. 8 Louisville) and Key's offensive front, which did not allow a sack against Penn State, Louisville, UConn or Baylor, helped pave the way for UCF to average 441.5 yards and 34.6 points per game, both among the highest marks in program history. His offensive line also provided protection for American Athletic Conference Offensive Player of the Year Blake Bortles.

In his six seasons as UCF's offensive line coach, eight different linemen earned all-conference recognition a total of 16 times and four went on to play in the NFL, including 2011 third-round draft pick Jah Reid. He also coached an NFL draft pick at tight end in Mike Merritt (2008).

During his time at UCF, Key coached under his head coach as a student-athlete at Georgia Tech, George O'Leary.

Key got his start in coaching as a graduate assistant at Georgia Tech in 2001-02 and served as tight ends and running backs coach at Western Carolina in 2004.

After redshirting as a true freshman, Key was a four-year starter at Georgia Tech (1997-2000). While making 44-straight starts at right guard, Key was a part of a senior class that led Georgia Tech to four-straight bowl appearances for the first time since 1953-56. As a sophomore in 1998, he helped lead Tech to a 10-2 record and a share of the ACC championship. During his junior campaign in 1999, the Jackets ranked No. 1 nationally in total offense (509.0 ypg). He was voted a team captain and all-ACC as a senior in 2000. In all, he was a key cog in an offensive front that helped the Yellow Jackets lead the ACC in rushing three times.

A Clay, Ala. native, Key, 46, was an all-state performer at Hewitt-Trussville H.S. He and his wife, Danielle, have a daughter, Harper.

THE BRENT KEY FILE	GEORGIA TECH ALUMNI TO SERVE AS
Personal	TECH FOOTBALL'S HEAD COACH
Hometown: Clay, Ala.	William Alexander
Education: Georgia Tech, 2001	Graduated from Georgia Tech: 1912
Family: Wife: Danielle; Child: Harper	Seasons as head coach: 1920-44 (25 seasons) Record as head coach: 134-95-15 (.580)
Coaching Experience	Bill Fulcher
2001-02 – Georgia Tech (Graduate Assistant)	Graduated from Georgia Tech: 1956
2004 – Western Carolina (Tight Ends/Running Backs)	Seasons as head coach: 1972-73 (Two seasons)
2005 – UCF (Graduate Assistant)	Record as head coach: 12-10-1 (.543)
2006 – UCF (Tight Ends)	Pepper Rodgers
2007 – UCF (Tight Ends/Recruiting Coordinator)	Graduated from Georgia Tech: 1955
2008 – UCF (Tight Ends/Special Teams Coordinator)	Seasons as head coach: 1974-79 (Six seasons)
2009 – UCF (Offensive Line)	Record as head coach: 34-31-2 (.522)
2010-11 – UCF (Offensive Line/Recruiting Coordinator)	Bill Curry
2012-13 – UCF – (Asst. Head Coach/OL/Recruiting Coord.)	Graduated from Georgia Tech: 1965
2014 – UCF (Asst. Head Coach/OC/OL/Recruiting Coord.)	Seasons as head coach: 1980-86 (Seven seasons)
2015 – UCF (Asst. Head Coach/OL/Running Backs	Record as head coach: 31-43-4 (.423)
2016-18 – Alabama (Offensive Line)	Brent Key
2019-22 – Georgia Tech (Asst. HC/Run Game Coord./OL)	Graduated from Georgia Tech: 2001
2022 – Georgia Tech (Interim Head Coach)	Seasons as head coach: 2022 (interim); 2023-pres. (pe
2023- – Georgia Tech (Head Coach)	Record as head coach: 17-14 (.548)

2023- - Georgia Tech (Head Coach)

(permanent)

GAME 11 vs. NC STATE • THURSDAY, NOV. 21

NOTING TECH'S WIN OVER NO. 4 MIAMI (FLA.)

• Georgia Tech kept the nation's top offense at bay and gashed No. 4 Miami (Fla.)'s defense for 271 yards on the ground to knock the Hurricanes from the ranks of the unbeaten with a 28-23 win on Nov. 9.

• Tech threw only 16 passes in QB **Haynes King's** first start after missing the two previous games due to injury.

• King accounted for 125 yards of offense (32 on 6-of-6 passing, 93 on a career-high 20 carries) and two touch-downs (one passing, one rushing).

• King split time behind center with true Fr. QB **Aaron Philo**, who completed 5-of-10 passes for 67 yards and a touchdown.

• DE Romello Height sealed the win for the Yellow Jackets with a strip sack of Miami QB Cam Ward that was recovered by DT Jordan van den Berg with 1:36 to go in the game.

• Georgia Tech's defense held Miami's vaunted offense to season lows for points, yards (436), rushing yards (88), third-down conversion percentage (.300) and time of possession (25:11). The Hurricanes had averaged 47.4 points, 556.9 yards, 186.4 rushing yards, a .588 third-down conversion rate and 34:02 in possession time per game coming in.

• The Yellow Jackets handed Miami its first loss of the season for the second-straight year. In 2023, the Jackets knocked the Hurricanes from the ranks of the unbeaten with a 23-20 win at Miami's Hard Rock Stadium.

• Georgia Tech moved to 6-1 against nationally ranked ACC opponents under head coach **Brent Key** (interim head coach – final eight games of 2022; full-time head coach – 2023-pres.).

• The win was Georgia Tech's first over a top-five opponent since a 28-23 win over No. 4 Virginia Tech on Oct. 17, 2009, snapping a 13-game losing streak against top-five teams.

• The win was Georgia Tech's ninth in 66 all-time matchups against top-five opponents (9-55-2).

• Georgia Tech moved to 15-14 all-time against Miami.

• The Yellow Jackets are one of only two ACC programs that have played Miami at least 15 times and are .500 or better against the Hurricanes, joining North Carolina (14-11).

• The win was Georgia Tech's second-straight against Miami and its fourth in the last six matchups with the Hurricanes.

• Georgia Tech's 17-play, 75-yard, 10-minute-and-45-second touchdown drive spanning the first and second quarters was the second-longest scoring drive in terms of time elapsed in program history (record: 10:47 TD drive at Virginia – Oct. 24, 2009).

• The 17-play scoring drive was also Georgia Tech's longest this season in terms of plays (prev.: 16-play FG drive at Louisville – Sept. 21). The Yellow Jackets' previous long TD drives of the season were 14 plays (Aug. 24 vs. Florida State and Oct. 5 vs. Duke).

• r-Jr. DB **Omar Daniels** had a career-high eight tackles (prev.: 5 at Syracuse – Sept. 7), including a tackle for loss and also had a pass break-up.

• r-So. LB **E.J. Lightsey** had a career-high six tackles (prev.: 3 vs. Notre Dame – Oct. 19).

GEORGIA TECH-NC STATE SERIES HISTORY

• Thursday's game is the 32nd all-time between Georgia Tech and NC State, in a series that dates back to 1918.

• Georgia Tech leads the all-time series, 20-11, including an 11-4 edge at home.

• Tech has won three of the last four and 13 of the last 17 matchups in the series.

• The series began with Georgia Tech outscoring NC State by a combined 145-0 in their first two matchups in Atlanta in 1918 (128-0) and 1922 (17-0).

• The teams would not meet again for 61 years until Tech began play in the Atlantic Coast Conference in 1983.

• The Yellow Jackets and Wolfpack met annually from 1983-2006. However, with the dawn of ACC divisional play in 2005, Tech and NC State have squared off just five times in the past 17 seasons.

• This year's matchup marks the fourth time that the Jackets and Wolfpack have met on a Thursday night. NC State is 2-1 in the previous three Thursday night matchups (1-1 at Georgia Tech).

 All three of the previous Thursday night matchups between Tech and NC State have been decided by seven points or less:

Sept. 21, 2000: NC State 30, GT 23 (OT) - Raleigh, N.C. Oct. 6, 2005: NC State 17, GT 14 - Atlanta Nov. 21, 2019: GT 28, NC State 26 - Atlanta

GEORGIA TECH-NC STATE SERIES RESULTS

	RANK			GT RESULT			
DATE	GT	NCSU	H/A	W/L/T	SCORE		
11/10/1918	-	-	h	W	128-0		
11/18/1922	-	-	h	W	17-0		
10/8/1983	-	-	а	W	20-10		
10/6/1984	12	-	h	L	22-27		
9/14/1985	-	-	а	W	28-18		
10/11/1986	-	-	h	W	59-21		
10/3/1987	-	-	а	L	0-17		
10/1/1988	-	-/25	h	L	6-14		
9/9/1989	-	-	а	L	28-38		
9/8/1990	-	-	h	W	21-13		
10/5/1991	21/23	19/18	а	L	21-28		
10/3/1992	23/23	21/18	h	W	16-13		
10/23/1993	-	-	а	L	23-28		
10/1/1994	-	22/20	а	L	13-21		
11/11/1995	-	-	h	W	27-19		
9/7/1996	-	-	а	W	28-16		
10/11/1997	25/-	-	h	W	27-17		
10/10/1998	-	23/23	а	W	47-24		
10/30/1999	7/7	-	h	W	48-21		
9/21/2000 (TH)	-	-	а	Lot	23-30		
10/20/2001	23/25	-	h	W	27-17		
11/2/2002	-	8/10	а	W	24-17		
10/4/2003	-	-	h	W	29-21		
11/6/2004	-	-	а	W	24-14		
10/6/2005 (TH)	24/23	-	h	L	14-17		
11/4/2006	20/20	-	а	W	31-23		
9/25/2010	-	-	h	L	28-45		
10/1/2011	21/21	-	а	W	45-35		
10/18/2014	-	-	а	W	56-23		
11/21/2019 (ТН)	-	-	h	W	28-26		
12/5/2020	-	-	а	L	13-23		

GEORGIA TECH AIMING FOR UNDEFEATED SEASON AT BOBBY DODD STADIUM

• With a win on Thursday, Georgia Tech would complete its first undefeated season at Bobby Dodd Stadium since 1999 and only its 16th unbeaten, untied campaign at the venerable stadium since it opened in 1913.

• Georgia Tech is 4-0 in its first four games at Bobby Dodd Stadium this season — def. Georgia State (35-12 - Aug. 31), VMI (59-7 - Sept. 14), Duke (24-14 - Oct. 5) and Miami (Fla.) (28-23 - Nov. 9).

• An undefeated campaign at Bobby Dodd Stadium would not only be Georgia Tech's first in 25 years, but only its third since 1966 (1990 and 1999).

GEORGIA TECH UNDEFEATED, UNTIED SEASONS AT BOBBY DODD STADIUM (OPENED 1913)

Year	(Head Coach)	Record
1917	(John Heisman)	8-0
1918	(John Heisman)	6-0
1920	(William Alexander)	7-0
1921	(William Alexander)	8-0
1927	(William Alexander)	8-0
	(William Alexander)	
1942	(William Alexander)	6-0
1946	(Bobby Dodd)	6-0
1947	(Bobby Dodd)	7-0
	(Bobby Dodd)	
1953	(Bobby Dodd)	6-0
1961	(Bobby Dodd)	5-0
1966	(Bobby Dodd)	7-0
1990	(Bobby Ross)	6-0
1999	(George O'Leary)	6-0

GEORGIA TECH ON THURSDAY NIGHTS

• This week's game will be the 40th regular-season contest that Georgia Tech has played on a Thursday night since it began Atlantic Coast Conference play in 1983.

• Tech is 17-22 in its previous 39 Thursday night games, but is 15-13 at Bobby Dodd Stadium.

• This season marks the 18th time in the last 24 years that the Yellow Jackets will play at least one Thursday night game during the regular season. Since 1991, the only years that Tech hasn't played a Thursday night game were 1992, 2012, 2014, 2017*, 2021 and 2023. *(Tech was scheduled to play at Miami (Fla.) on Thursday, Oct. 12, 2017, but that game was postponed two days due to the effects of Hurricane Irma).*

GEORGIA TECH-NC STATE SERIES RESULTS

	RANK GT RESULT						
DATE	OPP	GT	OPP	H/A	W/L/T	SCORE	
11/3/1983	Virginia	-	-	h	W	31-27	
9/19/1991	Virginia	17/19	-	h	W	24-21	
9/16/1993	Virginia	-	25/23	h	L	14-35	
9/1/1994	Arizona	-	7/8	h	L	14-19	
9/7/1995	Arizona	-	17/15	а	L	19-20	
9/28/1995	Maryland	-	16/17	h	W	31-3	
9/26/1996	Duke	_	_	h	W	48-22	
11/14/1996	Maryland	-	_	а	L	10-13	
10/30/1997	North Carolina	_	5/5	h	L	13-16	
11/12/1998	Clemson	22/23	_	а	W	24-21	
9/30/1999	Maryland	10/12	_	h	W	49-31	
9/21/2000	NC State	_	_	а	L	23-30	
11/9/2000	Virginia	24/-	-	h	W	35-0	
10/11/2001	Maryland	15/15	22/20	h	L	17-20	
11/1/2001	North Carolina	23/21	22/-	h	W	28-12	
10/17/2002	Maryland	_	_	а	L	10-34	
8/28/2003	BYU	-	_	а	L	13-24	
10/23/2003	Maryland	-	-	h	W	7-3	
10/28/2004	Virginia Tech	-	22/22	h	L	20-34	
10/6/2005	NC State	24/23	_	h	L	14-17	
9/21/2006	Virginia	-	_	h	W	24-7	
11/1/2007	Virginia Tech	-	11/13	h	L	3-27	
8/28/2008	Jacksonville Stat	ie –	-	h	W	41-14	
11/20/2008	Miami	-	23/-	h	W	41-23	
9/10/2009	Clemson	15/13	-	h	W	30-27	
9/17/2009	Miami	14/13	22/20	а	L	17-33	
11/4/2010	Virginia Tech	-	20/20	а	L	21-28	
9/1/2011	Western Carolina	a —	_	h	W	63-21	
11/10/2011	Virginia Tech	20/19	10/9	h	L	26-37	
9/26/2013	Virginia Tech	-	-	h	L	10-17	
11/14/2013	Clemson	-	8/4	а	L	31-55	
9/3/2015	Alcorn State	16/17	-	h	W	69-6	
11/12/2015	Virginia Tech	_	_	h	L	21-23	
9/22/2016	Clemson	-	5/3	h	L	7-26	
10/25/2018	Virginia Tech	-	-	а	W	49-28	
8/29/2019	Clemson	-	1/1	а	L	14-52	
11/21/2019	NC State	-	-	h	W	28-26	
12/10/2020	Pitt	-	-	h	L	20-34	
10/20/2022	Virginia	_	_	h		9-16	

TECH vs. RANKED OPPONENTS

• Georgia Tech is 6-5 against ranked opponents under head coach **Brent Key**.

• The Yellow Jackets are an ultra-impressive 6-1 against ranked Atlantic Coast Conference competition under Key, with four of the six wins coming away from home (26-21 at No. 24 Pitt - Oct. 1, 2022; 21-17 at No. 13/11 North Carolina - Nov. 19, 2022; 23-20 at No. 17 Miami (Fla.) - Oct. 7, 2023; 46-42 vs. No. 17 North Carolina - Oct. 28, 2023; 24-21 vs. No. 10 Florida State - Aug. 24, 2024; 28-23 vs. No. 4 Miami (Fla.) - Nov. 9, 2024). The Jackets suffered their only defeat to a ranked ACC opponent under Key in their 31-19 loss at Louisville on Sept. 21.

• With a pair of wins over nationally ranked teams in each of the last three seasons, the Yellow Jackets have defeated multiple ranked teams in three-consecutive seasons for the first time since 1955-57.

• Key became the second coach in Georgia Tech history to ever defeat a ranked opponent in his first game as the Yellow Jackets' head coach when the Yellow Jackets knocked off No. 24 Pitt, 26-21, on Oct. 1, 2022. Tech head coaches were previously 1-4 when facing nationally ranked teams in their GT debuts (Bill Fulcher – L, 34-3 vs. No. 15 Tennessee – 1972; Pepper Rodgers – L, 31-7 vs. No. 2 Notre Dame – 1974; Bill Curry – L, 26-3 vs. No. 2 Alabama – 1980; Mac McWhorter – W, 24-14 vs. No. 11 Stanford – 2001 Seattle Bowl; Geoff Collins – L, 52-14 vs. No. 1 Clemson – 2019).

GEORGIA TECH ALL-TIME vs. AP TOP 25

	ALL	H	A	N	BOWL
Top 25	94-178-5	48-79-4	29-87-1	16-12*	16-8
vs. ACC	34-59	21-24	12-32	1-3	0-0
vs. No. 1	2-13-1	1-4-1	1-9	0-0	0-0
vs. No. 2	0-9-1	0-5-1	0-3	0-1	0-0
vs. No. 3	1-9	0-4	1-5	0-0	0-0
vs. No. 4	3-11	2-8	1-3	0-0	0-0
vs. No. 5	3-13	1-8	2-5	0-0	0-0
vs. No. 6	5-8	3-5	1-3	1-0	1-0
vs. No. 7	3-11	2-4	0-6	1-1	1-1
vs. No. 8	5-7	3-2	1-5	1-0	1-0
vs. No. 9	6-9	3-3	1-5	1-1	1-1
vs. No. 10	5-8	0-3	1-4	4-1	3-1
vs. No. 11	4-7	1-2	1-4	2-1	2-1
vs. No. 12	5-7	2-3	2-4	1-0	1-0
vs. No. 13	6-7	2-2	3-3	1-2	1-1
vs. No. 14	2-12	1-6	1-6	0-0	0-0
vs. No. 15	4-7-1	3-5-1	0-2-1	1-0	1-0
vs. No. 16	5-3-2	4-0-1	1-3-1	0-1	0-0
vs. No. 17	11-5	7-1	2-2	2-2	2-2
vs. No. 18	6-8	4-3	2-5	0-0	0-0
vs. No. 19	7-5	2-1	3-4	2-0	2-0
vs. No. 20	2-9	1-5	1-3	0-0	0-0
vs. No. 21	2-1	2-1	0-0	0-0	0-0
vs. No. 22	2-4	2-2	0-2	0-0	0-0
vs. No. 23	3-1	1-0	2-0	0-1	0-1
vs. No. 24	1-0	0-0	1-0	0-0	0-0
vs. No. 25	1-4*	1-2	0-1	0-1*	0-0

* One win vacated due to NCAA sanctions

TECH IN THE NATIONAL RANKINGS

• Georgia Tech was nationally ranked for the first time since 2015 when it came in at No. 23 in the *Associated Press* Top 25 poll on Sept. 3.

• The Yellow Jackets' ranking was their first since they were No. 20 in AP poll on Sept. 20, 2015.

• Tech has been ranked in the AP poll 308 times since the poll's inception in 1936 (the poll listed 20 teams from 1936-88, except for from 1961-67, when only 10 teams were ranked; it began ranking 25 teams in 1989).

• The Yellow Jackets received one vote in this week's AP poll, coming in at 38th overall.

AS	SOCIATED PRESS	S TOP 25	POLL (NO	DV. 17)
Теа	m (1st-place votes)	Points	Record	Prev.
1	Oregon (62)	1550	11-0	1
2	Ohio State	1485	9-1	2
3	Texas	1413	9-1	3
4	Penn State	1319	9-1	4
5	Indiana	1310	10-0	5
6	Notre Dame	1191	9-1	8
7	Alabama	1130	8-2	9
8	Georgia	113	8-2	11
9	Ole Miss	1083	8-2	10
10	Tennessee	953	8-2	6
11	Miami (FL)	945	9-1	12
12	Boise State	880	9-1	13
13	SMU	819	9-1	14
14	BYU	785	9-1	7
15	Texas A&M	687	8-2	15
16	Colorado	583	8-2	18
17	Clemson	559	8-2	17
18	Army	55	9-0	16
19	South Carolina	44	7-3	23
20	Tulane	323	9-2	25
21	Arizona State	322	8-2	NR
22	lowa State	256	8-2	NR
23	UNLV	125	8-2	NR
24	Illinois	74	7-3	NR
25	Washington State	61	8-2	19
0.11				

Other receiving votes: Missouri 56, Memphis 38, Kansas State 36, *Syracuse 21, Louisville 15*, Pittsburgh 6, LSU 6, Louisiana-Lafayette 5, Vanderbilt 4, Colorado State 2, *Duke 2*, James Madison 2, **Georgia Tech 1**.

U.S. LBM COACHES TOP 25 POLL (Nov. 17)

Team Ist-place votes) Points Prev. Record 1 Oregon (55) 1,375 1 11-0 2 Ohio State 1,316 2 9-1 3 Texas 1,263 3 9-1 4 Penn State 1,158 5 9-1 5 Indiana 1,109 6 10-0 6 Notre Dame 1,096 7 9-1 7 Alabama 996 9 8-2 8 Georgia 993 10 8-2 9 Mississippi 984 11 8-2 10 Miam (Fla.) 847 12 9-1 11 Tennessee 823 4 8-2 12 SMU 744 13 9-1 13 Boise State 714 13 9-1 14 Texas A&M 646 15 8-2 15 BYU 633 8 9-1	U.S. LDIVI GUAGHES TUP 23 FULL (NUV. 17)							
2 Ohio State 1,316 2 9-1 3 Texas 1,263 3 9-1 4 Penn State 1,158 5 9-1 5 Indiana 1,109 6 10-0 6 Notre Dame 1,096 7 9-1 7 Alabama 996 9 8-2 8 Georgia 993 10 8-2 9 Mississippi 984 11 8-2 10 Miami (Fla.) 847 12 9-1 11 Tenessee 823 4 8-2 12 SMU 744 13 9-1 13 Boise State 714 13 9-1 14 Texas A&M 646 15 8-2 15 BYU 633 8 9-1 16 Clemson 569 16 8-2 17 Army 509 17 9-0	Tea	m (1st-place votes)	Points	Prev.	Record			
3 Texas 1,263 3 9-1 4 Penn State 1,158 5 9-1 5 Indiana 1,109 6 10-0 6 Notre Dame 1,096 7 9-1 7 Alabama 996 9 8-2 8 Georgia 993 10 8-2 9 Mississippi 984 11 8-2 10 Miami (Fla.) 847 12 9-1 11 Tennessee 823 4 8-2 12 SMU 744 13 9-1 13 Boise State 714 13 9-1 14 Texas A&M 646 15 8-2 15 BYU 633 8 9-1 16 Clemson 569 16 8-2 17 Army 509 17 9-0 18 Colorado 464 20 8-2 19 South Carolina 379 23 7-3 20 Tulane	1	Oregon (55)	1,375	1	11-0			
A Penn State 1,158 5 9-1 5 Indiana 1,109 6 10-0 6 Notre Dame 1,096 7 9-1 7 Alabama 996 9 8-2 8 Georgia 993 10 8-2 9 Mississippi 984 11 8-2 10 Miami (Fla.) 847 12 9-1 11 Tennessee 823 4 8-2 12 SMU 744 13 9-1 13 Boise State 714 13 9-1 14 Texas A&M 646 15 8-2 15 BYU 633 8 9-1 16 Clemson 569 16 8-2 17 Army 509 17 9-0 18 Colorado 464 20 8-2 19 South Carolina 379 23 7-3	2	Ohio State	1,316	2	9-1			
Indiana 1,109 6 10-0 6 Notre Dame 1,096 7 9-1 7 Alabama 996 9 8-2 8 Georgia 993 10 8-2 9 Mississippi 984 11 8-2 10 Miami (Fla.) 847 12 9-1 11 Tennessee 823 4 8-2 12 SMU 744 13 9-1 13 Boise State 714 13 9-1 13 Boise State 714 13 9-1 14 Texas A&M 646 15 8-2 15 BYU 633 8 9-1 16 Clemson 569 16 8-2 17 Army 509 17 9-0 18 Colorado 464 20 8-2 19 South Carolina 379 23 7-3 20	3	Texas	1,263	3	9-1			
Notre Dame 1,096 7 9-1 7 Alabama 996 9 8-2 8 Georgia 993 10 8-2 9 Mississippi 984 11 8-2 10 Miami (Fla.) 847 12 9-1 11 Tennessee 823 4 8-2 12 SMU 744 13 9-1 13 Boise State 714 13 9-1 14 Texas A&M 646 15 8-2 15 BYU 633 8 9-1 16 Clemson 569 16 8-2 17 Army 509 17 9-0 18 Colorado 464 20 8-2 19 South Carolina 379 23 7-3 20 Tulane 268 25 8-2 21 lowa State 251 NR 8-2 23	4	Penn State	1,158	5	9-1			
7 Alabama 996 9 8-2 8 Georgia 993 10 8-2 9 Mississippi 984 11 8-2 10 Miami (Fla.) 847 12 9-1 11 Tennessee 823 4 8-2 12 SMU 744 13 9-1 13 Boise State 714 13 9-1 14 Texas A&M 646 15 8-2 15 BYU 633 8 9-1 16 Clemson 569 16 8-2 17 Army 509 17 9-0 18 Colorado 464 20 8-2 19 South Carolina 379 23 7-3 20 Tulane 268 25 8-2 21 lowa State 251 NR 8-2 23 UNLV 93 NR 8-2 24 Memphis 77 NR 9-2 25 Kansa State	5	Indiana	1,109	6	10-0			
B Georgia 993 10 8-2 9 Mississippi 984 11 8-2 9 Mississippi 984 11 8-2 9 11 8-2 9 9 Mississippi 984 11 8-2 9 11 8-2 9 11 8-2 9 11 8-2 9 11 8-2 9 11 8-2 9 11 8-2 9 11 12 9-1 11 12 9-1 13 9-1 13 9-1 13 9-1 13 9-1 13 9-1 13 9-1 13 9-1 14 13 9-1 14 13 9-1 14 13 9-1 14 13 9-1 16 16 8-2 17 N 9-1 16 16 16 12 14 13 9-1 15 16 16 12 17 17 9-0 18 16 16 12	6	Notre Dame	1,096	7	9-1			
9 Mississippi 984 11 8-2 10 Miami (Fla.) 847 12 9-1 11 Tennessee 823 4 8-2 12 SMU 744 13 9-1 13 Boise State 714 13 9-1 13 Boise State 714 13 9-1 14 Texas A&M 646 15 8-2 15 BYU 633 8 9-1 16 Clemson 569 16 8-2 17 Army 509 17 9-0 18 Colorado 464 20 8-2 19 South Carolina 379 23 7-3 20 Tulane 280 NR 9-2 21 Iowa State 251 NR 8-2 23 UNLV 93 NR 8-2 24 Memphis 77 NP 9-2	7	Alabama	996	9	8-2			
10 Miami (Fla.) 847 12 9-1 11 Tennessee 823 4 8-2 12 SMU 744 13 9-1 13 Boise State 714 13 9-1 14 Texas A&M 646 15 8-2 15 BYU 633 8 9-1 16 Clemson 569 16 8-2 17 Army 509 17 9-0 18 Colorado 464 20 8-2 19 South Carolina 379 23 7-3 20 Tulane 280 NR 9-2 21 Iowa State 251 NR 8-2 23 UNLV 93 NR 8-2 24 Memphis 77 NR 9-2 25 Kansa State 67 19 7-3 25 Kansa State 67 19 7-3	8	Georgia	993	10	8-2			
Interpretation Interpr	9	Mississippi	984	11	8-2			
12 SMU 744 13 9-1 13 Boise State 714 13 9-1 14 Texas A&M 646 15 8-2 15 BYU 633 8 9-1 16 Clemson 569 16 8-2 17 Army 509 17 9-0 18 Colorado 464 20 8-2 19 South Carolina 379 23 7-3 20 Tulane 280 NR 9-2 21 lowa State 25 8-2 23 UNLV 93 NR 8-2 24 Memphis 77 NR 9-2 25 Kansas State 67 19 7-3 25 Kansas State 67 19 7-3 Others receiving votes: Washington State 65; Illinois 56; Missouri 44; <i>Syracuse 18</i> ; James Madison 11; Duke 9; Pittsburgh 7; Louisiana 5; Louisville 2; Vanderbilt 1; Sam Houston 1; LSU 1;	10	Miami (Fla.)	847	12	9-1			
13 Boise State 714 13 9-1 14 Texas A&M 646 15 8-2 15 BYU 633 8 9-1 16 Clemson 569 16 8-2 17 Army 509 17 9-0 18 Colorado 464 20 8-2 19 South Carolina 379 23 7-3 20 Tulane 280 NR 9-2 21 lowa State 268 25 8-2 22 Arizona State 251 NR 8-2 23 UNLV 93 NR 8-2 24 Memphis 77 NR 9-2 25 Kansas State 67 19 7-3 Others receiving votes: Washington State 65; Illinois 56; Missouri 44; <i>Syracuse 18</i> ; James Madison 11; <i>Duke 9</i> ; Pittsburgh 7; Louisiana 5; Louisville 2; Vanderbilt 1; Sam Houston 1; LSU 1;	11	Tennessee	823	4	8-2			
14 Texas A&M 646 15 8-2 15 BYU 633 8 9-1 16 Clemson 569 16 8-2 17 Army 509 17 9-0 18 Colorado 464 20 8-2 19 South Carolina 379 23 7-3 20 Tulane 280 NR 9-2 21 lowa State 268 25 8-2 22 Arizona State 251 NR 8-2 23 UNLV 93 NR 8-2 24 Memphis 77 NR 9-2 25 Kansas State 67 19 7-3 Others receiving votes: Washington State 65; Illinois 56; Missouri 44; <i>Syracuse 18</i> ; James Madison 11; <i>Duke 9</i> ; Pittsburgh 7; Louisiana 5; <i>Louisville 2</i> ; Vanderbilt 1; Sam Houston 1; LSU 1;	12	SMU	744	13	9-1			
15 BYU 633 8 9-1 16 Clemson 569 16 8-2 17 Army 509 17 9-0 18 Colorado 464 20 8-2 19 South Carolina 379 23 7-3 20 Tulane 280 NR 9-2 21 Iowa State 268 25 8-2 22 Arizona State 251 NR 8-2 23 UNLV 93 NR 8-2 24 Memphis 77 NR 9-2 25 Kansas State 67 19 7-3 Others receiving votes: Washington State 65; Illinois 56; Missouri 44; <i>Syracuse 18</i> ; James Madison 11; <i>Duke 9</i> ; Pittsburgh 7; Louisiana 5; <i>Louisville 2</i> ; Vanderbilt 1; Sam Houston 1; LSU 1;	13	Boise State	714	13	9-1			
16 Clemson 569 16 8-2 17 Army 509 17 9-0 18 Colorado 464 20 8-2 19 South Carolina 379 23 7-3 20 Tulane 280 NR 9-2 21 Iowa State 268 25 8-2 22 Arizona State 251 NR 8-2 23 UNLV 93 NR 8-2 24 Memphis 77 NR 9-2 25 Kansas State 67 19 7-3 Others receiving votes: Washington State 65; Illinois 56; Missouri 44; Syracuse 18; James Madison 11; Duke 9; Pittsburgh 7; Louisiana 5; Louisville 2; Vanderbilt 1; Sam Houston 1; LSU 1;	14	Texas A&M	646	15	8-2			
17 Army 509 17 9-0 18 Colorado 464 20 8-2 19 South Carolina 379 23 7-3 20 Tulane 280 NR 9-2 21 Iowa State 268 25 8-2 22 Arizona State 251 NR 8-2 23 UNLV 93 NR 8-2 24 Memphis 77 NR 9-2 25 Kansas State 67 19 7-3 Others receiving votes: Washington State 65; Illinois 56; Missouri 44; <i>Syracuse 18</i> ; James Madison 11; <i>Duke 9</i> ; Pittsburgh 7; Louisiana 5; <i>Louisville 2</i> ; Vanderbilt 1; Sam Houston 1; LSU 1;	15	BYU	633	8	9-1			
18 Colorado 464 20 8-2 19 South Carolina 379 23 7-3 20 Tulane 280 NR 9-2 21 Iowa State 268 25 8-2 22 Arizona State 251 NR 8-2 23 UNLV 93 NR 8-2 24 Memphis 77 NR 9-2 25 Kansas State 67 19 7-3 Others receiving votes: Washington State 65; Illinois 56; Missouri 44; Syracuse 18; James Madison 11; Duke 9; Pittsburgh 7; Louisiana 5; Louisville 2; Vanderbilt 1; Sam Houston 1; LSU 1;	16	Clemson	569	16	8-2			
19 South Carolina 379 23 7-3 20 Tulane 280 NR 9-2 21 Iowa State 268 25 8-2 22 Arizona State 251 NR 8-2 23 UNLV 93 NR 8-2 24 Memphis 77 NR 9-2 25 Kansas State 67 19 7-3 Others receiving votes: Washington State 65; Illinois 56; Missouri 44; Syracuse 18; James Madison 11; Duke 9; Pittsburgh 7; Louisiana 5; Louisville 2; Vanderbilt 1; Sam Houston 1; LSU 1;	17	Army	509	17	9-0			
20 Tulane 280 NR 9-2 21 Iowa State 268 25 8-2 22 Arizona State 251 NR 8-2 23 UNLV 93 NR 8-2 24 Memphis 77 NR 9-2 25 Kansas State 67 19 7-3 Others receiving votes: Washington State 65; Illinois 56; Missouri 44; Syracuse 18; James Madison 11; Duke 9; Pittsburgh 7; Louisiana 5; Louisville 2; Vanderbilt 1; Sam Houston 1; LSU 1;	18	Colorado	464	20	8-2			
21 Iowa State 268 25 8-2 22 Arizona State 251 NR 8-2 23 UNLV 93 NR 8-2 24 Memphis 77 NR 9-2 25 Kansas State 67 19 7-3 Others receiving votes: Washington State 65; Illinois 56; Missouri 44; Syracuse 18; James Madison 11; Duke 9; Pittsburgh 7; Louisiana 5; Louisville 2; Vanderbilt 1; Sam Houston 1; LSU 1;	19	South Carolina	379	23	7-3			
22 Arizona State 251 NR 8-2 23 UNLV 93 NR 8-2 24 Memphis 77 NR 9-2 25 Kansas State 67 19 7-3 Others receiving votes: Washington State 65; Illinois 56; Missouri 44; <i>Syracuse 18</i> ; James Madison 11; <i>Duke 9</i> ; Pittsburgh 7; Louisiana 5; <i>Louisville 2</i> ; Vanderbilt 1; Sam Houston 1; LSU 1;	20	Tulane	280	NR	9-2			
23 UNLV 93 NR 8-2 24 Memphis 77 NR 9-2 25 Kansas State 67 19 7-3 Others receiving votes: Washington State 65; Illinois 56; Missouri 44; Syracuse 18; James Madison 11; Duke 9; Pittsburgh 7; Louisiana 5; Louisville 2; Vanderbilt 1; Sam Houston 1; LSU 1;	21	lowa State	268	25	8-2			
24 Memphis 77 NR 9-2 25 Kansas State 67 19 7-3 Others receiving votes: Washington State 65; Illinois 56; Missouri 44; <i>Syracuse 18</i> ; James Madison 11; <i>Duke 9</i> ; Pittsburgh 7; Louisiana 5; Louisville 2; Vanderbilt 1; Sam Houston 1; LSU 1;	22	Arizona State	251	NR	8-2			
25 Kansas State 67 19 7-3 Others receiving votes: Washington State 65; Illinois 56; Missouri 44; Syracuse 18; James Madison 11; Duke 9; Pittsburgh 7; Louisiana 5; Louisville 2; Vanderbilt 1; Sam Houston 1; LSU 1;	23	UNLV	93	NR	8-2			
Others receiving votes: Washington State 65; Illinois 56; Missouri 44; <i>Syracuse 18</i> ; James Madison 11; <i>Duke 9</i> ; Pittsburgh 7; Louisiana 5; <i>Louisville 2</i> ; Vanderbilt 1; Sam Houston 1; LSU 1;	24	Memphis	77	NR	9-2			
44; <i>Syracuse 18</i> ; James Madison 11; <i>Duke 9</i> ; Pittsburgh 7; Louisiana 5; <i>Louisville 2</i> ; Vanderbilt 1; Sam Houston 1; LSU 1;	25	Kansas State	67	19	7-3			
Louisiana 5; Louisville 2; Vanderbilt 1; Sam Houston 1; LSU 1;	Othe	ers receiving votes: Wasł	nington State 6	65; Illinois 5	i6; Missouri			
	44;	<i>Syracuse 18</i> ; James Ma	dison 11; Duk	<i>e 9</i> ; Pittsbu	irgh 7;			
Colorado State 1;	Loui	siana 5; <i>Louisville 2</i> ; Vai	nderbilt 1; San	n Houston 1	; LSU 1;			
	Colo	rado State 1;						
Georgia Tech opponents in italics	Geo	rgia Tech opponents in i	talics					

2024 HONORS AND AWARDS IN-SEASON CHEEZ-IT NATIONAL TEAM OF THE WEEK

Georgia Tech (Nov. 9 vs. Miami (Fla.))

ACC QUARTERBACK OF THE WEEK r-Jr. QB Haynes King (Aug. 24 vs. Florida State)

ACC RUNNING BACK OF THE WEEK

r-Jr. RB Jamal Haynes (Aug. 24 vs. Florida State) r-Jr. RB Jamal Haynes (Oct. 12 at North Carolina)

ACC OFFENSIVE LINEMAN OF THE WEEK Sr. C Weston Franklin (Aug. 24 vs. Florida State) Jr. RG Keylan Rutledge (Oct. 12 at North Carolina) Sr. OL Jordan Williams (Nov. 9 vs. Miami (Fla.))

ACC LINEBACKER OF THE WEEK

r-So. Kyle Efford (Aug. 24 vs. Florida State)

DAVEY O'BRIEN AWARD GREAT 8 (Quarterback) r-Jr. QB Haynes King (Nov. 9 vs. Miami (Fla.)

TYLER ROSE PLAYER OF THE WEEK (from Texas) r-Jr. QB Haynes King (Oct. 12 at North Carolina) - honorable mention r-Jr. QB Haynes King (Nov. 9 vs. Miami (Fla.)) - honorable mention

DODD TROPHY COACH OF THE WEEK Head Coach Brent Key (Aug. 24 vs. Florida State) Head Coach Brent Key (Nov. 9 vs. Miami (Fla.))

BEAR BRYANT AWARDS COACH OF THE WEEK Head Coach Brent Key (Nov. 9 vs. Miami (Fla.))

CAMPBELL TROPHY SEMIFINALIST (Scholar-Athlete) Sr. LS Henry Freer

JOHNNY UNITAS GOLDEN ARM AWARD TOP 25 (Quarterback)

r-Jr. QB Haynes King

PRESEASON

MAXWELL AWARD WATCH LIST

r-Jr. QB Haynes King r-Jr. RB Jamal Haynes

or. HD Samar Haynes

DAVEY O'BRIEN AWARD WATCH LIST (Quarterback) r-Jr. QB Haynes King

MANNING AWARD WATCH LIST (Quarterback) r-Jr. QB Haynes King

JOHNNY UNITAS GOLDEN ARM AWARD WATCH LIST (Quarterback)

r-Jr. QB Haynes King

OUTLAND TROPHY WATCH LIST (Offensive Line) Sr. C Weston Franklin

RIMINGTON TROPHY WATCH LIST (Center) Sr. C Weston Franklin

PAUL HORNUNG AWARD WATCH LIST (Most Versatile) r-Jr. RB Jamal Haynes

LOU GROZA AWARD WATCH LIST (Kicker) r-So. Aidan Birr

WALTER CAMP PLAYER OF THE YEAR WATCH LIST r-Jr. RB Jamal Haynes

DOAK WALKER AWARD WATCH LIST (Running Back) r-Jr. RB Jamal Haynes

COMEBACK PLAYER OF THE YEAR WATCH LIST r-Sr. DL Sylvain Yondjouen r-Jr. WR Leo Blackburn



• Through eight games, Georgia Tech's offense ranks among the top 35 nationally in seven official statistical rankings.

OFFENSIVE STATISTICAL RANKINGS - 2024

Category	No.	National	ACC
Fumbles Lost	1	1st	1st
Sacks Allowed	0.4 pg	2nd	1st
Turnovers Lost	6	2nd	1st
Passes Had Intercepted	5	16th	2nd
Tackles for Loss Allowed	4.40 pg	31st	3rd
Red Zone Offense	.892	33rd	3rd
Rushing Offense	186.2 pg	35th	3rd

• Georgia Tech has allowed just four sacks this season and is ranked second nationally with 0.4 sacks allowed per game.

• Tech is one of only two NCAA Division I FBS teams that has surrendered as few as four sacks this season.

FEWEST SACKS ALLOWED - FBS. 2024

Team	Games	Sacks	Sacks/Gm	Pass Att.
Army West Point	9	3	0.33	69
Georgia Tech	10	4	0.40	306

• Prior to allowing its first sack of the season on Oct. 5 versus Duke, the Yellow Jackets had gone six-consecutive games overall without surrendering a sack, dating back to last year's season-ending win over UCF in the Union Home Mortgage Gasparilla Bowl.

• The string of six-straight games without a sack allowed, doubled Georgia Tech's previous record for consecutive games with no sacks allowed since sacks became an official NCAA statistic in 2000.

MOST CONSECUTIVE GAMES WITH 0 SACKS ALLOWED — Georgia tech history*

Games	Dates	Opponents
6	Dec. 22, 2022-Sept 21, 2024	UCF, FSU, GSU, SYR, VMI, LOU
3	Oct. 25-Nov. 8, 2014	PITT, UVA, NCSU
3	Sept. 29-Oct. 13, 2007	CLEM, MD, MIA
3	Oct. 6-29, 2005	NCSU, DUKE, CLEM
3	Nov. 9-25, 2000	UVA, MD, UGA

* since sacks became an official NCAA statistic in 2000

• Dating back to the final two games of the 2022 season, Georgia Tech has not surrendered a sack in 13 of its last 25 games.

• Prior to allowing not allowing a sack in 13 of their last 25 games, the Yellow Jackets had surrendered a sack in 27-of-28 games.

• After finishing 93rd nationally with 21 turnovers lost last season, Georgia Tech is tied for second nationally with just six turnovers lost through 10 games this season.

• In addition to being tied for first nationally in fewest turnovers lost, the Yellow Jackets are also tied for second nationally in fewest fumbles lost (1) and tied for 16th nationally in fewest interceptions thrown (5).

FEWEST FUMBLES LOST — FBS, 2024					
Team	Games	Fumbles Lost	Rush Att.		
Georgia Tech	10	1	372		
Rutgers	10	1	372		
Louisiana	10	1	336		
San Diego State	10	1	327		
Ball State	10	1	298		
Fresno State	10	1	289		

 Tech has lost just six fumbles since the beginning of the 2023 season (23 games), which is tied for the third-fewest in the nation.

FEWEST FUMBLES LOST — FBS, 2023-PRES.

	TEOT I OINIDEEO E		, 2020 11120	
	Team	2024	2023	Total
1)	Fresno State	1	2	3
2)	Iowa State	2	3	5
3)	Georgia Tech	1	5	6
	Florida Atlantic	4	2	6
-	Kansas State	4	2	6
	LSU	3	3	6
	Missouri	4	2	6
-	Ole Miss	5	1	6
	Oregon	4	2	6
	Rutgers	1	5	6
	Utah	4	2	6

• The Yellow Jackets are 33-for-37 in the red zone this season, with 27 touchdowns and six field goals. The Jackets rank third in the ACC and 33rd nationally in red-zone offense (.892).

• Tech's .641 completion percentage (196-of-306) ranks 38th nationally. Prior to QB **Haynes King** missing two games due to injury (Oct. 19 vs. Notre Dame and Oct. 26 at Virginia Tech), the Yellow Jackets had a .706 completion percentage (144-of-204), which led the ACC, ranked 10th nationally and was on pace to shatter the single-season school record of .652 (208-of-319), set in 1999.

• Georgia Tech has rushed for at least 245 yards in a game three times this season — 245 vs. Duke (Oct. 5), 371 at North Carolina (Oct. 12) and 271 vs. No. 4 Miami (Nov. 9).

• Tech's three games with at least 245 rushing yards are tied for the most in the ACC and 14th nationally this season.

• Tech's 371 rushing yards against North Carolina were its most in a game since it ran for 377 yards against Duke on Nov. 28, 2020.

• The Yellow Jackets' 271 rushing yards against Miami are the most that the Hurricanes — which came into the game allowing just 95.2 yards per game on the ground, good for eighth nationally — have allowed this season (prev.: 206 vs. Virginia Tech - Sept. 27).

• With four 200-yard rushing games this season (225 vs. Georgia State on Aug. 31 245 vs. Duke, 371 vs. UNC and 271 vs. Miami), Georgia Tech has rushed for at least 200 yards in 10 of its last 17 games (dating back to Oct. 21, 2023 vs. Boston College).

• A dominant ground game has been a predictor of Georgia Tech's success in recent seasons, as Tech has run for at least 200 yards in 16 of its last 27 wins.

• The Yellow Jackets' five touchdown runs at UNC were tied for their most TD runs in a game over their previous 74 contests (dating back to Oct. 13, 2018). During that 74-game span, the Jackets also rushed for five TDs in wins over Western Carolina (Sept. 10, 2022) and Virginia (Nov. 4, 2023).

 On Sept. 14 vs. VMI, Georgia Tech set season highs in nearly every other offensive category, including points (59), passing yards (382) and total yards (572).

• Tech's 59 points against VMI were its most in a game since a 66-31 win over Louisville on Oct. 5, 2018.

• The Yellow Jackets' 30 first downs vs. VMI were tied for the ninth-most in program history and the most since the Jackets had a program-record 35 at Virginia Tech on Oct. 25, 2018. • Georgia Tech's 382 passing yards vs. VMI were the sixthmost in program history and were the most since the Yellow Jackets had a program-record 486 versus Virginia on Nov. 10, 2001.

• Tech's 38 first-half points against VMI were tied for the 10th-most points in any half in program history and were the most since the Jackets scored 48 points in the first half vs. Alcorn State on Sept. 3, 2015.

• The Yellow Jackets' five touchdowns in the first half vs. VMI were tied for the 10th-most in a half in program history and were the Jackets' most since they scored five TDs in the second half vs. Louisville on Oct. 9, 2020.

• Georgia Tech's 363 yards of total offense in the first half against VMI were the 11th-most in any half in program history and were the Yellow Jackets' most since they had 364 yards in the second half vs. Tennessee on Sept. 4, 2017.

 On Aug. 31 vs. Georgia State, Georgia Tech had a relatively slow start on offense. The Yellow Jackets had just 79 total yards, including only 8 rushing yards, with 3:49 to go in the first half. However, the Jackets went on to amass 420 yards, including 217 on the ground, over the final 33:49 of the game and finished with 499 yards of total offense.

 On Sept. 7 at Syracuse, Georgia Tech was also relatively contained offensively through the first three-and-a-half quarters, as it had just 247 yards of offense with 8:39 to go in the game. However, the Yellow Jackets exploded for 131 yards in a 6:08 span late in the final period, scoring two touchdowns and cutting their deficit from 31-14 to 31-28.

• Georgia Tech has scored 30 or more points eight times since the beginning of the 2023 season, after only scoring 30 or more a total of nine times in the previous four seasons combined (2019-22).

• Georgia Tech has completed at least 21 passes in 6-of-10 games this season (25 vs. Georgia State - Aug. 31; 29 at Syracuse - Sept. 7; 23 vs. VMI - Sept. 14, 21 at Louisville - Sept. 21, 23 vs. Duke - Oct. 5 and 21 at Virginia Tech - Oct. 26), which all rank among the Yellow Jackets' top-20 single-game completions totals over the last 22 seasons.

• Tech's 29 completions at Syracuse were tied for the fourth-most in program history and were the Yellow Jackets' most in a game since they completed 30 vs. Maryland on Oct. 17, 2002.

MOST COMPLETIONS IN A GAME (SINCE 2003)

	Completions	Opponent	Year	Result
1.	29	at Syracuse	2024	L, 31-28
2. 3.	28	at Ole Miss	2023	L, 48-23
3.	27	at Virginia	2021	L, 48-40
	27	at Duke	2003	L, 41-17
5.	25	Georgia State	2024	W, 35-12
	25	North Carolina	2005	W, 27-21
7.	24	Virginia	2023	W, 45-17
	24	S.C. State	2022	W, 48-13
	24	Miami (Fla.)	2022	L, 35-14
	24	Pitt	2020	L, 52-21
	24	NC State	2003	W, 29-21
12.	23	Duke	2024	W, 24-14
	23	VMI	2024	W, 59-7
	23	North Carolina	2023	W, 46-42
	23	Bowling Green	2023	L, 38-27
	23	Duke	2022	W, 23-20
	23	Clemson	2022	L, 41-10
	23	at Florida State	2020	W, 16-13
19.	21	at Virginia Tech	2024	L, 21-6
	21	at Louisville	2024	L, 31-19
	21	at UCF	2022	L, 27-10
	21	at Miami (Fla.)	2021	L, 33-30

• Georgia Tech completed passes to 12 different receivers vs. VMI (Sept. 14), which tied a school record originally set on Dec. 5, 1981 vs. Georgia.

• Georgia Tech's 12 different players with a reception vs. VMI not only matched the school record, but also marked the second time this season that at least 11 different Yellow Jackets have had a reception in a game (11 vs. Georgia State - Aug. 31) and the fourth time in 20 games since the beginning of last season that at least 10 different players have caught passes in a game for Tech (10 at Ole Miss - Sept. 16, 2023 and 10 at Virginia - Nov. 4, 2023).

• Prior to having at least 10 different players with a reception four times over the last two seasons, the feat had only been accomplished 16 times in the 130 previous seasons of Georgia Tech football.

	Players	Opponent	Date
1.	12	VMI	Sept. 14, 2024
	12	Georgia	Dec. 5, 1981
3.	11	Georgia State	Aug. 31, 2024
	11	Virginia	Nov. 9, 2000
	11	Duke	Sept. 24, 1994
	11	Furman	Sept. 11, 1993
	11	Virginia	Sept. 19, 1992

MOST PLAYERS WITH A RECEPTION — GT HISTORY

	11	Furman	Sept. 11, 1993
	11	Virginia	Sept. 19, 1992
	11	Penn State	Aug. 28, 1991
	11	Chattanooga	Sept. 22, 1990
	11	Auburn	Oct. 18, 1986
11.	10	10 times	
	most recently:	Virginia	Nov. 4, 2023
		nt mark of Georgia	Tech's success on football. Since the

 The most consistent mark of Georgia Tech's success on offense is its ability to take care of the football. Since the beginning of 2020, Georgia Tech has averaged just 0.9 turnovers per game in wins but has averaged 1.9 turnovers per game in losses.

• In its 31-19 loss at No. 19/20 Louisville (Sept. 21), Georgia Tech had its streak of 17-straight games scoring at least 21 points snapped. The 17-game string of consecutive 21-point games was Tech's longest since it scored at least 21 in 17 games in a row from 2014-15 (all 14 games in '14 plus first three contests in '15).

• When Georgia Tech was limited to just six points on two field goals at Virginia Tech (Oct. 26), it marked the only time in **Brent Key's** 31 games as head coach that the Yellow Jackets haven't score a touchdown in a game. Prior to Oct. 26, the last time the Jackets didn't find the end zone in a game was in a 42-0 loss to Ole Miss on Sept 17, 2022.

• Georgia Tech's offense is guided by second-year offensive coordinator **Buster Faulker**, who came to Tech after winning two national championships in three seasons as a quality control assistant at Georgia (2020-22).

• Faulker boasts 19 years of experience on college football staffs, including 13 seasons as an offensive coordinator at Valdosta State (2008), Murray State (2010), Middle Tennessee (2011-15), Arkansas State (2016-18), Southern Miss (2019) and Georgia Tech (2023-pres.).

In Faulkner's first season at the helm of Georgia Tech's offense in 2023, the Yellow Jackets ranked among the nation's leaders in rushing offense (12th - 203.8 ypg), fewest sacks allowed (15th - 1.15/gm) and fewest fumbles lost (15th - 4).

QUARTERBACKS

• r-Jr. **Haynes King** has added to his resume as one of college football's top signal-callers this season.

• Despite missing two games due to injury (Oct. 19 vs. No. 12/11 Notre Dame and Oct. 26 at Virginia Tech) and being limited in his ability to pass in his return to the lineup vs. No. 4 Miami (Fla.) (Nov. 9), King continues to rank among the top 30 nationally in three official statistical categories this season.

HAYNES KING STATISTICAL RANKINGS - 2024

Category	No.	National	ACC
Completion %	.721	4th	1st
Passing Efficiency	154.4	21st	4th
Yards/Pass Attempt	8.12	26th	4th

• Most notably, King has completed 72.1% of his passes this season (142-of-197) with nine touchdowns and just one interception.

• King's .721 completion percentage ranks fourth nationally and leads the ACC.

• If King's .721 completion percentage were to stand up through the season, it would shatter the single-season school record of .666, set by Joe Hamilton in 1999 (203-of-305), when he finished second in voting for the Heisman Trophy.

• King has connected on at least better than 70% of his passes in 5-of-8 games this season — 82.8% vs. Georgia State (24-of-29 - Aug. 31), 74.4% at Syracuse (29-of-39 - Sept. 7), 77.3% vs. VMI (17-of-22 - Sept. 14), 74.2% vs. Duke (23-of-31 - Oct. 5) and 100% vs. No. 4 Miami (6-of-6 - Nov. 9).

• King's .828 completion percentage vs. Georgia State is the second-highest in Georgia Tech history (min. 20 attempts).

 King is one of only two players in Georgia Tech history that has completed at least 80% of his passes in a game with at least 20 attempts, a feat that he has now accomplished twice.

......

COMPLETION PERCENTAGE — GT HISTORY (MIN. 20 ATT.)					
Comp.%	Player	Opponent	Date		
.880 (22-25)	Joe Hamilton	Florida State	9/11/99		
.828 (24-29)	Haynes King	Georgia State	8/31/24		
.809 (17-21)	Joe Hamilton	Maryland	11/22/97		
.808 (21-26)	Joe Hamilton	Virginia	11/8/97		
.800 (16-20)	Haynes King	Syracuse	11/18/23		

• King holds three of the four highest single-game completion percentages in Georgia Tech history for passers with at least 30 attempts.

COMPLETION PERCENTAGE — GT HISTORY (MIN. 30 ATT.)					
Comp.%	Player	Opponent	Date		
.784 (29-37)	George Godsey	Virginia	11/9/00		
.767 (23-30)	Haynes King	North Carolina	10/28/23		
.767 (23-30)	Haynes King	Virginia	11/4/23		
.742 (23-31)	Haynes King	Duke	10/5/24		
.733 (22-30)	Joe Hamilton	Clemson	11/13/99		
.733 (22-30)	Joe Hamilton	Duke	11/15/97		

• King's 29 completions at Syracuse (Sept. 7) tied for the third-most in Georgia Tech single-game history and tied for the second-most without an interception in the school's all-time annals. Both were the most by a Yellow Jacket since George Godsey also completed 29 passes without an INT vs. Virginia on Nov. 9, 2000.

• His performance at Syracuse marked the second time in his Georgia Tech career that King has completed at least 28 passes, both times doing so without an interception.

MOST SINGLE-GAME COMPLETIONS — GT HISTORY

Completions	Player	Opponent	Date
39	George Godsey	Virginia	11/10/01
35*	George Godsey	Clemson	10/28/00
29*	Haynes King	Syracuse	9/7/24
29*	George Godsey	Virginia	11/9/00
28*	Haynes King	Ole Miss	9/16/23
28*	A.J. Suggs	Maryland	10/17/02
* Without an INT			

• King completed 17-of-22 passes for 275 yards and three touchdowns in just one half of action vs. VMI (Sept. 14). He did not see action in the second half after helping stake the Yellow Jackets to a 38-0 halftime lead.

• King has accounted for more than 300 yards of total offense three times this season — 302 on Aug. 31 vs. Georgia State (275 passing, 27 rushing), 333 on Sept. 7 at Syracuse (266 passing, 67 rushing) and 370 on Sept. 21 at Louisville (312 passing, 58 rushing).

• King's 370 yards of total offense at Louisville (Sept. 21) were his most since he accounted for 377 in a 46-42 win over No. 17 North Carolina on Oct. 28 of last season.

• King has been responsible for three touchdowns in a game twice this season (two passing and one rushing vs. Georgia State on Aug. 31; one passing and two rushing at Syracuse on Sept. 7).

HAYNES KING — GAME-BY-GAME

2024 Rush Yds. TD C-A-I. Yds. TD Florida State 14 64 0 11-16-0 146 0 Georgia State 5 27 1 24-29-1 275 2 Syracuse 6 67 2 29-39-0 266 1 VMI 0 0 0 17-22-0 275 3 Louisville 14 58 1 21-32-0 312 0 Duke 12 30 0 23-31-0 167 2 North Carolina 11 107 2 11-22-0 127 0 Notre Dame — DID NOT PLAY								Total
S.C. State 1 0 0 21-29-0 290 4 Ole Miss 13 51 1 28-41-0 307 2 Wake Forest 6 53 0 16-27-1 222 2 Bowling Green 10 28 0 23-37-2 348 4 Miami (Fla.) 10 46 1 12-25-2 151 1 Boston College 10 150 1 14-32-3 204 1 North Carolina 8 90 0 23-30-0 208 1 Clemson 11 -3 1 13-31-4 129 2 Syracuse 11 82 1 16-20-1 138 2 Georgia 10 24 2 11-20-0 158 0 UCF 12 89 1 7-13-1 87 1 2023 Total 120 737 10 226-367-16 2,842 27	2023	Rush	Yds.	TD	C-A-I.	Yds.	TD	Off.
Bob Collado 1 28 1 22 1 1 1 2 2 3 2 2 3 2 2 3 2 2 3 2 2 3 2 2 3 <	Louisville	10	53	0	19-32-1	313	3	366
Wake Forest 6 53 0 16-27-1 222 2 Bowling Green 10 28 0 23-37-2 348 4 Miami (Fla.) 10 46 1 12-25-2 151 1 Boston College 10 160 1 14-32-3 204 1 North Carolina 8 90 0 23-30-1 287 4 Virginia 7 83 2 23-30-0 208 1 Clemson 11 -3 1 13-31-4 129 2 Syracuse 11 82 1 16-20-1 138 2 Georgia 10 24 2 11-20-0 158 0 UCF 12 89 1 7-13-1 87 1 2023 Total 120 737 10 226-367-16 2,842 27 2 Syracuse 6 67 2 29-39-0	S.C. State	1	0	0	21-29-0	290	4	290
Bowling Green 10 28 0 23:37-2 348 4 Miami (Fla.) 10 46 1 12:25-2 151 1 Boston College 10 160 1 14:32-3 204 1 North Carolina 8 90 0 23:30-1 287 4 Virginia 7 83 2 23:30-0 208 1 Clemson 11 -3 1 13:31-4 129 2 Syracuse 11 82 1 16:20-1 138 2 Georgia 10 24 2 11:20-0 158 0 UCF 12 89 1 7:13-1 87 10 2023 Total 120 737 10 226:367-16 2,842 27 2024 Rush Yds. TD C-A-I. Yds. TD Florida State 5 27 1 24:29-1 275 2 <td>Ole Miss</td> <td>13</td> <td>51</td> <td>1</td> <td>28-41-0</td> <td>307</td> <td>2</td> <td>358</td>	Ole Miss	13	51	1	28-41-0	307	2	358
Miami (Fla.) 10 46 1 12-25-2 151 1 Boston College 10 150 1 14-32-3 204 1 North Carolina 8 90 0 23-30-1 287 4 Virginia 7 83 2 23-30-0 208 1 Clemson 11 -3 1 13-31-4 129 2 Syracuse 11 82 1 16-20-1 138 2 Georgia 10 24 2 11-20-0 158 0 UCF 12 89 1 7-13-1 87 1 2023 Total 120 737 10 226-367-16 2,842 27 2024 Rush Yds. TD C-A-I. Yds. <td< td=""> Florida State 14 64 0 11-16-0 146 0 Georgia State 5 27 1 24-29-1 275 3 Louisville 14</td<>	Wake Forest	6	53	0	16-27-1	222	2	275
Boston College 10 14.32-3 204 1 North Carolina 8 90 0 23-30-1 287 4 Virginia 7 83 2 23-30-1 287 4 Virginia 7 83 2 23-30-1 287 4 Virginia 7 83 2 23-30-0 208 1 Clemson 11 -3 1 13-31-4 129 2 Syracuse 11 82 1 16-20-1 138 2 Georgia 10 24 2 11-20-0 158 0 UCF 12 89 1 7-13-1 87 1 2023 Total 120 737 10 226-367-16 2,842 27 3 2024 Rush Yds. TD C-A-L. Yds. TD Florida State 5 27 1 24-29-1 275 2 <td< td=""><td>Bowling Green</td><td>10</td><td>28</td><td>0</td><td>23-37-2</td><td>348</td><td>4</td><td>376</td></td<>	Bowling Green	10	28	0	23-37-2	348	4	376
North Carolina 8 90 0 23:30-1 287 4 Virginia 7 83 2 23:30-1 287 4 Virginia 7 83 2 23:30-1 287 4 Virginia 7 83 2 23:30-0 208 1 Clemson 11 -3 1 13:31-4 129 2 Syracuse 11 82 1 16:20-1 138 2 Georgia 10 24 2 11:20-0 158 0 UCF 12 89 1 7:13-1 87 1 2023 Total 120 737 10 226:367-16 2,842 27 2024 Rush Yds. TD C-A-I. Yds. TD Florida State 5 27 1 24:29-1 275 2 Syracuse 6 67 2 29:39-0 266 1	Miami (Fla.)	10	46	1	12-25-2	151	1	197
Virginia 7 83 2 23-30-0 208 1 Clemson 11 -3 1 13-31-4 129 2 Syracuse 11 82 1 16-20-1 138 2 Georgia 10 24 2 11-20-0 158 0 UCF 12 89 1 7-13-1 87 1 2023 Total 120 737 10 226-367-16 2,842 27 2024 Rush Yds. TD C-A-I. Yds. TD Florida State 14 64 0 11-16-0 146 0 Georgia State 5 27 1 24-29-1 275 2 Syracuse 6 67 2 29-39-0 266 1 VMI 0 0 0 17-22-0 275 3 Louisville 14 58 1 21-32-0 312 0	Boston College	10	150	1	14-32-3	204	1	354
Instruct 1 -3 1 13-31-4 129 2 Syracuse 11 82 1 16-20-1 138 2 Syracuse 11 82 1 16-20-1 138 2 Georgia 10 24 2 11-20-0 158 0 UCF 12 89 1 7-13-1 87 1 2023 Total 120 737 10 226-367-16 2,842 275 2024 Rush Yds. TD C-A-I. Yds. TD Florida State 5 27 1 24-29-1 275 2 Syracuse 6 67 2 29-39-0 266 1 VMI 0 0 0 17-22-0 275 3 Louisville 14 58 1 21-32-0 312 0 Duke 12 30 0 23-31-0 167 2	North Carolina	8	90	0	23-30-1	287	4	377
Syracuse 11 82 1 6-20-1 138 2 Georgia 10 24 2 11-20-0 158 0 UCF 12 89 1 7-13-1 87 1 2023 Total 120 737 10 226-367-16 2,842 27 2024 Rush Yds. TD C-A-I. Yds. TD Florida State 14 64 0 11-16-0 146 0 Georgia State 5 27 1 24-29-1 275 2 Syracuse 6 67 2 29-39-0 266 1 VMI 0 0 17-22-0 275 3 Louisville 14 58 1 21-32-0 312 0 Duke 12 30 0 23-31-0 167 2 North Carolina 11 107 2 11-22-0 127 0 Notr	Virginia	7	83	2	23-30-0	208	1	291
Georgia 10 24 2 11-20-0 158 0 UCF 12 89 1 7-13-1 87 1 2023 Total 120 737 10 226-367-16 2,842 27 3 2023 Total 120 737 10 226-367-16 2,842 27 3 2024 Rush Yds. TD C-A-I. Yds. TD Florida State 1 64 0 11-16-0 146 0 Georgia State 5 27 1 24-29-1 275 2 Syracuse 6 67 2 29-39-0 266 1 VMI 0 0 0 17-22-0 275 3 Louisville 14 58 1 21-32-0 312 0 Duke 12 30 0 23-31-0 167 2 Notre Dame — DID NOT PLAY —	Clemson	11	-3	1	13-31-4	129	2	126
UCF 12 89 1 7-13-1 87 1 2023 Total 120 737 10 226-367-16 2,842 27 3 2024 Rush Yds. TD C-A-I. Yds. TD Florida State 1 64 0 11-16-0 146 0 Georgia State 5 27 1 24-29-1 275 2 Syracuse 6 67 2 29-39-0 266 1 VMI 0 0 0 17-22-0 275 3 Louisville 14 58 1 21-32-0 312 0 Duke 12 30 0 23-31-0 167 2 North Carolina 11 107 2 11-22-0 127 0 Notth Carolina 11 107 2 11-22-0 127 0 Notth Carolina 11 107 2 11-22-0 127	Syracuse	11	82		16-20-1	138	2	220
2023 Total 120 737 10 226-367-16 2,842 27 2024 Rush Yds. TD C-A-I. Yds. TD Florida State 1 4 64 0 11-16-0 146 0 Georgia State 5 2.7 1 24-29-1 275 2 Syracuse 6 67 2 29-39-0 266 1 VMI 0 0 0 17-22-0 275 3 Louisville 14 58 1 21-32-0 312 0 Duke 12 30 0 23-31-0 167 2 North Carolina 11 107 2 11-22-0 127 0 Notre Dame — DID NOT PLAY — Virginia Tech — DID NOT PLAY — Virginia Tech — DID NOT PLAY — 1 2024 32 1 2024 Total 82 446<	Georgia	10	24	2	11-20-0	158	0	182
2024 Rush Yds. TD C-A-I. Yds. TD Florida State 14 64 0 11-16-0 146 0 Georgia State 5 27 1 24-29-1 275 2 Syracuse 6 67 2 29-39-0 266 1 VMI 0 0 0 17-22-0 275 3 Louisville 14 58 1 21-32-0 312 0 Duke 12 30 0 23-31-0 167 2 Notric Carolina 11 107 2 11-22-0 127 0 Notre Dame — DID NOT PLAY — Virginia Tech — DID NOT PLAY — Virginia Tech — DID NOT PLAY — 32 1 20-4 6-6-0 32 1 2024 Total 82 446 7 142-197-1 1,600 9 2024 7 142-197-1 1,600 9	UCF	12	89	1	7-13-1	87	1	176
2024 Rush Yds. TD C-A-I. Yds. TD Florida State 14 64 0 11-16-0 146 0 Georgia State 5 27 1 24-29-1 275 2 Syracuse 6 67 2 29-39-0 266 1 VMI 0 0 0 17-22-0 275 3 Louisville 14 58 1 21-32-0 312 0 Duke 12 30 0 23-31-0 167 2 North Carolina 11 107 2 11-22-0 127 0 Notre Dame — DID NOT PLAY —	2023 Total	120	737	10	226-367-16	2,842	27	3,579
Florida State 14 64 0 11-16-0 146 0 Georgia State 5 27 1 24-29-1 275 2 Syracuse 6 67 2 29-39-0 266 1 VMI 0 0 0 17-22-0 275 3 Louisville 14 58 1 21-32-0 312 0 Duke 12 30 0 23-31-0 167 2 North Carolina 11 107 2 11-22-0 127 0 Notre Dame — DID NOT PLAY —								Total
Georgia State 5 27 1 24-29-1 275 2 Syracuse 6 67 2 29-39-0 266 1 VMI 0 0 0 17-22-0 275 3 Louisville 14 58 1 21-32-0 312 0 Duke 12 30 0 23-31-0 167 2 North Carolina 11 107 2 11-22-0 127 0 Notre Dame — DID NOT PLAY —	2024	Rush		TD	C-A-I.	Yds.	TD	Off.
Syracuse 6 67 2 29-39-0 266 1 VMI 0 0 0 17-22-0 275 3 Louisville 14 58 1 21-32-0 312 0 Duke 12 30 0 23-31-0 167 2 North Carolina 11 107 2 11-22-0 127 0 Notre Dame — DID NOT PLAY	Florida State	14	64	0	11-16-0	146	0	210
VMI 0 0 17-22-0 275 3 Louisville 14 58 1 21-32-0 312 0 Duke 12 30 0 23-31-0 167 2 North Carolina 11 107 2 11-22-0 127 0 Notre Dame — DID NOT PLAY — Virginia Tech — DID NOT PLAY — Miami (Fla) 20 93 1 6-6-0 32 1 2024 Total 82 446 7 142-197-1 1,600 9 2 GT Career 202 1,183 17 368-564-17 4,442 36	Georgia State	5	27	1	24-29-1	275	2	302
Louisville 14 58 1 21-32-0 312 0 Duke 12 30 0 23-31-0 167 2 North Carolina 11 107 2 11-22-0 127 0 Notre Dame — DID NOT PLAY —	Syracuse	6	67	2	29-39-0	266	1	333
Duke 12 30 0 23-31-0 167 2 North Carolina 11 107 2 11-22-0 127 0 Notre Dame — DID NOT PLAY —		0	0	0	17-22-0	275	3	275
North Carolina 11 107 2 11-22-0 127 0 Notre Dame — DID NOT PLAY —	Louisville	14	58	1	21-32-0	312	0	370
Notre Dame DID NOT PLAY Virginia Tech DID NOT PLAY Miami (Fla.) 20 93 1 6-6-0 32 1 2024 Total 82 446 7 142-197-1 1,600 9 2 GT Career 202 1,183 17 368-564-17 4,442 36 1	Duke	12	30	0	23-31-0	167	2	197
Virginia Tech — DID NOT PLAY — Miami (Fla.) 20 93 1 6-6-0 32 1 2024 Total 82 446 7 142-197-1 1,600 9 2 GT Career 202 1,183 17 368-564-17 4,442 36 5	North Carolina	11	107	2	11-22-0	127	0	244
Miami (Fla.) 20 93 1 6-6-0 32 1 2024 Total 82 446 7 142-197-1 1,600 9 2 GT Career 202 1,183 17 368-564-17 4,442 36	Notre Dame			_	- DID NOT PLAY	′—		
2024 Total 82 446 7 142-197-1 1,600 9 2 GT Career 202 1,183 17 368-564-17 4,442 36 3	Virginia Tech			_	- DID NOT PLAY	′		
GT Career 202 1,183 17 368-564-17 4,442 36	Miami (Fla.)	20	93	1	6-6-0	32	1	125
		82	446	7	142-197-1	1,600	9	2,046
	GT Career	202	1,183	17	368-564-17	4,442	36	5,625
NCAA Career 243 1,333 18 496-790-27 6,021 46	NCAA Career	243	1,333	18	496-790-27	6,021	46	7,355



Total



• With 312 passing yards at No. 19/20 Louisville (Sept. 21) — just his 18th game at Georgia Tech — King became the 10th player in Tech history with 4,000 passing yards as a Yellow Jacket.

• King ranks eighth in Georgia Tech history with 4,442 career passing yards as a Yellow Jacket. He needs just 23 yards through the air on Thursday against NC State to pass Jeff Sims for seventh on the Jackets' all-time passing list.

CAREER PASSING YARDS — GT HISTORY

	Yards	Player	Years
1.	8,882	Joe Hamilton	1996-99
2.	8,441	Shawn Jones	1989-92
3.	8,128	Reggie Ball	2003-06
4. 5.	6,137	George Godsey	1998-01
5.	5,249	Mike Kelley	1978-81
6.	4,754	Justin Thomas	2013-16
7.	4,464	Jeff Sims	2020-22
8.	4,442	Haynes King	2023-pres.
9.	4,193	John Dewberry	1983-85
10.	4,080	Eddie McAshan	1970-72

• With 32 passing yards on 6-of-6 passing against Miami (Nov. 9), King became the 44th active NCAA Division I FBS player — but only the ninth junior — with 6,000 career passing yards.

JUNIORS WITH 6,000 CAREER PASSING YARDS — ACTIVE NCAA DIVISION I FBS

Yards	Player	Team
8,162	E.J. Warner	Rice
7,840	Mikey Keene	Fresno State
7,554	Quinn Ewers	Texas
6,991	Nicholas Vattiato	Middle Tennessee
6,282	Jalon Daniels	Kansas
6,157	Taylen Green	Arkansas
6,128	T.J. Finley	Western Kentucky
6,104	Cade Klubnik	Clemson
6,021	Haynes King	Georgia Tech

• King's 300-yard passing game at Louisville (Sept. 21) was his fourth as a Yellow Jacket, which moved him alone into third place for the most 300-yard passing games in Georgia Tech history.

MOST CAREER 300-YARD PASSING GAMES — GT HISTORY

	300-yd Games	Player	Years
1.	7	Joe Hamilton	1996-99
2.	6	George Godsey	1998-01
3.	4	Haynes King	2023-pres.
	3	Jeff Sims	2020-22
5.	2	Taylor Bennett	2005-07
	2	Tom Luginbill	1994
	2	Michael Kelley	1978-81

• In all, King owns four of the 32 300-yard passing performances in Georgia Tech history.

• With 370 yards of total offense against Louisville, King also became only the 10th player in Georgia Tech history with at least 5,000 yards of total offense as a Yellow Jacket.

CAREER	TOTAL	OFFEN	SE —	GT	HISTORY
-	W		DI		

UAII	Total Yards	Player	Years
1.	10,640	Joe Hamilton	1996-99
	(1,758 rush, 8,8	82 pass pass)	
2.	9,579	Reggie Ball	2003-06
	(1,451 rush, 8,1	28 pass)	
3.	9,296	Shawn Jones	1989-92
	(855 rush, 8,44	1 pass)	
4.	7,166	Justin Thomas	2013-16
	(2,412 rush, 4,7	'54 pass)	
5.	6,125	George Godsey	1998-01
	(-12 rush, 6,137	' pass)	
6.	6,082	Joshua Nesbitt	2007-10
	(2,806 rush, 3,2	76 pass)	
7.	5,625	Haynes King	2023-pres.
	(1,183 rush, 4	,442 pass)	
8.	5,616	Jeff Sims	2020-22
	(1,152 rush, 4,4		
9.	5,537	Tevin Washington	2009-12
	(2,225 rush, 3,3		
10.	5,198	Mike Kelley	1978-81
	(-51 rush, 5,249) pass)	
11.	4,823	John Dewberry	1983-85
	(630 rush, 4,193		
12.	4,262	Eddie McAshan	1970-72
	(182 rush, 4,080) pass)	
13.	4,093	Robert Lavette	1981-84
	(4,066 rush, 27		
14.	4,025	TaQuon Marshall	2015-18
	(2,189 rush, 1,8		
15.	4,010	Donnie Davis	1992-95
	(749 rush, 3,26	1 pass)	

 With 234 yards of total offense at North Carolina (Oct. 12), King surpassed 7,000 yards of total offense in his collegiate career. He is one of 40 active NCAA Division I FBS players — but one of only eight juniors — with 7,000 yards of total offense in his career.

JUNIORS WITH 7,000 CAREER TOTAL OFFENSE YARDS - ACTIVE NCAA DIVISION I FBS

Yards	Player	Team
8,122	E.J. Warner	Rice
7,615	Kaidon Salter	Liberty
7,590	Taylen Green	Arkansas
7,531	Quinn Ewers	Texas
7,485	Mikey Keene	Fresno State
7,443	Nicholas Vattiato	Middle Tennessee
7,354	Haynes King	Georgia Tech
7,214	Jalon Daniels	Kansas

 At Syracuse (Sept. 7), King became the eighth player in Georgia Tech history with at least 30 touchdown passes as a Yellow Jacket.

CAREER TOUCHDOWN PASSES — GT HISTORY

	TD Passes	Player	Years
1.	65	Joe Hamilton	1996-99
2.	57	Reggie Ball	2003-06
3.	51	Shawn Jones	1989-92
4. 5.	41	George Godsey	1998-01
5.	40	Justin Thomas	2013-16
6.	36	Haynes King	2023-pres.
7.	32	Eddie McAshan	1970-72
8.	30	Jeff Sims	2020-22
9.	27	John Dewberry	1983-85
10.	23	Mike Kelley	1978-81

• With 107 rushing yards at North Carolina (his 20th game at Georgia Tech), King became the 10th quarterback in Tech history with 1,000 rushing yards as a Yellow Jacket.

• King's 100-yard rushing game at UNC was his second as a Yellow Jacket (prev.: 150 vs. Boston College - Oct. 21, 2023).

• King's 20 rushing attempts against No. 4 Miami (Nov. 9) were his most as a Yellow Jacket (prev.: 14 - twice, most recently at No. 19/20 Louisville - Sept. 21).

• King ranks seventh among QBs in Tech history with 1,183 rushing yards as a Yellow Jacket.

GAME 11 vs. NC STATE • THURSDAY, NOV. 21

CAREER RUSHING YARDS BY A QB — GT HISTORY

	Rushing Yds.	Player	Years
1.	2,806	Joshua Nesbitt	2007-10
2.	2,412	Justin Thomas	2013-16
3.	2,225	Tevin Washington	2009-12
4.	2,131	TaQuon Marshall	2015-18
5.	1,758	Joe Hamilton	1996-99
6.	1,451	Reggie Ball	2003-06
7.	1,183	Haynes King	2023-pres.
8.	1,152	Jeff Sims	2020-22
9.	1,136	Tobias Oliver	2018-21
10.	1,057	Vad Lee	2012-13

• King was one of only two Power Five conference players that had at least 2,800 passing yards, 700 rushing yards, 25 touchdown passes and 10 touchdown runs last season, joining Heisman Trophy winner and the eventual No. 2 pick in the 2024 NFL Draft, Jayden Daniels (LSU).

2,800 PASS YDS, 700 RUSH YDS, 25 TD PASSES, 10 TD RUNS — POWER FIVE CONFERENCES, 2023 Player ream Pass Yds. Rush Yds. Pass TD Rush TD Jayden Daniels LSU 3,812 1,134 40 10 Haynes King GT 2,842 737 27 10

 Since 2000, the only other ACC players that have matched King's 2,800 passing yards, 700 rushing yards, 25 touchdown passes and 10 touchdown runs in a season are Louisville Heisman Trophy winner Lamar Jackson (2016 and 2017), Virginia Tech's Jerod Evans (2016) and Clemson's Deshaun Watson (2015).

2,800 PASS YDS, 700 RUSH YDS, 25 TD PASSES, 10 TD RUNS — ACC, SINCE 2000

Player	Team	Year(s)
Haynes King	Georgia Tech	2023
Lamar Jackson	Louisville	2016, 2017
Jerod Evans	Virginia Tech	2016
Deshaun Watson	Clemson	2015

• King's 27 touchdown passes last season were the second-most in Georgia Tech single-season history, just two shy of the single-season school record of 29, set by Joe Hamilton in 1999, when he finished second in voting for the Heisman Trophy.

SINGLE-SEASON TOUCHDOWN PASSES — GT HISTORY

999
023
000
006
014
001
998
004
972
992

 King's 2,842 passing yards last season were the fourthmost in Georgia Tech single-season history, just 243 shy of the school record of 3,085 set by George Godsey in 2001.

SINGLE-SEASON PASSING YARDS — GT HISTORY

Passing Yards	Player	Year
3,085	George Godsey	2001
3,060	Joe Hamilton	1999
2,906	George Godsey	2000
2,842	Haynes King	2023
2,397	Shawn Jones	1992
2,314	Joe Hamilton	1997
2,288	Shawn Jones	1991
2,424	A.J. Suggs	2002
2,166	Joe Hamilton	1998
2,165	Reggie Ball	2005
2,147	Reggie Ball	2004
2,136	Taylor Bennett	2007
2,128	Tommy Luginbill	1994
2,051	Mike Kelley	1979
	3,085 3,060 2,906 2,397 2,314 2,288 2,424 2,166 2,165 2,147 2,136 2,128	3,085 George Godsey 3,060 Joe Hamilton 2,906 George Godsey 2,842 Haynes King 2,397 Shawn Jones 2,314 Joe Hamilton 2,288 Shawn Jones 2,424 A.J. Suggs 2,166 Joe Hamilton 2,165 Reggie Ball 2,136 Taylor Bennett 2,138 Tommy Luginbill

• King's 3,579 yards of total offense last season were the second-most in Georgia Tech single-season history, just 215 shy of the school record of 3,794, set by Joe Hamilton in 1999.

Year 1999 2023
2023
2023
2000
2001
2014
1997
2009
1991
2011
2005

• King's 226 pass completions last season ranked third in Georgia Tech single-season history, just 23 shy of the school record of 249 set by George Godsey in 2001.

SINGLE-SEASON PASS COMPETIONS — GT HISTORY

Completions	Player	Year
249	George Godsey	2001
226	Haynes King	2023
222	George Godsey	2000
208	A.J. Suggs	2002
203	Joe Hamilton	1999
190	Shawn Jones	1992
182	Tommy Luginbill	1994
182	Reggie Ball	2005
181	Reggie Ball	2003
178	Shawn Jones	1991
173	Joe Hamilton	1997
	249 226 208 203 190 182 181 178	249 George Godsey 226 Haynes King 222 George Godsey 208 A.J. Suggs 203 Joe Hamilton 190 Shawn Jones 182 Tommy Luginbill 181 Reggie Ball 181 Reggie Ball 178 Shawn Jones

• King's 367 pass attempts last season ranked third in Georgia Tech single-season history, just 17 shy of the school record of 384 set by George Godsey in 2001.

SINGLE-SEASON PASS ATTEMPTS — GT HISTORY

	Attempts	Player	Year
1.	384	George Godsey	2001
2.	379	Reggie Ball	2005
3. 4.	367	Haynes King	2023
4.	363	A.J. Suggs	2002
5.	362	Shawn Jones	1992
6.	350	Reggie Ball	2003
7.	349	George Godsey	2000
8.	339	Shawn Jones	1991
9.	330	Reggie Ball	2004
10.	327	Tommy Luginbill	1994
	327	Taylor Bennett	2007

• Three times last season (Sept. 9 vs. South Carolina State, Sept. 30 vs. Bowling Green, Oct. 28 vs. North Carolina), King threw four touchdown passes in a game, which is tied for the third-most in Georgia Tech single-game history.

• King's three games with at least four touchdown passes last season is also tied for the most in Georgia Tech singleseason history (Joe Hamilton also had three games with at least four TD passes in 1999).

MOST SINGLE-GAME TOUCHDOWN PASSES — GT HISTORY

GI HISTORY			
TD Passes	Player	Opponent	Date
5	Eddie McAshan	Rice	9/30/72
5	Joe Hamilton	Clemson	11/13/99
4	Eddie Prokop	Tulane	11/13/43
4	Frank Broyles	Tulane	11/11/44
$\frac{5}{5}$ $\frac{4}{4}$ $\frac{4}{4}$ $\frac{4}{4}$ $\frac{4}{4}$ $\frac{4}{4}$	Darrell Crawford	Auburn	10/20/51
4	Shawn Jones	Maryland	10/7/89
4	Shawn Jones	Georgia	12/1/90
4	Tom Luginbill	Western Carolina	9/10/94
4	Joe Hamilton	Florida State	9/11/99
4	Joe Hamilton	Georgia	11/27/99
4	George Godsey	Wake Forest	10/14/09
4	Reggie Ball	Clemson	9/11/04
4	Reggie Ball	NC State	11/4/06
4 4	Vad Lee	Duke	9/14/13
4	Justin Thomas	Georgia Southern	9/13/14
4	Jordan Yates	Kennesaw State	9/11/21
4	Haynes King	S. Carolina St.	9/9/23
4	Haynes King	Bowling Green	9/30/23
4	Haynes King	North Carolina	10/28/23
3	39 times, most	recently:	
	Haynes King	VMI	9/14/24
			-

• King's 348 passing yards last season vs. Bowling Green (Sept. 30) were the 10th-most in Georgia Tech single-game history.

MOST SINGLE-GAME PASSING YARDS — GT HISTORY

Pass Yards	Player	Opponent	Date
486	George Godsey	Virginia	11/10/01
454	George Godsey	Clemson	10/28/00
416	Darrell Gast	Duke	10/31/87
387	Joe Hamilton	Florida State	9/11/99
387	Joe Hamilton	Maryland	9/30/99
371	Eddie McAshan	Rice	9/30/72
361	Michael Kelley	Navy	11/17/79
359	Jeff Sims	Pitt	10/2/21
354	George Godsey	Maryland	11/18/00
348	Haynes King	Bowling Green	9/30/23

 King threw for at least 300 yards three times last season (313 vs Louisville - Sept. 1; 307 at Ole Miss - Sept 16; 348 vs. Bowling Green - Sept. 30), good for the third-most in Georgia Tech single-season history.

MOST SINGLE-SEASON 300-YARD PASSING GAMES — GT HISTORY

	300-yd Games	Player	Year
1.	6	Joe Hamilton	1999
2.	4	George Godsey	2000
3.	3	Haynes King	2023
4.	2	Jeff Sims	2021
	2	George Godsey	2001

 King made a record-breaking debut in the White and Gold, throwing for 313 yards and three touchdowns on 19-of-32 passing in last season's opener against Louisville (Sept. 1).

• King's 313 passing yards last season against Louisville marked the first time that a Georgia Tech player ever threw for 300 yards in his GT debut.

• King ran for career-high 150 yards last season vs. Boston College (Oct. 21). His 150 rushing yards were the most by a Tech quarterback since Tobias Oliver ran for 215 yards at Virginia Tech on Oct. 25, 2018.

• Georgia Tech has the luxury of having two quarterbacks that have started and won college football games, including r-So. **Zach Pyron**.

• Pyron has made two starts in place of King this season (Oct. 19 vs. No. 12/11 Notre Dame and Oct. 26 at Virginia Tech). The starts were the third and fourth of his career, and his first since Nov. 12, 2022 vs. Miami (Fla.).

Pyron set four career highs against Notre Dame.

ZACH PYRON	CAREER I	HIGHS — OCT. 19 vs. NOTRE DAME
Category	No.	Prev. Career High
Passing Yards	269	253 at Virginia Tech (Nov. 5, 2022)
Completions	20	19 at Virginia Tech (Nov. 5, 2022)
Attempts	36	32 at Virginia Tech (Nov. 5, 2022)
TD Passes	1	1 - 4x, last vs. VMI (Sept. 14, 2024)

• Pyron's 314 yards of total offense against Notre Dame (269 passing, team-high 45 rushing) were just five shy of his career high of 319 (253 passing, 66 rushing), set in a 28-27 win at Virginia Tech on Nov. 5, 2022.

• Pyron ranks third on the team with four touchdowns this season (all rushing), behind only RB **Jamal Haynes** (10 TD, nine rushing) and King (seven TD, all rushing).

• Pyron scored his fourth TD of the season on a 2-yard run vs. Duke (Oct. 5).

• Pyron had one of the best performances of his collegiate career vs. VMI (Sept. 14), rushing for a pair of 1-yard scores in the first half, then completing 3-of-5 passes for 58 yards and a touchdown in the second half.

• Pyron's two rushing touchdowns against VMI were a career high. He had previously scored one touchdown on the ground in three different games (last: vs. Florida State – Aug. 24).

• Pyron scored Georgia Tech's first touchdown of the season on a 1-yard quarterback draw in the first quarter vs. Florida State.

• Pyron's touchdown against Florida State was his first since a 9-yard touchdown run in his first-career start at Virginia Tech on Nov. 5, 2022.

• Pyron's 24-yard touchdown pass against VMI was his first since Nov. 12, 2022 vs. Miami (Fla.).

• Pyron amassed an impressive 692 yards of total offense (565 passing, 127 rushing) and five touchdowns (three passing, two rushing) in just three games (two starts) as a true freshman in 2022.

• True Fr. **Aaron Philo** saw the first extensive action of his career at Virginia Tech (Oct. 26), then also played extensively against No. 4 Miami (Nov. 9), sharing snaps with King.

• Philo threw for 184 yards after coming into the game in relief of Pyron late in the third quarter at VT.

• Philo earned a grade of 78.3 from *Pro Football Focus* for his performance at VT, which was the fourth-highest PFF grade for a Power Four conference true freshman in Week 9 of the season.

• Philo completed 5-of-10 passes for 67 yards and his first-career touchdown pass — a 15-yarder to WR **Chase Lane** that gave Georgia Tech a 21-10 lead in the third quarter — in the Yellow Jackets' 28-23 win over Miami.

• Philo has thrown for 300 yards in three appearances this season. He made his collegiate debut on Sept. 14 against VMI, completing 3-of-5 passes for 49 yards in the fourth quarter of the Yellow Jackets' 59-7 victory.

RUNNING BACKS

• Georgia Tech r-Jr. Jamal Haynes, one of the nation's top running backs, has rushed for 681 yards and nine touchdowns in 10 games this season.

JAMAL HAYNES STATISTICAL RANKINGS - 2024

Category	No.	National	ACC
Rushing Touchdowns	9	40th	6th
Total Touchdowns	10	41st	6th
Rush Yards/Carry	5.45	57th	8th
Rushing Yards	681	63rd	10th

. In the first two games of last month, Haynes rushed for a whopping 298 yards on just 38 carries (7.8 avg.) over two games - 128 vs. Duke (Oct. 5) and a career-high 170 at North Carolina (Oct. 12).

 Haynes' career-best 170 rushing yards against UNC came on just 19 carries (8.9 avg.).

• Haynes capped the 170-yard performance at UNC with perhaps the Yellow Jackets' signature play of the season to date, a 68-yard touchdown run with 16 seconds remaining that broke a 34-34 tie and lifted Tech to a 41-34 victory.

. The week before his career-best performance against UNC, Haynes had matched his previous career high with 128 rushing yards against Duke (Oct. 5).

· Haynes totaled 140 yards from scrimmage against Duke with his 128 rushing yards and 12 yards on three receptions.

• Haynes also scored the winning points for Georgia Tech against Duke, as his 3-yard touchdown reception - his first receiving TD of the season and second of his career - gave the Yellow Jackets' a 17-14 lead with 10:40 to go in the game and proved to be the winning points in the Jackets' 24-14 victory.

• With his back-to-back 100-yard rushing games against Duke and UNC, Haynes has gone over the century mark on the ground twice this season and six times in his career.

· Haynes is just two 100-yard rushing games shy of cracking into Georgia Tech's all-time top 10 for 100-yard rushing games in a career.

• Haynes was well on his way to a third 100-yard game against No. 4 Miami (Nov. 9), rushing for 83 yards on just three carries, including a 65-yard gain and a 16-yard touchdown on the opening drive of the game. However, he was forced to leave the game due to injury after the first play of the Yellow Jackets' second possession.

• Haynes has averaged more than 6.5 yards per rush four times this season — 27.7 vs. Miami, 8.9 at UNC, 6.8 vs. Florida State (Aug. 24) and 6.7 vs. Duke.

• In the season opener against No. 10 Florida State (Aug. 24), Haynes ran for 75 yards and two touchdowns on just 11 carries, while also catching two passes for 16 yards.

• Haynes had 84 yards and a touchdown on 17 carries (4.9 avg.) against Georgia State (Aug. 31).

• Haynes has scored at least one touchdown in 8-of-10 games this season and 15-of-23 games since the beginning of last season.

JAMAL H	AYNES -	— G/	\ME-	BY-G/	AME	
2022	Duch	Vdo	TD	VDC	Dee	v

2023	Rush	Yds.	TD	YPC	Rec.	Yds.	TD	Purp.
Louisville	11	51	0	4.6	4	56	0	107
S.C. State	9	113	1	12.5	2	2	0	146
Ole Miss	19	72	0	3.8	3	28	0	116
Wake Forest	18	95	1	5.3	2	13	0	108
Bowling Green	8	45	0	5.6	1	13	0	58
Miami (Fla.)	7	33	1	4.7	0	0	0	33
Boston College	12	56	1	4.7	1	10	0	66
North Carolina	14	80	1	5.7	1	3	0	83
Virginia	17	119	1	7.0	3	7	0	126
Clemson	15	104	0	6.9	0	0	0	104
Syracuse	11	82	1	7.5	2	17	1	99
Georgia	11	81	0	5.4	1	2	0	83
UCF	18	128	0	7.1	0	0	0	128
2023 Total	174	1,059	7	6.09	20	151	1	1,257
								All-

All-

2024	Rush	Yds.	TD	YPC	Rec.	Yds.	TD	Purp.
Florida St.	11	75	2	6.8	2	16	0	91
Georgia St.	17	84	1	4.9	2	6	0	90
Syracuse	11	35	1	3.2	5	26	0	61
VMI	7	19	0	2.7	1	5	0	24
Louisville	12	25	1	2.1	1	11	0	36
Duke	19	128	0	6.7	3	12	1	140
North Carolina	19	170	2	8.9	1	9	0	179
Notre Dame	8	15	1	1.9	2	12	0	27
Virginia Tech	18	47	0	2.6	0	0	0	47
Miami (Fla.)	3	83	1	27.7	0	0	0	83
2024 Total	125	681	9	5.4	17	97	1	778
Career	299	1,740	16	5.8	37	248	2	2,035

 Haynes' 1,740 career rushing yards rank 24th in Georgia Tech history.

 Haynes, who made the switch to running back from wide receiver during the 2023 offseason, ran for 1,059 yards in his first season at the position in '23. He became Georgia Tech's first 1,000-yard rusher since QB TaQuon Marshall (1,146 yds.) and RB KirVonte Benson (1,053 yds.) both reached the 1,000-yard plateau in 2017.

 Haynes' 1,059 rushing yards last season were the 15thmost in Georgia Tech single-season history.

 Haynes' four 100-yard rushing games last were the most by a Yellow Jacket in a single season since QB Tobias Oliver had four 100-yard rushing games in 2018 and the most by a Tech RB since KirVonte Benson had five 100-yard games in 2017.

• A quartet of running backs — So. Chad Alexander, true Fr. Anthony Carrie and Trelain Maddox and Sr. Trey **Cooley** — have shown the depth of Tech's running backs room behind Haynes.

GEORGIA TECH RUNNING BACKS — 2024

								All-
Player	Rush	Yds.	TD	YPC	Rec.	Yds.	TD	Purp.
r-Jr. Jamal Haynes	125	681	9	5.4	17	97	1	778
So. Chad Alexander	44	239	1	5.4	3	20	0	259
Fr. Anthony Carrie	25	120	1	4.8	3	4	0	124
Fr. Trelain Maddox	17	67	1	3.9	1	9	0	76
Sr. Trey Cooley	6	26	0	4.3	1	4	0	32
TOTAL	217	1,133	12	5.2	25	134	1	1,267

· Alexander, a walk-on who played in nine games on special teams as a true freshman last season, did not have a carry in 2023.

 In seven games this season. Alexander has averaged 5.4 yards per carry (239 yards on 44 attempts).

 Alexander rushed for 120 yards over the first two games of last month — 59 vs. Duke (Oct. 5) and 61 at North Carolina (Oct. 12).

· Alexander's 61 rushing yards at UNC included his firstcareer touchdown on a 2-yard run.

• Making Alexander's career-high 61 rushing yards and first-career TD at UNC even more special was the fact that it came just four days after the former walk-on was put on scholarship on Tuesday, Oct. 8.

• Alexander opened the season by rushing for 41 yards on seven carries (5.9 avg.) against Florida State (Aug. 24).

· Carrie has rushed for 120 yards on just 25 carries (4.8 avg.) and a touchdown over six games as a true freshman.

• In the most extensive action of his young career, Carrie ran for 33 yards on a season-high eight carries at Virginia Tech (Oct. 26).

• Carrie's career-high 41 rushing yards came on just four attempts in his collegiate debut vs. Georgia State (Aug. 31).

• Carrie has averaged at least 9 yards per rush twice in five games this season — 10.3 vs. Georgia State and 9.3 vs. VMI (37 yards on four carries - Sept. 14).

• The depth of Georgia Tech's running backs room became even more apparent when Maddox made his collegiate debut vs. VMI (Sept. 14). Just a year removed from a serious knee injury sustained as a senior at nearby Parkview H.S., Maddox ran nine times for a game-high 53 yards and his first collegiate TD (3 yards) vs. VMI.

 Maddox has run for 67 yards and a score in two games as a true freshman.

· Cooley, who was injured on the Yellow Jackets' first kickoff return of the season vs. Florida State (Aug. 24) and subsequently missed the next eight games, returned to action and provided Tech with six carries for 26 valuable yards (4.3 avg.) and caught a 4-yard pass against No. 4 Miami (Nov. 9).

WIDE RECEIVERS

· Georgia Tech has nine wide receivers on its roster that have combined for 5,091 receiving yards, 393 receptions and 220 games played at the collegiate level.

GEORGIA TECH WIDE RECEIVERS EXPERIENCE

	Career	Career	Career	Career
	Games	Starts	Rec.	Rec. Yds
r-Sr. Chase Lane^	43	23	70	902
r-Sr. Abdul Janneh@	41	14	60	854
r-Jr. Malik Rutherford	37	17	128	1,411
Sr. Avery Boyd	37	5	24	328
So. Eric Singleton, Jr.	22	20	91	1,276
r-Jr. Leo Blackburn	15	1	6	105
r-Fr. Bailey Stockton	12	_	10	139
Fr. Isiah Canion	7	_	3	33
r-Fr Chris Elko	6	_	1	41
TOTALS AT GT	154	58	304	3,803
CAREER TOTALS	220	76	393	5,091
^ includes 27 games, 48 ca	atches and 61	7 vards at Te	xas A&M (20	19-22)

@ includes 20 games, 51 catches and 671 yards at Duquesne (2020-22)

• r-Jr. Malik Rutherford has led Georgia Tech in receptions in 8-of-10 games this season and in receiving yards in 4-of-9 contests.

MALIK RUTHERFORD	STATISTICA	L RANKING	S - 2024
Category	No.	National	ACC
Receptions/game	5.4	42nd	5th
Receiving Yards/game	62.2	86th	10th

• Rutherford is still threatening to become only the third Yellow Jacket to ever lead the ACC in receptions, joining Calvin Johnson (5.43/gm - 2006) and Harvey Middleton (5.8/gm - 1996) and/or receiving yards, joining Johnson (85.9/gm -2006) and Middleton (73.1/gm - 1996).

• Rutherford has caught at least one pass in 26-straight games, dating back to Nov. 12, 2022 vs. Miami (Fla.). His 26-consecutive games with a catch is the seventh-longest streak in Georgia Tech history.

CONSECUTIVE GAMES WITH	A RECEPTION — GT HISTORY
-------------------------------	--------------------------

	Games	Player	Years
1.	40	Harvey Middleton	1994-97
2.	32	Kelly Campbell	1999-01
3.	30	Calvin Johnson	2004-06
4.	29*	Demaryius Thomas	2008-09
	29	Kerry Watkins	2000-02
6.	27	Robert Lavette	1981-83
7.	26	Malik Rutherford	2022-pres.
8.	24	Dez White	1997-99
	24	Jerry Mays	1986-89
10.	20	Marlon Heggs	1979-80
	20	John Sias	1967-68

• Rutherford's 26-consecutive games with a reception is also tied for the 26th-longest active streak in the nation and the fourth-longest active streak in the ACC, behind only Duke's Jordan Moore (36) and Wake Forest's Donavon Greene (31) and Taylor Morin (29).

MALIK RUTHERFORD — GAME-BY-GAME

2021	Rec.	Yds.	TD	Avg.	Long
Kennesaw State	0	0	0	0.0	0
Pitt	5	62	0	12.4	24
Duke	0	02	0	0.0	0
2021 Total	5	62	0	12.4	24
2022	Rec.	Yds.	TD	Avg.	Long
Clemson	1	10	0	10.0	10
Western Carolina	1	0	0	0.0	0
Ole Miss	4	52	0	13.0	38
UCF	2	31	0	15.5	29
Pitt	0	0	0	0.0	0
Duke	1	-1	0	-1.0	0
Virginia	2	4	0	2.0	6
Florida State	1	14	0	14.0	14
Virginia Tech	0	0	0	0.0	0
Miami (Fla.)	2	33	0	16.5	27
North Carolina	6	68	0	11.3	21
Georgia	3	14	0	4.7	13
2022 Total	23	225	Ő	9.8	38
2023	Rec.	Yds.	TD	Avg.	Long
Louisville	5	85	0	17.0	55
S.C. State	5	60	0	12.0	19
Ole Miss	4	34	0	8.5	17
Wake Forest	2	11	0	5.5	13
Bowling Green	6	67	1	11.2	20
Miami (Fla.)	3	33	0	11.0	30
Boston College	3	43	0	14.3	17
North Carolina	6	83	2	13.8	42
Virginia	3	16	0	5.3	11
Clemson	1	-4	0	-4.0	0
Syracuse	3	14	0	4.7	7
Georgia	3	20	0	6.7	12
UCF	2	40	1	20.0	41
2023 Total	46	502	4	10.9	55
2024	Rec.	Yds.	TD	Avg.	Long
Florida State	4	66	0	16.5	42
Georgia State	7	131	1	18.7	52
Syracuse	7	38	0	5.4	15
VMI	4	50	1	12.5	35
Louisville	7	113	0	16.1	45
Duke	8	76	0	9.5	24
North Carolina	3	35	0	11.7	18
Notre Dame	4	32	0	8.0	16
Virginia Tech	6	53	0	8.8	21
Miami (Fla.)	4	28	1	7.0	16
2024 Total	54	622	3	11.5	52
Career	128	1,411	7	11.4	55

• Rutherford ranks sixth in Georgia Tech history with 128 career receptions as a Yellow Jacket.

• Rutherford's 128 career receptions are the most by a Yellow Jacket since College and Pro Football Hall of Famer Calvin Johnson finished his Georgia Tech career with 178 receptions in 2006.

CAREER RECEPTIONS — GT HISTORY

	Receptions	Player	Years
1.	195	Kelly Campbell	1998-2001
2.	178	Calvin Johnson	2004-06
3.	174	Jonathan Smith	2000-03
4.	171	Kerry Watkins	1999-2002
5.	165	Harvey Middleton	1994-97
6.	128	Malik Rutherford	2021-pres.
7.	122	Will Glover	1999-2002
8.	115	Bobby Rodriguez	1989-92
	115	Jerry Mays	1985-89
10.	114	Robert Lavette	1981-84
11.	113*	Demaryius Thomas	2007-09
12.	110	John Sias	1966-68
13.	101	Jimmy Robinson	1972-74

• Rutherford ranks 15th in Georgia Tech history with 1,383 career receiving yards.

• Rutherford needs just 228 yards to crack into Tech's alltime top 10 for career receiving yards.

• From Aug. 31-Oct. 5, Rutherford was on a torrid stretch with at least seven receptions in 4-of-5 games (seven vs. Georgia State, Syracuse and Louisville, eight vs. Duke). He is the only Yellow Jacket to have seven or more receptions four times in a five-game stretch since at least 2000.

• After hauling in seven receptions three times in the previous four games, Rutherford set a new career high with eight catches vs. Duke (Oct. 5).

• Rutherford had 113 receiving yards at No. 19/20 Louisville (Sept. 21), good for the second 100-yard receiving game of his career and season. It was also the second-highest yard-age total of his career, behind only his 131 yards vs. Georgia State (Aug. 31).

• Rutherford's 131 receiving yards against GSU are tied for the most by a Yellow Jacket since DeAndre Smelter currently a graduate assistant coach at Tech — had 132 receiving yards against Wofford on Aug. 30, 2014. (Former Yellow Jacket Dominick Blaylock also had 131 receiving yards against Bowling Green on Sept. 30 of last season).

 Rutherford had 50 yards on four receptions, including a 35-yard touchdown, in just one half of action against VMI (Sept. 14). He did not play in the second half after helping stake the Yellow Jackets to a 38-0 halftime lead.

• Rutherford led all players with a game-high 66 receiving yards on a game-high-tying four receptions in Tech's season-opening win over No. 10 Florida State (Aug. 24).

• Two of Rutherford's receptions against FSU had a huge impact on the game. The first was a 42-yard gain on Tech's first possession of the game, which set up a 1-yard touch-down run by QB Zach Pyron three plays later. The second was a 15-yard catch over the middle on third-and-12 that kept the Yellow Jackets' final touchdown drive alive late in the third quarter.

• So. WR **Eric Singleton, Jr.** ranks second on the team behind Rutherford with 43 receptions and 562 receiving yards this season.

• Singleton's two touchdown receptions are tied for third on the team.

• Georgia Tech also utilizes Singleton's blazing speed in the run game, as he is tied for fourth on the team with 127 rushing yards on just 16 carries, good for a team-high 7.6yard average (min. three carries). • On Sept. 21 at Louisville, Singleton surpassed 1,000 career receiving yards in the second-fewest games in Georgia Tech history.

• Singleton reached the 1,000-yard plateau in his 17th game as a Yellow Jacket. Only College and Pro Football Hall of Famer Calvin Johnson eclipsed the 1,000-yard mark in fewer games as a Yellow Jacket.

FASTEST TO 1,000 CAREER RECEIVING YARDS — GT HISTORY

Player	Games to 1,000 Yards (Years)
Calvin Johnson	14 (2004-05)
Eric Singleton, Jr.	17 (2023-24)
Jimmy Robinson	18 (1972-73)
Kelly Campbell	20 (1998-99)

• Singleton has led Tech in receiving yards four times this season, including in two of the last three contests (59 yds. vs. No. 12/11 Notre Dame - Oct. 19 and 90 yds. at Virginia Tech (Oct. 26).

• Despite being just 23 games into his collegiate career, Singleton already ranks 18th in Georgia Tech history with 1,276 career receiving yards.

FRIC	SINGLETON.	.IR. —	GAME-	BY-GAME
LINU	UNIQUEL I UNI		UAINL-	DIGUAN

ERIC SINGLE	TON, JR	. — GAM	E-BY-G/	AME	
2023	Rec.	Yds.	TD	Avg.	Long
Louisville	2	34	1	17.0	29
S.C. State	3	39	1	23.0	40
Ole Miss	5	97	1	19.4	51
Wake Forest	4	50	1	12.5	31
Bowling Green	4	85	1	21.3	53
Miami (Fla.)	2	20	0	10.0	14
Boston College			DNP		
North Carolina	8	117	0	14.6	43
Virginia	5	80	1	16.0	58
Clemson	5	28	0	5.6	11
Syracuse	5	30	0	6.0	14
Georgia	4	96	0	24.0	57
UCF	1	8	0	8.0	8
2023 Total	48	714	6	14.9	58
2024	Rec.	Yds.	TD	Avg.	Long
Florida State	2	19	0	9.5	12
Georgia State	4	43	0	10.8	12
Syracuse	5	86	0	17.2	45
VMI	5	102	1	20.4	50
Louisville	5	88	0	17.6	51
Duke	6	42	1	7.0	16
North Carolina	3	19	0	6.3	14
Notre Dame	6	59	0	9.8	17
Virginia Tech	5	90	0	18.0	57
Miami (Fla.)	2	14	0	7.0	11
2024 Total	43	562	2	13.0	57
Career	91	1,276	8	14.0	58

• Although he was limited to just two catches for 14 yards in Georgia Tech's win over No. 4 Miami (Nov. 9), Singleton made one of the Yellow Jackets' biggest plays of the season when he caught an 11-yard pass from QB **Haynes King** on third-and-8 with a minute-and-a-half to go in the game. Singleton's first down — and subsequent decision to fall to the ground at the 4 yard line rather than score — allowed the Jackets to kneel out the remaining time in their 28-23 win over the previously unbeaten Hurricanes.

• Singleton caught his second touchdown of the season vs. Duke (Oct. 5), a 9-yard reception midway through the fourth quarter that capped the scoring in the Yellow Jackets' 24-14 win.

- Singleton had five catches for 88 yards against No. 19/20 Louisville (Sept. 21).
- Against VMI (Sept. 14), Singleton caught five passes for 102 yards, including a 14-yard touchdown, in just one half of action. He did not play in the second half after helping stake the Yellow Jackets to a 38-0 halftime lead.

• Singleton's breakout performance this season came at Syracuse (Sept. 7), when he 86 yards on five receptions, nearly doubling his total receptions through the first two games of the season (6) and more than doubling his yardage output from the first two contests (62).

• Despite his relatively slow start to the season as a passcatcher, Singleton impacted each of the first two games as a ball-carrier, with a 10-yard run in the season-opener at Florida State (Aug. 24) and a 35-yard touchdown run against Georgia State (Aug. 31).

• The touchdown run against GSU was Singleton's first TD of the season and the first rushing score of his career.

 Singleton pulled off one of the biggest plays of the seasonopening win against Florida State when he had a 12-yard gain on a screen pass on the Yellow Jackets' final offensive play of the game. One play after Singleton Jr.'s 12-yard pickup, PK Aidan Birr made a 44-yard field goal as time expired to lift Tech to the 24-21 victory.

• Singleton led Georgia Tech with 48 receptions, 714 receiving yards and six touchdown catches as a true freshman last season.

• Singleton's 59.5 receiving yards per game and six touchdown receptions last season both ranked second among all true freshmen nationally.

RECEIVING YARDS PER GAME — FBS TRUE FRESHMEN, 2023

	Player	Team	Rec. Yds./Gm.
1)	Kevin Concepcion	NC State	64.5
2)	Eric Singleton, Jr.	Georgia Tech	59.5
-/	Lite ongicton, on	acorgia icon	0010

TOUCHDOWN RECEPTIONS — FBS TRUE FRESHMEN, 2023

	Player	Team	Rec. TD
1)	Kevin Concepcion	NC State	10
2)	Eric Singleton, Jr.	Georgia Tech	6
	Eugene Wilson III	Florida	6
4)	London Humphreys	Vanderbilt	4
_	Landon Sides	North Texas	4

• Singleton's six touchdown receptions last season were just one shy of the Georgia Tech freshman record.

TOUCHDOWN RECEPTIONS BY A FRESHMAN — GT HISTORY

	Player	Year	Rec. TD	
1)	Calvin Johnson	2004	7	_
	Ahmarean Brown	2019	7	
3)	Eric Singleton, Jr.	2023	6	_

With touchdown catches in each of Georgia Tech's first five games of last season — 5 yds. vs. Louisville (Sept. 1), 40 yds. vs. S.C. State (Sept. 9), 15 yds. at Ole Miss (Sept. 16), 31 yds. at Wake Forest (Sept. 23) and 53 yds. vs. Bowling Green (Sept. 30) — Singleton became the first Yellow Jacket ever with a touchdown reception in each of the first five games of his career.

• Singleton also became the first Yellow Jacket with a touchdown reception in five-consecutive games since Kelly Campbell caught touchdown passes in six-straight games in 2000 (Sept. 30 vs. North Carolina-Nov. 18 vs. Maryland).

• After an injury that caused him to miss six games and limited his effectiveness over the final five games following his return to action last season, r-Sr. **Chase Lane** picked up this season right where he left off at the beginning of 2023.

• Lane, who like QB **Haynes King**, transferred to Georgia Tech from Texas A&M prior to the 2023 season, has caught 15 passes for 180 yards and two touchdowns through 10 games this season.

• Thirteen of Lane's 15 receptions and 159 of his 180 receiving yards came in the Yellow Jackets' first five games of the season.

• Lane has been held to two catches for 21 yards over the last five games, but both catches have been touchdowns — a 6-yarder vs. No. 12/11 Notre Dame on Oct. 19 and a 15-yarder vs. No. 4 Miami on Nov. 9).

• Despite the relatively slow last five games, Lane's 180 receiving yards still rank fourth on the team this season (third among wideouts), while his 15 receptions rank fifth (but also third among wideouts).

• Against VMI (Sept. 14), Lane had a season-high 54 receiving yards in just one half of action. He did not play in the second half after helping stake the Yellow Jackets to a 38-0 halftime lead.

 On Sept. 7 at Syracuse, Lane caught a 4-yard touchdown pass, which was his first touchdown since a 48-yard TD catch in last season's opener versus Louisville (Sept. 1, 2023).

• Last season, Lane caught six passes for 105 yards and a touchdown over the first two games of the campaign, but was injured in the second game of the year versus South Carolina State. He would go on to miss the next six games, then had just one catch for 0 yards over the final five games of the season.

* - Per NCAA sanctions, Demarylus Thomas' statistics from the final three games of the 2009 season are not included in official records (seven receptions, 204 yards, two touchdowns)

TIGHT ENDS

• Five Georgia Tech tight ends have combined for 38 catches for 484 yards and two touchdowns this season.

• Leading the way is Sr. **Avery Boyd**, who has settled into the tight ends room after spending much of his first four seasons as a Yellow Jacket at wide receiver.

• Boyd leads Georgia Tech's tight ends with 247 receiving yards on 18 receptions (both good for third on the team) and two touchdowns (t-third).

• Prior to catching multiple passes in 5-of-10 games this season (four vs. Georgia State, four at Syracuse, two vs. VMI, two at North Carolina, three at Virginia Tech), Boyd had never had more than one reception in a game in his collegiate career.

• After not having a reception over the first 17 games of his career, Boyd has at least one catch in 14 of the last 21 contests.

• The 6-foot-3, 240-pound Boyd got the start at tight end in the season opener against No. 10 Florida State (Aug. 24) and made a 14-yard reception deep in Georgia Tech territory to kickstart an 89-yard touchdown drive that gave the Yellow Jackets a 21-14 lead early in the fourth quarter.

• Boyd scored his first touchdown of the season on a 22yard reception vs. Georgia State (Aug. 31).

• Boyd's second TD of the season and fourth of his career came on a 33-yard catch against VMI.

• Boyd hauled in his third- and fourth-longest catches of the season over the last two of October — a 25-yarder vs. No. 12/11 Notre Dame (Oct. 19) and a 24-yarder at Virginia Tech (Oct. 26). Only his 33-yard TD vs. VMI and a 28-yard catch at Louisville (Sept. 21) have been longer.

• A trio of tight ends that transferred to Georgia Tech in the offseason — r-Sr. **Jackson Hawes** (Yale), r-Sr. **Ryland Goede** (Mississippi State) and r-Jr. **Josh Beetham** (Michigan) — have combined for 17 catches for 194 yards this season, led by Hawes' 10 catches for 122 yards.

• In addition to becoming a part of the passing game, Hawes, Beetham and Goede have all played a critical role in the run game through their blocking at the point of attack.

• Hawes has accepted an invitation to play in the 2025 Senior Bowl. He is the first Yellow Jacket to receive a Senior Bowl invite since Billy Martin in 1964.

• With Hawes, Goede and Beetham all out due to injuries at North Carolina (Oct. 12), true Fr. **Luke Harpring** saw the first significant action of his career and responded with two receptions for a team-high 36 yards.

• Harpring has caught three passes for 43 yards on the season.

OFFENSIVE LINE

• One of Georgia Tech's most experienced overall positions, the offensive linemen on the Yellow Jackets' 2024 roster have combined for 269 collegiate games played and 175 career starts.

GEORGIA TECH OFFENSIVE LINE START CHART

	Career	Career	2024	Consec.
	Games	Starts	Starts	Starts
RT/RG Jordan Williams	53	50	10	16
C Weston Franklin	40	35	10	34
LG Joe Fusile	33	31	10	23
LT Corey Robinson II	33	21	5	5
RG Keylan Rutledge^	32	28	10	19
RG Brandon Best	24	_	_	_
LT Jordan Brown@	12	5	5	_
LT Ethan Mackenny	12	9	_	_
RT Ben Galloway	10	—	—	—
C Tana Alo-Tupuola	10	_	_	_
LG/TE Harrison Moore	9	1	1	_
G Will Scissum	1	_	_	_
TOTALS AT GT	240	152		
CAREER TOTALS	269	175		
A look day 00 serves and d		1 II T	(0000 00	

^ includes 22 games and 17 starts at Middle Tennessee (2022-23)
 @ includes seven games at UNC Charlotte (2021-22)

• Most notably, Sr. **Jordan Williams** is the first five-year starter in Georgia Tech football history, as he has been in the Yellow Jackets' starting lineup since he arrived as a true freshman in 2020.

• On Oct. 26 at Virginia Tech, Williams made his 49th-career start, setting a new Georgia Tech record for most starts by an offensive lineman (breaking the previous record of 48, which was held by current Georgia Tech Sports Network radio analyst Andrew Gardner).

• On Nov. 9 vs. No. 4 Miami (Fla.), Williams became only the third player to ever make 50 starts at Georgia Tech.

• Williams needs just two more starts to match the most starts ever by a Yellow Jacket.

CAREER STARTS — GT HISTORY

	Starts	Player	Pos.	Years
1.	52	Roddy Jones	RB	2008-11
2.	50	Jordan Williams	OL	2020-pres.
	50	Recardo Winbush	LB	1999-2002
4.	49	Reggie Ball	QB	2003-06
5.	48	Andrew Gardner	OL	2005-08

• Tech's offensive line has lived up to its billing as one of the nation's best through 10 games this season.

 Most notably, Georgia Tech has allowed four sacks this season and ranks second nationally with 0.4 sacks allowed per game.

• Tech is one of only two NCAA Division I FBS teams that has surrendered as few as four sacks this season.

FEWEST SACKS ALLOWED — FBS, 2024

Team	Games	Sacks	Sacks/Gm	Pass Att.
Army West Point	9	3	0.33	69
Georgia Tech	10	4	0.40	306

 Prior to allowing its first sack of the season on Oct. 5 versus Duke, the Yellow Jackets had gone six-consecutive games overall without surrendering a sack, dating back to last year's season-ending win over UCF in the Union Home Mortgage Gasparilla Bowl.

• The string of six-straight games without a sack allowed, doubled Georgia Tech's previous record for consecutive games with no sacks allowed since sacks became an official NCAA statistic in 2000.

MOST CONSECUTIVE GAMES WITH 0 SACKS ALLOWED — Georgia Tech History*

Games	Dates	Opponents
6	Dec. 22, 2022-Sept 21, 2024	UCF, FSU, GSU, SYR, VMI, LOU
3	Oct. 25-Nov. 8, 2014	PITT, UVA, NCSU
3	Sept. 29-Oct. 13, 2007	CLEM, MD, MIA
3	Oct. 6-29, 2005	NCSU, DUKE, CLEM
3	Nov. 9-25, 2000	UVA, MD, UGA
*		

* since sacks became an official NCAA statistic in 2000

• Dating back to the final two games of the 2022 season, Georgia Tech has not surrendered a sack in 13 of its last 25 games.

• Prior to allowing not allowing a sack in 13 of their last 25 games, the Yellow Jackets had surrendered a sack in 27-of-28 games.

• Tech's pass blocking was especially impressive in its win over Georgia State (Aug. 31), as all five starters (RG **Keylan Rutledge** - 84.2, LG **Joe Fusile** - 83.9, RT **Jordan Williams** - 82.8, LT **Jordan Brown** - 82.7 and C **Weston Franklin** - 81.3), as well as reserve LT **Corey Robinson II** (81.2), received pass-blocking grades of 80 or higher from *Pro Football Focus.*

• On Sept. 7 at Syracuse, Rutledge (86.6) and Robinson (85.2) once again received pass-blocking grades of 80 or higher from PFF.

 Against VMI (Sept. 14), Robinson (84.9) and Rutledge (84.0) once again led the Yellow Jackets in pass-blocking grades from PFF. They were among five Jackets that had pass-blocking grades of 80 or higher in the romp over VMI, joining Franklin (81.5), Williams (81.5) and reserve RG Brandon Best (80.3).

Against Duke (Oct. 5), four of the Yellow Jackets' five starters had pass-blocking grades of 80 or higher — Robinson (87.5), Rutledge (86.1), Fusile (86.1), Williams (81.3). Franklin just missed the 80 threshold with a grade of 79.0.

 Against North Carolina (Oct. 12), three of the Yellow Jackets' five starters had pass-blocking grades of 80 or higher — Fusile (83.6), Williams (82.2) and Franklin (81.5). Robinson just missed the 80 threshold with a grade of 79.3. • The Yellow Jackets once again had 3-of-5 starting linemen earn pass-blocking grades of 80 or better against No. 12/11 Notre Dame (Oct. 19) — Rutledge (86.6), Robinson (81.6) and Williams (81.1).

• Franklin (82.1) was the only starter with a pass-blocking grade of 80 or higher at Virginia Tech (Oct. 26), but Robinson was right on the cusp with a 79.3.

• Rutledge (87.5) and Robinson (83.5) both had pass-blocking grades of 80 or higher in the Yellow Jackets' 28-23 win over previously unbeaten and No. 4-ranked Miami (Nov. 9).

• Robinson has earned a pass-blocking grade of 80 or better in 7-of-10 games this season, as he was the only Yellow Jacket with a pass-blocking grade of 80-plus in the season opener against Florida State (81.9).

• For the season, Robinson has PFF's third-highest passblocking grade among all offensive lineman nationally (91.1), and the highest among Power Four conference players (min. 50% of pass-block snaps).

• Robinson is the only Power 4 tackle with a pass-blocking grade of 90 or higher.

• Georgia Tech has rushed for at least 245 yards in a game three times this season — 245 vs. Duke (Oct. 5), 371 at North Carolina (Oct. 12) and 271 vs. No. 4 Miami (Nov. 9).

• Tech's three games with at least 245 rushing yards are tied for the most in the ACC and 14th nationally this season.

• Tech's 371 rushing yards against North Carolina were its most in a game since it ran for 377 yards against Duke on Nov. 28, 2020.

• The Yellow Jackets' 271 rushing yards against Miami are the most that the Hurricanes — which came into the game allowing just 95.2 yards per game on the ground, good for eighth nationally — have allowed this season (prev.: 206 vs. Virginia Tech - Sept. 27).

• With four 200-yard rushing games this season (225 vs. Georgia State on Aug. 31 245 vs. Duke, 371 vs. UNC and 271 vs. Miami), Georgia Tech has rushed for at least 200 yards in 10 of its last 17 games (dating back to Oct. 21, 2023 vs. Boston College).

 Williams was named ACC Offensive Lineman of the Week after helping Tech rush for 271 yards (including providing key blocks on both of the Yellow Jackets' touchdown runs) and not allowing a sack in the 28-23 win over Miami (Nov. 9).

• Rutledge was named ACC Offensive Lineman of the Week after helping pave the way for Tech to rush for 371 yards and not allow a sack in the Jackets' win over UNC (Oct. 12).

• Tech returned four starters and five significant contributors this season from an offensive line that paved the way for the Yellow Jackets to lead the ACC and rank among the top 15 nationally in both rushing offense (203.8 ypg - 12th nationally) and fewest sacks allowed (1.15/gm - 15th nationally) in 2023.

DEFENSE TEAM

• Through nine games under the tutelage of first-year defensive coordinator **Tyler Santucci**, Georgia Tech's defense is allowing 21.9 points, 334.6 total yards and 108.1 rushing yards per game, all down significantly from the Yellow Jackets' averages a year ago, while the Jackets' 6.0 tackles for loss per game are nearly one-a-half more per game than they averaged 2023.

GEORGIA TECH DEFENSIVE COMPARISON — 2024 vs. 2023

Category	2024	2023	Difference
Scoring Defense	21.9 ppg	29.5 ppg	-7.6
Total Defense	334.6 ypg	437.1 ypg	-102.5
Rushing Defense	108.1 ypg	221.3 ypg	-113.2
Tackles for Loss	6.0 pg	4.6 pg	+1.4

• Tech's defense is the fifth-most improved in the nation this season in terms of total yards allowed per game.

MOST IMPROVED DEFENSES — FBS

Tea	m	2024	2023	Difference
1.	Indiana	255.5	394.1	-138.6
2.	Louisiana Tech	302.3	418.2	-115.9
3.	Vanderbilt	349.1	454.9	-105.8
4.	Houston	320.7	423.9	-103.2
5.	Georgia Tech	334.6	437.1	-102.5
6.	BYU	315.3	417.7	-102.4
7.	Colorado	357.7	453.3	-95.6
8.	Washington	312.7	406.7	-94
9.	Army West Point	273.9	364.2	90.3
10.	Texas	249	336.7	-87.7

• Georgia Tech's 7.6-point improvement in scoring defense ranks 16th nationally and is tied for second in the ACC, behind only Cal (-12.1 ppg).

 Most impressively, the Yellow Jackets have the secondmost improved rushing defense in the nation this season (and the most improved among Power Four conference teams).

MOST IMPROVED RUSHING DEFENSES — FBS

Team		2024	2023	Difference
1.	Louisiana Tech	115	232.8	-117.8
2.	Georgia Tech	108.1	221.3	-113.2
3.	Army West Point	82.6	176.3	-93.7
4.	Indiana	72.2	156.3	-84.1
5.	UCF	115.9	194.3	-78.4
6.	Ole Miss	79.9	152.8	-72.9
7.	Boston College	130.4	187.9	-57.5
8.	Southern California	132	186.5	-54.5
9.	North Texas	201.4	255.2	-53.8
10.	Vanderbilt	122	175.3	-53.3

• Tech's rushing defense ranks fourth in the ACC and 16th nationally, just one year removed from finishing last in the ACC and 128th out of 130 NCAA Division I FBS teams.

• The Yellow Jackets have surrendered less than 100 yards on the ground in 6-of-10 games this season. The six games allowing less than 100 rushing yards are the most for Georgia Tech in any season since it held 6-of-14 opponents to less than 100 yards on the ground in 2013.

GAME-BY-GAME RUSHING DEFENSE - 2024

Date	Opponent	Rushing Yards Allowed
Aug. 24	vs. Florida State	98
Aug. 31	Georgia State	150
Sept. 7	at Syracuse	134
Sept. 14	VMI	12
Sept. 21	at Louisville	57
Oct. 5	Duke	74
Oct. 12	at North Carolina	201
Oct. 19	Notre Dame	168
Oct. 26	at Virginia Tech	99
Nov. 9	Miami (Fla.)	88



DEFENSE

• When Georgia Tech held three-straight opponents to less than 100 rushing yards — Sept. 14 vs. VMI (12), Sept. 21 at Louisville (57) and Oct. 5 vs. Duke (74) — it marked the first time that Tech allowed less than 100 rushing yards in three-straight games since Oct. 19-Nov. 2, 2013 (Syracuse – 75 yds., at Virginia – 68, Pitt – minus-5).

• Prior to this season, Tech had surrendered at least 100 rushing yards in 33-consecutive games, dating back to allowing 68 yards on the ground in a 45-22 win over North Carolina on Sept. 25, 2021.

• In its last game on Nov. 9 vs. No. 4 Miami (Fla.), Georgia Tech held the Hurricanes' top-ranked offense to season lows for points (23), yards (436), rushing yards (88), third-down conversion percentage (.300) and time of possession (25:11).

GEORGIA TECH DEFENSE vs. MIAMI — Nov. 9

Category	Nov. 9*	Miami Avg. Going in
Points Allowed	23	47.4 ppg
Yards Allowed	436	556.9 ypg
Rushing Yards Allowed	88	186.4 ypg
3rd-Down Conversion Pct.	.300	.588
Time of Possession	25:11	34:02

* all season lows for Miami

• In the Jackets' previous game at Virginia Tech (Oct. 26), Georgia Tech limited the Hokies to just 233 yards of offense, which was:

- 124 yards below VT's season average going into the game;
- the fewest that Georgia Tech has allowed to an NCAA Division I FBS opponent in a decade, dating back to holding Clemson to 190 yards in a 28-6 win on Nov. 15, 2014;
- the fewest that Georgia Tech has allowed away from home since it held USC to 205 in the 2012 Sun Bowl (a 21-7 GT win);
- the fewest that Georgia Tech has allowed in a true road game since they surrendered just 198 yards in a 34-9 win at Virginia on Oct. 24, 2009.

• The Yellow Jackets also held Virginia Tech – the ACC's top rushing team going in to the game at 209.3 yards per contest – to just 99 yards on the ground.

• Virginia Tech RB Bhayshul Tuten, who was the nation's leading rusher with 871 yards going into the game, managed just 79 yards against Georgia Tech.

• Georgia Tech not only limited Duke (Oct. 5) to just 74 yards on the ground (46.6 yards less than it was averaging coming in), but also held the Blue Devils to 279 total yards (88.2 yards less than their 367.2-yard average) and 14 points (14.8 points less than their 28.8-point average).

• Georgia Tech's defense was dominant across the board in the Yellow Jackets 59-7 win over VMI (Sept. 14), limiting the Keydets to 104 total yards (2.2 yards per play), including just 28 rushing yards (0.4 avg.) and five total first downs.

• VMI's five first downs were tied for the second-fewest that Georgia Tech has ever surrendered in a game and the fewest since Miami (Fla.) had five first downs against the Yellow Jackets on Sept. 26, 1964.

• Four of VMI's five first downs came on their lone scoring drive of the game in the fourth quarter. The Keydets combined for just one first down on their other 12 possessions.

• VMI's seven points were the fewest allowed by Georgia Tech since a 41-0 win over Alcorn State in the 2018 season opener (Sept. 1, 2018).

• Georgia Tech's 12 tackles for loss against VMI were the most in a game for the Yellow Jackets since they had 12 in a 21-17 win over No. 13 North Carolina on Nov. 19, 2022.

• Tech has had six or more TFL in 5-of-10 games this season - 7 vs. Florida State (Aug. 24), 8 vs. Georgia State (Aug. 31), 12 vs. VMI (Sept 14), 6 vs. Notre Dame (Oct. 19) and 11 at Virginia Tech (Oct. 26).

• In his first game as Tech's defensive coordinator, Santucci's defense limited No. 10 Florida State, which averaged 401.6 yards of total offense per game in 2023, to just 291 yards in the Yellow Jackets' 24-21 win over the Seminoles (Aug. 24).

Georgia Tech's rushing defense limited Florida State to just
98 rushing yards on 31 carries (3.2 avg.).

• Even more impressively, after FSU ran for 58 yards on five carries on its first possession of the game (11.6 avg.), Tech surrendered just 40 yards on 26 carries over the rest of the game (1.5 avg.).

• Perhaps the lone defensive area where Georgia Tech strives to return to its form from recent seasons is in turnover creation.

• The Yellow Jackets uncharacteristically rank 128th out of 133 NCAA Division I FBS teams this season with just seven takeaways through 10 games (five fumble recoveries and two interceptions).

• Georgia Tech has only forced multiple turnovers once this season, when it recovered a pair of fumbles in a 41-34 win at North Carolina (Oct. 12).

• Tech has been one of the nation's leaders in takeaways for each of the last two seasons — tied for ninth nationally with 25 takeaways in 2023 and tied for seventh with 24 forced turnovers in 2022.

• Georgia Tech's 60 fumble recoveries since the beginning of the 2019 season are the second-most in the nation during that span.

MOST FUMBLE RECOVERIES SINCE 2019 (FBS)

Notre Dame	61
Georgia Tech	60
Tulsa	55
Penn State	53
Illinois	52
	Georgia Tech Tulsa Penn State

• Since the beginning of the 2020 season, Georgia Tech has forced an average of 2.5 turnovers per game in wins but has averaged just 0.9 takeaways per game in losses.

INDIVIDUAL

• Despite missing two games due to injury (Oct. 19 vs. No. 12/11 Notre Dame and Oct. 26 at Virginia Tech), r-So. LB **Kyle Efford** remains the Yellow Jackets' leading tackler with 58 total tackles this season, seven more than anyone else on the squad.

• Efford is ranked 14th in the ACC with 7.3 tackles per game.

• Efford was named ACC Linebacker of the Week for the second time in his career after tallying 10 tackles in this season's opener vs. Florida State (Aug. 24).

• Efford's 13 tackles against Georgia State (Aug. 31) surpassed his previous career high of 11, set in last season's win over Syracuse (Nov. 18), when Efford was named the ACC Linebacker of the Week for the first time in his career.

• In all, Efford has recorded double-digit tackles five times in 15 games he's played since moving into the starting lineup midway through last season.

KYLE FEFORD - GAME-RY-GAME

2022 Ole Miss UCF	TT-S-A 0-0-0	TFL	Sacks	FF	FR	INT
	0-0-0					
UCF		0	0	0	0	0
	0-0-0	0	0	0	0	0
Duke	0-0-0	0	0	0	0	0
Georgia	1-0-1	0	0	0	0	0
2022 Total	1-0-1	0	0	0	0	0
2023	TT-S-A	TFL	Sacks	FF	FR	INT
Louisville	1-1-0	0	0	0	0	0
S.C. State	7-3-4	0	0	0	0	0
Ole Miss	5-2-3	0	0	0	0	0
Wake Forest	1-0-1	0	0	0	0	0
Bowling Green	5-1-4	0	0	0	0	0
Miami (Fla.)	5-3-2	0	0	0	0	0
Boston College		0	0	0	0	0
North Carolina		0	0	0	0	0
Virginia	10-3-7	0	0	0	0	0
Clemson	7-3-4	1.0	1.0	0	0	0
Syracuse	11-5-6	0	0	0	0	1
Georgia	8-5-3	0	0	0	0	0
UCF	9-6-3	0	0	0	0	0
2023 Total	81-37-44	1.0	1.0	0	0	1
2024	TT-S-A	TFL	Sacks	FF	FR	INT
Florida State	10-1-9	0.5	0	0	0	0
Georgia State	13-5-8	1.0	0	0	0	0
Syracuse	6-5-1	1.0	1.0	0	0	0
VMI	3-1-2	1.0	0	0	0	0
Louisville	7-6-1	0	0	0	0	0
Duke	3-1-2	0	0	0	0	0
North Carolina	10-6-4	0	0	0	0	0
Notre Dame			DID NOT P			
Virginia Tech		_	DID NOT P	lay —		
Miami (Fla.)	6-2-4	1.0	1.0	0	0	0
2024 Total	58-27-31	4.5	2.0	0	0	0
	140-64-76	5.5	3.0	0	0	1

• Despite not moving into the starting lineup until midway through last season, Efford led Georgia Tech with 81 tackles in 2023, 12 more than any other player on the squad.

• Efford became the first freshman to lead Georgia Tech in tackles since Darryl Smith tied for the team lead as a freshman in 1999 before going on to a 12-year NFL career with the Jacksonville Jaguars and Baltimore Ravens.

• Efford was the first Tech freshman to lead the team in tackles outright since Richardo Wimbush (91) in 1999.

• Leading the way for Georgia Tech's much improved defensive front, which is averaging 1.4 tackles per loss more in 2024 (6.0) than it did in 2023 (4.6), is a corps of defensive linemen that have combined for 24 TFL. DEFENSE

DEFENSIVE LINEMEN TACKLES FOR LOSS — GT (2024) Pos. TFL Player Yr. Romello Height r-Jr DE 6.5 Sylvain Yondjouen r-Sr. DE 6.0 Jordan van den Berg DT r-Jr. 4.0 25 Sr Zeek Biggers Thomas Gore r-Sr. DT 2.0 Joshua Robinson Sr DE 2.0 DE Kevin Harris Sr. 1.5 Jason Moore DT r-Sr 1.0 DT 0.5 Makius Scott Sr Total 26.0

 In his first season with the Yellow Jackets after transferring to Tech from USC, DE Romello Height leads the team with 6.5 tackles for loss and is tied for the team lead with 2.5 sacks.

• Height made perhaps the biggest defensive play of the season for the Yellow Jackets against No. 4 Miami (Nov. 9), when he forced a fumble on his sack of QB Cam Ward with less than two minutes to go. The loose ball was recovered by DT **Jordan van den Berg** to all but seal the Jackets' 28-23 victory over the previously unbeaten Hurricanes.

• van den Berg has perhaps flown under the radar this season in terms of stats (14 tackles, 4.0 TFL in 10 games) but he caught the attention *Pro Football Focus*.

• PFF ranks van den Berg as the No. 1 interior defensive lineman in the ACC and No. 6 overall interior DL in the nation against the run (89.6 grade).

• PFF also tabs van den Berg as the No. 7 interior DL in the ACC and No. 33 at the position nationally in overall defensive grading (79.2).

• Perhaps another Tech DT who has flown under the radar stats-wise but rates with with PFF is Sr. **Thomas Gore**. In his first season with the Yellow Jackets after transferring to Tech from Miami (Fla.), Gore is rated as the No. 10 interior DL in overall defensive grade (77.0) by PFF.

• A fifth-year senior from Ruisbroek, Belgium, **Sylvain Yondjoeun** entered this season as one of the oldest players in college football at 26 years of age.

• Born on June 21, 1998, Yondjouen is the second-oldest player in the ACC, the fourth-oldest defensive lineman in the nation and the 17th-oldest player in NCAA Division I FBS.

OLDEST STUDENT-ATHLETES, FBS (2024)

	Player (Pos.), School	Birthday	Age
1.	Luke Larsen (P), East Carolina	7/18/1992	32
2.	Jordan Noyes (K), Colorado State	8/3/1992	32
3.	Hugh Robertson (P), Illinois	1/16/1993	31
4.	Eric Goins (K), Notre Dame	12/25/1993	30
5.	Mark Crawford (P), Minnesota	12/28/1993	30
6.	Colby Brewer (EDGE), New Mexico	5/30/1995	29
7.	Monte Harrison (WR), Arkansas	8/10/1995	29
8.	Alex Raich (LB), Kansas	11/17/1996	27
9.	Mark Vassett (P), Colorado	12/4/1996	27
10.	Adam Jacklin (P), UTEP	8/2/1997	27
11.	David Marshall (DL), Baylor	11/11/1997	27
12.	Cam McCormack (TE), Miami (Fla.)	4/2/1998	26
13.	Johnny Mawa (OL), Utah	4/27/1998	26
14.	Keenan Pili (LB), Tennessee	5/29/1998	26
15.	Wilson Berry (P), Kentucky	6/18/1998	26
16.	James Hansen (DL), Texas Tech	6/16/1998	26
17.	Sylvain Yondjouen (DL), Georgia Tech	6/21/1998	26
18.	Aliki Vimahi (DT), Utah	8/3/1998	26

Research courtesy of the University New Mexico

• Yondjouen sustained a season-ending knee injury in last season's opener against Louisville (Sept. 1). He medically redshirted to return to Georgia Tech for a sixth season in 2024.

• Now over a year removed from the knee injury, Yondjouen is beginning to return to form with 2.5 sacks and 6.0 tackles for loss on the season, which includes 2.5 sacks and 5.5 TFL over the past seven games.

• Yondjouen is tied with Height for the team lead with 2.5 sacks, while his six TFL are good for second on the squad, 0.5 behind Height.

• Sr. DT **Zeek Biggers** has acceped an invitation to play in the 2025 East-West Shrine Bowl.

• Sr. LB **Trenilyas Tatum** has already set a career high for tackles for loss in a single season with 5.5 through 10 games this season (prev.: 4.0 in 2023).

• Jr. DB **Rodney Shelley** ranks fourth on the team with 5.0 tackles for loss this season after not recording a TFL in his first two collegiate campaigns.

• Shelley's career-high 3.0 TFL at Virginia Tech (Oct. 26) are the most by Yellow Jacket in a game this season (prev.: 2.5 by Tatum vs. Georgia State - Aug. 31).

• Shelley is also tied for the team lead with four pass breakups.

• Shelley is rated as the No. 2 cornerback in the ACC and No. 12 nationally in slot pass coverage, allowing just one reception per 14.0 coverage snaps in the slot.

• Another DB, r-So. **Syeed Gibbs**, is tied for fifth on the team with 4.0 TFL.

• r-Jr. DB **Omar Daniels** had perhaps the finest performance of his collegiate career against No. 4 Miami (Nov. 9), recording a career-high eight tackles (prev.: 5 at Syracuse – Sept. 7), including a tackle for loss. He also had a pass break-up in the Yellow Jackets' win over the previously unbeaten Hurricanes.

• r-Jr. DB **Ahmari Harvey** ranks second on the team with 51 tackles from his cornerback position.

• Harvey is the only Yellow Jacket with an interception, a fumble recovery and a forced fumble this season.

• Harvey recorded his first fumble recovery of the season and second of his career at North Carolina (Oct. 12).

• Harvey's interception vs. Duke (Oct. 5) not only sealed the Yellow Jackets' 24-14 win over the Blue Devils, but was also the Jackets' first INT of the season.

 Harvey's forced fumble vs. VMI was his first of the season and second of his career (his previous FF sealed Tech's 46-42 win over No. 17 North Carolina on Oct. 28 of last season).

• Harvey had a big day in Georgia Tech's season-opening win over Florida State (Aug. 24), finishing with a career-high eight tackles from his cornerback position.

• Two of Harvey's eight stops were among the most critical plays of the game. In the first quarter, his open-field tackle on fourth-and-4 forced a turnover on downs and squelched an FSU scoring threat with the Seminoles deep in GT territory. In the second quarter, he took down FSU QB D.J. Uiagalelei in the backfield on third-and-3 for his first-career tackle for loss, forcing the Seminoles to settle for a field goal.

• r-Sr. DB **Warren Burrell**, has relatively quiet numbers in nine games (24 tackles, one interception and a teamhigh-tying four pass breakups), but that is likely a result of opposing teams not challenging him.

• *Pro Football Focus* ranks Burrell as the No. 3 cornerback in the ACC and tied for the 21st-best CB in the nation this season with a 82.6 pass coverage grade.

• Burrell notched his first interception as a Yellow Jacket against No. 12/11 Notre Dame (Oct. 19), when he picked off a pass in the end zone and returned it 27 yards.

• Jr. DB **Clayton Powell-Lee** and Sr. DB **LaMiles Brooks** have combined for 65 tackles (35 for Powell-Lee, 30 for Brooks), 2.5 tackles for loss (2.0 for Brooks, 0.5 for Powell-Lee) and five pass breakups (three for Powell-Lee, two for Brooks), despite Brooks seeing limited playing time for much of the season due to an injury that forced him out of action altogether against VMI (Sept. 14).

• Brooks and Powell-Lee are among five Yellow Jackets in the last 31 games with an interception and a fumble recovery in the same game (Charlie Thomas – Oct. 1, 2022 vs. Pitt, Brooks – Oct. 20, 2022 vs. Virginia, Powell-Lee vs. Virginia Tech – Nov. 5, 2022, Kyle Kennard vs. South Carolina State - Sept. 9, 2023 and Jaylon King vs. Wake Forest - Sept. 23, 2023 and Virginia - Nov. 4, 2023).

 Prior to five Tech players recording an interception and a fumble recovery in the last 31 games, only two other Yellow Jackets had accomplished the feat since 2000 (Quayshawn Nealy – Oct. 19, 2013 vs. Syracuse and Nov. 8, 2014 vs. NC State and Jordan-Swilling – Nov. 4, 2017 vs. Virginia).

• Getting the majority of the snaps with Brooks limited for much of this season, So. DB **Taye Seymore** has totaled 36 tackles against Syracuse (10), VMI (4), Louisville (4), Duke (5), North Carolina (3), Notre Dame (7), Virginia Tech (6) and Miami (4) and ranks fourth on the team with 46 total stops.

• Seymore led Georgia Tech with a career-high 10 tackles at Syracuse (Sept. 7), shattering his previous career high of two (vs. Georgia – Nov. 25, 2023).

	A	CC	Ov	erall
SMU	6-0	1.000	9-1	.900
Clemson	7-1	.875	8-2	.800
Miami (Fla.)	5-1	.833	9-1	.900
Syracuse	4-3	.571	7-3	.700
Georgia Tech	4-3	.571	6-4	.600
Louisville	4-3	.571	6-4	.600
Pitt	3-3	.500	7-3	.700
Duke	3-3	.500	7-3	.700
North Carolina	3-3	.500	6-4	.600
Virginia	3-3	.500	5-5	.500
Virginia Tech	3-3	.500	5-5	.500
Boston College	2-4	.333	5-5	.500
NC State	2-4	.333	5-5	.500
Wake Forest	2-4	.333	4-6	.400
Stanford	2-5	.286	3-7	.300
California	1-5	.167	5-5	.500
Florida State	1-7	.125	1-9	.100



SPECIAL TEAMS

• As it has been since **Brent Key** took over as head coach in 2022, Georgia Tech is one of the nation's most prolific kick-blocking teams once again in 2024.

• Tech has blocked five kicks (four field goals and a punt) in 10 games this season, which is tied for second-most in the nation.

MOST BLOCKED KICKS - FBS, 2024

Team	Blocked Kicks
Louisville	6
Georgia Tech	5
Florida State	5
Notre Dame	5
UNLV	5
Eastern Michigan	4
TCU	4
	Louisville Georgia Tech Florida State Notre Dame UNLV Eastern Michigan

• 6-foot-6, 320-pound Sr. DL **Zeek Biggers** has recorded two of Georgia Tech's five blocked kicks this season, with blocked field gials at Syracuse (Sept. 7) and Virginia Tech (Oct. 26).

• Biggers two blocked kicks this season give him four for his career. He previously blocked field goals vs. Virginia (Oct. 20, 2022) and at Ole Miss (Sept. 16, 2023).

• Biggers field-goal block at VT was Georgia Tech's 12th blocked kick in 30 games since Oct. 1, 2022 (Key's first game as the Yellow Jackets' interim head coach). The Yellow Jackets' 12 blocks are the most in the nation during that span.

MOST BLOCKED KICKS SINCE OCT. 1, 2022 (Brent Key's First game as gt's head coach) — FBS

Notre Dame	13
Georgia Tech	12
Miami (Ohio)	9
Florida State	9
Indiana	8
Army West Point	8
Illinois	8
Nebraska	8
South Carolina	8
Eastern Michigan	7
Louisville	7
Tennessee	7

 On Sept. 7 at Syracuse, Georgia Tech matched a school record with two blocked kicks (a blocked field goal by Biggers in the first quarter and a blocked punt by Fr. DL Amontrae Bradford in the second quarter).

 It was the 11th time in program history that Georgia Tech blocked two kicks in a game and the second time in Key's first 24 games as the Yellow Jackets' head coach. The Jackets also blocked two kicks versus Virginia on Oct. 20, 2022. In that game, Tech also blocked a field goal and a punt, and the blocked field goal was by Biggers.

 In addition to Biggers' FG blocks vs. Syracuse and VT and Bradford's blocked punt at Syracuse, r-So. DB Syeed Glbbs (Sept. 21 at Louisville) and Jr. DB Rodney Shelley (Oct. 12 at North Carolina) have also blocked field goals for the Yellow Jackets this season.

• Tech has finished among the top 10 nationally in blocked kicks each of the last two seasons (t-10th in 2022 - four; t-third in 2023 - four).

• Since the beginning of the 2013 season, Georgia Tech has blocked 36 kicks, which are tied for the most by an NCAA Division I FBS team during that span.

MOST BLOCKED KICKS SINCE 2013 (FBS)

Georgia Tech	36
Army West Point	36
Oklahoma State	35
Temple	34
Notre Dame	33
Rutgers	33
Indiana	32
SMU	32
Texas A&M	32
Utah State	30
BYU	29
Middle Tennessee	29

• Despite having played in just 22 games as a Yellow Jacket, r-So. PK **Aidan Birr** already ranks 10th in Georgia Tech history with 147 career points by kicking.

CAREER POINTS BY KICKING — GT HISTORY

	Pts.	Player	Years
1.	337	Harrison Butker	2013-16
2.	322	Luke Manget	1999-2002
3.	321	Travis Bell	2004-07
4.	299	Scott Sisson	1989-92
5.	239	Scott Blair	2007-10
6.	172	David Bell	1983-86
7.	159	Johnny Smith	1977-80
8.	158	Brad Chambers	1995-98
9.	150	Ron Rice	1980-83
10.	147	Aidan Birr	2023-pres.

• With 25 career field goals, Birr is just two shy of moving into Georgia Tech all-time top 10.

• Birr's .758 career field goal percentage (25-of-33) is tops in Georgia Tech history among kickers with at least 20 attempts.

CAREER FIELD GOAL PERCENTAGE — GT HISTORY

	Pct. (FG-A)	Player	Years
1.	.758 (25-33)	Aidan Birr	2023-pres.
2.	.732 (41-56)	Travis Bell	2004-07
3.	.717 (43-60)	Harrison Butker	2013-16
4.	.701 (54-77)	Luke Manget	1999-2002
5.	.700 (14-20)	Gavin Stewart	2020-23

 In this year's season opener against Florida State (Aug. 24), Birr made a 44-yard field goal as time expired to lift Georgia Tech to a 24-21 win over the 10th-ranked Seminoles.

• Birr's game-winning field goal was the first "walk-off" field goal by a Yellow Jacket since current Kansas City Chief and three-time Super Bowl champion Harrison Butker made a 24-yarder as time expired in the Yellow Jackets' 27-24 victory at Virginia Tech on Sept. 20, 2014.

• Birr's game winning field goal was only the fifth "walk-off" field goal in Georgia Tech history, and the longest.

"WALK-OFF" FIELD GOALS (SCORED WINNING POINTS ON FINAL PLAY OF GAME) — GT HISTORY

Player	Opponent	Dist.	Score	Date
Scott Sisson	Virginia	33	24-21	9/19/91
Scott Sisson	No. 21 NC State	29	16-13	10/3/92
Luke Manget	No. 16 Georgia	38	51-48	11/27/99
Harrison Butker	Virginia Tech	24	27-24	9/20/14
Aidan Birr	No. 10 Florida St.	44	24-21	8/24/24

• Birr — an honorable mention freshman all-America selection by *College Football News* — established himself as one of the nation's top place kickers as a redshirt freshman in 2023.

• After missing the entire 2022 campaign due to a knee injury sustained while still in high school in Kennedale, Texas (Kennedale H.S.), Birr made 17-of-19 field goals as a redshirt freshman in 2023, good for a .895 percentage

• Birr's .895 field-goal percentage last season was the second-highest in Georgia Tech single-season history (behind only former teammate Gavin Stewart's .923 in 2022), the highest by a freshman in Tech history, the ninth-best in the nation in 2023 and the third-best among freshmen nationally.

• Birr's 17 field goals made 88 total points last season were also the most ever by a Tech freshman.

 Seven of Birr's 17 field goals last season came from 40 yards or more, which were the most field goals of 40-plus yards by a Yellow Jacket since three-time Super Bowl champion Harrison Butker (Kansas City Chiefs) made eight field goals from 40 yards or more as a senior at Tech in 2016

• Sr. P **David Shanahan** is averaging 44.2 yards per punt this season, which ranks 26th nationally.

• Eleven of Shanahan's 40 punts (27.5%) this season have been downed inside the 20 and 8-of-40 (20%) have traveled 50 yards or more.

 Shanahan, who has been Georgia Tech's starting punter since his first game with the program in 2021, ranks second in Tech history in punts (207) and third in punting yards (9,179) and punting average (42.89).

CAREER PUNTS — GT HISTORY

	Punts	Player	Years
1.	252	Jeff Pierce	1978-81
2.	219	David Shanahan	2021-pres.
3.	210	Pressley Harvin III	2017-20
4.	204	Jason Bender	1991-94
5.	195	Tommy Chapman	1967-69

CAREER PUNTING YARDS — GT HISTORY

	Yards	Player	Years
1.	10,271	Jeff Pierce	1978-81
2.	9,399	David Shanahan	2021-pres.
3.	9,396	Pressley Harvin III	2017-20
4.	8,348	Jason Bender	1991-94
5.	7.516	Tommy Chapman	1967-69

CAREER PUNTING AVERAGE (MIN. 75 PUNTS) — GT HISTORY

	Yards	Player	Years
1.	45.31	Durant Brooks	2006-07
2.	44.74	Pressley Harvin III	2017-20
3.	42.92	David Shanahan	2021-pres.
4.	41.42	Rodney Williams	1995-98
5.	41.37	Dan Dyke	1999-2000

 Shanahan, who hails from Castleisland in County Kerry, about three hours southwest of Dublin, is believed to be the first Ireland native ever awarded a full scholarship to play American college football.

• Playing in front of more than 100 family and friends in Tech's season opener versus No. 10 Florida State in Dublin, Ireland (Aug. 24), Shanahan averaged 46.5 yards over two punts and, perhaps more notably, was on the field for the game-winning field goal as Birr's holder.

• In addition to blocking a field goal, Shelley also contributes on special teams as the Yellow Jackets' primary punt returner. He ranks 38th nationally with a 6.7-yard punt return average.



 Georgia Tech is one of only two ACC teams that rank in the top 35 nationally in both rushing defense (16th - 108.1 ypg) and rushing offense (35th - 186.2 ypg), joining leagueleading SMU.

• The Yellow Jackets are one of only four ACC teams that rank in the top 50 nationally in both total defense (27th -323.3 ypg) and total offense (44th - 422.3 ypg), joining the the top three teams in the conference standings --- No. 11/10 Miami and No. 13/12 SMU and No. 17/16 Clemson.

• As is often the case, turnover margin has been a strong indicator of whether Georgia Tech wins or loses over the last four-plus seasons. In their 24 wins since the beginning of the 2020 campaign, the Yellow Jackets have won the turnover battle in 17-of-24 games and are plus-36 overall in turnover margin. On the flip side, Tech has lost the turnover battle in 21 of its 33 defeats since the beginning of 2020 and is minus-31 overall in turnover margin in those 33 losses.

• This season, Georgia Tech is plus-5 in turnover margin in its six wins and minus-4 in its four defeats.

• Last season, the Yellow Jackets were plus-11 in turnover margin in their seven wins and minus-seven in their six defeats.

• While Georgia Tech has only forced six turnovers this season, it has made the most of those takeaways. The Yellow Jackets have scored following four of their seven takeaways this season, good for a total of 24 points off turnovers (three touchdowns and one field goal).

• One of the times that the Yellow Jackets haven't scored following a takeaway was after DL Romello Height's stripsack of Miami QB Cam Ward that was recovered by DL Jordan van den Berg with 1:36 remaining in Tech's 28-23 win over No. 4 Miami (Fla.) on Nov. 9. The Jackets passed up an opportunity to score following the biggest takeaway of the season in lieu of kneeling out the clock inside the Miami 10 to seal the victory.

• As has become commonplace at Georgia Tech, the Yellow Jackets are once again navigating one of the nation's toughest schedules in 2024.

• In particular, the Yellow Jackets' remaining schedule, which includes Tech's third and fourth top-15 opponents of the season - No. 4 Miami (Nov. 9) and No. 2 Georgia (Nov. 29) - is the nation's hardest slate in the month of November.

NOVEMBER'S TOUGHES	T SCHEDULES — 2024 (FBS)
Team	Opp. Win% Heading Into Nov.
1. Georgia Tech	.808

2. Mississippi State	.800
Wyoming	.800
4. Virginia	.794
Purdue	.794

 All 11 of Georgia Tech's 2024 NCAA Division I opponents appeared in bowl games in 2023. The Yellow Jackets are the only team in the nation with that distinction.

• Tech's 2024 opponents had a combined record of 103-54 in 2023, which gave the Jackets the nation's fourthtoughest schedule in terms of opponents' 2023 winning percentage.

TOUGHEST SCHEDUI ES - 2024 (EBS)

	100011L31 3011LD0LL3 — 2024 (FB3)					
	Team	2024 Opponents' 2023 Record (Pct.)				
1.	Florida	106-50 (.679)				
2.	USC	106-53 (.667)				
3.	Northwestern	104-53 (.662)				
4.	Georgia Tech	103-54 (.656)				
5.	Oregon	101-57 (.639)				

• Facing a daunting schedule is nothing new for Georgia Tech, as its 2021 schedule was the nation's toughest and its 2022 slate ranked sixth, based on opponents' final winning percentage.

 Georgia Tech ranks 21st in NCAA Division I FBS history with 761 all-time victories.

ALL-TIME WINS - NCAA DIVISION I FBS

ALL		
	Wins	Team
1.	1009	Michigan
2.	972	Alabama
	972	Ohio State
4.	956	Notre Dame
	956	Texas
6.	949	Oklahoma
7.	938	Penn State
8.	922	Nebraska
9.	888	Georgia
10.	879	USC
11.	873	Tennessee
12.	812	LSU
13.	805	Clemson
14.	802	Auburn
15.	786	West Virginia
16.	785	Texas A&M
17.	780	Washington
18.	777	Virginia Tech
19.	768	Pittsburgh
20.	762	Georgia Tech
	762	Florida
22.	749	Syracuse
23.	747	Wisconsin
24.	745	Arkansas
	745	Navy
		,

· Georgia Tech has won 13 games since Brent Key was named the Yellow Jackets' permanent head coach prior to the 2023 season. Key's 13 wins in his first two full seasons as head coach are tied for the fifth-most by any Georgia Tech head coach in his first two full seasons at the helm of the Jackets. Of the four that had more than 13 wins in their first two full seasons as Georgia Tech's head coach, three are in the College Football Hall of Fame.

MOST WINS IN FIRST TWO FULL SEASONS AS HEAD COACH - GT (ALL-TIME)

Wins	Coach	Years
19	Paul Johnson*	2008-09
16 14	William Alexander*	1920-21
14	John Heisman*	1904-05
14	Chan Gailey	2002-03
13	Brent Key	2023-24
13	Bobby Dodd*	1945-46
13	Pepper Rodgers	1974-75
* College	Football Hall of Fame inductee	

. Key is the fifth Georgia Tech alumnus to ever serve as the Yellow Jackets' football head coach, joining William Alexander (1920-44), Bill Fulcher (1972-73), Pepper Rodgers (1974-79) and Bill Curry (1980-86).

· Georgia Tech's 10 full-time coaches have combined to win 74 championships at high school (state), college (division/ conference/national) and NFL (division/conference/Super Bowl) levels as players and coaches.

CHAMPIONSHIPS WON BY GEORGIA TECH STAFF

HC Brent Key17
(9 division, 7 conference, 1 national)
OC/TE Buster Faulkner14
(1 HS state, 4 division, 6 conference, 3 national)
Asst. HC/Co-OC/QB Chris Weinke9
(1 division, 4 conference, 2 national, 1 NFL division, 1 NFL conf.)
RB/Run-Game Coord. Norv McKenzie4
(2 division, 2 conference)
OL Geep Wade2
(1 division, 1 conference)
WR Trent McKnight2
(1 division, 1 conference)
DC/LB Tyler Santucci4
(4 conference)
DL Jess Simpson
(1 division, 1 conference, 10 HS state)
DB Cory Peoples4
(1 conference, 1 national, 1 CFL division, 1 NFL division)
OLB/DE Kyle Pope6
(2 division, 3 conference, 1 national)
TOTAL

• Since the beginning of the 2014 season, Georgia Tech has played games in eight different National Football League stadiums (Mercedes-Benz Stadium - Atlanta; Bank of America Stadium - Carolina; Ford Field - Detroit; TIAA Bank Field - Jacksonville; Hard Rock Stadium - Miami; Lincoln Financial Field - Philadelphia: Acrisure Stadium - Pittsburgh: Raymond James Stadium - Tampa Bay), which is tied for the fifth-most NFL stadiums that any college football team has played in during that span.

MOST NFL STADIUMS PLAYED IN

BY COLLEGE FOOTBALL TEAMS (SINCE 2014) 16 - Notre Dame - Arizona, Atlanta, Baltimore, Carolina, Chicago, Dallas, Indianapolis, Jacksonville, Las Vegas, Los Angeles (Coliseum), Miami, New York, Philadelphia, Pittsburgh, Tennessee, Washington

10 - Clemson - Arizona, Atlanta, Carolina, Dallas, Jacksonville, Miami, New Orleans, Pittsburgh, San Francisco, Tampa Bay

10 - Wisconsin - Carolina, Chicago, Dallas, Green Bay, Houston, Indianapolis, Las Vegas, Miami, San Diego, Tampa Bav

9 - BYU - Arizona, New England, Kansas City, Las Vegas, Los Angeles (Coliseum), New Orleans, San Diego, Tampa Bay, Washington

8 - GEORGIA TECH - Atlanta, Carolina, Detroit, Jacksonville, Miami, Philadelphia, Pittsburgh, Tampa Bay

8 - Alabama - Arizona, Atlanta, Dallas, Indianapolis, Miami, New Orleans, San Francisco, Tampa Bay

8 - LSU - Atlanta, Arizona, Green Bay, Houston, Las Vegas, New Orleans, Tampa Bay, Tennessee

8 - Maryland - Baltimore, Carolina, Detroit, Philadelphia,

San Francisco, Tampa Bay, Tennessee, Washington

8 - Navy - Baltimore, Jacksonville, New England, New York, Philadelphia, San Diego, Tampa, Washington

7 - Cincinnati - Atlanta, Cincinnati, Dallas, Miami, Philadelphia, Pittsburgh, Tampa Bay

7 - Florida State - Atlanta, Carolina, Dallas, Miami, New Orleans, Pittsburgh, Tampa Bay

7 - Georgia - Atlanta, Carolina, Indianapolis, Jacksonville, New Orleans, Miami, Los Angeles (SoFi)

7 - Ohio State - Atlanta, Baltimore, Dallas, Indianapolis, Miami, New Orleans, Phoenix

7 - Tennessee - Atlanta, Carolina, Jacksonville, Miami, Pittsburgh, Tampa Bay, Tennessee

7 - Texas A&M - Carolina, Dallas, Denver, Houston, Jacksonville, Miami, Tennessee

2024 GEORGIA TECH FOOTBALL GAME NOTES

GAME 11 vs. NC STATE • THURSDAY, NOV. 21

DEPTH CHART

OFFENSE

LEFT TACKLE 55 COREY ROBINSON II 6-5305 r-Jr.			
	7 8	Ethan Mackenny	
LEF	T GU		
	67 52	JOE FUSILE 6-6315 r-Jr. Harrison Moore	
CEN	ITER		
	72 50	WESTON FRANKLIN 6-4310 Sr. Tana Alo-Tupuola6-1310 Fr.	
RIG		UARD	
	77 58	KEYLAN RUTLEDGE 6-4310 Jr. Brandon Best	
<u>or</u>	70	Jameson Riggs6-6310 Fr.	
RIG		ACKLE	
	54 74	JORDAN WILLIAMS 6-6315 Sr. Benjamin Galloway6-4310 r-Fr.	
TIG	HT EI		
or	9 85	AVERY BOYD 6-3240 Sr. JACKSON HAWES 6-5260 r-Sr.	
	15	Luke Harpring6-3225 Fr.	
<u>or</u> or	17 86	Josh Beetham6-5250 r-Jr. Ryland Goede6-6255 r-Sr.	
WID)E RE	CEIVER	
	8 87	MALIK RUTHERFORD 5-9 170 r-Jr. Bailey Stockton 5-11 185 r-Fr.	
WID)E RE	CEIVER	
	7	CHASE LANE	
	·		
WIC	DE RE 2	CEIVER ERIC SINGLETON JR 5-11190 So.	
	4	Abdul Janneh, Jr	
RUN	ININ 11	G BACK JAMAL HAYNES	
	6	Anthony Carrie6-0195 Fr.	

	0	Anthony Ourno			
or	27	Chad Alexander	5-9	185 Sc).

21 Daylon Gordon......5-9.....185 r-Jr.

QUARTERBACK

	10	HAYNES KING	6-3	215 r-Jr.
	5	Zach Pyron	6-3	220 r-So.
<u>or</u>	12	Aaron Philo	6-2	215 Fr.

DEFENSE

END

- 27 JOSHUA ROBINSON 6-6265.... Sr. or 32 SYLVAIN YONDJOUEN .. 6-4260.... r-Sr.
- 90 Jordan Boyd6-3......260 Fr.

NOSE

 88
 ZEEK BIGGERS
 6-6
 320...
 Sr.

 59
 Thomas Gore
 6-0
 290
 r-Sr.

 13
 Horace Lockett
 6-6
 315
 r-So.

TACKLE

- 95 Jason Moore6-2......65.....r-Jr.

RUSH

- 9 ROMELLO HEIGHT 6-3240.... r-Jr.
- or 98 Amontrae Bradford6-5.....250 Fr.

LINEBACKER

LINEBACKER

NICKEL/SAM

- 6 RODNEY SHELLEY 5-11 ... 180.... Jr.
- or 16 SYEED GIBBS...... 6-0190.... r-So.

STRONG SAFETY

- 5 CLAYTON POWELL-LEE... 6-2195.... Jr.
- 20 01113010111101160.....0-2.....130....11.

FREE SAFETY

- 7 TAYE SEYMORE...... 5-11 ... 205.... So.
- 1 LaMiles Brooks 6-2 200 Sr.

RIGHT CORNERBACK

- 3 AHMARI HARVEY 6-0 190.... r-Jr.

LEFT CORNERBACK

- 4 WARREN BURRELL...... 6-0 195.... r-Sr.

SPECIALISTS

PLACE KICKER				
33	AIDAN BIRR	6-1	200	. r-So .
39	James Whatley	6-2	195	. Fr.
PUNTER		6.0	105	6

43	DAVID SHANAHAN 6-2195	Sr.	
39	James Whatley6-2 195	. Fr.	

LONG SNAPPER

46	HENRY FREER	6-0	205	r-Sr.
48	Joseph Stoever	6-2	210	r-Fr.

GEORGIA TECH COACHES ON GAMEDAY ON THE FIELD

Head Coach

Brent Key — Second season (Georgia Tech, 2001)

Asst. Head Coach/Co-Offensive Coord./Quarterbacks: Chris Weinke — Third season (Florida State, 2000)

Running Backs/Run Game Coordinator: Norv McKenzie — Second season (Vanderbilt, 2005)

Offensive Line: Geep Wade — Second season (Chattanooga, 2002)

Wide Receivers: Trent McKnight — First season (Samford, 2010)

Tight Ends: Nathan Brock — Fourth season (Ohio State, 2020)

Defensive Line: Jess Simpson — First season (Auburn, 1993)

Defensive Backs: Cory Peoples — First season (South Carolina, 2005)

Defensive Line: Kyle Pope — First season (Jacksonville State, 2015)

IN THE BOOTH

Offensive Coordinator: Buster Faulkner — Second season (Valdosta State, 2005)

H-Backs: Dylan Dockery — Second season (East Tennessee State, 2019)

Defensive Coordinator/Linebackers: Tyler Santucci — First season (Stony Brook, 2010)

PRONUNCIATION GUIDE

Student-Athletes

0	TRENILYAS Tatum	trin-NIL-yus
3	AHMARI Harvey	ah-MAHR-ee
4	ABDUL JANNEH, Jr.	ab-DOOL juh-NUH
5	Zach PYRON	PYE-rin_
8	MALIK Rutherford	muh-LEEK
8	MAKIUS Scott	muh-KYE-yus
12	Aaron PHILO	FY-loh
15	TAH'J Butler	TAH-jay
16	SYEED Gibbs	sy-EED
17	Josh BEETHAM	BEE-thum
23	Zachary TOBE	TOH-bee
25	TAYE SEYMORE	TAY SEE-more

28	TRELAIN Maddox	TRAY-lin
32	Sylvain YONDJOUEN	yun-JEW-in
42	Luke LAUGHTER	LAW-ter
44	Kyle EFFORD	EE-ferd
49	CHUMA OKYOE	CHEW-muh oh-KOY-yay
50	TANA ALO-TUPUOLA	TAN-uh AH-loh too-poo-OHL-uh
54	Caleb DOZIER	DOH-sher
59	Will SCISSUM	SIZ-um
64	Ryan PURVES	purvs
67	Joe FUSILE	FEW-sill
80	Brett SEITHER	SY-ther
86	Ryland GOEDE	GOH-dee
93	JAAYMEN ROCHELL	JAY-min roh-SHELL

00-chay EE-loe
SHY-meek
uh-MAHN-tray
san-TOO-chee

2024 ROSTERS

	HABETICAL		NU	MERICAL					
NO.	NAME	POS.	NO.	NAME	POS.	HT.	WT.	CL.	HOMETOWN/HIGH SCHOOL (PREVIOUS COLL.)
57	Cade Adams	DL	0	Trenilyas Tatum	LB	6-2	225	Sr.	Riverdale, Ga./Mount Zion H.S.
36	Kace Adams	DB/LS	1	Leo Blackburn	WR	6-5	220	r-Jr.	Atlanta, Ga./Westlake H.S.
27	Chad Alexander	RB	1	LaMiles Brooks	DB	6-2	200	Sr.	Jacksonville, Fla./Trinity Christian Academy
50	Tana Alo-Tupuola	OL	2	Eric Singleton, Jr.	WR	5-11	190	So.	Douglasville, Ga./Alexander H.S.
17	Josh Beetham	TE	2	E.J. Lightsey	LB	6-2	230	r-So.	Fitzgerald, Ga./Fitzgerald H.S. (Georgia)
56	Jacob Benjamin	OL	3	Trey Cooley	RB	5-10	205	Sr.	Raleigh, N.C./Knightdale H.S. (Louisville)
58	Brandon Best	OL	3	Ahmari Harvey	DB	6-0	190	r-Jr.	Tallahassee, Fla./Florida State Univ. School (Auburn)
<u>88</u> 33	Zeek Biggers Aidan Birr	DL PK	4	Warren Burrell	DB	6-0	195	r-Sr.	Suwanee, Ga./North Gwinnett H.S. (Tennessee)
1	Leo Blackburn	WR	4	Abdul Janneh, Jr.	WR	6-3	195	r-Sr.	Hanover, Pa./New Oxford H.S. (Duquesne)
25	Nick Bliss	WR	5	Clayton Powell-Lee	DB	6-2	195	Jr.	Atlanta, Ga./Westlake H.S.
9	Avery Boyd	TE	5	Zach Pyron	QB	6-3	220	r-So.	Pinson, Ala./Pinson Valley H.S.
90	Jordan Boyd	DL	6	Anthony Carrie	RB	6-0	195	Fr.	Tampa, Fla./Carrollwood Day School
98	Amontrae Bradford	DL	6	Rodney Shelley	DB	5-11	180	Jr.	Fairburn, Ga./Langston Hughes H.S.
1	LaMiles Brooks	DB	7	Chase Lane	WR	6-0	195	r-Sr.	Houston, Texas/St. Pius X H.S. (Texas A&M)
71	Jordan Brown	OL	7	Taye Seymore	DB	5-11	205	So.	Atlanta, Ga./South Atlanta H.S.
4	Warren Burrell	DB	8	Malik Rutherford	WR	5-9	170	r-Jr.	Miami, Fla./Champagnat Catholic School
15	Tah'i Butler	LB	8	Makius Scott	DL	6-4	290	Sr.	Gainesville, Ga./Gainesville H.S. (South Carolina)
68	Bobby Campbell	OL	9	Avery Boyd	TE	6-3	240	Sr.	Tallahassee, Fla./Godby H.S.
13	Isiah Canion	WR	9	Romello Height	DL	6-3	240	r-Jr.	Dublin, Ga./Dublin H.S. (USC)
6	Anthony Carrie	RB	10	Haynes King	QB	6-3	204	r-Jr.	Longview, Texas/Longview H.S. (Texas A&M)
14	Nehemiah Chandler	 DB	11	Kevin Harris II	DL	6-4	250	Sr.	Loganville, Ga./Grayson H.S. (Alabama)
		LB	11	Jamal Haynes	RB	5-9	190	r-Jr.	Loganville, Ga./Grayson H.S.
<u>38</u>	A.J. Cheeks Drew Cohen	LB LB	12	Aaron Philo	QB	6-2	215	Fr.	Bogart, Ga./Prince Avenue Christian School
<u>93</u>			13	Isiah Canion	WR	6-4	210	Fr.	Warner Robins, Ga./Warner Robins H.S.
53	Jack Collins	<u>LB</u> RB	13	Horace Lockett	DL	6-6	315	r-So.	Atlanta, Ga./Westlake H.S.
3	Trey Cooley		14	Nehemiah Chandler	DB	6-1	170	Fr.	Jacksonville, Fla./Wakulla H.S.
35	Jacob Cruz	LB	14	Graham Knowles	QB	6-7	220	Fr.	Southlake, Texas/Carroll H.S.
21	Omar Daniels	DB	15	Tah'j Butler	LB	6-1	230	Fr.	New Orleans, La./Edna Karr H.S.
24	Jayden Davis Trent Davis	<u>DB</u> WR	15	Luke Harpring	TE	6-3	225	Fr.	Atlanta, Ga./Marist School
<u>24</u> 28	Austin Dean	LB	16	Syeed Gibbs	DB	6-0	190	r-So.	Everett, Mass./Everett H.S. (Rhode Island)
20	Nico Dowdell	DB	16	Brody Rhodes	QB	6-1	200	r-Jr.	Canton, Ga./Creekview H.S.
54	Caleb Dozier	LB	17	Josh Beetham	TE	6-5	250	r-Jr.	Yorkville, III./Yorkville H.S. (Michigan)
45	Bayler Duncan	LB	17	Jackson Hamilton	LB	6-0	230	r-Jr.	Woodstock, Ga./Blessed Trinity H.S. (Louisville)
43	Kyle Efford	LB	18	Troy Stevenson IV	DB	5-11	180	Fr.	Huger, S.C./Philip Simmons H.S.
89	Chris Elko	WR	18	Zion Taylor	WR	6-0	205	r-Fr.	Norcross, Ga./Norcross H.S.
79	Jordan Floyd	OL	20	Ben Guthrie	QB	5-10	185	r-Fr.	Alpharetta, Ga./Alpharetta H.S.
31	Jonorian Foots	LB	20	Christian Pritchett	DB	6-2	190	Fr.	Harvey, La./St. Augustine H.S.
34	Myles Forristall	LB	21	Omar Daniels	DB	6-0	190	r-Jr.	Moultrie, Ga./Colquitt County H.S. (Kansas State)
25	Cedric Franklin II	DB	21	Daylon Gordon	RB	5-9	185	r-Jr.	Eastman, Ga./Dodge County H.S.
72	Weston Franklin	OL	22	D.J. Moore	DB	6-1	195	r-So.	Loganville, Ga./Archer H.S.
46	Henry Freer	LS	23	Zachary Tobe	DB	6-2	195	So.	Ocoee, Fla./Ocoee H.S. (Illinois)
67	Joe Fusile	OL	24	Jayden Davis	DB	6-2	185	r-Fr.	Suwanee, Ga./Collins Hill H.S. (Cincinnati)
74	Benjamin Galloway	OL	24	Trent Davis	WR	5-11	175	r-Jr.	Douglas, Ga./Coffee H.S.
16	Syeed Gibbs	DB	25	Nick Bliss	WR	5-10	180	Fr.	Richmond Hill, Ga./Richmond Hill H.S.
86	Ryland Goede	TE	25	Cedric Franklin II	DB	6-0	185	Fr.	Mableton, Ga./Kell H.S.
21	Daylon Gordon	RB	26	Ben Hollerbach	DB	5-10	180	r-So.	Savannah, Ga./Benedictine Military Academy
59	Thomas Gore	DL	27	Chad Alexander	RB	5-9	185	So.	Lawrenceville, Ga./Archer H.S.
	Kai Greer	OL	27	Joshua Robinson	DL	6-6	265	Sr.	Douglasville, Ga./Douglas County H.S.
76	Ben Guthrie	QB	- 28	Austin Dean	LB	6-2	225	r-Jr.	Tampa, Fla./Berkeley Prep (Rutgers)
<u>20</u> 17	Jackson Hamilton	LB	28	Trelain Maddox	RB	6-1	210	Fr.	Stone Mountain, Ga./Parkview H.S.
<u>17</u> 15			29	Nico Dowdell	DB	6-0	200	r-Fr.	Loganville, Ga./Loganville H.S.
15	Luke Harpring	TE	30	Lawson Pritchett	DB	6-3	210	Fr.	Rabun Gap, Ga./Rabun Gap-Nacoochee School
<u>11</u>	Kevin Harris II	DL	31	Jonorian Foots	LB	5-10	225	r-Fr.	Swainsboro, Ga./Swainsboro H.S.
3	Ahmari Harvey	DB TE	32	Sylvain Yondjouen	DL	6-4	260	r-Sr.	Ruisbroek, Belgium/Don Bosco School
85	Jackson Hawes	TE	33	Aidan Birr	PK	6-1	200	r-So.	Kennedale, Texas/Kennedale H.S.
11	Jamal Haynes	WR	34	Myles Forristall	LB	6-0	230	r-Fr.	Cartersville, Ga./Cartersville H.S.
	Romello Height	DL	35	Jacob Cruz	LB	6-4	245	So.	Kennesaw, Ga./North Cobb Christian School
				UUUUU UIUL	LU	0 +	270	00.	

Gr

2024 ROSTERS

Gr -----

NO.	NAME	POS.	HT.	WT.	CL.	HOMETOWN/HIGH SCHOOL (PREVIOUS COLL.)	NO.	NAME	POS.
36	Kace Adams	DB/LS	5-11	190	r-Fr.	Cartersville, Ga./Cartersville H.S.	26	Ben Hollerbach	DB
37	Joseph Moseley	DB	6-0	185	Fr.	Marietta, Ga./Marietta H.S.	81	Trey Horne	WR
38	A.J. Cheeks	DB	5-10	180	r-Fr.	Lawrenceville, Ga./Mountain View H.S.	94	Uche Iloh	DL
39	Will Kiker	DB	6-1	190	r-Fr.	Ellijay, Ga./Gilmer County H.S.	4	Abdul Janneh, Jr.	WR
39	James Whatley	P/PK	6-2	195	Fr.	Birmingham, Ala./Oak Mountain H.S.	96	Shymeik Jones	DL
40	Joshua Taylor	Р	6-3	220	r-Fr.	Sharpsburg, Ga./Trinity Christian School	39	Will Kiker	DB
42	Luke Laughter	LB	6-0	220	Fr.	Atlanta, Ga./St. Pius X H.S.	10	Haynes King	QB
43	David Shanahan	Р	6-2	195	Sr.	Castleisland, Co. Kerry, Ireland/St. Patrick's Sec. School	14	Graham Knowles	QB
44	Kyle Efford	LB	6-2	230	r-So.	Dacula, Ga./Dacula H.S.	7	Chase Lane	WR
45	Bayler Duncan	LB	6-0	195	Fr.	Cumming, Ga./South Forsyth H.S.	42	Luke Laughter	LB
45	Andrew Nelms	PK/P	6-1	195	Fr.	Marietta, Ga./Pope H.S.	2	E.J. Lightsey	LB
46	Henry Freer	LS	6-0	205	r-Sr.	College Park, Ga./Woodward Academy	13	Horace Lockett	DL
47	Joshua Ruder	OL	6-5	270	r-Fr.	Loganville, Ga./Loganville H.S.	82	Jackson Long	TE
48	Joseph Stoever	LS	6-2	210	r-Fr.	Savannah, Ga./Benedictine Military Academy	78	Ethan Mackenny	OL
49	Chuma Okoye	DL	6-0	230	r-Fr.	Dacula, Ga./Dacula H.S.	28	Trelain Maddox	RB
49	Ronnie Thomas	LS	5-10	215	r-So.	Warner Robins, Ga./Houston County H.S. (Kennesaw St.)	97	Landen Marshall	DL
50	Tana Alo-Tupuola	OL	6-1	310	Fr.	Brownsburg, Ind./IMG (Fla.) Academy		D.J. Moore	DB
52	Harrison Moore	OL	6-5	290	Fr.	Southlake, Texas/Carroll H.S.	52	Harrison Moore	OL
53	Jack Collins	LB	6-1	225	r-Fr.	Weddington, N.C./Weddington H.S.	95	Jason Moore	DL
54	Caleb Dozier	LB	6-2	225	Fr.	Dothan, Ala./Headland H.S.		Joseph Moseley	DB
54	Jordan Williams	OL	6-6	315	Sr.	Gainesville, Ga./Gainesville H.S.	<u>37</u>		
55	Corey Robinson II	OL	6-5	305	r-Jr.	Roswell, Ga./Roswell H.S. (Kansas)	45	Andrew Nelms	PK/P
56	Jacob Benjamin	OL	6-4	295	r-Fr.	Flowery Branch, Ga./Cherokee Bluff H.S. (Army West Point)	49	Chuma Okoye	<u>LB</u> OL
57	Cade Adams	DL	6-0	285	r-Fr.	Dawsonville, Ga./Dawson County H.S.	60	Nick Pearson	
58	Brandon Best	OL	6-4	305	r-So.	Tucker, Ga./Milton H.S.		Aaron Philo	QB
59	Thomas Gore	DL	6-0	290	r-Sr.	Nashville, Ga./Brentwood Academy (Miami (Fla.))		Clayton Powell-Lee	DB
59	Will Scissum	LS	6-2	260	r-Sr.	Marietta, Ga./The Walker School	84	David Prince	TE
60	Nick Pearson	OL	6-3	305	r-Fr.	Milton, Ga./Blessed Trinity H.S. (Kentucky)	20	Christian Pritchett	DB
64	Ryan Purves	OL	6-3	300	r-S0.	Marietta, Ga./Walton H.S.	<u>30</u>	Lawson Pritchett	LB
67	Joe Fusile	OL	6-6	315	r-Jr.	Richmond Hill, Ga./Richmond Hill H.S.		Ryan Purves	OL
68	Bobby Campbell	OL	6-3	285	Fr.	Adairsville, Ga./Adairsville H.S.		Zach Pyron	QB
70	Jameson Riggs	OL	6-6	310	Fr.	Douglasville, Ga./Hiram H.S.	<u></u> <u>83</u>	Blake Ragsdale	TE
70	Jordan Brown	OL	6-5	315	r-Jr.	Long Beach, Calif./Jireh (N.C.) Prep Acad. (UNC Charlotte)	16	Brody Rhodes	QB
72	Weston Franklin	OL	6-4	310	Sr.	Jesup, Ga./Wayne County H.S.	<u>70</u>	Jameson Riggs	OL
73	Patrick Screws, Jr.	OL	6-5	310	r-Fr.	Eufaula, Ala./Eufaula H.S.		Corey Robinson II	OL
74	Benjamin Galloway	OL	6-4	310	r-Fr.	Powder Springs, Ga./Hillgrove H.S.	27	Joshua Robinson	DL
74	Kai Greer	OL	6-6	280	Fr.	Charlotte, N.C./Marvin Ridge H.S.	91	Jaaymen Rochell	DL
77		OL	6-4			Royston, Ga./Franklin County H.S. (Middle Tennessee)		Joshua Ruder	OL
	Keylan Rutledge Ethan Mackenny	OL		310	Jr. Fr.		8	Malik Rutherford	WR
	,	OL	6-4 6-6	310 315	Fr.	Marietta, Ga./Lassiter H.S.		Keylan Rutledge	OL
	Jordan Floyd					Lilburn, Ga./Parkview H.S.		Will Scissum	LS
80	Brett Seither	TE	6-5	240	r-Sr.	Clearwater, Fla./Clearwater Cent. Catholic H.S. (Georgia)	8_	Makius Scott	DL
81	Trey Horne	WR	6-3	195	Fr.	Columbia, S.C./Raybun Gap-Nacoochee (Ga.) School		Patrick Screws, Jr.	OL
82	Jackson Long	TE	6-4	225	r-So.	Hendersonville, Tenn./Beech H.S. (South Florida)	80	Brett Seither	TE
83	Blake Ragsdale	TE	6-4	235	Fr.	Nashville, Tenn./Montgomery Bell Academy		Taye Seymore	DB
84	David Prince	TE	6-4	230	Fr.	Brunswick, Ga./Glynn Academy		David Shanahan	P
85	Jackson Hawes	TE	6-5	260	r-Sr.	Salt Lake City, Utah/Highland H.S. (Yale)	6_	Rodney Shelley	DB
86	Ryland Goede	TE	6-6	255	r-Sr.	Kennesaw, Ga./Kennesaw Mountain H.S. (Mississippi St.)	2	Eric Singleton, Jr.	WR
87	Bailey Stockton	WR	5-11	185	r-Fr.	Bogart, Ga./Prince Avenue Christian School		Troy Stevenson IV	DB
88	Zeek Biggers	DL	6-6	320	Sr.	Salisbury, N.C./West Rowan H.S.	87	Bailey Stockton	WR
89	Chris Elko	WR	6-1	195	r-Fr.	Roswell, Ga./Roswell H.S.		Joseph Stoever	LS
90	Jordan Boyd	DL	6-3	260	Fr.	Beech Island, S.C./Silver Bluff H.S.		Trenilyas Tatum	LB
91	Jaaymen Rochell	DL	6-4	295	r-So.	Duluth, Ga./North Gwinnett H.S.		Joshua Taylor	
93	Drew Cohen	LB	6-3	240	Fr.	Milton, Ga./Milton H.S.	<u>18</u>	Zion Taylor	WR
94	Uche lloh	DL	6-5	275	Fr.	Fayetteville, Ga./McIntosh H.S.	49	Ronnie Thomas	LS
95	Jason Moore	DL	6-2	295	r-Jr.	Hampton, Ga./Dutchtown H.S.	23	Zachary Tobe	DB
96	Shymeik Jones	DL	6-5	300	Fr.	Camden, S.C./Camden H.S.	99	Jordan van den Berg	DL
97	Landen Marshall	DL	6-2	285	Fr.	Andalusia, Ala./Andalusia H.S.		James Whatley	P/PK_
98	Amontrae Bradford	DL	6-5	250	Fr.	Statesboro, Ga./Statesboro H.S.	54	Jordan Williams	OL
99	Jordan van den Berg	DL	6-3	305	r-Jr.	Johannesburg, S. Africa/Providence Christ. Acad. (Penn St.)	32	Sylvain Yondjouen	DL

2024 GEORGIA TECH FOOTBALL GAME NOTES GAME 11 vs. NC STATE • THURSDAY, NOV. 21

GAME IT VS. NC STATE • THURSDAY, NUV. 21
RECORD BREAKDOWN
Current Streak Won 1 Current Home Streak Won 1 Current Road Streak Lost 1 Current Neutral Streak Won 2 Last Win 28-23 vs No. 4 Miami (Fla.) (11/9/24) Last Home Win 28-23 vs No. 4 Miami (Fla.) (11/9/24) Last Home Loss 31-13 vs. No. 12/11 Notre Dame (10/19/24) Last Win Away From Home 41-34 at North Carolina (10/12/24) Last Loss Away from Home 21-6 at Virginia Tech (10/27/24) Last True Road Uss 21-6 at Virginia Tech (10/27/24)
Under Key 2024
Overall 17-14 6-4 Playing at home 8-7 4-1 Playing on the road 7-7 1-3 Playing at a neutral site 2-0 1-0 In bowl games 1-0 0-0 In overtime 1-0 0-0 More than 7 days to prepare 5-3 3-0
In August
In September 3-5 1-2 In October 6-5 2-2 In November 5-4 1-0 In December 1-0 0-0 In January 0-0 0-0
Outrushing opponent
When rushing for 300 yards 3-0 1-0 When rushing for 400 yards 0-0 0-0
When rushing for 500 yards
When rushing for 600 vards
Outrushed by opponent 2-13 0-3 When allowing 300 yards rushing 0-0 0-0
Rushing yards the same 1-0 0-0
Outpassing opponent 7-8 2-3 When passing for 300 yards 2-4 1-1
Outpassed by opponent 10-5 4-1
When allowing 300 yards passing
when allowing 400 yards passing
More total offense than opponent 12-4
When having 500+ total offense
When having 600+ total offense
Less total offense than opponent 5-10
When allowing 500+ total offense 1-3 0-1
Committing fewer turnovers 11-3
Committing more turnovers 0-8 0-3 Turnovers are even 6-3 2-1
< 30:00 of time of possession
Scoring first
Leading after the 1st quarter9-6
Trailing after the 1st quarter
Leading at halftime
Trailing at halftime
Tied at halftime 2-0 1-0 Leading after the 3rd quarter 12-2 4-0
Trailing after the 3rd quarter 4-12 1-4
Tied after the 3rd quarter 1-0 1-0
Scoring 0-10 points
Scoring 11-20 points
Scoring 31-40 points 2-1 1-0
Scoring 41-plus points 5-0
Opponent scores 0-10 points 1-0 1-0
Opponent scores 11-20 points 9-1 2-0 Opponent scores 21-30 points 5-1 2-1
Opponent scores 31-40 points 1-9 1-3
Opponent scores 41-plus points 1-3 0-0

GAMES								
	'19	'20	'21	'22	'23	'24	TOT.	CONS
I. Williams Brooks	-	10	11 12	12 12	11 13	10 9	53 50	17 6
S. Yondjouen	11	3	12	12	1	10	49	10
). Shanahan	-	-	12	12	13	10	47	47
V. Scott	-	_	11	12	13	10	46	35
J. Robinson	-	-	10	12	13	10	40	36
	-	-	10	12	12		43	
T. Tatum 7. Diagona						10		10
Z. Biggers	-	-	9	12	13	10	44	35
K. Harris	-	-	12	9	13	10	43	24
N. Franklin	-	-	5	12	13	10	40	36
A. Boyd	-	2	6	7	13	10	38	26
H. Freer	-	-	4	11	13	10	38	29
M. Rutherford	-	-	3	12	13	10	38	35
C. Powell-Lee	-	-	-	12	13	10	35	35
C. Robinson II	-	-	-	12	13	10	35	35
J. Haynes	-	-	2	9	13	10	34	25
J. Fusile	-	-	-	10	13	10	33	25
R. Shelley	-	-	-	10	13	9	32	2
J. Moore	-	-	-	10	12	10	32	10
A. Harvey	-	-	-	9	11	10	30	13
D. Gordon	-	-	-	10	10	10	30	14
3. Best	-	-	-	4	13	10	27	25
K. Efford	-	-	-	4	12	8	25	1
A. Birr	-	-	-	-	12	10	22	22
A. Janneh	-	-	-	-	12	10	22	20
F. Seymore	-	-	-	-	12	10	22	22
E. Singleton, Jr.	-	-	-	-	12	10	22	16
<u> Singleton, Ji.</u> H. Kina	-	-	-	-	13	8	22	10
D. Daniels			-	-	11	9	20	1
D. Alexander	-	-	-	-	12	7	19	1
					10	7	17	1
J. Cruz	-	-	-	-				
C. Lane	-	-	-	-	7	10	17	12
Z. Pyron	-	-	-	3	4	9	16	-
. Blackburn	-	-	-	6	-	9	15	2
H. Lockett	-	-	-	3	11	-	14	-
F. Cooley	-	-	-	-	12	2	14	1
3. Seither	-	-	-	-	13	-	13	-
E. Mackenny	-	-	-	-	10	2	12	2
3. Stockton	-	-	-	-	2	10	12	10
<. Rutledge	-	-	-	-	-	10	10	10
R. Height	-	-	-	-	-	10	10	10
r. Butler	-	-	-	-	-	10	10	10
J. Hamilton	-	-	-	-	-	10	10	10
Z. Tobe	-	-	-	-	-	10	10	10
A. Dean	-	-	-	-	-	10	10	10
T. Alo-Tupuola	-	-	-	-	-	10	10	10
T. Gore	-	-	-	-	-	10	10	10
J. van den Berg	-	-	-	-	-	10	10	10
N. Burrell						9	9	9
J. Hawes	-			-		9	9	3
B. Galloway	-	-	-	-	4	4	8	-
R. Goede	-	-	-	-	-	8	8	1
H. Moore	-	-	-	-	-	8	8	7
C. Pritchett	-	-	-	-	-	8	8	8
S. Gibbs	-	-	-	-	-	7	7	7
A. Bradford	-	-	-	-	-	7	7	2
J. Boyd	-	-	-	-	-	7	7	7
. Canion	-	-	-	-	-	7	7	7
J. Beethum	-	-	-	-	-	6	6	1
A. Carrie	-	-	-	-	-	6	6	2
E.J. Lightsey	-	-	-	-	-	6	6	4
C. Elko	-	-	-	-	-	6	6	5
J. Brown	-	-	-	-	-	5	5	-
J. Davis	-	-	-	-	-	5	5	2
Z. Taylor	-	-		-	-	4	4	-
Harpring	-	-	-	-	-	4	4	-
A. Philo	-	-	-	-	-	3	3	
N. Kiker	-	-	-	-	-	3	3	2
							3	
B. Hollerbach	-	-	-	-	-	3		3
. Pritchett	-	-	-	-	-	3	3	3
. Maddox	-	-	-	-	-	2	2	-
V. Chandler	-	-	-	-	-	1	1	-
3. Rhodes	-	-	-	-	-	1	1	-
S. Jones						1	1	

STARTS								
NAME	'19	'20	'21	'22	'23	'24	TOT.	CONS.
J. Williams	-	9	9	12	10	10	50	16
W. Franklin	-	-	-	12	13	10	35	35
J. Fusile	-	-	-	8	13	10	31	23
M. Scott	-	-	-	12	11	5	28	-
L. Brooks	-	-	-	10	12	4	26	1
Z. Biggers	-	-	-	-	13	10	23	23
J. Haynes	-	-	-	-	12	10	22	22
H. King	-	-	-	-	13	8	21	1
T. Tatum	-	-	1	4	6	10	21	10
C. Robinson II	-	-	-	12	4	5	21	5
E. Singleton, Jr.	-	-	-	-	10	10	20	16
M. Rutherford	-	-	-	1	10	7	18	-
C. Powell-Lee	-	-	-	6	2	10	18	10
A. Harvey	-	-	-	-	6	10	16	11
K. Efford	-	-	-	-	7	8	15	1
K. Rutledge	-	-	-	-	-	10	10	10
R. Height	-	-	-	-	-	10	10	10
S. Yondjouen	2	2	-	1	1	4	10	3
E. Mackenny	-	-	-	-	9	-	9	-
K. Harris	-	-	-	1	7	1	9	-
W. Burrell	-	-	-	-	-	8	8	-
J. Robinson	-	-	2	-	-	6	8	-
C. Lane	-	-	-	-	1	6	7	-
J. Hawes	-	-	-	-	-	7	7	3
T. Seymore	-	-	-	-	-	7	7	7
S. Gibbs	-	-	-	-	-	6	6	-
J. Brown	-	-	-	-	-	5	5	-
A. Boyd	-	-	-	-	2	3	5	-
J. van den Berg	-	-	-	-	-	5	5	5
Z. Pyron	-	-	-	2	-	2	4	-
R. Shelley	-	-	-	-	2	2	4	2
O. Daniels	-	-	-	-	1	2	3	-
R. Goede	-	-	-	-	-	3	3	1
A. Janneh	-	-	-	-	-	2	2	1
L. Blackburn	-	-	-	1	-	-	1	-
N. Collins	-	-	-	1	-	-	1	-
B. Seither	-	-	-	-	1	-	1	-
J. Beetham	-	-	-	-	-	1	1	-
H. Moore	-	-	-	-	-	1	1	-
T. Butler	-	-	-	-	-	1	1	-
E.J. Lightsey	-	-	-	-		1	1	-

Gr

GAMES PLAYED AND STARTS AT GEORGIA TECH



GAME 11 vs. NC STATE • THURSDAY, NOV. 21

CAREER HIGHS AT GEORGIA TECH

CHAD ALEXANDER

Rush Attempts: 10, twice - last at North Carolina (Oct. 12, 2024) Rushing Yards: 61, at North Carolina (Oct. 12, 2024) Rushing Touchdowns: 1, at North Carolina (Oct. 12, 2024) Longest Rush: 28, at North Carolina (Oct. 12, 2024) Receptions: 2, vs No. 12/11 Notre Dame (Oct. 19, 2024) Receiving Yards: 18, vs No. 12/11 Notre Dame (Oct. 19, 2024) Longest Reception: 12, vs No. 12/11 Notre Dame (Oct. 19, 2024) Tackles: 1, 3x - last vs. No. 1 Georgia (Nov. 25, 2023) Solo Tackles: 1 at No. 17 Miami (Oct. 7, 2023) Fumbles Recovered: 1 at Wake Forest (Sept. 23, 2023)

JOSH BEETHAM

Receptions: 2, at Virginia Tech (Oct. 26, 2024) Receiving Yards: 23, at Virginia Tech (Oct. 26, 2024) Longest Reception: 17, at Virginia Tech (Oct. 26, 2024)

ZEEK BIGGERS

Tackles: 9 at Wake Forest (Sept. 23, 2023) Solo Tackles: 4 vs. USF (Dec. 22, 2023 - Gasparilla Bowl) Tackles for Loss: 2.0, vs No. 12/11 Notre Dame (Oct. 19, 2024) Sacks: 0.5, twice - last vs. Bowling Green (Sept. 30, 2023) Fumbles Recovered: 1, twice - last vs Georgia St (Aug. 31, 2024) Blocked Kicks: 1, 4x - last at Virginia Tech (Oct. 26, 2024) Pass Breakups: 2 at Wake Forest (Sept. 23, 2023)

AIDAN BIRR

Field Goals Made: 3, 3x - last vs. USF (Dec. 22, 2023 - Gasparilla Bowl)

Field Goal Attempts: 4 vs. No. 1 Georgia (Nov. 25, 2023) Longest Field Goal Made: 51, at Virginia Tech (Oct. 26, 2024)

LEO BLACKBURN

Receptions: 3 vs. Duke (Oct. 8, 2022) Receiving Yards: 49 vs. Duke (Oct. 8, 2022) Longest Reception: 37 vs. Duke (Oct. 8, 2022) Receiving TDs: 1, twice - last vs. VMI (Sept. 14, 2024)

AVERY BOYD

Rush Attempts: 1, at No. 19/20 Louisville (Sept. 21, 2024) Rushing Yards: -2, at No. 19/20 Louisville (Sept. 21, 2024) Receiving Yards: 56, at Syracuse (Sept. 7, 2024) Receiving Yards: 56, at Syracuse (Sept. 7, 2024) Receiving TDs: 1, 3x - last vs Georgia State (Aug. 31, 2024) Longest Reception: 33 vs. VMI (Sept. 14, 2024)

JORDAN BOYD

Tackles: 3, vs. VMI (Sept. 14, 2024) Solo Tackles: 1, vs. VMI (Sept. 14, 2024)

AMONTRAE BRADFORD

Tackles: 1, twice - last at North Carolina (Oct. 12, 2024) Solo Tackles: 1, vs. VMI (Sept. 14, 2024) Blocked Kicks: 1, at Syracuse (Sept. 7, 2024)

LAMILES BROOKS

Tackles: 9, 4x - last vs. No. 17 North Carolina (Oct. 28, 2023) Solo Tackles: 7 vs. Bowling Green (Sept. 30, 2023) Interceptions: 1, 4x - last at No. 17 Miami (FL) (Oct. 7, 2023) Long. Interception Return: 37 vs. Virginia (Oct. 20, 2022) Touchdowns: 1 vs. Virginia (Oct. 20, 2022) Pass Breakups: 3, at No. 17 Miami (FL) (Oct. 7, 2023) Fumbles Recovered: 1 vs. Virginia (Oct. 20, 2022)

WARREN BURRELL

Tackles: 6, vs Georgia State (Aug. 31, 2024) Solo Tackles: 5, twice - last at Syracuse (Sept. 7, 2024) Pass Breakups: 2, vs Georgia State (Aug. 31, 2024) Interceptions: 1, vs No. 12/11 Notre Dame (Oct. 19, 2024)

TAH'J BUTLER

Tackles: 5 vs. VMI (Sept. 14, 2024) Solo Tackles: 4 vs. VMI (Sept. 14, 2024) Tackles for Loss: 1, 3x - last vs No. 12/11 Notre Dame (Oct. 19, 2024)

ISIAH CANION

Receptions: 2, at Virginia Tech (Oct. 26, 2024) Receiving Yards: 29, at Virginia Tech (Oct. 26, 2024) Longest Reception: 21, at Virginia Tech (Oct. 26, 2024)

ANTHONY CARRIE

Rush Attempts: 8, at Virginia Tech (Oct. 26, 2024) Rushing Yards: 41 vs Georgia State (Aug. 31, 2024) Longest Rush: 30 vs Georgia State (Aug. 31, 2024) Rushing TDs: 1, vs. VMI (Sept. 14, 2024) Receiptions: 1, 3x - last vs Duke (Oct. 5, 2024) Receiving Yards: 3, at Syracuse (Sept. 7, 2024) Longest Reception: 3, at Syracuse (Sept. 7, 2024)

TREY COOLEY

Rush Attempts: 13 at No. 17/19 Ole Miss (Sept. 16, 2023) Rushing Yards: 93 vs. South Carolina State (Sept. 9, 2023) Rushing TDs: 2 vs. Louisville (Sept. 1, 2023) Longest Rush: 23 vs. Louisville (Sept. 1, 2023) Receptions: 4 at No. 17/19 Ole Miss (Sept. 16, 2023) Receiving Yards: 61 vs. South Carolina State (Sept. 9, 2023) Receiving TDs: 1 vs. South Carolina State (Sept. 9, 2023) Longest Reception: 55 vs. South Carolina State (Sept. 9, 2023)

OMAR DANIELS

 Tackles:
 8, vs No. 4. Miami (Fla.) (Nov. 9, 2024)

 Solo Tackles:
 4, twice - last at Syracuse (Sept. 7, 2024)

 Tackles for Loss:
 1, 3x - last , vs No. 4. Miami (Fla.) (Nov. 9, 2024)

 Pass Breakups:
 1, 3x - last vs Duke (Oct. 5, 2024)

AUSTIN DEAN

Tackles: 1, 3x - last vs Duke (Oct. 5, 2024)

KYLE EFFORD

Tackles: 13 vs Georgia State (Aug. 31, 2024) Solo Tackles: 6 vs. USF (Dec. 22, 2023 - Gasparilla Bowl) Sacks: 1.0, 3x - last, vs No. 4 Miami (Fla.) (Nov. 9, 2024) Tackles for Loss: 1.0, 3x - last at Syracuse (Sept. 7, 2024) Pass Breakups: 1 vs. Syracuse (Nov. 18, 2023) Interceptions: 1 vs. Syracuse (Nov. 18, 2023)

CHRIS ELKO

Receptions: 1, vs. VMI (Sept. 14, 2024) Receiving Yards: 41, vs. VMI (Sept. 14, 2024) Longest Reception: 41, vs. VMI (Sept. 14, 2024)

SYEED GIBBS

Tackles: 3, twice - last vs Duke (Oct. 5, 2024) Solo Tackles: 2, twice - last at No. 19/20 Louisville (Sept. 21, 2024) Tackles for Loss: 1.0, 3x - last at North Carolina (Oct. 12, 2024) Sacks: 1, at North Carolina (Oct. 12, 2024) Forced Fumbles: 1, at North Carolina (Oct. 12, 2024) Pass Breakups: 1, vs No. 12/11 Notre Dame (Oct. 19, 2024) Blocked Kicks: 1, at No. 19/20 Louisville (Sept. 21, 2024)

RYLAND GOEDE

Receptions: 2, vs Duke (Oct. 5, 2024) Receiving Yards: 16 vs Georgia State (Aug. 31, 2024) Longest Reception: 16 vs Georgia State (Aug. 31, 2024)

DAYLON GORDON

Rush Attempts: 2, vs. VMI (Sept. 14, 2024) Rushing Yards: 5, vs. VMI (Sept. 14, 2024) Longest Rush: 3, vs. VMI (Sept. 14, 2024) Tackles: 3, at Virginia Tech (Oct. 26, 2024) Blocked Kicks: 1 vs. Virginia (Oct. 20, 2022)

THOMAS GORE

Tackles: 1, 4x - last at No. 19/20 Louisville (Sept. 21, 2024) Tackles for Loss: 1.0, at No. 19/20 Louisville (Sept. 21, 2024)

JACKSON HAMILTON

Tackles: 2, at Syracuse (Sept. 7, 2024) Solo Tackles: 2, at Syracuse (Sept. 7, 2024) Tackles for Loss: 1.0, at No. 19/20 Louisville (Sept. 21, 2024)

LUKE HARPRING

Receptions: 2, at North Carolina (Oct. 12, 2024) Receiving Yards: 36, at North Carolina (Oct. 12, 2024) Longest Reception: 27, at North Carolina (Oct. 12, 2024)

KEVIN HARRIS II

Tackles: 5, vs. USF (Dec. 22, 2023 - Gasparilla Bowl) Solo Tackles: 3 vs. Bowling Green (Sept. 30, 2023) Sacks: 1.0, twice - last vs No. 10 Florida State (Aug. 24, 2024) Tackles for Loss: 1.0, twice - last vs. Bowling Green (Sept. 30, 2023)

AHMARI HARVEY

Tackles: 8, 3x - last , vs No. 4 Miami (Fla.) (Nov. 9, 2024) Solo Tackles: 6, twice - last vs No. 10 Florida State (Aug. 24, 2024) Tackles for Loss: 1, twice - last at Virginia Tech (Oct. 26, 2024) Fumbles Forced: 1, twice - last vs. VMI (Sept. 14, 2024) Fumbles Recovered: 1 vs. Virginia (Oct. 20, 2022) Pass Breakups: 2, vs. UCF (Dec. 22, 2023 - Gasparilla Bowl) Interceptions: 1, 4x - last vs Duke (Oct. 5, 2024)

JACKSON HAWES

Receptions: 2, twice - last at No. 19/20 Louisville (Sept. 21, 2024) Receiving Yards: 41 at No. 19/20 Louisville (Sept. 21, 2024) Longest Reception: 33 at No. 19/20 Louisville (Sept. 21, 2024) Longest Kick Return: 17 at No. 19/20 Louisville (Sept. 21, 2024)

JAMAL HAYNES

Rush Attempts: 19, 3x - last at North Carolina (Oct. 12, 2024) Rushing Yards: 170, at North Carolina (Oct. 12, 2024) Rushing TDs: 2, twice - last at North Carolina (Oct. 12, 2024) Longest Rush: 68, at North Carolina (Oct. 12, 2024) Receptions: 5, at Syracuse (Sept. 7, 2024) Receiving Yards: 56 vs. Louisville (Sept. 1, 2023) Longest Reception: 46 vs. Louisville (Sept. 1, 2023) Receiving TDs: 1, twice - last vs Duke (Oct. 5, 2024)

ROMELLO HEIGHT

Tackles: 5, at No. 19/20 Louisville (Sept. 21, 2024) Solo Tackles: 2, twice - last at Virginia Tech (Oct. 26, 2024) Tackles for Loss: 1.5, at Virginia Tech (Oct. 26, 2024) Sacks: 1.5, at Virginia Tech (Oct. 26, 2024) QB Hurries: 1, 3x - last at Virginia Tech (Oct. 26, 2024) Forced Fumbles: 1, at Virginia Tech (Oct. 26, 2024)

ABDUL JANNEH JR

Receptions: 2 at Wake Forest (Sept. 23, 2023) Receiving Yards: 47 at Wake Forest (Sept. 23, 2023) Receiving TDs: 1, twice - last vs. Bowling Green (Sept. 30, 2023) Longest Reception: 60, vs No. 12/11 Notre Dame (Oct. 19, 2024) Tackles: 2, at North Carolina (Oct. 12, 2024)

WILL KIKER

Tackles: 1, at Virginia Tech (Oct. 26, 2024)

HAYNES KING

Rushing Attempts: 20, , vs No. 4 Miami (Fla.) (Nov. 9, 2024) Rushing Yards: 150 vs. Boston College (Oct. 21, 2023) Rushing TDs: 2, 3x - last at Syracuse (Sept. 7, 2024) Longest Rush: 71 vs. Boston College (Oct. 21, 2023) Pass Attempts: 41 at No. 17/19 Ole Miss (Sept. 16, 2023) Pass Completions: 29, at Syracuse (Sept. 7, 2024) Passing Yards: 348 vs. Bowling Green (Sept. 30, 2023) Passing TDs: 4, 3x - last vs. No. 17 North Carolina (Oct. 28, 2023) Longest Pass: 58 at Virginia (Nov. 4, 2023)

CHASE LANE

Receptions: 3, 3x - last at Syracuse (Sept. 7, 2024) Receiving Yards: 69 vs. Louisville (Sept. 1, 2023) Receiving TDs: 1, 3x - last vs No. 12/11 Notre Dame (Oct. 19, 2024) Longest Reception: 48 vs. Louisville (Sept. 1, 2023)

E.J. LIGHTSEY

Tackles: 6, , vs No. 4 Miami (Fla.) (Nov. 9, 2024) Tackles for Loss: 0.5, vs No. 12/11 Notre Dame (Oct. 19, 2024)

HORACE LOCKETT

Tackles: 6 at Wake Forest (Sept. 23, 2023) Tackles for Loss: 1.0 at No. 17 Miami (FL) (Oct. 7, 2023)

TRELAIN MADDOX

Rush Attempts: 9, vs. VMI (Sept. 14, 2024) Rushing Yards: 53, vs. VMI (Sept. 14, 2024) Rushing TDs: 1, vs. VMI (Sept. 14, 2024) Longest Rush: 14, vs. VMI (Sept. 14, 2024) Receiving Yards: 9, at No. 19/20 Louisville (Sept. 21, 2024) Longest Reception: 9, at No. 19/20 Louisville (Sept. 21, 2024)

D.J. MOORE

Tackles: 1 at Virginia (Nov. 4, 2023) Solo Tackles: 1 at Virginia (Nov. 4, 2023)

2024 GEORGIA TECH FOOTBALL GAME NOTES GAME 11 vs. NC STATE • THURSDAY, NOV. 21

CAREER HIGHS AT GEORGIA TECH

JASON MOORE

Tackles: 2, 4x - last at Virginia (Nov. 4, 2023) Solo Tackles: 1, 7x - last vs No. 12/11 Notre Dame (Oct. 19, 2024) Sacks: 1.0, twice - last at North Carolina (Nov. 19, 2022) Tackles for Loss: 1.0, 3x - last vs No. 12/11 Notre Dame (Oct. 19, 2024) Fumbles Forced: 1, at Florida St. (Oct. 29, 2022) Pass Breakups: 1, at Florida St. (Oct. 29, 2022)

AARON PHILO

Rushing Attempts: 3, , vs No. 4 Miami (Fla.) (Nov. 9, 2024) Rushing Yards: 13, , vs No. 4 Miami (Fla.) (Nov. 9, 2024) Longest Rush: 12, , vs No. 4 Miami (Fla.) (Nov. 9, 2024) Passing Attempts: 26, at Virginia Tech (Oct. 26, 2024) Passing Completions: 11, at Virginia Tech (Oct. 26, 2024) Passing Yards: 184, at Virginia Tech (Oct. 26, 2024) Longest Pass: 57, at Virginia Tech (Oct. 26, 2024)

CLAYTON POWELL-LEE

Tackles: 14 at Florida State (Oct. 29, 2022) Solo Tackles: 7 at Florida State (Oct. 29, 2022) Tackles for Loss: 1.0 at No. 1 Georgia (Nov. 26, 2022) Fumbles Recovered: 1, 3x - last at No. 1 Georgia (Nov. 26, 2022) Interceptions: 1, twice - last vs. Louisville (Sept. 1, 2023) Pass Breakups: 2 vs. Louisville (Sept. 1, 2023) QB Hurries: 1, at Virginia Tech (Oct. 26, 2024)

CHRISTIAN PRITCHETT

Tackles: 1, 3x - last at Virginia Tech (Oct. 26, 2024)

ZACH PYRON

 Rushing Attempts:
 17 at Virginia Tech (Nov. 5, 2022)

 Rushing Yards:
 66, twice - last vs. Miami (Nov. 12, 2022)

 Longest Rush:
 20, vs No. 12/11 Notre Dame (Oct. 19, 2024)

 Rushing TDs:
 2, vs. VMI (Sept. 14, 2024)

 Passing Attempts:
 36, vs No. 12/11 Notre Dame (Oct. 19, 2024)

 Passing Completions:
 20, vs No. 12/11 Notre Dame (Oct. 19, 2024)

 Passing Yards:
 269, vs No. 12/11 Notre Dame (Oct. 19, 2024)

 Passing Tass:
 60, vs No. 12/11 Notre Dame (Oct. 19, 2024)

 Passing TDs:
 1, 5x - 1ast vs No. 12/11 Notre Dame (Oct. 19, 2024)

BRODY RHODES

Rushing Attempts: 2, vs. VMI (Sept. 14, 2024) Rushing Yards: 17, vs. VMI (Sept. 14, 2024) Longest Rush: 9, vs. VMI (Sept. 14, 2024)

JOSH ROBINSON

 Tackles:
 4, vs. No. 10 Florida State (Aug. 24, 2024)

 Solo Tackles:
 2 at Virginia Tech (Nov. 5, 2022)

 Tackles for Loss:
 1.0, 3x - last vs. VMI (Sept. 14, 2024)

 Pass Breakups:
 1 vs. Boston College (Oct.. 21, 2023)

 Sacks:
 1.0, vs. VMI (Sept. 14, 2024)

MALIK RUTHERFORD

Receptions: 8, vs Duke (Oct. 5, 2024) Receiving Yards: 131 vs Georgia State (Aug. 31, 2024) Longest Reception: 55 vs. Louisville (Sept. 1, 2023) Receiving TDs: 2 vs. No. 17 North Carolina (Oct. 28, 2023) Rushing Attempt: 2, twice - last at North Carolina (Oct. 12, 2024) Rushing Yards: 19, at North Carolina (Oct. 12, 2024) Longest Rush: 12 vs. No. 1 Georgia (Nov. 25, 2023)

MAKIUS SCOTT

Tackles: 7 at Wake Forest (Sept. 23, 2023) Solo Tackles: 3, twice - last at Wake Forest (Sept. 23, 2023) Tackles for Loss: 1.0 at No. 13 North Carolina (Nov. 19, 2022) Fumbles Forced: 1 vs. Boston College (Oct. 21, 2023) Fumbles Recovered: 1 at Virginia Tech (Nov. 5, 2022) Pass Breakups: 1, twice - last at Clemson (Nov. 11, 2023)

BRETT SEITHER

 Receptions:
 2 vs. No. 17 North Carolina (Oct. 28, 2023)

 Receiving Yards:
 40 vs. No. 17 North Carolina (Oct. 28, 2023)

 Receiving TDs:
 2 vs. No. 17 North Carolina (Oct. 28, 2023)

 Longest Reception:
 35 vs. No. 17 North Carolina (Oct. 28, 2023)

TAYE SEYMORE

Tackles: 10, at Syracuse (Sept. 7, 2024) Solo Tackles: 6, at Syracuse (Sept. 7, 2024) Tackles for Loss: 1, twice - last vs. VMI (Sept. 14, 2024) Pass Breakups: 1, twice - last at North Carolina (Oct. 12, 2024)

DAVID SHANAHAN

Punts: 10, twice - last vs. Virginia (Oct. 20, 2022) Punting Yards: 430 vs. Virginia (Oct. 20, 2022)
 Punting Avg.: 56.5 at No. 19/20 Louisville (Sept. 21, 2024)

 Longest Punt: 71 at Duke (Oct. 9, 2021)

 RODNEY SHELLEY

 Tackles: 8 at Clemson (Nov. 11, 2023)

 Solo Tackles: 4 at Clemson (Nov. 11, 2023)

 Blocked Kicks: 1, at Clemson (Nov. 11, 2023)

 Tackles for Loss: 3.0, at Virginia Tech (Oct. 26, 2024)

 Pass Breakups: 2 vs. No. 1 Georgia (Nov. 25, 2023)

 Longest Punt Return: 26 vs. VMI (Sept. 14, 2024)

ERIC SINGLETON, JR.

Receptions: 8 vs. No. 17 North Carolina (Oct. 28, 2023) Receiving Yards: 117 vs. No. 17 North Carolina (Oct. 28, 2023) Receiving TDs: 1, 8x - last vs Duke (Oct. 5, 2024) Longest Reception: 58 at Virginia (Nov. 4, 2023) Rushing Attempts: 6, vs No. 4 Miami (Fla.) (Nov. 9, 2024) Rushing Yards: 35, vs Georgia State (Aug. 31, 2024) Longest Rush: 35, vs Georgia State (Aug. 31, 2024) Longest Kick Return: 40, vs Duke (Oct. 5, 2024)

BAILEY STOCKTON

Receptions: 2, 3x - last vs No. 12/11 Notre Dame (Oct. 19, 2024) Receiving Yards: 37, vs No. 12/11 Notre Dame (Oct. 19, 2024) Longest Reception: 27, vs No. 4 Miami (Fla.) (Nov. 9, 2024) Longest Punt Return: 20 vs. VMI (Sept. 14, 2024) Longest Kick Return: 23 at No. 19/20 Louisville (Sept. 21, 2024)

TRENILYUS TATUM

Tackles: 8 vs. Louisville (Sept. 1, 2023) Solo Tackles: 5 vs. Boston College (Nov. 13, 2021) Sacks: 1.0, twice - last vs. VMI (Sept. 14, 2024) Tackles for Loss: 2.5, vs Georgia State (Aug. 31, 2024) Fumbles Forced: 1, twice - last at North Carolina (Oct. 12, 2024) Pass Breakups: 1 vs. Louisville (Sept. 1, 2023)

JOSHUA TAYLOR

Punt Attempts: 1 at No. 17/19 Ole Miss (Sept. 16, 2023) Punt Yards: 40 at No. 17/19 Ole Miss (Sept. 16, 2023) Longest Punt: 40 at No. 17/19 Ole Miss (Sept. 16, 2023)

ZION TAYLOR

Longest Kick Return: 15, vs Duke (Oct. 5, 2024)

ZACHARY TOBE

Tackles: 2, vs No. 10 Florida State (Aug. 24, 2024) Solo Tackles: 2, vs No. 10 Florida State (Aug. 24, 2024) Pass Breakups: 2, vs. VMI (Sept. 14, 2024)

JORDAN van den BERG

Tackles: 3, vs Duke (Oct. 5, 2024) Solo Tackles: 3, vs Duke (Oct. 5, 2024) Tackles for Loss: 2.0, vs Duke (Oct. 5, 2024) Sacks: 1.0, vs Duke (Oct. 5, 2024)

SYLVAIN YONDJOUEN

Tackles: 4, 3x - last vs No. 12/11 Notre Dame (Oct. 19, 2024) Solo Tackles: 4 at UCF (Sept. 24, 2022) Tackles for Loss: 2.5 at Virginia Tech (Oct. 26, 2024) Sacks: 1.0, 5x - last at North Carolina (Oct. 12, 2024) Forced Fumbles: 1 at No. 6 Notre Dame (Nov. 20, 2021) Pass Breakups: 2, at North Carolina (Oct. 12, 2024) QB Hurries: 2, twice - last at Virginia Tech (Oct. 26, 2024)



GAME 11 vs. NC STATE • THURSDAY, NOV. 21

STARTING LINEUPS, ETC.

OFFENSIVE STARTERS	QB	RB	WR	WR	WR	TE	LT	LG	C	RG	RT
Florida State	King	Haynes	Singleton Jr.	Lane	Rutherford	Avery	Brown	Fusile	Franklin	Rutledge	Williams
Georgia State	King	Haynes	Singleton Jr.	Rutherford	Beetham*	Hawes	Brown	Fusile	Franklin	Rutledge	Williams
Syracuse	King	Haynes	Singleton Jr.	Rutherford	Lane	Hawes	Brown	Fusile	Franklin	Rutledge	Williams
VMI	King	Haynes	Singleton Jr.	Lane	Boyd*	Hawes	Brown	Fusile	Franklin	Rutledge	Williams
Louisville	King	Haynes	Singleton Jr.	Rutherford	Goede*	Hawes	Brown	Fusile	Franklin	Rutledge	Williams
Duke	King	Haynes	Singleton Jr.	Janneh	Lane	Goede	Robinson	Fusile	Franklin	Rutledge	Williams
North Carolina	King	Haynes	Singleton Jr.	Lane	Rutherford	Avery	Robinson	Fusile	Franklin	Rutledge	Williams
Notre Dame	Pyron	Haynes	Singleton Jr.	Rutherford	Moore*	Hawes	Robinson	Fusile	Franklin	Rutledge	Williams
Virginia Tech	Pyron	Haynes	Singleton Jr.	Rutherford	Lane	Hawes	Robinson	Fusile	Franklin	Rutledge	Williams
Miami (Fla.)	King	Haynes	Singleton Jr.	Janneh Jr.	Goede*	Hawes	Robinson	Fusile	Franklin	Rutledge	Williams
NC State											
Georgia											

*Tight End

DEFENSIVE STARTERS	DE	DT (NOSE)	DT	DE (RUSH)	LB	LB	NIC	SS	FS	CB	CB
Florida State	Yondjouen	Biggers	Scott	Height	Efford	Tatum	Daniels	Brooks	Powell-Lee	Harvey	Burrell
Georgia State	Robinson	Biggers	Scott	Height	Efford	Tatum	Daniels	Brooks	Powell-Lee	Harvey	Burrell
Syracuse	Robinson	Biggers	Scott	Height	Efford	Tatum	Harris*	Brooks	Powell-Lee	Harvey	Burrell
VMI	Robinson	Biggers	Scott	Height	Efford	Tatum	Gibbs	Seymore	Powell-Lee	Harvey	Burrell
Louisville	Robinson	Biggers	Scott	Height	Efford	Tatum	Gibbs	Seymore	Powell-Lee	Harvey	Burrell
Duke	Robinson	Biggers	van den Berg	Height	Efford	Tatum	Gibbs	Seymore	Powell-Lee	Harvey	Burrell
North Carolina	Robinson	Biggers	van den Berg	Height	Efford	Tatum	Gibbs	Seymore	Powell-Lee	Harvey	Burrell
Notre Dame	Yondjouen	Biggers	van den Berg	Height	Butler	Tatum	Gibbs	Seymore	Powell-Lee	Harvey	Burrell
Virginia Tech	Yondjouen	Biggers	van den Berg	Height	Lightsey	Tatum	Gibbs	Seymore	Powell-Lee	Harvey	Shelley
Miami (Fla.)	Yondjouen	Biggers	van den Berg	Height	Efford	Tatum	Brooks	Seymore	Powell-Lee	Harvey	Shelley
NC State											
Coordia											

Georgia *Outside Linebacker

GAME INFORMATION

	TECH Captains	COIN Toss	GT KO/REC.	GT 1ST OFF. PLAY	GT 1ST POSSESSION	OPP. 1ST POSSESSION	KICKOFF Time	GAME LENGTH	GT HELMET	GT JERSEY	GT Pants
Florida State	King, Franklin, Biggers, Efford	GT	ko	Haynes 14-yd Rush	Touchdown	Touchdown	12:09	2:59	White	White	White
Georgia State	Fusile, Rutherford, Brooks, Scott	GT	ko	Haynes 1-yd Rush	Punt	Punt	8:05	3:11	White	White	White
Syracuse	Powell-Lee, Harris Haynes, Janneh, Lane	GT	ko	Haynes -1-yd Rush	Touchdown	Touchdown	12:03	3:21	Gold	White	Gold
VMI	Hawes, Janneh, Burrell	VMI	ko	Haynes -7 yd Rush	Punt	Punt	3:32	3:03	Gold	White	White
Louisville	van den Berg, Boyd Harvey, Rutledge	GT	rec.	Incomplete Pass King to Singleton Jr.	Punt	Blocked FG	3:35	3:30	Gold	White	Navy
Duke	Fusile, J. Moore Freer	DUKE	rec.	Haynes 11-yd Rush	Touchdown	Punt	8:06	3:04	Gold	White	Gold
North Carolina	Haynes, Height Singleton, Seymore	UNC	rec.	11-yd Pass King to Boyd	Punt	Fumble	12:11	3:33	White	White	Gold
Notre Dame	Scissum, Yondjouen Williams, Boyd, Brooks	GT	ko	1-yd Pass Pyron to Singleton Jr.	Punt	Punt	3:35	3:16	White	White	White
Virginia Tech	Robinson III, Gore	GT	ko	Incomplete Pass Pyron to Lane	Field Goal	Punt	12:05	3:17	Gold	White	Gold
Miami (Fla.)	Haynes, King Efford, Tatum	MIA	rec.	Singleton -1-yd Rush	Touchdown	Touchdown	12:08	3:33	Gold	White	Navy
NC State											

Georgia

TURNOVERS Georgia tech takeaways

						PTS
NO.	OPP.	QTR	TURNOVER	DEFENDER(S)	LED TO	OFF
1	GSU	1st	Fumble	Zeek Biggers (FR)/No FF	Touchdown	7
2.	VMI	1st	Fumble	Ahmari Harvey (FF)/Powell-Lee (FR)	FG	3
3.	Duke	4th	Interception	Ahmari Harvey (15-yd return)	End of Game	0
4.	UNC	1st	Fumble	Syeed Gibbs (FF)/van den Berg (FR)	Touchdown	7
5.	UNC	4th	Fumble	Trenilyas Tatum (FF)/Harvey (FR)	Missed FG	0
6.	ND	1st	Interception	Warren Burrell (27-yd return)	Touchdown	7
7.	MIA	4th	Fumble	Romello Height (FF)/van den Berg (FR)	End of Game	0
* Defe	ensive tou	chdown			Points	24

GEORGIA TECH GIVEAWAYS

NO.	OPP.	QTR	TURNOVER	OFFENSIVE PLAYER	LED TO	PTS. OFF	
1.	GSU	3rd	Interception	Haynes King	Touchdown	6	
2.	LOU	1st	Fumble	Haynes King	Touchdown*	7	
3.	ND	4th	Interception	Zach Pyron	FG	3	
4.	ND	4th	Interception	Zach Pyron	Touchdown*	7	
5.	VT	3rd	Interception	Zach Pyron	Touchdown	7	
6.	VT	4th	Interception	Aaron Philo	End of Game	0	
* Defensive touchdown Points							

2024 GEORGIA TECH FOOTBALL GAME NOTES GAME 11 vs. NC STATE • THURSDAY, NOV. 21

DRIVES



DRIVE CHART											DISPLAYE	D GEORGIA TEC	H/OPPONENT
			FGs	FGs								80+yard	3 and
	Possessions	TDs	Made	Missed	Fum.	Int.	Safety	Punt	Downs	Half	Game	Drives	Out
Florida State	7/7	3/2	1/2	1/0	0/0	0/0	0/0	2/2	0/1	0/0	0/0	1/1	2/0
Georgia State	10/10	5/1	0/2	0/0	0/1	1/0	0/0	3/3	0/2	0/1	1/0	0/1	0/2
Syracuse	10/9	4/4	0/1	1/1	0/0	0/0	0/0	4/2	1/0	0/0	0/1	0/1	2/0
VMI	13/13	8/1	1/0	0/0	0/1	0/0	0/0	3/10	0/0	0/1	1/0	0/0	1/9
Louisville	10/8	2/2	1/1	2/1	1/0	0/0	0/1	2/2	2/0	0/0	0/1	0/0	2/0
Duke	11/10	3/2	1/0	0/1	0/0	0/1	0/0	5/5	0/1	1/0	1/0	1/1	2/3
North Carolina	13/12	5/4	2/2	1/1	0/2	0/0	0/0	5/2	0/1	0/0	0/1	0/0	4/1
Notre Dame	11/11	2/3	0/1	1/1	0/0	2/1	0/0	4/2	2/1	0/1	0/1	1/0	2/1
Virginia Tech	14/15	0/3	2/0	0/1	0/0	2/0	0/0	7/10	3/0	0/0	0/1	0/0	5/7
Miami (Fla.)	11/10	4/3	0/1	0/0	0/1	0/0	0/0	5/2	0/3	1/0	1/0	1/1	4/0
NC State													

TOTALS				110/105 36/25	8/10 6/6		1/5	
GEORG	IA TE	CH	I SC	ORING DRIVES				
	QTR			PLAYERS	PLAY	PL	YDS	TIME
1. FSU	1	Х		Zach Pyron	1-yd rush	6	79	3:24
	2	Х		Jamal Haynes	1-yd rush	14	75	7:53
	4	Х		Jamal Haynes	2-yd rush	11	89	6:22
	4		Х	Aidan Birr	44-yd FG	12	49	6:33
2. GSU	1	Х		Jamal Haynes	1-yd rush	6	20	2:34
	2	Х		Haynes King	2-yd rush	11	75	3:45
	3	Х		Eric Singleton Jr	35-yd rush	4	65	1:59
	3	Х		M. Rutherford from H. King	52-yd pass	1	52	0:08
	4	Х		A. Boyd from H. King	22-yd pass	9	75	4:28
3. SYR	1	Х		Haynes King	21-yd rush	10	75	4:29
0.0111	2	X		Haynes King	26-yd rush	4	75	1:40
	4	X		C. Lane from H. King	4-yd pass	12	75	3:31
	4	X		Jamal Haynes	15-yd rush	9	56	2:35
4. VMI	1		Х	Aidan Birr	28-yd FG	8	50	2:14
- T. VIVII	1	Х	~	M. Rutherford from H. King	35-yd pass	2	50	0:41
	1	X		Zach Pyron	1-yd rush	7	73	3:13
	2	x		Zach Pyron	1-yd rush	6	55	2:41
	2	x		E. Singleton Jr. from H. King	14-yd pass	4	42	1:10
	2	X		A. Boyd from H. King	33-yd pass	5	73	0:53
	3	x		Trelain Maddox	3-yd rush	5	60	2:17
	3	x		L. Blackburn from Z. Pyron	24-yd pass	3	40	1:19
	4	x		Anthony Carrie	2-yd rush	7	40 65	2:05
5. LOU	1	X		Havnes King	23-yd rush	6	65	2:34
J. LUU	2	x		Jamal Haynes	1-yd rush	10	75	1:52
	3	Λ	Х	Aidan Birr	26-yd FG	16	67	7:22
6. Duke	1	Х	Λ	Zach Pyron	2-yd rush	12	60	6:16
0. Duke	2	^	Х	Aidan Birr	23-yd FG	13	62	5:23
	4	х	^	J. Haynes from H. King	3-yd pass	13	85	5.23 7:07
	4	X		E. Singleton Jr. from H. King	9-yd pass	7	70	3:13
7. UNC	1	X		Chad Alexander	2-yd rush	6	38	2:50
7. UNC	2	^	Х	Aidan Birr	26-yd FG	13	30 66	6:26
	2	Х	^		20-yd rush	8	62	0.20 3:31
	2	٨	Х	Haynes King Aidan Birr	29-yd FG	5	62 63	0:31
	2	Х	^		7-yd rush	8	67	4:19
	3 4	X		Haynes King		0 10	67 75	
	4	X		Jamal Haynes	4-yd rush	2	75 75	4:52 0:28
0. ND				Jamal Haynes	68-yd rush			
8. ND	1	Х		Jamal Haynes	1-yd rush	13	71	7:06
0.15	4	Х		C. Lane from Z. Pyron	6-yd pass	9	80	2:08
9. VT	1		Х	Aidan Birr	34-yd FG	12	59	5:52
	2		Х	Aidan Birr	51-yd FG	9	36	3:51
10. MIA	1	Х		Jamal Haynes	16-yd rush	4	85	2:06
	2	Х		M. Rutherford from H. King	5-yd pass	17	75	10:45
	3.	Х		C. Lane from A. Philo	15-yd pass	8	61	4:27
	4.	Х		Haynes King	5-yd rush	9	75	4:34

-	D/1		38/38		2/3	4/5	4/5	24	/23
OPPON	IENT Otr			NG DRIVES		PLAY	PL	YDS	TIM
1. FSU	1		X	L.Toafili		28-yd rush	PL 7	75	4:02
1. FOU	2	~	x	R.Fitzgerald		28-yd rush 52-yd FG	8	75 41	4:02
	2		x	R.Fitzgerald		59-yd FG	9	34	3:13
	4	Х	^	R. Williams		1-yd rush	15	84	8:18
2. GSU	2	~	Х	L. Rickman		21-yd FG	16	87	8:24
2. 000	3		X	L. Rickman		47-yd FG	6	45	1:27
	3	Х	~	D. Fleming from	C. Veilleux	24-yd pass	9	68	4:08
3. SYR	1	X		T. Pena from K. N		11-yd pass	7	75	2:39
0.0111	2	X		T. Pena from K. M		11-yd pass	7	70	3:18
	2	X		0. Gadsden from		20-yd pass	9	89	4:18
	3.	~	Х	B.Denaburg	n. mooora	33-yd FG	15	65	6:55
	4.	Х	~	O. Gadsden from	K. McCord	17-yd pass	7	32	4:01
4. VMI	4	Х		E. Horne from B.		2-yd pass	10	75	9:55
5. LOU	2	Х		C. Bell from T. Sh		37-yd pass	7	71	3:30
0.200	2		Х	B. Travelstead	ougn	27-yd FG	. 11	75	1:52
	3	Х		J. Brooks from T.	Shough	57-yd pass	3	75	1:03
6. Duke	2	Х		E. Pancol from M	. Murphy	20-vd pass	7	50	2:48
	3	Х		S. Hagans from M		65-yd pass	1	65	0:11
7. UNC	1	Х		J. Criswell		1-yd rush	3	78	1:00
	2	Х		J. Jones from J.	Criswell	4-yd pass	4	75	1:20
	3		Х	N. Burnette		50-yd FG	9	28	3:50
	4	Х		J. Criswell		1-yd rush	13	68	5:32
	4		Х	N. Burnette		26-yd FG	9	56	1:01
8. ND	2	Х		R. Leonard		1-yd rush	14	75	8:00
	2	Х		R. Leonard		12-yd rush	5	68	2:51
	3	Х		J. Love		1-yd rush	6	60	3:10
	4		Х	Z. Yoakam		42-yd FG	11	32	3:59
9. VT	2	Х		B. Gosnell from k	C. Drones	20-yd pass	4	72	1:46
	2	Х		K. Drones from J	. Lane	6-yd pass	9	75	3:48
	3	Х		K. Drones		1-yd rush	5	42	1:46
10. MIA	1	Х		E. Arroyo from C.	Ward	74-yd pass	2	75	:50
	1		Х	A. Borregales		41-yd FG	8	44	2:35
	3	Х		I. Horton from C.		8-yd pass	9	83	3:58
	4	Х		Z. Restrepo from	C. Ward	38-yd pass	7	78	2:17

TOUCHDOWN DRIVES SUMMAI	RY GT	OPP
Touchdown plays of 20-plus yards	11	10
Touchdown plays of 50-plus yards	2	3
Touchdown drives of 80-plus yards	4	3
Touchdown drives of 90-plus yards	-	-
Touchdown drives of 20 yards or less	1	-
Touchdown drives of 5:00 or more	6	4
Touchdown drives of 7:00 or more	4	3
Touchdown drives of 3:00 or less	19	9
Touchdown drives of 2:00 or less	9	7
Touchdown drives of 1:00 or less	4	3
Touchdown drives of 5 plays or less	10	8
Touchdown drives of 10 plays or more	11	4
Touchdown drives of 1 play	1	1
	does not include special teams or de	efensive touchdowns

		BIG PLAYS (20+ YARDS)		* Touchd	
0.	OPPONENT	PLAYER(S)	PLAY	DOWN-DIST	YDS
	Florida State	Malik Rutherford from Haynes King	Pass	1-10	42
		Jamal Haynes	Rush	1-10	36
		Chase Lane from Haynes King	Pass	2-10	20
		Haynes King	Rush	2-5	21
	Georgia State	Malik Rutherford from Haynes King	Pass	1-10	20
		Jamal Haynes	Rush	1-10	35
		Haynes King	Rush	2-10	28
		Eric Singleton Jr	Rush	1-10	35*
		Malik Rutherford from Haynes King	Pass	1-10	52*
ι.		Avery Boyd from Haynes King	Pass	2-14	22*
		Anthony Carrie	Rush	2-6	30
	Syracuse	Haynes King	Rush	2-2	21*
	,	Eric Singleton Jr. from Haynes King	Pass	1-10	45
		Avery Boyd from Haynes King	Pass	3-6	20
	VMI	Chase Lane from Havnes King	Pass	1-10	22
		Malik Rutherford from Haynes King	Pass	1-10	35*
		Eric Singleton Jr. from Haynes King	Pass	1-10	50
		Chase Lane from Haynes King	Pass	1-10	32
		Avery Boyd from Haynes King	Pass	1-10	33*
).		Leo Blackburn from Zach Pyron	Pass	2-7	24*
		Anthony Carrie	Rush	2-9	29
		Chris Elko from Aaron Philo	Pass	4-8	41
	Louisville	Haynes King	Rush	3-1	23*
	LOUISVIIIC	Malik Rutherford from Haynes King	Pass	1-10	45
		Eric Singleton Jr. from Haynes King	Pass	2-14	43 51
i.		Avery Boyd from Haynes King	Pass	2-14	28
		Havnes King	Rush	2-10	26
i.		Jackson Hawes from Haynes King	Pass	3-10	33
-	Duke	Jamal Havnes	Rush	2-7	39
I I.	Duke	Jamai Haynes Malik Rutherford from Haynes King	Pass	2-7	39 24
		Chad Alexander	Rush	1-10	24
_	Nerth Origina				
	North Carolina	Chad Alexander	Rush	3-6	28
		Haynes King	Rush	1-10	20*
		Jamal Haynes	Rush	1-10	37
		Luke Harpring from Haynes King	Pass	2-5	27
i.	N.L. D.	Jamal Haynes	Rush	2-3	68*
	Notre Dame	Jackson Hawes from Zach Pyron	Pass	3-7	20
		Avery Boyd from Zach Pyron	Pass	1-10	25
		Abdul Janneh from Zach Pyron	Pass	1-10	60
).		Zach Pyron	Rush	4-10	20
		Bailey Stockton from Zach Pyron	Pass	4-7	22
)	Virginia Tech	Eric Singleton Jr. from Aaron Philo	Pass	3-15	22
		Eric Singleton Jr. from Aaron Philo	Pass	1-10	57
		Malik Rutherford from Aaron Philo	Pass	1-10	21
		Isiah Canion from Aaron Philo	Pass	2-8	21
		Avery Boyd from Aaron Philo	Pass	1-10	24
	Miami (Fla.)	Jamal Haynes	Rush	2-11	65
		Chad Alexander	Rush	2-9	21
		Haynes King	Rush	1-10	30
Ι.		Bailey Stockton from Aaron Philo	Pass	3-18	27

	PONENT BIG OPPONENT	i PLAYS (20+ YARDS) PLAYER(S)	PLAY	* Touchd Down-Dist	
-	Florida State				YDS
1. 2.	FIUITUA State	L. Toafili L. Toafili, from D. I. Lliagololoi	Rush Pass	1-10 3-5	28* 21
∠. 3.		L. Toafili. from D.J. Ulagalelei			
	0 1 01 1	J. Douglas from D.J. Uiagalelei	Pass	4-7	20
4.	Georgia State	S. Wilkerson	Rush	2-10	41
5.		T. Williams from C. Veilleux	Pass	4-2	24
6.		F. Brock	Rush	2-3	23
7.		D. Fleming from C. Veilleux	Pass	1-10	24*
8.		M. Dukes	Rush	1-15	21
9.		D. Fleming from C. Veilleux	Pass	1-10	28
10.	Syracuse	W. Nixon from K. McCord	Pass	2-4	20
11.		L. Allen from K. McCord	Pass	3-10	28
12.		T. Pena from K. McCord	Pass	1-10	21
13.		T. Pena from K. McCord	Pass	3-15	32
14.		O. Gadsdden from K. McCord	Pass	1-10	32
15.		O. Gadsdden from K. McCord	Pass	3-2	20*
16.		U. Hatcher from K. McCord	Pass	1-20	30
17.		L. Allen	Rush	2-6	24
18.	VMI	O. Sweeney from B. Hammonds	Pass	1-10	34
19.	Louisville	J. Brooks from T. Shough	Pass	1-10	42
20.		C. Bell from T. Shough	Pass	2-10	37*
21.		C. Bell from T. Shough	Pass	3-9	45
22.		J. Brooks from T. Shough	Pass	2-10	57*
23.	Duke	E. Pancol from M. Murphy	Pass	3-4	26
24.		E. Pancol from M. Murphy	Pass	1-10	30*
25.		S. Thomas	Rush	2-11	20
26.		S. Hagans from M. Murphy	Pass	1-10	65*
27.	North Carolina	K.Pavsour from J. Criswell	Pass	3-5	24
28.		J. Jones from J. Criswell	Pass	1-10	53
29.		O. Hampton	Rush	1-10	71
30.		J. Shipp from J. Criswell	Pass	1-10	22
31.		J. Criswell	Rush	1-10	20
32.	Notre Dame	J. Love from R. Leonard	Pass	1-10	25
33.		J.Greathousefrom R. Leonard	Pass	1-10	28
34.		J. Love	Rush	1-10	23
35.	Virginia Tech	B. Gosnell from K. Drones	Pass	1-10	31
36.	virginia room	B. Gosnell from K. Drones	Pass	1-10	20
37.		B. Tuten	Rush	1-10	41
38.		S. Gosnell from K. Drones	Pass	1-10	28
<u>39</u> .	Miami (Fla.)	E. Arroyo from C. Ward	Pass	2-9	74*
39. 40.	iviidHii (Fid.)	X. Restrepo from C. Ward	Pass Pass	2-9 2-6	21
40.		J. George from C. Ward	Pass Pass	2-0 1-10	23
41.			Pass Pass	1-10	23 22
		J. George from C. Ward			
43.		X. Restrepo from C. Ward	Pass	1-10	38

RUSH/CATCH	20-29	30-39	40-49	50-59	60-69	70-79	80-89	90-99	TOTAL
Haynes King	6 (6/0)	1(1/0)	-	-	-	-	-	-	7
Jamal Haynes	-	4 (4/0)	-	-	2 (2/0)	-	-	-	6
Malik Rutherford	3 (0/3)	1 (0/1)	2 (0/2)	1 (0/1)	-	-	-	-	6
Avery Boyd	5 (0/5)	1 (0/1)	-	-	-	-	-	-	5
Eric Singleton Jr	1(0/1)	1 (1/0)	1 (0/1)	3 (0/3)	-	-	-	-	4
Chase Lane	2 (0/2)	1 (0/1)	-	-	-	-	-	-	3
Chad Alexander	3 (3/0)	-	-	-	-	-	-	-	3
Anthony Carrie	1 (1/0)	1 (1/0)	-	-	-	-	-	-	3 3 2 2
Jackson Hawes	1(0/1)	1 (0/1)	-	-	-	-	-	-	2
Leo Blackburn	1 (0/1)	-	-	-	-	-	-	-	1
Chris Elko	-	-	1(0/1)	-	-	-	-	-	1
Luke Harpring	1 (0/1)	-	-	-	-	-	-	-	1
Zach Pyron	1(1/0)	-	-	-	-	-	-	-	1
Abdul Janneh	-	-	-	-	1 (0/1)	-	-	-	1
Bailey Stockton	2 (0/2)	-	-	-	-	-	-	-	2
Isiah Canion	1(0/1)	-	-	-	-	-	-	-	1
Totals	28 (11/17)	11 (7/4)	4 (0/4)	4 (0/4)	3 (2/1)	-	-	-	50
Opponents	26 (7/19)	7 (0/7)	4 (2/2)	2 (0/2)	1 (0/1)	2 (1/1)	-	-	43
PASSING	20-29	30-39	40-49	50-59	60-69	70-79	80-89	90-99	TOTAL
Haynes King	8	4	3	3	-	-	-	-	18
Aaron Philo	5	-	1	1	-	-	-	-	7
Zach Pyron	4	-	-	-	1	-	-	-	5
Totals	17	4	4	4	1	-	-	-	30
Opponents	18	7	1	1	1	1	-	-	29

П

Gr –

BIG PLAYS

THE LAST TIME IT HAPPENED ...

TEAM

IEAW		ODDONENT
Coored EO Deinte	GEORGIA TECH	OPPONENT
Scored 50 Points	Sept. 14, 2024 vs. VMI (59)	Nov. 20, 2021 by No. 6 Notre Dame (55)
Scored 50 Points, ACC Game	Nov. 28, 2020 vs. Duke (56)	Oct. 2, 2021 by Pitt (52)
Scored 35 Points, Half	Sept. 14, 2024 vs. VMI (38/1st)	Nov. 20, 2021 by No. 6 Notre Dame (45/1st)
Scored 28 Points, Quarter	Sept. 1, 2023 vs. Louisville (28/2nd)	Oct. 17, 2020 by No. 1 Clemson (2nd/35)
Scored 0 Points	Sept. 10, 2022 vs. No. 20/17 Ole Miss	Sept. 1, 2018 by Alcorn State
Scored 0 Points, Half	Oct. 7, 2023 vs. No. 17 Miami (Fla.)	Sept. 14, 2024 by VMI (1st)
Overcame 10-Point Deficit, Win	Dec. 22, 2023 vs. UCF (17-3)	Sept. 1, 2023 by Louisville (28-13)
Overcame 10-Point Halftime Deficit, Win	Nov. 19, 2022 vs. No. 13/11 North Carolina (17-7)	Sept. 1, 2023 by Louisville (28-13)
40-Point Margin of Victory	Sept. 14, 2024 vs. VMI (59-7)	Sept. 10, 2022 by No. 20/17 Ole Miss (42-0)
30-39-Point Margin of Victory	Sept. 9, 2023 vs. South Carolina State (48-13)	Sept. 5, 2022 by No. 4 Clemson (41-10)
Scored 30 Points or more, Loss	Nov. 13, 2021 vs. Boston College (30)	Oct. 12, 2024 by North Carolina (34)
Scored fewer than 10 Points, Win	Nov. 11, 2006 at North Carolina (7-0)	Dec. 2, 2006 by Wake Forest (9-6)
7 Touchdowns	Sept. 14, 2024 vs. VMI (8)	Nov. 20, 2021 by No. 6 Notre Dame (7)
0 Touchdowns	Oct. 26, 2024 at Virginia Tech	Sept. 1, 2018 by Alcorn State
5+ Rushing Touchdowns	Oct. 12, 2024 at North Carolina (5)	Sept. 16, 2023 by No. 17/19 Ole Miss (5)
4+ Passing Touchdowns	Sept. 14, 2024 vs. VMI (4)	Oct. 23, 2021 by Virginia (4)
Interception Return for TD	Oct. 20, 2022 vs. Virginia; LaMiles Brooks (37 yards)	Oct. 19, 2024 by No. 12/11 Notre Dame; A. Shuler (36 yards
	(Brennan Armstrong pass)	(Zach Pyron pass)
Fumble Return for TD	Nov. 6, 2021 at Miami (Fla.); Jaylon King (40 yds)	Sept. 21, 2024 by No. 19/20 Louisville; Ramon Puryear (0 yds)
Punt Return for TD	Sept. 10, 2009 vs. Clemson; Jerrard Tarrant (85 yards)	Oct. 12, 2024 by North Carolina; Alijah Huzzie (69 yards)
Blocked Punt Return for TD	Sept. 27, 1997 vs. Clemson	Sept. 24, 2022 by UCF
	Block: Ajenavi Eziemefe; Rec: Djay Jones	Block: Jarvis Ware; Rec: Quadric Bullard
Kickoff Return for TD	Nov. 13, 2021 vs. Boston College;	Sept. 8, 2018 by USF; Terrence Horne (98 yards)
	Jahmyr Gibbs (98-yard return)	Sept. 8, 2018 by USF; Terrence Horne (97 yards)
2 Non-Offensive TDs	Nov. 8, 2014 at NC State (INT return, fumble return)	Sept. 21, 2024 by No. 19/20 Louisville (FG Block return; Fumble return)
4 Field Goals Made	Oct. 1, 2022 at No. 24 Pitt (4)	Oct. 30, 2021 by Virginia Tech (4)
3 Field Goals Missed	Sept. 4, 2021 vs. Northern Illinois (3)	Oct. 19, 2019 by Mignia (3)
		Nov. 17, 2007 by North Carolina (5)
5 Field Goals Attempted	Dec. 31, 2011 vs. Utah (5)	
50-yard Field Goal Made	Oct. 26, 2024 at Virginia Tech (Aidan Birr, 51 yards)	Oct. 12, 2024 by North Carolina (Noah Burnette, 50 yards)
Missed PAT	Oct. 21, 2023 by Boston College	Nov. 18, 2023 by Syracuse
Missed more than 1 PAT	Nov. 3, 2012 at Maryland (2)	Nov. 5, 1977 by Notre Dame (2)
Made 2-Point Conversion	Oct. 28, 2023 vs. No. 17 UNC (M. Rutherford from H. King)	Aug. 24, 2024 by Florida State (B. Courtney rush)
Failed 2-Point Conversion	Oct. 29, 2024 vs. No. 12/11 Notre Dame	Nov. 9, 2024 by No. 4 Miami (C. Ward pass failed)
	(Zach Pyron pass failed)	
Two+ 2-Point Conversions Att.	Nov. 5, 2022 at Virginia Tech (2, 2 failed)	Nov. 11, 2017 by No. 17 Virginia Tech (2, 2 failed)
Defensive Extra Point Scored	Nov. 6, 2021 at Miami (Fla.)	None recorded
	Juanyeh Thomas 100-yard INT return (Tyler Van Dyke pass)	
Recorded Safety	Sept. 21, 2024 at No. 19/20 Louisville	Nov. 28, 2020 by Duke
	QB (Tyler Shough) fell in endzone	GT fumbled a punt return into the endzone
Blocked Field Goal	Oct. 26, 2024 at Virginia Tech	Oct. 29, 2024 by No. 12/11 Notre Dame
	Zeek Biggers blocked John Love's attempt	Bryce Young blocked Aidan Birr's attempt
Blocked PAT	Nov. 5, 2022 at Virginia Tech (D'Quon Douse)	Oct. 23, 2021 at Virginia (N. Taylor)
Blocked Punt	Sept. 7, 2024 at Syracuse	Sept. 24, 2022 by UCF
	Amontrae Bradford blocked punt of J.Stonehouse	Jarvis Ware blocked punt of David Shanahan
Blocked 2 Kicks/Punts	Sept. 7, 2024 at Syracuse (field goal/punt)	Sept. 5, 2022 by No. 4 Clemson (2 punts)
30+ First Downs	Sept. 14, 2024 vs. VMI (30)	Oct. 29, 2022 by Florida State (32)
10 (or fewer) First Downs	Nov. 27, 2021 vs. No. 1 Georgia (9)	Sept. 14, 2024 by VMI (5)
500-599 Yards Total Offense	Oct. 12, 2024 at North Carolina (505)	Sept. 7, 2024 by Syracuse (515)
600+ Yards Total Offense	Oct. 28, 2023 vs. No. 17 North Carolina (635)	Oct. 29, 2022 by Florida State (642)
< 200 Yards Total Offense	Nov. 16, 2019 vs. Virginia Tech (134)	Sept. 14, 2024 by VMI (104)
< 100 Yards Total Offense	Nov. 18, 1961 at Alabama (96)	Oct. 9, 2004 by Maryland (82)
300+ Yards Total Offense, Half	Sept. 14, 2024 vs. VMI (363/1st)	Sept. 7, 2024 by Syracuse (334/1st)
< 50 Yards Total Offense, Half	Oct. 29, 2022 at Florida State (24/1st)	Sept. 14, 2024 by VMI (35/1st)
90 Offensive Plays	Sept. 4, 2017 vs. No. 25/24 Tennessee (20T) (96)	Oct. 9, 2021 by Duke (91)
50 (or fewer) Offensive Plays	Nov. 2, 2019 vs. Pitt (50)	Sept. 21, 2024 by No. 19/20 Louisville (46)
300-399 Yards Rushing	Oct. 12, 2024 at North Carolina (371)	Oct. 21, 2023 by Boston College (308)
400+ Yards Rushing	Nov. 3, 2018 at North Carolina (461)	Aug. 29, 2019 by No. 1 Clemson (411)
50 Yards (or less) Rushing	Nov. 27, 2004 at Georgia (24)	Sept. 14, 2024 by VMI (12)
		Nov. 2, 2013 by Pittsburgh (-5)
0 Yards (or less) Rushing	1968 (two times – vs. Notre Dame and Navy)	
60+ Rushing Attempts	Oct. 25, 2018 at Virginia Tech (78)	Sept. 10, 2022 by No. 20/17 Ole Miss (62)
60+ Rushing Attempts 30 (or fewer) Rushing Attempts	Oct. 25, 2018 at Virginia Tech (78) Oct. 29, 2024 vs. No. 12/11 Notre Dame (29)	Sept. 10, 2022 by No. 20/17 Ole Miss (62) Nov. 9, 2024 by No. 4 Miami (24)
60+ Rushing Attempts	Oct. 25, 2018 at Virginia Tech (78)	Sept. 10, 2022 by No. 20/17 Ole Miss (62)

THE LAST TIME IT HAPPENED ...

ТЕАМ		
	GEORGIA TECH	OPPONENT
40+ Pass Attempts	Oct. 26, 2024 at Virginia Tech (48)	Sept. 7, 2024 by Syracuse (46)
10 (or fewer) Pass Attempts	Nov. 17, 2018 vs. Virginia (OT) (8)	Sept. 14, 2019 by The Citadel (4)
Threw 3 Interceptions	Nov. 11, 2023 at Clemson (4)	Oct. 7, 2023 by No. 17 Miami (Fla.) (3)
300-399 Yards Passing	Sept. 21, 2024 at No. 19/20 Louisville (312)	Nov. 9, 2024 by No. 4 Miami (348)
400+ Yards Passing	Nov. 10, 2001 at Virginia (486)	Oct. 17, 2020 by No. 1 Clemson (500)
100 (or less) Yards Passing	Nov. 9, 2024 vs. No. 4 Miami (99)	Sept. 14, 2024 by VMI (92)
Completed 70 Percent of Passes	Sept. 14, 2024 vs. VMI (.719, 23-of-32)	Oct. 29, 2024 by. No. 12/11 Notre Dame (.700, 21-of-30)
5+ Fumbles	Oct. 13, 2018 vs. Duke (6)	Oct. 25, 2014 by Pittsburgh (7)
4+ Fumbles Lost	Sept. 23, 2017 vs. Pittsburgh (4)	Nov. 28, 2020 by Duke (4)
5 Turnovers	Sept. 26, 2020 vs. Syracuse (5)	Sept. 23, 2023 by Wake Forest (5)
0 Turnovers	Nov. 9, 2024 vs. No. 4 Miami	Oct. 26, 2024 by Virginia Tech
10 Penalties	Sept. 23, 2023 at Wake Forest (14)	Nov. 18, 2023 by Syracuse (12)
2 (or fewer) Penalties	Sept. 16, 2023 at No. 17/19 Ole Miss (0)	Aug. 24, 2024 by No. 10 Florida State (1)
100+ Penalty Yards	Sept. 23, 2023 at Wake Forest (142)	Sept. 30, 2023 (113)
10 (or fewer) Penalty Yards	Oct. 14, 2017 vs. No. 11/10 Miami (6)	Aug. 24, 2024 by No. 10 Florida State (10)
10 Punts	Oct. 20, 2022 vs. Virginia (10)	Oct. 26, 2024 by Virginia Tech (10)
0 Punts	Sept. 9, 2023 vs. South Carolina State	Oct. 29, 2022 by No. 10 Florida State
10 Third-Down Conversions	Sept. 16, 2023 at No. 17/19 Ole Miss (11)	Sept. 7, 2024 by Syracuse (10)
2+ Fourth-Down Conversions	Oct. 29, 2024 vs. No. 12/11 Notre Dame (3-of-5)	Oct. 29, 2024 by No. 12/11 Notre Dame (3-of-4)
4 Fourth-Down Attempts	Oct. 26, 2024 at Virginia Tech (1-of-5)	Nov. 9, 2024 by No. 4 Miami (1-of-4)
37:00 or higher TOP	Oct. 5, 2024 vs. Duke (39:27)	Sept. 30, 2023 by Bowling Green (42:45)
15 Tackles for Loss	Sept. 1, 2007 at Notre Dame (19)	None Recorded
10 Sacks	Oct. 9, 1993 vs. Maryland (11)	None Recorded
5 Players to Score TD	Sept. 14, 2024 vs. VMI (7)	Nov. 11, 2023 by Clemson (6)
4 Players to Rush for TD	Oct. 9, 2020 vs. Louisville (4)	Sept. 16, 2023 by No. 17/19 Ole Miss (4)
3 Players to Catch TD Pass	Sept. 14, 2024 vs. VMI (4)	Nov. 11, 2023 by Clemson (4)
2 Players to Throw TD Pass	Nov. 9, 2024 vs. No. 4 Miami	Sept. 5, 2022 by No. 4 Clemson
	(1 - Haynes King; 1 - Aaron Philo)	(1- DJ Uiagalelei; 1 - Cade Klubnik)
15-Play+ Touchdown Drive	Nov. 9, 2024 vs. No. 4 Miami (17)	Aug. 24, 2024 by No. 10 Florida State (15)
8-Minute+ Touchdown Drive	Nov. 9, 2024 vs. No. 4 Miami (10:45)	Oct. 29, 2024 by No. 12/11 Notre Dame (8:00)
90-Yard+ Touchdown Drive	Nov. 12, 2022 vs. Miami (99)	Dec. 22, 2023 by UCF (98)
1-Play Touchdown Drive	Aug. 31, 2024 vs. Georgia State	Oct. 5, 2024 by Duke
	(M. Rutherford from H. King - 52-yd pass)	(S. Hagans from M. Murphy - 65-yd pass)
TD on First Offensive Play of Game	Sept. 30, 2023 vs. Bowling Green	Nov. 19, 2022 by No. 11/13 North Carolina
	(E. Singleton 53-yd pass from H. King)	(E. Green 80-yd rush)
Won an Overtime Game	Oct. 8, 2022 vs. Duke (OT) (23-20)	Sept. 14, 2019 by The Citadel (OT) (27-24)
Game Won on Final Play	Aug. 24, 2024 vs. Florida State (Dublin, Ireland)	Sept. 14, 2019 by The Citadel
	(Aidan Birr 44-yard FG)	(37-yard FG in overtime)

BOTH TEAMS COMBINED

90 Points	Oct. 5, 2018 at Louisville (97) (66-31)	6 Field Goals	Nov. 17, 2018 vs. Virginia (OT) (6)
100+ Rushing Attempts	Oct. 9, 2021 at Duke (101)	5 Fumbles Lost	Sept. 23, 2017 vs. Pittsburgh (5)
20 (or fewer) Points	Nov. 28, 2015 vs. Georgia (20) (13-7)	4 Field Goals Missed	Oct. 20, 2012 vs. Boston College (4)
60 (or fewer) Rushing Att.	Sept. 9, 2006 vs. Samford (51)	10 Turnovers	Nov. 17, 1990 at Wake Forest (10)
10 (or fewer) Points	Nov. 11, 2006 at North Carolina (7) (7-0)	8 Field Goals Att.	Nov. 17, 2007 vs. North Carolina (8)
700+ Yards Passing	Oct. 2, 2021 by Pitt (758)	0 Turnovers	Sept. 7, 2024 at Syracuse
50 Points in a Half	Oct. 2, 2021 by Pitt (56)	50 First Downs	Oct. 28, 2023 vs. No. 17 North Carolina (54)
150 (or fewer) Passing Yds.	Nov. 3, 2012 at Maryland (146)	20 Penalties	Oct. 29, 2022 at Florida State (22)
0 Points in a Half	Nov. 11, 2006 at North Carolina (2nd)	25 (or fewer) First Downs	Oct. 18, 2008 at Clemson (24) (12-12)
50 Pass Completions	Sept. 7, 2024 at Syracuse (61)	5 (or fewer) Penalties	Aug. 24, 2024 vs No. 10 Florida State (4)
30 Points in a Quarter	Oct. 28, 2023 vs. No. 17 North Carolina (38/2nd)	1,000+ Yards Total Offense	Oct. 28, 2023 vs. No. 17 North Carolina (1,212)
20 (or fewer) Completions	Sept. 14, 2019 vs. The Citadel (8)	200 Penalty Yards	Oct. 29, 2022 at Florida State (211)
10+ Touchdowns	Oct. 28, 2023 vs. No. 17 North Carolina (12)	500 Yds (or fewer) Total Off.	Oct. 22, 2011 at Miami (473)
90 Pass Attempts	Oct. 26, 2002 vs. Virginia (101)	25 (or fewer) Penalty Yards	Oct. 22, 2011 at Miami (15)
0 Touchdowns	Dec. 2, 2006 vs. Wake Forest	160+ Offensive Plays	Sept. 19, 2020 vs. No. 14 UCF (173)
30 (or fewer) Pass Att.	Sept. 14, 2019 vs. The Citadel (17)	15+ Punts	Oct. 26, 2024 at Virginia Tech)17)
5 Touchdowns in a Quarter	Oct. 28, 2023 vs. No. 17 North Carolina (5/2nd)	120 (or fewer) Off. Plays	Sept. 21, 2024 at No.19/20 Louisville (115)
5 Passes Intercepted	Nov. 11, 2023 at Clemson (5)	0 Punts	Dec. 5, 2009 vs. Clemson
8 Touchdowns in a Half	Oct. 2, 2021 by Pitt (8/1st)	600+ Yards Rushing	Oct. 28, 2023 vs. No. 17 North Carolina (615)
10 Fumbles	Oct. 13, 2018 vs. Duke (10)	10 Sacks	Nov. 10, 2007 at Duke (10)
		150 (or fewer) Rushing Yds.	Nov. 19, 2005 at Miami (150)

C	7	
C	رح	٢


GAINE TT VS. NU STATE • THURSDAT, NUV. 21		
THE LAST TIME IT HAPPENED		
INDIVIDUAL		
	GEORGIA TECH	OPPONENT
30+ Rushing Attempts	Oct. 25, 2018 at Virginia Tech, Tobias Oliver (40)	Nov. 6, 2021 by Miami (Fla.), Jaylan Knighton (32)
150-199 Yards Rushing	Oct. 12, 2024 at North Carolina, Jamal Havnes (170)	Nov. 25, 2023 by No. 1 Georgia, Kendall Milton (156)
200+ Yards Rushing	Oct. 25, 2018 at Virginia Tech, Tobias Oliver (215)	Aug. 29, 2019 by No. 1 Clemson, Travis Etienne (205)
50+ Pass Attempts	Oct. 6, 2005 vs. NC State, Reggie Ball (53)	Oct. 5, 2019 by North Carolina, Sam Howell (51)
40+ Pass Attempts	Sept. 16, 2023 vs. No. 17/19 Ole Miss, Haynes King (41)	Oct. 1, 2022 by No. 24 Pitt, Kedon Slovis (45)
25+ Pass Completions	Sept. 7, 2024 at Syracuse, Kyle McCord (32), Haynes King (29	
Threw 3 Interceptions	Nov. 11, 2023 at Clemson, Haynes King (4)	Oct. 7, 2023 by No. 17 Miami (Fla.), Tyler Van Dyke (3)
300-399 Yards Passing	Sept. 30, 2023 vs. Bowling Green, Haynes King (348)	Sept. 7, 2024 at Syracuse, Kyle McCord (381)
400+ Yards Passing	Nov. 10, 2001 at Virginia, George Godsey (486)	Oct. 17, 2020 by No. 1 Clemson, Trevor Lawrence (404)
Rushed & Passed for 100+ Yds.	Oct. 12, 2024 at North Carolina, Haynes King (107/127)	Oct. 21, 2023 vs. Boston College, Haynes King (128/255)
Rushed & Received for 100+ Yds.	Nov. 14, 2013 at Clemson	Oct. 30, 1997 by North Carolina
	Robert Godhigh (126/203)	J. Linton (138/137)
200 200 Vorda Tatal Offense		Sept. 7, 2024 at Syracuse, Kyle McCord (391)
300-399 Yards Total Offense	Oct. 19, 2024 vs No. 12/11 Notre Dame, Zach Pyron (314)	
400+ Yards Total Offense	Oct. 29, 2016 vs. Duke, Justin Thomas (459)	Oct. 6, 2012 by Clemson, Tajh Boyd (460)
10+ Receptions	Oct. 7, 2006 vs. Maryland, Calvin Johnson (10)	Oct. 7, 2023 by No. 17 Miami (Fla.), Xavier Restrepo (12)
100-199 Yards Receiving	Sept. 21, 2024 at No. 19/20 Louisville, Malik Rutherford (113)	Sept. 21, 2024 by No. 19/20 Louisville, Ja'Corey Brooks (125)
200+ Yards Receiving	Oct. 4, 2008 vs. Duke, Demaryius Thomas (230)	Nov. 6, 2021 by Miami (Fla.), Charleston Rambo (210)
4+ Touchdowns Scored	Sept. 4, 2017 vs. No. 25/24 Tennessee (20T)	Sept. 4, 2017 by No. 25/24 Tennessee (20T)
	TaQuon Marshall (5)	John Kelly (4)
3+ Touchdowns Rushing	Sept. 10, 2022 vs. Western Carolina	Nov. 13, 2021 by Boston College
	Dontae Smith (3)	Phil Jurkovec (3)
3+ Touchdowns Receiving	Sept. 11, 2004 vs. Clemson, Calvin Johnson (3)	Nov. 29, 2008 by Georgia, Mohamed Massaquoi (3)
I+ Touchdowns Passing	Oct. 28, 2023 vs. No. 17 North Carolina, Haynes King (4)	Nov. 11, 2023 by Clemson, Cade Klubnik (4)
Rushing & Receiving TDs	Nov. 18, 2023 vs. Syracuse, Jamal Haynes (1/1)	Oct. 14, 2017 by No. 11/10 Miami, Travis Homer (1/1)
Rushing & Passing TDs	Sept. 14, 2024 vs. VMI, Zach Pyron (2/1)	Nov. 16, 2019 by Virginia Tech, Hendon Hooker (1/2)
Passing & Receiving TDs	Nov. 17, 2007 vs. North Carolina	Nov. 18, 2017 by Duke
	Taylor Bennett (1/1)	Shaun Wilson (1/2)
3 Field Goals	Dec. 22, 2023 vs. UCF	Sept. 1, 2023 by Louisville
	Aidan Birr (3-of-3)	Brock Travelstead (4-of-4)
4+ Field Goals	Oct. 1, 2022 at No. 24 Pitt	Sept. 1, 2023 by Louisville
	Gavin Stewart (4-of-4)	Brock Travelstead (4-of-4)
5 Field Goal Attempts	Sept. 1, 2007 vs. Notre Dame	Oct. 30, 2021 by Virginia Tech
	Travis Bell (5)	John Parker Romo (5)
Made a 50-yard Field Goal	Oct. 26, 2024 at Virginia Tech (Aidan Birr, 51 yards)	Oct. 12, 2024 by North Carolina (Noah Burnette, 50 yards)
Attempted a 60-yard Field Goal	Sept. 4, 2021 vs. Northern Illinois	Nov. 17, 2007 by North Carolina
Allempleu a bo-yalu Fielu duai	Gavin Stewart (60/miss)	Connor Barth (63/miss)
10 Davida		
10+ Punts	Oct. 20, 2022 vs. Virginia, David Shanahan (10)	Oct. 26, 2024 by Virginia Tech Peter Moore (10)
60-69 yard Punt	Sept. 7, 2024 at Syracuse, David Shanahan (61)	Nov. 19, 2022 by No. 13/11 North Carolina, Ben Kiernan (60)
70-yard+ Punt	Oct. 9, 2021 at Duke	Sept. 4, 2017 by No. 25/24 Tennessee (20T)
	David Shanahan (71)	Trevor Daniel (70)
100+ Punt Return Yards	Aug. 31, 2002 vs. Vanderbilt, Kelley Rhino (110)	None recorded
70-89 yard Punt Return	Sept. 10, 2009 vs. Clemson	Sept. 23, 2017 by Pittsburgh
	Jerrard Tarrant (85 TD)	Quadree Henderson (80 TD)
Punt Return for a Touchdown	Sept. 10, 2009 vs. Clemson, Jerrard Tarrant	Oct. 12, 2024 by North Carolina (Alijah Huzzie)
90-yard+ Kickoff Return	Nov. 24, 2018 at No. 5 Georgia	Sept. 8, 2018 by USF
	Juanyeh Thomas (100 TD)	Terrence Horne (98 TD, 97 TD)
Kickoff Return for a Touchdown	Nov. 13, 2021 vs. Boston College	Sept. 8, 2018 by USF
	Jahmyr Gibbs (98 TD)	Terrence Horne (98 TD, 97 TD)
70-yard+ Interception Return	Aug. 31, 2013 vs. Elon, Tyler Marcordes (95)	Nov. 12, 2022 by Miami, Kamren Kinchens (99)
15+ Tackles	Nov. 5, 2022 at Virginia Tech, Charlie Thomas (16)	Oct. 13, 2018 by Duke, Joe Giles-Harris (15)
3.0+ Sacks	Sept. 23, 2023 at Wake Forest, Kyle Kennard (4.0)	Oct. 12, 2019 by Duke, Victor Dimukeje (3.0)
2+ Interceptions	Sept. 11, 2021 vs. Kennesaw State. Charlie Thomas (2)	Oct. 21, 2023 by Boston College, Elijah Jones (2)
2+ Fumble Recoveries	Oct. 5, 2018 at Louisville, Charlie Thomas (2)	Nov. 21, 2019 by NC State, Larrell Murchison (2)
2+ Forced Fumbles	Nov. 18, 2023 vs. Syracuse, Paul Moala (2)	Nov. 20, 2021 by No. 6 Notre Dame, Isaiah Foskey (2)
L	100%. 10, 2020 VS. 09100030, 1 aut Moala (2)	1000.20, 2021 by 100.010000 datte, isalatti 0000 (2)

TWO PLAYERS

GEORGIA TECH	OPPONENT
Oct. 12, 2024 at North Carolina	Oct. 21, 2023 by Boston College
Jamal Haynes (170) and Haynes King (107)	Kye Robichaux (165) and Thomas Castellanos (128)
Sept. 10, 2005 vs. North Carolina	Dec. 22, 2023 by UCF
Damarius Bilbo (131) and Calvin Johnson (114)	RJ Harvey (120) and Javon Baker (173)
Sept. 8, 2018	Oct. 29, 2022 by Florida State
TaQuon Marshall (113) and Clinton Lynch (111)	Trey Benson (111) and Johnny Wilson (111)
Oct. 12, 2024 at North Carolina	Oct. 21, 2023 by Boston College
Jamal Haynes and Haynes King (277)	Kye Robichaux and Thomas Castellanos (290)
Jan. 1, 2007 vs. West Virginia	Oct. 23, 2021 by Virginia
Calvin Johnson and James Johnson (254)	Dontayvion Wicks and Keytaon Thompson (257)
Nov. 10, 2001 at Virginia	Oct. 26, 2013 by Virginia
Will Glover and Kerry Watkins (21)	Darius Jennings and Tim Smith (23)
	Oct. 12, 2024 at North Carolina Jamal Haynes (170) and Haynes King (107) Sept. 10, 2005 vs. North Carolina Damarius Bilbo (131) and Calvin Johnson (114) Sept. 8, 2018 TaQuon Marshall (113) and Clinton Lynch (111) Oct. 12, 2024 at North Carolina Jamal Haynes and Haynes King (277) Jan. 1, 2007 vs. West Virginia Calvin Johnson and James Johnson (254) Nov. 10, 2001 at Virginia

2024	GEORGIA	TECH	FOOTBALL	GAME	NOTES

GAME 11 vs. NC STATE • THURSDAY, NOV. 21



TEAM STATISTICS

	FSU	GT
First Downs		
Rushes-Yards		
Passing Yards	193	
Pass Comp-Att-Int	19-27-0	11-16-0
Total Offense		
Fumbles-Lost		
Penalties-Yards	1-10	
Punts-Yards (Avg./Net)		
Kickoffs-Yards (Avg./Net)		
Punt Returns (NoYdsTD)		
Kickoff Returns (NoYdsTD)	1-16-0	
Interceptions (NoYdsTD)		
Fumble Returns (NoYdsTD)		
Time of Possession		
Third-Down Conversions	5-of-12	5-of-9
Fourth-Down Conversions	2-of-3	0-of-0
Red-Zone Scores-Chances	1-1	
Sacks By (NoYds.)	0-0	
Field Goals		
Points Off Turnovers	0	0

INDIVIDUAL STATISTICS

RUSHING: FSU — Roydell Williams 12-38; Lawrance Toafili 8-32; Jaylin Lucas 2-13; Caziah Holmes 2-8; DJ Uiagalelei 6-7; Kam Davis 1-0

GT — Jamal Haynes 11-75; Haynes King 14-64; Chad Alexander 7-41; Eric Singleton Jr. 1-10; Malik Rutherford 1-9; Zach Pyron 1-1

PASSING: FSU — DJ Uiagalelei 19-27-0, 193

GT — Haynes King 11-16-0, 146

RECEIVING: FSU — Ja'Khi Douglas 4-55; Malik Benson 4-39; Roydell Williams 3-32; Lawrance Toafili 3-25; Jalen Brown 2-11; Kentron Poitier 1-15; Kyle Morlock 1-12; Jaylin Lucas 1-5

GT — Malik Rutherford 4-66; Chase Lane 2-31; Eric Singleton Jr. 2-19; Jamal Haynes 2-16; Avery Boyd 1-14 INTERCEPTIONS: FSU — None

GT — None

FUMBLE RECOVERIES: FSU — None GT — None

FORCED FUMBLES: FSU - None

GT --- None

TACKLES FOR LOSS: FSU — Shyheim Brown 1.0-10; DJ Lundy 1.0-2; Daniel Jones/Blake Nichelson 1.0-3 GT — Kevin Harris II 1.0-4; Ahmari Harvey 1.0-3; Romello Height 1.0-3; Tah'J Butler 1.0-3; LaMiles Brooks 1.0-1; Taye Seymore 1.0-1; Kyle Efford/Clayton Powell-Lee 1.0-1 SACKS: FSU — None

GT — Kevin Harris II 1 0-4



Game 2 • Aug. 31, 2024 • Atlanta, Ga. • Bobby Dodd Stadium (40,113)

SCORING SUMMARY

30011110	301								
		1	2	3	4	F			
Georgia State		0	3	9	0	12			
Georgia Tech		7	7	14	7	35			
1st 3:01	GT	J.Haynes 1	yd rus	sh (A.Birr	kick),	6-20, 02	2:34		GSU 0 - GT 7
2nd 3:49	GSU	L. Rickmar	L. Rickman 21 yd FG, 16-87, 08:24						GSU 3 - GT 7
0:04	GT	H. King 2 y	H. King 2 yd rush (A.Birr kick), 11-75, 03:45						GSU 3 - GT 14
3rd 13:01	GT	E. Singletor	E. Singleton Jr 35 yd rush (A. Birr kick), 4-65, 01:59						GSU 3 - GT 21
11:19	GT	M. Rutherfo	M. Rutherford 52 yd pass from H. King (A. Birr kick), 1-52, 0:08						GSU 3 - GT 28
9:52	GSU	L.Rickman	L.Rickman 47 yd FG, 6-45, 01:27						GSU 6 - GT 28
3:42	GSU	D.Fleming :	24 yd	bass fror	n C.Vei	lleux (2 F	T failed), 9-68	04:08	GSU 12 - GT 28
4th 14:14	GT	A.Boyd 22	yd pa	ss from H	H.King	(A.Birr kie	ck), 9-75, 04:2	8	GSU 12 - GT 35

TEAM STATISTICS

	GSU	GT
First Downs	19	
Rushes-Yards		
Passing Yards	210	
Pass Comp-Att-Int	19-34-0	
Total Offense	360	
Fumbles-Lost	1-1	
Penalties-Yards		
Punts-Yards (Avg./Net)	3-138 (46/38.7)	
Kickoffs-Yards (Avg./Net)	4-255 (63.8/37.5)	
Punt Returns (NoYdsTD)		
Kickoff Returns (NoYdsTD)		
Interceptions (NoYdsTD)	1-0-0	0-0-0
Fumble Returns (NoYdsTD)	0-0-0	
Time of Possession	29:58	
Third-Down Conversions	3-of-12	
Fourth-Down Conversions	2-of-4	
Red-Zone Scores-Chances		
Sacks By (NoYds.)	0-0	
Field Goals	1-1	0-0
Points Off Turnovers	6	7

INDIVIDUAL STATISTICS

RUSHING: GSU — Freddie Brock 10-61; Sy'veon Wilkerson 8-43; Michel Dukes 3-25; Christian Veilleux 3-22; Jordan Ford 2-3; Tailique Williams 1--1; TEAM 2--3

GT — Jamal Haynes 17-84; Anthony Carrie 4-41; Eric Singleton Jr. 1-35; Haynes King 5-27; Chad Alexander 5-23; Zach Pyron 2-11

PASSING: GSU — Christian Veilleux 19-34-0, 210, 1 TD GT — Haynes King 24-29-1, 275, 2 TDs; Zach Pyron 1-1-0 -1

RECEIVING: GSU — Tailique Williams 5-47; Dorian Fleming 4-68, 1 TD; Ted Hurst 2-26; DJ Riles 2-16; Petey Tucker 2-15; Michel Dukes 2-10; Freddie Brock 1-15; Ja'Cyais Credle 1-13 GT — Malik Rutherford 7-131, 1 TD; Eric Singleton Jr. 4-43; Avery Boyd 4-27, 1 TD; Chase Lane 2-25; Jamal Haynes 2-12; Ryland Goede 1-16; Jackson Hawes 1-10; Bailey Stockton 1-9; Josh Beetham 1-6; Christian Leary 1-2; Anthony Carrie 1--1.

INTERCEPTIONS: GSU — Kenyatta Watson (1)

GT — None.

FUMBLE RECOVERIES: GSU — None GT — Zeek Biggers (1)

FORCED FUMBLES: GSU --- None

GT — None.

TACKLES FOR LOSS: GSU — Justin Abraham 1.0-1; Jyron Gilmore 1.0-3; Cam Williams 1.0-1; K.D. McDaniel 0.5-3; Gavin Pringle 0.5-3; Dorian Royal 0.5-2; Kevin Swint 0.5-2 GT — Trenilyas Tatum2.5-8; Rodney Shelley 2.0-2; LaMiles Brooks 1.0-2; Kyle Efford 1.0-1; Romello Height 0.5-1; Sylvain Youndjouen 0.5-1; Jordan van den Berg 0.5-0

SACKS: GSU — None GT — None.

2024 GEORGIA TECH FOOTBALL GAME NOTES

GAME 11 vs. NC STATE • THURSDAY, NOV. 2

						23	GEORGIA TEC	H 28
	1				SYF	RAC	USE	31
		C			2-0	1-0		
	Game	3.9	ent 7 2	0024	Svra	CUISA	N.Y. • JMA Wireless Do	me (39 550)
0.04				024	Jyra	GUSG;	N.I. • JMA WIICICSS DU	ille (39,550)
SU	UKING	SUN	IMARY				_	
Geor	aia Tach		1	2	3	4 17	F 28	
	gia Tech cuse		1 7 7	2 7 14	3 0 3	4 14 7	F 28 31	
Syrad	cuse	SVB	7 7	7 14	0 3	14 7	28 31	GT 0 - SYR 7
Syrad	cuse 12:21	SYR	7 7 T.Pena 11	7 14 yd pas	0 3 s from k	14 7 (.McCo	28 31 d (B.Denaburg kick), 7-75, 2:39	
Syrad 1st	cuse 12:21 7:52	GT	7 7 T.Pena 11 H.King 21	7 14 yd pass yd rush	0 3 s from k 1 (A.Birr	14 7 (.McCor kick), 1	28 31 d (B.Denaburg kick), 7-75, 2:39 0-75, 04:29	GT 7 - SYR 7
Syrad 1st	Cuse 12:21 7:52 12:27	GT SYR	7 7 T.Pena 11 H.King 21 T.Pena 11	7 14 yd pas yd rush yd pas	0 3 s from k 1 (A.Birr s from k	14 7 (.McCoi kick), 1 (.McCoi	28 31 d (B.Denaburg kick), 7-75, 2:39 0-75, 04:29 d (B.Denaburg kick), 7-70, 3:18	GT 7 - SYR 1 GT 7 - SYR 1
Syrad 1st	Cuse 12:21 7:52 12:27 6:19	GT SYR SYR	7 7 T.Pena 11 H.King 21 T.Pena 11 O.Gadsde	7 14 yd pas: yd rush yd pas: n II 20 y	0 3 s from k n (A.Birr s from k rd pass	14 7 (.McCoi kick), 1 (.McCoi from K.I	28 31 d (B.Denaburg kick), 7-75, 2:39 0-75, 04:29 d (B.Denaburg kick), 7-70, 3:18 McCord (B.Denaburg kick) 9-89,	GT 7 - SYR 1 GT 7 - SYR 1 4:18 GT 7 - SYR 2
Syrad 1st 2nd	Cuse 12:21 7:52 12:27	GT SYR SYR GT	7 7 T.Pena 11 H.King 21 T.Pena 11 O.Gadsde H.King 26	7 14 yd pass yd rush yd pass n ll 20 y 3 yd rush	0 3 s from k n (A.Birr s from k nd pass n (A.Birr	14 7 (.McCoi kick), 1 (.McCoi from K.I kick), 4	28 31 d (B.Denaburg kick), 7-75, 2:39 0-75, 04:29 d (B.Denaburg kick), 7-70, 3:18 McCord (B.Denaburg kick) 9-89, -75, 1:40	GT 7 - SYR 7 GT 7 - SYR 14 4:18 GT 7 - SYR 2 GT 14 - SYR 2
Syrad 1st 2nd 3rd	Cuse 12:21 7:52 12:27 6:19 4:39	GT SYR SYR	7 7 T.Pena 11 H.King 21 T.Pena 11 O.Gadsde H.King 26 B.Denabu	7 14 yd pas: yd rush yd pas: n ll 20 y g yd rush rg 33 yd	0 3 s from k a (A.Birr s from k d pass a (A.Birr d FG, 15	14 7 (.McCoi kick), 1 (.McCoi from K.I kick), 4 i-65, 6:	28 31 d (B.Denaburg kick), 7-75, 2:39 0-75, 04:29 d (B.Denaburg kick), 7-70, 3:18 McCord (B.Denaburg kick) 9-89, -75, 1:40 55	GT 7 - SYR 1 GT 7 - SYR 14 4:18 GT 7 - SYR 2 GT 14 - SYR 2 GT 14 - SYR 2 GT 14 - SYR 24
Syrad 1st	12:21 7:52 12:27 6:19 4:39 6:51	GT SYR SYR GT SYR	7 7 7 T.Pena 11 H.King 21 T.Pena 11 O.Gadsde H.King 26 B.Denabu O.Gadsde	7 14 yd pas: yd rush yd pas: n ll 20 y g yd rush rg 33 yc n ll 17 y	0 3 s from k 1 (A.Birr s from k rd pass 1 (A.Birr d FG, 15 rd pass	14 7 (.McCoi kick), 1 (.McCoi from K.I kick), 4 i-65, 6 from K.I	28 31 d (B.Denaburg kick), 7-75, 2:39 0-75, 04:29 d (B.Denaburg kick), 7-70, 3:18 McCord (B.Denaburg kick) 9-89, -75, 1:40	GT 7 - SYR 1 GT 7 - SYR 14 4:18 GT 7 - SYR 2 GT 14 - SYR 2 GT 14 - SYR 2 GT 14 - SYR 24

TEAM STATISTICS

	GT	SYR
First Downs		
Rushes-Yards		
Passing Yards		
Pass Comp-Att-Int		
Total Offense		
Fumbles-Lost		
Penalties-Yards		
Punts-Yards (Avg./Net)		
Kickoffs-Yards (Avg./Net)		
Punt Returns (NoYdsTD)		
Kickoff Returns (NoYdsTD)		
Interceptions (NoYdsTD)		
Fumble Returns (NoYdsTD)		
Time of Possession		
Third-Down Conversions		10-of-17
Fourth-Down Conversions	1-of-2	
Red-Zone Scores-Chances		
Sacks By (NoYds.)		
Field Goals		
Points Off Turnovers	0	0

INDIVIDUAL STATISTICS

RUSHING: GT — Haynes King 6-67; Jamal Haynes 11-35; Anthony Carrie 5-5; Eric Singleton Jr. 1-3; Zach Pyron 1-2

STR — LeQuint Allen 15-83; Will Nixon 9-38; Zeed Haynes 1-11; Kyle McCord 3-10; Trebor Pena 1--3 **PASSING:** GT — Haynes King 29-39-0, 266, 1 TD

SYR — Kyle McCord 32-46-0, 4 TDs

RECEIVING: GT — Malik Rutherford 7-38; Eric Singleton Jr. 5-86; Jamal Haynes 5-26; Avery Boyd 4-56; Chase Lane 3-27; Bailey Stockton 2-17; Jackson Hawes 2-13; Anthony Carrie 1-3

SYR — Oronde Gadsden II 6-93; Trebor Pena 5-88; Umari Hatcher 5-67; LeQuint Allen 5-47; Jackson Meeks 4-32; Zeed Haynes 4-27; Will Nixon 1-20; Dan Villari 1-7 INTERCEPTIONS: GT — None.

SYR — None.

FUMBLE RECOVERIES: GT — None

SYB — None

FORCED FUMBLES: GT - None.

SYR — None.

TACKLES FOR LOSS: GT — Kyle Efford 1.0-5; Syeed Gibbs 1.0-3; Jordan van den Berg 1.0-2 SYR — Fadil Diggs 2.0-4; Maraad Watson 0.5-1; Kevin Jobity Jr. 0.5-1 SACKS: FSU — None

GT — Kyle Efford 1.0-5





SCORING SUMMARY

		1	2	3	4	F			
VMI		C	0	0	7	7			
Geor	gia Tech	17	21	14	7	59			
1st	7:39	A. Birr 28 yd F	G, 8-50, 1	2:14					VMI 0 - GT 3
	4:52	M.Rutherford 3	35 yd pass	s from H	.King (A	A.Birr kick)	2-50, 0:41		VMI 0 - GT 10
	0:08	Z.Pyron 1 yd rush (A.Birr kick), 7-73, 3:13							VMI 0 - GT 17
2nd	11:04	Z.Pyron 1 yd ri	ush (A.Biri	kick), 6	6-55, 3:	:41			VMI 0 - GT 24
	1:49	E.Singleton, Jr.	14 yd pa	ss from	H.King	(A.Birr kicl	(), 4-42, 1:10)	VMI 0 - GT 31
	0:30	A.Boyd 33 yd	pass from	H.King	(A.Birr I	kick), 5-73	, 0:53		VMI 0 - GT 38
3rd	7:38	T.Maddox 3 yd rush (A.Birr kick), 5-60, 2:17							VMI 0 - GT 45
	1:32	L.Blackburn 24 vd pass from Z.Pyron (A.Birr kick), 3-40, 1:19							VMI 0 - GT 52
4th	6:37	E.Horne 2 yd p	ass from	B.Hamm	nonds ((Beck kic	<), 10-75, 9:5	55	VMI 7 - GT 52
	4:29	A.Carrie 2 yd r	ush (A.Bir	r kick), 7	'-65, 2	:05	,, ,		VMI 7 - GT 59

TEAM STATISTICS

	VMI	GT
First Downs	5	30
Rushes-Yards		
Passing Yards	92	382
Pass Comp-Att-Int	13-19-0	23-32-0
Total Offense		
Fumbles-Lost	1-1	0-0
Penalties-Yards	5-50	6-47
Punts-Yards (Avg./Net)	10-449 (44.9/38)	3-116 (38.7/38.7)
Kickoffs-Yards (Avg./Net)	2-71 (35.5/27.5)	10-648 (64.8/41)
Punt Returns (NoYdsTD)	1-0-0	7-69-0
Kickoff Returns (NoYdsTD)	1-14-0	2-16-0
Interceptions (NoYdsTD)	0-0-0	0-0-0
Fumble Returns (NoYdsTD)	0-0-0	1-0-0
Time of Possession	30:16	29:44
Third-Down Conversions	1-of-13	3-of-8
Fourth-Down Conversions	1-of-1	1-of-1
Red-Zone Scores-Chances	1-1	6-6
Sacks By (NoYds.)	0-0	3-23
Field Goals	0-0	1-1
Points Off Turnovers	0	3

INDIVIDUAL STATISTICS

RUSHING: VMI — JoJo Crump 5-16; Brady Hammonds 1-14; Hunter Rice 7-10; Aslin Shipe 2-2; Asa Locks 1-2; Cade Cox 4-1; Destin Moore 1--1; Luke Schalow 3--4; TEAM 1--5; Chandler Wilson 3--23 GT — Trelain Maddox 9-53, 1 TD; Anthony Carrie 4-37, 1 TD; Zach Pyron 4-25, 2 TDs; Jamal Haynes 7-19; Chad Alexander 4-18; Brody Rhodes 2-17; Eric Singleton Jr. 1-15; Daylon Gordon 2-5; Malik Rutherford 1-1

PASSING: VMI — Chandler Wilson 10-15-0, 51; Brady Hammonds 3-4-0, 41, 1 TD GT — Haynes King 17-22-0, 275, 3 TDs; Zach Pyron 3-5-0, 58, 1 TD; Aaron Philo 3-5-0, 49

RECEIVING: VMI — Ivan Thorpe 3-24; Hunter Rice 3-13; Ethen Horne 2-7, 1 TD; Owen Sweeney 1-34; Aslin Shipe 1-6; Julio DaSilva 1-5; Luke Schalow 1-2; Destin Moore 1-1 GT — Eric Singleton Jr. 5-102, 1 TD; Malik Rutherford 4-50, 1 TD; Chase Lane 2-54; Avery Boyd 2-36, 1 TD; Christian Leary 2-25; Bailey Stockton 2-24; Chris Elko 1-41; Leo Blackburn 1-24, 1 TD; Jackson Hawes 1-13; Luke Harpring 1-7; Jamal Havnes 1-5; Abdul Janneh 1-2

INTERCEPTIONS: VMI — None

GT — None.

FUMBLE RECOVERIES: VMI --- None

GT — Clayton Powell-Lee (1)

FORCED FUMBLES: VMI — None GT — Ahmari Harvey (1)

 TACKLES FOR LOSS: VMI — Dorien Starnes 1.0-7; Noel Innocent 1.0-4; Isaiah Grevious 1.0-1

 GT — Trenilyas Tatum 2.0-10; Sylvain Yondjouen 1.0-9; Tah'j Butler 1.0-5; Josh Robinson 1.0-5; Taye Seymore

 1.0-3; Kyle Efford 1.0-3; Syeed Gibbs 1.0-1; Jordan van den Berg 0.5-1; Romello Height 0.5-1; Kevin Harris

 0.5-1; Thomas Gore 0.5-0

SACKS: VMI — None GT — Trenilyas Tatum 1.0-9; Sylvain Yondjouen 1.0-9; Josh Robinson 1.0-5

31

GAME 11 vs. NC STATE • THURSDAY, NOV. 21



TEAM STATISTICS

	GT	LOU
First Downs	18	27
Rushes-Yards		
Passing Yards	312	269
Pass Comp-Att-Int	21-32-0	13-19-0
Total Offense	410	326
Fumbles-Lost	1-1	0-0
Penalties-Yards	6-44	7-69
Punts-Yards (Avg./Net)	2-113 (56.5/55)	2-95 (47.5/47)
Kickoffs-Yards (Avg./Net)	4-248 (62/39.5)	7-443 (63.3/39.7)
Punt Returns (NoYdsTD)	1-1-0	2-3-0
Kickoff Returns (NoYdsTD)		
Interceptions (NoYdsTD)	0-0-0	0-0-0
Fumble Returns (NoYdsTD)		
Time of Possession	31:50	28:10
Third-Down Conversions	4-of-15	2-of-9
Fourth-Down Conversions	3-of-5	1-of-1
Red-Zone Scores-Chances	2-3	1-1
Sacks By (NoYds.)	0-0	0-0
Field Goals	1-3	1-2
Points Off Turnovers	0	7

INDIVIDUAL STATISTICS

RUSHING: GT — Haynes King 14-58, 1 TD; Jamal Haynes 12-25, 1 TD; Trelain Maddox 8-14; Zach Pyron 1-2; Malik Rutherford 1-1; Avery Boyd 1--2

LOU — Donald Chaney Jr. 10-23; Tyler Shough 4-19; Keyjuan Brown 5-10; Isaac Brown 3-7; Duke Watson 2-4; TEAM 3--6

PASSING: GT — Haynes King 21-32-0, 312

LOU — Tyler Shough 13-19-0, 269, 2 TDs

RECEIVING: GT — Malik Rutherford 7-113; Eric Singleton Jr. 5-88; Chase Lane 4-22; Jackson Hawes 2-41; Avery Boyd 1-28; Jamal Haynes 1-11; Trelain Maddox 1-9

LOU — Ja'Corey Brooks 4-125, 1 TD; Chris Bell 2-82, 1 TD; Jamari Johnson 2-20; Donald Chaney Jr. 1-17; Mark Redman 1-12; Ahmari Huggins-Bruce 1-8; Isaac Brown 1-3; Jadon Thompson 1-2 INTERCEPTIONS: GT — None.

LOU — None.

FUMBLE RECOVERIES: GT --- None

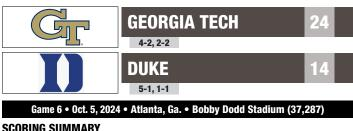
LOU — Ramon Puryear (1)

FORCED FUMBLES: GT --- None.

LOU — None.

TACKLES FOR LOSS: GT — Romello Height 1-3; Jackson Hamilton 1-2; Thomas Gore 1-2 LOU — Tramel Logan 2-2; Quincy Riley 1-9; Tahveon Nicholson 1-2; Antonio Watts 1-2; Thor Griffeth 1-1; Rene Konga 0.5-2; T.J. Quinn 0.5-2 SACKS: LOU — None

GT — None



301	IIMANI						
	1	2	3	4	F	-	
	0	7	7	0	14		
	7	3	0	14	24		
GT	Z.Pyron 2	yd rush	Duke 0 - GT 7				
GT	A.Birr 23 y	d FG, 1	Duke 0 - GT 10				
Duke	E.Pancol 2	0 yd pa	iss from	n M.Mur	phy (T.Peli	ino kick), 7-50, 02:4	48 Duke 7 - GT 10
Duke	S.Hagans 6	S.Hagans 65 yd pass from M.Murphy (T.Pelino kick), 1-65, 00:11					
GT	J.Haynes 3	3 yd pas	is from	H.King	(A.Birr kicł	k), 14-85, 07:07	Duke 14 - GT 17
GT	E.Singletor	n, Jr. 9 y	3 Duke 14 - GT 24				
	GT GT Duke Duke GT	GT Z.Pyron 2 GT A.Birr 23 y Duke E.Pancol 2 Duke S.Hagans 6 GT J.Haynes 3	1 2 0 7 7 3 GT Z.Pyron 2 yd rush GT A.Birr 23 yd FG, 1 Duke E.Pancol 20 yd pa Duke S.Hagans 65 yd p GT J.Haynes 3 yd pas	1 2 3 0 7 7 7 3 0 GT Z.Pyron 2 yd rush (A.Birr GT A.Birr 23 yd FG, 13-62, 1 Duke E.Pancol 20 yd pass from Duke S.Hagans 65 yd pass from GT J.Haynes 3 yd pass from	1 2 3 4 0 7 7 0 7 3 0 14 GT Z.Pyron 2 yd rush (A.Birr kick), 1 1 GT A.Birr 23 yd FG, 13-62, 05:23 0 Duke E.Pancol 20 yd pass from M.Mur Duke S.Hagans 65 yd pass from M.Mur GT J.Haynes 3 yd pass from H.King	1 2 3 4 F 0 7 7 0 14 7 3 0 14 24 GT Z.Pyron 2 yd rush (A.Birr kick), 12-60, 06: 05:23 GT A.Birr 23 yd FG, 13-62, 05:23 0 14 24 Duke E.Pancol 20 yd pass from M.Murphy (T.Pel 0 0 14 12 Duke S.Hagans 65 yd pass from M.Murphy (T.Pel 0 0 1.Haynes 3 yd pass from M.Murphy (A.Birr kicl) 1.14	1 2 3 4 F 0 7 7 0 14 7 3 0 14 24 GT Z.Pyron 2 yd rush (A.Birr kick), 12-60, 06:16 6 6 GT A.Birr 23 yd FG, 13-62, 05:23 0 14 24 Duke E.Pancol 20 yd pass from M.Murphy (T.Pelino kick), 7-50, 02: 0 0 0 3 0 14 5, 00 0 0 0 1-65, 00 0 0 1 3 14 24 0

TEAM STATISTICS

-	DUKE	GT
First Downs		
Rushes-Yards	20-74	49-245
Passing Yards	205	167
Pass Comp-Att-Int	18-31-1	23-31-0
Total Offense		
Fumbles-Lost	0-0	0-0
Penalties-Yards	7-55	5-45
Punts-Yards (Avg./Net)	5-210 (42/42)	5-203 (40.6/31.8)
Kickoffs-Yards (Avg./Net)	3-191 (63.7/40.3)	5-324 (64.8/31.4)
Punt Returns (NoYdsTD)	3-44-0	0-0-0
Kickoff Returns (NoYdsTD)		
Interceptions (NoYdsTD)	0-0-0	1-15-0
Fumble Returns (NoYdsTD)	0-0-0	0-0-0
Time of Possession	20:33	39:27
Third-Down Conversions	3-of-11	7-of-16
Fourth-Down Conversions	1-of-2	3-of-3
Red-Zone Scores-Chances	1-2	4-4
Sacks By (NoYds.)	1-1	1-7
Field Goals		
Points Off Turnovers	0	0

INDIVIDUAL STATISTICS

RUSHING: Duke — Star Thomas 14-48; Peyton Jones 5-33; Maalik Murphy 1--7 GT — Jamal Haynes 19-128; Chad Alexander 10-59; Haynes King 12-30; Eric Singleton Jr. 3-16; Zach Pyron 3-9, 1 TD; Malik Rutherford 1-4; TEAM 1--1

PASSING: Duke — Maalik Murphy 18-31-1, 2 TDs GT — Haynes King 23-31-0, 167, 2 TDs

RECEIVING: Duke — Eli Pancol 5-63, 1 TD; Star Thomas 4-7; Que'Sean Brown 3-18; Jordan Moore 2-23; Nicky Dalmolin 2-17; Sahmir Hagans 1-65, 1TD; Javon Harvey 1-12 GT — Malik Rutherford 8-76; Eric Singleton Jr. 6-42, 1 TD; Jamal Haynes 3-12, 1 TD; Ryland Goede 2-11; Bailey Stockton 1-18; Isiah Canion 1-4; Anthony Carrie 1-2; Chad Alexander 1-2

INTERCEPTIONS: Duke --- None

GT — Ahmari Harvey (1)

FUMBLE RECOVERIES: Duke — None GT — None

FORCED FUMBLES: Duke — None GT — None

TACKLES FOR LOSS: Duke — Tre Freeman 2.5-5; Ryan Smith 1-3; Joshua Pickett 1,0-1; Aaron Hall 1.0-1; Alex Howard 0.5-1

GT — Jordan van den Berg 2.0-9; Sylvain Yondjouen 1.0-1; Ahmari Harvey 0.5-2; Taye Seymore 0.5-1

SACKS: Duke — Aaron Hall 1.0-1 GT — Jordan van den Berg 1.0-7

2024 GEORGIA TECH FOOTBALL GAME NOTES

GAME 11 vs. NC STATE • THURSDAY, NOV. 21



TEAM STATISTICS

	GT	UNC
First Downs		
Rushes-Yards	48-371	
Passing Yards	134	
Pass Comp-Att-Int	12-23-0	
Total Offense		
Fumbles-Lost	1-0	
Penalties-Yards		
Punts-Yards (Avg./Net)		
Kickoffs-Yards (Avg./Net)		
Punt Returns (NoYdsTD)		
Kickoff Returns (NoYdsTD)		
Interceptions (NoYdsTD)		
Fumble Returns (NoYdsTD)		
Time of Possession		
Third-Down Conversions		
Fourth-Down Conversions	0-of-0	2-of-3
Red-Zone Scores-Chances		
Sacks By (NoYds.)	3-21	
Field Goals		
Points Off Turnovers		0

INDIVIDUAL STATISTICS

RUSHING: GT — Jamal Haynes 19-170, 2 TD; Haynes King 11-107, 2 TDs; Chad Alexander 10-61, 1 TD; Mali kRutherford 2-19; Eric Singleton Jr. 1-8; Zach Pyron 5-6

UNC — Omarion Hampton 18-137; Jacolby Criswell 13-81, 2 TDs; Caleb Hood 2-4; Jordan Shipp 1--13 PASSING: GT — Haynes King 11-22-0, 127; Zach Pyron 1-1-0, 7

UNC — Jacolby Criswell 17-31-0, 209, 1 TD; Conner Harrell 1-2-0 7; Caleb Hood 0-1-0 0 **RECEIVING:** GT — Malik Rutherford 3-35; Eric Singleton Jr. 3-19; Luke Harpring 2-36; Avery Boyd 2-19;

Ryland Goede 1-16; Jamal Haynes 1-9

UNC — Omarion Hampton 4-14; J.J. Jones 3-64, 1 TD; Kobe Paysour 3-51; Bryson Nesbit 3-22; John Copenhaver 2-15; Jordan Shipp 1-22; Darwin Barlow 1-17; Nate McCollum 1-13 INTERCEPTIONS: GT — None.

UNC - None.

FUMBLE RECOVERIES: GT — Ahmari Harvey (2); Jordan van den Berg (1) UNC — None.

FORCED FUMBLES: GT — Trenilyas Tatum (1); Syeed Gibbs (1)

UNC — None.

TACKLES FOR LOSS: GT — Trenilyas Tatum 0.5-7; Makius Scott 0.5-6; Syeed Gibbs 1-5; Sylvain Yondjouen 1-3; Romello Height 1-2

UNC - Travis Shaw 1-4; Antavious Lane 0.5-2; Amare Campbell 0.5-1

SACKS: GT — Trenilyas Tatum 0.5-7; Makius Scott 0.5-6; Syeed Gibbs 1-5; Sylvain Yondjouen 1-3 UNC — None



Game 8 • Oct. 19, 2024 • Atlanta, Ga. • Mercedes-Bnez Stadium (59,021)

SCORING SUMMARY									
		1	2	3	4	F			
Notre Dame		0	14	7	10	31			
Georgia Tech		7	0	0	6	13			
1st 0:00	GT	J.Haynes	1 yd rus	h (A.Bir	r kick),	13-71,	7:06	ND 0 -	GT 7
2nd 7:00	ND	R.Leonard	R.Leonard 1 yd rush (Z.Yoakam kick), 14-75, 8:00				ND 7 -	GT 7	
1:53	ND	R.Leonard	R.Leonard 12 yd rush (Z.Yoakam kick), 5-68, 2:51					ND 14 -	GT 7
3rd 11:01	ND	J.Love 1	J.Love 1 yd rush (Z.Yoakam kick), 6-60, 3:10					ND 21 -	GT 7
4th 10:01	ND	Z.Yoakam 42 yd FG, 11-32, 3:59					ND 24 -	GT 7	
2:37	ND	A.Shuler 36 yd interception return (Z.Yoakam kick), 0:10					ND 31 -	GT 7	
0:23	GT	C.Lane 6	yd pass	from Z.	Pyron (3	2-pt faile	ed), 9-80, 2:08	ND 31 - (GT 13

TEAM STATISTICS

	ND	GT
First Downs		
Rushes-Yards		
Passing Yards		
Pass Comp-Att-Int		
Total Offense		
Fumbles-Lost		
Penalties-Yards		
Punts-Yards (Avg./Net)		
Kickoffs-Yards (Avg./Net)		
Punt Returns (NoYdsTD)		
Kickoff Returns (NoYdsTD)		
Interceptions (NoYdsTD)		
Fumble Returns (NoYdsTD)		0-0-0
Time of Possession		
Third-Down Conversions	4-of-12	4-of-14
Fourth-Down Conversions		3-of-5
Red-Zone Scores-Chances		
Sacks By (NoYds.)		0-0
Field Goals		
Points Off Turnovers		7

INDIVIDUAL STATISTICS

RUSHING: ND — Jadarian Price 8-69; Riley Leonard 10-51, 2 TDs; Jeremiyah Love 14-36, 1 TD; Devyn Ford 2-5; Aneyas Williams 2-5; Tyler Buchner 1-4; TEAM 2--2

GT — Zach Pyron 13-45; Chad Alexander 5-19; Jamal Haynes 8-15, 1 TD; Eric Singleton Jr. 2-1; TEAM 1--16

PASSING: ND — Riley Leonard 20-29-1, 203; Davis Sherwood 1-1, 14 GT — Zach Pyron 20-36-2, 269, 1 TD; TEAM 0-2

RECEIVING: ND — Beaux Collins 5-51; Mitchell Evans 4-26; Jeremiyah Love 3-57; Jaden Greathouse 3-43; Jayden Harrison 2--1; Kris Mitchell 1-14; Aneyas Williams 1-10; Eli Raridon 1-9; Jayden Thomas 1-8 GT — Eric Singleton Jr. 6-59; Malik Rutherford 4-32; Bailey Stockton 2-37; Chad Alexander 2-18; Jamal Haynes 2-12; Abdul Janneh 1-60; Avery Boyd 1-25; Jackson Hawes 1-20; Chase Lane 1-6, 1 TD

INTERCEPTIONS: ND — Adon Shuler (1), Xavier Watts (1) GT — Warren Burrell (1)

FUMBLE RECOVERIES: ND — None

GT — None

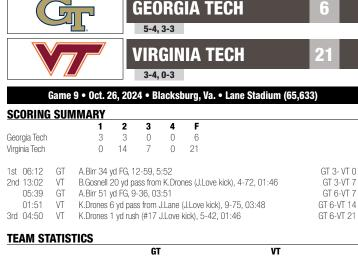
FORCED FUMBLES: ND — None GT — None

TACKLES FOR LOSS: ND — Rylie Mills 1.5-12; Leonard Moore 1.0-16; Jaiden Ausberry 1.0-1; Jaylen Sneed 0.5-2 GT — Zeek Biggers 2.0-4; Omar Daniels 1.0-3; Jason Moore 1.0-3; Tah'J Butler 1.0-1; Taye Seymore 0.5-2;

E.J. Lightsey 0.5-1 SACKS: ND — Rylie Mills 1.5-12; Jaylen Sneed 0.5-2

GT --- None

GAME 11 vs. NC STATE • THURSDAY, NOV. 21



First Downs	17	. 11
Rushes-Yards	33-96	. 33-99
Passing Yards	260	. 134
Pass Comp-Att-Int	21-48-2	. 17-28-0
Total Offense	356	. 233
Fumbles-Lost	0-0	. 1-0
Penalties-Yards		
Punts-Yards (Avg./Net)	7-318 (45.4/36.1)	. 10-490 (49.0/46.8)
Kickoffs-Yards (Avg./Net)	3-195 (65/40)	. 7-453 (64.7/40.3)
Punt Returns (NoYdsTD)	4-22-0	. 7-65-0
Kickoff Returns (NoYdsTD)		
Interceptions (NoYdsTD)	0-0-0	. 2-39-0
Fumble Returns (NoYdsTD)	0-0-0	. 0-0-0
Time of Possession	32:03	. 27:57
Third-Down Conversions	5-of-19	. 2-of-15
Fourth-Down Conversions	1-of-5	. 1-of-1
Red-Zone Scores-Chances		
Sacks By (NoYds.)	2-19	. 1-5
Field Goals	2-2	. 0-1
Points Off Turnovers	0	. 7

INDIVIDUAL STATISTICS

RUSHING: GT — Jamal Haynes 18-47; Anthony Carrie 8-33; Zach Pyron 5-10; Aaron Philo 2-6 VT — Bhayshul Tuten 17-79; Ayden Greene 1-14; Kyron Drones 8-6, 1 TD; Malachi Thomas 3-2; Jaylin Lane 1-2; TEAM 3--4

PASSING: GT — Aaron Philo 11-26-1, 184; Zach Pyron 10-22-1, 76

VT — Kyron Drones 16-27-0, 128, 1 TD; Jaylin Lane 1-1, 6, 1 TD

RECEIVING: GT — Malik Rutherford 6-53; Eric Singleton Jr. 5-90; Avery Boyd 3-42; Isiah Canion 2-29; Josh Beetham 2-23; Jackson Hawes 1-14; Bailey Stockton 1-7; Abdul Janneh 1-2

VT — Benji Gosnell 5-59, 1 TD; Da'Quan Felton 3-25; Jaylin Lane 2-6; Bhayshul Tuten 2-5; Kyron Drones 2--2, 1 TD, Stephen Gosnell 1-28; Harrison Saint Germain 1-8; Malachi Thomas 1-5

INTERCEPTIONS: GT — None. VT — Jaylen Jones (1-25), Keli Lawson (1-14) FUMBLE RECOVERIES: GT — None

VT — None. FORCED FUMBLES: GT — Romello Height (1)

VT — None.

TACKLES FOR LOSS: GT — Rodney Shelley (3.0-6); Sylvain Yondjouen (2.5-17); Romello Height (1.5-14); Josh Robinson (1.0-3); Syleed Gibbs (1.0-2); Ahmari Harvey (1.0-1); Tah'J Butler (0.5-1); Zeek Biggers (0.5-0) VT — Keonta Jenkins (2.0-3); Wilfried Pene (1.0-5); Aycen Stevens (1.0-3)

SACKS: GT — Romello Height (1.5-14); Sylvain Yondjouen (0.5-5)

VT ---- Wilfried Pene (1.0-5)



Game 10 • Nov. 9, 2024 • Atlanta, Ga. • Bobby Dodd Stadium (47,358)

SCORING SUMMARY								
		1	2	3	4	F		
Miami		10	0	6	7	23		
Georgia Tech		7	7	7	7	28		
1st 12:49	GT	J.Haynes 1	6 yd ru	sh (A.Bi	rr kick)	, 4-85, 2	2:06	MIA 0 - GT 7
11:59	MIA	E.Arroyo 7	4 yd pa	ss from	C.Ward	d (A.Borr	egales kick), 2-75, 00:50	MIA 7 - GT 7
7:47	MIA	A.Borregal	es 41 y	d FG, 8-	44, 02	2:35		MIA 10 - GT 7
2nd 12:02	GT	M. Rutherf	ord 5 ya	l pass fr	om H.	King (A.E	Birr kick), 17-75, 10:45	MIA 10 - GT 14
3rd 6:46	GT	C.Lane 15	yd pass	s from A	.Philo (A.Birr kia	ck), 8-61, 04:27	MIA 10 - GT 21
2:43	MIA	I.Horton 8	yd pass	from C.	Ward (2-pt faile	ed), 9-83, 03:58	MIA 16 - GT 21
4th 13:09	GT	H.King 5 y	d rush (A.Birr ki	ck), 9-	75, 04:3	34	MIA 16 - GT 28
6:07	MIA	X.Restrepc) 38 yd	pass fro	m C.W	ard (A.B	orregales kick), 7-78, 02:17	MIA 23 - GT 28

TEAM STATISTICS

	MIA	GT
First Downs		
Rushes-Yards		
Passing Yards		
Pass Comp-Att-Int		11-16-0
Total Offense		
Fumbles-Lost		
Penalties-Yards		
Punts-Yards (Avg./Net)		5-220 (44/43.6)
Kickoffs-Yards (Avg./Net)		5-325 (65/41.6)
Punt Returns (NoYdsTD)		
Kickoff Returns (NoYdsTD)		
Interceptions (NoYdsTD)		
Fumble Returns (NoYdsTD)		
Time of Possession		
Third-Down Conversions		
Fourth-Down Conversions		0-of-0
Red-Zone Scores-Chances		
Sacks By (NoYds.)		
Field Goals		
Points Off Turnovers	0	0

IMIAIVIDUAL STATISTICS

RUSHING: MIA — Damien Martinez 15-81; Mark Fletcher Jr. 4-12; Cam Ward 5--5 GT — Haynes King 20-93, 1 TD; Jamal Haynes 3-83, 1 TD; Eric Singleton Jr. 6-34; Trey Cooley 6-26; Chad Alexander 3-18; Aaron Philo 3-13; Malik Rutherford 1-4; Anthony Carrie 4-4; TEAM 2--4

PASSING: MIA — Cam Ward 25-39-0, 348, 3 TD

GT — Aaron Philo 5-10-0, 67, 1 TD; Haynes King 6-6-0, 32, 1 TD

RECEIVING: MIA — Jacolby George 7-88; Isiah Horton 5-37, 1 TD; Xavier Restrepo 4-78, 1 TD; Elijah Arroyo 3-82, 1 TD; Samuel Brown 3-27; Mark Fletcher Jr. 2-26; Damien Martinez 1-10 GT — Malik Rutherford 4-28, 1 TD; Eric Singleton Jr. 2-14; Jackson Hawes 2-11; Bailey Stockton 1-27; Chase Lane 1-15, 1 TD; Trey Cooley 1-4

INTERCEPTIONS: MIA --- None

GT — None

FUMBLE RECOVERIES: MIA --- None

GT — Jordan van den Berg (1)

FORCED FUMBLES: MIA — None GT — Romello Height (1)

TACKLES FOR LOSS: MIA — Jaylin Alderman 2.5-3; Francisco Mauigoa 1-2; Ahmad Moten 1-2; Chase Smith 0.5-2; Rueben Bain Jr. 0.5-2; Tyler Baron 0.5-1 GT — Kyle Efford 1-10; Romello Height 1-2; Omar Daniels 1-1; Trenilyas Tatum 0.5-3; Thomas Gore 0.5-3

SACKS: MIA --- None

GT — Kyle Efford 1-10; Romello Height 1-2; Trenilyas Tatum 0.5-3; Thomas Gore 0.5-3



2024-25 Georgia Tech Football Game Results All games

Team Results

	Date	Opponent		Score	Overall	Conf	Time	Attend
*	08/24/2024	vs Florida St.	W	24-21	1-0	1-0	3:00	47998
	08/31/2024	Georgia St.	W	35-12	2-0	1-0	3:12	40113
*	09/07/2024	at Syracuse	L	28-31	2-1	1-1	3:18	39550
	09/14/2024	VMI	W	59-7	3-1	1-1	3:03	31729
*	09/21/2024	at Louisville	L	19-31	3-2	1-2	3:30	50727
*	10/05/2024	Duke	W	24-14	4-2	2-2	3:05	37287
*	10/12/2024	at North Carolina	W	41-34	5-2	3-2	3:33	44482
	10/19/2024	vs Notre Dame	L	13-31	5-3	3-2	3:17	59021
*	10/26/2024	at Virginia Tech	L	6-21	5-4	3-3	3:17	65633
*	11/09/2024	Miami (FL)	W	28-23	6-4	4-3	3:34	47358





Team Statistics

	GATECH	OPP
Scoring	277	225
Points per game	27.7	22.5
Points Off Turnovers	17	30
First Downs	210	178
Rushing	97	68
Passing	104	95
Penalty	9	15
Rushing Yardage	1862	1081
Yards gained rushing	2019	1280
Yards lost rushing	157	199
Rushing attempts	372	297
Average per rush	5.0	3.6
Average per game	186.2	108.1
TDs Rushing	24	8
Passing Yardage	2309	2265
Comp-Att-Int	196-306-5	195-307-2
Average per pass	7.5	7.4
Average per catch	11.8	11.6
Average per game	230.9	226.5
TDs Passing	12	16
Total offense	4171	3346
Total plays	678	604
Average per play	6.2	5.5
Average per game	417.1	334.6
Kick returns: #-Yards	18-343	11-266
Punt returns: #-Yards	16-118	22-207
Int returns: #-Yards	2-42	5-75
Kick return average	19.1	24.2
Punt return average	7.4	9.4
Int return average	21.0	15.0
Fumbles-Lost	7-1	6-5
Penalties-Yards	50-394	43-388
Average per game	39.4	38.8
Punts-Yards	40-1767	40-1742
Average per punt	44.2	43.6
Net punt average	37.5	40.1
Kickoffs-Yards	51-3250	48-3020
Average per kick	63.7	62.9
Net kick average	38.9	40.0
Time of possession / game	30:10	29:12
3rd-down conversion	52/128	37/125
3rd-down pct	41%	30%
4rd-down conversion	14/23	16/25





2024-25 Georgia Tech Football Overall Team Statistics All games

	GATECH	OPP
4rd-down pct	61%	64%
Sacks by-Yards	14-97	4-20
Misc Yards	0	0
Touchdowns scored	36	28
Field goals - attempts	8-14	10-16
On-Side kicks	1-2	0-0
Red-zone scores	(33-37) 89%	(22-26) 85%
Red-zone touchdowns	(27-37) 73%	(17-26) 65%
PAT-attempts	(35-35) 100%	(25-25) 100%
2-point conversion-attempts	(0-1) 0%	(1-3) 33%
Attendance	156487	200392
Games / Avg per game	4/39122	4/50098
Neutral site games	-	2/53510

Score by Periods

Team	1st	2nd	3rd	4th	ОТ	тот
Georgia Tech	76	75	45	81	0	277
Opponents	39	75	56	55	0	225





Rushing

Player	gp	att	gain	loss	net	avg	td	lg	avg/g
Jamal Haynes	10	125	726	45	681	5.4	9	68	68.1
Haynes King	8	82	485	39	446	5.4	7	30	55.8
Chad Alexander	7	44	244	5	239	5.4	1	28	34.1
Eric Singleton, Jr.	10	16	127	5	122	7.6	1	35	12.2
Anthony Carrie	6	25	127	7	120	4.8	1	30	20.0
Zach Pyron	9	35	137	22	115	3.3	4	20	12.8
Trelain Maddox	2	17	68	1	67	3.9	1	14	33.5
Malik Rutherford	10	7	38	0	38	5.4	0	10	3.8
Trey Cooley	2	6	26	0	26	4.3	0	8	13.0
Aaron Philo	3	5	19	0	19	3.8	0	12	6.3
Brody Rhodes	1	2	17	0	17	8.5	0	9	17.0
Daylon Gordon	10	2	5	0	5	2.5	0	3	0.5
Avery Boyd	10	1	0	2	-2	-2.0	0	0	-0.2
Team	10	5	0	31	-31	-6.2	0	0	-3.1
Total	10	372	2019	157	1862	5.0	24	68	186.2
Opponents	10	297	1280	199	1081	3.6	8	71	108.1

Punt Returns

Player	no.	yds	avg	td	lg
Rodney Shelley	14	94	6.7	0	26
Bailey Stockton	2	24	12.0	0	20
Total	16	118	7.4	0	26
Opponents	22	207	9.4	1	69

Interceptions

inter ception	-				
Player	no.	yds	avg	td	lg
Warren Burrell	1	27	27.0	0	27
Ahmari Harvey	1	15	15.0	0	15
Total	2	42	21.0	0	27
Opponents	5	75	15.0	1	36

Kick Returns

Player	no.	yds	avg	td	lg
Eric Singleton, Jr.	10	222	22.2	0	40
Ryland Goede	2	16	8.0	0	12
Christian Leary	2	35	17.5	0	20
Zion Taylor	2	30	15.0	0	15
Jackson Hawes	1	17	17.0	0	17
Bailey Stockton	1	23	23.0	0	23
Total	18	343	19.1	0	40
Opponents	11	266	24.2	0	67

Passing

Player	gp	effic	comp-att-int	pct	yds	td	lg	avg/g
Haynes King	8	154.4	142-197-1	72.1	1600	9	52	200.0
Zach Pyron	9	107.6	35-65-3	53.8	409	2	60	45.4
Aaron Philo	3	111.0	19-41-1	46.3	300	1	57	100.0
Team	10	0.0	0-3-0	0.0	0	0	0	0.0
Total	10	137.1	196-306-5	64.1	2309	12	60	230.9
Opponents	10	141.4	195-307-2	63.5	2265	16	74	226.5

Receiving

necciving							
Player	gp	no.	yds	avg	td	lg	avg/g
Malik Rutherford	10	54	622	11.5	3	52	62.2
Eric Singleton, Jr.	10	43	562	13.1	2	57	56.2
Avery Boyd	10	18	247	13.7	2	33	24.7
Jamal Haynes	10	17	97	5.7	1	16	9.7
Chase Lane	10	15	180	12.0	3	32	18.0
Jackson Hawes	9	10	122	12.2	0	33	13.6
Bailey Stockton	10	10	139	13.9	0	27	13.9
Ryland Goede	8	4	43	10.8	0	16	5.4
Josh Beetham	7	3	29	9.7	0	17	4.1
Abdul Janneh	10	3	63	21.0	0	60	6.3
Christian Leary	4	3	27	9.0	0	17	6.8
Chad Alexander	7	3	20	6.7	0	12	2.9
Luke Harpring	4	3	43	14.3	0	27	10.8
Anthony Carrie	6	3	4	1.3	0	3	0.7
Isiah Canion	7	3	33	11.0	0	21	4.7
Trey Cooley	2	1	4	4.0	0	4	2.0
Leo Blackburn	9	1	24	24.0	1	24	2.7
Chris Elko	6	1	41	41.0	0	41	6.8
Trelain Maddox	2	1	9	9.0	0	9	4.5
Total	10	196	2309	11.8	12	60	230.9
Opponents	10	195	2265	11.6	16	74	226.5

Fumbles Recovered

Player	no.	yds	avg	td	lg
Jordan van den Berg	2	0	0.0	0	0
Ahmari Harvey	1	0	0.0	0	0
Zeek Biggers	1	0	0.0	0	0
Clayton Powell-Lee	1	0	0.0	0	0
Total	5	0	0.0	0	0
Opponents	1	0	0.0	1	0





2024-25 Georgia Tech Football Individual Statistics All games

Scoring

-				PAT	-				
Player	td	fg	kick	rush	rcv	pass	dxp	saf	pts
Jamal Haynes	10	-	-	-	-	-	-	-	60
Aidan Birr	-	8-14	35-35	-	-	-	-	-	59
Haynes King	7	-	-	-	-	-	-	-	42
Zach Pyron	4	-	-	-	-	-	-	-	24
Chase Lane	3	-	-	-	-	-	-	-	18
Malik Rutherford	3	-	-	-	-	-	-	-	18
Eric Singleton, Jr.	3	-	-	-	-	-	-	-	18
Avery Boyd	2	-	-	-	-	-	-	-	12
Leo Blackburn	1	-	-	-	-	-	-	-	6
Chad Alexander	1	-	-	-	-	-	-	-	6
Trelain Maddox	1	-	-	-	-	-	-	-	6
Anthony Carrie	1	-	-	-	-	-	-	-	6
Total	36	8-14	35-35	0	0	0	0	1	277
Opponents	28	10-16	25-25	1	0	0	0	0	225

	Total Offense						
	Player	g	plays	rush	pass	total	avg/g
5	Haynes King	8	279	446	1600	2046	255.8
$\mathbf{)}$	Jamal Haynes	10	125	681	0	681	68.1
)	Zach Pyron	9	100	115	409	524	58.2
2	Aaron Philo	3	46	19	300	319	106.3
L I	Chad Alexander	7	44	239	0	239	34.1
3	Eric Singleton, Jr.	10	16	122	0	122	12.2
3	Anthony Carrie	6	25	120	0	120	20.0
3	Trelain Maddox	2	17	67	0	67	33.5
2	Malik Rutherford	10	7	38	0	38	3.8
5	Trey Cooley	2	6	26	0	26	13.0
5	Brody Rhodes	1	2	17	0	17	17.0
5	Daylon Gordon	10	2	5	0	5	0.5
5	Avery Boyd	10	1	-2	0	-2	-0.2
7	Team	10	0	-31	0	-31	-3.1
;	Total	10	678	1862	2309	4171	417.1
-	Opponents	10	604	1081	2265	3346	334.6

Field Goals

Player	fg	pct.	01-19	20-29	30-39	40-49	50-99	lg	blk
Aidan Birr	8-14	57.1	0-0	5-5	1-2	1-4	1-3	51	2
Opponents	10-16	62.5	0-0	3-3	1-1	3-7	3-5	59	4

Punting									
Player	no.	yds	avg	lg	tb	fc	i20	50+	blk
David Shanahan	40	1767	44.2	61	3	5	11	8	0
Total	40	1767	44.2	61	3	5	11	8	0
Opponents	40	1742	43.6	57	1	11	15	12	1

FG Sequence

ro sequence		
Team Name	Georgia Tech	Opponents
Florida St.	51,(44)	(52),(59)
Virginia Tech	(34),(51)	55
Notre Dame	35	(42),46
Louisville	46,(26),50	52,(27)
Syracuse	45	43,(33)
VMI	(28)	
Duke	(23)	43
North Carolina	(26),(29),49	42,(50),(26)
Georgia St.		(21),(47)
Miami (FL)		(41)

Kickoffs

Player	no.	yds	avg	tb	ob	retn	net	ydln
Aidan Birr	51	3250	63.7	39	0			
Total	51	3250	63.7	39	0	11	38.9	26
Opponents	48	3020	62.9	27	2	18	40	24

Numbers in (parentheses) indicate field goal was made





All Purpose

Player	g	rush	rcv	pr	kr	ir	total	avg/g
Eric Singleton, Jr.	10	122	562	0	222	0	906	90.6
Jamal Haynes	10	681	97	0	0	0	778	77.8
Malik Rutherford	10	38	622	0	0	0	660	66.0
Haynes King	8	446	0	0	0	0	446	55.8
Chad Alexander	7	239	20	0	0	0	259	37.0
Avery Boyd	10	-2	247	0	0	0	245	24.5
Bailey Stockton	10	0	139	24	23	0	186	18.6
Chase Lane	10	0	180	0	0	0	180	18.0
Jackson Hawes	9	0	122	0	17	0	139	15.4
Anthony Carrie	6	120	4	0	0	0	124	20.7
Zach Pyron	9	115	0	0	0	0	115	12.8
Rodney Shelley	9	0	0	94	0	0	94	10.4
Trelain Maddox	2	67	9	0	0	0	76	38.0
Abdul Janneh	10	0	63	0	0	0	63	6.3
Christian Leary	4	0	27	0	35	0	62	15.5
Ryland Goede	8	0	43	0	16	0	59	7.4
Luke Harpring	4	0	43	0	0	0	43	10.8
Chris Elko	6	0	41	0	0	0	41	6.8
Isiah Canion	7	0	33	0	0	0	33	4.7
Trey Cooley	2	26	4	0	0	0	30	15.0
Zion Taylor	4	0	0	0	30	0	30	7.5
Josh Beetham	7	0	29	0	0	0	29	4.1
Warren Burrell	10	0	0	0	0	27	27	2.7
Leo Blackburn	9	0	24	0	0	0	24	2.7
Aaron Philo	3	19	0	0	0	0	19	6.3
Brody Rhodes	1	17	0	0	0	0	17	17.0
Ahmari Harvey	10	0	0	0	0	15	15	1.5
Daylon Gordon	10	5	0	0	0	0	5	0.5
Team	10	-31	0	0	0	0	-31	-3.1
Total	10	1862	2309	118	343	42	4674	467.4
Opponents	10	1081	2265	207	266	75	3894	389.4





2024-25 Georgia Tech Football Overall Defense Statistics All games

Team Defense

		gp ua a tot tfl/yds n 8 27 31 58 4.5-20 58		Sacks	Pass	defen	se	Fumble	es	blk	d			
##	Player	gp	ua	а	tot	tfl/yds	no-yds	int-yds	brup	qbh	fr-yds	ff	kick	saf
44	Kyle Efford	8	27	31	58	4.5-20	2-15		•	1			•	
3	Ahmari Harvey	10	39	12	51	2.5-6		1-15	1	•	1-0	1		
0	Trenilyas Tatum	10	29	18	47	5.5-28	2-19		1	•		1		
7	Taye Seymore	10	28	18	46	3-7			2	•				
5	Clayton Powell-Lee	10	19	16	35	0.5-1			3	1	1-0	•		
21	Omar Daniels	9	25	10	35	2-4			3					
9	Romello Height	10	17	16	33	6.5-26	2.5-16			4		2		
1	LaMiles Brooks	9	17	13	30	2-3			2	1				
4	Warren Burrell	10	21	3	24			1-27	4					
32	Sylvain Yondjouen	10	12	8	20	6-31	2.5-17		3	7				
88	Zeek Biggers	10	10	9	19	2.5-4			3	1	1-0		2	
27	Josh Robinson	10	9	10	19	2-8	1-5			1				
16	Syeed Gibbs	7	12	7	19	4-11	1-5		1	•		1	1	
15	Tah'j Butler	10	12	6	18	3.5-10				1				
6	Rodney Shelley	9	13	2	15	5-8			4	1			1	
99	Jordan van den Berg	10	9	5	14	4-12	1-7			1	2-0	•		
2	E.J. Lightsey	6	8	6	14	0.5-1				•		•		
17	Jackson Hamilton	10	6	7	13	1-2	•		•	•		•		
8	Makius Scott	10	2	8	10	0.5-6	0.5-6		•	1		•		
11	Kevin Harris	10	7	2	9	1.5-5	1-4			2		•		
59	Thomas Gore	10	4	5	9	2-5	0.5-3		•	•		•	•	
21	Daylon Gordon	10	6	1	7	•	•		•	•		•		
23	Zachary Tobe	9	6	1	7		•		3	•		•		
28	Austin Dean	9	5	1	6	•	•		•	•				
90	Jordan Boyd	7	2	4	6				•	•				
95	Jason Moore	10	2	3	5	1-3	•							
4	Abdul Janneh	10	2	2	4	•	•		•	•				
20	Christian Pritchett	8	2	2	4	•	•		•	•		•	•	
98	Amontrae Bradford	7	1	1	2		•			•		•	1	
2	Eric Singleton, Jr.	10	1		1	•	•		•	•		•		
39	Will Kiker	3	•	1	1									
12	Aaron Philo	3	1		1				•					
	Totals	10	354	228	582	60-201	14-97	2-42	30	22	5-0	5	5	1
	Opponents	10	362	302	664	44-147	4-20	5-75	28	31	1-0	3	2	0





2024-25 Georgia Tech Football Passing Game-by-Game All games

#5 Zach Pyron	Comp	Att	Int	Pct	Yards	TD	Long	Sacked	Effic.
Georgia St.	1	1	0	100.0	-1	0	0	0-0	91.6
VMI	3	5	0	60.0	58	1	24	0-0	223.4
North Carolina	1	1	0	100.0	7	0	7	0-0	158.8
Notre Dame	20	36	2	55.6	269	1	60	2-14	116.4
Virginia Tech	10	22	1	45.5	76	0	17	1-5	65.4
Totals	35	65	3	53.8	409	2	60	3-19	107.6
#10 Haynes King	Comp	Att	Int	Pct	Yards	TD	Long	Sacked	Effic.
Florida St.	11	16		68.8	146	0	42	0-0	145.4
Georgia St.	24	29	: :	82.8	275	2	52	0-0	178.3
Syracuse	29	39	0	74.4	266	1	45	0-0	140.1
VMI	17	22	0	77.3	275	3	50	0-0	227.3
Louisville	21	32	0	65.6	312	0	51	0-0	147.5
Duke	23	31	0	74.2	167	2	24	1-1	140.7
North Carolina	11	22	0	50.0	127	0	27	0-0	98.5
Miami (FL)	6	6	0	100.0	32	1	11	0-0	199.8
Totals	142	197	1	72.1	1600	9	52	1-1	154.4
	1	:	:						
#12 Aaron Philo	Comp	Att	Int	Pct	Yards	TD	Long	Sacked	Effic.
VMI	3	5	0	60.0	49	0	41	0-0	142.3
Virginia Tech	11	26	1	42.3	184	0	57	0-0	94.1
Miami (FL)	5	10	0	50.0	67	1	27	0-0	139.3
Totals	19	41	1	46.3	300	1	57	0-0	111.0





Rushing

Player	No-Yds/TD	FSU	GSU	SU	VMI	LOU	DU	UNC	ND	VT	UM
Jamal Haynes	125-681/9	11-75/2	17-84/1	11-35/1	7-19/0	12-25/1	19-128/0	19-170/2	8-15/1	18-47/0	3-83/1
Haynes King	82-446/7	14-64/0	5-27/1	6-67/2	-	14-58/1	12-30/0	11-107/2	DNP	DNP	20-93/1
Chad Alexander	44-239/1	7-41/0	5-23/0	DNP	4-18/0	DNP	10-59/0	10-61/1	5-19/0	DNP	3-18/0
Zach Pyron	35-115/4	1-1/1	2-15/0	1-2/0	4-25/2	1-2/0	3-9/1	5-6/0	13-45/0	5-10/0	DNP
Anthony Carrie	25-120/1	DNP	4-41/0	5-5/0	4-37/1	DNP	-	DNP	DNP	8-33/0	4-4/0
Trelain Maddox	17-67/1	DNP	DNP	DNP	9-53/1	8-14/0	DNP	DNP	DNP	DNP	DNP
Eric Singleton, Jr.	16-122/1	1-10/0	1-35/1	1-3/0	1-15/0	-	3-16/0	1-8/0	2-1/0	-	6-34/0
Malik Rutherford	7-38/0	1-9/0	-	-	1-1/0	1-1/0	1-4/0	2-19/0	-	-	1-4/0
Trey Cooley	6-26/0	-	DNP	DNP	DNP	DNP	DNP	DNP	DNP	DNP	6-26/0
Aaron Philo	5-19/0	DNP	DNP	DNP	-	DNP	DNP	DNP	DNP	2-6/0	3-13/0
Brody Rhodes	2-17/0	DNP	DNP	DNP	2-17/0	DNP	DNP	DNP	DNP	DNP	DNP
Daylon Gordon	2-5/0	-	-	-	2-5/0	-	-	-	-	-	-
Avery Boyd	12/0	-	-	-	-	12/0	-	-	-	-	-

Receiving

Player	No-Yds/TD	FSU	GSU	SU	VMI	LOU	DU	UNC	ND	VT	UM
Malik Rutherford	54-622/3	4-66/0	7-131/1	7-38/0	4-50/1	7-113/0	8-76/0	3-35/0	4-32/0	6-53/0	4-28/1
Eric Singleton, Jr.	43-562/2	2-19/0	4-43/0	5-86/0	5-102/1	5-88/0	6-42/1	3-19/0	6-59/0	5-90/0	2-14/0
Avery Boyd	18-247/2	1-14/0	4-27/1	4-56/0	2-36/1	1-28/0	-	2-19/0	1-25/0	3-42/0	-
Jamal Haynes	17-97/1	2-16/0	2-6/0	5-26/0	1-5/0	1-11/0	3-12/1	1-9/0	2-12/0	-	-
Chase Lane	15-180/3	2-31/0	2-25/0	3-27/1	2-54/0	4-22/0	-	-	1-6/1	-	1-15/1
Bailey Stockton	10-139/0	-	1-9/0	2-17/0	2-24/0	-	1-18/0	-	2-37/0	1-7/0	1-27/0
Jackson Hawes	10-122/0	-	1-10/0	2-13/0	1-13/0	2-41/0	-	DNP	1-20/0	1-14/0	2-11/0
Ryland Goede	4-43/0	-	1-16/0	-	-	-	2-11/0	1-16/0	DNP	DNP	-
Abdul Janneh	3-63/0	-	-	-	1-1/0	-	-	-	1-60/0	1-2/0	-
Luke Harpring	3-43/0	DNP	DNP	-	1-7/0	DNP	DNP	2-36/0	-	DNP	DNP
Isiah Canion	3-33/0	DNP	DNP	DNP	-	-	1-4/0	-	-	2-29/0	-
Josh Beetham	3-29/0	-	1-6/0	-	-	-	DNP	DNP	DNP	2-23/0	-
Christian Leary	3-27/0	-	1-2/0	-	2-25/0	DNP	DNP	DNP	DNP	DNP	DNP
Chad Alexander	3-20/0	-	-	DNP	-	DNP	1-2/0	-	2-18/0	DNP	-
Anthony Carrie	3-4/0	DNP	11/0	1-3/0	-	DNP	1-2/0	DNP	DNP	-	-
Chris Elko	1-41/0	DNP	DNP	DNP	1-41/0	DNP	-	-	-	-	-
Leo Blackburn	1-24/1	-	-	-	1-24/1	-	-	-	DNP	-	-
Trelain Maddox	1-9/0	DNP	DNP	DNP	-	1-9/0	DNP	DNP	DNP	DNP	DNP
Trey Cooley	1-4/0	-	DNP	DNP	DNP	DNP	DNP	DNP	DNP	DNP	1-4/0





Total Tackles

Player	S-A	Total	FSU	GSU	SU	VMI	LOU	DU	UNC	ND	VT	UM
Kyle Efford	27-31	58	1-9	5-8	5-1	1-2	6-1	1-2	6-4	DNP	DNP	2-4
Ahmari Harvey	39-12	51	6-2	3-0	5-3	3-0	1-0	5-2	3-2	3-1	4-0	6-2
Trenilyas Tatum	29-18	47	3-3	2-1	3-1	2-0	3-0	3-2	4-2	2-2	3-4	4-3
Taye Seymore	28-18	46	1-0	1-1	6-4	0-4	4-0	2-3	2-1	5-2	4-2	3-1
Omar Daniels	25-10	35	4-0	2-0	4-1	2-1	1-1	3-0	1-3	2-2	DNP	6-2
Clayton Powell-Lee	19-16	35	3-1	3-4	1-2	-	2-2	1-1	2-1	4-1	1-1	2-3
Romello Height	17-16	33	2-1	1-3	2-2	0-4	3-2	1-1	3-0	1-1	2-2	2-0
LaMiles Brooks	17-13	30	3-4	4-0	1-1	DNP	-	1-0	-	4-1	2-4	2-3
Warren Burrell	21-3	24	-	5-1	5-0	1-0	1-1	2-0	3-0	1-0	3-1	-
Sylvain Yondjouen	12-8	20	1-0	1-2	1-1	1-0	1-1	1-0	2-0	2-2	2-1	0-1
Syeed Gibbs	12-7	19	DNP	DNP	1-1	2-1	2-0	1-2	2-2	3-1	1-0	DNP
Zeek Biggers	10-9	19	1-2	1-0	1-1	0-1	0-2	-	2-1	5-0	0-1	0-1
Josh Robinson	9-10	19	1-3	1-1	1-2	2-1	0-1	-	1-1	1-0	2-0	0-1
Tah'j Butler	12-6	18	1-1	1-0	-	4-1	2-1	-	-	3-0	1-3	-
Rodney Shelley	13-2	15	1-1	3-0	1-0	-	-	1-0	2-0	DNP	4-0	1-1
Jordan van den Berg	9-5	14	-	0-2	1-0	2-2	-	3-0	2-1	-	1-0	-
E.J. Lightsey	8-6	14	1-0	1-0	DNP	DNP	DNP	DNP	0-1	2-1	1-1	3-3
Jackson Hamilton	6-7	13	-	-	2-0	1-0	1-1	0-1	0-2	2-0	0-2	0-1
Makius Scott	2-8	10	0-1	-	0-1	-	0-1	-	1-3	1-0	0-1	0-1
Kevin Harris	7-2	9	2-0	-	2-0	2-1	-	-	-	-	0-1	1-0
Thomas Gore	4-5	9	-	0-1	0-1	0-1	1-0	-	-	3-0	0-1	0-1
Daylon Gordon	6-1	7	1-0	-	-	-	-	1-0	1-0	1-0	2-1	-
Zachary Tobe	6-1	7	2-0	-	-	3-0	0-1	-	DNP	1-0	-	-
Austin Dean	5-1	6	1-0	1-0	-	-	-	1-0	DNP	1-0	1-1	-
Jordan Boyd	2-4	6	DNP	DNP	-	1-2	0-1	1-1	-	-	-	DNP
Jason Moore	2-3	5	-	-	-	-	-	0-1	0-1	1-0	1-1	-
Abdul Janneh	2-2	4	-	-	-	-	-	-	0-2	1-0	-	1-0
Christian Pritchett	2-2	4	DNP	DNP	-	0-1	-	-	1-0	-	0-1	1-0
Amontrae Bradford	1-1	2	DNP	-	-	1-0	-	DNP	0-1	DNP	-	-
Eric Singleton, Jr.	1-0	1	-	-	-	-	-	-	-	-	1-0	-
Aaron Philo	1-0	1	DNP	DNP	DNP	-	DNP	DNP	DNP	DNP	1-0	-
Will Kiker	0-1	1	DNP	-	0-1	-						





2024-25 Georgia Tech Football Team Game-by-Game All games

			Rushi	ng		Receiving				Pas	ssing			Kic	k Re	tur	ns	Pu	turns	tot	
Date	Opponent	no.	yds	td	lg	no.	yds	td	lg	cmp-att-int	yds	td	lg	no.	yds	td	lg	no.	yds	td lg) off
08/24/2024	vs Florida St.	36	190	3	36	11	146	0	42	11-16-0	146	0	42	1	20	0	20	1	0	0 0	336
08/31/2024	Georgia St.	34	225	3	35	25	274	2	52	25-30-1	274	2	52	0	0	0	0	2	22	0 15	499
09/07/2024	at Syracuse	24	112	3	26	29	266	1	45	29-40-0	266	1	45	1	15	0	15	0	0	0 0	378
09/14/2024	VMI	34	190	4	29	23	382	4	50	23-32-0	382	4	50	2	16	0	12	7	69	0 26	572
09/21/2024	at Louisville	37	98	2	26	21	312	0	51	21-32-0	312	0	51	2	40	0	23	1	1	0 1	410
10/05/2024	Duke	49	245	1	39	23	167	2	24	23-31-0	167	2	24	3	70	0	40	0	0	0 0	412
10/12/2024	at North Carolina	48	371	5	68	12	134	0	27	12-23-0	134	0	27	1	21	0	21	0	0	0 0	505
10/19/2024	vs Notre Dame	29	64	1	20	20	269	1	60	20-38-2	269	1	60	4	98	0	31	1	4	0 4	333
10/26/2024	at Virginia Tech	33	96	0	17	21	260	0	57	21-48-2	260	0	57	1	16	0	16	4	22	0 16	356
11/09/2024	Miami (FL)	48	271	2	65	11	99	2	27	11-16-0	99	2	27	3	47	0	17	0	0	0 0	370
Georgia Te	ch	372	1862	24	68	196	2309	12	60	196-306-5	2309	12	60	18	343	0	40	16	118	0 26	4171
Opponents	i	297	1081	8	71	195	2265	16	74	195-307-2	2265	16	74	11	266	0	67	22	207	1 69	3346

Georgia Tech Averages

Games	Avg/ rush	Avg/ catch	Pass effic	KR avg	PR avg	All purpose avg/game	Total offense avg/game
10	5.0	11.8	137.1	19.1	7.4	467.4	417.1

			Т	ackle	S	Sacks	F	umble	Pass I	Defe	nse	blkd	PAT a	ttemp	ts		off	
Date	Opponent	ua	a	total	tfl-yds	no-yds	ff	fr-yds	int-yds	qbh	brup	kick	kick	rush	rcv	saf	t/o	pts
08/24/2024	vs Florida St.	35	28	63	7.0-17	1-4	0	0-0	0-0	1	1	0	3-3	0	0	0	0	24
08/31/2024	Georgia St.	35	24	59	8.0-15	0-0	0	1-0	0-0	1	4	0	5-5	0	0	0	7	35
09/07/2024	at Syracuse	42	22	64	3.0-10	1-5	0	0-0	0-0	1	6	2	4-4	0	0	0	0	28
09/14/2024	VMI	28	22	50	10.0-39	3-23	1	1-0	0-0	0	2	0	8-8	0	0	0	3	59
09/21/2024	at Louisville	28	16	44	3.0-7	0-0	0	0-0	0-0	4	0	1	2-2	0	0	1	0	19
10/05/2024	Duke	28	16	44	4.0-13	1-7	0	0-0	1-15	1	4	0	3-3	0	0	0	0	24
10/12/2024	at North Carolina	38	28	66	4.0-23	3-21	2	2-0	0-0	6	6	1	5-5	0	0	0	0	41
10/19/2024	vs Notre Dame	49	14	63	6.0-14	0-0	0	0-0	1-27	1	1	0	1-1	0	0	0	7	13
10/26/2024	at Virginia Tech	37	30	67	11.0-44	2-19	1	0-0	0-0	4	3	1	0-0	0	0	0	0	6
11/09/2024	Miami (FL)	34	28	62	4.0-19	3-18	1	1-0	0-0	3	3	0	4-4	0	0	0	0	28
Georgia Te	ch	354	228	582	60.0-201	14-97	5	5-0	2-42	22	30	5	35-35	0	0	1	17	277
Opponents		362	302	664	44.0-147	4-20	3	1-0	5-75	31	28	2	25-25	1	0	0	30	225

					Punt	ing					Field	d Goa	ls		Kic	koffs		
Date	Opponent	no.	yds	avg	long	blkd	tb	fc	50+	i20	md-att	long	blkd	no.	yds	avg	tb	ob
08/24/2024	vs Florida St.	2	93	46.5	49	0	0	0	0	0	1-2	44	0	4	260	65.0	3	0
08/31/2024	Georgia St.	3	123	41.0	47	0	0	2	0	1	0-0	0	0	6	385	64.2	4	0
09/07/2024	at Syracuse	4	193	48.3	61	0	1	1	1	2	0-1	0	0	4	260	65.0	4	0
09/14/2024	VMI	3	116	38.7	41	0	0	0	0	2	1-1	28	0	10	648	64.8	8	0
09/21/2024	at Louisville	2	113	56.5	58	0	0	0	2	2	1-3	26	1	4	248	62.0	3	0
10/05/2024	Duke	5	203	40.6	53	0	0	1	2	2	1-1	23	0	5	324	64.8	4	0
10/12/2024	at North Carolina	5	208	41.6	52	0	0	0	1	1	2-3	29	0	8	475	59.4	4	0
10/19/2024	vs Notre Dame	4	180	45.0	54	0	2	0	1	0	0-1	0	1	2	130	65.0	2	0
10/26/2024	at Virginia Tech	7	318	45.4	54	0	0	0	1	0	2-2	51	0	3	195	65.0	3	0
11/09/2024	Miami (FL)	5	220	44.0	47	0	0	1	0	1	0-0	0	0	5	325	65.0	4	0
Georgia Te	ch	40	1767	44.2	61	0	3	5	8	11	8-14	51	2	51	3250	63.7	39	0
Opponents	l .	40	1742	43.6	57	1	1	11	12	15	10-16	59	4	48	3020	62.9	27	2





2024-25 Georgia Tech Football Opponents Game-by-Game All games

			Rushi	ng			Receiv	ing		Pa	ssing			Kic	k Re	tur	ns	Pu	nt Re	tur	ns	tot
Date	Opponent	no.	yds	td	lg	no.	yds	td	lg	cmp-att-int	yds	td	lg	no.	yds	td	lg	no.	yds	td	lg	off
08/24/2024	vs Florida St.	31	98	2	28	19	193	0	21	19-27-0	193	0	21	1	16	0	16	1	3	0	3	291
08/31/2024	Georgia St.	29	150	0	41	19	210	1	28	19-34-0	210	1	28	2	48	0	30	1	0	0	0	360
09/07/2024	at Syracuse	32	134	0	24	32	381	4	32	32-46-0	381	4	32	0	0	0	0	1	0	0	0	515
09/14/2024	VMI	28	12	0	14	13	92	1	34	13-19-0	92	1	34	1	14	0	14	1	0	0	0	104
09/21/2024	at Louisville	27	57	0	9	13	269	2	57	13-19-0	269	2	57	1	15	0	15	2	3	0	3	326
10/05/2024	Duke	20	74	0	20	18	205	2	65	18-31-1	205	2	65	1	67	0	67	3	44	0	23	279
10/12/2024	at North Carolina	34	201	2	71	18	216	1	53	18-34-0	216	1	53	4	89	0	39	2	76	1	69	417
10/19/2024	vs Notre Dame	39	168	3	23	21	217	0	28	21-30-1	217	0	28	0	0	0	0	2	14	0	12	385
10/26/2024	at Virginia Tech	33	99	1	41	17	134	2	31	17-28-0	134	2	31	0	0	0	0	7	65	0	25	233
11/09/2024	Miami (FL)	24	88	0	14	25	348	3	74	25-39-0	348	3	74	1	17	0	17	2	2	0	2	436
Opponents	;	297	1081	8	71	195	2265	16	74	195-307-2	2265	16	74	11	266	0	67	22	207	1	69	3346
Georgia Te	ch	372	1862	24	68	196	2309	12	60	196-306-5	2309	12	60	18	343	0	40	16	118	0	26	4171

Opponents Averages

Games	Avg/ rush	Avg/ catch	Pass effic	KR avg	PR avg	All purpose avg/game	Total offense avg/game
10	3.6	11.6	141.4	24.2	9.4	389.4	334.6

			Т	ackle	S	Sacks	Fι	umble	Pass I	Defei	nse	blkd	PAT a	ttemp	ts		off	
Date	Opponent	ua	a	total	tfl-yds	no-yds	ff	fr-yds	int-yds	qbh	brup	kick	kick	rush	rcv	saf	t/o	pts
08/24/2024	vs Florida St.	35	20	55	3.0-18	0-0	0	0-0	0-0	1	1	0	1-1	1	0	0	0	21
08/31/2024	Georgia St.	41	20	61	5.0-15	0-0	0	0-0	1-0	1	4	0	0-0	0	0	0	6	12
09/07/2024	at Syracuse	30	22	52	3.0-5	0-0	0	0-0	0-0	3	3	0	4-4	0	0	0	0	31
09/14/2024	VMI	38	18	56	3.0-12	0-0	1	0-0	0-0	1	3	0	1-1	0	0	0	0	7
09/21/2024	at Louisville	32	50	82	7.0-20	0-0	1	1-0	0-0	6	1	1	4-4	0	0	0	7	31
10/05/2024	Duke	47	38	85	6.0-11	1-1	0	0-0	0-0	1	1	0	2-2	0	0	0	0	14
10/12/2024	at North Carolina	37	32	69	2.0-7	0-0	0	0-0	0-0	7	2	0	4-4	0	0	0	0	34
10/19/2024	vs Notre Dame	36	22	58	4.0-31	2-14	1	0-0	2-36	4	5	1	4-4	0	0	0	10	31
10/26/2024	at Virginia Tech	33	44	77	5.0-16	1-5	0	0-0	2-39	7	5	0	3-3	0	0	0	7	21
11/09/2024	Miami (FL)	33	36	69	6.0-12	0-0	0	0-0	0-0	0	3	0	2-2	0	0	0	0	23
Opponents		362	302	664	44.0-147	4-20	3	1-0	5-75	31	28	2	25-25	1	0	0	30	225
Georgia Te	ch	354	228	582	60.0-201	14-97	5	5-0	2-42	22	30	5	35-35	0	0	1	17	277

					Punt	ing					Field	d Goa	ls		Kic	koffs		
Date	Opponent	no.	yds	avg	long	blkd	tb	fc	50+	i20	md-att	long	blkd	no.	yds	avg	tb	ob
08/24/2024	vs Florida St.	2	86	43.0	44	0	1	0	0	1	2-2	59	0	4	259	64.8	3	0
08/31/2024	Georgia St.	3	138	46.0	55	0	0	0	1	1	2-2	47	0	4	255	63.8	3	1
09/07/2024	at Syracuse	2	38	19.0	38	1	0	0	0	1	1-2	33	1	6	373	62.2	4	1
09/14/2024	VMI	10	449	44.9	57	0	0	1	3	1	0-0	0	0	2	71	35.5	0	0
09/21/2024	at Louisville	2	95	47.5	56	0	0	1	1	1	1-2	27	1	7	443	63.3	5	0
10/05/2024	Duke	5	210	42.0	50	0	0	5	1	3	0-1	0	0	3	191	63.7	0	0
10/12/2024	at North Carolina	2	79	39.5	40	0	0	0	0	0	2-3	50	1	7	453	64.7	5	0
10/19/2024	vs Notre Dame	2	75	37.5	51	0	0	0	1	0	1-2	42	0	6	390	65.0	2	0
10/26/2024	at Virginia Tech	10	490	49.0	57	0	0	3	5	5	0-1	0	1	4	260	65.0	3	0
11/09/2024	Miami (FL)	2	82	41.0	44	0	0	1	0	2	1-1	41	0	5	325	65.0	2	0
Opponents		40	1742	43.6	57	1	1	11	12	15	10-16	59	4	48	3020	62.9	27	2
Georgia Te	ch	40	1767	44.2	61	0	3	5	8	11	8-14	51	2	51	3250	63.7	39	0





2024-25 Georgia Tech Football Team Game-by-Game Comparison All games

			First D	owns		Rushing	Passing		Total Offense	Return	Turn-
Opponent	Score	Total	Rush	Pass	Pen	Number-Yards	Comp-AttInt	Yards	Plays-Yards	Yards	Overs
Florida St.	24-21	18 / 20	12/6	6/12	0/2	36-190 / 31-98	11-16-0 / 19-27-0	146 / 193	52-336 / 58-291	20/19	0/0
Georgia St.	35-12	22 / 19	8/9	13/9	1/1	34-225 / 29-150	25-30-1 / 19-34-0	274 / 210	64-499 / 63-360	22 / 48	1/1
Syracuse	28-31	19/27	7/8	11 / 19	1/0	24-112 / 32-134	29-40-0 / 32-46-0	266 / 381	64-378 / 78-515	15/0	0/0
VMI	59-7	30 / 5	13/2	15 / 1	2/2	34-190 / 28-12	23-32-0 / 13-19-0	382 / 92	66-572 / 47-104	85 / 14	0/1
Louisville	19-31	18/14	6/4	11/7	1/3	37-98 / 27-57	21-32-0 / 13-19-0	312 / 269	69-410 / 46-326	41/18	1/0
Duke	24-14	25 / 15	14/4	9/9	2/2	49-245 / 20-74	23-31-0 / 18-31-1	167 / 205	80-412 / 51-279	85 / 111	0/1
North Carolina	41-34	25/21	18/10	7/8	0/3	48-371 / 34-201	12-23-0 / 18-34-0	134 / 216	71-505 / 68-417	21/165	0/2
Notre Dame	13-31	18/23	4/12	13 / 11	1/0	29-64 / 39-168	20-38-2 / 21-30-1	269 / 217	67-333 / 69-385	129 / 50	2/1
Virginia Tech	6-21	17 / 11	4/6	13 / 5	0/0	33-96 / 33-99	21-48-2 / 17-28-0	260 / 134	81-356 / 61-233	38 / 104	2/0
Miami (FL)	28-23	18/23	11/7	6/14	1/2	48-271 / 24-88	11-16-0 / 25-39-0	99 / 348	64-370 / 63-436	47 / 19	0/1
Totals	277-225	210 / 178	97 / 68	104 / 95	9/15	372-1862 / 297-1081	196-306-5 / 195-307-2	2309 / 2265	678-4171 / 604-3346	503 / 548	6/7

	3rd Down	4th Down	Time of	TOP	Avg	Avg	Avg	Punting	Penalties	
Opponents	Conversion	Conversion	Possession	Margin	Yds/Rush	Yds/Pass	Yds/Play	Number-Avg	Number-Yards	Sacks
Florida St.	5-9 / 5-12	0-0 / 2-3	29:21 / 30:39	-01:18	5.3 / 3.2	9.1/7.1	6.5 / 5.0	2-46.5 / 2-43.0	3-35.0 / 1-10.0	1/0
Georgia St.	4-9 / 3-12	2-2 / 2-4	30:02 / 29:58	00:04	6.6 / 5.2	9.1/6.2	7.8 / 5.7	3-41.0 / 3-46.0	8-72.0 / 4-40.0	0/0
Syracuse	7-13 / 10-17	1-2 / 2-2	21:37 / 36:54	-15:17	4.7 / 4.2	6.7 / 8.3	5.9 / 6.6	4-48.3 / 2-19.0	3-15.0 / 5-45.0	1/0
VMI	3-8 / 1-13	1-1 / 1-1	24:44 / 30:16	-05:32	5.6 / 0.4	11.9 / 4.8	8.7 / 2.2	3-38.7 / 10-44.9	6-47.0 / 5-50.0	3/0
Louisville	4-15 / 2-9	3-5 / 1-1	31:50 / 28:10	03:40	2.6 / 2.1	9.8/14.2	5.9/7.1	2-56.5 / 2-47.5	6-44.0 / 7-69.0	0/0
Duke	7-16 / 3-11	3-3 / 1-2	39:27 / 20:33	18:54	5.0 / 3.7	5.4 / 6.6	5.2 / 5.5	5-40.6 / 5-42.0	5-45.0 / 7-55.0	1/1
North Carolina	4-11 / 4-14	0-0 / 2-3	33:27 / 26:33	06:54	7.7 / 5.9	5.8 / 6.4	7.1/6.1	5-41.6 / 2-39.5	7-59.0 / 3-25.0	3/0
Notre Dame	4-14 / 4-12	3-5 / 3-4	24:15 / 35:45	-11:30	2.2 / 4.3	7.1/7.2	5.0 / 5.6	4-45.0 / 2-37.5	5-25.0 / 5-37.0	0/2
Virginia Tech	5-19 / 2-15	1-5 / 1-1	32:03 / 27:57	04:06	2.9/3.0	5.4 / 4.8	4.4 / 3.8	7-45.4 / 10-49.0	4-23.0 / 3-22.0	2/1
Miami (FL)	9-14 / 3-10	0-0 / 1-4	34:49 / 25:11	09:38	5.6 / 3.7	6.2 / 8.9	5.8 / 6.9	5-44.0 / 2-41.0	3-29.0 / 3-35.0	3/0
Totals	52-128 / 37-125	14-23 / 16-25	301:35 / 291:56	09:39	5.0 / 3.6	7.5 / 7.4	6.2 / 5.5	40-44.2 / 40-43.6	50-394.0 / 43-388.0	14 / 4

Note: Game totals are displayed in the format TEAM/OPPONENT for each category





3rd-Down Conversions

Date	Opponent		Score	Over	all	1st (Qtr	2nd	Qtr	3rd	Qtr	4th	Qtr	Over	time
08/24/2024	vs Florida St.	W	24-21	5-9	55.6	0-1	0.0	2-2	100.0	1-3	33.3	2-3	66.7	0-0	0.0
08/31/2024	Georgia St.	W	35-12	4-9	44.4	1-3	33.3	1-3	33.3	1-1	100.0	1-2	50.0	0-0	0.0
09/07/2024	at Syracuse	L	28-31	7-13	53.8	2-3	66.7	1-3	33.3	0-2	0.0	4-5	80.0	0-0	0.0
09/14/2024	VMI	W	59-7	3-8	37.5	1-3	33.3	1-2	50.0	0-1	0.0	1-2	50.0	0-0	0.0
09/21/2024	at Louisville	L	19-31	4-15	26.7	1-3	33.3	1-4	25.0	0-2	0.0	2-6	33.3	0-0	0.0
10/05/2024	Duke	W	24-14	7-16	43.8	2-4	50.0	1-4	25.0	2-4	50.0	2-4	50.0	0-0	0.0
10/12/2024	at North Carolina	W	41-34	4-11	36.4	1-4	25.0	2-3	66.7	0-1	0.0	1-3	33.3	0-0	0.0
10/19/2024	vs Notre Dame	L	13-31	4-14	28.6	2-4	50.0	1-3	33.3	1-4	25.0	0-3	0.0	0-0	0.0
10/26/2024	at Virginia Tech	L	6-21	5-19	26.3	3-5	60.0	0-3	0.0	1-5	20.0	1-6	16.7	0-0	0.0
11/09/2024	Miami (FL)	W	28-23	9-14	64.3	4-5	80.0	1-3	33.3	1-1	100.0	3-5	60.0	0-0	0.0
	Georgia Tech			52-128	40.6	17-35	48.6	11-30	36.7	7-24	29.2	17-39	43.6	0-0	0.0
	Opponents			37-125	29.6	4-24	16.7	13-34	38.2	15-36	41.7	5-31	16.1	0-0	0.0

4th-Down Conversions

Date	Opponent		Score	Ove	rall	1s ⁻	t Qtr	2n	d Qtr	3re	d Qtr	4th	Qtr	Over	time
08/24/2024	vs Florida St.	W	24-21	0-0	0.0	0-0	0.0	0-0	0.0	0-0	0.0	0-0	0.0	0-0	0.0
08/31/2024	Georgia St.	W	35-12	2-2	100.0	1-1	100.0	1-1	100.0	0-0	0.0	0-0	0.0	0-0	0.0
09/07/2024	at Syracuse	L	28-31	1-2	50.0	0-0	0.0	1-1	100.0	0-0	0.0	0-1	0.0	0-0	0.0
09/14/2024	VMI	W	59-7	1-1	100.0	0-0	0.0	0-0	0.0	0-0	0.0	1-1	100.0	0-0	0.0
09/21/2024	at Louisville	L	19-31	3-5	60.0	0-0	0.0	1-1	100.0	1-1	100.0	1-3	33.3	0-0	0.0
10/05/2024	Duke	W	24-14	3-3	100.0	1-1	100.0	1-1	100.0	0-0	0.0	1-1	100.0	0-0	0.0
10/12/2024	at North Carolina	W	41-34	0-0	0.0	0-0	0.0	0-0	0.0	0-0	0.0	0-0	0.0	0-0	0.0
10/19/2024	vs Notre Dame	L	13-31	3-5	60.0	1-1	100.0	0-1	0.0	0-0	0.0	2-3	66.7	0-0	0.0
10/26/2024	at Virginia Tech	L	6-21	1-5	20.0	0-0	0.0	0-0	0.0	0-0	0.0	1-5	20.0	0-0	0.0
11/09/2024	Miami (FL)	W	28-23	0-0	0.0	0-0	0.0	0-0	0.0	0-0	0.0	0-0	0.0	0-0	0.0
	Georgia Tech			14-23	60.9	3-3	100.0	4-5	80.0	1-1	100.0	6-14	42.9	0-0	0.0
	Opponents			16-25	64.0	2-4	50.0	4-5	80.0	1-4	25.0	9-12	75.0	0-0	0.0

Time of Possession

Date	Opponent		Score	Overall	1st Qtr	2nd Qtr	3rd Qtr	4th Qtr	Overtime
08/24/2024	vs Florida St.	W	24-21	29:21	05:30	07:53	03:03	12:55	00:00
08/31/2024	Georgia St.	W	35-12	30:02	06:13	07:41	04:09	11:59	00:00
09/07/2024	at Syracuse	L	28-31	21:37	05:42	03:30	03:59	08:26	00:00
09/14/2024	VMI	W	59-7	24:44	07:20	07:41	05:06	04:37	00:00
09/21/2024	at Louisville	L	19-31	31:50	05:16	06:27	07:27	12:40	00:00
10/05/2024	Duke	W	24-14	39:27	11:44	07:41	05:51	14:11	00:00
10/12/2024	at North Carolina	W	41-34	33:27	07:52	10:28	05:56	09:11	00:00
10/19/2024	vs Notre Dame	L	13-31	24:15	10:27	04:04	05:43	04:01	00:00
10/26/2024	at Virginia Tech	L	6-21	32:03	05:52	10:35	07:17	08:19	00:00
11/09/2024	Miami (FL)	W	28-23	34:49	03:48	14:29	04:27	12:05	00:00
	Georgia Tech		Total	301:35	69:44	80:29	52:58	98:24	00:00
			Avg.	30:10	06:58	08:03	05:18	09:50	00:00
	Opponents		Total	291:56	60:20	87:58	70:03	73:35	00:00
			Avg.	29:12	06:02	08:48	07:00	07:21	00:00





Georgia Tech Inside Opponent Red-Zone

				Times	Times	Total		Rush	Pass	FGs	F	ailed to	o so	core ins	side	RZ
Date	Opponent		Score	In RZ	Scored	Pts	TDs	TDs	TDs	Made	FGA	Down	Int	Fumb H	lalf	Game
08/24/2024	vs Florida St.	W	24-21	3	3	21	3	3	0	0	0	0	0	0	0	0
08/31/2024	Georgia St.	W	35-12	3	3	21	3	2	1	0	0	0	0	0	0	0
09/07/2024	at Syracuse	L	28-31	2	2	14	2	1	1	0	0	0	0	0	0	0
09/14/2024	VMI	W	59-7	6	6	38	5	4	1	1	1	0	0	0	0	0
09/21/2024	at Louisville	L	19-31	3	2	10	1	1	0	1	1	1	0	0	0	0
10/05/2024	Duke	W	24-14	4	4	24	3	1	2	1	1	0	0	0	0	0
10/12/2024	at North Carolina	W	41-34	6	6	34	4	4	0	2	2	0	0	0	0	0
10/19/2024	vs Notre Dame	L	13-31	3	2	13	2	1	1	0	1	0	0	0	0	0
10/26/2024	at Virginia Tech	L	6-21	2	1	3	0	0	0	1	1	1	0	0	0	0
11/09/2024	Miami (FL)	W	28-23	5	4	28	4	2	2	0	0	0	0	0	0	1
	Totals 33 of 37	(89	.2%)	37	33	206	27	19	8	6	7	2	0	0	0	1

Opponents Inside Georgia Tech Red-Zone

				Times	Times	Total		Rush	Pass	FGs	F	ailed t	o se	core in	side	RZ
Date	Opponent		Score	In RZ	Scored	Pts	TDs	TDs	TDs	Made	FGA	Down	Int	Fumb	Half	Game
08/24/2024	Florida St.	W	24-21	1	1	7	1	1	0	0	0	0	0	0	0	0
08/31/2024	Georgia St.	W	35-12	3	1	3	0	0	0	1	1	2	0	0	0	0
09/07/2024	Syracuse	L	28-31	5	5	31	4	0	4	1	1	0	0	0	0	0
09/14/2024	VMI	W	59-7	1	1	7	1	0	1	0	0	0	0	0	0	0
09/21/2024	Louisville	L	19-31	1	1	3	0	0	0	1	1	0	0	0	0	0
10/05/2024	Duke	W	24-14	2	1	7	1	0	1	0	0	1	0	0	0	0
10/12/2024	North Carolina	W	41-34	4	4	24	3	2	1	1	1	0	0	0	0	0
10/19/2024	Notre Dame	L	13-31	4	4	24	3	3	0	1	1	0	0	0	0	0
10/26/2024	Virginia Tech	L	6-21	3	3	21	3	1	2	0	0	0	0	0	0	0
11/09/2024	Miami (FL)	W	28-23	2	1	6	1	0	1	0	0	1	0	0	0	0
	Totals 22 of 2	6 (8	84.6%)	26	22	133	17	7	10	5	5	4	0	0	0	0





Georgia Tech - Game Highs

		1 1
RUSHES	49	Duke (10/05/2024)
YARDS RUSHING	371	at North Carolina (10/12/2024)
YARDS PER RUSH	7.7	at North Carolina (10/12/2024)
TD RUSHES	5	at North Carolina (10/12/2024)
PASS ATTEMPTS	48	at Virginia Tech (10/26/2024)
PASS COMPLETIONS	29	at Syracuse (09/07/2024)
YARDS PASSING	382	VMI (09/14/2024)
YARDS PER PASS	11.9	VMI (09/14/2024)
TD PASSES	4	VMI (09/14/2024)
TOTAL PLAYS	81	
TOTAL OFFENSE	572	VMI (09/14/2024)
YARDS PER PLAY	8.7	VMI (09/14/2024)
POINTS	59	VMI (09/14/2024)
SACKS BY	3	Miami (FL) (11/09/2024)
	3	at North Carolina (10/12/2024)
	3	VMI (09/14/2024)
FIRST DOWNS	30	VMI (09/14/2024)
PENALTIES	8	Georgia St. (08/31/2024)
PENALTY YARDS	72	Georgia St. (08/31/2024)
TURNOVERS	2	at Virginia Tech (10/26/2024)
	2	vs Notre Dame (N) (10/19/2024)
PUNTS	7	at Virginia Tech (10/26/2024)
PUNTING AVG	56.5	at Louisville (09/21/2024)
LONG PUNT	61	at Syracuse (09/07/2024)
PUNTS INSIDE 20	2	Duke (10/05/2024)
	2	at Louisville (09/21/2024)
	2	VMI (09/14/2024)
	2	at Syracuse (09/07/2024)
LONG PUNT RETURN	26	VMI (09/14/2024)





Georgia Tech - Individual Game Highs

RUSHES	20	Haynes King vs Miami (FL) (11/09/2024)			
YARDS RUSHING		Jamal Haynes at North Carolina (10/12/2024)			
TD RUSHES		Haynes King at North Carolina (10/12/2024)			
		Jamal Haynes at North Carolina (10/12/2024)			
	2	Zach Pyron vs VMI (09/14/2024)			
	2	-			
	2	Haynes King at Syracuse (09/07/2024) Jamal Haynes vs Florida St. (N) (08/24/2024)			
LONG RUSH		Jamal Haynes at North Carolina (10/12/2024)			
PASS ATTEMPTS		Haynes King at Syracuse (09/07/2024)			
PASS COMPLETIONS		Haynes King at Syracuse (09/07/2024) Haynes King at Syracuse (09/07/2024)			
YARDS PASSING		Haynes King at Louisville (09/21/2024)			
TD PASSES		Haynes King vs VMI (09/14/2024)			
LONG PASS		Zach Pyron vs Notre Dame (N) (10/19/2024)			
RECEPTIONS		Malik Rutherford vs Duke (10/05/2024)			
YARDS RECEIVING					
TD RECEIVING	131	Malik Rutherford vs Georgia St. (08/31/2024) Chase Lane vs Miami (FL) (11/09/2024)			
	1	Malik Rutherford vs Miami (FL) (11/09/2024)			
	1	Chase Lane vs Notre Dame (N) (10/19/2024)			
	1	Jamal Haynes vs Duke (10/05/2024)			
	1	Eric Singleton, Jr. vs Duke (10/05/2024)			
	1	Avery Boyd vs VMI (09/14/2024)			
	1	Leo Blackburn vs VMI (09/14/2024)			
	-	Malik Rutherford vs VMI (09/14/2024)			
		Eric Singleton, Jr. vs VMI (09/14/2024)			
	1				
	1	Avery Boyd vs Georgia St. (08/31/2024)			
	1	Malik Rutherford vs Georgia St. (08/31/2024)			
LONG RECEPTION	60	Abdul Janneh vs Notre Dame (N) (10/19/2024)			
PUNTS	7	David Shanahan at Virginia Tech (10/26/2024)			
PUNTING AVG	56.5	David Shanahan at Louisville (09/21/2024)			
LONG PUNT	61	David Shanahan at Syracuse (09/07/2024)			
PUNTS INSIDE 20	2	David Shanahan vs Duke (10/05/2024)			
	2	David Shanahan at Louisville (09/21/2024)			
	2	David Shanahan vs VMI (09/14/2024)			
	2	David Shanahan at Syracuse (09/07/2024)			
LONG PUNT RETURN	26	Rodney Shelley vs VMI (09/14/2024)			
LONG KICKOFF RETURN	40				
TACKLES	13	Kyle Efford vs Georgia St. (08/31/2024)			
SACKS	1.5	Romello Height at Virginia Tech (10/26/2024)			
TACKLES FOR LOSS	3	Rodney Shelley at Virginia Tech (10/26/2024)			





Opponent - Game Highs

opponent dunie mgn5		
RUSHES	39	vs Notre Dame (N) (10/19/2024)
YARDS RUSHING	201	at North Carolina (10/12/2024)
YARDS PER RUSH	5.9	at North Carolina (10/12/2024)
TD RUSHES	3	vs Notre Dame (N) (10/19/2024)
PASS ATTEMPTS	46	at Syracuse (09/07/2024)
PASS COMPLETIONS	32	at Syracuse (09/07/2024)
YARDS PASSING	381	at Syracuse (09/07/2024)
YARDS PER PASS	14.2	at Louisville (09/21/2024)
TD PASSES	4	at Syracuse (09/07/2024)
TOTAL PLAYS	78	at Syracuse (09/07/2024)
TOTAL OFFENSE	515	at Syracuse (09/07/2024)
YARDS PER PLAY	7.1	at Louisville (09/21/2024)
POINTS	34	at North Carolina (10/12/2024)
SACKS BY	2	vs Notre Dame (N) (10/19/2024)
FIRST DOWNS	27	at Syracuse (09/07/2024)
PENALTIES	7	Duke (10/05/2024)
	7	at Louisville (09/21/2024)
PENALTY YARDS	69	at Louisville (09/21/2024)
TURNOVERS	2	at North Carolina (10/12/2024)
PUNTS	10	at Virginia Tech (10/26/2024)
	10	VMI (09/14/2024)
PUNTING AVG	49.0	at Virginia Tech (10/26/2024)
LONG PUNT	57	at Virginia Tech (10/26/2024)
	57	VMI (09/14/2024)
PUNTS INSIDE 20	5	at Virginia Tech (10/26/2024)
LONG PUNT RETURN	69	at North Carolina (10/12/2024)





Opponent - Individual Game Highs

DUCUES	10	Omerican Hermstein at North Caroline (10/12/2024)
RUSHES	18	
YARDS RUSHING		Omarion Hampton at North Carolina (10/12/2024)
TD RUSHES	2	Riley Leonard vs Notre Dame (N) (10/19/2024)
	2	Jacolby Criswell at North Carolina (10/12/2024)
LONG RUSH	71	
PASS ATTEMPTS	46	
PASS COMPLETIONS	32	Kyle McCord at Syracuse (09/07/2024)
YARDS PASSING	381	Kyle McCord at Syracuse (09/07/2024)
TD PASSES	4	Kyle McCord at Syracuse (09/07/2024)
LONG PASS	74	Cameron Ward vs Miami (FL) (11/09/2024)
RECEPTIONS	7	Jacolby George vs Miami (FL) (11/09/2024)
YARDS RECEIVING	125	Ja'Corey Brooks at Louisville (09/21/2024)
TD RECEPTIONS	2	Trebor Pena at Syracuse (09/07/2024)
	2	Oronde Gadsden II at Syracuse (09/07/2024)
LONG RECEPTION	74	Elijah Arroyo vs Miami (FL) (11/09/2024)
FIELD GOALS	2	Noah Burnette at North Carolina (10/12/2024)
	2	Liam Rickman vs Georgia St. (08/31/2024)
	2	Ryan Fitzgerald vs Florida St. (N) (08/24/2024)
LONG FIELD GOALS	59	
PUNTS	10	Peter Moore at Virginia Tech (10/26/2024)
	10	Ben Shrewsbury vs VMI (09/14/2024)
PUNTING AVG	49.0	Peter Moore at Virginia Tech (10/26/2024)
LONG PUNT	57	Peter Moore at Virginia Tech (10/26/2024)
	57	Ben Shrewsbury vs VMI (09/14/2024)
PUNTS INSIDE 20	5	Peter Moore at Virginia Tech (10/26/2024)
LONG PUNT RETURN	69	Alijah Huzzie at North Carolina (10/12/2024)
LONG KICKOFF RETURN	67	Peyton Jones vs Duke (10/05/2024)
TACKLES	13	Shyheim Brown vs Florida St. (N) (08/24/2024)
SACKS	1.5	Rylie Mills vs Notre Dame (N) (10/19/2024)
TACKLES FOR LOSS	2.5	Jaylin Alderman vs Miami (FL) (11/09/2024)
	2.5	Tre Freeman vs Duke (10/05/2024)
INTERCEPTIONS	1	Jaylen Jones at Virginia Tech (10/26/2024)
	1	Keli Lawson at Virginia Tech (10/26/2024)
	1	Xavier Watts vs Notre Dame (N) (10/19/2024)
	1	Adon Shuler vs Notre Dame (N) (10/19/2024)
	1	Kenyatta Watson vs Georgia St. (08/31/2024)





2024-25 Georgia Tech Football Games Played All games

1 Lakelie Brooks 9/4 START	##	Player	GP-GS	FSU	GSU	SU	VMI	LOU	DU	UNC	ND	VT	UM
1 LaMies Brooks 9/4 START <	0	Christian Leary	4/0	XXX	ХХХ	XXX	ХХХ						
1 Lee Backburn 90 XXX XXX XXX XX	0	Trenilyas Tatum	10/10	START									
2 E.J. Lightsey 6/1. XXX XXX START	1	LaMiles Brooks	9/4	START	START	START		XXX	ХХХ	ХХХ	ХХХ	ХХХ	START
2 Eric Singleton, ir. 10/10 START	1	Leo Blackburn	9/0	XXX		XXX	XXX						
3 Anman Harvey 10/10 START	2	E.J. Lightsey	6/1	XXX	ХХХ					ХХХ	ХХХ	START	ХХХ
3 Trey Cooley 2/0 XXX xxx rxx rxx <thrxx< th=""> rxx rxx <thr< <="" td=""><td>2</td><td>Eric Singleton, Jr.</td><td>10/10</td><td>START</td><td>START</td><td>START</td><td>START</td><td>START</td><td>START</td><td>START</td><td>START</td><td>START</td><td>START</td></thr<></thrxx<>	2	Eric Singleton, Jr.	10/10	START									
4 Warren Burrell 10/8 START	3	Ahmari Harvey	10/10	START									
4 Abdul Janneh 10/2 XXX XXX <t< td=""><td>3</td><td>Trey Cooley</td><td>2/0</td><td>XXX</td><td></td><td></td><td></td><td></td><td></td><td></td><td></td><td></td><td>XXX</td></t<>	3	Trey Cooley	2/0	XXX									XXX
5 Zach Pyron 9/2 XXX XX	4	Warren Burrell	10/8	START	ХХХ	ХХХ							
5 Clayton Powell-Lee 10/10 START	4	Abdul Janneh	10/2	XXX	XXX	XXX	XXX	XXX	START	XXX	XXX	XXX	START
6 Rodney Shelley 9/2 XXX XXX XXX XXX <thx< td=""><td>5</td><td>Zach Pyron</td><td>9/2</td><td>XXX</td><td>ХХХ</td><td>XXX</td><td>XXX</td><td>XXX</td><td>ХХХ</td><td>XXX</td><td>START</td><td>START</td><td></td></thx<>	5	Zach Pyron	9/2	XXX	ХХХ	XXX	XXX	XXX	ХХХ	XXX	START	START	
6 Anthony Carrie 6/0 XXX XXX XXX XXX XXX SXX START	5	Clayton Powell-Lee	10/10	START									
7 Chase Lane 10/6 START XXX START START <t< td=""><td>6</td><td>Rodney Shelley</td><td>9/2</td><td>XXX</td><td>ХХХ</td><td>XXX</td><td>XXX</td><td>XXX</td><td>ХХХ</td><td>XXX</td><td></td><td>START</td><td>START</td></t<>	6	Rodney Shelley	9/2	XXX	ХХХ	XXX	XXX	XXX	ХХХ	XXX		START	START
7 Taye Seymore 10/7 XXX XXX START START <t< td=""><td>6</td><td>Anthony Carrie</td><td>6/0</td><td></td><td>ХХХ</td><td>XXX</td><td>XXX</td><td></td><td>ХХХ</td><td></td><td></td><td>ХХХ</td><td>XXX</td></t<>	6	Anthony Carrie	6/0		ХХХ	XXX	XXX		ХХХ			ХХХ	XXX
8 Makix Scott 10/5 START START START START START START XXX XXX<	7	Chase Lane	10/6	START	ХХХ	START	START	ХХХ	START	START	ХХХ	START	ХХХ
8 Malik Rutherford 10/7 START START XXX START STAR	7	Taye Seymore	10/7	XXX	ХХХ	ХХХ	START						
9 Avery Boyd 10/3 START XXX XXX START STA	8	Makius Scott	10/5	START	START	START	START	START	ХХХ	ХХХ	ХХХ	ХХХ	ХХХ
9 Romello Height 10/10 START	8	Malik Rutherford	10/7	START	START	START	XXX	START	XXX	START	START	START	XXX
10 Haynes King 8/8 START START <t< td=""><td>9</td><td>Avery Boyd</td><td>10/3</td><td>START</td><td>ХХХ</td><td>ХХХ</td><td>START</td><td>ХХХ</td><td>ХХХ</td><td>START</td><td>ХХХ</td><td>ХХХ</td><td>ХХХ</td></t<>	9	Avery Boyd	10/3	START	ХХХ	ХХХ	START	ХХХ	ХХХ	START	ХХХ	ХХХ	ХХХ
11 Kevin Harris 10/1 XXX XXX START XXX	9	Romello Height	10/10	START									
11 jamal Haynes 10/10 START START<	10	Haynes King	8/8	START			START						
12 Aaron Philo 30 XXX XXX XXX XX XXX XX	11	Kevin Harris	10/1	XXX	XXX	START	XXX						
13Horace Lockett0/0<	11	Jamal Haynes	10/10	START									
13Isiah Canion7/0XXXXXXXXXXXXXXXXXXXXXXXX14Graham Knowles0/0 <td< td=""><td>12</td><td>Aaron Philo</td><td>3/0</td><td></td><td></td><td></td><td>XXX</td><td></td><td></td><td></td><td></td><td>XXX</td><td>XXX</td></td<>	12	Aaron Philo	3/0				XXX					XXX	XXX
14 Graham Knowles 0/0 <	13	Horace Lockett	0/0										
14 Nehemiah Chandler 1/0 XXX	13	Isiah Canion	7/0				XXX						
15Luke Harpring4/0XX	14	Graham Knowles	0/0										
15Tah'i Butler10/1XXXXXXXXXXXXXXXXXXXXXXXXSTARTSTARTXXX16Brody Rhodes1/0XXXSTART <t< td=""><td>14</td><td>Nehemiah Chandler</td><td>1/0</td><td></td><td></td><td></td><td>XXX</td><td></td><td></td><td></td><td></td><td></td><td></td></t<>	14	Nehemiah Chandler	1/0				XXX						
16Brody Rhodes1/0XXX <td>15</td> <td>Luke Harpring</td> <td>4/0</td> <td></td> <td></td> <td>XXX</td> <td>ХХХ</td> <td></td> <td></td> <td>ХХХ</td> <td>ХХХ</td> <td></td> <td></td>	15	Luke Harpring	4/0			XXX	ХХХ			ХХХ	ХХХ		
16 Syeed Gibbs 7/6 XXX START STAR	15	Tah'j Butler	10/1	XXX	ХХХ	ХХХ	ХХХ	ХХХ	ХХХ	ХХХ	START	ХХХ	XXX
11Josh Beetham7/1XXXSTARTXX<	16	Brody Rhodes	1/0				ХХХ						
17jackson Hamilton10/0XXXXXXXXXXXXXXXXXXXXXXXXXXXXXXXXXXXX18Zion Taylor4/0XXX	16	Syeed Gibbs	7/6			ХХХ	START	START	START	START	START	START	
18Zion Taylor4/0XXXX.X.XXXXXXXXXX.X </td <td>17</td> <td>Josh Beetham</td> <td>7/1</td> <td>XXX</td> <td>START</td> <td>ХХХ</td> <td>ХХХ</td> <td>ХХХ</td> <td></td> <td></td> <td></td> <td>ХХХ</td> <td>XXX</td>	17	Josh Beetham	7/1	XXX	START	ХХХ	ХХХ	ХХХ				ХХХ	XXX
18Troy Ševenson IV1/0XXX20Christian Pritchett8/0XXX	17	Jackson Hamilton	10/0	XXX	ХХХ	XXX	XXX	XXX	XXX	XXX	ХХХ	ХХХ	XXX
Normal Ben GuthrieNoNoNoXXXXXXXXXXXXXXXXXXXXXXXXXXXXXX20Ben Guthrie0/0 <td>18</td> <td>Zion Taylor</td> <td>4/0</td> <td></td> <td>XXX</td> <td></td> <td>XXX</td> <td>XXX</td> <td>XXX</td> <td></td> <td></td> <td></td> <td></td>	18	Zion Taylor	4/0		XXX		XXX	XXX	XXX				
20Ben Guthrie <t< td=""><td>18</td><td>Troy Stevenson IV</td><td>1/0</td><td></td><td></td><td></td><td></td><td></td><td></td><td></td><td></td><td>ХХХ</td><td></td></t<>	18	Troy Stevenson IV	1/0									ХХХ	
21Omar Daniels9/2STARTSTARTXXX	20	Christian Pritchett	8/0			XXX	XXX	XXX	ХХХ	XXX	ХХХ	ХХХ	XXX
21Daylon Gordon10/0XXXXXXXXXXXXXXXXXXXXXXXXXXXXXX22D.J. Moore0/0	20	Ben Guthrie	0/0										
22D. Moore0/0 <t< td=""><td>21</td><td>Omar Daniels</td><td>9/2</td><td>START</td><td>START</td><td>XXX</td><td>XXX</td><td>XXX</td><td>ХХХ</td><td>XXX</td><td>ХХХ</td><td></td><td>XXX</td></t<>	21	Omar Daniels	9/2	START	START	XXX	XXX	XXX	ХХХ	XXX	ХХХ		XXX
23Zachary Tobe9/0XXXXXXXXXXXXXXXXXXXXXXXXXXXXXXXXXXXX24Trent Davis0/0	21	Daylon Gordon	10/0	XXX	ХХХ	XXX	XXX	XXX	ХХХ	XXX	ХХХ	ХХХ	XXX
24Trent Davis0/0 <td>22</td> <td>D.J. Moore</td> <td>0/0</td> <td></td>	22	D.J. Moore	0/0										
24Jayden Davis5/0XXXXXXXXXXXXXXXXXXXXX25Cedric Franklin II0/0 <td>23</td> <td>Zachary Tobe</td> <td>9/0</td> <td>XXX</td> <td>XXX</td> <td>XXX</td> <td>XXX</td> <td>XXX</td> <td>XXX</td> <td></td> <td>XXX</td> <td>XXX</td> <td>XXX</td>	23	Zachary Tobe	9/0	XXX	XXX	XXX	XXX	XXX	XXX		XXX	XXX	XXX
25Cedric Franklin II0/0	24	Trent Davis	0/0										
25Nick Bliss0/0	24	Jayden Davis	5/0		XXX	XXX			XXX		XXX	XXX	
26Ben Hollerbach3/0XXXXXX26Evan Dickens2/0XXXXXX <td< td=""><td>25</td><td></td><td>0/0</td><td></td><td></td><td></td><td></td><td></td><td></td><td></td><td></td><td></td><td></td></td<>	25		0/0										
26Evan Dickens2/0XXXXXX <th< td=""><td>25</td><td></td><td>0/0</td><td></td><td></td><td></td><td></td><td></td><td></td><td></td><td></td><td></td><td></td></th<>	25		0/0										
27Josh Robinson10/6XXXSTARTSTARTSTARTSTARTSTARTSTARTSTARTSTARTXXX	:	Ben Hollerbach	:		•						XXX	XXX	XXX
27Chad Alexander7/0XX<	26	Evan Dickens	2/0	XXX		:							
28Austin Dean9/0XX <td>27</td> <td>•</td> <td>10/6</td> <td>XXX</td> <td>:</td> <td>START</td> <td></td> <td>START</td> <td>START</td> <td>START</td> <td>XXX</td> <td>XXX</td> <td>XXX</td>	27	•	10/6	XXX	:	START		START	START	START	XXX	XXX	XXX
28 Trelain Maddox 2/0 XXX XXX XXX <td>27</td> <td>Chad Alexander</td> <td>7/0</td> <td>XXX</td> <td>XXX</td> <td></td> <td>XXX</td> <td></td> <td>XXX</td> <td>XXX</td> <td>XXX</td> <td></td> <td>XXX</td>	27	Chad Alexander	7/0	XXX	XXX		XXX		XXX	XXX	XXX		XXX
29 Nico Dowdell 0/0				XXX	XXX	XXX			XXX		XXX	XXX	XXX
29 Judson Petty 0/0							XXX	XXX					
30 Lawson Pritchett 2/0 XXX													
31Jonorian Foots0/0<													
32Sylvain Yondjouen10/4STARTXXXXXXXXXXXXXXXXXXSTARTSTAR			2/0								XXX	XXX	
33 Aidan Birr 10/0 XXX	31	•	0/0							:			
34 Myles Forristall 0/0			:	START	:	:	:	:	:	:	:	:	
	33		10/0	XXX									
35 Jacob Cruz 7/0 XXX XXX XXX XXX XXX XXX XXX XXX		•	0/0		:			:	:				
	35	Jacob Cruz	7/0	XXX	XXX		XXX	XXX	XXX	XXX			XXX





2024-25 Georgia Tech Football Games Played All games

##	Player	GP-GS	FSU	GSU	SU	VMI	LOU	DU	UNC	ND	VT	UM
36	Kace Adams	0/0										
37	Joseph Moseley	0/0										
38	A.J. Cheeks	0/0										
39	Will Kiker	3/0								XXX	XXX	XXX
39	James Whatley	0/0										
40	Joshua Taylor	0/0										
42	Luke Laughter	0/0										
43	David Shanahan	10/0	XXX	XXX	XXX	XXX	XXX	XXX	XXX	XXX	XXX	XXX
44	Kyle Efford	8/8	START	START	START	START	START	START	START			START
45	Andrew Nelms	0/0										
45	Bayler Duncan	0/0										
46	Henry Freer	10/0	XXX	XXX	XXX	XXX	XXX	XXX	ХХХ	ХХХ	XXX	XXX
47	Joshua Ruder	0/0										
48	Joseph Stoever	0/0										
49	Ronnie Thomas	0/0										
49	Chuma Okoye	0/0										
50	Tana Alo-Tupuola	10/0	XXX	XXX	XXX	XXX	XXX	ХХХ	ХХХ	ХХХ	XXX	XXX
52	Harrison Moore	7/1		XXX		XXX		XXX	XXX	START	XXX	XXX
53	Jack Collins	0/0										
54	Jordan Williams	10/10	START	START	START	START	START	START	START	START	START	START
54	Caleb Dozier	0/0										
55	Corey Robinson II	10/5	XXX	XXX	XXX	XXX	XXX	START	START	START	START	START
56	Jacob Benjamin	0/0										
57	Cade Adams	0/0										
58	Brandon Best	10/0	XXX	XXX	XXX	XXX	XXX	XXX	XXX	XXX	XXX	XXX
59	Thomas Gore	10/0	XXX	XXX	XXX	XXX	XXX	XXX	XXX	XXX	XXX	XXX
59	Will Scissum	0/0										
60	Nick Pearson	0/0										
64	Ryan Purves	0/0										
67	Joe Fusile	10/10	START	START	START	START	START	START	START	START	START	START
68	Bobby Campbell	0/0										
70	Jameson Riggs	0/0										
71	Jordan Brown	5/5	START	START	START	START	START					
72	Weston Franklin	10/10	START	START	START	START	START	START	START	START	START	START
73	Patrick Screws, Jr.	0/0										
74	Benjamin Galloway	4/0	XXX	XXX	XXX	XXX						
76	Kai Greer	0/0										
77	Keylan Rutledge	10/10	START	START	START	START	START	START	START	START	START	START
78	Ethan Mackenny	2/0									XXX	XXX
79	Jordan Floyd	0/0										
80	Brett Seither	0/0										
	Trey Horne	0/0										
82	Jackson Long	0/0										
83	Blake Ragsdale	0/0										
84	Datia	0/0		 CTADT	 CTADT		 CTADT			 CTADT	 CTADT	 CTADT
85	Jackson Hawes	9/7 9/2	XXX	START	0.7.0.1	START	START	XXX		START		START
86	Ryland Goede	8/3	XXX	XXX	XXX	XXX	START	START	XXX	 VVV	 VVV	START
87	Bailey Stockton	10/0	XXX	XXX START	XXX START	XXX	XXX START	XXX START	XXX START	XXX	XXX	XXX START
88	Zeek Biggers	10/10	START							START		
89	Chris Elko	6/0 7/0			 VVV	XXX	 VVV	XXX	XXX	XXX	XXX	XXX
90	Jordan Boyd	7/0			XXX	XXX	XXX	XXX	XXX	XXX	XXX	
91	Jaaymen Rochell	0/0										
92	Ty Thompson Drew Cohen	0/0										
93		0/0										
94	Uche Iloh	0/0	 VVV	 VVV	 VVV	 VVV	 VVV	 VVV	 VVV	 VVV	 VVV	 VVV
95	Jason Moore	10/0	XXX	XXX	XXX	XXX	XXX	XXX	XXX	XXX	XXX	XXX
96	Shymeik Jones	1/0				XXX						
97	Landen Marshall Amontrae Bradford	0/0 7/0		 XXX	 YYY	 VVV	 VVV		 VVV		 VVV	 YYY
98 99		7/0	 YYY	XXX	XXX	XXX	XXX	 Stadt	XXX	 STADT	XXX	XXX
33	Jordan van den Berg	10/5	XXX	XXX	XXX	XXX	XXX	START	START	START	START	START

