

#### 2024 SCHEDULE

#### **AUGUST**

30 ELON (ACCN) W, 26-3

#### **SEPTEMBER**

6	at Northwestern (FS1)	<sup>31</sup> W, 26-20
14	CONNECTICUT (ACCNX)	W, 26-21
21	at Middle Tennessee (ESPNU	) W, 45-17
28	NORTH CAROLINA* (ESPN2)	W, 21-20

#### **OCTOBER**

5	at Georgia Tech* (ACCN)	8 p.m.
18	FLORIDA STATE* (ESPN2)	7 p.m.
26	SMU*	TBA

#### **NOVEMBER**

2	at Miami*	TBA
9	at NC State*	TBA
23	VIRGINIA TECH*	TBA
30	at Wake Forest*	TBA

\*ACC game | All Times Eastern

# **DUKE** Blue Devils (5-0, 1-0 ACC)

### at GEORGIA TECH Yellow Jackets (3-2, 1-2 ACC)

OCT. 5, 2024 | 8 P.M. | ACCN | ATLANTA, GA. | BOBBY DODD STADIUM AT HYUNDAI FIELD (55,000)



Head Coach	Manny Diaz
Record at Duke/Years	5-0/1st
Career Record	26-15
AP/Coaches Rank	/RV



Head Coach	Brent Key
Record at GT/Years	14-11/2nd
Career Record	Same
AP/Coaches Rank	N/A

#### **BROADCAST INFORMATION**

TV: ACCN	
Play-by-Play	Wes Durham
Analyst	Tom Luginbill
Sideline	Dana Boyle

e Devil Sports n LEARFIELD
avid Shumate
Dave Harding
John Roth
John Rose

# Blue Devil Sports rom LEARFIELD David Shumate SIRIUS/XM SiriusXM 381 or 955 on the SXM App

#### **OPENING KICKOFF**

- Now in its 112th season of football, Duke heads to Georgia Tech for an 8 p.m. Saturday kick on ACC Network.
- After meeting for 90 consecutive years, Duke and Georgia Tech did not face each other last year. The series resumes in 2024 with the Yellow Jackets leading 54-35-1 and having won the last three contests. Duke's last victory was a 41-23 triumph on October 12, 2019, aided by a Blue Devil a 28-point outburst in the second quarter.
- Duke stands at 5-0 on the season and will aim for its first 6-0 start since a 7-0 beginning to 1994. The Blue Devils' 5-0 start to the year is already their best since the 1994 campaign.
- Head coach Manny Diaz joins Fred Goldsmith (1994) as the only Duke head coaches to win their first five games.
- Duke has won seven consecutive games dating back to the end of the 2023 season. The winning streak is the longest active streak in the ACC and the third-longest nationally. The Blue Devils' winning streak is tied for the fifth longest in program history.
- The Blue Devils downed North Carolina, 21-20, last Saturday after trailing 17-0 at the half and 20-0 with less than six minutes remaining in the third quarter. The 20-point comeback was the second largest in program history, matching a 21-20 comeback over Georgia Tech on October 30, 1954.

#### #BLEEDBLUE



@DukeFOOTBALL /DukeFootball



• Graduate running back **Star Thomas** was named the ACC Running Back of the Week after rushing for 166 yards on 30 carries and scoring two touchdowns (one rushing; one receiving) in helping Duke to the comeback against North Carolina.



DukeFB

• Through Week 5, Duke leads the ACC in one-score victories (8 points or less) with three against zero losses. Boston College (2-1) and Pitt (2-0) are the only other teams with multiple one-score wins with two apiece.



#### **DUKE COMMUNICATIONS**

Sarah Fetters, Director of Communications (Primary)

- 919.684.8708 (office) 984.209.9104 (cell)
- Sarah.Fetters@duke.edu

 $Henry\,Skutt, Asst.\,Dir.\,of\,Communications\,(Secondary)$ 

- 919-668-4393 (office) 984-287-9011 (cell)
- Henry.Skutt@duke.edu (email)

 $Colleen \, Gunning, Communications \, Staff \, Asst. \, (\textit{Tertiary})$ 

- 919-684-2668 (office) 919-491-1939 (cell)
- Colleen.Gunning@duke.edu (email)

#### **VIRTUAL PRESS BOX**

Game notes, statistics, feature stories and other pertinent information regarding Duke football can be found on GoDuke.com, the official website of Duke Athletics.

#### **POSTGAME INTERVIEWS**

The Duke locker room is closed to the media at all times. Following all home games, head coach Manny Diaz and select student-athletes will address the media in person. On the road, Diaz and select players will be made available virtually via Zoom. A link to the press conference will be made available the day of the game from a member of the Duke Communications Office.

#### **COLLEGEPRESSBOX.COM**

*Collegepressbox* is the official media website for Division I football. For access, please register for an account at collegepressbox.com/register.

#### **ACC MEDIA PORTAL**

Press Conferences and ACC Events: The ACC Media Portal has moved to a new service provider. The Conference will continue to provide video from a variety of press conferences and select ACC Championship footage throughout the athletic year. Game highlights from regular season football and basketball games will no longer be provided. Previous accounts to the ACC Media Portal will no longer be active. If you are interested in access to the new ACC Media Portal, please contact Slim Vollinger, svollinger@theacc.org to gain access and for additional information.

### COVERING THE BLUE DEVILS - WEEK 6 (September 30-October 6)

MONDAY	<u>TUESDAY</u>	WEDNESDAY	<u>THURSDAY</u>	<u>FRIDAY</u>	<u>SATURDAY</u>	<u>SUNDAY</u>
1 p.m.	10 a.m. (approx.)	10 a.m. (approx.)	No Media	No Media	8 p.m.	No Media
Manny Diaz	Select Players	Manny Diaz	Availability	Availability	at Georgia Tech	Availability
Jonathan Brewer	Post-Practice Media	Post-Practice Media	,	,	Postgame	,
Jonathan Patke	Availability (Zoom)	Availability (Zoom)			Press Conference	
Press Conference	7 p.m.				Manny Diaz &	
Blue Devil Tower	Manny Diaz Radio				Plavers	
(ACCNX)	Show				riayeis	

#### **QUICK FACTS**

DUKE UNIVERSITY	
Location	Durham, N.C.
Founded	1838
Enrollment	6,417 (2023)
Nickname	Blue Devils
School Colors	Duke Blue & White
Stadium Brooks Field at	: Wallace Wade Stadium
Capacity/Surface	35,018/Natural grass
President	Vincent E. Price
VP & Director of Athlet	ics Nina E. King
Chair, Duke Athletic Co.	uncil Andrew Janiak
Faculty Athletic Represe	ntative Linda Franzoni

### 2024 DUKE FOOTBALL INFO

Offense	Spread
Defense	Multiple
Lettermen Returning	28
(12 Offense; 14 Defense; 2	Special Teams)
Lettermen Lost	41
(23 Offense; 16 Defense; 2	Special Teams)
Starters Returning	10
(4 Offense; 4 Defense; 2	Special Teams)
Starters Lost	16
(7 Offense, 8 Defense, 1	Special Teams)

#### **DUKE FOOTBALL HISTORY**

First Season	1888
All-Time Record/Seasons	543-556-31 (.494)/111+
All-Time Bowl Record	8-8
Bowl Streak	W5
Last Bowl Game/Year	Birmingham/2023
Result	17-10 win vs. Troy

#### **DUKE-GEORGIA TECH SERIES**

- >> After meeting for 90 consecutive years, Duke and Georgia Tech did not play during the 2023 season but meet again in 2024.
- >> The Yellow Jackets lead the all-time series 54-35-1 and have won the last three meetings.
- >> The Blue Devils had captured three consecutive meetings (2017-18-19) and five of six from 2014-19, before GT responded with wins in 2020-21-22.
- >> In Duke's five most recent victories, four came by double-digit margins.

#### A 5-0 BEGINNING

- >> Duke heads into Saturday's game with a 5-0 record for the first time since 1994, when the club started 7-0.
- >> Since 1940, Duke has started 5-0 or better only five times:
  - > 1941 (9-0)
  - > 1952 (6-0)
  - > 1957 (5-0)
  - > 1988 (5-0)
  - > 1994 (7-0)

#### **SEEKING 6-0**

- >> The Blue Devils enter Saturday looking to get to 6-0 for just the fifth time in program history:
  - > 1933 (9-0)
  - > 1938 (9-0)
  - > 1952 (6-0)
  - > 1994 (7-0)

#### LOOKING FOR THE SIXTH WIN

- >> Duke is one win from bowl eligibility and its sixth win of the campaign.
- >> It would be the Duke's third consecutive season with six or more victories, a first for the program since a four-year stretch in 2012-13-14-15.
- >> The Blue Devils own six or more victories in nine of the last 13 seasons. From 1972-2011, 40 seasons, the program had six total campaigns with six or more victories.

#### MARKED IMPROVEMENT

>> Duke has tallied 22 victories since the start of the 2022 season, just three less than the previous five campaigns (2017-18-19-20-21) combined.

Seasons	Wins	<b>Total Games</b>	Win %
2022-Present	22	31	.710
2017-21	25	61	.410

#### **NEWCOMERS WELCOME**

>> Duke welcomed an ACC-high 49 newcomers to the squad for 2024.

#### ON A WINNING STREAK PART I

- >> Duke owns the ACC's longest active winning streak at seven games. No other ACC school has won more than five games in a row.
- >> Duke's last seven-game winning streak was an eight-game stretch to end the 2013 regular season.
- >> Nationally, Duke's seven-game winning streak is the third longest:

#### **FBS • ACTIVE WINNING STREAK**

8
8
6

#### ON A WINNING STREAK PART II

>> The Blue Devils' seven-game winning streak is tied for the fifth longest in program history:

#### **DUKE • LONGEST WINNING STREAKS**

1	. 1933	9
	1938	9
	1941	9
4	2013	8
5	. 1930	7
	1989	7
	1994	7
	2023-24	7

#### **FIVE STRAIGHT BOWL WINS**

- >> Duke also owns the ACC's longest active bowl winning streak at five games:
  - > 2015 Pinstripe
  - > 2017 Quick Lane
  - > 2018 Walk-On's Independence
  - > 2022 Military
  - > 2023 Birmingham
- >> Nationally, Duke's bowl winning streak is tied for the second longest:

#### **FBS • ACTIVE BOWL WINNING STREAK**

1. Minnesota	7
2. Duke	5
Air Force	5
Fresno State	5
Georgia (excludes national championship games)	5
Northwestern	5
Ohio	5

#### ACC ROAD OPENER

- >> Duke looks for its first win in an ACC road game since downing Boston College 38-31 on November 4, 2022.
- >> The Blue Devils last won their ACC road opener with a 45-10 victory at Virginia Tech on September 27, 2019.

#### **AIMING FOR 2-0 IN ACC PLAY**

>> Following its 21-20 victory against North Carolina, Duke looks to improve to 2-0 in ACC play for the second consecutive season, a first for the program since 1960-61-62-63.

#### **DIAZ'S DUKE DEBUT SEASON**

- >> Duke head coach **Manny Diaz** made his debut with the Blue Devils in Week 1 against Elon after being hired for the head coach position on December 7, 2023.
- >> Most recently the defensive coordinator and linebackers coach at Penn State for two seasons, Diaz spent three years as the head coach at fellow ACC member Miami (2019-21) and guided the Hurricanes to 21 victories and three consecutive bowl appearances.
- > Diaz joins **Fred Goldsmith** (1994) as Duke head coaches to win their first five games.

#### INTRODUCING THE COORDINATORS

- >> With the arrival of Diaz came a new coaching staff -- headlined by offensive coordinator Jonathan Brewer and defensive coordinator Jonathan Patke.
- >> Brewer, who also serves as quarterbacks coach for Duke, joined the staff in Durham after most recently spending time at SMU as quarterbacks coach and co-offensive coordinator. The Rogers, Ark., native has experience working with Diaz, as he was a senior offensive quality coach at Miami for two seasons (2020-21). Brewer helped the Mustangs to an 18-8 overall record and a 13-3 record in conference play (AAC).
- >> Patke, defensive coordinator and linebackers coach for the Blue Devils, is a familiar face along-side Diaz, having worked with him at Miami, Mississippi State and Louisiana Tech. Most recently, Patke was Texas State's defensive coordinator and inside linebackers coach during the 2023 season, helping guide the Bobcats to the program's first eight-win season and FBS bowl appearance.

#### DOWN, NEVER OUT

- >> Duke has already won three games this season when trailing in the fourth quarter at Northwestern (down 13-10; win 26-20 2 OT), versus UConn (down 21-17; win 26-21) and against North Carolina (down 20-7; win 21-20).
- >> The Blue Devils had not registered three fourth-quarter wins in the same season since 2014.
- >> From 2018-23, Duke totaled three fourth-quarter wins.



# >> Trailing 20-0 late in the third quarter against North Carolina, Duke posted 21 unanswered points over the final 21 minutes to equal the second-biggest comeback in program history, matching a 21-20 triumph over Georgia Tech on October 30, 1954.

- >> Duke's largest comeback is a 21-point rally against Florida on October 6, 1962, in a 28-21 victory.
- >> With the comeback, the Blue Devils snapped a five-game losing streak to North Carolina and picked up their first win versus the Tar Heels since a 42-35 triumph on November 10, 2018.

#### **20+ WINS SINCE 2022**

>> Duke's 22 wins since the start of the 2022 campaign make it one of seven ACC squads to hit the 20-win mark during that span:

#### **ACC • 20+ WINS SINCE 2022**

24
23
22
22
21
20
20

#### **GRAND OPENING, GRAND CLOSING**

- >> Duke has started fast this season, outscoring opponents 45-23 during the first quarter.
- >> Even more impressive is Duke's 40-6 advantage in the fourth quarter.
- >> Duke has yet to allow a touchdown during a fourth quarter this season.

#### **ACADEMIC HEISMAN SEMIFINALIST**

- >> The National Football Foundation & College Hall of Fame (NFF) announced Duke graduate WR **Jordan Moore** is a semifinalist for the 2024 William V. Campbell Trophy.
- >> Celebrating its 35th year, the Campbell Trophy recognizes an individual as the absolute best football scholar-athlete in the nation for his combined academic success, football performance and exemplary leadership.
- >> In December of 2014, Duke won the first William V. Campbell Trophy in program history as LB **David Helton** took home the prestigious honor.

#### **MORE ON MOORE - ON THE FIELD**

- >> WR **Jordan Moore** has scored eight TDs in his last 10 games dating back to last season.
- >> Over his last eight games dating back to last season, Moore has 54 receptions (6.75/game) for 738 yards (92.25/game) and seven TDs.

#### **MOORE'S STREAK CONTINUES**

>> Last Saturday, Moore stretched his streak of consecutive games with at least one pass reception to 31, a mark which ranks eighth on Duke's all-time chart. The list is topped by **Conner Vernon**, who registered 48 consecutive games with at least one catch from 2009-12.

- >> Moore's active streak also is tops in the ACC, two games better than Wake Forest's Donavon Greene. Nationally, Moore's streak ranks tied for the 10th longest.
- >> Moore has posted multiple receptions in 29 of those 31 games:

#### **ACC • ACTIVE STREAK • GAMES WITH 1+ RECEPTION**

1.	Jordan Moore, Duke	31
2.	Donavan Greene, Wake Forest	29

#### **MOORE AMONG THE ACC'S BEST**

>> Moore ranks second in the ACC in total receiving yards (420), second in receptions of 20+ yards (8), third in total receptions (28), fourth in receiving yards per game (84.00), sixth in receptions per game (5.60) and seventh in receiving TDs (3).

#### ACC • 20+ YARD RECEPTIONS • 2024

<u>1.</u>	Xavier Restrepo, Miami	9
2.	Jordan Moore, Duke	8
	Ja'Corey Brooks, Louisville	8
4.	Elijah Arroyo, Miami	7
	Jaylin Lane, Virginia Tech	7

#### MOORE ON DUKE'S RECEIVING CHARTS

- >> Moore ranks among Duke's all-time leaders in pass receptions and receiving yardage.
- >> With 121 yards in Week 2 at Northwestern, Moore upped his total to five 100-yard receiving games, moving him into a tie for 11th on the school's career list.
- >> With four catches last week, the Sykesville, Md., native moved up to 11th on the Blue Devil all-time ledger. With 80 receiving yards last week, Moore is 13th on Duke's career list.

#### **DUKE • CAREER PASS RECEPTIONS**

<u>11.</u>	Jordan Moore	2021-р	150
10.	Wes Chesson	1968-70	164
	Jalon Calhoun	2019-23	253
3.	T.J. Rahming	2015-18	253
	Jamison Crowder	2011-14	283
1.	Conner Vernon	2009-12	283

#### **DUKE • CAREER RECEIVING YARDS**

13.	Jordan Moore	2021-р	1,911
12.	Walter Jones	1988-91	1,968
3.	Clarkston Hines	1986-89	3,318
2	Jamison Crowder	2011-14	3,641
1.	Conner Vernon	2009-12	3,749

#### A STAR IN THE BACKFIELD

- >> Graduate RB **Star Thomas** has churned up ground yards in senior RB **Jaquez Moore's** absence.
- >> In the last three games, all starts replacing Moore, Thomas has gained 399 ground yards, rushed for three touchdowns and added one receiving score. He has eclipsed the 100-yard rushing mark in all three tilts.
- >> Thomas is the first Blue Devil with three consecutive 100-yard rushing performances since Mataeo Durant on September 25 (vs. Kansas/124), October 2 (vs. North Carolina/114) and October 9 (vs. Georgia Tech/152), 2021.
- >> Thomas is just the sixth Duke running back to have three or more consecutive 100-yard ground games. The Duke record for 100-yard games in a season in six.
- >> Against North Carolina, Thomas caught a 29yard pass for a touchdown in the third quarter and scooted two yards on the ground for another score in the fourth quarter. Thomas became the first Blue Devil with a rushing and receiving TD in the same game since Durant against Northwestern on September 18, 2021.
- >> Thomas' 211 all-purpose yards (166 rush; 45 receiving) are the eighth most by a Blue Devil since 2000 and the most since Durant's 296 (255 rush; 41 receiving) versus Charlotte on September 3, 2021.
- >> Thomas' 166 total rushing yards versus the Tar Heels marked the second-highest single-game total by a Duke RB in a win over North Carolina, trailing only a 193-yard performance by Jack Alexander in 1935.
- >> Thomas gained 122 of his 166 ground yards after intermission against UNC, including 78 in the fourth quarter, as Duke erased deficits of 17-0 at halftime and 20-0 in the third quarter.
- >> Thomas was tabbed the ACC Running Back of the Week for his efforts against the Tar Heels.

#### THOMAS ON THE ACC LEADERBOARD

>> A native of Homer, La., Thomas leads Duke in rushing with 480 yards this season on 99 carries. Within the ACC, he stands fourth in rushing yards and second in rushing attempts.

#### **ACC • TOTAL RUSHING YARDS • 2024**

1.	Omarion Hampton, North Carolina	658
2.	Bhayshul Tuten, Virginia Tech	532
3.	Brashard Smith, SMU	509
4.	Star Thomas, Duke	480
5.	Phil Mafah, Clemson	342

#### **MOORE WORKING WAY BACK**

>> At Northwestern, senior RB Jaquez Moore rushed three times for 11 yards to push his career yardage total to 1,229. The Live Oak, Fla., native left the contest due to injury and missed the UConn and Middle Tennessee contests before returning for one carry against North Carolina.

#### MOORE CLIMBING RUSHING YARDAGE LIST

>> With 1,229 career yards, senior RB **Jaquez Moore** ranks 38th on Duke's career list, just 128 yards from moving into 30th and 761 yards shy of the school's top 10.

>> He ranks fourth on Duke's all-time chart for highest average per rushing attempt:

DUI	KE • HIGHEST AVERAGE PER	RUSH ATT.	(Min. 200)
1	Red Smith (243-1,471)	1951-53	6.05
2.	Ace Parker (316-1,856)	1934-36	5.87
3.	Elmore Hackney (232-1,359)	1935-37	5.86
4.	Jaquez Moore (214-1,229)	2022-р	5.74
5.	Jela Duncan (377-2,025)	2012-16	5.37

#### **MURPHY THROUGH FIVE GAMES AT DUKE**

>> After transferring to Duke in January, redshirt sophomore **Maalik Murphy** was named the Blue Devils' starting quarterback in mid-August. The Inglewood, Calif., product is rising up the Duke record books through his first five games:

#### **DUKE QBs • PASSING YARDS IN FIRST 5 STARTS**

<u>7.</u>	Maalik Murphy	2024	1,226
6.	Billy Ray	1989	1,229
5.	Chase Brice	2020	1,271
4.	Gunnar Holmberg	2021	1,324
3.	Sean Renfree	2010	1,464
2.	Anthony Dilweg	1985-88	1,487
1.	Dave Brown	1989	1,594

#### **DUKE QBs • PASSING TDs IN FIRST 5 STARTS**

1.	Quentin Harris	2018-19	14
2.	Maalik Murphy	2024	12
3.	Dave Brown	1989	11
4.	Sean Renfree	2010	10
5.	Anthony Boone	2012-13	9

#### **DUKE QBs • PASSING TDs IN SEASON'S FIRST 5 GAMES**

1.	Maalik Murphy	2024	12
	Anthony Dilweg	1988	12
3.	Quentin Harris	2019	11
	Thaddeus Lewis	2007	11
5.	Dave Brown	1991	10
	Sean Renfree	2010	10

#### MURPHY WITHIN THE ACC

>> This season, QB **Maalik Murphy** ranks among the ACC leaders in pass attempts (T1st/177), completions (3rd/107), passing touchdowns (3rd/12), total offensive plays (4th/185), total passing yards (4th/1,226), passing yards per game (9th/245.20) and total offensive yards per game (10th/235.80).

#### **GAME-WINNING TOUCHDOWN PASSES**

>> Maalik Murphy is the third QB in Duke history to throw multiple game-winning touchdowns in the fourth quarter or overtime in the same season, joining Spencer Romine (1999) and Brandon Connette (2013).

- >> Murphy joins Romine, Connette, **Ben Bennett** and **Dave Brown** as the only Duke QBs to throw multiple game-winning touchdowns in the fourth quarter or overtime in a respective career.
- >> Among quarterbacks nationally this season, Murphy ranks tied for fifth in second half/overtime touchdown passes with five.

#### 5-0 AT DUKE

>> QB Maalik Murphy became the first Blue Devil quarterback to win his first five Duke starts since Anthony Boone (Virginia/2012; N.C. Central, Memphis, Navy & Virginia/2013).

>> Murphy, Boone and **Worth Lutz** (1952) are the only QBs to win their first five starts as Blue Devils.

#### 7-0 AS QB1

>> QB **Maalik Murphy** is 7-0 as a starting quarterback with five wins at Duke and victories against BYU and Kansas State at Texas. His seven consecutive wins mark the third-longest streak nationally:

#### **FBS • ACTIVE STREAK • QB STARTS WON**

<i>3</i> .	Maalik Murphy, Duke	
	Bryson Daily, Army West Point	8
1.	Brady Cook, Missouri	8

#### **DALMOLIN'S CAREER PERFORMANCE**

>> Graduate TE **Nicky Dalmolin** had a career-best day at Middle Tennessee, finishing with a personal-best 100 yards receiving and two touchdowns.

- >> Dalmolin became the 17th tight end in Duke history with a 100-yard receiving game.
- >> Dalmolin's two touchdowns are tied for the third most in a game by a Duke tight end.

#### PANCOL IN THE END ZONE

>> Graduate WR **Eli Pancol** returned to the gridiron this year after missing the entire 2023 season due to injury. He has returned and already set a season high for touchdown grabs with four. His four TD catches lead Duke and rank tied for third in the ACC, behind only Miami's Xavier Restrepo (5) and Syracuse's Trebor Pena (5).

>> Pancol has caught at last one pass in 20 consecutive games dating back to the 2021 campaign.

#### **BROWN'S BIG DAY**

>> Redshirt freshman WR **Que'Sean Brown** caught a Duke rookie second-best 11 passes for 87 yards and his first career touchdown against UConn.

>> Brown put Duke ahead for good with a 20-yard scoring reception with 11:49 to play. He became the second Duke freshman in the last 50 years to catch a game-winning TD pass in the fourth quarter, joining **Conner Vernon** against Virginia in 2009.

#### A NATIONALLY RANKED DEFENSE

>> Heading into Saturday's game, the Blue Devils are among the nation's top 30 in many defensive categories:

Category	Number	<b>NCAA Ranking</b>
Tackles for Loss/Game	10.4	2nd
Fumbles Recovered	5	7th
Sacks/Game	3.40	8th
3rd Down Conversion Pct.	0.265	10th
Passing Effic. Defense	99.17	12th
Turnovers Gained	9	16th
Passing Yards Allowed/Gan	ne 155.8	18th
Total Defense	288.8	25th
Scoring Defense	16.2	28th

#### **SCORING DEFENSE**

>> Duke (16.20) ranks fifth in the ACC in scoring defense. In 2023, Duke held four opponents to single digits en route to leading the ACC in scoring defense (19.00).

- >> The Blue Devils have kept seven straight opponents to 21 or fewer points dating back to the 2023 campaign, and 15 of their last 19.
- >> This year marks the fifth time in the last 50 years Duke has held each of its first five opponents to 21 points or less.
- >> Duke has won 21 straight games when holding its opponent to fewer than 10 points, with the last loss coming in a 7-0 decision versus Rutgers on October 3, 1987.

#### SECOND NATIONALLY IN TFL/GAME

>> Duke has felt at home in the opposing backfield this season, ranking second nationally in tackles for loss per game with 10.40:

#### FBS • TFL PER GAME • 2024

1.	Ole Miss	10.60
2.	Duke	10.40
3.	East Carolina	10.00
4.	Old Dominion	8.75

#### LIVING IN THE BACKFIELD

>> Dating back to the North Carolina tilt on November 11, 2023, Duke has totaled 84.0 TFL, an average of 9.33 during its last nine games.

>> In the last nine games, Duke has booked 10.0 or more TFL four times and 6.0 or more in eight contests.

>> Since the start of the 2023 campaign, the Blue Devils have 6.0 or more TFL in 12 games.

#### FIVE WITH 4.0+

>> This season, five Blue Devils own 4.0 or more tackles for loss with Alex Howard (8.5), Cameron Bergeron (6.5), Vincent Anthony Jr. (5.0), Aaron Hall (4.5) and Wesley Williams (4.0).

>> Within the ACC, Duke owns two of the league's top five in TFL with Howard (2nd) and Bergeron (T5th).

#### FIFTH NATIONALLY IN SACKS

>> Duke has tallied 17.0 sacks this season to stand tied for fifth nationally, trailing only Boise State (19.0), Miami (18.0), Oklahoma (18.0) and Ole Miss (18.0).

#### **ALL PART OF THE PLAN**

>> With Duke defensive coordinator **Jonathan Patke** at Texas State last year, the Bobcats ranked third nationally in tackles for loss (8.31 per game) and 10th in sacks (3.08 per game).

>> Last year as Penn State's defensive coordinator and linebackers coach, **Manny Diaz** helped the Nittany Lions stand second nationally in tackles for loss (8.54/game) and first in sacks (3.77/game).

#### **TOPPING THE ACC IN YARDS PER PLAY**

>> Aided by its league-leading tackle for loss total, Duke also paces the ACC in fewest yards per play allowed at 4.07:

#### ACC • YARDS PER PLAY ALLOWED • 2024

1.	Duke	4.07
2.	Cal	4.37
3.	Miami	4.42
4.	Louisville	4.51

#### LITTLE THROUGH THE AIR

>> In five games, Duke has yielded just four passing touchdowns, tied for the 28th fewest nationally.

>> Duke's pass efficiency defense (99.17) ranks third in the ACC, behind only Cal (90.26) and Miami (96.41).

#### **TURNOVERS TO POINTS**

>> Duke has 48 points off turnovers in the last four games, 10 each against Northwestern and UConn and 28 versus Middle Tennessee.

>> While Duke did not score off a turnover against North Carolina, **Tre Freeman's** game-sealing interception with 30 seconds to play allowed Duke to run out the clock and preserve the win.

>> The Blue Devils forced and recovered three fumbles in the first quarter at Middle Tennessee and turned each into a touchdown before adding an interception that turned into a touchdown in the second half.

#### **NEW LINEBACKERS A HIT**

>> Duke welcomed two transfer linebackers in **Alex Howard** (Youngstown State) and **Ozzie Nicholas** (Princeton).

>> Through the first five weeks, the two have been anchors for Duke's defense, accumulating more than 17 percent of the team's tackles and TFL:

Category	<b>Howard &amp; Nicholas</b>		Team Totals (%)
Tackles		65	373 (17.43)
Tackles for	Loss	10.0	52.0 (19.23)
Quarterba	ck pressures	4	28 (14.29)

#### **HOWARD TOPS IN TFL**

>> Graduate LB **Alex Howard** ranks second in the ACC in tackles and TFL per game at 1.70:

#### **ACC • TACKLES FOR LOSS PER GAME • 2024**

1.	Donovan Ezeiruaku, Boston College	1.90
2.	Alex Howard, Duke	1.70
3.	Rasheem Biles, Pitt	1.63

>> Nationally, Howard stands ninth in tackles for loss per game.

#### **BERGERON'S BREAKOUT**

>> Senior LB **Cameron Bergeron** is in the midst of his most productive season at Duke. The Albany, Ga., native has already tallied 6.5 tackles for loss after entering this season with none in his career:

Year(s)	G/GS	Tackles	TFL	Sacks	PBU
2021-23	33/1	17	0.0-0	0.0-0	0
2024	5/2	30	6.5-0	1.5-11	2

#### **MOORE BUILDING ON 2023**

>> In 2023, **Terry Moore** shifted from running back into the defensive secondary, and played in 12 total games with six starting assignments at safety. The Washington, N.C., product contributed 43 tackles including 3.5 TFL and 2.5 sacks.

>> Already this season, he has recorded his first career interception and forced fumble while booking 27 tackles, tied for the fourth most on the squad.

#### INTERCEPTIONS IN CONSECUTIVE GAMES

>> Aided by an interception in consecutive games, at Northwestern and versus UConn, Moore stands tied for 14th nationally with two INTs.

>> Within the ACC, he is tied for fourth and trails only Cal's Nohl Williams (4), SMU's Ahmaad Moses (3) and Miami's Mishael Powell (3).

#### **BREAKING IT UP**

>> Senior CB **Joshua Pickett** is tied for 31st nationally with five total PBUs and tied for fifth in the ACC, trailing only Cal's Nohl Williams (7), Boston College's Amari Jackson (6), Syracuse's Clarence Lewis (6) and Virginia Tech's Mansoor Delane (6).

#### STONE STEPS IN

>> With S Jaylen Stinson missing the majority of the Middle Tennessee contest due to a targeting penalty, redshirt freshman S DaShawn Stone filled in admirably, booking four tackles, his first career interception and first career fumble recovery.

>> Stone is seventh on the team with 21 tackles this fall and is one of three Blue Devils with an interception.

#### PLACEKICKING WITH PELINO

>> Junior **Todd Pelino** is in his third season handling the placement kick duties for the Blue Devils.

>> Pelino arrived at Duke as a non-scholarship student-athlete, but was awarded a scholarship prior to the 2023 season. He responded by making 18-of-23 (.783) field goal attempts and all 38 PAT tries.

>> In Week 2 at Northwestern, the right-footed kicker became the 18th player in Duke history to reach 150 career points.

>> Against UConn during Week 3, Pelino booted his third career field goal of 50+ yards, nailing a 53-yard attempt in the second quarter.

>> Pelino stands fourth in Duke history in field goals of 50+ yards made:

#### **DUKE • CAREER 50+ YARD FIELD GOALS MADE**

4.	Todd Pelino	2022-р	3
3.	Brent Garber	2000-03	4
2.	Sims Lenhardt	1996-99	6
1.	Ross Martin	2012-15	8

#### PERFECT ON PATS

>> K **Todd Pelino** is one of three placekickers in Duke history with a perfect mark on PATs (minimum 40 attempts), joining **Nick Maggio** (50-50; 2007-10) & **Will Snyderwine** (84-84; 2009-11).

>> The Cornelius, N.C., native is a perfect 76-of-76 on PATs during his Blue Devil tenure and against North Carolina surpassed **Charlie Ham** for third all-time on Duke's consecutive PATs made chart:

#### **DUKE • CONSECUTIVE PATS MADE**

1.	Ross Martin	2012-15	152
2.	Will Snyderwine	2009-11	84
3.	Todd Pelino	2022-р	76
4.	Charlie Ham	2019-23	75
5.	Sims Lenhardt	1996-99	62

#### **REYNOLDSON NOW PUNTING**

>> Freshman **Kade Reynoldson** earned the starting punting job. The Australia native enrolled at Duke in January, 2024.

>> This season, of his 28 punts, 14 (50.00 percent) have been downed inside the opponent 20-yard line. He has created 13 fair catches.

>> Against UConn in Week 3, Reynoldson finished with seven punts and three downed inside the opponent 20-yard line, paired with two of 50+ yards. He was named to the Ray Guy Award "Ray's 8" list following the performance.

>> Last Saturday against North Carolina, Reynoldson had four of his seven boots downed inside the 20-yard line and two inside the 10.

#### **TOP ROOKIE PUNTER**

>> In his first year, **Kade Reynoldson** ranks third in the ACC in punting average, and 15th nationally, at 45.79 and is the top-ranked rookie in the league:

#### ACC • YARDS PER PUNT • 2024

3.	Kade Reynoldson, Duke (Fr.)	45.79
2.	Daniel Sparks, Virginia (Sr.)	47.40
1.	Alex Mastromanno, Florida State (Sr.)	49.75

>> Among freshmen nationally, Reynoldson stands second in punting average:

#### NATIONALLY • FRESHMEN YARDS PER PUNT • 2024

1.	Jacob Ulrich, Kennesaw State	46.89
2.	Kade Reynoldson, Duke	45.79
3.	Rhys Dakin, Iowa	43.65

#### **NEW LOCKER ROOM COMPLETE**

>> Duke unveiled its refreshed locker room in late July after eight months of significant renovations to the space and surrounding first floor areas of the Yoh Football Center.

>> The renovation was made possible due to generous donations from members of the Starting 11 - the primary philanthropic group dedicated to Duke football.

>> The space features a modern look with innovative technological features, including antimicrobial lighting integrated into the ceiling and personalized lockers for each player.

#### THIRD FLOOR YOH CENTER RENOVATION

>> The Yoh third floor renovation was also competed in September. Included in the new players' lounge floor are:

- > Two directview LED screens
- > Five gaming systems
- > Pop-A-Shot
- > Pool
- > Ping pong
- > Recovery lounge with dry floats massage chairs and nap pods
- > Antimicrobial lighting

>> The outdoor lounge and basketball court just off the third floor should be complete in October.

#### **AMONG THE NATION'S BEST**

>> Duke was tabbed the No. 6 university in the country in the latest *U.S. News & World Report* Best College Rankings in September of 2024.

>> Of the top 14 schools on the list, only three have FBS football programs:

	USNWR	2024	Record Since
School	Ranking	Record (W%)	2022 (W%)
Stanford	4	2-2 (.500)	8-20 (.286)
Duke	T-6	5-0 (1.000)	22-9 (.710)
Northweste	rn T-6	2-2 (.400)	11-18 (.379)

#### **DUKE ATHLETICS IN RARE COMPANY**

>> The Duke athletic department was one of just six to achieve sustained success across the board during the 2023-24 academic year.

>> The Blue Devils were joined by just five other schools that all made an FBS bowl game and qualified for the NCAA Tournament in men's basketball, women's basketball, baseball and softball.

#### **DUKE RECORD WHEN...** 2024 Home Away Neutra Day Night Overtime Overtime Home 0-0 Overtime Away Overtime Neutral 1-0 August August Home August Away 0-0 August Neutral 0-0 September 4-0 September Home September Away September Neutral October October Home 0-0October Away 0-0 October Neutral 0-0 <u>November</u> November Home **November Away** November Neutral 0-0December December Home 0-0 **December Away** December Neutral 0-0 January Margin 10 pts or less Margin 7 pts or less 3-0 Margin 3 pts or less 1-0 Score 20+ points Score 30+ points Score 40+ points Score 50+ points Score 60+ points 0 - 0Allow 10 or less points Allow 20 or less points Following a loss Following a win 4-0 Scoring first 2-0 Leading after 1st qtr Trailing after 1st qtr Tied after 1st qtr 0-0 Leading after 2nd qtr 3-0 Trailing after 2nd qtr 2-0 Tied after 2nd qtr Leading after 3rd qtr Frailing after 3rd qtr Tied after 3rd qtr With 100-yard rusher 3-0 With 300-yard passer With 100-yard receiver 3-0 Committing 0 turnovers Committing 1 turnover Committing 2 turnovers Committing 3 turnovers 0 - 0Committing 4 turnovers Committing 5+ turnovers Forcing 0 turnovers Forcing 1 turnover Forcing 2 turnovers Forcing 3 turnovers Forcing 4 turnovers Forcing 5+ turnovers Score Defensive TD Score Special Teams TD

2024 STARTI	NG LINE	UPS							An account of		1.000.098
Offense	QB	RB	TE	WR	WR	WR	LT	LG	С	RG	RT
ELON	Murphy	Ja. Moore	Dalmolin	Jo. Moore	Pancol	Hagans	Fina	Krings	Craycraft	Ju. Pickett	Parker
at Northwestern	Murphy	Ja. Moore	Dalmolin	Jo. Moore	Pancol	Hasley (TE)	Fina	Krings	Craycraft	Ju. Pickett	Parker
CONNECTICUT	Murphy	Thomas	Dalmolin	Jo. Moore	Pancol	Hagans	Fina	Krings	Craycraft	Ju. Pickett	Parker
at Middle Tennessee	Murphy	Thomas	Dalmolin	Jo. Moore	Pancol	Hagans	Parker	Schon	Craycraft	Krings	Ju. Pickett
NORTH CAROLINA	Murphy	Thomas	Dalmolin	Jo. Moore	Pancol	Hagans	Fina	Krings	Craycraft	Ju. Pickett	Parker

at Georgia Tech FLORIDA STATE

SMU

at Miami at NC State

VIRGINIA TECH

at Wake Forest

Defense	DE	DT	NT	Vyper	MLB	WLB	Star	СВ	S	ROV	СВ
ELON	Anthony Jr.	Charles	Hall	Williams	Morris Jr.	Howard	Freeman	Rivers	T. Moore	Stone	Jo. Pickett
at Northwestern	Anthony Jr.	Charles	Hall	Williams	Nicholas	Howard	Freeman	Rivers	T. Moore	Stinson	Jo. Pickett
CONNECTICUT	Anthony Jr.	Charles	Hall	Williams	Freeman	Howard	Bergeron	Rivers	T. Moore	Stinson	Jo. Pickett
at Middle Tennessee	Anthony Jr.	Charles	Hall	Williams	Nicholas	Howard	Bergeron	Rivers	T. Moore	Stinson	Jo. Pickett
NORTH CAROLINA	Anthony Jr.	Charles	Hall	Williams	Nicholas	Howard	Freeman	Rivers	T. Moore	Stinson	Jo. Pickett

at Georgia Tech FLORIDA STATE

SMU

at Miami

at NC State

VIRGINIA TECH

at Wake Forest

### **2024 POINTS OFF TAKEAWAYS**

Opponent	QTR	то	Led To	PTS
Northwestern	1st	INT	TD	7
Northwestern	2nd	Fumble	FG	3
UConn	2nd	Fumble	FG	3
UConn	4th	INT	TD	7
MTSU	1st	Fumble	TD	7
MTSU	1st	Fumble	TD	7
MTSU	1st	Fumble	TD	7
MTSU	4th	INT	TD	7

### **2024 POINTS OFF GIVEAWAYS**

Opponent	QTR	то	Led To	PTS
UConn	2nd	INT	TD	7

Game	Coin Toss	Duke KO/Rec.	Duke First Play	Duke 1st Poss.	Opponent 1st Poss.	Kickoff Time	Game Length	Duke Helmet	Duke Jersey	Duke Pants	Result
ELON	Elon	KO	Ja. Moore 7-yd Rush	FG	Punt	7:32 p.m.	2:58	White	Blue	White	W, 26-3
at Northwestern	Duke	KO	Ja. Moore 2-yd Rush	Punt	FG	9:05 p.m.	3:49	Blue	White	Blue	W, 26-20
CONNECTICUT	Duke	ко	Thomas 2-yd Rush	TD	Punt	6:02 p.m.	3:21	White	Blue	Blue	W, 26-21
at Mid. Tennessee	Duke	KO	Dalmolin 4-yd Pass	TD	TD	4:05 p.m.	4:57	White	White	White	W, 45-17
NORTH CAROLINA	UNC	Rec.	Thomas 6-yd Rush	Punt	Punt	4:05 p.m.	3:37	Black	Black	Black	W, 21-20
at Georgia Tech											
LORIDA STATE											
SMU											
at Miami											
t NC State											
'irginia Tech											
it Wake Forest											



		DE	FEN	ISE			
7+ TACKLES Player Nicholas, O. Stinson, J. Howard, A. Freeman, T. Morris Jr., N. Bergeron, C. Rivers, C. Moore, T. Pickett, Jo. Williams, W.	'19 - - - - - - -	'20  0    	'21 -2 0 0 0 0 -	'22 6 4 1 0 0 0 1 0	'23 9 7 4 8 5 1 2 0 1	'24 1 2 4 1 0 3 0 1 0	Career 16 15 9 9 5 4 3 3 1
10+ TACKLES Player Nicholas, O. Freeman, T. Howard, A. Morris Jr., N. Stinson, J. Moore, T. Rivers, C.	'19 - - - - -	'20 - 0 - 0	'21 0 0 0 0 0	'22' 2 0 1 0 1 0 0	23 6 5 0 2 1 1	'24 1 0 1 0 0 1	Career 9 5 2 2 2 2 1
GAMES WITH Player Howard, A. Smith, R. Anthony Jr., V. Freeman, T. Hall, A. Moore, T. Reese, M. Stinson, J. Williams, W. Bergeron, C. Johnson, K. Morris Jr., N. Pickett, Jo.	'19 — —	'20' — 0 — — 0 0 — — — — — — — — — — — — —	CK '21	'22 1 2 0 1 0 2 0 1 0 0 0 0 0 0	'23 2 2 1 1 0 0 1 1 0	'24 2 1 2 0 1 0 1 0 1 0	Career 5 5 5 3 2 2 2 2 2 2 1 1 1 1 1 1
MULTIPLE SAC Player Anthony Jr., V. Howard, A. Williams, W.	(40	AME '20 — 0 —	\$ '21 0	′22 0 0 —	'23 0 1 0	'24 1 0 1	Career 1 1 1
GAMES WITH Player Stinson, J. Freeman, T. Moore, T. Rivers, C. Pickett, Jo. Smith, R. Stone, D.	AN '19 — — — — —	1NTE '20 0 — — — 0	RCEF '21 0 0 - - 0 0	PTION '22 2 0 0 1 0 0	'23 1 1 0 1 1 1	'24 0 1 2 0 0 0	Career 3 2 2 2 1 1 1 1
GAMES WITH Player Smith, R. Bergeron, C. Freeman, T. Hall, A. Moore, T. Pickett, Jo. Robinson, K. Rivers, C. Stinson, J. Stone, D. Williams, W.	A C/ 19 — — — — — — —	AUSE '20 0    0	21 1 0 0 0 - 0 - 0	JMBL '22 1 1 0 0 0 0 0 1 — — — —	E '23 1 0 1 1 0 0 0 0 0	'24 0 0 0 0 1 1 1 0 1	Career 3 1 1 1 1 1 1 1 1 1 1 1 1 1 1 1 1 1 1
GAMES WITH Player Howard, A. Stinson, J. Charles, K. Nicholas, O. Anthony Jr., V. Bergeron, C. Freeman, T. Moore, T. Morris Jr., N. Stone, D.	A Fl '19 — — — — — —	JMB '20 0 1 0 — — —	LE RE '21 0 0 0 0 0 0	22 2 1 0 - 1 1 0 1 0	ERY '23 0 1 1 1 0 0 0 0 1 0	'24 1 0 1 1 0 0 1 0 0	Career 3 3 2 2 1 1 1 1 1 1

		OF	FEN	ISE			
GAMES WITH Player Moore, Jo. Hagans, S. Pancol, E. Brown, Q.	5+ F '19 — — —	720 - - 1	PTIOI '21 0 0 0 —	YS '22 5 2 0 —	'23 6 1 0	'24 3 0 1 1	Career 14 3 2 1
GAMES WITH Player Moore, Jo. Pancol, E. Dalmolin, N. Thomas, S. Hagans, S. Hasley, J. Brown, Q. Robertson, J.	A RI '19  - 3	20  1 0 0   0	/ING	TD '22 5 0 4 3 4 0 —	'23 6 - 0 2 0 1 0	'24 3 3 1 1 0 1 1	Career 14 8 6 4 2 1 1
GAMES WITH Player Dalmolin, N. Hagans, S. Moore, Jo. Pancol, E.	MU '19 — — — 0	LTIPL '20 0 — — 0	E RE0 '21 0 0 0 0	CEIVI '22 0 1 0 0	NG T '23 0 0 1 —	DS '24 1 0 0	Career 1 1 1 1
GAMES WITH Player Moore, Jo. Dalmolin, N. Hagans, S. Pancol, E.	100 '19 — — — 0	+ YAI '20 - 0 - 0	RDS F '21 0 0 0 0	722 1 0 1	VING '23 2 0 0 0	6 '24 2 1 0 0	Career 5 1 1
GAMES WITH Player Thomas, S. Moore, Ja. Moore, Jo.	50+ '19 — —	YAR '20 3 —	DS RU '21 5 0 1	JSHIN '22 3 6 0	VG '23 5 7 0	'24 4 0 0	Career 20 13 1
GAMES WITH Player Thomas, S. Moore, Ja. Moore, Jo.	100 '19 — —	+ YAI '20 2 —	RDS F '21 1 0 1	722 1 0 0	1NG '23 0 2 0	'24 3 0 0	Career 7 2 1
GAMES WITH Player Thomas, S. Moore, Ja. Moore, Jo. Jones, P. Belin IV, H. Loftis, G.	A RI '19 — — — —	'20 3 — — — —	NG T '21 4 0 3 — —	D '22 5 5 0 — 0	'23 3 6 0 1 1	'24 2 1 0 2 —	Career 17 11 3 3 1
GAMES WITH Player Thomas, S. Moore, Ja.	MU '19 —	LTIPL '20 1 —	E RU '21 1 0	SHIN '22 0 1	G TE '23 0 0	24 1 0	Career 3
GAMES WITH Player Murphy, M. Loftis, G.	200 '19 —	+ YAI '20 — —	RDS F '21 —	PASSII '22 —		'24 5 —	Career 5 2
GAMES WITH Player	300 '19	+ YAI '20	RDS F '21		NG '23	'24	Career
GAMES WITH Player Murphy, M. Loftis, G. Belin IV, H.	2+ F '19 — —		NG T '21 — —	DS '22 — — 0	'23 1 3 1	'24 4 —	Career 5 3 1

	SP	ECI <i>!</i>	AL T	EAN	/IS		
FIELD GOALS Player Pelino, T.		0+ Y/ '20 —		'22 2	'23 7	'24 4	Career 13
FIELD GOALS Player Pelino, T.			ARDS '21 —	'22 0	'23 2	'24 1	Career 3
GAMES WITI Player Pelino, T.		PATS '20 —	'21 —	'22 5	'23 8	'24 2	Career 15
PUNTS OF 50 Player Reynoldson,	'19	'20	'21 —	'22 —	'23 —	'24 7	Career 7
PUNTS OF 70 Player	0+ YA '19		'21	'22	'23	'24	Career
PUNTS DOW Player Reynoldson,	'19	'20		E 20 '22 —	'23 —	'24 14	Career 14
GAMES WITI Player Williams, W. Hopson, J. Rivers, C. Smith, R.	'19 —	LOCK '20 — 0 — 0		UNT/ '22 0 0 1 1		'24 1 1 —	Career 3 1 1
GAMES WITI Player Stinson, J.	H A K '19 —	1CKOI 120 0		TURN '22 0	1 FOR '23 0		Career 2
GAMES WIT Player Hagans, S.			RETU '21 —				Career 1



OFFE	OFFENSE (SPREAD)								
WR	4	ELI PANCOL	6-3, 205, Gr.						
OR	7	JAVON HARVEY	5-11, 189, Gr.						
LT	75	BRUNO FINA	6-5, 300, Gr.						
	66	Caleb Dorris	6-6, 290, R-Fr.						
LG	71	CALEB KRINGS	6-3, 317, Gr.						
	64	Eric Schon	6-2, 305, Gr.						
С	72	MATT CRAYCRAFT	6-3, 300, R-So.						
	62	Michael Barr	6-3, 315, Gr.						
RG	77	JUSTIN PICKETT	6-7, 317, R-Jr.						
	73	Jack Purcell	6-5, 305, Gr.						
RT	53	BRIAN PARKER II	6-5, 300, R-So.						
	78	James Pogorelc	6-8, 300, Gr.						
WR	2	SAHMIR HAGANS	5-10, 188, R-Jr.						
OR	14	QUE'SEAN BROWN	5-8, 165, R-Fr.						
WR	8	JORDAN MOORE	6-0, 195, Gr.						
	11	Chase Tyler	6-2, 185, Fr.						
or	1	Jontavis Robertson	5-11, 195, R-Sr.						
TE	81	NICKY DALMOLIN	6-4, 235, Gr.						
	15	Jake Taylor	6-5, 235, R-So.						
	80	Vance Bolyard	6-5, 240, R-Fr.						
	46	Tony Boggs	6-4, 290, R-Fr.						
or	93	Will Seiler	6-4, 285, Gr.						
RB	9	JAQUEZ MOORE	5-10, 205, Sr.						
	17	Star Thomas	6-0, 210, Gr.						
or	5	Peyton Jones	5-10, 192, So.						
or	13	Quran Boyd	5-10, 190, R-Fr.						
QB	6	MAALIK MURPHY	6-5, 230, R-So.						
	3	Henry Belin IV	6-3, 220, R-So.						
or	12	Grayson Loftis	6-3, 215, So.						

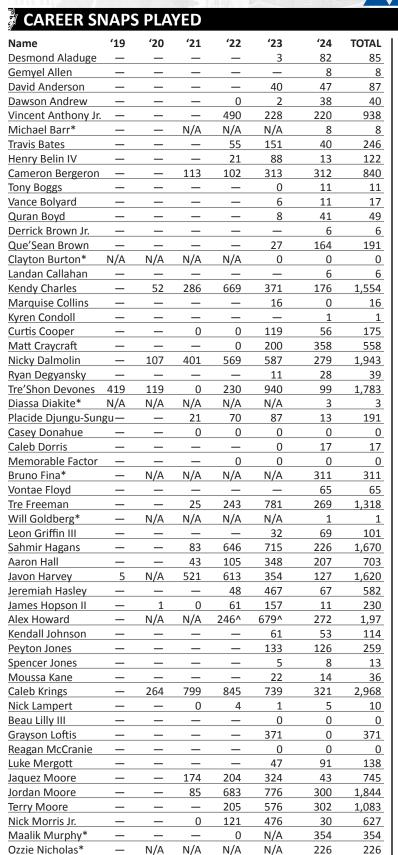
DEFEN	ISE (r	MULTIPLE)	
VYPER	97	<b>WESLEY WILLIAMS</b>	6-3, 245, R-So.
	14	Michael Reese	6-3, 255, Gr.
	50	Kevin O'Connor	6-4, 240, R-Fr.
NT	99	AARON HALL	6-4, 290, R-Jr.
	25	Desmond Aladuge	6-4, 276, R-Fr.
	96	Christian Rorie	6-6, 318, Gr.
DT	91	KENDY CHARLES	6-0, 280, Gr.
	95	Preston Watson	6-1, 292, Fr.
	44	David Anderson	6-4, 285, R-Fr.
DE	7	VINCENT ANTHONY	JR. 6-6, 250, Jr.
	40	Ryan Smith	6-2, 240, Gr.
	10	Tyshon Reed	6-3, 240, Fr.
MIKE	36	NICK MORRIS JR.	6-3, 236, R-Jr.
	45	Ozzie Nicholas	6-2, 225, Gr.
or	34	Luke Mergott	6-3, 220, R-Fr.
WILL	12	TRE FREEMAN	6-0, 230, R-Jr.
OR	3	ALEX HOWARD	6-2, 230, Gr.
	42	Kendall Johnson	6-3, 223, R-Fr.
STAR	4	CAMERON BERGERON	N 6-0, 190, Sr.
OR	12	TRE FREEMAN	6-0, 230, R-Jr.
СВ	0	CHANDLER RIVERS	5-10, 180, Jr.
	5	Kimari Robinson	5-10, 180, R-Fr.
	17	Vontae Floyd	5-10, 180, Fr.
СВ	26	JOSHUA PICKETT	6-0, 188, Sr.
	24	Tre'Shon Devones	5-11, 190, Gr.
	21	Landan Callahan	5-11, 180, Fr.
FS	1	TERRY MOORE	6-1, 200, Jr.
	6	Leon Griffin III	5-11, 190, R-Fr.
	13	Travis Bates	5-11, 200, R-So.
ROVER	2	JAYLEN STINSON	5-8, 177, R-Sr.
	8	DaShawn Stone	6-3, 190, R-Fr.
	15	Placide Djungu-Sungu	6-1, 195, R-Jr.

SPECIAL TEAMS								
PK	29	TODD PELINO	6-3, 190, Jr.					
	39	Cosme Salas	5-7, 185, Fr.					
КО	48	RYAN DEGYANSKY	5-11, 195, So.					
	29	Todd Pelino	6-3, 190, Jr.					
Р	41	KADE REYNOLDSON	6-0, 185, Fr.					
	89	Jared Wheatley	6-1, 195, Gr.					
Н	41	KADE REYNOLDSON	6-0, 185, Fr.					
	89	Jared Wheatley	6-1, 195, Gr.					

LS	57	<b>CURTIS COOPER</b>	6-2, 218, Sr.
	58	Casey Donahue	6-4, 220, Sr.
KOR	5	<b>PEYTON JONES</b>	5-10, 192, So.
	17	Star Thomas	6-0, 210, Gr.
PR	14	QUE'SEAN BROWN	5-8, 165, R-Fr.
	2	Sahmir Hagans	5-10, 188, R-Jr.

Name	'19	'20	'21	'22	'23	'24	TOTAL
Desmond Aladuge					1/0	5/0	6/0
Gemyel Allen	_	_	_	_	_	1/0	1/0
David Anderson	_	_	_	_	3/0	5/0	8/0
Dawson Andrew	_	_	_	0/0	1/0	5/0	6/0
Vincent Anthony Jr.	. —	_	_	13/12	11/4	5/5	29/21
Michael Barr	_	_	10/4	10/10	12/12	1/0	33/26
Travis Bates	_	_		4/0	13/0	4/0	20/0
Henry Belin IV	_	_	_	1/0	4/1	2/0	7/1
Cameron Bergeron	_	_	12/0	8/0	13/1	5/2	38/3
Tony Boggs					0/0	3/0	3/0
Vance Bolyard	_		_	_	1/0	3/0	4/0
Quran Boyd			_	_	1/0	5/0	6/0
Derrick Brown Jr.	_	_	_	_		1/0	1/0
Que'Sean Brown					2/0	5/0	7/0
Clayton Burton	3/3 <sup>@</sup>	N/A	10/10 <sup>@</sup>	8/8@	0/0	0/0	21/21
Landan Callahan	<i>3/3</i>	11///	10/10	- 0/0	- 0,0	2/0	2/0
Kendy Charles		5/0	11/2	13/13	8/6	5/5	42/26
Marquise Collins			11/2		2/0	0/0	2/0
Kyren Condoll					2/0	1/0	1/0
			0/0	0/0	12/0		
Curtis Cooper			0/0	0/0	13/0	5/0	18/0
Matt Craycraft		0/0	12/1	0/0	9/1	5/5	14/6
Nicky Dalmolin Ryan Degyanski		9/0	12/1	10/10	10/9	5/5	46/25
	11/4	2/2	0/0	0/1	2/0	5/0	7/0
Tre'Shon Devones	11/4	3/3	0/0	8/1	13/12	4/0	39/20
Diassa Diakite	1/0	N/A	9/0	6/0	11/10	1/0	28/10
Placide Djungu-Sur	ıgu —		2/0	7/0	8/0	1/0	18/0
Casey Donahue			0/0	0/0	0/0	0/0	0/0
Caleb Dorris					0/0	3/0	3/0
Memorable Factor				0/0	0/0	0/0	0/0
Bruno Fina		0/0	2/0	4/0	13/13	4/4	23/17
Vontae Floyd				42/2		4/0	4/0
Tre Feeman			4/0	12/2	13/13	5/4	33/19
Will Goldberg		0/0	3/0	2/0	3/0	1/0	9/0
Leon Griffin III					4/0	4/0	7/0
Sahmir Hagans			4/0	13/6	13/9	5/3	35/18
Aaron Hall			3/0	10/0	13/0	5/5	31/5
Javon Harvey	4/0	_	13/7	12/9	9/7	5/0	43/23
Jeremiah Hasley				5/0	13/5	2/2	20/7
James Hopson II		1/0	0/0	6/0	13/0	2/0	22/0
Alex Howard		7/0	10/0	10/3	13/13	5/5	45/21
Kendall Johnson					4/0	4/0	8/0
Peyton Jones					13/0	5/0	18/0
Spencer Jones					1/0	1/0	2/0
Moussa Kane					2/0	3/0	5/0
Caleb Krings		5/0	11/11	12/12	11/11	5/5	44/39
Nick Lampert			0/0	2/0	1/0	1/0	4/0
Beau Lilly III	_	_	_		0/0	0/0	0/0
Grayson Loftis					8/5	0/0	8/5
Reagan McCranie					0/0	0/0	0/0
Luke Mergott					5/0	5/0	10/0
Jaquez Moore			11/0	11/0	13/1	3/2	38/3
Jordan Moore		_	10/0	13/11	13/13	5/5	41/29
Terry Moore	_	_		8/0	12/6	5/5	24/11
Nick Morris Jr.			0/0	6/0	13/5	1/1	20/6
Maalik Murphy		_		0/0	7/2	5/5	12/7
Ozzie Nicholas			5/0	10/10	10/10	5/3	30/23

Kevin O'Connor	_	_	_	_	0/0	5/0	5/0
Eli Pancol	12/0	11/0	12/5	9/7	0/0	5/5	49/17
Brian Parker II	_	_	_	2/0	12/7	5/5	19/12
Kenzy Paul	_	_	_	1/0	1/0	0/0	2/0
Todd Pelino	_	_	_	6/6	12/12	5/5	23/23
Joshua Pickett	_	_	11/0	13/9	13/1	5/5	42/15
Justin Pickett	_	_	1/0	13/3	10/7	5/5	29/15
James Pogorelc	_	_	0/0	0/0	12/2	4/0	16/2
Jack Purcell	0/0	N/A	10/10	8/8	10/10	5/0	33/28
Tyshon Reed	_		_	_	_	5/0	5/0
Michael Reese	_	2/0	12/1	13/0	13/0	5/0	45/1
Kade Reynoldson	_	_	_	_	_	5/5	5/5
Chandler Rivers	_	_	_	13/6	13/13	5/5	31/24
Jontavis Robertson	_	11/0	12/0	12/1	13/1	5/0	53/2
Kimari Robinson	_		_	_	1/0	4/0	5/0
Jack Ronilo	_	_	_	_	0/0	0/0	0/0
Christian Rorie	0/0	7/0	11/0	1/0	13/0	2/0	34/0
Micah Sahakian	_		10/0	9/9	10/10	0/0	29/19
Eric Schon	_	3/0	11/0	13/13	11/11	5/1	43/25
Will Seiler	0/0	0/0	10/0	10/0	10/1	3/0	33/1
Terry Simmons Jr.	_	_	_	_	0/0	2/0	2/0
Bradley Smith	_	_	_	_	_	1/0	1/0
Kobe Smith	_	_	_	_	_	2/0	2/0
Montreze Smith	_	_	_	_	_	2/0	2/0
Ryan Smith		7/0	10/1	13/0	13/1	5/0	48/2
Jaylen Stinson	_	11/0	12/5	13/13	13/13	5/4	54/35
DaShawn Stone	_	_	_	_	5/0	5/1	10/1
Jake Taylor	_	_	_	0/0	6/0	5/0	11/0
Star Thomas	_	6/0	8/8	13/1	15/4	5/3	47/16
Donald Tomlin	_	_	_	_	0/0	0/0	0/0
Semaj Turner	_	_	_	_	3/0	0/0	3/0
Chase Tyler	_	_	_	_	_	2/0	2/0
Preston Watson	_	_	_	_	_	5/0	5/0
Wesley Williams	_	_	_	1/0	13/3	5/5	19/8
Al Wooten	_	4/0	8/0	11/11	13/13	2/0	38/24
George Wright	_	_	_	0/0	3/0	0/0	3/0
Carter Wyatt	_	_	_	0/0	0/0	1/0	1/0
Jack Yates	_	_	_	0/0	0/0	0/0	0/0



Kevin O'Connor	_			_	0	101	101
Eli Pancol	291	352	469	403	0	224	1,739
Brian Parker II	_	_	_	8	606	361	975
Kenzy Paul	_	_	_	9	11	0	20
Todd Pelino	_	_	_	49	64	25	138
Joshua Pickett	_	_	120	721	369	307	1,517
Justin Pickett	_	_	11	358	463	348	1,180
James Pogorelc*	_	_	0	0	N/A	19	19
Jack Purcell*	N/A	N/A	N/A	N/A	N/A	36	36
Tyshon Reed						116	116
Michael Reese		9	317	411	157	207	1,101
Kade Reynoldson	_	_	_	_	_	57	57
Chandler Rivers	_	_	_	727	832	348	1,907
Jontavis Robertson	_	108	202	265	144	124	843
Kimari Robinson					22	113	135
Jack Ronilo					0	0	0
Christian Rorie*	0	54	182	1	N/A	15	252
Micah Sahakian*	_	N/A	294	687	702	0	1,684
Eric Schon	_	16	339	731	716	131	1,931
Will Seiler	N/A	N/A	N/A	N/A	N/A	14	14
Terry Simmons Jr.					0	10	10
Bradley Smith	_				_	8	8
Kobe Smith	_	_	_	_	_	13	13
Montreze Smith	_	_	_	_	_	17	17
Ryan Smith	_	64	107	346	477	226	1,220
Jaylen Stinson		251	643	1,014	933	242	3,083
DaShawn Stone	_	_	_	_	56	211	267
Jake Taylor	_	_	_	0	36	64	100
Star Thomas*	_	N/A	N/A	N/A	N/A	218	218
Donald Tomlin	_				0	0	0
Semaj Turner					31	0	31
Chase Tyler	_	_	_	_	_	28	28
Preston Watson	_	_	_	_	_	74	74
Wesley Williams	_			12	553	224	789
Al Wooten II	_	59	96	386	478	20	1,039
George Wright	_			0	10	0	10
Carter Wyatt	_			0	0	12	12
Jake Yates	_	_	_	0	0	0	0

<sup>\*</sup> Don't have snap count from previous institution

<sup>^</sup> indicates defensive snaps only



	2024 ROSTER								
No.	Name	Pos.	Ht.	Wt.	Yr.	Hometown/High School	No.	Name	Pos.
0	Marquise Collins	RB	5-9	210	R-Fr.	Bryan, Texas/College Station	25	Desmond Aladuge	DT
0	Chandler Rivers	CB	5-10	180	Jr.	Beaumont, Texas/Beaumont United	76	Gemyel Allen	OL
1	Terry Moore	S	6-1	200	Jr.	Washington, N.C./Washington HS	44	David Anderson	DT
1	Jontavis Robertson	WR	5-11	195	R-Sr.	Gray, Ga./Jones County	33	Dawson Andrew	<u>S</u>
2	Sahmir Hagans	WR	5-10	188	R-Jr.	Philadelphia, Pa./Saint Joseph's Prep	7	Vincent Anthony Jr.	DE
2	Jaylen Stinson	<u>S</u>	5-8	177	R-Sr.	Opelika, Ala./Opelika	62	Michael Barr	OL
3	Henry Belin IV Alex Howard	QB LB	6-3 6-2	220 230	R-So.	New York, N.Y./Cardinal Hayes Cincinnati, Ohio/Mt. Healthy/Youngstown State	13	Travis Bates	<u>S</u>
<u>3</u> 4	Cameron Bergeron	LB	6-0	190	<u>Gr.</u> Sr.	Albany, Ga./Westover	3	Henry Belin IV	QB
4	Nick Lampert	WR	6-0	180	Sr.	Miami, Fla./Ransom Everglades	4	Cameron Bergeron	LB
4	Eli Pancol	WR	6-3	205	Gr.	Pendleton, Ind./Pendleton Heights	<u>60</u> 80	Tony Boggs	OL TE
5	Peyton Jones	RB	5-10	192	So.	Norfolk, Va./Maury	13	Vance Bolyard  Quran Boyd	RB
5	Kimari Robinson	СВ	5-10	180	R-Fr.	Miramar, Fla./St. Thomas Aquinas School	11	Derrick Brown Jr.	LB
6	Leon Griffin III	S	5-11	190	R-Fr.	Virginia Beach, Va./Bayside	14	Que'Sean Brown	WR
6	Maalik Murphy	QB	6-5	230	R-So.	Inglewood, Calif./Junipero Serra/Texas	28	Clayton Burton	LB
7	Vincent Anthony Jr.	DE	6-6	250	Jr.	Durham, N.C./Jordan	21	Landan Callahan	CB
7	Javon Harvey	WR	5-11	189	Gr.	Norfolk, Va./Lake Taylor/Old Dominion	98	Jaylen Carl	DE
8	Jordan Moore	WR	6-0	195	Sr.	Sykesville, Md./Loyola Blakefield	91	Kendy Charles	DT
8	DaShawn Stone	<u>S</u>	6-3	190	R-Fr.	Asheville, N.C./A.C. Reynolds	0	Marguise Collins	RB
<u>9</u> 9	Jaquez Moore Kenzy Paul	RB	5-10 6-0	205 205	Sr. R-So.	<u>Live Oak, Fla./Suwannee</u> La Prairie, Quebec, Canada/McCallie [Tenn.]	29	Kyren Condoll	СВ
10	James Hopson II	S WR	6-0	190	Gr.	Leesburg, Ga./Lee County	57	Curtis Cooper	LS
10	Tyshon Reed	DE	6-3	220	Fr.	Moultrie, Ga./Colquitt County	72	Matt Craycraft	OL
11	Derrick Brown Jr.	LB	6-1	220	Fr.	Waxhaw, N.C/Avon Old Farms School [Conn.]	81	Nicky Dalmolin	TE
11	Chase Tyler	WR	6-2	185	Fr.	Powder Springs, Ga./Hiram	94	Ryan Daly	DT
12	Tre Freeman	LB	6-0	230	R-Jr.	Durham, N.C./Northern	48	Ryan Degyansky	K/P
12	Grayson Loftis	QB	6-3	215	So.	Gaffney, S.C./Gaffney	28	Cole Denson	RB
13	Travis Bates	S	5-11	200	R-So.	Tampa, Fla./Berkeley Prep	24	Tre'Shon Devones	CB
13	Quran Boyd	RB	5-10	190	R-Fr.	Virginia Beach, Va./Kempsville	23	Diassa Diakite	CB
14	Que'Sean Brown	WR	5-8	165	R-Fr.	Winston-Salem, N.C./East Forsyth	<u>15</u>	Placide Djungu-Sung	
14	Michael Reese	DE	6-3	255	Gr.	Nashville, Tenn./Cane Ridge	58	Casey Donahue	LS
<u>15</u>	Placide Djungu-Sungu	S	6-1	195	R-Jr.	Arlington, Texas/James Martin	66	Caleb Dorris	OL
15	Jake Taylor	WR	6-5	235	R-So.	Apex, N.C./Cardinal Gibbons	82	Brett Elliott	TE LD
16 16	Cole Kennon Khari Reid	QB CB	6-3 5-11	219 185	Gr. Fr.	Nashville, Tenn./Ensworth/Middlebury Philadelphia, Pa./Neumann Goretti	<u>38</u> 75	Memorable Factor Bruno Fina	<u>LB</u> OL
17	Vontae Floyd	CB	5-11	180	Fr.	Norfolk, Va./Maury	17	Vontae Floyd	CB
17	Star Thomas	RB	6-0	210	Gr.	Homer, La./Homer/New Mexico State	55	Zachary Franks	OL
18	Jayden Moore	WR	5-8	180	Fr.	Sykesville, Md./Loyola Blakefield	12	Tre Freeman	LB
18	Kobe Smith	DE	6-3	215	Fr.	Chattanooga, Tenn./Red Bank	35	Will Goldberg	<u>S</u>
19	Rent Montie	QB	6-3	210	Gr.	Palm Harbor, Fla./Clearwater/Lafayette	92	Graham Gotlieb	K
20	Zach Jackson	CB	5-11	180	Fr.	Smyrna, Ga./Holy Innocents Episcopal School	6	Leon Griffin III	S
20	Donald Tomlin	QB	6-2	212	So.	Columbia, S.C./Ridge View	2	Sahmir Hagans	WR
21	Landan Callahan	CB	5-11	180	Fr.	Rural Hall, N.C./Ronald Reagan	99	Aaron Hall	DT
22	Moussa Kane	CB	6-1	190	R-Fr.	Harlem, N.Y./Blair Academy	7	Javon Harvey	WR
23	Diassa Diakite	CB	6-0	190	Gr.	Northampton, Pa./The Lawrenceville School [N.J.]/	85	Jeremiah Hasley	TE
2.4	Tre'Shon Devones	СВ	5-11	190	Gr.	Robert Morris  Duncanville, Texas/Duncanville/Rice	10	James Hopson II	WR
24 25	Desmond Aladuge	DT	6-4	276	R-Fr.	Milford, Del./Milford Senior	3	Alex Howard	LB
25	Al Wooten II	RB	6-0	225	Gr.	Memphis, Tenn./Christian Brothers/Mecer	20	Zach Jackson	CB
26	Joshua Pickett	СВ	6-0	188	Sr.	Demorest, Ga./Habersham Central	42	Kendall Johnson	<u>LB</u>
27	Jack Yates	LB	6-0	215	Jr.	Hudson, Mass./Cheshire Academy	5	Peyton Jones	RB
28	Clayton Burton	LB	6-3	220	Gr.	Lake Forest, Ill./Lake Forest/Grinnell		Spencer Jones	WR
28	Cole Denson	RB	6-0	190	Fr.	Rye, N.Y./Rye Country Day School	22	Moussa Kane	CB
29	Kyren Condoll	CB	6-2	175	Fr.	Fontana, Calif./Rancho Cucamonga	16	Cole Kennon Paxon Kettering	QB
29	Todd Pelino	K	6-3	190	Jr.	Cornelius, N.C./Cannon School	<u>88</u> 86		WR WR
30	Carter Wyatt	LB	6-1	240	R-So.	Shallotte, N.C./West Brunswick	71	Charlie King Caleb Krings	OL
31	Montreze Smith	LB	5-11	210	Fr.	Temple, Ga./Carrollton	4	Nick Lampert	WR
32	George Wright	<u>S</u>	5-11	200	Jr.	Dallas, Texas/Highland Park	37	Ryan Leavy	P
33	Dawson Andrew	S	5-11	195	Jr.	Buford, Ga./Buford	<u>37</u> 87	Beau Lilly III	WR
34	Luke Mergott	LB	6-3	220	R-Fr.	Berlin, Md./Stephen Decatur	12	Grayson Loftis	QB
35 36	Will Goldberg Nick Morris Jr.	S LB	5-11 6-3	182 236	Gr. R-Jr.	Santa Monica, Calif./Harvard-Westlake School/SMU Fairfield, Conn./Westlake [Texas]	79	Jake Macce	OL
37	Ryan Leavy	<u>гв</u> Р	6-1	185	Gr.	Tampa, Fla./Berkeley Prep/Furman	74	Reagan McCranie	OL
38	Memorable Factor	LB	5-11	220	Jr.	London, England/Westminster School	34	Luke Mergott	LB
39	Cosme Salas	K	5-7	185	Fr.	Miami, Fla./Gulliver Prep	19	Rent Montie	QB
			- ,			gridij Gamier Frep			



#### Acworth, Ga./Harrison Ryan Smith DE 6-2 240 Gr. 41 Р Kade Reynoldson 6-0 185 Fr. Queensland, Australia/Somerset College 42 Kendall Johnson LB 6-3 223 R-Fr. Gaithersburg, Md./Quince Orchard Semaj Turner DE 6-3 250 R-Fr. Winston-Salem, N.C./Ronald Wilson Reagan 44 **David Anderson** DT 6-4 285 R-Fr. Hampton, Va./Kecoughtan 45 Ozzie Nicholas LB 6-2 225 Gr. Encinitas, Calif./La Costa Canyon/Princeton 48 K/P 195 Ryan Degyansky 5-11 Suwanee, Ga./Lambert So. LS 215 Birmingham, Ala./Oak Mountain Jack Ronilo 6-1 So. Kevin O'Connor Easton, Md./Easton DE 6-4 240 R-Fr. Atlanta, Ga./The Lovett School/Pennsylvania 51 Will Seiler DT 6-4 285 Gr. 6-5 Mount Prospect, III./Prospect/Cornell Micah Sahakian OL 320 52 Gr. Cincinnati, Ohio/St. Xavier 53 Brian Parker II OL 6-5 300 R-So. OL Baltimore, Md./The Gilman School/Northwestern 55 **Zachary Franks** 6-5 310 Gr. Terry Simmons Jr. DT 6-2 310 R-Fr. Savannah, Ga./Calvary Day School 57 **Curtis Cooper** LS 6-2 218 Sr. Huntsville, Ala./Randolph School LS 6-4 Traverse City, Mich./Traverse City Saint Francis Casey Donahue 220 Sr. 58 Tony Boggs OL 6-4 290 Wartrace, Tenn./Baylor School 60 R-Fr Havertown, Pa./Haverford/Lafayette 62 Michael Barr OL 6-3 315 Gr. **Bradley Smith** OL 6-2 290 Fr. Newnan, Ga./Woodward Academy 63 Eric Schon 6-2 305 Barrie, Ontario, Canada/St. Francis HS [N.Y.]/Holy 64 OΙ Gr. White House, Tenn./Ensworth 66 Caleb Dorris OL 6-6 290 R-Fr. Jack Small 290 Northvale, N.J./Northern Valley Regional at Old Tap-OΙ 6-6 Fr. Caleb Krings OL 6-3 Fayetteville, N.C./Cape Fear/Elon 317 Gr. Dallas, Texas/Jesuit Dallas Prep Matt Craycraft OL 6-3 300 R-So. Gr. Jack Purcell OL <u>6-5</u> 305 Glen Mills, Pa./Episcopal Academy/Pennsylvania Reagan McCranie 6-2 Rutherfordton, N.C./Chase OL 315 R-Fr Tucson, Ariz./Salpointe Catholic/UCLA Bruno Fina OL 6-5 300 Gr. 6-3 76 Gemyel Allen OL 310 Fr. Buford, Ga./Mountain View 6-7 Justin Pickett OL 317 R-Jr. Carmel, Ind./Carmel Centreville, Va./Chantilly/Stanford James Pogorelc OL 6-8 300 Gr. Jake Macce OL 6-5 290 Fr. Annandale, N.J./Delbarton School Greensboro, N.C./Northern Guilford 80 Vance Bolyard TΕ 6-5 240 R-Fr 6-4 Nicky Dalmolin TE 235 Gr. Cumming, Ga./North Forsyth 81 **Brett Elliott** ΤE 6-3 235 Holliston, Mass./Buckingham Browne & Nichols Fr. School 83 205 Columbia, Md./Our Lady of Good Counsel Spencer Jones WR 6-4 R-Fr. Los Angeles, Calif./Milken Community School 84 Akiva Mosse WR 6-0 185 Fr. Gibsonia, Pa./Pine-Richland 85 Jeremiah Hasley ΤE 6-3 245 R-So. Charlie King WR 5-10 165 Fr. Atherton, Calif./Menlo School 86 Beau Lilly III WR Dallas, Texas/Highland Park 6-2 190 So. 88 Paxon Kettering WR 6-4 197 Fr. Bend, Ore./Summit 89 Р 195 Gr. Indian Trail, N.C./Porter Ridge/Ohio Jared Wheatley 6-1 Orange Park, Fla./Orange Park/Liberty DT 91 Kendy Charles 6-0 280 Gr. Boca Raton, Fla./Pine Crest School/Pennsylvania 92 **Graham Gotlieb** Κ 5-11 168 Gr. 94 DT 6-0 Venice, Fla./Venice Ryan Daly 275 Fr. 95 **Preston Watson** Dt 6-1 292 Fr. Lake Mary, Fla./Seminole 96 Raleigh, N.C./Enloe/Texas State DT <u>6-</u>6 318 Christian Rorie Gr. Wesley Williams DE R-So. Gainesville, Va./Battlefield 6-3 245

9	Jaquez Moore	RB
18	Jayden Moore	WR
8	Jordan Moore	WR
1	Terry Moore	<u>S</u>
36	Nick Morris Jr.	LB
84	Akiva Mosse	WR
6	Maalik Murphy	QB
45	Ozzie Nicholas	LB
50	Kevin O'Connor	DE
4	Eli Pancol	WR
53	Brian Parker II	OL
9	Kenzy Paul	S
29	Todd Pelino	K
26	Joshua Pickett	CB
77	Justin Pickett	OL
78	James Pogorelc	OL
73	Jack Purcell	OL
10	Tyshon Reed	DE
14	Michael Reese	DE
16	Khari Reid	СВ
41	Kade Reynoldson	P
0	Chandler Rivers	CB
1	Jontavis Robertson	WR
5	Kimari Robinson	CB
49	Jack Ronilo	LS
96	Christian Rorie	DT
52	Micah Sahakian	OL
39	Cosme Salas	K
64	Eric Schon	OL
51	Will Seiler	DT
56	Terry Simmons Jr.	DT
	Jack Small	
<u>70</u> 63	Bradley Smith	OL_
		OL_
18	Kobe Smith	DE_
31	Montreze Smith	LB
40	Ryan Smith	DE
2	Jaylen Stinson	<u>S</u>
8	DaShawn Stone	<u>S</u>
<u>15</u>	Jake Taylor	WR
<u>17</u>	Star Thomas	RB
20	Donald Tomlin	QB
43	Semaj Turner	DE
<u>11</u>	Chase Tyler	WR
95	Preston Watson	DT
89	Jared Wheatley	Р
97	Wesley Williams	DE
25	Al Wooten II	RB
32	George Wright	S
30	Carter Wyatt	LB
27	Jack Yates	LS

#### **PRONUNCIATION GUIDE**

DE

DT

6-4

6-4

240

290

Fr.

Jaylen Carl

Aaron Hall

**2024 ROSTER** 

Desmond ALADUGE	all-uh-DO-gay
GEMYEL Allen	ja-MILE
Henry BELIN IV	BEE-lynn
QURAN Boyd	KUR-ron
QUE'SEAN Brown	QUAY-shawn
MARQUISE Collins	
KYREN CONDOLL	KY-rin con-DOLL
Nicky DALMOLIN	dal-MOLE-in
TRE'SHON DEVONES	. TRE-shawn duh-VONS
DIASSA DIAKITE	JASA jah-KEY-tay
PLACIDE DJUNGU-SUNGU pl	uh-SEED JUNE-goo SOON-goo
SAHMIR Hagans	SUH-meer
Jeremiah Hasley	

MOUSSA Kane	MOO-suh
Caleb KRINGS	KRINGS
Jake MACCE	MAY-see
Luke MERGOTT	mur-GOTT
JAQUEZ Moore	JAH-quez
AKIVA MOSSE	a-KEY-va MOE-say
Eli PANCOL	PAIN-col
James POGORELC	POH–gor-els
Jack PURCELL	pur-CELL
TYSHON Reed	ty-SHAWN
KHARI Reid	CAR-ree
JONTAVIS Robertson	john-TAY-vis
KIMARI Robinson	ki-MAR-ee

High Point, N.C./Southwest Guilford

R-Jr. Durham, N.C./Southern School of Energy & Sustainability

-in
-111
۷N
ler
ΕZ
٧n
HJ
ey
ay:
-er

#### HEAD COACH MANNY DIAZ



**MANNY DIAZ** 

HEAD COACH
FIRST SEASON AT DUKE
FLORIDA STATE, 1995
Record at Duke/Years: 5-0/1
Overall Record/Years: 26-15/4

**Manny Diaz** was named the 23rd head football coach at Duke University on December 7, 2023.

In Diaz's 26 years of coaching, three have been spent as a head coach and 15 as a defensive coordinator, including 10 at the FBS Power 5 level.

Diaz, 50, has coached in 21 bowl games, including two BCS national championship games, and led the Miami Hurricanes to three consecutive bowl appearances during his time as head coach. Those bowl games were the 2019 Walk-On's Independence, the 2020 Cheez-It and the 2021 Tony the Tiger Sun bowl.

During his time in Happy Valley with head coach James Franklin, Diaz helped the Nittany Lions to a 21-4 (.840) record and back-to-back bowl appearances, including a 35-21 Rose Bowl win over No. 8 Utah to cap the 2022 season.

Since 2016, Diaz's defenses have been a force behind the line of scrimmage ranking in the top-10 nationally in tackles for loss each year at No. 2 in 2023 (8.4), No. 5 in 2022 (8.0 per game), No. 9 in 2021 (7.75), No. 4 in 2020 (8.6), No. 4 in 2019 (8.3), No. 1 in 2018 (10.5), No. 4 in 2017 (8.5) and No. 5 in 2016 (8.3).

The 2022 Broyles Award semifinalist helped propel Penn State's defense into one of the top units in the nation. During that two-year stretch, the Nittany Lions ranked in the top-25 in third down defense, fumbles recovered, passes intercepted, rushing defense, scoring defense, sacks, tackles for loss, total defense, turnover margin, and turnovers gained. Additionally, Penn State ranks first in the country in first down defense (151), third in passing yards allowed (153.60) and eighth in passing efficiency defense (109.34) this season, while its nation-leading 223.20 total yards allowed per game currently stands as the lowest in a single season in the FBS since Alabama's 183.60 mark in 2011.

Prior to his time at Penn State, Diaz spent six seasons at Miami, three as the head coach (2019-21) and three as the defensive coordinator and linebackers coach (2016-18). During his time at the helm, he coached the Hurricanes to three consecutive bowl appearances and tied for the second most ACC wins in the league, trailing only Clemson.

Miami's 2021 squad finished the regular season winning five of its last six games, including wins over top-20 opponents in No. 18 NC State and No. 17 Pittsburgh. In addition, Diaz guided third-string freshman quarterback Tyler Van Dyke to ACC Rookie of the Year honors. The 2020 Hurricanes finished 8-3 (7-2 ACC) overall, marking the second time with Diaz on staff as well as the second time in program history Miami won seven ACC games. That team concluded the year 18th in the final College Football Playoff rankings.

Prior to taking over as head coach, Diaz directed a Hurricane defensive unit which ranked fourth nationally in total defense (278.90) in 2018, while also finishing that season first in tackles for loss (10.5 per game), third down conversion defense (.253) and passing defense (135.60).

From 2018 to 2020, Miami featured at least one player with 15 tackles for loss in Jaelan Phillips (15.5 per game) in 2020, Gregory Rousseau (19.5 per game) in 2019 and Jonathan Garvin (18.0 per game) in 2018. All went on to be NFL draft picks at the conclusion of their Miami careers.

#### **COACHING STAFF**

#### **ON THE FIELD**



JONATHAN PATKE (DC/LB)



GABE INFANTE (Asst. HC/ST/



V'ANGELO BENTLEY



HARLAND BOWER (DE)



ZOHN BURDEN (WR)



JEFF NORRID (OL)



WILLIE SIMMONS (RB)



JUSTIN WATTS (TE)

#### IN THE PRESS BOX



RICK LYSTER (S)



JONATHAN BREWER (OC/QB)

Senior Analysts: Cam Clark (offense), Rich Skrosky (Defense)
Analysts: Reece Barlow (Defense), Scott Boone (Special Teams), Alex Devine (Defense), Colin Diaz (Defense), BJ Edmonds (Defense), Hadley Gregg (Offense), Gator Lamascus (Offense), Max Norton (Offense), Austin Shepherd (Offense)



#### Game 1 • Duke 26, Elon 3

August 30, 2024 • Brooks Field at Wallace Wade Stadium • Durham, N.C.

- Starting on defense, the Blue Devils forced a quick three-and-out. On the ensuing punt, Duke marched 68 yards in 14 plays, capping off the drive with a 32-yard field goal from Todd Pelino.
- After a 49-yard field goal attempt by the Phoenix kicker clanged off the crossbar with less than two minutes to go in the half, Duke used an explosive 55-yard catch and run by from Maalik Murphy to Eli Pancol and set up Jaquez Moore for a seven-yard score and a 10-point lead at the break.
- The Blue Devils opened the second half with a scoring drive, courtesy of a 42-yard boot from Pelino.
- Murphy connected with Jordan Moore on a 47-yard pass down the sideline to set up a one-yard touchdown catch by Jeremiah Hasley midway through the third quarter to extend the advantage to 19-0.
- The Blue Devils composed a 10-play, 63-yard drive midway through the final quarter, capped by a seven-yard touchdown pass from Murphy to Pancol to extend the advantage to 26-0.
- Elon tallied its lone score on the final drive, using 11 plays to travel 54 yards, setting up a 39-yard field goal by Jack Berkowitz with 14 seconds left in the contest.

	1	2	3	4		Final
Elon	0	0	0	3	=	3
Duke	3	7	9	7	=	26

Attendance: 18,466

Team	Qtr	Time	Play	Drive
DU	1	8:09	Pelino 32 Yd Field Goal	14-68; 5:28
DU	2	0:57	Ja. Moore 7 Yard TD Rush (Pelino kick)	3-69; 0:47
DU	3	11:42	Pelino 42 Yd Field Goal	11-45; 3:18
DU	3	6:18	Hasley 1 Yd TD Pass from Murphy (pass failed)	3-51; 0:52
DU	4	4:06	Pancol 7 Yd TD Pass from Murphy (Pelino kick)	10-63; 5:45
ELON	4	0:14	Berkowitz 39 Yd Field Goal	11-54; 3:52

	Elon	Duke
First Downs	11	17
Rush-Pass-Penalty	6-5-0	2-14-1
Rushing Attempts-Net Yards	36-30	27-59
Passing CompAttInt	16-24-0	26-40-1
Passing Yards	110	291
Total Offensive Plays-Yards	60-140	67-350
Fumbles-Lost	1-0	1-0
Penalties-Yards	5-30	0-0
Punts-Yards-Average	8-363-45.4	3-143-47.7
Time of Possession	33:10	26:50
Sacks By	0-0	8-54
Third Down / Fourth Down Conversions	3-15 / 1-2	5-12 / 0-2
Red Zone	0-0	4-4

<u>RUSHING</u> — Duke: Ja. Moore 10-24, Thomas 13-23, Jones 3-15, TEAM 3-(-3); Elon: Baker 10-36, Thomas 13-30, Brayboy 1-5, Bumper 1-2, Downing 11-(-43).

**PASSING** — Duke: Murphy 26-40-291-1;

Elon: Downing 11-17-72-0, Salopek 5-7-38-0.

RECEIVING — Duke: Jo. Moore 7-112, Pancol 7-81, Hagans 4-41, Hasley 2-8, Thomas 1-17, Harvey 1-12, Jones 1-0, Robertson 1-9, Ja. Moore 1-5, Brown 1-(-3);

Elon: Brayboy 6-30, Dalton 3-32, Magazu 2-13, Lankford 1-18, Dieke 1-7, Winston 1-5, Baker 1-3, Mill 1-(-1).

**TACKLES** — Duke: Bergeron 4-4=8, Howard 1-6=7, Stone 4-2=6, Anthony Jr. 1-5=6, Reese 1-5=6, T. Moore 4-1=5, Williams 1-4=5, Hall 0-4=4, Freeman 0-4=4, Rivers 1-2=3, Harvey 2-0=2, Smith 1-1=2, Griffin III 1-1=2, Anderson 1-1=2, Brown Jr. 1-1=2, Charles 0-2=2, Aladuge 0-2=2;

Elon: Baker 3-7=10, Hamilton 3-6=9, Curtain 3-3=6, Moore 2-4=6, Veloz 2-3=5, Atkins 1-4=5, Robinson 4-0=4, Tucker 2-2=4, Powell II 1-3=4, Patierno 0-4=4, Smiley 0-3=3, Nnaeto 1-1=2, Johnson 0-2=2, Everette 0-2=2.

#### Game 2 • Duke 26, Northwestern 20 (2OT)

September 6, 2024 • Northwestern Medicine Field at Martin Stadium • Evanston, III.

- Trailing 13-10 with less than 15 seconds to play in regulation and 20-13 after Northwestern's first possession of overtime, Duke answered both times and earned a 26-20 double overtime victory.
- Maalik Murphy hit Eli Pancol for a three-yard touchdown on Duke's second overtime possession and the defense kept the Wildcats out of the endzone to earn the victory.
- The Blue Devil defense forced two turnovers, booked 11.0 tackles for loss and broke up seven passes in a stout effort.
- Todd Pelino knotted the game at 13 with 14 seconds remaining on a 22-yard field goal and sent the game into overtime. Murphy caught fire in the second half and threw for 197 yards and two scores, one in each overtime period, after intermission as Duke rallied for the victory.
- After scoring just twice on its first 12 possessions, the Blue Devils scored on each of their final three to complete the comeback.
- The win was Duke's first in overtime since topping Indiana 44-41 on December 26, 2015, in the New Era Pinstripe Bowl.
- Duke improved to 2-0 for the third consecutive season, a first for the program since 2013-14-15 and just the second time since 1956.

	1	2	3	4	ОТ	Final
Duke	7	0	3	3	13	= 26
Northwestern	3	7	0	3	7	= 20

Attendance: 11,062

Qtr	Time	Play	Drive
1	11:46	Olsen 44 Yd Field Goal	7-66; 3:14
1	4:50	Pancol 16 Yd TD Pass from Murphy (Pelino kick)	4-29; 1:23
2	6:32	Porter 4 Yard TD Rush (Olsen kick)	2-11; 0:53
3	7:00	Pelino 49 Yd Field Goal	8-22; 3:31
4	11:39	Olsen 35 Yd Field Goal	11-43; 5:13
4	0:14	Pelino 22 Yd Field Goal	11-51; 1:46
OT		Porter 10 Yard TD Rush (Olsen kick)	4-25
OT		Jo. Moore 25 Yd TD Pass from Murphy (Pelino kid	ck) 1-25
OT2		Pancol 3 Yard TD Pass from Murphy (Pelino kick)	2-25
	1 2 3 4 4 OT	1 4:50 2 6:32 3 7:00 4 11:39 4 0:14 OT	1       11:46       Olsen 44 Yd Field Goal         1       4:50       Pancol 16 Yd TD Pass from Murphy (Pelino kick)         2       6:32       Porter 4 Yard TD Rush (Olsen kick)         3       7:00       Pelino 49 Yd Field Goal         4       11:39       Olsen 35 Yd Field Goal         4       0:14       Pelino 22 Yd Field Goal         OT       Porter 10 Yard TD Rush (Olsen kick)         OT       Jo. Moore 25 Yd TD Pass from Murphy (Pelino kick)

	Duke	Northwestern
First Downs	18	19
Rush-Pass-Penalty	4-13-1	7-10-2
Rushing Attempts-Net Yards	30-93	37-129
Passing CompAttInt	25-40-1	20-36-1
Passing Yards	249	158
Total Offensive Plays-Yards	70-342	73-287
Fumbles-Lost	1-1	1-1
Penalties-Yards	9-80	6-50
Punts-Yards-Average	7-280-40.0	7-270-38.6
Time of Possession	28:47	31:13
Sacks By	0-0	2-5
Third Down / Fourth Down Conversions	4-15 / 0-1	3-16 / 0-1
Red Zone	2-3	2-3

**RUSHING** — Duke: Thomas 17-58, Jones 5-15, Belin IV 2-12, Ja. Moore 3-11, Murphy 3-(-3);

NU: Porter 16-93, Himon II 6-24, Wright 8-17, TEAM 1-(-1), Henning 1-(-1), Komolafe 5-(-3).

<u>PASSING</u> — Duke: Murphy 24-39-242-1, Belin IV 1-1-7-0;

NU: Wright 20-36-158-1.

**RECEIVING** — Duke: Jo. Moore 11-121, Hagans 4-35, Dalmolin 3-39, Pancol 2-19, Robertson 2-15, Harvey 1-13, Brown 1-4, Hasley 1-3;

NU: Henning 8-52, Porter 3-27, Kirtz 2-29, Gordon 2-24, Lang 1-12, Olges 1-6, Himon II 1-4, Wright 1-2, Johnson II 1-2.

<u>TACKLES</u> — Duke: Howard 8-6=14, Stinson 4-4=8, Freeman 4-2=6, Rivers 5-0=5, Nicholas 4-1=5, Bergeron 2-1=3, Reese 1-2=3;

NU: Turner 8-3=11, Mueller 4-7=11, Johnson 4-1=5, Turner 4-0=4, Azema 4-0=4, Pearson 3-1=4, Smith 3-1=4, Fussell 3-0=3, Fitzgerald 2-1=3, Uihlein 1-2=3, Hubbard 1-2=3.



#### Game 3 • Duke 26, UConn 21

September 14, 2024 • Brooks Field at Wallace Wade Stadium • Durham, N.C.

- For the second consecutive week, Duke rallied from a fourth-quarter deficit for a win, this time a 26-21 victory over Connecticut.
- Duke amassed a season-high 409 yards of total offense, sparked by redshirt sophomore quarterback Maalik Murphy with 267 yards and three touchdowns through the air on 28-of-43 passing.
- After opening a 17-0 lead, UConn rallied to take a 21-17 advantage after a touchdown catch at the 8:21 mark of the third quarter.
- The margin remained the same at the end of the third quarter, but a 47-yard Todd Pelino field goal on the first play of the final stanza cut the Duke deficit to just one, 21-20.
- Terry Moore kept the momentum on Duke's side, intercepting a Connecticut pass near midfield, putting the ball back in the hands of the Blue Devils' offense with 14:06 on the clock.
- Que'Sean Brown reached double-digit receptions with his first career touchdown catch seven plays later, but a failed two-point conversion left Duke ahead by just five, 26-21.
- Duke's defense forced UConn to a field goal attempt with just under six minutes remaining, but the Huskies' try missed the mark and the Blue Devils ran the rest of the clock out for the victory.

	1	2	3	4		Final
UConn	0	7	14	0	=	21
Duke	7	10	0	9	=	26

Attendance: 20,174

Team	Qtr	Time	Play	Drive
DU	1	9:34	Jo. Moore 4 Yd TD Pass from Murphy (Pelino kicl	k) 9-92; 3:32
DU	2	12:10	Pelino 53 Yd Field Goal	4-4; 0:40
DU	2	8:27	Pancol 37 Yd TD Pass from Murphy (Pelino kick)	6-70; 2:49
UCON	N 2	3:47	Hardy 64 Yd INT Return (Freeman kick)	
UCONN	N 3	11:46	Edwards 1 Yd TD Rush (Freeman kick)	8-64; 2:21
UCONN	N 3	8:21	Hoing 13 Yd TD Pass from Evers (Freeman kick)	5-75; 2:17
DU	4	14:56	Pelino 47 Yd Field Goal	10-13; 3:43
DU	4	11:49	Brown 20 Yd TD Pass from Murphy (pass failed)	7-56; 2:17

UConn	Duke
17	22
7-9-1	5-14-3
37-179	39-142
15-31-1	28-43-1
135	267
68-314	82-409
2-1	1-0
6-50	3-30
8-370-46.2	7-320-45.7
27:01	32:59
1-11	1-4
6-17 / 0-0	6-18 / 1-1
2-2	3-4
	17 7-9-1 37-179 15-31-1 135 68-314 2-1 6-50 8-370-46.2 27:01 1-11 6-17 / 0-0

<u>RUSHING</u> — Duke: Thomas 22-122, Jones 12-40, TEAM 4-(-9), Murphy 1-(-11); UConn: Edwards 21-106, Evers 10-60, Robinson 2-12, Brown 4-1.

**PASSING** — Duke: Murphy 28-44-267-1; UConn: Evers 15-29-135-1, Fagnano 0-2-0-0.

**RECEIVING** — Duke: Brown 11-87, Jo. Moore 5-73, Pancol 4-61, Robertson 3-14, Thomas 1-24, Hagans 1-4, Dalmolin 1-2, Harvey 1-1, Boyd 1-1;

UConn: Bell 7-58, Sheffield 3-12, Edwards 1-26, Gathings 1-15, Honig 1-13, Buckman 1-6, Hansen 1-5.

<u>TACKLES</u> — Duke: Stinson 5-2=7, Bergeron 4-3=7, Howard 2-5=7, Freeman 1-5=6, Hall 3-2=5, Moore 3-1=4, Pickett 2-2=4, Reese 2-2=4, Williams 1-2=3, Nicholas 1-2=3, Rivers 1-2=3, Stone 0-3=3;

UConn: Faumuina-Brown 4-8=12, McDonald 4-7=11, Brinson 2-6=8, Barton 2-5=7, Stafford 2-5=7, Wright 4-2=6, Dixon-Williams 2-3=5, Jones 1-4=5, Branch 3-1=4, Gourdine 2-2=4, McLean 0-4=4, Molette III 0-4=4, Chadwich 2-1=3, Hardy 2-1=3, Chea 1-2=3.

#### Game 4 • Duke 45, Middle Tennessee 17

September 21, 2024 • Floyd Stadium/Horace Jones Field • Murfreesboro, Tenn. • A trio of first quarter fumble recoveries turned a 7-7 tie into a 28-10 Duke advantage

- A trio of first quarter fumble recoveries turned a 7-7 tie into a 28-10 Duke advantage as the Blue Devils downed Middle Tennessee 45-17.
- Redshirt sophomore quarterback Maalik Murphy threw three touchdowns and graduate tight end Nicky Dalmolin caught two TD tosses en route to his first career 100-yard receiving performance.
- Graduate running back Star Thomas eclipsed 100 yards on the ground for the second consecutive game while adding two rushing scores and graduate wide receiver Jordan Moore extended his reception streak to 30 games with a 34-yard touchdown reception.
- After knotting the score at 7-7, Duke forced a trio of MTSU fumbles and converted each into a touchdown and broke the game open for a 28-10 lead.
- With 5:41 to play in the third quarter, a lightning delay occurred with the teams waiting an hour and 41 minutes before resuming play.
- Blue Devil head coach Manny Diaz joined Fred Goldsmith (1994), Mike McGee (1971) and Floyd J. Egan (1920) as Duke head coaches to win their first four games.
- Redshirt sophomore QB Maalik Murphy became the first Blue Devil quarterback to win his first four Duke starts since Anthony Boone (Virginia/2012; N.C. Central, Memphis & Navy/2013). Murphy, Boone, Dennis Satyshur (1971), Sonny Jurgensen (1955) and Worth Lutz (1952) as the only Duke quarterbacks to win their first four starts as Blue Devils.

	1	2	3	4		Final
Duke	28	7	3	7	=	45
MTSU	10	0	7	0	=	17

Attendance: 15,209

Team	Qtr	Time	Play	Drive
MTSU	1	13:40	Credle 66 Yd Rush (Rankin kick)	3-75; 1:20
DU	1	12:59	Dalmolin 71 Yd TD Pass from Murphy (Pelino kick	() 2-75; 0:33
DU	1	11:19	Jones 1 Yd TD Rush (Pelino kick)	4-20; 1:26
MTSU	1	6:14	Rankin 26 Yd Field Goal	12-56; 5:00
DU	1	3:36	Thomas 1 Yd TD Rush (Pelino kick)	1-1; 0:05
DU	1	1:19	Dalmolin 7 Yd TD Pass from Murphy (Pelino kick)	5-24; 1:28
DU	2	1:14	Jo. Moore 34 Yd TD Pass from Murphy (Pelino kick	k) 8-86; 2:20
DU	3	12:18	Pelino 23 Yd Field Goal	8-70; 2:42
MTSU	3	1:48	Willis 15 Yd TD pass from Vattiato (Rankin kick)	7-56; 3:34

	Duke	MTSU
First Downs	17	18
Rush-Pass-Penalty	7-7-3	6-7-5
Rushing Attempts-Net Yards	35-124	40-168
Passing CompAttInt	14-21-1	21-35-1
Passing Yards	216	127
Total Offensive Plays-Yards	56-340	75-285
Fumbles-Lost	1-0	3-3
Penalties-Yards	7-64	6-55
Punts-Yards-Average	5-240-48.0	5-244-48.8
Time of Possession	23:45	36:15
Sacks By	6-40	1-11
Third Down / Fourth Down Conversions	3-10 / 0-0	5-17 / 2-3
Red Zone	5-5	2-2

<u>RUSHING</u> — Duke: Thomas 17-111, Jones 7-18, Belin IV 3-11, Wooten II 2-1, Boyd 2-0, TEAM 3-(-6), Murphy 1-(-11);

MTSU: Credle 12-125, Wilkins 13-42, Gagliano 2-5, Lacy 1-1, Vattiato 12-(-5).

<u>PASSING</u> — Duke: Murphy 14-21-216-1;

MTSU: Vattiato 21-33-127-1, Gagliano 0-2-0-0.

<u>RECEIVING</u> — Duke: Dalmolin 4-100, Hagans 3-21, Pancol 2-28, Brown 2-20, Moore 1-34, Robertson 1-12, Tyler 1-1;

MTSU: Credle 4-16, Kelly 4-12, Willis 3-60, Sutton 3-6, Wilkins 2-14, Brewton 2-7, Lacy 2-(-6), Butler 1-18.

<u>TACKLES</u> — Duke: Howard 6-2=8, Bergeron 4-4=8, Moore 6-0=6, Ncholas 4-2=6, Pickett 4-1=5, Robinson 4-1=5, Mergott 3-1=4, Freeman 2-2=4, Stone 2-2=4, O'Connor 1-3=4, Griffin III 1-3=4, Williams 3-0=3, Charles 0-3=3;

MTSU:Hughes 4-4=8, Williams 6-1=7, Shellman 3-3=6, Howse IV 2-4=6, Byard 2-2=4, Smith 2-2=4, Woods 2-1=3, Myers 1-2=3.



#### Game 5 • Duke 21, North Carolina 20

September 28, 2024 • Brooks Field at Wallace Wade Stadium • Durham, N.C.

- The Duke football team scored 21 unanswered points, all in the final 21 minutes, as the Blue Devils matched the second-biggest comeback in school history for a 21-20 win.
- After a game-clinching interception by Tre Freeman and a kneel down to drain the final seconds off the clock, the Blue Devils rang the Victory Bell for the first time since 2018
- Duke amassed 394 total yards and were led by Star Thomas' season-high 166 rushing yards and a touchdown, while adding two catches for 45 yards and another score.
- Thomas became the first Duke running back with three consecutive 100-yard games since Mataeo Durant turned in four straight in 2021.
- After gaining only 97 yards in the first half, Duke's offense responded with 297 total yards in the second.
- Redshirt sophomore QB Maalik Murphy became the first Blue Devil quarterback to win his first five Duke starts since Anthony Boone (Virginia/2012; N.C. Central, Memphis, Navy & Virginia/2013). Murphy, Boone and Worth Lutz (1952) are the only Duke quarterbacks to win their first five starts as Blue Devils.
- Duke started the year 5-0 for the first time since opening the 1994 season 7-0.
- Blue Devil head coach Manny Diaz joined Fred Goldsmith (1994) as Duke head coaches to win their first five games.
- Duke is 14-2 in home games since the start of the 2022 season and captured 11 of their last 12 inside Brooks Field at Wallace Wade Stadium.
- Duke announced a sellout of 35,018 fans, the first sellout of Brooks Field Wallace Wade since the Notre Dame game on Sept. 30, 2023.

	1	2	3	4		Final
North Carolina	10	7	3	0	=	20
Duke	0	0	7	14	=	21

Attendance: 35,018

Team	Qtr	Time	Play	Drive
UNC	1	10:19	Burnette 40 Yd Field Goal	6-33: 1:31
UNC	1	4:34	Jones 24 Yd Pass from Criswell (Burnette kick)	10-57; 4:04
UNC	2	5:43	Nesbit 10 Yd Pass from Criswell (Burnette kick)	9-61; 4:19
UNC	3	8:23	Burnette 37 Yd Field Goal	8-52; 4:26
DU	3	5:49	Thomas 29 Yd Pass from Murphy (Pelino kick)	8-60; 2:34
DU	4	14:21	Thomas 2 Yd Rush (Pelino kick)	11-85; 4:06
DU	4	5:42	Jones 20 Yd Rush (Pelino kick)	4-50; 1:49

	North Carolina	Duke
First Downs	19	20
Rush-Pass-Penalty	7-10-2	10-8-2
Rushing Attempts-Net Yards	40-156	41-185
Passing CompAttInt	21-39-1	15-34-1
Passing Yards	251	209
Total Offensive Plays-Yards	79-407	75-394
Fumbles-Lost	0-0	0-0
Penalties-Yards	10-79	8-65
Punts-Yards-Average	9-320-35.6	7-299-42.7
Time of Possession	34:06	25:54
Sacks By	3-22	2-5
Third Down / Fourth Down Conversions	5-18 / 1-1	2-14 / 1-2
Red Zone	2-2	2-2

**RUSHING** — Duke: Thomas 30-166, Jones 6-43, Moore 1-0, TEAM 1-(-2), Murphy 3-(-22);

UNC: Hampton 29-103, Criswell 7-26, Gause 2-17, Green 1-8, McCollum 1-2.

PASSING - Duke: Murphy 15-34-209-0;

UNC: Criswell 21-39-251-1.

**RECEIVING** — Duke: Moore 4-80, Pancol 3-42, Hagans 3-13, Thomas 2-45, Jones 1-13, Harvey 1-8, Dalmolin 1-8;

UNC: Jones 5-89, Nesbit 5-33, Hampton 4-50, Paysour 3-34, Blackwell 2-21, Copenhaver 1-15. McCollum 1-9.

<u>TACKLES</u> — Duke: Moore 7-3=10, Nicholas 2-8=10, Freeman 7-1=8, Stinson 2-4=6, Stone 0-5=5, Charles 1-4=5, Rivers 2-2=4, Bergeron 4-0=4, Reese 0-4=4, Robinson 2-1=3, Anthony 2-1=3;

UNC: Harris 5-6=11, Lane 5-5=10, Evans 1-7=8, Echols 5-3=8, Cowan 3-3=6, Short 3-2=5, Campbell 2-2=4, Allen 3-1=4, Hester Jr. 3-1=4, Ritzie 0-3=3, Cost 1-2=3.



# 2024 TEAM STATISTICS

	DU	OPP
Scoring	144	81
Points per game	28.8	16.2
Points Off Turnovers	47	17
First Downs	94	85
Rushing	28	33
Passing	56	41
Penalty	10	11
Rushing Yardage	603	665
Yards gained rushing	702	855
Yards lost rushing	99	190
Rushing attempts	172	191
Average per rush	3.5	3.5
Average per game	120.6	133.0
TDs Rushing	6	4
Passing Yardage	1233	779
Comp-Att-Int	108-178-4	92-164-4
Average per pass	6.9	4.8
Average per catch	11.4	8.5
Average per game	246.6	155.8
TDs Passing	12	4
Total offense	1836	1444
Total plays	350	355
Average per play	5.2	4.1
Average per game	367.2	288.8
Kick returns: #-Yards	8-145	11-173
Punt returns: #-Yards	16-122	8-35
Int returns: #-Yards	4-17	4-64
Kick return average	18.1	15.7
Punt return average	7.6	4.4
Int return average	4.3	16.0
Fumbles-Lost	5-2	7-5
Penalties-Yards	27-239	34-276
Average per game	47.8	55.2
Punts-Yards	29-1282	37-1567
Average per punt	44.2	42.4
Net punt average	40.9	38.5
Kickoffs-Yards	28-1709	19-1188
Average per kick	61.0	62.5
Net kick average	40.9	41.1
Time of possession / game	27:39	31:42
3rd-down conversion	20/69	22/83
3rd-down pct	29%	27%
4rd-down conversion	2/6	4/7
4rd-down pct	33%	57%
Sacks by-Yards	17-103	7-49
Misc Yards	0	0
Touchdowns scored	18	9
Field goals - attempts	7-9	6-10
On-Side kicks	0-0	0-0
Red-zone scores	(17-19) 89%	(9-11) 82%
Red-zone touchdowns	(13-19) 68%	(6-11) 55%
PAT-attempts	(15-15) 100%	(9-9) 100%
2-point conversion-attempts	(0-3) 0%	(0-0) 0%
Attendance	73658	26271
Games / Avg per game	3/24553	2/13136
Neutral site games	-	0/0

#### Score by Periods

Team	1st	2nd	3rd	4th	ОТ	TOT
Duke	45	24	22	40	13	144
Opponents	23	21	24	6	7	81



### **2024 INDIVIDUAL STATISTICS**

### Rushing

Player	gp	att	gain	loss	net	avg	td	lg	avg/g
Star Thomas	5	99	502	22	480	4.8	3	25	96.0
Peyton Jones	5	33	136	5	131	4.0	2	20	26.2
Jaquez Moore	3	14	35	0	35	2.5	1	8	11.7
Henry Belin IV	2	5	24	1	23	4.6	0	11	11.5
Al Wooten II	1	2	1	0	1	0.5	0	1	1.0
Quran Boyd	4	2	2	2	0	0.0	0	2	0.0
Maalik Murphy	5	8	2	49	-47	-5.9	0	2	-9.4
Team	5	9	0	20	-20	-2.2	0	0	-4.0
Total	5	172	702	99	603	3.5	6	25	120.6
Opponents	5	191	855	190	665	3.5	4	66	133.0

### **Passing**

Player	gp	effic	comp-att-int	pct	yds	td	lg	avg/g
Maalik Murphy	5	136.5	107-177-4	60.5	1226	12	71	245.2
Henry Belin IV	2	158.8	1-1-0	100.0	7	0	7	3.5
Total	5	136.6	108-178-4	60.7	1233	12	71	246.6
Opponents	5	99.2	92-164-4	56.1	779	4	38	155.8

### Receiving

Player	gp	no.	yds	avg	td	lg	avg/g
Jordan Moore	5	28	420	15.0	3	47	84.0
Eli Pancol	5	18	231	12.8	4	55	46.2
Sahmir Hagans	5	15	114	7.6	0	14	22.8
Que'Sean Brown	5	15	108	7.2	1	20	21.6
Nicky Dalmolin	5	9	150	16.7	2	71	30.0
Jontavis Robertson	4	7	50	7.1	0	12	12.5
Javon Harvey	5	4	34	8.5	0	13	6.8
Star Thomas	5	4	86	21.5	1	29	17.2
Jeremiah Hasley	2	3	11	3.7	1	7	5.5
Peyton Jones	5	2	22	11.0	0	13	4.4
Jaquez Moore	3	1	5	5.0	0	5	1.7
Quran Boyd	4	1	1	1.0	0	1	0.3
Chase Tyler	1	1	1	1.0	0	1	1.0
Total	5	108	1233	11.4	12	71	246.6
Opponents	5	92	779	8.5	4	38	155.8

#### **Punt Returns**

Player	no.	yds	avg	td	lg
Que'Sean Brown	14	114	8.1	0	23
Jordan Moore	1	8	8.0	0	8
James Hopson II	1	0	0.0	0	0
Total	16	122	7.6	0	23
Opponents	8	35	4.4	0	20

### Interceptions

Player	no.	yds	avg	td	lg
Terry Moore	2	0	0.0	0	0
Tre Freeman	1	5	5.0	0	5
DaShawn Stone	1	12	12.0	0	12
Total	4	17	4.3	0	12
Opponents	4	64	16.0	1	64

#### **Kick Returns**

Player	no.	yds	avg	td	lg			
Peyton Jones	7	135	19.3	0	25			
Quran Boyd	1	10	10.0	0	10			
Total	8	145	18.1	0	25			
Opponents	11	173	15.7	0	20			

#### **Fumble Returns**

Player	no.	yds	avg	td	lg
Ozzie Nicholas	1	3	3.0	0	3
Tre Freeman	1	0	0.0	0	0
DaShawn Stone	1	0	0.0	0	0
Alex Howard	1	0	0.0	0	0
Kendy Charles	1	0	0.0	0	0
Total	5	3	0.6	0	3
Opponents	2	0	0.0	0	0



### **2024 INDIVIDUAL STATISTICS**

#### Scoring

				PAT	•				
Player	td	fg	kick	rush	rcv	pass	dxp	saf	pts
Todd Pelino	-	7-9	15-15	-	-	-	-	-	36
Eli Pancol	4	-	-	-	-	-	-	-	24
Star Thomas	4	-	-	-	-	-	-	-	24
Jordan Moore	3	-	-	-	-	-	-	-	18
Nicky Dalmolin	2	-	-	-	-	-	-	-	12
Peyton Jones	2	-	-	-	-	-	-	-	12
Jaquez Moore	1	-	-	-	-	-	-	-	6
Jeremiah Hasley	1	-	-	-	-	-	-	-	6
Que'Sean Brown	1	-	-	-	-	-	-	-	6
Total	18	7-9	15-15	0	0	0	0	0	144
Opponents	9	6-10	9-9	0	0	0	0	0	81

#### **Field Goals**

Player	fg	pct.	01-19	20-29	30-39	40-49	50-99	lg	blk
Todd Pelino	7-9	77.8	0-0	2-2	1-2	3-4	1-1	53	0
Opponents	6-10	60.0	0-0	1-2	3-3	2-4	0-1	44	0

#### **FG Sequence**

Team Name	Duke	Opponents
Northwestern	(49),33,(22)	29,(35),(44)
North Carolina	47	(40),(37)
Elon	(32),(42)	49,(39)
UConn	(53),(47)	48
Middle Tenn.	(23)	(26),53

Numbers in (parentheses) indicate field goal was made

#### **Total Offense**

Player	g	plays	rush	pass	total	avg/g
Maalik Murphy	5	185	-47	1226	1179	235.8
Star Thomas	5	99	480	0	480	96.0
Peyton Jones	5	33	131	0	131	26.2
Jaquez Moore	3	14	35	0	35	11.7
Henry Belin IV	2	6	23	7	30	15.0
Al Wooten II	1	2	1	0	1	1.0
Team	5	0	-20	0	-20	-4.0
Total	5	350	603	1233	1836	367.2
Opponents	5	355	665	779	1444	288.8

#### **Punting**

Player	no.	yds	avg	lg	tb	fc	i20	50+	blk
Kade Reynoldson	28	1282	45.8	60	3	13	14	7	0
Team	1	0	0.0	0	0	0	0	0	1
Total	29	1282	44.2	60	3	13	14	7	1
Opponents	37	1567	42.4	65	1	13	15	11	2

#### **Kickoffs**

KICKOIIS								
Player	no.	yds	avg	tb	ob	retn	net	ydln
Ryan Degyansky	28	1709	61.0	10	0			
Total	28	1709	61.0	10	0	12	40.9	24
Opponents	19	1188	62.5	9	0	8	41.1	23



### 2024 INDIVIDUAL STATISTICS - DEFENSE

				Ta	ckles		Sacks	Pass	defen	se	Fumbl	es	blk	d
##	Player	gp	ua	a	tot	tfl/yds	no-yds	int-yds	brup	qbh	fr-yds	ff	kick	saf
3	Alex Howard	5	18	20	38	8.5-27	3-14			1	1-0			
4	Cameron Bergeron	5	18	12	30	6.5-21	1.5-11		2	5				
12	Tre Freeman	5	14	14	28	0.5-2	0.5-2	1-5		2	1-0			
45	Ozzie Nicholas	5	12	15	27	1.5-3			1	3	1-3			
1	Terry Moore	5	21	6	27	3-10		2-0	2			1		
2	Jaylen Stinson	5	13	10	23	1-4			3					
8	DaShawn Stone	5	8	13	21			1-12			1-0	1		
14	Michael Reese	5	4	15	19	2.5-8	2-7							
97	Wesley Williams	5	9	8	17	4-28	2.5-23		1	5		1	1	
0	Chandler Rivers	5	9	7	16	3-21			4	1		1		
26	Joshua Pickett	5	10	4	14	2-2			5					
99	Aaron Hall	5	5	8	13	4.5-16	1-7		2	4				
91	Kendy Charles	5	2	11	13	3.5-12	0.5-3				1-0			
7	Vincent Anthony Jr.	5	3	7	10	5-28	3.5-22			5				
5	Kimari Robinson	4	6	3	9				1			1		
34	Luke Mergott	5	4	4	8									
6	Leon Griffin III	3	2	4	6									
40	Ryan Smith	5	2	4	6	1.5-5	1.5-5		1					
24	Tre'Shon Devones	3	1	4	5									
25	Desmond Aladuge	4	1	4	5	1.5-3								
50	Kevin O'Connor	4	2	3	5	0.5-5	0.5-5							$\Box$
95	Preston Watson	4	1	3	4	1-5	0.5-4			1				
17	Vontae Floyd	4	1	3	4									$\overline{}$
44	David Anderson	5	2	2	4									
33	Dawson Andrew	5	1	2	3									$\Box$
7	Javon Harvey	5	2		2									
11	Derrick Brown Jr.	1	1	1	2									$\Box$
10	Tyshon Reed	4		2	2	0.5-2				1				
42	Kendall Johnson	4	1	1	2									
22	Moussa Kane	3		2	2									
56	Terry Simmons Jr.	2	1		1	1-4								
36	Nick Morris Jr.	1		1	1	0.5-0								
30	Carter Wyatt	2		1	1									
21	Landan Callahan	1		1	1									
31	Montreze Smith	1		1	1									
10	James Hopson II	3	1		1								1	
13	Travis Bates	3	1		1									
15	Placide Djungu-Sungu	2	1		1									
23	Diassa Diakite	1							1					
	Totals	5	177	196	373	52-206	17-103	4-17	23	28	5-3	6	2	0
	Opponents	5	163	202	365	26-92	7-49	4-64	25	10	2-0	3	1	0



## **2024 TEAM GAME-BY-GAME STATISTICS**

		F	Rushi	ng		F	Receivi	ng		Pas	ssing			Kic	k Re	turi	าร	Pui	nt Re	turns	tot
Date	Opponent	no.	yds	td	lg	no.	yds	td	lg	cmp-att-int	yds	td	lg	no.	yds	td	lg	no.	yds	td Ig	off
08/30/2024	Elon	27	59	1	12	26	291	2	55	26-40-1	291	2	55	0	0	0	0	2	20	0 14	350
09/06/2024	at Northwestern	30	93	0	11	25	250	3	25	25-40-1	250	3	25	3	49	0	21	4	11	0 9	343
09/14/2024	UConn	39	142	0	22	28	267	3	45	28-43-1	267	3	45	1	10	0	10	4	47	0 23	409
09/21/2024	at Middle Tenn.	35	124	3	25	14	216	3	71	14-21-1	216	3	71	3	66	0	25	2	10	0 5	340
09/28/2024	North Carolina	41	185	2	20	15	209	1	43	15-34-0	209	1	43	1	20	0	20	4	34	0 18	394
Duke		172	603	6	25	108	1233	12	71	108-178-4	1233	12	71	8	145	0	25	16	122	0 23	1836
Opponents		191	665	4	66	92	779	4	38	92-164-4	779	4	38	11	173	0	20	8	35	0 20	1444

### **Duke Averages**

Game	Avg/ rush	Avg/ catch	Pass effic	KR avg	PR avg	All purpose avg/game	Total offense avg/game
	5 3.5	11.4	136.6	18.1	7.6	424.0	367.2

			Т	ackle	s	Sacks	F	umble	Pass I	Defe	nse	blkd	PAT a	ttemp	ots		off	J
Date	Opponent	ua	a	total	tfl-yds	no-yds	ff	fr-yds	int-yds	qbh	brup	kick	kick	rush	rcv	saf	t/o	pts
08/30/2024	Elon	28	54	82	16.0-73	8-54	0	0-0	0-0	4	0	1	2-2	0	0	0	0	26
09/06/2024	at Northwestern	40	22	62	11.0-37	0-0	1	1-3	1-0	3	7	0	2-2	0	0	0	10	26
09/14/2024	UConn	27	40	67	7.0-22	1-4	2	1-0	1-0	7	7	0	2-2	0	0	0	9	26
09/21/2024	at Middle Tenn.	45	34	79	12.0-60	6-40	3	3-0	1-12	3	4	0	6-6	0	0	0	28	45
09/28/2024	North Carolina	37	46	83	6.0-14	2-5	0	0-0	1-5	11	5	1	3-3	0	0	0	0	21
Duke		177	196	373	52.0-206	17-103	6	5-3	4-17	28	23	2	15-15	0	0	0	47	144
Opponents		163	202	365	26.0-92	7-49	3	2-0	4-64	10	25	1	9-9	0	0	0	17	81

				Punt	ing					Field	l Goa	ls		Kic	koffs		
Date Opponent	no.	yds	avg	long	blkd	tb	fc	<b>50</b> +	i20	md-att	long	blkd	no.	yds	avg	tb	ob
08/30/2024 Elon	3	143	47.7	49	0	1	1	0	1	2-2	42	0	6	387	64.5	3	0
09/06/2024 at Northwestern	7	280	40.0	60	1	0	3	1	4	2-3	49	0	4	202	50.5	3	0
09/14/2024 UConn	7	320	45.7	56	0	0	4	2	3	2-2	53	0	6	382	63.7	2	0
09/21/2024 at Middle Tenn.	5	240	48.0	57	0	2	1	3	2	1-1	23	0	8	480	60.0	1	0
09/28/2024 North Carolina	7	299	42.7	59	0	0	4	1	4	0-1	0	0	4	258	64.5	1	0
Duke	29	1282	44.2	60	1	3	13	7	14	7-9	53	0	28	1709	61.0	10	0
Opponents	37	1567	42.4	65	2	1	13	11	15	6-10	44	0	19	1188	62.5	9	0



## **2024 OPPONENT GAME-BY-GAME STATISTICS**

		F	Rushi	ng		F	Receiv	ing		Pas	ssing			Kic	k Re	tur	ns	Pui	nt Ref	turns	tot
Date	Opponent	no.	yds	td	lg	no.	yds	td	lg	cmp-att-int	yds	td	lg	no.	yds	td	lg	no.	yds	td Ig	off
08/30/2024	Elon	36	30	0	18	16	110	0	21	16-24-0	110	0	21	2	33	0	16	1	-3	0 0	140
09/06/2024	at Northwestern	38	132	2	44	19	156	0	25	19-35-1	156	0	25	0	0	0	0	2	7	0 7	288
09/14/2024	UConn	37	179	1	23	15	135	1	26	15-31-1	135	1	26	1	15	0	15	2	10	0 10	314
09/21/2024	at Middle Tenn.	40	168	1	66	21	127	1	23	21-35-1	127	1	23	5	70	0	20	1	0	0 0	295
09/28/2024	North Carolina	40	156	0	20	21	251	2	38	21-39-1	251	2	38	3	55	0	20	2	21	0 20	407
Opponents		191	665	4	66	92	779	4	38	92-164-4	779	4	38	11	173	0	20	8	35	0 20	1444
Duke		172	603	6	25	108	1233	12	71	108-178-4	1233	12	71	8	145	0	25	16	122	0 23	1836

### **Opponents Averages**

Games	Avg/ rush	Avg/ catch	Pass effic	KR avg	PR avg	All purpose avg/game	Total offense avg/game
5	3.5	8.5	99.2	15.7	4.4	343.2	288.8

			Т	ackle	s	Sacks	Fι	ımble	Pass I	Defe	nse	blkd	PAT a	ttemp	ts		off	
Date	Opponent	ua	a	total	tfl-yds	no-yds	ff	fr-yds	int-yds	qbh	brup	kick	kick	rush	rcv	saf	t/o	pts
08/30/2024	Elon	25	48	73	6.0-20	0-0	1	0-0	1-0	2	5	0	0-0	0	0	0	0	3
09/06/2024	at Northwestern	44	24	68	5.0-8	2-5	0	1-0	1-0	1	5	1	2-2	0	0	0	7	20
09/14/2024	UConn	32	60	92	4.0-18	1-11	1	0-0	1-64	3	4	0	3-3	0	0	0	7	21
09/21/2024	at Middle Tenn.	28	32	60	5.0-17	1-11	1	0-0	1-0	2	1	0	2-2	0	0	0	0	17
09/28/2024	North Carolina	34	38	72	6.0-29	3-22	0	1-0	0-0	2	10	0	2-2	0	0	0	3	20
Opponents	;	163	202	365	26.0-92	7-49	3	2-0	4-64	10	25	1	9-9	0	0	0	17	81
Duke		177	196	373	52.0-206	17-103	6	5-3	4-17	28	23	2	15-15	0	0	0	47	144

		Punting				Field Goals Kickoffs										
Date Opponent	no.	yds	avg	long	blkd tb	fc	<b>50</b> +	i20	md-att	long	blkd	no.	yds	avg	tb	ob
08/30/2024 Elon	8	363	45.4	60	1 0	3	4	3	1-2	39	0	2	117	58.5	1	0
09/06/2024 at Northwestern	7	270	38.6	46	0 1	2	0	2	2-3	44	0	4	245	61.3	1	0
09/14/2024 UConn	8	370	46.3	54	0 0	4	3	3	0-1	0	0	4	260	65.0	2	0
09/21/2024 at Middle Tenn.	5	244	48.8	60	0 0	1	3	4	1-2	26	0	4	244	61.0	1	0
09/28/2024 North Carolina	9	320	35.6	65	1 0	3	1	3	2-2	40	0	5	322	64.4	4	0
Opponents	37	1567	42.4	65	2 1	13	11	15	6-10	44	0	19	1188	62.5	9	0
Duke	29	1282	44.2	60	1 3	13	7	14	7-9	53	0	28	1709	61.0	10	0



## 2024 GAME TEAM HIGHS

**Duke - Game Highs** 

ke - Game mgms		
HES	41	North Carolina (09/28/2024)
DS RUSHING	185	North Carolina (09/28/2024)
DS PER RUSH	4.5	North Carolina (09/28/2024)
RUSHES	3	at Middle Tenn. (09/21/2024)
S ATTEMPTS	43	UConn (09/14/2024)
S COMPLETIONS	28	UConn (09/14/2024)
DS PASSING	291	Elon (08/30/2024)
DS PER PASS	10.3	at Middle Tenn. (09/21/2024)
PASSES	3	at Middle Tenn. (09/21/2024)
	3	UConn (09/14/2024)
	3	at Northwestern (09/06/2024)
AL PLAYS	82	UConn (09/14/2024)
AL OFFENSE	409	UConn (09/14/2024)
DS PER PLAY	6.1	at Middle Tenn. (09/21/2024)
NTS	45	at Middle Tenn. (09/21/2024)
KS BY	8	Elon (08/30/2024)
T DOWNS	22	UConn (09/14/2024)
ALTIES	9	at Northwestern (09/06/2024)
ALTY YARDS	80	at Northwestern (09/06/2024)
NOVERS	2	at Northwestern (09/06/2024)
TS		North Carolina (09/28/2024)
	7	UConn (09/14/2024)
	7	at Northwestern (09/06/2024)
TING AVG	48.0	at Middle Tenn. (09/21/2024)
G PUNT		
TS INSIDE 20	4	North Carolina (09/28/2024)
	4	at Northwestern (09/06/2024)
G PUNT RETURN		UConn (09/14/2024)

**Opponent - Game Highs** 

Opponent - dame nighs		
RUSHES	40	North Carolina (09/28/2024)
	40	at Middle Tenn. (09/21/2024)
YARDS RUSHING	179	UConn (09/14/2024)
YARDS PER RUSH	4.8	UConn (09/14/2024)
TD RUSHES	2	at Northwestern (09/06/2024)
PASS ATTEMPTS	39	North Carolina (09/28/2024)
PASS COMPLETIONS	21	North Carolina (09/28/2024)
	21	at Middle Tenn. (09/21/2024)
YARDS PASSING	251	North Carolina (09/28/2024)
YARDS PER PASS	6.4	North Carolina (09/28/2024)
TD PASSES	2	North Carolina (09/28/2024)
TOTAL PLAYS	79	North Carolina (09/28/2024)
TOTAL OFFENSE	407	North Carolina (09/28/2024)
YARDS PER PLAY	5.2	North Carolina (09/28/2024)
POINTS	21	UConn (09/14/2024)
SACKS BY	3	North Carolina (09/28/2024)
FIRST DOWNS	20	North Carolina (09/28/2024)
PENALTIES	10	North Carolina (09/28/2024)
PENALTY YARDS	84	North Carolina (09/28/2024)
TURNOVERS	4	at Middle Tenn. (09/21/2024)
PUNTS	9	North Carolina (09/28/2024)
PUNTING AVG	48.8	at Middle Tenn. (09/21/2024)
LONG PUNT	65	North Carolina (09/28/2024)
PUNTS INSIDE 20	4	at Middle Tenn. (09/21/2024)
LONG PUNT RETURN	20	North Carolina (09/28/2024)



# 2024 GAME INDIVIDUAL HIGHS

Duke - Individual Game Highs		
RUSHES	30	Star Thomas vs North Carolina (09/28/2024)
YARDS RUSHING	166	Star Thomas vs North Carolina (09/28/2024)
TD RUSHES	2	Star Thomas at Middle Tenn. (09/21/2024)
LONG RUSH	25	Star Thomas at Middle Tenn. (09/21/2024)
PASS ATTEMPTS	43	Maalik Murphy vs UConn (09/14/2024)
PASS COMPLETIONS	28	Maalik Murphy vs UConn (09/14/2024)
YARDS PASSING	291	Maalik Murphy vs Elon (08/30/2024)
TD PASSES	3	Maalik Murphy at Middle Tenn. (09/21/2024)
	3	Maalik Murphy vs UConn (09/14/2024)
	3	Maalik Murphy at Northwestern (09/06/2024)
LONG PASS	71	Maalik Murphy at Middle Tenn. (09/21/2024)
RECEPTIONS	11	Que'Sean Brown vs UConn (09/14/2024)
	11	Jordan Moore at Northwestern (09/06/2024)
YARDS RECEIVING	121	Jordan Moore at Northwestern (09/06/2024)
TD RECEPTIONS	2	Nicky Dalmolin at Middle Tenn. (09/21/2024)
	2	Eli Pancol at Northwestern (09/06/2024)
LONG RECEPTION	71	Nicky Dalmolin at Middle Tenn. (09/21/2024)
PUNTS	7	Kade Reynoldson vs North Carolina (09/28/2024)
	7	Kade Reynoldson vs UConn (09/14/2024)
PUNTING AVG	48.0	Kade Reynoldson at Middle Tenn. (09/21/2024)
LONG PUNT	60	Kade Reynoldson at Northwestern (09/06/2024)
PUNTS INSIDE 20	4	Kade Reynoldson vs North Carolina (09/28/2024)
	4	Kade Reynoldson at Northwestern (09/06/2024)
LONG PUNT RETURN	23	Que'Sean Brown vs UConn (09/14/2024)
LONG KICKOFF RETURN	25	Peyton Jones at Middle Tenn. (09/21/2024)
TACKLES	14	Alex Howard at Northwestern (09/06/2024)
SACKS	2	Wesley Williams at Middle Tenn. (09/21/2024)
	2	Vincent Anthony Jr. vs Elon (08/30/2024)
TACKLES FOR LOSS	3.5	Alex Howard at Middle Tenn. (09/21/2024)

RUSHES	29	
YARDS RUSHING		Jaiden Credle at Middle Tenn. (09/21/2024)
TD RUSHES	2	Cam Porter at Northwestern (09/06/2024)
LONG RUSH	66	Jaiden Credle at Middle Tenn. (09/21/2024)
PASS ATTEMPTS	39	Jacolby Criswell vs North Carolina (09/28/2024)
PASS COMPLETIONS	21	Jacolby Criswell vs North Carolina (09/28/2024)
	21	Nicholas Vattiato at Middle Tenn. (09/21/2024)
YARDS PASSING	251	Jacolby Criswell vs North Carolina (09/28/2024)
TD PASSES	2	Jacolby Criswell vs North Carolina (09/28/2024)
LONG PASS	38	Jacolby Criswell vs North Carolina (09/28/2024)
RECEPTIONS	8	A.J. Henning at Northwestern (09/06/2024)
YARDS RECEIVING	89	J.J. Jones vs North Carolina (09/28/2024)
TD RECEPTIONS	1	J.J. Jones vs North Carolina (09/28/2024)
	1	Bryson Nesbit vs North Carolina (09/28/2024)
	1	Holden Willis at Middle Tenn. (09/21/2024)
	1	Alex Honig vs UConn (09/14/2024)
LONG RECEPTION	38	J.J. Jones vs North Carolina (09/28/2024)
FIELD GOALS	2	Noah Burnette vs North Carolina (09/28/2024)
	2	Jack Olsen at Northwestern (09/06/2024)
LONG FIELD GOALS	44	Jack Olsen at Northwestern (09/06/2024)
PUNTS	8	Tom Maginness vs North Carolina (09/28/2024)
	8	Connor Stutz vs UConn (09/14/2024)
PUNTING AVG	51.9	Jeff Yurk vs Elon (08/30/2024)
LONG PUNT	65	Tom Maginness vs North Carolina (09/28/2024)
PUNTS INSIDE 20	4	Grant Chadwick at Middle Tenn. (09/21/2024)
LONG PUNT RETURN	20	Alijah Huzzie vs North Carolina (09/28/2024)
LONG KICKOFF RETURN	20	Nate McCollum vs North Carolina (09/28/2024)
	20	Kellen Stewart at Middle Tenn. (09/21/2024)
TACKLES	12	Tui Faumuina-Brown vs UConn (09/14/2024)
SACKS	1	Kevin Hester Jr. vs North Carolina (09/28/2024)
	1	Desmond Evans vs North Carolina (09/28/2024)
	1	Amare Campbell vs North Carolina (09/28/2024)
	1	Reginald Pearson at Northwestern (09/06/2024)
	1	
TACKLES FOR LOSS	2	Cazeem Moore vs Elon (08/30/2024)
INTERCEPTIONS	1	John Howse IV at Middle Tenn. (09/21/2024)
	1	Langston Hardy vs UConn (09/14/2024)
	1	Theran Johnson at Northwestern (09/06/2024)
	1	Caleb Curtain vs Elon (08/30/2024)



# **DUKE**

ELON	Quarter	Plays	Yards	TOP	Result
Pelino 32-yard FG	1st	14	68	5:28	FG
Ja. Moore 7-yard run	2nd	3	69	0:47	TD
Pelino 42-yard FG	3rd	11	45	3:18	FG
Hasley 1-yard pass from Murphy	3rd	3	51	0:52	TD
Pancol 7-yard pass from Murphy	4th	10	63	5:45	TD

NORTHWESTERN	Quarter	Plays	Yards	TOP	Result
Pancol 16-yard pass from Murphy	1st	4	29	1:23	TD
Pelino 49-yard FG	3rd	8	22	3:31	FG
Pelino 22-yard FG	4th	11	51	1:46	FG
Moore 25-yard pass from Murphy	OT	1	25		TD
Pancol 3-yard pass from Murphy	2OT	2	25		TD

UCONN	Quarter	Plays	Yards	TOP	Result
Moore 4-yard pass from Murphy	1st	9	92	3:32	TD
Pelino 53-yard FG	2nd	4	4	0:40	FG
Pancol 36-yard pass from Murphy	2nd	6	70	2:49	TD
Pelino 47-yard FG	4th	10	13	3:43	FG
Brown 20-yard pass from Murphy	4th	7	56	2:17	TD

MIDDLE TENNESSEE	Quarter	Plays	Yards	ТОР	Result
Dalmolin 71-yard pass from Murph	y 1st	2	75	0:33	TD
Jones 1-yd run	1st	4	20	1:26	TD
Thomas 1-yd run	1st	1	1	0:05	TD
Dalmolin 7-yard pass from Murphy	1st	5	24	1:28	TD
Jo. Moore 34-yard pass from Murphy	y 2nd	8	86	2:20	TD
Pelino 23-yard FG	3rd	8	70	2:42	FG
Thomas 1-yd run	4th	3	14	1:00	TD

NORTH CAROLINA	Quarter	Plays	Yards	TOP	Result
Thomas 29-yard pass from Mur	phy 3rd	8	75	2:34	TD
Thomas 2-yard run	4th	11	85	4:06	TD
Jones 20-vard run	4th	4	50	1:49	TD

# **OPPONENT**

ELON	Quarter	Plays	Yards	TOP	Result
Berkowitz 39-yard FG	4th	11	54	3:52	FG
NORTHWESTERN	Quarter	Plays	Yards	ТОР	Result
Olsen 44-yard FG	1st	7	61	3:14	FG
Porter 4-yard run	2nd	2	11	0:53	TD
Olsen 35-yard FG	4th	11	43	5:13	FG
Porter 10-yard run	OT	4	25		TD

UCONN	Quarter	Plays	Yards	TOP	Result
Hardy 64-yard INT return	2nd				TD
Edwards 1-yard run	3rd	8	64	2:21	TD
Honig 13-yard pass from Evers	3rd	5	75	2:17	TD

MIDDLE TENNESSEE	Quarter	Plays	Yards	TOP	Result
Credle 66-yard run	1st	3	75	1:20	TD
Rankin 26-yard FG	1st	12	56	5:00	FG
Willis 15-yard pass from Vattiato	3rd	7	56	3:34	TD

ı						
ı	NORTH CAROLINA	Quarter	Plays	Yards	TOP	Result
ı	Burnette 40-yard FG	1st	6	33	1:31	FG
ı	Jones 24-yard pass from Criswell	1st	10	57	4:04	TD
ı	Nesbit 10-yard pass from Criswell	2nd	9	61	4:19	TD
ı	Burnette 37-yard FG	3rd	8	52	4:26	FG



#### **DUKE PLAYS OF 20+ YARDS**

Yards			Passer	Opponent
71 <sup>TD</sup>	Pass	Nicky Dalmolin	Maalik Murphy	MTSU
55	Pass	Eli Pancol	Maalik Murphy	Elon
47	Pass	Jordan Moore	Maalik Murphy	Elon
45	Pass	Jordan Moore	Maalik Murphy	UConn
43	Pass	Jordan Moore	Maalik Murphy	UNC
36 <sup>™</sup>	Pass	Eli Pancol	Maalik Murphy	UConn
34 <sup>TD</sup>	Pass	Jordan Moore	Maalik Murphy	MTSU
29 <sup>TD</sup>	Pass	Star Thomas	Maalik Murphy	UNC
27	Pass	Eli Pancol	Maalik Murphy	UNC
27	KR	Peyton Jones		MTSU
25	Rush	Star Thomas		MTSU
25	KR	Peyton Jones		MTSU
<b>25</b> <sup>™</sup>	Pass	Jordan Moore	Maalik Murphy	Northwestern
24	Pass	Star Thomas	Maalik Murphy	UConn
24	Pass	Jordan Moore	Maalik Murphy	Elon
23	PR	Que'Sean Brown		UConn
22	Rush	Star Thomas		UConn
22	Pass	Jordan Moore	Maalik Murphy	Northwestern
21	KR	Peyton Jones		MTSU
21	Rush	Star Thomas		MTSU
21	Rush	Star Thomas		MTSU
21	Rush	Star Thomas		UConn
21	Pass	Nicky Dalmolin	Maalik Murphy	Northwestern
20 <sup>TD</sup>	Rush	Peyton Jones		UNC
20	KR	Peyton Jones		UNC
20	KR	Peyton Jones		MTSU
20 <sup>TD</sup>	Pass	Que'Sean Brown	Maalik Murphy	UConn
20	Rush	Peyton Jones		UConn
20	Pass	Jordan Moore	Maalik Murphy	UConn

#### LONG PLAYS BY THE NUMBERS

Yards	No.	TD
100+	0	0
90-99	0	0
80-89	0	0
70-79	1	1
60-69	0	0
50-59	1	0
40-49	3	0
30-39	2	2
20-29	22	4

Туре	No.	TD
Passing	16	6
Rushing	7	1
Kickoff returns	5	0
Punt returns	1	0
Interception returns	0	0
Fumble returns	0	0

#### **LONGEST PLAYS OF THE YEAR**

#### Rushing

25 Star Thomas at MTSU (9/21/2024)

#### **Rushing Touchdown**

20 Peyton Jones vs. North Carolina (9/28/2024)

#### Passing

71 Nicky Dalmolin from Maalik Murphy at MTSU (9/21/2024)

#### **Passing Touchdown**

71 Nicky Dalmolin from Maalik Murphy at MTSU (9/21/2024)

#### **Punt Return**

23 Que'Sean Brown vs. UConn (9/14/2024)

#### **Kickoff Return**

27 Peyton Jones at Northwestern (9/6/2024)

#### Interception Return

12 DaShawn Stone at MTSU (9/21/2024)

#### **Fumble Return**

3 Ozzie Nicholas at Northwestern (9/6/2024)

#### Pun

60 Kade Reynoldson at Northwestern (9/6/2024)

#### Field Goal

53 Todd Pelino vs. UConn (9/14/2024)

<b>THE LAST</b>	TIME
TEAM	
90+ points	96, vs. Furman, 11-14-1891
70+ points	76, vs. Boque Field, 9-29-1945
60+ points 50+ points	60, vs. N.C. Central, 9-2-2017 52, vs. Kansas, 9-25-2021
40+ points	45, at Middle Tennessee, 9-21-2024
Three straight games with	
North	Carolina A&T (45), Middle Tennessee State (41), Virginia Tech (45), 2019
Four straight wins by 20+ p	
	fayette (W, 42-7; 35), Northwestern (W, 38-14; 24)
	Connecticut (W, 41-7; 34), 2023
500+ rushing yards	614, at Davidson, 11-8-1941
400-499 rushing yards	432, at Wake Forest, 11-7-1981
300-399 rushing yards	352, at Charlotte, 9-3-2021
200-299 rushing yards	268, vs. Northwestern, 9-16-2023
Five+ rushing TDs	vs. Northwestern, 9-16-2023
Four+ rushing TDs	vs. Northwestern, 9-16-2023
400+ passing yards 300-399 passing yards	440, vs. Temple, 12-27-2018 391, vs. Wake Forest, 11-26-2022
Six+ passing TDs	vs. Georgia Tech, 10-31-1987
Five+ passing TDs	vs. Temple, 12-27-2018
Four+ passing TDs	vs. Wake Forest, 11-26-2022
700+ total offensive yards	
600+ total offensive yards	(261 rush; 445 pass), vs. Wake Forest, 11-6-1982
500+ total offensive yards	607 (279 rush; 328 pass), vs. Kansas, 9-25-2021
,	515 (261 rush; 254 pass), vs. Lafayette, 9-9-2023
26	8 Rush & 219 Pass, vs. Northwestern, 9-16-2023
Zero sacks allowed	vs. Elon, 8-30-2024
Score on first offensive pla	•
Win on final play of regulat	in, 38-yard pass vs. North Carolina A&T, 9-17-2022 tion
	o, 26-yard field goal, vs. Wake Forest, 11-2-2023
Record a safety	Shaka Heyward & Caleb Oppan vs. Pittsburgh, 11-6-2021
Force 4 turnovers	V5. 1 10.55 dr.g.ii, 11 0 2021
	ennessee (3 fumbles, 1 interception), 9-21-2024
Force 5 turnovers	
	: Miami (3 interceptions, 5 fumbles), 10-22-2022 : Miami (3 interceptions, 5 fumbles), 10-22-2022
	: Miami (3 interceptions, 5 fumbles), 10-22-2022
	: Miami (3 interceptions, 5 fumbles), 10-22-2022
Score a defensive TD	at Florida State (INT RET.), 10-21-2023
Intercept 3 passes	at Miami (3), 10-22-2022
Intercept 4 passes	vs. Tulane (4), 9-20-2014
Return two punts for TD	
Ge	eorge Gawdun (47 yards) & Earl Cook (35 yards),
Pocord chutout	vs. Navy, 10-1-1977 vs. Temple (30-0), 9-2-2022
Record shutout Hold opponent to less than	
Hold opponent to less than	vs. Elon (36-30), 8-30-2024 n 50 rushing yards
Hold opponent to less than	vs. Elon (36-30), 8-30-2024
	vs. Western Carolina (19-4), 9-6-2003
Hold opponent to less than	n 100 passing yards vs. Lafayette (9-18, 87 yards), 9-9-2023
Hold opponent to less than	n 50 passing yards vs. Army West Point (1-1, 42 yards), 11-11-2017
Hold opponent to less than	300 total offensive yards
Hold opponent to less than	
Score on 4 straight possess	vs. Elon (140, 30 rush & 110 pass), 8-30-2024 iions
Scored TD via offense, defe	at Connecticut (TD-FG-TD-TD), 9-23-2023
	, 1 interception & 1 punt INT return), 9-20-2014
	at Northwestern (W [20T]), 26-20), 9-6-2024
Play a one-overtime Game	at Northwestern (W [2OT]), 26-20), 9-6-2024
Last on-side kick attempt Fourt	h quarter vs. North Carolina (L, 45-47), 11-11-2023
Last successful on-side kick Four	recovery th quarter at Boston College (W, 38-31), 11-4-2022
INDIVIDUAL 200+ rushing yards	Makasa Durant (20.375) at C

Mataeo Durant (29-255), at Charlotte, 9-3-2021

Gunnar Holmberg (4), vs. Kansas, 9-25-2021

Riley Leonard (3), at Miami, 10-22-2022

Star Thomas (30-166), vs. North Carolina, 9-28-2024

Tura makina TDa
Two rushing TDs  Star Thomas (2), at Middle Tennessee, 9-21-2024
Two players with 100+ rushing yards vs. Charlotte, 10-31-2020 Mataeo Durant (12-104) & Deon Jackson (10-101)
Three players with 100+ rushing yards
vs. Indiana, 12-26-2015 Thomas Sirk (20-155), Jela Duncan (13-109) & Shaun Wilson (9-103) Two players with 2+ rushing TDs
vs. Northwestern, 9-16-2023
Riley Leonard (2) & Jordan Waters (2) One player with rushing TD & receiving TD
vs. North Carolina, 9-28-2024 Star Thomas (24-yard pass & 2-yard rush)
One player score TD via rush, pass & special teams vs. Pittsburgh, 9-21-2013 Jamison Crowder (pass, rush & punt return)
100-yard rusher & 100-yard receiver at Middle Tennessee, 9-21-2024
Star Thomas (111 rush) & Nicky Dalmolin (100 receiving) One player with 100 rushing & 100 receiving yards Roger Boone (157 rush, 138 receiving), vs. NC, 11-19-1988
One player with 100 pass yards & 100 rush yards
Riley Leonard (130 rush, 245 pass), vs. North Carolina, 10-15-2022 Two players with 10+ pass completions
vs. Louisville, 11-18-2021 Gunnar Holmberg (19) & Riley Leonard (13) Two players with 20+ pass attempts
vs. Stanford, 9-8-2012
Sean Renfree (40) & Anthony Boone (21) Two players with 100+ pass yards
vs. Lafayette, 9-9-2023 Riley Leonard (12-12, 136) & Henry Belin IV (8-8, 118)
300-399 total offensive yards vs. Northwestern, 9-16-2023
Riley Leonard (316; 97 rush & 219 pass) 400-499 total offensive yards
vs. Wake Forest, 11-26-2022 Riley Leonard (406; 15 rush & 391 pass)
300-399 passing yards Riley Leonard (391), vs. Wake Forest, 11-26-2022
400-499 passing yards  Daniel Jones (423), vs. Temple, 12-27-2018
Six+ passing TDs Steve Slayden, vs. Georgia Tech, 10-31-1987
Five+ passing TDs  Daniel Jones (5), vs. Temple, 12-27-2018
Four+ passing TDs Riley Leonard (4), vs. Wake Forest, 11-26-2022
Three+ passing TDs  Maalik Murphy (3), at Middle Tennessee, 9-21-2024
Four+ passing TDs in quarter David Green (4th), vs. Georgia Tech, 11-15-1997
60+ pass attempts Steve Slayden (62), vs. N.C. State, 11-14-1987
50+ pass attempts Daniel Jones (54), vs. North Carolina, 11-10-2018
40-49 pass attempts  Maalik Murphy (43), vs. UConn, 9-14-2024
40-49 pass completions Sean Renfree (41), at Boston College, 9-17-2011
30-39 pass completions  Gunnar Holmberg (31), vs. Northwestern, 9-18-2021
20-29 pass completions
Maalik Murphy (28), vs. UConn, 9-14-2024  15+ consecutive pass completions  Pilou Longard (15), vs. Tomplo, 0, 2, 2022
Riley Leonard (15), vs. Temple, 9-2-2022  10+ pass receptions
Jordan Moore (11), at Northwestern, 9-6-2024 Two players with 10+ pass receptions
vs. Stanford, 9-8-2012 Desmond Scott (12) & Jamison Crowder (10)
200-299 yards receiving  T.J. Rahming (240), vs. Temple, 12-27-2018
100-199 yards receiving Nicky Dalmolin (100), at Middle Tennessee, 9-21-2024
Two players with 100+ receiving yards  Jalon Calhoun (174) and Sahmir Hagans (139) vs. Wake Forest, 11-16-2022
Four TD receptions Eron Riley, at Navy, 9-22-2007
Three TD receptions Jordan Moore, at North Carolina, 11-11-2023  Two TD receptions Nicky Dalmolin, at Middle Tennessee, 9-21-2024
True freshman score in first game
True freshman score  Gravson Loftis (TD), at North Carolina, 11-11-2023
Grayson Loftis (TD), at North Carolina, 11-11-2023  True freshman score TD in a game  Grayson Loftis (TD), at North Carolina, 11-11-2023
Grayson Lottis (10), at North Carollila, 11-11-2023

15+ tackles  Tre Freeman (15), vs. NC State, 10-14-2023
Three interceptions  Dennis Tabron, at Clemson, 10-18-1980
Two interceptions  Jaylen Stinson, at Miami, 10-22-2022
Interception in two consecutive games Terry Moore (Northwestern & UConn), 2024
Interception in three consecutive games  John Talley (Alabama, Florida State & Miami), 2006
Return one INT for TD  Chandler Rivers (13), at Florida State, 10-21-2023
Return two INTs for TD
Force two fumbles  DeVon Edwards (25 & 45), vs. N.C. State, 11-9-2013 Force two fumbles
DeWayne Carter, vs. Northwestern, 9-18-2021 Recover two fumbles
Ben Frye, vs. Northwestern, 9-18-2021 One player with one INT and one caused fumble
Lummie Young IV, vs. Northwestern, 9-18-2021 One player with one INT and one fumble recovery
Dashawn Stone, at Middle Tennessee, 9-21-2024 One player with one caused fumble and one fumble recovery
Darius Joiner vs. UCF, 11-28-2022 Two players with one caused fumble and one fumble recovery
DeWayne Carter, Cam Dillon & Cam Bergeron at Miami, 10-22-2022 Three players with one caused fumble and one fumble recovery
DeWayne Carter, Cam Dillon & Cam Bergeron at Miami, 10-22-2022
Caused Fumble and Fumble Recovery in two consecutive games  DeWayne Carter (North Carolina & Miami), 2022
Return fumble for TD (defense)  DeWayne Carter (26 yards), at Connecticut, 9-23-2023
Return fumble for TD (special teams)  Shaka Heyward (0 yards), at Georgia Tech, 11-28-2020
Return kickoff for TD  Jaylen Stinson (94-yards), vs. Miami, 11-27-2021
Return punt for TD  Sahmir Hagans (81 yards), at Georgia Tech, 10-8-2022
Block PAT Mike Ramsay, vs. Georgia Tech, 11-18-2017
Block field goal DeWayne Carter, vs. Wake Forest, 11-2-2023
Block two field goals Wesley Williams, vs. Clemson, 9-4-2023 Return blocked field goal for TD
Return blocked field goal for TD  Ross Cockrell (75 yards), vs. FIU, 9-1-2012  Defensive PAT
Return blocked field goal for TD  Ross Cockrell (75 yards), vs. FIU, 9-1-2012  Defensive PAT  Jeremiah Lewis (Fumble; 97 yards), vs. Charlotte, 10-31-2020
Return blocked field goal for TD  Ross Cockrell (75 yards), vs. FIU, 9-1-2012  Defensive PAT  Jeremiah Lewis (Fumble; 97 yards), vs. Charlotte, 10-31-2020
Return blocked field goal for TD  Ross Cockrell (75 yards), vs. FIU, 9-1-2012  Defensive PAT  Jeremiah Lewis (Fumble; 97 yards), vs. Charlotte, 10-31-2020  Block punt  James Hopson II vs. North Carolina, 9-28-2024  Return blocked punt for a TD  Dorian Mausi (32 yards), at N.C. State, 10-17-2020
Return blocked field goal for TD Ross Cockrell (75 yards), vs. FIU, 9-1-2012  Defensive PAT Jeremiah Lewis (Fumble; 97 yards), vs. Charlotte, 10-31-2020  Block punt James Hopson II vs. North Carolina, 9-28-2024  Return blocked punt for a TD Dorian Mausi (32 yards), at N.C. State, 10-17-2020  Two-point PAT vs. Troy (Loftis to Dalmolin Rush), 12-23-2023
Return blocked field goal for TD Ross Cockrell (75 yards), vs. FIU, 9-1-2012  Defensive PAT Jeremiah Lewis (Fumble; 97 yards), vs. Charlotte, 10-31-2020  Block punt James Hopson II vs. North Carolina, 9-28-2024  Return blocked punt for a TD Dorian Mausi (32 yards), at N.C. State, 10-17-2020  Two-point PAT vs. Troy (Loftis to Dalmolin Rush), 12-23-2023  Six field goals Vince Fusco, at Clemson, 10-16-1976
Return blocked field goal for TD Ross Cockrell (75 yards), vs. FIU, 9-1-2012  Defensive PAT Jeremiah Lewis (Fumble; 97 yards), vs. Charlotte, 10-31-2020  Block punt James Hopson II vs. North Carolina, 9-28-2024  Return blocked punt for a TD Dorian Mausi (32 yards), at N.C. State, 10-17-2020  Two-point PAT vs. Troy (Loftis to Dalmolin Rush), 12-23-2023
Return blocked field goal for TD Ross Cockrell (75 yards), vs. FIU, 9-1-2012  Defensive PAT Jeremiah Lewis (Fumble; 97 yards), vs. Charlotte, 10-31-2020  Block punt James Hopson II vs. North Carolina, 9-28-2024  Return blocked punt for a TD Dorian Mausi (32 yards), at N.C. State, 10-17-2020  Two-point PAT vs. Troy (Loftis to Dalmolin Rush), 12-23-2023  Six field goals Vince Fusco, at Clemson, 10-16-1976  Five field goals Will Snyderwine, at Virginia, 10-31-2009
Return blocked field goal for TD Ross Cockrell (75 yards), vs. FIU, 9-1-2012  Defensive PAT Jeremiah Lewis (Fumble; 97 yards), vs. Charlotte, 10-31-2020  Block punt James Hopson II vs. North Carolina, 9-28-2024  Return blocked punt for a TD Dorian Mausi (32 yards), at N.C. State, 10-17-2020  Two-point PAT vs. Troy (Loftis to Dalmolin Rush), 12-23-2023 Six field goals Vince Fusco, at Clemson, 10-16-1976 Five field goals Will Snyderwine, at Virginia, 10-31-2009  Four field goals Ross Martin, vs. North Carolina, 10-20-2012
Return blocked field goal for TD Ross Cockrell (75 yards), vs. FIU, 9-1-2012  Defensive PAT Jeremiah Lewis (Fumble; 97 yards), vs. Charlotte, 10-31-2020  Block punt James Hopson II vs. North Carolina, 9-28-2024  Return blocked punt for a TD Dorian Mausi (32 yards), at N.C. State, 10-17-2020  Two-point PAT vs. Troy (Loftis to Dalmolin Rush), 12-23-2023 Six field goals Vince Fusco, at Clemson, 10-16-1976 Five field goals Ross Martin, vs. North Carolina, 10-20-2012  Three 45+ field goals Sims Lenhardt (45, 53, 54), at Vanderbilt, 10-31-1998  50+ field goal Todd Pelino (53 yards), vs. UConn, 9-14-2024
Return blocked field goal for TD Ross Cockrell (75 yards), vs. FIU, 9-1-2012  Defensive PAT Jeremiah Lewis (Fumble; 97 yards), vs. Charlotte, 10-31-2020  Block punt James Hopson II vs. North Carolina, 9-28-2024  Return blocked punt for a TD Dorian Mausi (32 yards), at N.C. State, 10-17-2020  Two-point PAT vs. Troy (Loftis to Dalmolin Rush), 12-23-2023  Six field goals Vince Fusco, at Clemson, 10-16-1976  Five field goals Ross Martin, vs. North Carolina, 10-20-2012  Three 45+ field goals Sims Lenhardt (45, 53, 54), at Vanderbilt, 10-31-1998  50+ field goal Todd Pelino (53 yards), vs. UConn, 9-14-2024  80+ punt Brian Morton (80 yards), at Clemson, 11-6-1999
Return blocked field goal for TD Ross Cockrell (75 yards), vs. FIU, 9-1-2012  Defensive PAT Jeremiah Lewis (Fumble; 97 yards), vs. Charlotte, 10-31-2020  Block punt James Hopson II vs. North Carolina, 9-28-2024  Return blocked punt for a TD Dorian Mausi (32 yards), at N.C. State, 10-17-2020  Two-point PAT vs. Troy (Loftis to Dalmolin Rush), 12-23-2023  Six field goals Vince Fusco, at Clemson, 10-16-1976  Five field goals Will Snyderwine, at Virginia, 10-31-2009  Four field goals Ross Martin, vs. North Carolina, 10-20-2012  Three 45+ field goals Sims Lenhardt (45, 53, 54), at Vanderbilt, 10-31-1998  50+ field goal Todd Pelino (53 yards), vs. UConn, 9-14-2024  80+ punt Brian Morton (80 yards), at Clemson, 11-6-1999  Porter Wilson (70 yards), vs. Clemson, 9-4-2023
Return blocked field goal for TD Ross Cockrell (75 yards), vs. FIU, 9-1-2012  Defensive PAT Jeremiah Lewis (Fumble; 97 yards), vs. Charlotte, 10-31-2020  Block punt James Hopson II vs. North Carolina, 9-28-2024  Return blocked punt for a TD Dorian Mausi (32 yards), at N.C. State, 10-17-2020  Two-point PAT vs. Troy (Loftis to Dalmolin Rush), 12-23-2023  Six field goals Vince Fusco, at Clemson, 10-16-1976  Five field goals Will Snyderwine, at Virginia, 10-31-2009  Four field goals Ross Martin, vs. North Carolina, 10-20-2012  Three 45+ field goals Sims Lenhardt (45, 53, 54), at Vanderbilt, 10-31-1998  50+ field goal  Todd Pelino (53 yards), vs. UConn, 9-14-2024  80+ punt Brian Morton (80 yards), at Clemson, 11-6-1999  70-79 punt
Return blocked field goal for TD Ross Cockrell (75 yards), vs. FIU, 9-1-2012  Defensive PAT Jeremiah Lewis (Fumble; 97 yards), vs. Charlotte, 10-31-2020  Block punt James Hopson II vs. North Carolina, 9-28-2024  Return blocked punt for a TD Dorian Mausi (32 yards), at N.C. State, 10-17-2020  Two-point PAT vs. Troy (Loftis to Dalmolin Rush), 12-23-2023  Six field goals Vince Fusco, at Clemson, 10-16-1976  Five field goals Will Snyderwine, at Virginia, 10-31-2009  Four field goals Ross Martin, vs. North Carolina, 10-20-2012  Three 45+ field goals Sims Lenhardt (45, 53, 54), at Vanderbilt, 10-31-1998  50+ field goal Todd Pelino (53 yards), vs. UConn, 9-14-2024  80+ punt Brian Morton (80 yards), at Clemson, 11-6-1999  Porter Wilson (70 yards), vs. Clemson, 9-4-2023  60-69 punt Kade Reynoldson (60 yards), at Northwestern, 9-6-2024
Return blocked field goal for TD Ross Cockrell (75 yards), vs. FIU, 9-1-2012  Defensive PAT Jeremiah Lewis (Fumble; 97 yards), vs. Charlotte, 10-31-2020  Block punt James Hopson II vs. North Carolina, 9-28-2024  Return blocked punt for a TD Dorian Mausi (32 yards), at N.C. State, 10-17-2020  Two-point PAT vs. Troy (Loftis to Dalmolin Rush), 12-23-2023  Six field goals Vince Fusco, at Clemson, 10-16-1976  Five field goals Will Snyderwine, at Virginia, 10-31-2009  Four field goals Sims Lenhardt (45, 53, 54), at Vanderbilt, 10-31-1998  50+ field goal Todd Pelino (53 yards), vs. UConn, 9-14-2024  80+ punt Brian Morton (80 yards), at Clemson, 11-6-1999  70-79 punt Porter Wilson (70 yards), vs. Clemson, 9-4-2023  60-69 punt Kade Reynoldson (60 yards), at Northwestern, 9-6-2024  OPPONENT  Safety
Return blocked field goal for TD   Ross Cockrell (75 yards), vs. FIU, 9-1-2012
Return blocked field goal for TD   Ross Cockrell (75 yards), vs. FIU, 9-1-2012
Return blocked field goal for TD
Return blocked field goal for TD
Return blocked field goal for TD Ross Cockrell (75 yards), vs. FIU, 9-1-2012  Defensive PAT Jeremiah Lewis (Fumble; 97 yards), vs. Charlotte, 10-31-2020  Block punt James Hopson II vs. North Carolina, 9-28-2024  Return blocked punt for a TD Dorian Mausi (32 yards), at N.C. State, 10-17-2020  Two-point PAT vs. Troy (Loftis to Dalmolin Rush), 12-23-2023  Six field goals Vince Fusco, at Clemson, 10-16-1976  Five field goals Ross Martin, vs. North Carolina, 10-20-2012  Three 45+ field goals Sims Lenhardt (45, 53, 54), at Vanderbilt, 10-31-1998  50+ field goal Todd Pelino (53 yards), vs. UConn, 9-14-2024  80+ punt Brian Morton (80 yards), at Clemson, 11-6-1999  70-79 punt Porter Wilson (70 yards), vs. Clemson, 9-4-2023  60-69 punt Kade Reynoldson (60 yards), at Northwestern, 9-6-2024  OPPONENT  Safety (Team fumble out of end zone) Pittsburgh, 10-27-2018  Shutout at Louisville (23-0), 10-28-2023  Return INT for TD (Brandon Hill 30 yards) at Pittsburgh, 11-19-2022  Return kickoff for TD (Deuce Spann 99 yards) at Florida State, 10-21-2023  Return punt for TD (Quadree Henderson 65 yards) Pittsburgh, 11-19-2016
Return blocked field goal for TD Ross Cockrell (75 yards), vs. FIU, 9-1-2012  Defensive PAT Jeremiah Lewis (Fumble; 97 yards), vs. Charlotte, 10-31-2020  Block punt James Hopson II vs. North Carolina, 9-28-2024  Return blocked punt for a TD Dorian Mausi (32 yards), at N.C. State, 10-17-2020  Two-point PAT vs. Troy (Loftis to Dalmolin Rush), 12-23-2023  Six field goals Vince Fusco, at Clemson, 10-16-1976  Five field goals Ross Martin, vs. North Carolina, 10-20-2012  Three 45+ field goals Sims Lenhardt (45, 53, 54), at Vanderbilt, 10-31-1998  50+ field goal Todd Pelino (53 yards), vs. UConn, 9-14-2024  80+ punt Brian Morton (80 yards), at Clemson, 11-6-1999  70-79 punt Porter Wilson (70 yards), vs. Clemson, 9-4-2023  60-69 punt Kade Reynoldson (60 yards), at Northwestern, 9-6-2024  OPPONENT  Safety (Team fumble out of end zone) Pittsburgh, 10-27-2018  Shutout at Louisville (23-0), 10-28-2023  Return INT for TD (Langston Hardy 64 yards) UConn, 9-14-2024  Return fumble for TD (Brandon Hill 30 yards) at Pittsburgh, 11-19-2022  Return kickoff for TD (Quadree Henderson 65 yards) Pittsburgh, 11-19-2016  Return blocked field goal for TD (Adonis Alexander 75 yards) Virginia Tech, 11-5-2016
Return blocked field goal for TD Ross Cockrell (75 yards), vs. FIU, 9-1-2012  Defensive PAT Jeremiah Lewis (Fumble; 97 yards), vs. Charlotte, 10-31-2020  Block punt James Hopson II vs. North Carolina, 9-28-2024  Return blocked punt for a TD Dorian Mausi (32 yards), at N.C. State, 10-17-2020  Two-point PAT vs. Troy (Loftis to Dalmolin Rush), 12-23-2023  Six field goals Vince Fusco, at Clemson, 10-16-1976  Five field goals Ross Martin, vs. North Carolina, 10-20-2012  Three 45+ field goals Sims Lenhardt (45, 53, 54), at Vanderbilt, 10-31-1998  50+ field goal Todd Pelino (53 yards), vs. UConn, 9-14-2024  80+ punt Brian Morton (80 yards), at Clemson, 11-6-1999  70-79 punt Porter Wilson (70 yards), vs. Clemson, 9-4-2023  60-69 punt Kade Reynoldson (60 yards), at Northwestern, 9-6-2024  OPPONENT  Safety (Team fumble out of end zone) Pittsburgh, 10-27-2018  Shutout at Louisville (23-0), 10-28-2023  Return INT for TD (Langston Hardy 64 yards) UConn, 9-14-2024  Return fumble for TD (Brandon Hill 30 yards) at Pittsburgh, 11-19-2022  Return punt for TD (Quadree Henderson 65 yards) Pittsburgh, 11-19-2016  Return blocked field goal for TD

(J. Copenhaver pass from D. Maye) at North Carolina, 11-11-2023
Scored TD via offense, defense & special teams
vs. Stanford (rush & pass, interception & punt return), 9-8-2012

Two-point PAT

100-199 rushing yards

Four rushing TDs

Three rushing TDs



Pts.	Final Score	Date	Location	Notes				
21	Duke 28, Florida 21	October 6, 1962	Jacksonville, Fla.	Florida leads 21-0 at halftime; Duke scores three TDs in the third period before Mike				
Curtis	scores the game-winning TD in the fou	rth						
20	Duke 21, North Carolina 20	September 29, 2024	Durham, N.C.	Down 20-0 in the third quarter, Blue Devils score three TDs over the final 21 minutes in				
snappi	snapping the program's five-game losing streak to the Tar Heels; with 5:42 left in the game, Peyton Jones scores on a 20-yard touchdown run to complete the comeback							
20	[16] Duke 21, Georgia Tech 20	October 30, 1954	Durham, N.C.	Trailing 20-0 in the third quarter, Duke scores three TDs over the final 17 minutes;				
decisiv	e score and PAT come with 42 seconds	remaining						
19	Duke 27, N.C. State 26	November 12, 1983	Durham, N.C.	After trailing 26-7 in the third period, Ben Bennett's scoring toss to Mark Militello with				
26 sec	onds left in the game wins the game fo	r Duke						
18	Duke 25, South Carolina 21	October 8, 1977	Columbia, S.C.	Behind 21-3 at halftime, Duke's comeback is highlighted by a 30-yard interception				
return	for a TD by Earl Cook with less than five	ve minutes left						
18	Duke 23, North Carolina 21	November 23, 1985	Chapel Hill, N.C.	The Tar Heels lead 21-3 late in the third quarter, but Steve Slayden hooks up with				
Doug (	Green for three TDs in the final 17 min	utes for the victory; trailing by	five points with less than	two minutes left, Duke's <b>Fonda Williams</b> recovers a fumble at the Blue Devil 44 yard line				
and, w	ith no timeouts, Slayden engineers a d	rive that ends with a five-yard	d scoring strike to Green					
15	Duke 25, Georgia Tech 24	October 29, 1977	Atlanta, Ga.	The Blue Devils trail 24-9 at the end of three quarters, and Mike Dunn's seven-yard TD				
pass to	Tom Hall with 13 seconds remaining	caps the rally						
15	Duke 35, Virginia 22	October 19, 2013	Charlottesville, Va.	Duke scores 35 unanswered points after trailing 22-0 (22-7 at halftime), with <b>Brandon</b>				
Conne	tte's 47-yard TD pass to Braxton Deave	r with 11:44 left in the fourth	period providing the go-a	head points				
14	Duke 31, Wake Forest 21	November 5, 1983	Winston-Salem, N.C.	Wake Forest leads 21-7 in the third quarter, but Duke scores 24 second half points as				
Mike (	Grayson finds the end zone twice on th	e ground						
14	Duke 21, [7] Clemson 17	September 30, 1989	Durham, N.C.	Duke rallies from 14-0 halftime deficit to beat No. 7 Clemson on Billy Ray's seven-yard				
TD pas	s to Chris Brown with 3:18 remaining	in the fourth period						
12	Duke 25, Tennessee 24	September 4, 1982	Knoxville, Tenn.	Down 24-12 late in the third quarter, Greg Boone takes a kickoff 100 yards for a TD and				
Joel Bl	unk scores on a 13-yard run in the fou	rth period						
12	Duke 32, Georgia Tech 26	October 29, 1983	Durham, N.C.	Behind 26-14 in the third quarter, Duke scores the final 18 points of the game for the				
win; <b>D</b>	arryl Brunson ices the win with a late	fourth quarter INT						
10	Duke 31, FIU 27	October 1, 2011	Miami, Fla.	Juwan Thompson scores two TDs in the fourth quarter as Duke rallies from a 27-17				
deficit	to win, 31-27; Jordan DeWalt-Ondijo	sets up the game-winning sco	re with a sack & caused fu	mble of FIU quarterback Wes Carroll				
10	Duke 31, Wake Forest 23	November 25, 2017	Winston-Salem, N.C.	Trailing 20-10 with less than 10 minutes to play in the third quarter, Duke goes on a				
21-3 m	narch in the remainder of the game to	secure bowl eligibility with its	sixth win of the season; q	uarterback <b>Daniel Jones</b> scores the go-ahead TD on a one-yard plunge with 13:53 to play				
9	Duke 29, Virginia 24	September 26, 1981	Charlottesville, Va.	Down 24-15 with 10 minutes left, Duke rallies for the win on a 25-yard TD pass from				
Ron Sa	Ron Sally to Gary Frederick with 8:51 remaining and a two-yard TD run by Mike Grayson with just 59 seconds to play							

WINS IN TH	HE FINAL MINUTE (193	88-PRESENT)		
Date	Final Score	Location	Game-Winning Scoring Play	Time
September 26, 1952	[19] Duke 14, SMU 7	Dallas, Texas	Howard Pitt 3-yard pass from Worth Lutz	0:05
October 10, 1953	[8] Duke 20, Purdue 14	Durham, N.C.	Jerry Barger 7-yard run	0:39
October 30, 1954	[16] Duke 21, Georgia Tech 20	Durham, N.C.	Ed Post 4-yard run (Jim Nelson PAT)	0:40
November 18, 1961	Duke 6, North Carolina 3	Durham, N.C.	Bill Reynolds 39-yard field goal	0:02
November 24, 1962	Duke 16, North Carolina 14	Chapel Hill, N.C.	Bill Reynolds 20-yard field goal	0:46
October 5, 1968	Duke 30, Maryland 28	Norfolk, Va.	David Pugh 27-yard field goal	0:00
September 19, 1970	Duke 13, Maryland 12	Durham, N.C.	David Wright 45-yard field goal	0:01
October 29, 1977	Duke 25, Georgia Tech 24	Atlanta, Ga.	Tom Hall 7-yard pass from Mike Dunn (Scott Wolcott PAT)	0:13
September 26, 1981	Duke 29, Virginia 24	Charlottesville, Va.	Mike Grayson 2-yard run	0:59
October 10, 1981	Duke 14, Virginia Tech 7	Durham, N.C.	Dennis Tabron 10-yard interception return	0:56
November 12, 1983	Duke 27, N.C. State 26	Durham, N.C.	Mark Militello 7-yard pass from Ben Bennett	0:26
November 8, 1986	Duke 38, Wake Forest 36	Durham, N.C.	Doug Peterson 32-yard field goal	0:07
November 19, 1988	Duke 35, North Carolina 29	Durham, N.C.	Roger Boone 6-yard run	0:23
September 8, 1990	Duke 27, Northwestern 24	Evanston, III.	Marc Mays 9-yard pass from Dave Brown	0:38
September 16, 1995	Duke 23, Army 21	West Point, N.Y.	Tom Cochran 28-yard field goal	0:04
September 20, 1997	Duke 20, Army 17	Durham, N.C.	Sims Lenhardt 27-yard field goal	0:51
November 13, 2004	Duke 16, Clemson 13	Durham, N.C.	Matt Brooks 53-yard field goal	0:00
November 6, 2010	Duke 55, Virginia 48	Durham, N.C.	Desmond Scott 35-yard run	0:40
October 20, 2012	Duke 33, North Carolina 30	Durham, N.C.	Jamison Crowder 5-yard pass from Sean Renfree	0:13
November 2, 2023	Duke 24, Wake Forest 21	Durham, N.C.	Todd Pelino 26-yard field goal	0:00

DUKE IN OV	ERTIME			
Date	Final Score	ОТ	Location	Game-Winning Scoring Play
November 8, 1997	Clemson 29, Duke 20	1	Clemson, S.C.	David Richardson 36-yard FG & Rahim Abdullah 63-yard INT return
October 31, 1998	Vanderbilt 36, Duke 33	2	Nashville, Tenn.	John Markham 19-yard FG
September 18, 1999	Northwestern 15, Duke 12	1	Durham, N.C.	Sam Simmons 27-yard pass from Nick Kreinbrink
October 9, 1999	Duke 24, Virginia 17	2	Charlottesville, Va.	Benjamin Watson 7-yard pass from Spencer Romine
October 23, 1999	N.C. State 31, Duke 24	1	Durham, N.C.	Jamie Barnette 7-yard run
September 13, 2003	Duke 27, Rice 24	1	Durham, N.C.	Brent Garber 30-yard FG
November 24, 2007	North Carolina 20, Duke 14	1	Chapel Hill, N.C.	Greg Little 25-yard rush
November 1, 2008	Wake Forest 33, Duke 30	1	Winston-Salem, N.C.	Shane Popham 28-yard FG
November 1, 2014	[24] Duke 51, Pittsburgh 48	2	Pittsburgh, Pa.	Thomas Sirk 5-yard run
October 24, 2015	[23] Duke 45, Virginia Tech 43	4	Blacksburg, Va.	Erich Schneider 25-yard reception & Thomas Sirk 2-point PAT
December 26, 2015	Duke 44, Indiana 41	1	New York, N.Y.	Ross Martin 36-yard FG
October 8, 2022	Georgia Tech 23, Duke 20	1	Atlanta, Ga.	Gavin Stewart 37-yard FG
November 11, 2023	[24] North Carolina 47, Duke 45	2	Chapel Hill, N.C.	Drake Maye 5-yard rush & John Copenhaver 2-point PAT
September 6, 2024	Duke 26, Northwestern 20	2	Evanston, III.	Eli Pancol 3-yard pass from Maalik Murphy



,					
O 28, 1933	Kentucky		A Rohert Co	W nx 1-var	14-7 d run (—)
N 25, 1933	N.C. State		Н	W	7-0 d run (—)
N 3, 1934	Auburn		Α	W	13-6
N 26, 1938	Pittsburgh (3,		Н	W	7-0
O 30, 1943	Villard Perdue b Georgia Tech	(8/-)	Α	W	14-7
N 4, 1944	Georgia Tech	(-/5)	Н	W	19-13
J 1, 1945	Alabama (11,		$N^{16}$	W	29-26
O 13, 1945	Wake Forest	(13/-)	Α	W	<u>d run (—)</u> 26-19
S 27, 1947	N.C. State		Н	W	d run (—) 7-0
O 25, 1947	Wake Forest		Α	W	13-6
O 14, 1950	N.C. State		Α	W	run (2:00) 7-0
N 4, 1950	Georgia Tech		Н	W	in (11:28) 30-21
S 29, 1951	Pittsburgh		Α	W	<u>d run (—)</u> 19-14
O 13, 1951	N.C. State		Н	W	in (13:40) 27-21
S 26, 1952	SMU (19/-)		Α	W	un (3:25) 14-7
O 10, 1953	Purdue (8/-)	itt 3-yard pa	Н	W	20-14
O 30, 1954	Georgia Tech	(16/-)	Н	W	run (0:39) 21-20
O 15, 1955	Ohio State (1		Α	W	20-14
O 11, 1958	Baylor	Sonny Jur	Н	W	12-7
O 25, 1958	N.C. State	George D	Н	W	20-13
O 31, 1959	Georgia Tech	(-/9)	Α	W	un (1:40) 10-7
O 29, 1960	Georgia Tech		Н	W	6-0
J 2, 1961	Arkansas (10,	/7)	$N^{20}$	W	ın (11:30) 7-6
	an 9-yard pass fr				
S 23, 1961	South Carolin		Α (Β:ΙΙ.Β.	W	7-6
N 18, 1961	North Carolir		Н	W	6-3
O 6, 1962	Florida	Bill Reynold	N <sup>21</sup>	W	28-21
O 27, 1962	N.C. State		Н	W	in (11:19) 21-14 21-14 (1:20)
N 24, 1962	Stan Crisson 1 North Carolin	ıa	Α	W	16-14
O 5, 1963	Maryland	Bill Reynolo	N <sup>2</sup>	W	30-12
S 18, 1965	Stan Crisson 60 Virginia		Α	W	21-7
N 5, 1966	Navy	James Devo	Α	W	9-7
O 7, 1967	Army West P		Α	W	10-7
O 14, 1967	Ed Hick Virginia	lin 9-yard pa	Α	W	13-6
O 5, 1968	Maryland		N <sup>9</sup>	W	run (2:05) 30-28
S 19, 1970	Maryland	David Pug	Н	W	13-12
N 14, 1970	South Carolin		Α	W	42-38
S 22, 1973	Washington		Н	W	run (2:00) 23-21
	Randy Cobb 1	1-yard pass	trom Ma	rk Johns	son (1:37)

S 21, 1974	South Carolina	А	W 20-14
O 5, 1974	Purdue	Larry Martinez H	1-yard run (4:53) W 16-14
O 18, 1975	Clemson	Н	1-yard run (8:18) W 25-21
N 13, 1976	N.C. State	Tony Benjamin 1 A	W 28-14
O 8, 1977	South Carolina	Art Gore 1 A	<u>-yard run (12:46)</u> W 25-21
		30-yard intercept	
0 29, 1977	Georgia Tech	A	W 25-24
S 23, 1978	South Carolina	<u>like Dunn (Scott W</u> H	W 16-12
		Greg Rhett 2	6-yard run (3:07)
S 15, 1979	East Carolina	H Stanley Driskell 6	
S 26, 1981	Virginia	A Mike Grayson	W 29-24 2-yard run (0:59)
O 10, 1981	Virginia Tech Dennis Tahror	H 10-yard intercept	W 14-7
S 4, 1982	Tennessee	А	W 25-24
N 20, 1982	North Carolina	3-yard run (John To	W 23-17
N 5, 1983	Carl Franks 5-y Wake Forest	rard pass from Ber A	W 31-21
		Mike Grayson 1	-yard run (12:46)
N 12, 1983	N.C. State	Н _	W 27-26
S 8, 1984	Mark Militello 7 Indiana	-yard pass from Be H	w 31-24
N 17, 1984	N.C. State	Julius Grantham A	1-yard run (1:33) W 16-13
N 23, 1984		en Harper 29-yard A	
	Doug Green 5-y	ard pass from Ste	ve Slayden (1:10)
N 8, 1986	Wake Forest Dou	H g Peterson 32-yard	W 38-36 d field goal (0:07)
S 19, 1987	Vanderbilt	H Stanley Monk	W 35-31 2-yard run (3:45)
O 1, 1988	Vanderbilt	A g Peterson 44-yard	W 17-15
O 29, 1988	Georgia Tech	Α	W 31-21
N 19, 1988	North Carolina	g Peterson 37-yard H	W 35-29
S 30, 1989	Clemson (-/7)	Н	6-yard run (0:23) W 21-17
S 8, 1990	Chris Brov Northwestern	vn 7-yard pass froi A	m Billy Ray (3:18) W 27-24
		-yard pass from D	
0 6, 1990	Army West Poin		W 17-16
0 26, 1991	Maryland	ard run (Randy Ga A	W 17-13
,	,	ard pass from Da	
S 10, 1994	East Carolina	H n Cochran 28-yard	W 13-10
S 15, 1994	Clemson (25/-)	Н	W 19-13
S 9, 1995	Ray Farmer blocke Rutgers	d punt recovery in H	W 24-14
Jo S 16, 1995	e Opalenick 13-ya Army West Poin	rd pass from Sper t A	nce Fischer (4:08) W 23-21
S 20, 1997		m Cochran 28-yard	d field goal (0:04) W 20-17
	Sim	s Lenhardt 27-yard	d field goal (0:51)
O 10, 1998	Wake Forest Sim	A s Lenhardt 32-yard	W 19-16 d field goal (1:48)
O 9, 1999 Benjamir	Virginia	A <sup>ot</sup> ass from Spencer	W 24-17
O 30, 1999	Maryland	Α	W 25-22
S 13, 2003	Rice	d pass from Spend H <sup>ot</sup>	W 27-24
		t Garber 30-yard f	
N 13, 2004	Clemson	H att Brooks 53-yard	W 16-13
O 31, 2009	Virginia	A	W 28-17
Coni	ner Vernon 42-yar	d pass from Thad	deus Lewis (3:45)

N 6, 2010	Virginia	H	W	55-48
C 17 2011	Daataa Callana	Desmond Scott		
S 17, 2011	Boston College	A C Df	W	20-19
0.4.2044	FULL	Sean Renfre		
O 1, 2011	FIU	ΑΑ	W	31-27
		uwan Thompso		
S 29, 2012	Wake Forest	Α	W .	34-27
		Anthony Boone	_	
0 20, 2012	North Carolina	Н .	W	33-30
	mison Crowder 5-y			
S 7, 2013	Memphis	Α.	W	28-14
	Blakeney 22-yard p	ass from Brand	on Conn	
O 19, 2013	Virginia	Α	W	35-22
	Deaver 47-yard pa			
N 9, 2013	N.C. State	Н	W	38-20
		randon Connett	e 5-yard	run (3:31)
N 30, 2013	North Carolina (2	24/-) A	W	27-25
	Ro	oss Martin 27-ya	ard field	goal (2:22)
O 18, 2014	Virginia	Н	W	20-13
	David Reeves 3-	yard pass from	Thomas	Sirk (7:23)
N 1, 2014	Pittsburgh (24/-)	A <sup>ot</sup>	W	51-48
		Thomas Sirk 5	-yard ru	n (2nd OT)
N 8, 2014	Syracuse (22/-)	А	W	27-10
	Jamison Cr	owder 52-yard j	ount retu	ırn (12:45)
O 24, 2015	Virginia Tech (24		W	45-43
	Erich Schnei	der 25-yard pas	s from Tl	nomas Sirk
	(Thoma	s Sirk 2-point co	nversion	) (4th OT)
D 26, 2015	Indiana	N <sup>15 O</sup>	T W	44-41
	Ross	s Martin 36-yard	d field go	al (1st OT)
S 24, 2016	Notre Dame	А	W	38-35
		AJ Reed 19-ya	ard field	goal (1:24)
S 23, 2017	North Carolina	A	W	27-17
,		Shaun Wilso	n 1-vard	run (6:09)
N 25, 2017	Wake Forest	Α	W	31-23
-, -		Daniel Jones	1-vard r	un (13:53)
N 30, 2019	Miami	H	W	27-17
., 50, 2015		Deon Jackso	n 2-vard	
N 26, 2022	Wake Forest	H	W	34-31
	ahmir Hagans 20-y		• • •	
N 2, 2023	Wake Forest	Н	W	24-21
,		odd Pelino 26-ya		
S 6, 2024	Northwestern	A	W/	26-20
3 0, 2024	Eli Pancol 3-yard		k Murnh	
S 14, 2024	UConn	H	W	26-21
,	ean Brown 20-yard			
S 28, 2024	North Carolina	H	M/	21-20
J 20, 2024	ivoi tii Caroillia	Peyton Jones	20 v2~4	
		r eyton Jones	20-yaru	Tull (3.42)

#### **NEUTRAL SITE KEY**

$N^1$	Raleigh, N.C.
N <sup>2</sup>	Richmond, Va.
$N^3$	Columbia, S.C.
$N^4$	Atlanta, Ga.
N <sup>5</sup>	Lynchburg, Va.
$N^6$	Rocky Mount, N.C.
N <sup>7</sup>	Greensboro, N.C.
N <sup>8</sup>	Charlotte, N.C.
$N^9$	Norfolk, Va.
$N^{10}$	Goldsboro, N.C.
$N^{11}$	Buffalo, N.Y.
$N^{12}$	Winston-Salem, N.C.
$N^{13}$	Pasadena, Calif.
$N^{14}$	Baltimore, Md.
N <sup>15</sup>	New York, N.Y.
N <sup>16</sup>	New Orleans, La.

$N^{17}$	Washington, D.C.
N <sup>18</sup>	Roanoke, Va.
N <sup>19</sup>	Miami, Fla.
$N^{20}$	Dallas, Texas
N <sup>21</sup>	Jacksonville, Fla.
N <sup>22</sup>	Tampa, Fla.
$N^{23}$	Birmingham, Ala.
N <sup>24</sup>	Tokyo, Japan
N <sup>25</sup>	Orlando, Fla.
$N^{26}$	El Paso, Texas
N <sup>27</sup>	Detroit, Mich.
N <sup>28</sup>	Shreveport, La.
$N^{29}$	Annapolis, Md.

## WINS ON FINAL SNAP OF REGULATION (1938-PRESENT)

Date	Final Score	Location	Game-Winning Scoring Play	
October 5, 1968	Duke 30, Maryland 28	Norfolk, Va.	David Pugh 27-yard field goal	
November 13, 2004	Duke 16, Clemson 13	Durham, N.C.	Matt Brooks 53-yard field goal	
November 2, 2023	Duke 24, Wake Forest 21	Durham, N.C.	Todd Pelino 26-yard field goal	

### **DUKE'S ALL-TIME LONGEST PLAYS**

Rus	h	
1.	85 <sup>TD</sup>	Charlie Smith vs. Virginia Tech, 1951
	85 <sup>™</sup>	Shaun Wilson vs. Indiana, 2015
3.	$83^{TD}$	Joel Arrington vs. Georgia Tech, 1959
	83	Ernie Jackson vs. Navy, 1971
	$83^{TD}$	Justin Boyle vs. The Citadel, 2004
	83 <sup>TD</sup>	Jordan Waters vs. NC State, 2023
7.	82 <sup>TD</sup>	Billy Cox vs. Maryland, 1948
8.	81 <sup>TD</sup>	Ronnie Drummer vs. Miami, 2005
9.	$80^{TD}$	Moffat Storer vs. Colgate, 1940
	$80^{TD}$	Buddy Luper vs. North Carolina, 1943
	80 <sup>TD</sup>	Bernie Blaney vs. Tennessee, 1955
12.	79 <sup>TD</sup>	Jasper Davis vs. Georgia Tech, 1940
13.	78 <sup>TD</sup>	Jack Alexander vs. North Carolina, 1935
	78 <sup>TD</sup>	Billy Cox vs. North Carolina, 1949
	78 <sup>TD</sup>	Re'quan Boyette vs. Florida State, 2005
16.	77	Parker Boehme vs. Pittsburgh, 2015
17.	76	Leroy Gallman vs. Virginia, 1991
18.	<b>75</b> <sup>TD</sup>	Herbert Field vs. Virginia Tech, 1951
	<b>75</b> ™	Deon Jackson vs. Miami, 2018
20.	<b>74</b> <sup>TD</sup>	Riley Leonard vs. North Carolina, 2022
21.	<b>73</b> <sup>TD</sup>	Buddy Mulligan vs. Richmond, 1946
	73	Red Smith vs. Army West Point, 1953
	<b>73</b> <sup>TD</sup>	Bill Thompson vs. Georgia Tech, 1970
	73 <sup>TD</sup>	Thomas Sirk vs. Indiana, 2015
25.	<b>72</b> <sup>TD</sup>	Gordon Carver vs. Virginia, 1943
26.	70 <sup>TD</sup>	George Clark vs. Georgia Tech, 1944
	70 <sup>TD</sup>	Mark Leggett vs. Clemson, 1960
	70	Jordan Waters vs. Charlotte, 2020
29.	69 <sup>TD</sup>	George Clark vs. Wake Forest, 1945
	69 <sup>™</sup>	Mark Johnson vs. Maryland, 1972
	69 <sup>TD</sup>	Chris Douglas vs. North Carolina, 2000
	69 <sup>™</sup>	Senterrio Landrum vs. Navy, 2002
	69 <sup>™</sup>	Shaun Wilson vs. Kansas, 2014

Pass	S	
1.	$99^{TD}$	Sean Renfree to Jamison Crowder
		vs. Miami, 2012
2.	$97^{TD}$	Dave Brown to Clarkston Hines
		vs. Wake Forest, 1989
3.	89 <sup>TD</sup>	Thomas Sirk to Shaun Wilson
		vs. N.C. Central, 2015
4.	88 <sup>TD</sup>	Ben Bennett to Chris Castor
		vs. Tennessee, 1982
	88 <sup>TD</sup>	Bobby Campbell to Scottie Montgomery
		vs. Vanderbilt, 1998
6.	85 <sup>TD</sup>	Daniel Jones to T.J. Rahming
		vs. Temple, 2018
7.	$81^{TD}$	Leo Hart to Wes Chesson
		vs. Wake Forest, 1968
	81	Riley Leonard to Eli Pancol
		vs. Northwestern, 2022
9.	80 <sup>TD</sup>	Craig Browning to Cedric Jones
		vs. Wake Forest, 1979
	80 <sup>TD</sup>	Spence Fischer to Jon Jensen
		vs. North Carolina, 1993
	80 <sup>TD</sup>	Gunnar Holmberg to Jalon Calhoun
		vs. North Carolina, 2021
12.	78 <sup>TD</sup>	D. Bryant to Chris Douglas
		vs. Florida State, 2001
13.	<b>77</b> <sup>TD</sup>	Walt Rappold to Jay Wilkinson
		vs. Navy, 1961

77<sup>TD</sup> Sean Renfree to Jamison Crowder vs. Clemson, 2012

#### **Kickoff Return**

1	105 <sup>TD</sup>	Ace Parker vs. North Carolina, 1936
2.	$100^{TD}$	Greg Boone vs. Tennessee, 1982
	$100^{TD}$	Leroy Gallman vs. Tennessee, 1993
	$100^{TD}$	Ronnie Drummer vs. East Carolina, 2005
	100 <sup>TD</sup>	DeVon Edwards vs. N.C. State, 2013
	100 <sup>TD</sup>	DeVon Edwards vs. Georgia Tech, 2015
7.	99 <sup>TD</sup>	Scottie Montgomery vs. Wake Forest, 1999
	99 <sup>TD</sup>	DeVon Edwards vs. North Carolina, 2013
	99 <sup>™</sup>	DeVon Edwards vs. Pittsburgh, 2014
10.	98 <sup>TD</sup>	Shaun Wilson vs. Indiana, 2015
	98 <sup>TD</sup>	Damond Philyaw-Johnson vs. Wake Forest, 2019
12.	$97^{TD}$	Bernie Blaney vs. Pittsburgh, 1956
	$97^{TD}$	Cedric Jones vs. Wake Forest, 1979
	$97^{TD}$	Randy Jones vs. Wake Forest, 1990
	97 <sup>TD</sup>	Damond Philyaw-Johnson vs. Wake Forest, 2019
16.	96 <sup>TD</sup>	Quinton McCracken vs. Clemson, 1988
	96 <sup>TD</sup>	Shaun Wilson vs. Notre Dame, 2016
18.	95 <sup>™</sup>	Harwood Smith vs. Wake Forest, 1935
	95 <sup>™</sup>	DeVon Edwards vs. Tulane, 2015
20.	$94^{TD}$	Troy Slade vs. North Carolina, 1973
	$94^{TD}$	Chris Davis vs. Maryland, 2004
	$94^{TD}$	Jabari Marshall vs. Connecticut, 2007
	94 <sup>TD</sup>	DeVon Edwards vs. Virginia, 2015
	94 <sup>TD</sup>	Jaylen Stinson vs. Miami, 2021

#### **Punt Return**

		****
1.	95 <sup>™</sup>	George Clark vs. Wake Forest, 1944
2.	92 <sup>™</sup>	George McAfee vs. Wash. & Lee, 1937
3.	85 <sup>TD</sup>	Troy Slade vs. Tulane, 1973
4.	84 <sup>TD</sup>	Ronnie Hamilton vs. Florida State, 2000
5.	82 <sup>TD</sup>	Jay Wilkinson vs. N.C. State, 1961
	82 <sup>TD</sup>	Ernie Jackson vs. Pittsburgh, 1969
	82 <sup>TD</sup>	Jamison Crowder vs. Pittsburgh, 2013
8.	81 <sup>TD</sup>	Sahmir Hagans vs. Georgia Tech, 2022
9.	76 <sup>TD</sup>	John Gutekunst vs. Maryland, 1963
	76 <sup>TD</sup>	Jamison Crowder vs. N.C. Central, 2013
11	75 <sup>TD</sup>	Dave Lerns vs. N.C. State, 1953

#### **Interception Return**

1.	90 <sup>TD</sup>	Jack Alexander vs. North Carolina, 1935
2.	88 <sup>TD</sup>	Gordon Carver vs. Bogue Field, 1945
3.	87 <sup>TD</sup>	Dennis Tabron vs. Clemson, 1980
4.	<b>85</b> ™	Bill Duncan vs. George Washington, 1948
	85 <sup>™</sup>	John Talley vs. Maryland, 2004
6.	84 <sup>TD</sup>	Sean Thomas vs. East Carolina, 1992
7.	83 <sup>TD</sup>	John Gutekunst vs. N.C. State, 1964
8.	76 <sup>TD</sup>	Lee Butler vs. Stanford, 2011
9.	<b>72</b> <sup>TD</sup>	Fred Crawford vs. Tennessee, 1932
10.	68 <sup>™</sup>	Carl McGee vs. Army West Point, 1975

#### **Fumble Return**

1.	95 <sup>™</sup>	August Campbell vs. Boston College, 2010
2.	78 <sup>TD</sup>	Ed Rushton vs. Pittsburgh, 1956

#### **Blocked Field Goal Return**

1.	<b>75</b> ™	Ross Cockrell vs. FIU, 2012
2.	70 <sup>TD</sup>	Kenneth Stanford vs. North Carolina, 2004

#### **Defensive PAT Return**

<u>1.</u>	100	Lamar Grant vs. Maryland, 1996 (INT)
2.	98	Kyler Brown vs. N.C. Central, 2012 (INT)
3.	60	Tawambi Settles vs. Florida St, 1995 (BLK PAT)

Fiel	d Go	al
1.	57	Vince Fusco vs. Clemson, 1976
2.	56	Brent Garber vs. East Carolina, 2002
3.	55	Doug Peterson vs. North Carolina, 1987
	55	Joe Surgan vs. North Carolina, 2008
5.	54	Sims Lenhardt vs. Vanderbilt, 1998
	54	Brent Garber vs. Tennessee, 2003
7.	53	Sims Lenhardt vs. Vanderbilt, 1998
	53	Matt Brooks vs. Clemson, 2004
	53	Ross Martin vs. Virginia Tech, 2013
	53	Ross Martin vs. Boston College, 2015
	53	Todd Pelino vs. Connecticut, 2024
12.	52	Brent Garber vs. N.C. State, 2002
	52	Joe Surgan vs. Navy, 2008
	52	Will Snyderwine vs. Georgia Tech, 2010
	52	Ross Martin vs. Cincinnati, 2012
	52	Ross Martin vs. Indiana, 2015
	52	Todd Pelino vs. NC State, 2023
17.	51	David Wright vs. N.C. State, 1970
	51	Sims Lenhardt vs. Florida State, 1998
	51	Matt Brooks vs. North Carolina, 2004
	51	Will Snyderwine vs. Wake Forest, 2009
	51	Ross Martin vs. Virginia Tech, 2013
	51	Ross Martin vs. Pittsburgh, 2015
	51	Ross Martin vs. Wake Forest, 2015
	51	AJ Reed vs. Syracuse, 2019
25.	50	Sims Lenhardt vs. Navy, 1997
	50	Sims Lenhardt vs. Georgia Tech, 1998
	50	Sims Lenhardt vs. N.C. State, 1999
	50	Brent Garber vs. Navy, 2002
	50	Ross Martin vs. Georgia Tech, 2012
	50	AJ Reed vs. North Carolina A&T, 2019
	50	Charlie Ham vs. Northwestern, 2021
	50	Todd Pelino at Connecticut, 2023

Pun	nt	
1.	81	Billy Cox vs. Navy, 1949
2.	80	Brian Morton vs. Clemson, 1999
3.	79	Tom Davis vs. N.C. Pre-Flight, 1943
l	79	Will Monday vs. Cincinnati, 2012
<u>5.</u>	76	Harry Rossiter vs. Tennessee, 1932
6.	75	Ace Parker vs. Georgia Tech, 1934
7.	74	Spence Fischer vs. Georgia Tech, 1994
8.	73	Rodney Stewart vs. North Carolina, 1965
l	73	Ricky Brummitt vs. Georgia Tech, 1978
10.	72	Eric Tipton vs. North Carolina, 1938
	72	Worth Lutz vs. Wake Forest, 1947
	72	Will Monday vs. Georgia Tech, 2013
1	72	Austin Parker vs. Syracuse, 2019

Vincent A	ntho	ny J	r. DE							
2022										
Opponent	Solo	Ast	Total	TFL	QBS	INT	PBU	CF	FR	QBH
Temple <sup>1</sup>	0	1	1	0.0-0	0.0-0	0	0	0	0	1
Northwestern <sup>2</sup>	2	0	2	1.0-7	0.0-0	0	1	0	0	1
NC A&T <sup>3</sup>	2	0	2	1.0-3	0.0-0	0	0	0	1	0
Kansas <sup>4</sup>	3	0	3	0.0-0	0.0-0	0	0	0	0	0
Virginia <sup>5</sup>	0	3	3	0.0-0	0.0-0	0	0	0	0	1
Georgia Tech <sup>6</sup>	2	0	2	0.0-0	0.0-0	0	1	0	0	0
North Carolina <sup>7</sup>	1	1	2	0.0-0	0.0-0	0	0	0	0	0
Miami <sup>8</sup>	2	1	3	0.0-0	0.0-0	0	0	0	0	0
Boston College <sup>9</sup>	0	0	0	0.0-0	0.0-0	0	0	0	0	1
Virginia Tech <sup>10</sup>	0	0	0	0.0-0	0.0-0	0	0	0	0	0
Pittsburgh <sup>11</sup>	0	3	3	0.0-0	0.0-0	0	0	0	0	0
Wake Forest	0	3	3	0.5-4	0.5-4	0	0	0	0	0
UCF <sup>12</sup>	2	2	4	0.0-0	0.0-0	0	0	0	0	0

2023										
Opponent	Solo	Ast	Total	TFL	QBS	INT	PBU	CF	FR	QBH
Clemson <sup>13</sup>	1	0	1	0.0-0	0.0-0	0	0	0	0	0
Lafayette14	2	0	2	1.0-1	0.0-0	0	0	0	0	0
Northwestern <sup>15</sup>	1	2	3	0.5-1	0.0-0	0	0	0	0	1
Connecticut <sup>16</sup>	1	0	1	0.0-0	0.0-0	0	0	0	0	0
Notre Dame	0	1	1	0.0-0	0.0-0	0	0	0	0	0
NC State	0	0	0	0.0-0	0.0-0	0	0	0	0	0
Florida State		- DNP -								
Louisville		- DNP -								
Wake Forest	1	2	3	0.5-0	0.5-0	0	0	0	0	0
North Carolina	0	0	0	0.0-0	0.0-0	0	0	0	0	0
Virginia	1	0	1	0.0-0	0.0-0	0	0	0	0	0
Pittsburgh	1	2	3	1.0-3	1.0-3	0	0	0	0	0
Troy <sup>17</sup>	0	2	2	1.0-4	0.5-4	0	1	0	0	1

2024										
Opponent	Solo	Ast	Total	TFL	QBS	INT	PBU	CF	FR	QBH
Elon <sup>18</sup>	1	5	6	2.0-15	2.0-15	0	0	0	0	0
Northwestern <sup>19</sup>	0	0	0	0.0-0	0.0-0	0	0	0	0	0
Connecticut <sup>20</sup>	0	1	1	0.5-2	0.5-2	0	0	0	0	2
Middle Tennesse	e <sup>21</sup> 0	0	0	0.0-0	0.0-0	0	0	0	0	1
North Carolina <sup>22</sup>	2	1	3	2.5-11	1.0-5	0	0	0	0	2
Georgia Tech										
Florida State										
SMU										
Miami										
NC State										
Virginia Tech										
\A/=l-= F====+										

Year	G/GS Solo	Ast	Total	TFL	QBS	INT	PBU	CF	FR	QBH
2022	13/12 14	14	28	2.5-14	0.5-4	0	2	0	1	4
2023	11/5 8	9	17	4.0-9	2.0-7	0	1	0	0	2
2024	5/5 3	7	10	5.0-28	3.5-22	0	0	0	0	5
Total	29/22 25	30	55	11.5-51	6.0-33	0	3	0	1	11

n IV q	В							
C-A	Pct.	Yds	TD-INT	Lg	Rush	Yds	Lg	TD
	- DNP -							
	- DNP -							
5-6	.833	43	0-0	18	3	-16	0	0
	- DNP -							
	- DNP -							
	- DNP -							
	- DNP -							
	- DNP -							
	- DNP -							
	- DNP -							
	- DNP -							
	- DNP -							
	- DNP -		-					
	C-A	C-A Pct DNP DNP - 5-6 .833 - DNP -	C-A Pct. Yds - DNP DNP - 5-6 .833 43 - DNP -	C-A Pct. Yds TD-INT - DNP DNP - 5-6 .833 43 0-0 - DNP -	C-A Pct. Yds TD-INT Lg - DNP DNP - 5-6 .833 43 0-0 18 - DNP -	C-A Pct. Yds TD-INT Lg Rush - DNP DNP - 5-6 .833 43 0-0 18 3 - DNP -	C-A Pct. Yds TD-INT Lg Rush Yds - DNP DNP - 5-6 .833 43 0-0 18 3 -16 - DNP -	- DNP DNP - 5-6

2023									
Opponent	C-A	Pct.	Yds	TD-INT	Lg	Rush	Yds	Lg	TD
Clemson		- DNP -							
Lafayette	8-8	1.000	118	1-0	49	2	7	6	1
Northwestern	0-0	.000	0	0-0	0	1	-7	0	0
Connecticut		- DNP -							
Notre Dame		- DNP -							
NC State <sup>1</sup>	4-12	.333	107	2-1	69	5	28	26	0
Florida State	1-6	.166	7	0-0	7	0	0	0	0
Louisville		- DNP -							
Wake Forest		- DNP -							
North Carolina		- DNP -							
Virginia		- DNP -							
Pittsburgh		- DNP -							
Troy		- DNP -							

2024									
Opponent	C-A	Pct.	Yds	TD-INT	Lg	Rush	Yds	Lg	TD
Elon		-DNP-							
Northwestern	1-1	1.000	7	0-0	7	2	12	7	0
Connecticut		-DNP-							
Middle Tennessee	0-0	.000	0	0-0	0	3	11	11	0
North Carolina		-DNP-							
Georgia Tech									
Florida State									
SMU									
Miami									
NC State									
Virginia Tech									
Wake Forest				•					

Year	G/GS	Comp	Att	Pct.	Yards	TD	INT	Lg
2022	1/0	5	6	.833	43	0	0	18
2023	4/1	13	26	.500	232	3	1	69
2024	2/0	1	1	1.000	7	0	0	7
Total	7/1	19	33	.576	282	3	1	69
Year	G/GS	Rush	Yards	Avg.	TD	Lg		
<b>Year</b> 2022	<b>G/GS</b> 1/0	Rush 3	Yards -16	<b>Avg.</b> -5.30	<b>TD</b> 0	<b>Lg</b> 0		
				U	<b>TD</b> 0	_		
2022	1/0	3	-16	-5.30	<b>TD</b> 0 1 0	0		
2022 2023	1/0 4/1	3	-16 28	-5.30 3.50	0	0 26		

5	
W	

Cameron 2021	20.8		••							
Opponent	Solo	Ast	Total	TFL	QBS	INT	PBU	CF	FR	QBH
Charlotte	0	0	0	0.0-0	0.0-0	0	0	0	0	0
NC A&T	0	0	0	0.0-0	0.0-0	0	0	0	0	0
Northwestern	1	0	11	0.0-0	0.0-0	0	0	0	0	0
Kansas	0	0	0	0.0-0	0.0-0	0	0	0	0	0
North Carolina	0	0	00	0.0-0	0.0-0	0	0	0	0	0
Georgia Tech	0	0	0	0.0-0	0.0-0	0	0	0	0	0
Virginia	0	0	0	0.0-0	0.0-0	0	0	0	0	0
Wake Forest	0	0	0	0.0-0	0.0-0	0	0	0	0	0
Pittsburgh	0	0	0	0.0-0	0.0-0	0	0	0	0	0
Virginia Tech	0	0	0	0.0-0	0.0-0	0	0	0	0	0
Louisville	00	0	0	0.0-0	0.0-0	0	0	0	0	0
Miami	0	0	0	0.0-0	0.0-0	0	0	0	0	0
2022										
Opponent Temple	Solo	Ast - DNP -	Total	TFL	QBS	INT	PBU	CF	FR	QBH
Northwestern	0	0	0	0.0-0	0.0-0	0	0	0	0	0
North Carolina A		0	0	0.0-0	0.0-0	0	0	0	0	0
Kansas	0	0	0	0.0-0	0.0-0	0	0	0	0	0
Virginia	0	0	0	0.0-0	0.0-0	0	0	0	0	0
Georgia Tech	0	0	0	0.0-0	0.0-0	0	0	0	0	0
North Carolina	0	0	0	0.0-0	0.0-0	0	0	0	0	0
Miami	1	0	1	0.0-0	0.0-0	0	0	1	1	0
Boston College	0	0	0	0.0-0	0.0-0	0	0	0	0	0
Virginia Tech		- DNP -		0.0 0	0.0 0					
Pittsburgh		- DNP -								
Wake Forest		- DNP -								
UCF		- DNP -								
2023										
Opponent	Solo	Ast	Total	TFL	QBS	INT	PBU	CF	FR	QBH
Clemson	0	0	0	0.0-0	0.0-0	0	0	0	0	0
Lafayette	0	0	0	0.0-0	0.0-0	0	0	0	0	0
Northwestern	0	0	0	0.0-0	0.0-0	0	0	0	0	0
Connecticut	1	0	1	0.0-0	0.0-0	0	0	0	0	0
Notre Dame		_				0	0	0	0	0
NC State	1	0	1	0.0-0	0.0-0			^	_	_
EL ILCII	0	0	0	0.0-0	0.0-0	0	0	0	0	
Florida State	0	0	0 1	0.0-0	0.0-0 0.0-0	0	0	0	0	0
Louisville	0 0 2	0 1 0	0 1 2	0.0-0 0.0-0 0.0-0	0.0-0 0.0-0 0.0-0	0 0 0	0	0	0	0
Louisville Wake Forest	0 0 2 0	0 1 0 0	0 1 2 0	0.0-0 0.0-0 0.0-0 0.0-0	0.0-0 0.0-0 0.0-0 0.0-0	0 0 0	0 0 0	0 0 0	0 0 0	0
Louisville Wake Forest North Carolina	0 0 2 0	0 1 0 0	0 1 2 0	0.0-0 0.0-0 0.0-0 0.0-0 0.0-0	0.0-0 0.0-0 0.0-0 0.0-0 0.0-0	0 0 0 0	0 0 0 0	0 0 0 0	0 0 0 0	0 0 0
Louisville Wake Forest North Carolina Virginia	0 0 2 0 0 1	0 1 0 0 0	0 1 2 0 0	0.0-0 0.0-0 0.0-0 0.0-0 0.0-0 0.0-0	0.0-0 0.0-0 0.0-0 0.0-0 0.0-0 0.0-0	0 0 0 0 0	0 0 0 0	0 0 0 0	0 0 0 0	0 0 0 0
Louisville Wake Forest North Carolina Virginia Pittsburgh	0 0 2 0 0 1	0 1 0 0 0 0	0 1 2 0 0 1 2	0.0-0 0.0-0 0.0-0 0.0-0 0.0-0 0.0-0	0.0-0 0.0-0 0.0-0 0.0-0 0.0-0 0.0-0	0 0 0 0 0 0	0 0 0 0 0	0 0 0 0 0	0 0 0 0 0	0 0 0 0 0
Louisville Wake Forest North Carolina Virginia	0 0 2 0 0 1	0 1 0 0 0	0 1 2 0 0	0.0-0 0.0-0 0.0-0 0.0-0 0.0-0 0.0-0	0.0-0 0.0-0 0.0-0 0.0-0 0.0-0 0.0-0	0 0 0 0 0	0 0 0 0	0 0 0 0	0 0 0 0	0 0 0 0 0 0 0
Louisville Wake Forest North Carolina Virginia Pittsburgh	0 0 2 0 0 1	0 1 0 0 0 0	0 1 2 0 0 1 2	0.0-0 0.0-0 0.0-0 0.0-0 0.0-0 0.0-0	0.0-0 0.0-0 0.0-0 0.0-0 0.0-0 0.0-0	0 0 0 0 0 0 0	0 0 0 0 0 0	0 0 0 0 0	0 0 0 0 0	0 0 0 0 0
Louisville Wake Forest North Carolina Virginia Pittsburgh Troy <sup>1</sup>	0 0 2 0 0 1	0 1 0 0 0 0	0 1 2 0 0 1 2	0.0-0 0.0-0 0.0-0 0.0-0 0.0-0 0.0-0	0.0-0 0.0-0 0.0-0 0.0-0 0.0-0 0.0-0	0 0 0 0 0 0	0 0 0 0 0	0 0 0 0 0	0 0 0 0 0	0 0 0 0 0 0
Louisville Wake Forest North Carolina Virginia Pittsburgh Troy¹  2024 Opponent Elon	0 0 2 0 0 1 0 5	0 1 0 0 0 0 2 2	0 1 2 0 0 1 2 7	0.0-0 0.0-0 0.0-0 0.0-0 0.0-0 0.0-0 0.0-0 0.0-0 TFL 2.5-10	0.0-0 0.0-0 0.0-0 0.0-0 0.0-0 0.0-0 0.0-0 0.0-0 0.0-0	0 0 0 0 0 0 0 0	0 0 0 0 0 0 0	0 0 0 0 0 0	0 0 0 0 0 0 0	0 0 0 0 0 0 0 0
Louisville Wake Forest North Carolina Virginia Pittsburgh Troy¹  2024 Opponent	0 0 2 0 0 1 0 5	0 1 0 0 0 0 2 2	0 1 2 0 0 1 2 7	0.0-0 0.0-0 0.0-0 0.0-0 0.0-0 0.0-0 0.0-0 0.0-0	0.0-0 0.0-0 0.0-0 0.0-0 0.0-0 0.0-0 0.0-0	0 0 0 0 0 0 0 0	0 0 0 0 0 0	0 0 0 0 0 0	0 0 0 0 0 0	0 0 0 0 0 0 0
Louisville Wake Forest North Carolina Virginia Pittsburgh Troy¹  2024 Opponent Elon Northwestern Connecticut²	0 0 2 0 0 1 0 5 <b>Solo</b> 4 2	0 1 0 0 0 0 2 2 2 Ast 4 1 3	0 1 2 0 0 1 2 7 <b>Total</b> 8 3	0.0-0 0.0-0 0.0-0 0.0-0 0.0-0 0.0-0 0.0-0 0.0-0 TFL 2.5-10 0.0-0 2.0-4	0.0-0 0.0-0 0.0-0 0.0-0 0.0-0 0.0-0 0.0-0 0.0-0 0.0-0	0 0 0 0 0 0 0 0	0 0 0 0 0 0 0 0	0 0 0 0 0 0	0 0 0 0 0 0 0	0 0 0 0 0 0 0 0 0 0 0 0 0 0
Louisville Wake Forest North Carolina Virginia Pittsburgh Troy¹  2024 Opponent Elon Northwestern Connecticut² Middle Tennesse	0 0 2 0 0 1 0 5 <b>Solo</b> 4 2 4	0 1 0 0 0 0 2 2 2 Ast 4 1 3	0 1 2 0 0 1 2 7 <b>Total</b> 8 3 7	0.0-0 0.0-0 0.0-0 0.0-0 0.0-0 0.0-0 0.0-0 0.0-0 TFL 2.5-10 0.0-0 2.0-4 2.0-7	0.0-0 0.0-0 0.0-0 0.0-0 0.0-0 0.0-0 0.0-0 0.0-0 0.0-0 0.0-0 0.0-0 0.5-5 0.0-0 0.0-0	0 0 0 0 0 0 0 0	0 0 0 0 0 0 0 0	0 0 0 0 0 0 0	0 0 0 0 0 0 0 0	0 0 0 0 0 0 0 0 0 0 0 0 0 0 0 0 0 0 0
Louisville Wake Forest North Carolina Virginia Pittsburgh Troy¹  2024 Opponent Elon Northwestern Connecticut² Middle Tennesse North Carolina	0 0 2 0 0 1 0 5 <b>Solo</b> 4 2	0 1 0 0 0 0 2 2 2 Ast 4 1 3	0 1 2 0 0 1 2 7 <b>Total</b> 8 3	0.0-0 0.0-0 0.0-0 0.0-0 0.0-0 0.0-0 0.0-0 0.0-0 TFL 2.5-10 0.0-0 2.0-4	0.0-0 0.0-0 0.0-0 0.0-0 0.0-0 0.0-0 0.0-0 0.0-0 0.0-0 0.0-0	0 0 0 0 0 0 0 0 0	0 0 0 0 0 0 0 0	0 0 0 0 0 0 0	0 0 0 0 0 0 0 0	00 00 00 00 00 00 00 00 00 00 00 00 00
Louisville Wake Forest North Carolina Virginia Pittsburgh Troy¹  2024 Opponent Elon Northwestern Connecticut² Middle Tennesse North Carolina Georgia Tech	0 0 2 0 0 1 0 5 <b>Solo</b> 4 2 4	0 1 0 0 0 0 2 2 2 Ast 4 1 3	0 1 2 0 0 1 2 7 <b>Total</b> 8 3 7	0.0-0 0.0-0 0.0-0 0.0-0 0.0-0 0.0-0 0.0-0 0.0-0 TFL 2.5-10 0.0-0 2.0-4 2.0-7	0.0-0 0.0-0 0.0-0 0.0-0 0.0-0 0.0-0 0.0-0 0.0-0 0.0-0 0.0-0 0.0-0 0.5-5 0.0-0 0.0-0	0 0 0 0 0 0 0 0 0	0 0 0 0 0 0 0 0	0 0 0 0 0 0 0	0 0 0 0 0 0 0 0	QBH
Louisville Wake Forest North Carolina Virginia Pittsburgh Troy¹  2024 Opponent Elon Northwestern Connecticut² Middle Tennesse North Carolina	0 0 2 0 0 1 0 5 <b>Solo</b> 4 2 4	0 1 0 0 0 0 2 2 2 Ast 4 1 3	0 1 2 0 0 1 2 7 <b>Total</b> 8 3 7	0.0-0 0.0-0 0.0-0 0.0-0 0.0-0 0.0-0 0.0-0 0.0-0 TFL 2.5-10 0.0-0 2.0-4 2.0-7	0.0-0 0.0-0 0.0-0 0.0-0 0.0-0 0.0-0 0.0-0 0.0-0 0.0-0 0.0-0 0.0-0 0.5-5 0.0-0 0.0-0	0 0 0 0 0 0 0 0 0	0 0 0 0 0 0 0 0	0 0 0 0 0 0 0	0 0 0 0 0 0 0 0	00 00 00 00 00 00 00 00 00 00 00 00 00
Louisville Wake Forest North Carolina Virginia Pittsburgh Troy¹  2024 Opponent Elon Northwestern Connecticut² Middle Tennesse North Carolina Georgia Tech Florida State SMU	0 0 2 0 0 1 0 5 <b>Solo</b> 4 2 4	0 1 0 0 0 0 2 2 2 Ast 4 1 3	0 1 2 0 0 1 2 7 <b>Total</b> 8 3 7	0.0-0 0.0-0 0.0-0 0.0-0 0.0-0 0.0-0 0.0-0 0.0-0 TFL 2.5-10 0.0-0 2.0-4 2.0-7	0.0-0 0.0-0 0.0-0 0.0-0 0.0-0 0.0-0 0.0-0 0.0-0 0.0-0 0.0-0 0.0-0 0.5-5 0.0-0 0.0-0	0 0 0 0 0 0 0 0 0	0 0 0 0 0 0 0 0	0 0 0 0 0 0 0	0 0 0 0 0 0 0 0	QBH
Louisville Wake Forest North Carolina Virginia Pittsburgh Troy¹  2024 Opponent Elon Northwestern Connecticut² Middle Tennesse North Carolina Georgia Tech Florida State SMU Miami	0 0 2 0 0 1 0 5 <b>Solo</b> 4 2 4	0 1 0 0 0 0 2 2 2 Ast 4 1 3	0 1 2 0 0 1 2 7 <b>Total</b> 8 3 7	0.0-0 0.0-0 0.0-0 0.0-0 0.0-0 0.0-0 0.0-0 0.0-0 TFL 2.5-10 0.0-0 2.0-4 2.0-7	0.0-0 0.0-0 0.0-0 0.0-0 0.0-0 0.0-0 0.0-0 0.0-0 0.0-0 0.0-0 0.0-0 0.5-5 0.0-0 0.0-0	0 0 0 0 0 0 0 0 0	0 0 0 0 0 0 0 0	0 0 0 0 0 0 0	0 0 0 0 0 0 0 0	00 00 00 00 00 00 00 00 00 00 00 00 00
Louisville Wake Forest North Carolina Virginia Pittsburgh Troy¹  2024 Opponent Elon Northwestern Connecticut² Middle Tennesse North Carolina Georgia Tech Florida State SMU Miami NC State	0 0 2 0 0 1 0 5 <b>Solo</b> 4 2 4	0 1 0 0 0 0 2 2 2 Ast 4 1 3	0 1 2 0 0 1 2 7 <b>Total</b> 8 3 7	0.0-0 0.0-0 0.0-0 0.0-0 0.0-0 0.0-0 0.0-0 0.0-0 TFL 2.5-10 0.0-0 2.0-4 2.0-7	0.0-0 0.0-0 0.0-0 0.0-0 0.0-0 0.0-0 0.0-0 0.0-0 0.0-0 0.0-0 0.0-0 0.5-5 0.0-0 0.0-0	0 0 0 0 0 0 0 0 0	0 0 0 0 0 0 0 0	0 0 0 0 0 0 0	0 0 0 0 0 0 0 0	QBH
Louisville Wake Forest North Carolina Virginia Pittsburgh Troy¹  2024 Opponent Elon Northwestern Connecticut² Middle Tennesse North Carolina Georgia Tech Florida State SMU Miami	0 0 2 0 0 1 0 5 <b>Solo</b> 4 2 4	0 1 0 0 0 0 2 2 2 Ast 4 1 3	0 1 2 0 0 1 2 7 <b>Total</b> 8 3 7	0.0-0 0.0-0 0.0-0 0.0-0 0.0-0 0.0-0 0.0-0 0.0-0 TFL 2.5-10 0.0-0 2.0-4 2.0-7	0.0-0 0.0-0 0.0-0 0.0-0 0.0-0 0.0-0 0.0-0 0.0-0 0.0-0 0.0-0 0.0-0 0.5-5 0.0-0 0.0-0	0 0 0 0 0 0 0 0 0	0 0 0 0 0 0 0 0	0 0 0 0 0 0 0	0 0 0 0 0 0 0 0	0 0 0 0 0

Year	G/GS	Solo	Ast	Total	TFL	QBS	INT	PBU	CF	FR	QBH
2021	12/0	1	0	1	0.0-0	0.0-0	0	0	0	0	0
2022	8/0	1	0	1	0.0-0	0.0-0	0	0	1	1	0
2023	13/1	10	5	15	0.0-0	0.0-0	0	0	0	0	0
2024	5/2	18	12	30	6.5-21	1.5-11	0	2	0	0	5
Total	38/3	30	17	47	6.5-21	1.5-11	0	2	1	1	5

Que'Sean	Brown	WR							
2023		****							
Opponent	Rec	Yds	Lg	TD		Rush	Yds	Lg	TD
Clemson	- DNP -								
Lafayette	- DNP -								
Northwestern	- DNP -								
Connecticut	- DNP -								
Notre Dame	- DNP -								
NC State	- DNP -								
Florida State	- DNP -								
Louisville	- DNP -								
Wake Forest	- DNP -								
North Carolina	- DNP -								
Virginia Pittsburgh <sup>1</sup>	- <u>DNP -</u> 0	0	0	0		0	0	0	0
Troy <sup>2</sup>	2	19	12	0		0	0	0	0
,									
Opponent	KOR	Yds	Lg	TD		PR	Yds	Lg	TD
Clemson	0	0	0	0		0	0	0	0
Lafayette	0	0	0	0		0	0	0	0
Northwestern	0	0	0	0		0	0	0	0
Connecticut	0	0	0	0		0	0	0	0
Notre Dame	0	0	0	0		0	0	0	0
NC State	0	0	0	0		0	0	0	0
Florida State	0	0	0	0		0	0	0	0
Louisville Wake Forest	0	0	0	0		0	0	0	0
North Carolina	0	0	0	0		0	0	0	0
Virginia	0	0	0	0		0	0	0	0
Pittsburgh	0	0	0	0		0	0	0	0
Troy	0	0	0	0		0	0	0	0
2024									
Opponent	Rec	Yds	Lg	TD		Rush	Yds	Lg	TD
Elon	1	-3	0	0		0	0	0	0
Northwestern	1	4	4	0		0	0	0	0
Connecticut	11	87	20	1		0	0	0	0
Middle Tenness		20	12	0		0	0	0	0
North Carolina	0	0	0	0		0	0	0	0
Georgia Tech									
Florida State									
SMU									
Miami NC State									
Virginia Tech									
Wake Forest									
Opponent	ко	R Yds	Lg	TD		PR	Yds	Lg	TD
Elon¹	0	0	0	0		2	20	14	0
Northwestern <sup>2</sup>	0	0	0	0		4	11	9	0
Connecticut <sup>3</sup>	0	0	0	0		3	39	23	0
Middle Tenness	ee <sup>4</sup> 0	0	0	0		2	10	4	0
North Carolina <sup>5</sup>	0	0	0	0		3	34	18	0
Georgia Tech									
Florida State									
SMU									
Miami									
NC State									
Virginia Tech									
Wake Forest									
		_			_				
Year	G/GS	Rec		rds	Avg.		ΓD	Lg	
2023	2/2	2		19	9.50		0	12	
2024	5/0	15	1	08	7.20		1	20	
Total	7/2	17	1	27	8.35		1	20	
Year	G/GS	KOR	Ya	rds	Avg.		ΓD	Lg	
2023	2/0	0		0	0.00		0	0	
2024	0/0	0		0	0.00		0	0	
Total	2/0	0		0	0.00		0	0	
· <del></del>	-, -	-		-			-	·	
Year	G/GS	PR	Va	rds	Avg.		ΤD	Lg	
	-	0			_				
2023	2/0			0	0.00		0	22	
2024 Total	5/5	14		14	8.14		0	23	
Total	7/5	14	1	14	8.14		0	23	



Kendy Charle										
Opponent	Solo	Ast	Total	TFL	QBS	INT	PBU	CF	FR	QBH
Western Kentucky		- DNP -			~					
FIU		- DNP -								
North Alabama	1	0	1	0.0	0.0	0	0	0	0	0
Louisiana-Monroe	0	0	0	0.0	0.0	0	0	0	0	0
Syracuse		- DNP -								
Southern Mississippi		- DNP -								
Virginia Tech	0	0	0	0.0	0.0	0	0	0	0	0
Western Carolina	1	0	1	1.0	0.0	0	0	0	0	0
NC State		- DNP -								
Massachusetts	0	0	0	0.0	0.0	0	0	0	0	0
Coastal Carolina		- DNP -								
2021										
Opponent	Solo	Ast	Total	TFL	QBS	INT	PBU	CF	FR	QBH
Campbell	0	1	1	0.0	0.0	0	0	0	0	1
Troy	1	0	1	1.0	1.0	0	0	0	0	0
Old Dominion <sup>1</sup>	3	0	3	3.0	3.0	0	0	0	0	0
Syracuse	2	1	3	2.5	0.5	0	0	0	0	0
UAB	0	0	0	0.0	0.0	0	0	0	0	0
Middle Tennessee		- DNP -								
Louisiana-Monroe		- DNP -								
North Texas	0	1	11	0.0	0.0	0	0	0	0	0
Massachusetts	0	2	2	0.0	0.0	0	0	0	0	0
Ole Miss	0	0	0	0.0	0.0	0	0	0	0	0
Louisiana	2	1	3	0.0	0.0	0	0	0	0	0
Army West Point <sup>2</sup>	3	3	6	0.0	0.0	0	0	0	0	0
Eastern Michigan	0	1	11	0.5	0.5	0	0	0	0	0
2022										
2022	C-1-	A -4	T-4-1	TC1	OBC	INIT	PBU	C.F.	<b>FD</b>	OBLI
Opponent	Solo	Ast	Total	TFL	QBS	INT		CF	FR	QBH
Southern Mississippi <sup>3</sup>	3	3	6	1.0	0.0	0	0	0	0	0
UAB <sup>4</sup>	3	11	4	0.5	0.5	0	0	1	0	0
Wake Forest <sup>5</sup>	11	1	2	1.5	0.5	0	0	0	0	0
Akron <sup>6</sup>	1	3	4	0.5	0.5	0	0	0	0	2
Old Dominion <sup>7</sup>	11	3	4	0.0	0.0	0	1	0	0	0
Massachusetts <sup>8</sup>	11	1	2	0.5	0.0	0	0	0	0	0
Gardner-Webb <sup>9</sup>	1	5	6	1.5	1.0	0	0	0	0	0
BYU <sup>10</sup>	5	3	8	0.0	0.0	0	0	0	0	1
Arkansas <sup>11</sup>	2	5	7	1.5	0.5	0	0	0	0	0
Connecticut <sup>12</sup>	1	3	4	0.0	0.0	0	0	0	0	0
Virginia Tech <sup>13</sup>	5	1	6	1.5	1.5	0	0	0	0	0
New Mexico State <sup>14</sup>	2	3	5	1.5	1.0	0	0	0	0	0
Toledo <sup>15</sup>	1	0	1	0.0	0.0	0	0	0	0	0
2023										
	Solo	۸۰۰	Total	TFL	OPS	INIT	PBU	CF	FR	OPU
Opponent Bowling Green	Solo	Ast - DNP -	iotai	IFL	QBS	INT	PBU	CF	гК	QBH
Bowling Green New Mexico State		- DNP -								
		- DNP -								
Buffalo	1			1 [	1.0	0	0	0	1	0
FIU Sam Hauston <sup>16</sup>	1	4	5	1.5	1.0	0	0	0	1	0
Sam Houston <sup>16</sup>	0	2	2	0.0	0.0	0	0	0	0	0
Jacksonville State <sup>17</sup>	2	1	3	0.0	0.0	0	0	0	0	0
Middle Tennessee <sup>18</sup>	11	2	3	0.5	0.5	0	0	0	0	0
Western Kentucky <sup>19</sup>	1	0	1	1.0	1.0	0	0	0	0	0
Louisiana Tech <sup>20</sup>	2	3	5	0.5	0.5	0	0	0	0	1
Old Dominion <sup>21</sup>	2	3	5	1.0	0.0	0	0	0	0	0
		- DNP -								
		- DNP -								
JTEP										
UTEP		- DNP -								
UTEP New Mexico State	1		2	0.0	0.0	0	0	0	0	1
UTEP New Mexico State Oregon	1	- DNP -	2	0.0	0.0	0	0	0	0	1
UTEP New Mexico State Oregon		- DNP - 1								
UTEP New Mexico State Oregon 2024 Opponent	Solo	- DNP - 1 Ast	Total	TFL	QBS	INT	PBU	CF	FR	QBH
UTEP New Mexico State Oregon  2024 Opponent Elon <sup>22</sup>	Solo 0	- DNP - 1 <b>Ast</b> 2	Total 2	<b>TFL</b> 0.5-3	<b>QBS</b> 0.5-3	<b>INT</b> 0	<b>PBU</b> 0	<b>CF</b> 0	<b>FR</b> 0	<b>QBH</b> 0
UTEP New Mexico State Oregon  2024 Opponent Elon <sup>22</sup> Northwestern <sup>23</sup>	<b>Solo</b> 0 1	- DNP - 1 <b>Ast</b> 2	Total 2 2	TFL 0.5-3 1.5-3	QBS 0.5-3 0.0-0	INT 0 0	<b>PBU</b> 0 0	<b>CF</b> 0	<b>FR</b> 0	<b>QBH</b> 0 0
UTEP  New Mexico State  Oregon  2024  Opponent  Elon <sup>22</sup> Northwestern <sup>23</sup> Connecticut <sup>24</sup>	<b>Solo</b> 0 1 0	- DNP - 1 Ast 2 1	Total 2 2 1	TFL 0.5-3 1.5-3 0.5-2	QBS 0.5-3 0.0-0 0.0-0	INT 0 0 0	<b>PBU</b> 0 0 0	<b>CF</b> 0 0 0	<b>FR</b> 0 0 0	<b>QBH</b> 0 0 0
Massachusetts UTEP New Mexico State Oregon  2024 Opponent Elon <sup>22</sup> Northwestern <sup>23</sup> Connecticut <sup>24</sup> Middle Tennessee <sup>25</sup> North Carolina <sup>26</sup>	<b>Solo</b> 0 1	- DNP - 1 <b>Ast</b> 2	Total 2 2	TFL 0.5-3 1.5-3	QBS 0.5-3 0.0-0	INT 0 0	<b>PBU</b> 0 0	<b>CF</b> 0	<b>FR</b> 0	<b>QBH</b> 0 0

Year	G/GS	Solo	Ast	Total	TFL	QBS	INT	PBU	CF	FR	QBH
2020	5/0	2	0	2	1.0	0.0	0	0	0	0	0
2021	11/2	11	10	21	7.0	5.0	0	0	0	0	1
2022	13/13	27	32	59	10.0	5.5	0	1	1	0	3
2023	8/6	10	16	26	4.5	3.0	0	0	0	1	2
2024	5/5	2	11	13	3.5	0.5	0	0	0	1	0
Total	42/26	52	69	121	26.0	14.0	0	1	1	2	6

NOTE: Played the 2020, 2021, 2022, and 2023 seasons at Liberty

Georgia Tech Florida State SMU Miami NC State Virginia Tech Wake Forest

### Nicky Dalmolin TE

2020								
Opponent	Rec	Yds	Lg	TD	Rush	Yds	Lg	TD
Notre Dame	-	– DNP –	-					
Boston College	-	– DNP –	-					
Virginia	0	0	0	0	0	0	0	0
Virginia Tech	0	0	0	0	0	0	0	0
Syracuse	0	0	0	0	0	0	0	0
NC State	0	0	0	0	0	0	0	0
Charlotte	0	0	0	0	0	0	0	0
North Carolina	0	0	0	0	0	0	0	0
Georgia Tech	0	0	0	0	0	0	0	0
Miami	1	13	13	0	0	0	0	0
Florida State	2	29	17	0	0	0	0	0

#### 2021

Opponent	Rec	Yds	Lg	TD	Rush	Yds	Lg	TD
Charlotte	0	0	0	0	0	0	0	0
North Carolina A&T	2	30	28	0	0	0	0	0
Northwestern	1	3	3	0	0	0	0	0
Kansas	2	12	6	0	0	0	0	0
North Carolina	0	0	0	0	0	0	0	0
Georgia Tech	1	7	7	1	0	0	0	0
Virginia	3	24	10	0	0	0	0	0
Wake Forest	0	0	0	0	0	0	0	0
Pittsburgh	3	22	12	0	0	0	0	0
Virginia Tech <sup>1</sup>	1	9	9	0	0	0	0	0
Louisville	2	14	11	0	0	0	0	0
Miami	0	0	0	0	0	0	0	0

#### 2022

2022								
Opponent	Rec	Yds	Lg	TD	Rush	Yds	Lg	TD
Temple <sup>2</sup>	2	7	5	0	0	0	0	0
Northwestern <sup>3</sup>	2	3	3	0	0	0	0	0
North Carolina A&T⁴	1	38	38	1	0	0	0	0
Kansas⁵	2	3	2	0	0	0	0	0
Virginia <sup>6</sup>	3	36	17	0	0	0	0	0
Georgia Tech <sup>7</sup>	3	9	6	1	0	0	0	0
North Carolina <sup>8</sup>	3	37	30	0	0	0	0	0
Miami <sup>9</sup>	2	10	8	1	0	0	0	0
Boston College <sup>10</sup>	0	0	0	0	0	0	0	0
Virginia Tech <sup>11</sup>	3	27	24	1	0	0	0	0
Pittsburgh		- DNP -						
Wake Forest		- DNP -						
UCF		- DNP -						

#### 2023

Opponent	Rec	Yds	Lg	TD	Rush	Yds	Lg	TD
Clemson <sup>12</sup>	1	16	16	0	0	0	0	0
Lafayette <sup>13</sup>	2	27	21	0	0	0	0	0
Northwestern <sup>14</sup>	3	37	20	0	0	0	0	0
Connecticut <sup>15</sup>	3	28	16	0	0	0	0	0
Notre Dame <sup>16</sup>	0	0	0	0	0	0	0	0
NC State		- DNP -						
Florida State		- DNP -						
Louisville		- DNP -						
Wake Forest <sup>17</sup>	0	0	0	0	0	0	0	0
North Carolina	2	26	14	0	0	0	0	0
Virginia <sup>18</sup>	0	0	0	0	0	0	0	0
Pittsburgh <sup>19</sup>	2	14	15	0	0	0	0	0
Troy <sup>20</sup>	2	-1	0	0	0	0	0	0

2024								
Opponent	Rec	Yds	Lg	TD	Rush	Yds	Lg	TD
Elon <sup>21</sup>	0	0	0	0	0	0	0	0
Northwestern <sup>22</sup>	3	39	21	0	0	0	0	0
Connecticut <sup>23</sup>	1	2	2	0	0	0	0	0
Middle Tennessee <sup>24</sup>	4	100	71	2	0	0	0	0
North Carolina <sup>25</sup>	1	8	8	0	0	0	0	0
Georgia Tech								
Florida State								
SMU								
Miami								
NC State								
Virginia Tech								
Wake Forest								

Year	G/Gs	Rec	Yds	Avg.	Lg	TD
2020	9/0	3	42	14.00	17	0
2021	12/1	15	121	8.06	28	1
2022	10/10	21	170	8.09	38	4
2023	10/9	15	147	9.80	21	0
2024	5/5	9	149	16.56	71	2
Total	46/25	63	629	9.98	71	7

A	A	
	<b>*</b>	
	i A	
	·V	

				d E							
Tre'Shon D	evo	nes	СВ								
2019	Solo	Ast	Total	TFL	QBS	INT	PBU	CF	FR	ОРЦ	
Opponent	0	AST 1	iotai 1	0.0	0.0	0	0	0	<b>FK</b>	<b>QBH</b> 0	
Army West Point	0	0	0			0	0	0	0	0	
Wake Forest				0.0	0.0						
Texas	0	0	0	0.0	0.0	0	1 0	0	0	0	
Baylor	0			0.0	0.0			_	0	0	
Louisiana Tech		1	1	0.0	0.0	00	0	0	0		
UAB	0	0	<u>0</u> 4	0.0	0.0	0	0	0	0	0	
UTSA	3	1		0.0	0.0	0	0	0	0	0	
Marshall	0	2	2	0.0	0.0	00	1	0	0	0	
Middle Tennessee	5	0	5	0.0	0.0	0	0	1	0	0	
North Texas	1	0	1	0.0	0.0	0	0	0	0	0	
UTEP	0	1	1	0.0	0.0	0	0	0	0	0	
2020 Opponent	Solo	Ast	Total	TFL	QBS	INT	PBU	CF	FR	QBH	
Middle Tennessee	3	2	5	0.0	0.0	0	1	0	0	0	
Southern Mississip	pi2	1	3	0.0	0.0	0	0	0	1	0	
North Texas	1	0	1	0.0	0.0	0	0	0	0	0	
Marshall		- DNP	-								
UAB		- DNP									
2022											
Opponent	Solo	Ast	Total	TFL	QBS	INT	PBU	CF	FR	QBH	
Southern Californi	a	- DNP	-								
McNeese		- DNP	-								
Louisiana		- DNP	-								
Houston		- DNP	-								
UAB		- DNP	-								
FAU	0	0	0	0.0	0.0	0	0	0	0	0	
Louisiana Tech	0	0	0	0.0	0.0	0	0	0	0	0	
Charlotte	0	0	0	0.0	0.0	0	0	0	0	0	
UTEP	0	0	0	0.0	0.0	0	0	0	0	0	
Western Kentucky	1	1	2	0.0	0.0	0	0	0	0	0	
UTSA	3	2	5	0.0	0.0	0	0	0	0	0	
North Texas	0	0	0	0.0	0.0	0	0	0	0	0	
Southern Mississip	pi0	0	0	0.0	0.0	0	0	0	0	0	
2023											
Opponent	Solo	Ast	Total	TFL	QBS	INT	PBU	CF	FR	QBH	
Texas	4	2	6	0.5	0.0	0	0	0	0	0	
Houston	1	0	1	0.0	0.0	1	2	0	0	0	
Texas Southern	0	1	1	0.0	0.0	0	0	0	1	0	
South Florida	2	3	5	1.0	0.0	0	0	0	0	0	
East Carolina	4	0	4	0.0	0.0	0	0	0	0	0	
Connecticut	3	0	3	0.0	0.0	0	0	0	0	0	
Tulsa	4	1	5	1.0	0.0	0	2	0	0	0	
Tulane	1	2	3	0.0	0.0	0	1	0	0	0	
SMU	3	0	3	0.0	0.0	0	1	0	0	0	
UTSA	2	0	2	0.0	0.0	0	3	0	0	0	
Charlotte	1	1	2	0.0	0.0	1	1	0	0	0	
FAU	1	1	2	0.0	0.0	0	0	0	0	0	
Texas State	4	4	8	0.0	0.0	0	1	0	0	0	
. Shad Death				0.0				- 5			
2024											
Opponent	Solo	Ast	Total	TFL	QBS	INT	PBU	CF	FR	QBH	

2024											
Opponent	Solo	Ast	Total	TFL	QBS	INT	PBU	CF	FR	QBH	
Elon	0	1	1	0.0-0	0.0-0	0	0	0	0	0	
Northwestern		-DNP-									
Connecticut	0	2	2	0.0-0	0.0-0	0	0	0	0	0	
Middle Tennessee	1	1	2	0.0-0	0.0-0	0	0	0	0	0	
North Carolina	0	0	0	0.0-0	0.0-0	0	0	0	0	0	
Georgia Tech											
Florida State											
SMU											
Miami											
NC State											
Virginia Tech											
Wake Forest											

Year	G/GS	Solo	Ast	Total	TFL	QBS	INT	PBU	CF	FR (	ΩВН	
2019	11/4	9	6	15	0.0	0.0	0	2	1	0	0	
2020	3/3	6	3	9	0.0	0.0	0	1	0	1	0	
2021	0/0	0	0	0	0.0	0.0	0	0	0	0	0	
2022	8/1	4	3	7	0.0	0.0	0	0	0	0	0	
2023	13/12	30	15	45	2.5	0.0	2	11	0	1	0	
2024	4/0	1	4	5	0.0	0.0	0	0	0	0	0	
Total	38/20	50	31	81	2.5	0.0	2	14	1	2	0	
<b>NOTE:</b> Played the 2019, 2020, 2021, 2022 and 2023 seasons at Rice												

Placide Djungu-Sungu s

2021			_								
Opponent	Solo	Ast	Total	TFL	QBS	INT	PBU	CF	FR	QBH	
Charlotte	_	- DNP	_								
North Carolina A&T	_	- DNP	_								
Northwestern	_	- DNP	_								
Kansas	_	- DNP	_								
North Carolina	-	- DNP	_								
Georgia Tech	_	- DNP	_								
Virginia	-	- DNP	_								
Wake Forest	_	- DNP	_								
Pittsburgh	_	- DNP	_								
Virginia Tech	-	- DNP	_								
Louisville	0	3	3	0.0-0	0.0-0	0	0	0	0	0	
Miami	0	0	0	0.0-0	0.0-0	0	0	0	0	0	
•											

2022										
Opponent	Solo	Ast	Total	TFL	QBS	INT	PBU	CF	FR	QBH
Temple	1	1	2	0.0-0	0.0-0	0	0	0	0	0
Northwestern	0	0	0	0.0-0	0.0-0	0	0	0	0	0
North Carolina A&T		- DNP -								
Kansas		- DNP -								
Virginia		- DNP -								
Georgia Tech		- DNP -								
North Carolina		- DNP -								
Miami		- DNP -								
Boston College	1	0	1	0.0-0	0.0-0	0	0	0	0	0
Virginia Tech	0	0	0	0.0-0	0.0-0	0	0	0	0	0
Pittsburgh	1	1	2	0.0-0	0.0-0	0	0	0	0	0
Wake Forest	0	0	0	0.0-0	0.0-0	0	0	0	0	0
UCF	1	2	3	0.0-0	0.0-0	0	0	0	0	0

2023										
Opponent	Solo	Ast	Total	TFL	QBS	INT	PBU	CF	FR	QBH
Clemson		- DNP -								
Lafayette	0	0	0	0.0-0	0.0-0	0	0	0	0	0
Northwestern	0	1	0	0.0-0	0.0-0	0	0	0	0	0
Connecticut	1	0	1	0.0-0	0.0-0	0	0	0	0	0
Notre Dame		- DNP -								
NC State		- DNP -								
Florida State		- DNP -								
Louisville	0	0	0	0.0-0	0.0-0	0	0	0	0	0
Wake Forest		- DNP -								
North Carolina	1	0	1	0.0-0	0.0-0	0	0	0	0	0
Virginia	0	0	0	0.0-0	0.0-0	0	0	0	0	0
Pittsburgh	0	0	0	0.0-0	0.0-0	0	0	0	0	0
Troy	0	0	0	0.0-0	0.0-0	0	0	0	0	0

2024										
Opponent	Solo	Ast	Total	TFL	QBS	INT	PBU	CF	FR	QBH
Elon		-DNP-								
Northwestern		-DNP-								
Connecticut		-DNP-								
Middle Tennessee	1	0	1	0.0-0	0.0-0	0	0	0	0	0
North Carolina		-DNP-								
Georgia Tech										
Florida State										
SMU										
Miami										
NC State										
Virginia Tech										
Wake Forest										

Year	G/GS	Solo	Ast	Total	TFL	QBS	INT	PBU	CF	FR	QBH
2021	2/0	0	3	3	0.0-0	0.0-0	0	0	0	0	0
2022	7/0	4	4	8	0.0-0	0.0-0	0	0	0	0	0
2023	7/0	2	1	3	0.0-0	0.0-0	0	0	0	0	0
2024	1/0	1	0	1	0.0-0	0.0-0	0	0	0	0	0
Total	17/0	7	8	15	0.0-0	0.0-0	0	0	0	0	0

			M E S							
Tro Eroomo	<b>.</b>									
Tre Freema	II LB									
	Solo	Ast	Total	TFL	ODC	INT	PBU	CF	FR	001
Opponent	0		notai O		QBS	0	0	0	<b>FK</b>	QBI
Charlotte	U	<u>0</u> - DNP -		0.0-0	0.0-0	0	0	U	0	
North Carolina A&T										
Northwestern		- DNP -		0.0.0	0.0.0					
Kansas	0	0	0	0.0-0	0.0-0	0	0	0	0	
North Carolina		- DNP -								
Georgia Tech		- DNP -								
Virginia		- DNP -								
Wake Forest		- DNP -		0.0.0	000					
Pittsburgh	0	0	0	0.0-0	0.0-0	0	0	0	0	
Virginia Tech	1	0	1	0.0-0	0.0-0	0	0	0	0	
Louisville		- DNP -								
Miami		- DNP -								
2022										
2022 Onnonent	Solo	Ast	Total	TFL	Opc	INT	PBU	CF	FR	OP
Opponent					QBS					QBI
Temple	1	0	1	0.0-0	0.0-0	0	0	0	0	
Northwestern	0	0	0	0.0-0	0.0-0	0	0	0	0	
North Carolina A&T		4	4	0.5-0	0.0-0	0	0	0	0	
Kansas	0	2	2	0.0-0	0.0-0	0	0	0	0	
Virginia <sup>1</sup>				0.0-0	0.0-0		- 0	- 0	- 0	
Georgia Tech		- DNP -		0.0.0	0.0.0					
North Carolina	0	0	0	0.0-0	0.0-0	0	0	0	0	
Miami	0	0	0	0.0-0	0.0-0	0	0	0	0	
Boston College	2	0	2	0.0-0	0.0-0	0	0	0	0	
Virginia Tech	0	2	2	0.0-0	0.0-0	0	0	0	0	
Pittsburgh	1	0	1	0.0-0	0.0-0	0	0	0	0	
Wake Forest	1	1	2	0.0-0	0.0-0	0	0	0	0	
UCF <sup>2</sup>	3	2	5	1.0-7	1.0-7	0	0	0	0	
2023										
Opponent	Solo	Ast	Total	TFL	QBS	INT	PBU	CF	FR	QBI
Clemson <sup>3</sup>	3	8	11	0.0-0	0.0-0	0	1	0	0	QD.
Lafayette <sup>4</sup>	2	1	3	0.0-0	0.0-0	0	0	0	0	
Northwestern <sup>5</sup>	0	4	4	0.0-0	0.0-0	0	0	0	0	
Connecticut <sup>6</sup>	1	2	3	0.0-0	0.0-0	0	0	0	0	
Notre Dame <sup>7</sup>	5	8	13	1.0-3	0.5-2	0	0	0	0	
NC State <sup>8</sup>	8	7	15	1.5-2	0.0-0	1	0	0	0	
Florida State <sup>9</sup>	3	4	7	0.0-0	0.0-0	0	0	0	0	
Louisville <sup>10</sup>	2	2	4	0.0-0	0.0-0	0	0	0	0	
Wake Forest <sup>11</sup>	6	5	11	0.0-0	0.0-0	0	0	1	0	
North Carolina <sup>12</sup>	10	4	14	1.5-2	1.0-2	0	0	0	0	
Virginia <sup>13</sup>	4	1	14 5	1.0-1	0.0-0	0	0	0	0	
	<u>4</u> 5	2	7							
Pittsburgh <sup>14</sup>			9	0.0-0	0.0-0	0	11	0	0	
Troy <sup>15</sup>	6	3	9	0.0-0	0.0-0	0	1	0	0	

2024										
Opponent	Solo	Ast	Total	TFL	QBS	INT	PBU	CF	FR	QBH
Elon <sup>16</sup>	0	4	4	0.5-2	0.5-2	0	0	0	0	1
Northwestern <sup>17</sup>	4	2	6	0.0-0	0.0-0	0	0	0	0	0
Connecticut <sup>18</sup>	1	5	6	0.0-0	0.0-0	0	0	0	1	0
Middle Tennessee	2	2	4	0.0-0	0.0-0	0	0	0	0	0
North Carolina <sup>19</sup>	7	1	8	0.0-0	0.0-0	1	0	0	0	0
Georgia Tech										
Florida State										
SMU										
Miami										
NC State										
Virginia Tech										
Wake Forest										

Year	G/GS	Solo	Ast	Total	TFL	QBS	INT	PBU	CF	FR	QBH	
2021	4/0	1	0	1	0.0-0	0.0-0	0	0	0	0	0	
2022	12/2	9	11	20	1.5-7	1.0-7	0	0	0	0	0	
2023	13/13	55	51	106	5.0-8	1.5-4	1	3	1	0	7	
2024	5/4	14	14	28	0.5-2	0.5-2	1	0	0	1	1	
Total	34/19	79	76	155	7.0-17	3.0-13	2	3	1	1	8	

2021	ns we			TD		7/1		
<b>Opponent</b> Charlotte	Rec	Yds — DNP —	Lg	TD	Rush	Yds	Lg	TD
North Carolina A&T	0	0	0	0	0	0	0	0
Northwestern		— DNP —						
Kansas		— DNP —						
North Carolina		— DNP —						
Georgia Tech		- DNP -						
Virginia Wake Forest	0	<u>— DNP —</u>	0	0	0	0	0	0
Pittsburgh	0	0	0	0	0	0	0	0
Virginia Tech		— DNP —	- 0	0	0	- 0	- 0	
Louisville		— DNP —						
Miami	1	5	5	0	0	0	0	C
Opponent	KOR	Yds	Lg	TD	PR	Yds	Lg	TD
Charlotte		- DNP -	-8				-0	
North Carolina A&T	0	0	0	0	0	0	0	С
Northwestern		— DNP —						
Kansas		— DNP —						
North Carolina		- DNP -						
Georgia Tech		- DNP -						
Virginia Wake Forest	1	<u>— DNP —</u> 16	16	0	0	0	0	
Pittsburgh	2	56	30	0	0	0	0	(
Virginia Tech		— DNP —	30					
Louisville		- DNP -						
Miami	2	37	27	0	0	0	0	C
2022								
Opponent	Rec	Yds	Lg	TD	Rush	Yds	Lg	TD
Temple	2	54	39	1	0	0	0	C
Northwestern	0	0	0	0	0	0	0	C
North Carolina A&T	2	48	41	0	0	0	0	C
Kansas	1	12	12	0	0	0	0	C
Virginia <sup>1</sup>	2	1	4	0	0	0	0	
Georgia Tech	2	0	0	<u>0</u> 1	0	0	0	
North Carolina Miami	0	31 0	20 0	0	0	0	0	
Boston College <sup>2</sup>	5	45	16	1	0	0	0	
Virginia Tech <sup>3</sup>	2	20	13	0	0	0	0	
Pittsburgh <sup>4</sup>	3	18	11	0	0	0	0	
Wake Forest <sup>5</sup>	8	139	30	2	0	0	0	C
UCF <sup>6</sup>	4	32	16	0	0	0	0	C
Opponent	KOR	Yds	Lg	TD	PR	Yds	Lg	TD
<u>Femple</u>	0	0	0	0	0	0	0	(
Northwestern	2	40	21	0	0	0	0	
North Carolina A&T	0	0	0	0	0	0	0	
Kansas	0	0	0	0	0	0	0	
Virginia <sup>1</sup>	0	0	0	0	0	0	0	(
Georgia Tech North Carolina	0	0	0	0	3 0	139 0	81 0	
Miami	0	0	0	0	0	0	0	
Boston College <sup>2</sup>	0	0	0	0	0	0	0	
Virginia Tech <sup>3</sup>	0	0	0	0	1	7	7	
Pittsburgh <sup>4</sup>	0	0	0	0	0	0	0	
Wake Forest⁵	0	0	0	0	0	0	0	(
UCF <sup>6</sup>	0	0	0	0	0	0	0	C
2023 Opponent	De-	V-I -		TD	D h	V-1-	1-	
<b>Opponent</b> Clemson <sup>7</sup>	Rec 3	<b>Yds</b> 25	<b>Lg</b> 25	<b>TD</b> 0	<b>Rush</b> 0	Yds 0	Lg O	TD (
Lafayette <sup>8</sup>	3	39	19	0	0	0	0	
Northwestern <sup>9</sup>	1	4	4	0	0	0	0	
Connecticut <sup>10</sup>	4	33	11	0	0	0	0	
Notre Dame	3	24	12	0	0	0	0	
NC State	0	0	0	0	0	0	0	(
Florida State <sup>11</sup>	3	19	7	0	0	0	0	(
Louisville <sup>12</sup>	0	0	0	0	0	0	0	(
Wake Forest	2	10	8	0	0	0	0	(
North Carolina	0	0	0	0	0	0	0	(
Virginia <sup>13</sup>	4	40	13	0	0	0	0	(
Pittsburgh <sup>14</sup>	2	11	6	0	0	0	0	(
Troy <sup>15</sup>	5	55	23	0	0	0	0	C

Opponent	KOR	Yds	Lg	TD	PR	Yds	Lg	TD
Clemson <sup>7</sup>	0	0	0	0	0	0	0	0
Lafayette8	0	0	0	0	0	0	0	0
Northwestern <sup>9</sup>	0	0	0	0	0	0	0	0
Connecticut <sup>10</sup>	0	0	0	0	0	0	0	0
Notre Dame	0	0	0	0	1	7	7	0
NC State	0	0	0	0	0	0	0	0
Florida State <sup>11</sup>	0	0	0	0	0	0	0	0
Louisville <sup>12</sup>	0	0	0	0	0	0	0	0
Wake Forest	0	0	0	0	0	0	0	0
North Carolina	0	0	0	0	0	0	0	0
Virginia <sup>13</sup>	0	0	0	0	0	0	0	0
Pittsburgh <sup>14</sup>	0	0	0	0	0	0	0	0
Troy <sup>15</sup>	0	0	0	0	0	0	0	0

2024								
Opponent	Rec	Yds	Lg	TD	Rus	h Yds	Lg	TD
Elon	4	41	14	0	0	0	0	0
Northwestern16	4	35	11	0	0	0	0	0
Connecticut17	1	4	4	0	0	0	0	0
Middle Tennessee <sup>18</sup>	3	21	10	0	0	0	0	0
North Carolina <sup>19</sup>	3	13	14	0	0	0	0	0
Georgia Tech								
Florida State								
SMU								
Miami								
NC State								
Virginia Tech								

2024								
Opponent	KOR	Yds	Lg	TD	PR	Yds	Lg	TD
Elon	0	0	0	0	0	0	0	0
Northwestern	0	0	0	0	0	0	0	0
Connecticut	0	0	0	0	0	0	0	0
Middle Tennessee	0	0	0	0	0	0	0	0
North Carolina	0	0	0	0	0	0	0	0
Georgia Tech								
Florida State								
SMU								
Miami								
NC State								
Virginia Tech								
Wake Forest								

Year	G/GS	Rec	Yards	Avg.	TD	Lg
2021	4/0	1	5	5.00	0	5
2022	13/6	31	400	12.90	5	41
2023	13/9	30	260	8.67	0	23
2024	5/4	15	114	7.60	0	14
Total	36/19	77	779	10.12	5	41
Year	G/GS	KOR	Yards	Avg.	TD	Lg
2021	4/0	5	109	21.80	0	30
2022	13/6	2	40	20.00	0	21
2023	13/9	0	0	0.00	0	0
2024	0/0	0	0	0.00	0	0
Total	30/15	7	149	21.29	0	30
Year	G/GS	PR	Yards	Avg.	TD	Lg
2021	4/0	0	0	-	0	0
2022	13/6	4	146	36.50	1	81
2023	13/9	1	7	7.00	0	7
2024	0/0	0	0	0.00	0	0
Total	30/15	5	153	30.60	1	81

 $\ensuremath{\text{NOTE:}}$  Returned a punt 81 yards for a TD vs. Georgia Tech, 2022

•										
Aaron Hall	DΤ									
2021										
Opponent	Solo	Ast	Total	TFL	QBS	INT	PBU	CF	FR	QBH
Charlotte		— DNP —	-							
North Carolina A&T	0	2	2	0.0-0	0.0-0	0	0	0	0	0
Northwestern		- DNP -	-							
Kansas		- DNP -	-							
North Carolina		- DNP -	-							
Georgia Tech		— DNP —	-							
Virginia		- DNP -	-							
Wake Forest		— DNP —	-							
Pittsburgh		- DNP -	-							
Virginia Tech	0	2	2	0.0-0	0.0-0	0	0	0	0	0
Louisville	1	0	1	1.0-1	0.0-0	0	0	0	0	0
Miami		— DNP —								
2022										
Opponent	Solo	Ast	Total	TFL	QBS	INT	PBU	CF	FR	QBH
Temple	0	1	1	0.0-0	0.0-0	0	0	0	0	0
Northwestern		- DNP -								
N	_		_	0 - 4	0 - 4		_		_	

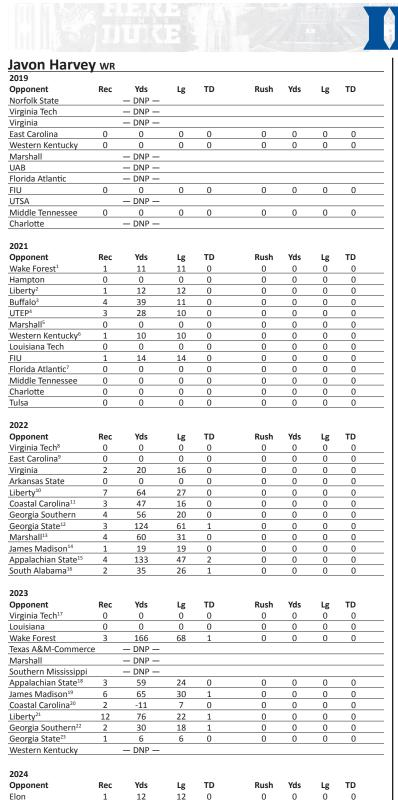
Opponent	Solo	Ast	Total	TFL	QBS	INT	PBU	CF	FR	QBH
Temple	0	1	1	0.0-0	0.0-0	0	0	0	0	0
Northwestern		- DNP -								
North Carolina A&T	0	2	2	0.5-1	0.5-1	0	0	0	0	0
Kansas		- DNP -								
Virginia		- DNP -								
Georgia Tech	0	0	0	0.0-0	0.0-0	0	0	0	0	0
North Carolina	0	0	0	0.0-0	0.0-0	0	0	0	0	0
Miami	1	0	1	0.0-0	0.0-0	0	0	0	0	0
Boston College	0	0	0	0.0-0	0.0-0	0	0	0	0	0
Virginia Tech	0	0	0	0.0-0	0.0-0	0	0	0	0	0
Pittsburgh	0	0	0	0.0-0	0.0-0	0	0	0	0	0
Wake Forest	1	0	1	0.0-0	0.0-0	0	0	0	0	0
UCF	0	0	0	0.0-0	0.0-0	0	0	0	0	0

2023										
Opponent	Solo	Ast	Total	TFL	QBS	INT	PBU	CF	FR	QBH
Clemson	1	1	2	1.0-4	1.0-4	0	0	1	0	0
Lafayette	1	2	3	0.0-0	0.0-0	0	0	0	0	0
Northwestern	0	2	2	0.5-2	0.5-2	0	1	0	0	0
Connecticut	0	1	1	0.0-0	0.0-0	0	0	0	0	1
Notre Dame	0	2	2	0.0-0	0.0-0	0	0	0	0	1
NC State	0	0	0	0.0-0	0.0-0	0	0	0	0	0
Florida State	0	1	1	0.0-0	0.0-0	0	0	0	0	0
Louisville	1	0	1	0.0-0	0.0-0	0	0	0	0	0
Wake Forest	1	0	1	0.0-0	0.0-0	0	1	0	0	0
North Carolina	1	1	2	0.0-0	0.0-0	0	0	0	0	1
Virginia	4	2	6	0.0-0	0.0-0	0	0	0	0	0
Pittsburgh	0	2	2	0.5-0	0.0-0	0	0	0	0	0
Troy	1	2	3	0.0-0	0.0-0	0	0	0	0	0

Opponent	Solo	Ast	Total	TFL	QBS	INT	PBU	CF	FR	QBH
Elon <sup>1</sup>	0	4	4	1.5-9	1.0-7	0	0	0	0	1
Northwestern <sup>2</sup>	1	0	1	1.0-2	0.0-0	0	1	0	0	1
Connecticut <sup>3</sup>	3	2	5	1.0-2	0.0-0	0	0	0	0	1
Middle Tennessee <sup>4</sup>	0	1	1	0.5-3	0.0-0	0	0	0	0	0
North Carolina⁵	1	1	2	0.5-0	0.0-0	0	1	0	0	1
Georgia Tech										
Florida State										
SMU										
Miami										
NC State										
Virginia Tech										
Wake Forest										

Year	G/GS	Solo	Ast	Total	TFL	QBS	INT	PBU	CF	FR	QBH
2021	3/0	1	4	5	1.0-1	0.0-0	0	0	0	0	0
2022	10/0	2	3	5	0.5-1	0.5-1	0	0	0	0	0
2023	13/0	10	16	26	2.0-6	1.5-4	0	2	1	0	3
2024	5/5	5	8	13	4.5-16	1.0-7	0	2	0	0	4
Total	31/5	18	31	49	7.0-24	3.0-12	0	4	1	0	7

Wake Forest



Year	G/GS	Rec	Yards	Avg.	TD	Lg
2019	4/0	0	0	0.00	0	0
2021	13/7	11	114	10.36	0	14
2022	12/9	30	558	18.60	4	61
2023	9/7	29	391	13.48	4	68
2024	5/0	4	34	8.50	0	13
Total	43/23	74	1,097	14.82	8	68

**NOTE:** Played the 2019, 2020, 2021, 2022 and 2023 seasons at Old Dominion

Elon

Northwestern

Middle Tennessee

North Carolina

Georgia Tech Florida State SMU Miami NC State Virginia Tech Wake Forest

Connecticut



Jeremian Ha	SIEY TE							
2023								
Opponent	Rec	Yds	Lg	TD	Rush	Yds	Lg	TD
Clemson	0	0	0	0	0	0	0	0
Lafayette	0	0	0	0	0	0	0	0
Northwestern	0	0	0	0	0	0	0	0
Connecticut	1	5	5	0	0	0	0	0
Notre Dame	0	0	0	0	0	0	0	0
NC State <sup>1</sup>	2	29	21	1	0	0	0	0
Florida State <sup>2</sup>	1	12	12	0	0	0	0	0
Louisville <sup>3</sup>	0	0	0	0	0	0	0	0
Wake Forest <sup>4</sup>	0	0	0	0	0	0	0	0
North Carolina⁵	0	0	0	0	0	0	0	0
Virginia	0	0	0	0	0	0	0	0
Pittsburgh		- DNP -						
Troy	1	6	6	0	0	0	0	0

2024									
Opponent	Rec	Yds	Lg	TD	Rush	Yds	Lg	TD	
Elon <sup>6</sup>	2	8	7	1	0	0	0	0	
Northwestern <sup>7</sup>	1	3	3	0	0	0	0	0	
Connecticut		-DNP-							
Middle Tennessee		-DNP-							
North Carolina		-DNP-							
Georgia Tech									
Florida State									
SMU									
Miami									
NC State									
Virginia Tech									
Wake Forest									

<b>Year</b> 2022	<b>G/GS</b> 4/0	Rec 0	<b>Yards</b> 0	<b>Avg.</b> 0.00	<b>TD</b> 0	<b>Lg</b> 0
2023	12/5	5	52	10.40	1	21
2024	2/2	3	11	3.67	1	7
Total	18/7	8	63	7.88	2	21

## Alex Howard LB

Solo	Ast	Total	TFL	QBS	INT	PBU	CF	FR	QBH	
0	0	0	0.0	0.0	0	0	0	0	0	
1	2	3	0.0	0.0	0	0	0	0	0	
0	0	0	0.0	0.0	0	0	0	0	0	
0	0	0	0.0	0.0	0	0	0	0	0	
4	0	4	0.0	0.0	0	0	0	0	0	
0	1	1	0.0	0.0	0	0	0	0	0	
2	0	2	0.0	0.0	0	0	0	0	0	
	50lo 0 1	Solo Ast 0 0 1 2 0 0 0 0	Solo         Ast         Total           0         0         0           1         2         3           0         0         0           0         0         0	Solo         Ast         Total         TFL           0         0         0.0           1         2         3         0.0           0         0         0         0.0           0         0         0         0.0           4         0         4         0.0           0         1         1         0.0	Solo         Ast         Total         TFL         QBS           0         0         0.0         0.0           1         2         3         0.0         0.0           0         0         0.0         0.0         0.0           0         0         0         0.0         0.0           4         0         4         0.0         0.0           0         1         1         0.0         0.0	Solo         Ast         Total         TFL         QBS         INT           0         0         0.0         0.0         0         0           1         2         3         0.0         0.0         0         0           0         0         0         0.0         0.0         0         0         0           0         0         0         0.0         0.0         0         0         0           4         0         4         0.0         0.0         0         0           0         1         1         0.0         0.0         0         0	Solo         Ast         Total         TFL         QBS         INT         PBU           0         0         0         0.0         0.0         0         0           1         2         3         0.0         0.0         0         0           0         0         0         0.0         0.0         0         0           0         0         0         0.0         0         0         0           4         0         4         0.0         0.0         0         0           0         1         1         0.0         0.0         0         0	Solo         Ast         Total         TFL         QBS         INT         PBU         CF           0         0         0         0.0         0.0         0         0         0           1         2         3         0.0         0.0         0         0         0           0         0         0         0.0         0.0         0         0         0           0         0         0         0         0         0         0         0           4         0         4         0.0         0.0         0         0         0           0         1         1         0.0         0.0         0         0         0	Solo         Ast         Total         TFL         QBS         INT         PBU         CF         FR           0         0         0         0.0         0.0         0         0         0         0           1         2         3         0.0         0.0         0         0         0         0           0         0         0         0.0         0.0         0         0         0         0           0         0         0         0         0         0         0         0         0           4         0         4         0.0         0.0         0         0         0         0           0         1         1         0.0         0.0         0         0         0         0	Solo         Ast         Total         TFL         QBS         INT         PBU         CF         FR         QBH           0         0         0         0.0         0.0         0         0         0         0         0           1         2         3         0.0         0.0         0 <td< td=""></td<>

2021											
Opponent	Solo	Ast	Total	TFL	QBS	INT	PBU	CF	FR	QBH	
Incarnate Wood	1	0	1	0.0	0.0	0	0	0	0	0	
Michigan State	1	2	3	0.0	0.0	0	0	0	0	0	
Western Illinois	0	0	0	0.0	0.0	0	0	0	0	0	
Northern Iowa	1	1	2	0.0	0.0	0	0	0	0	0	
Missouri State	0	0	0	0.0	0.0	0	0	0	0	0	
Indiana State	0	0	0	0.0	0.0	0	0	0	0	0	
South Dakota State	3	2	5	1.5	0.0	0	0	0	0	0	
North Dakota	1	1	2	0.0	0.0	0	0	0	0	0	
North Dakota State	4	2	6	1.0	0.0	0	0	0	0	0	
Southern Illinois	3	0	3	0.0	0.0	0	0	0	0	0	

2022											
Opponent	Solo	Ast	Total	TFL	QBS	INT	PBU	CF	FR	QBH	
Duquesne		– DNP –	-								
Dayton <sup>1</sup>	0	2	2	0.0	0.0	0	0	0	0	0	
Kentucky	0	2	2	0.5	0.5	0	0	0	0	0	
North Dakota State	0	0	0	0.0	0.0	0	0	0	0	0	
North Dakota	0	0	0	0.0	0.0	0	0	0	0	0	
Indiana State	3	0	3	1.0	0.0	0	0	0	0	1	
Western Illinois	2	0	2	0.0	0.0	0	0	0	1	0	
South Dakota <sup>1</sup>	3	2	5	0.0	0.0	0	1	0	0	0	
Illinois State <sup>2</sup>	3	8	11	0.0	0.0	0	1	0	1	1	
Missouri State <sup>3</sup>	3	2	5	0.0	0.0	0	0	1	0	0	
Southern Illinois	4	0	4	2.0	1.0	0	0	0	0	0	

Opponent	Solo	Ast	Total	TFL	QBS	INT	PBU	CF	FR	QBH
Valparaiso <sup>4</sup>	8	1	9	3.0	2.0	0	0	0	0	0
Ohio State <sup>5</sup>	5	0	5	1.0	1.0	0	1	0	0	0
Robert Morris <sup>6</sup>	2	5	7	0.5	0.0	0	0	0	0	0
Northern Iowa <sup>7</sup>	1	5	6	0.0	0.0	0	0	0	0	0
Southern Illinois <sup>8</sup>	3	2	5	0.5	0.5	0	1	0	0	0
South Dakota <sup>9</sup>	2	4	6	0.0	0.0	0	0	0	0	0
Illinois State <sup>10</sup>	6	3	9	2.0	0.0	0	0	0	0	0
Missouri State <sup>11</sup>	4	3	7	0.5	0.0	0	0	0	0	0
Indiana State <sup>12</sup>	1	3	4	0.0	0.0	0	0	0	0	0
South Dakota Stat	e <sup>13</sup> 1	3	4	0.0	0.0	0	0	0	0	0
Murray State <sup>14</sup>	3	1	4	0.0	0.0	0	0	0	0	0
Duquesne <sup>15</sup>	3	2	5	1.0	0.0	0	0	0	0	1
Villanova <sup>16</sup>	5	0	5	1.0	0.0	1	0	0	0	0

2024										
Opponent	Solo	Ast	Total	TFL	QBS	INT	PBU	CF	FR	QBH
Elon <sup>17</sup>	1	6	7	2.0-7	1.0-5	0	0	0	0	0
Northwestern18	8	6	14	2.5-4	0.0-0	0	0	0	0	0
Connecticut <sup>19</sup>	2	5	7	0.5-2	0.5-2	0	0	0	0	0
Middle Tennessee <sup>2</sup>	0 6	2	8	3.5-14	1.5-7	0	0	0	0	1
North Carolina <sup>21</sup>	1	1	2	0.0-0	0.0-0	0	0	0	0	0
Georgia Tech										
Florida State										
64 41 I										

Year	G/GS	Solo	Ast	Total	TFL	QBS	INT	PBU	CF	FR	QBH	
2020	7/0	7	3	10	0.0	0.0	0	0	0	0	0	
2021	10/0	14	8	22	2.5	0.0	0	0	0	0	0	
2022	10/3	18	16	34	3.5	1.5	0	2	1	2	2	
2023	13/13	44	32	76	9.5	3.5	1	2	0	0	1	
2024	5/5	18	20	38	8.5	3.0	0	0	0	0	1	
Total	45/21	101	79	180	24.0	8.0	1	4	1	2	4	

**NOTE:** Played the 2019, 2020, 2021, 2022, and 2023 seasons at Youngstown State

2023	es rb							
Opponent	Rush	Yds	Lg	TD	Rec	Yds	Lg	TD
Clemson	0	0	0	0	0	0	0	0
Lafayette	9	33	9	0	0	0	0	0
Northwestern	4	22	15	1	0	0	0	0
Connecticut	5	9	4	0	0	0	0	0
Notre Dame	1	2	2	0	0	0	0	0
NC State	0	0	0	0	0	0	0	0
Florida State	1	5	5	0	0	0	0	0
Louisville	0	0	0	0	0	0	0	0
Wake Forest	0	0	0	0	0	0	0	0
North Carolina <sup>1</sup>	0	0	0	0	0	0	0	0
Virginia	0	0	0	0	0	0	0	0
Pittsburgh	0	0	0	0	0	0	0	0
Troy	0	0	0	0	0	0	0	0

2024								
Opponent	Rush	Yds	Lg	TD	Rec	Yds	Lg	TD
Elon	3	15	9	0	1	9	9	0
Northwestern	5	15	4	0	0	0	0	0
Connecticut	12	40	20	0	0	0	0	0
Middle Tennessee	7	18	7	1	0	0	0	0
North Carolina	6	43	20	1	1	13	13	0
Georgia Tech								
Florida State								
SMU								
Miami								
NC State								
Virginia Tech								
Wake Forest								

Opponent	KOR	Yds	Lg	TD	PR	Yds	Lg	TD	
Elon	0	0	0	0	0	0	0	0	
Northwestern	3	49	21	0	0	0	0	0	
Connecticut	0	0	0	0	0	0	0	0	
Middle Tennesee	3	66	25	0	0	0	0	0	
North Carolina	1	20	20	0	0	0	0	0	
Georgia Tech									
Florida State									
SMU									
Miami									
NC State									
Virginia Tech									
Wake Forest									

Year	G/GS	Rush	Yards	Avg.	TD	Lg	
2023	13/1	20	71	3.55	1	15	
2024	5/0	33	131	3.97	2	20	
Total	18/1	53	202	3.81	3	20	
Year	G/GS	Rec	Yards	Avg.	TD	Lg	
2023	13/1	0	0	0	0	0	
2024	5/0	2	22	11.00	0	13	
Total	18/1	2	22	11.00	0	13	
Year	G/GS	KOR	Yards	Avg.	TD	Lg	
2023	13/0	4	88	22.00	0	25	
2024	5/0	7	135	19.29	0	25	
Total	18/0	11	223	20.27	0	25	

2023	oftis Q								
Opponent	C-A	Pct.	Yds	TD-INT	Lg	Rush	Yds	Lg	TD
Clemson		- DNP -							
Lafayette	0-0	.000	0	0-0	0	0	0	0	C
Northwestern		- DNP -							
Connecticut	0-0	.000	0	0-0	0	0	0	0	C
Notre Dame		- DNP -							
NC State		- DNP -							
Florida State		- DNP -							
Louisville	3-5	.600	30	0-0	15	0	0	0	C
Wake Forest <sup>1</sup>	7-19	.368	86	1-1	29	8	17	8	C
North Carolina <sup>2</sup>	16-28	.571	189	3-0	30	6	8	7	1
Virginia <sup>3</sup>	26-45	.577	270	2-1	34	2	-5	1	C
Pittsburgh <sup>4</sup>	20-37	.551	248	2-1	46	2	4	2	C
Troy <sup>5</sup>	19-29	.424	183	0-1	28	2	0	0	C

2024									
Opponent	C-A	Pct.	Yds	TD-INT	Lg	Rush	Yds	Lg	TD
Elon		-DNP-							
Northwestern		-DNP-							
Connecticut		-DNP-							
Middle Tennessee		-DNP-							
North Carolina		-DNP-							
Georgia Tech									
Florida State									
SMU									
Miami									
NC State									
Virginia Tech									
Wake Forest									

Year	G/GS	Comp	Att	Pct.	Yards	TD	INT	Lg
2023	8/5	91	163	.558	1006	8	4	46
2024	0/0	0	0	.000	0	0	0	0
Total	8/5	91	163	.558	1006	8	4	46
Year	G/GS	Rush	Yards	Avg.	TD	Lg		
Year 2023	<b>G/GS</b> 8/5	Rush 20	Yards 24	<b>Avg.</b> 1.20	<b>TD</b> 1	Lg 7		
				•		<b>Lg</b> 7		
2023	8/5	20	24	1.20	1	7		

Jaquez Mo	Ore pp								
2021	OI C RD								
Opponent	Rush	Yds	۱a	TD		Rec	Yds	۱a	TD
Charlotte	0	0	<b>Lg</b> 0	0		0	0	Lg 0	0
-		0							
North Carolina A&			0	0		0	0	0	0
Northwestern	0	0	0			0	0	0	0
Kansas	0	0	0	0		0	0	0	0
North Carolina	0	0	0	0		0	0	0	0
Georgia Tech	0	0	0	0		0	0	0	0
Virginia	4	9	5	0		0	0	0	0
Wake Forest	0	0	0	0		0	0	0	0
Pittsburgh	0	0	0	0		0	0	0	0
Virginia Tech	1	3	3	0		0	0	0	0
Louisville	0	0	0	0		0	0	0	0
Miami		— DNP —	-						
2022									
Opponent	Rush	Yds	Lg	TD		Rec	Yds	Lg	TD
Temple	7	25	12	0		0	0	Ő	0
Northwestern	4	9	3	0		0	0	0	0
North Carolina A&		55	42	0		0	0	0	0
Kansas	. 4	- DNP -	74	U		U	U	J	U
	2		FC	1			0		
Virginia	3	67	59	1		0	0	0	0
Georgia Tech	12	59	21	0		1	7	7	0
North Carolina	7	36	13	1		0	0	0	0
Miami	6	63	31	0		2	15	10	0
Boston College	15	82	24	2		1	23	23	0
Virginia Tech	3	7	5	0		1	3	3	0
Pittsburgh		- DNP -							
Wake Forest	6	62	24	0		1	1	1	0
UCF	12	43	14	1		1	32	32	0
2023									
Opponent	Rush	Yds	Lg	TD		Rec	Yds	Lg	TD
Clemson	8	43	21	1		1	28	<b>28</b>	0
				1		1			0
Lafayette	10	72	39				18	18	
Northwestern	10	61	19	0		0	0	0	0
Connecticut	7	8	5	0		0	0	0	0
Notre Dame	7	51	34	0		1	5	5	0
NC State	11	45	16	0		0	0	0	0
Florida State	16	110	52	1		0	0	0	0
Louisville	6	15	6	0		0	0	0	0
Wake Forest	11	76	32	1		1	13	13	0
North Carolina <sup>1</sup>	2	10	5	0		0	0	0	0
Virginia	9	100	58	1		0	0	0	0
Pittsburgh	5	11	4	1		0	0	0	0
	14	74	18	0		0	0	0	0
Troy	14	74	10			U	U	0	U
2024									
Opponent	Rush	Yds	Lg	TD		Rec	Yds	Lg	TD
Elon <sup>2</sup>	10	24	7	1		1	5	5	0
Northwestern <sup>3</sup>	3	11	8	0		0	0	0	0
Connecticut		-DNP-							
Middle Tennessee		-DNP-				_			
North Carolina	1	0	0	0		0	0	0	0
Georgia Tech									
Florida State									
SMU									
Miami									
NC State									
Virginia Tech									
Wake Forest									
Year G	/GS	Rush		Yards	Avg.		TD	Lg	
2021 1	1/0	5		12	2.40		0	5	
	1/0	79		508	6.43		5	59	
	3/1	116		675	5.82		6	58	
	3/2 9/2	214		35	2.50		1 12	8 <b>59</b>	
Total 3	8/3	214		1,230	5.75		12	59	
Year G	/GS	Rec		Yards	Avg.		TD	Lg	
	1/0	0		0	-		0	0	
		7		81	11.57		0	32	
	1/0								
	3/1	4		64	16.00		0	28	
2024	3/2	1		5	5.00		0	5	
Total 3	8/3	12		150	12.50		0	32	

Dordan Moore was     Dordan Moore     Dordan Moore										
Component		ore w	R							14 14
Chancite		C-A	Pct.	Yds	TD-INT	Lg	Rush	Yds	Lg	TD
Northwestern	• • •		-		0-0	_			_	
Name	North Carolina A	&T 1-4	.250	-4	0-0	-4	3	18	11	1
North Carolina   0-0   - 0   0-0   - 4   -3   5   0			1.000			36				
Secretia Fech   O-O   -   O   O-O   -   1   -1   -1										
Virginia   0-0   - 0   0-0   - 1   3   3   3   0     Pittsburgh										
Wake Forest   O.O   - O   O.O   - O   O.O   O.										
Pittsburgh	_									
Virginia Tech   6-12   5.00   63   1-0   28   17   113   40   1     Miami					0 0			- 0		
Double   1-2   500   0   0-0   0   1   4   4   0   0   Miami				63	1-0	28	17	113	40	1
Northwestern										
Deponent	Miami		— DNP —							
Deponent										
Temple		_								
North Mostern				_					_	
North Carolina A&T   5   37										
Sansas										
Virginia										
Seerigia Tech*   3										
North Carolina*										
Milamis										
Boston College?   3   36   27   0   0   0   0   0   0   0										
Virginia Tech*   3   37   18   0   0   0   0   0   0   0   0   0										
Wake Forest <sup>30</sup>   8   76   30   1   0   0   0   0   0     UCF <sup>11</sup>   3   13   8   0   0   0   0   0   0     UCF <sup>11</sup>   3   13   8   0   0   0   0   0   0     Opponent   Rec   Yds   Lg   TD   Rush   Yds   Lg   TD     Clemson <sup>12</sup>   3   20   19   0   0   0   0   0   0     Lafayette <sup>13</sup>   4   84   49   1   0   0   0   0   0     Northwestern <sup>14</sup>   5   56   25   0   0   0   0   0   0     Connecticut <sup>15</sup>   8   86   22   1   0   0   0   0   0     Notre Dame <sup>16</sup>   4   67   27   1   0   0   0   0   0     Notre Dame <sup>16</sup>   4   67   27   1   0   0   0   0   0     Notre Dame <sup>16</sup>   4   67   27   1   0   0   0   0   0     Notre Dame <sup>16</sup>   4   67   27   1   0   0   0   0   0     Notre Dame <sup>16</sup>   6   92   47   0   0   0   0   0   0     Wake Forest <sup>20</sup>   3   43   29   1   0   0   0   0   0     Wake Forest <sup>20</sup>   3   43   29   1   0   0   0   0   0     North Carolina <sup>21</sup>   6   88   30   3   3   1   3   0     Nirginia <sup>22</sup>   9   117   33   0   1   1   1   0     Pittsburgh <sup>23</sup>   8   106   31   1   0   0   0   0   0     Troy <sup>24</sup>   3   41   24   0   0   0   0   0   0		3		18	0		0	0	0	0
CF11   3   13   8   0   0   0   0   0   0   0   0   0	Pittsburgh <sup>9</sup>	14	199	49	1		0	0	0	0
Component   Rec   Yds   Lg   TD   Rush   Yds   Lg   TD	Wake Forest <sup>10</sup>	8	76	30	1		0	0	0	0
Clemson12	UCF <sup>11</sup>	3	13	8	0		0	0	0	0
Clemson12										
Clemson    2		D	V-I-		TD		Decelo	V-I-		TD
Lafayette <sup>13</sup>									_	
Northwestern										
Connecticut**  S										
Notre Dame   16										
NC State <sup>17</sup>	_									
Florida State   18										
Wake Forest***										
North Carolina <sup>21</sup>		6	92	47	0		0	0	0	0
New York   Section   Sec	Wake Forest <sup>20</sup>	3	43	29	1		0	0	0	0
Pittsburgh <sup>23</sup>	North Carolina <sup>21</sup>	6	88	30	3		3	1	3	0
Troy  <sup>24</sup>   3										
Northwestern   Florida   State   SMU										
Component   Rec   Yds   Lg   TD	Troy <sup>24</sup>	3	41	24	0		0	0	0	0
Component   Rec   Yds   Lg   TD	2024									
Flore		Poc	Vdc	lα	TD		Puch	Vdc	lα	TD
Northwestern <sup>26</sup>										
Connecticut*27   5   73   45   1   0   0   0   0   0   Middle Tennessee*   1   34   34   1   0   0   0   0   0   0   O   North Carolina*   2   4   80   43   0   0   0   0   0   0   O   O   O   Georgia Tech										
Middle Tennessee   1										
North Carolina <sup>29</sup>										
Florida State SMU Miami NC State Virginia Tech Wake Forest  Year G/GS Rec Yards Avg. TD Lg 2021 10/0 0 0 0.00 0 0 2022 13/11 60 656 10.93 5 52 2023 13/13 62 835 13.47 8 49 2024 5/5 28 420 15.00 3 47  Total 41/29 150 1,911 12.74 16 52  Year G/GS Comp Att Pct. Yards TD INT Lg 2021 10/0 9 19 .474 95 1 0 36 2022 13/11 0 0 - 0 0 0 0 0 2023 13/13 0 0 - 0 0 0 0 2023 13/13 0 0 - 0 0 0 0 2023 13/13 0 0 0 - 0 0 0 0 2024 5/5 0 0 0.000 0 0 0 2024 5/5 0 0 0.000 0 0 0 2024 5/5 0 0 4.74 95 1 0 36  Year G/GS Rush Yards Avg. TD Lg 2021 10/0 44 221 5.02 3 40 2022 13/11 4 33 8.25 0 12 2023 13/11 4 33 8.25 0 12 2023 13/11 4 33 8.25 0 12 2023 13/13 4 2 0.55 0 3 2024 5/5 0 0 0 0.000 0 0	North Carolina <sup>29</sup>	4	80	43	0		0	0	0	0
NC State   Virginia Tech   Wake Forest   Virginia Tech   Vir	Georgia Tech									
NC State   Virginia Tech   Wake Forest     Virginia Tech   V										
NC State   Virginia Tech   Wake Forest     Vards   Avg.   TD   Lg   Lg   Lg   Lg   Lg   Lg   Lg   L										
Virginia Tech           Wake Forest         Yards         Avg.         TD         Lg           2021         10/0         0         0         0.00         0         0           2022         13/11         60         656         10.93         5         52           2023         13/13         62         835         13.47         8         49           2024         5/5         28         420         15.00         3         47           Total         41/29         150         1,911         12.74         16         52           Year         G/GS         Comp         Att         Pct.         Yards         TD         INT         Lg           2021         10/0         9         19         .474         95         1         0         36           2022         13/11         0         0         -         0         0         0         0           2023         13/13         0         0         -         0         0         0         0           2024         5/5         0         0         .000         0         0         0         0										
Year         G/GS         Rec         Yards         Avg.         TD         Lg           2021         10/0         0         0         0.00         0         0           2022         13/11         60         656         10.93         5         52           2023         13/13         62         835         13.47         8         49           2024         5/5         28         420         15.00         3         47           Total         41/29         150         1,911         12.74         16         52           Year         G/GS         Comp         Att         Pct.         Yards         TD         INT         Lg           2021         10/0         9         19         .474         95         1         0         36           2022         13/11         0         0         -         0         0         0         0           2023         13/13         0         0         -         0         0         0         0           2024         5/5         0         0         .000         0         0         0         0           Total										
Year         G/GS         Rec         Yards         Avg.         TD         Lg           2021         10/0         0         0         0.00         0         0           2022         13/11         60         656         10.93         5         52           2023         13/13         62         835         13.47         8         49           2024         5/5         28         420         15.00         3         47           Total         41/29         150         1,911         12.74         16         52           Year         G/GS         Comp         Att         Pct.         Yards         TD         INT         Lg           2021         10/0         9         19         .474         95         1         0         36           2022         13/11         0         0         -         0         0         0         0           2023         13/13         0         0         -         0         0         0         0         0         0         0         0         0         0         0         0         0         0         0         0         0 <td></td>										
2021         10/0         0         0         0.00         0         0           2022         13/11         60         656         10.93         5         52           2023         13/13         62         835         13.47         8         49           2024         5/5         28         420         15.00         3         47           Total         41/29         150         1,911         12.74         16         52           Year         G/GS         Comp         Att         Pct.         Yards         TD         INT         Lg           2021         10/0         9         19         .474         95         1         0         36           2022         13/11         0         0         -         0         0         0         0           2023         13/13         0         0         -         0         0         0         0           2024         5/5         0         0         .000         0         0         0         0           Total         41/29         9         19         .474         95         1         0         36	wake i diest									
2021         10/0         0         0         0.00         0         0           2022         13/11         60         656         10.93         5         52           2023         13/13         62         835         13.47         8         49           2024         5/5         28         420         15.00         3         47           Total         41/29         150         1,911         12.74         16         52           Year         G/GS         Comp         Att         Pct.         Yards         TD         INT         Lg           2021         10/0         9         19         .474         95         1         0         36           2022         13/11         0         0         -         0         0         0         0           2023         13/13         0         0         -         0         0         0         0           2024         5/5         0         0         .000         0         0         0         0           Total         41/29         9         19         .474         95         1         0         36	Year	G/GS	Rec	٧	ards	Avg.	TD	Lg		
2022         13/11         60         656         10.93         5         52           2023         13/13         62         835         13.47         8         49           2024         5/5         28         420         15.00         3         47           Total         41/29         150         1,911         12.74         16         52           Year         G/GS         Comp         Att         Pct.         Yards         TD         INT         Lg           2021         10/0         9         19         .474         95         1         0         36           2022         13/11         0         0         -         0         0         0         0           2023         13/13         0         0         -         0         0         0         0           2024         5/5         0         0         .000         0         0         0         0           Total         41/29         9         19         .474         95         1         0         36           Year         G/GS         Rush         Yards         Avg.         TD         Lg		-,								
2024         5/5         28         420         15.00         3         47           Total         41/29         150         1,911         12.74         16         52           Year         G/GS         Comp         Att         Pct.         Yards         TD         INT         Lg           2021         10/0         9         19         .474         95         1         0         36           2022         13/11         0         0         -         0         0         0         0           2023         13/13         0         0         -         0         0         0         0           2024         5/5         0         0         .000         0         0         0         0           Total         41/29         9         19         .474         95         1         0         36           Year         G/GS         Rush         Yards         Avg.         TD         Lg           2021         10/0         44         221         5.02         3         40           2022         13/11         4         33         8.25         0         12 <td></td>										
Total         41/29         150         1,911         12.74         16         52           Year         G/GS         Comp         Att         Pct.         Yards         TD         INT         Lg           2021         10/0         9         19         .474         95         1         0         36           2022         13/11         0         0         -         0         0         0         0           2023         13/13         0         0         -         0         0         0         0           2024         5/5         0         0         .000         0         0         0         0           Total         41/29         9         19         .474         95         1         0         36           Year         G/GS         Rush         Yards         Avg.         TD         Lg           2021         10/0         44         221         5.02         3         40           2022         13/11         4         33         8.25         0         12           2023         13/13         4         2         0.50         0         3	2023	13/13	62		835	13.47	8	49		
Year         G/GS         Comp         Att         Pct.         Yards         TD         INT         Lg           2021         10/0         9         19         .474         95         1         0         36           2022         13/11         0         0         -         0         0         0         0           2023         13/13         0         0         -         0         0         0         0         0           2024         5/5         0         0         .000         0         0         0         0         0           Total         41/29         9         19         .474         95         1         0         36           Year         G/GS         Rush         Yards         Avg.         TD         Lg         Lg         2021         10/0         44         221         5.02         3         40         2022         13/11         4         33         8.25         0         12         2023         13/13         4         2         0.50         0         3         3         2024         5/5         0         0         0         0         0         0										
2021         10/0         9         19         .474         95         1         0         36           2022         13/11         0         0         -         0         0         0         0           2023         13/13         0         0         -         0<	Total	41/29	150	1	,911	12.74	16	52		
2021         10/0         9         19         .474         95         1         0         36           2022         13/11         0         0         -         0         0         0         0           2023         13/13         0         0         -         0<	Voor	G/GS	Comn		Δ <del>H</del>	Dct	Vards	TD	INT	lσ
2022         13/11         0         0         -         0         0         0         0           2023         13/13         0         0         -         0         0         0         0           2024         5/5         0         0         .000         0         0         0         0           Total         41/29         9         19         .474         95         1         0         36           Year         G/GS         Rush         Yards         Avg.         TD         Lg         Lg         2021         10/0         44         221         5.02         3         40         40         2022         13/11         4         33         8.25         0         12 <td></td>										
2023         13/13         0         0         -         0         0         0         0           2024         5/5         0         0         .000         0         0         0         0         0           Total         41/29         9         19         .474         95         1         0         36           Year         G/GS         Rush         Yards         Avg.         TD         Lg         2021         10/0         44         221         5.02         3         40           2022         13/11         4         33         8.25         0         12           2023         13/13         4         2         0.50         0         3           2024         5/5         0         0         0.00         0         0										
2024         5/5         0         0         .000         0         0         0         0         0           Total         41/29         9         19         .474         95         1         0         36           Year         G/GS         Rush         Yards         Avg.         TD         Lg           2021         10/0         44         221         5.02         3         40           2022         13/11         4         33         8.25         0         12           2023         13/13         4         2         0.50         0         3           2024         5/5         0         0         0.00         0         0										
Year         G/GS         Rush         Yards         Avg.         TD         Lg           2021         10/0         44         221         5.02         3         40           2022         13/11         4         33         8.25         0         12           2023         13/13         4         2         0.50         0         3           2024         5/5         0         0         0.00         0         0	2024	5/5	0		0		0	0	0	0
2021         10/0         44         221         5.02         3         40           2022         13/11         4         33         8.25         0         12           2023         13/13         4         2         0.50         0         3           2024         5/5         0         0         0.00         0         0	Total	41/29	9		19	.474	95	1	0	36
2021         10/0         44         221         5.02         3         40           2022         13/11         4         33         8.25         0         12           2023         13/13         4         2         0.50         0         3           2024         5/5         0         0         0.00         0         0	Year	G/GS	Rush	v	ards	Ave.	TD	Lø		
2022     13/11     4     33     8.25     0     12       2023     13/13     4     2     0.50     0     3       2024     5/5     0     0     0.00     0     0										
2023         13/13         4         2         0.50         0         3           2024         5/5         0         0         0.00         0         0			4							
	2023	13/13			2	0.50				
lotal 41/29 52 256 4.92 3 40										
	iotai	41/29	52		<b>25</b> 6	4.92	3	40		

			NY -								
Terry Moore	2 S										
2022											
Opponent	Rush	Yds	Lg	TD		- 1	Rec	١	/ds	Lg	TD
Temple		- DNP -									
Northwestern		- DNP -									
North Carolina A&T		- DNP -									
Kansas	0	0	0	0			0		0	0	0
Virginia	2	6	4	0			0		0	0	0
Georgia Tech	5	30	11	0			1		3	3	0
North Carolina	5	42	17	0			2		15	15	0
Miami	10	30	9	0			0		0	0	0
Boston College	1	4	4	0			0		0	0	0
Virginia Tech		- DNP -									
Pittsburgh		- DNP -									
Wake Forest	0	0	0	0			0		0	0	0
UCF	6	16	6	0			1		8	8	0
2023											
Opponent	Solo	Ast	Total	TFL	QBS	INT	PB	U	CF	FR	QBH
Clemson	1	0	1	0.0-0	0.0-0	0	0		0	0	0
Lafayette <sup>1</sup>	3	1	4	1.0-1	0.0-0	0	0		0	0	0
Northwestern	1	1	2	0.0-0	0.0-0	0	0		0	0	0
Connecticut	2	1	3	0.0-0	0.0-0	0	0		0	0	0
Notre Dame	0	2	2	0.0-0	0.0-0	0	1		0	0	0

0.5-5

0.0-0

1.0-5

1.0-7

0.0-0

0.0-0

11

0

- DNP

G/GS Solo Ast Total TFL

0

0.5-5

0.0-0

1.0-5

1.0-7

0.0-0

0.0-0

0

0 0

0

QBS INT PBU CF FR QBH

0

0 0

0

Troy	0	0	0	0.0-0	0.0-0	0	0	0	0	1
2024										
Opponent	Solo	Ast	Total	TFL	QBS	INT	PBU	CF	FR	QBH
Elon <sup>7</sup>	4	1	5	0.0-0	0.0-0	0	0	0	0	0
Northwestern <sup>8</sup>	1	1	2	1.0-5	0.0-0	1	1	1	0	0
Connecticut <sup>9</sup>	3	1	4	0.0-0	0.0-0	1	1	0	0	0
Middle Tennessee <sup>10</sup>	6	0	6	1.0-4	0.0-0	0	0	0	0	0
North Carolina <sup>11</sup>	7	3	10	1.0-1	0.0-0	0	0	0	0	0
Georgia Tech										
Florida State										
SMU										
Miami										
NC State										
Virginia Tech										
Wake Forest										

2022	8/0	1	1	2	0.0-0	0.0-0	0	0	0	1	0
2023	12/6	21	22	43	3.5-18	2.5-17	0	2	0	0	2
2024	5/5	21	6	27	3.0-10	0.0-0	2	2	1	0	0
Total	25/11	43	29	72	6.5-28	2.5-17	2	4	1	1	2
Year	G/GS		Rush	١	/ards	Avg.		TE	)	Lg	
2022	8/0		29		128	4.41		0		17	
2023	12/6		0		0	0.00		0		0	
2024	5/5		0		0	0.00		0		0	
Total	25/11		29		128	4.41		0		17	
Year	G/GS		Rec	١	/ards	Avg.		TE	)	Lg	
2022	8/0		4		26	6.50		0		15	
2023	12/6		1		11	11.00		0		11	
2024	5/5		0		0	0.00		0		0	

7.40

**NOTE:** Moved to safety following the 2022 season

25/11

<b>Nick Morris</b>	Jr.	LB								
2022										
Opponent	Solo	Ast	Total	TFL	QBS	INT	PBU	CF	FR	QBH
Temple	1	2	3	0.0-0	0.0-0	0	0	0	0	0
Northwestern	0	0	0	0.0-0	0.0-0	0	0	0	0	0
North Carolina A&T	2	5	7	0.5-1	0.0-0	0	0	0	0	0
Kansas	0	0	0	0.0-0	0.0-0	0	0	0	0	0
Virginia	0	1	1	0.0-0	0.0-0	0	0	0	0	0
Georgia Tech	1	1	2	0.0-0	0.0-0	0	0	0	0	0
North Carolina		- DNP -								
Miami		- DNP -								
Boston College		- DNP -								
Virginia Tech		- DNP -								
Pittsburgh		- DNP -								
Wake Forest		- DNP -								
UCF		- DNP -								

Solo	Ast	Total	TFL	QBS	INT	PBU	CF	FR	QBH
0	3	3	0.0-0	0.0-0	0	0	0	0	0
1	4	5	0.0-0	0.0-0	0	0	0	0	0
1	2	3	0.0-0	0.0-0	0	0	0	0	0
6	2	8	0.0-0	0.0-0	0	0	0	1	0
0	1	1	0.0-0	0.0-0	0	0	0	0	0
0	0	0	0.0-0	0.0-0	0	0	0	0	0
0	0	0	0.0-0	0.0-0	0	0	0	0	0
1	0	1	0.0-0	0.0-0	0	0	0	0	0
4	7	11	0.5-1	0.0-0	0	0	0	0	0
6	2	8	1.0-3	1.0-3	0	0	0	0	0
2	5	7	0.0-0	0.0-0	0	0	0	0	0
5	7	12	0.5-1	0.0-0	0	0	0	0	0
0	2	2	0.0-0	0.0-0	0	0	0	0	0
	0 1 1 6 0 0 0 1 4 6 2	0 3 1 4 1 2 6 2 0 1 0 0 1 0 4 7 6 2 2 5 5 7	0     3     3       1     4     5       1     2     3       6     2     8       0     1     1       0     0     0       0     0     0       1     0     1       4     7     11       6     2     8       2     5     7       5     7     12	0         3         3         0.0-0           1         4         5         0.0-0           1         2         3         0.0-0           6         2         8         0.0-0           0         1         1         0.0-0           0         0         0.0-0         0           0         0         0.0-0         0           1         0         1         0.0-0           4         7         11         0.5-1           6         2         8         1.0-3           2         5         7         0.0-0           5         7         12         0.5-1	0         3         3         0.0-0         0.0-0           1         4         5         0.0-0         0.0-0           1         2         3         0.0-0         0.0-0           6         2         8         0.0-0         0.0-0           0         1         1         0.0-0         0.0-0           0         0         0.0-0         0.0-0         0.0-0           0         0         0.0-0         0.0-0         0.0-0           1         0         1         0.0-0         0.0-0           4         7         11         0.5-1         0.0-0           6         2         8         1.0-3         1.0-3           2         5         7         0.0-0         0.0-0           5         7         12         0.5-1         0.0-0	0         3         3         0.0-0         0.0-0         0           1         4         5         0.0-0         0.0-0         0           1         2         3         0.0-0         0.0-0         0           6         2         8         0.0-0         0.0-0         0           0         1         1         0.0-0         0.0-0         0           0         0         0         0.0-0         0.0-0         0           0         0         0         0.0-0         0.0-0         0           1         0         1         0.0-0         0.0-0         0           4         7         11         0.5-1         0.0-0         0           6         2         8         1.0-3         1.0-3         0           2         5         7         0.0-0         0.0-0         0           5         7         12         0.5-1         0.0-0         0	0         3         3         0.0-0         0.0-0         0         0           1         4         5         0.0-0         0.0-0         0         0           1         2         3         0.0-0         0.0-0         0         0         0           6         2         8         0.0-0         0.0-0         0	0         3         3         0.0-0         0.0-0         0         0         0           1         4         5         0.0-0         0.0-0         0         0         0           1         2         3         0.0-0         0.0-0         0         0         0           6         2         8         0.0-0         0.0-0         0         0         0           0         1         1         0.0-0         0.0-0         0         0         0         0           0         0         0         0.0-0         0.0-0         0         0         0         0           0         0         0         0.0-0         0.0-0         0         0         0         0           0         0         0         0.0-0         0.0-0         0         0         0         0           1         0         1         0.0-0         0.0-0         0         0         0         0         0           1         0         1         0.0-0         0.0-0         0         0         0         0         0         0           4         7         11         0.5-	0         3         3         0.0-0         0.0-0         0         0         0         0         0           1         4         5         0.0-0         0.0-0         0

2024										
Opponent	Solo	Ast	Total	TFL	QBS	INT	PBU	CF	FR	QBH
Elon⁵	0	1	1	0.5-0	0.0	0	0	0	0	0
Northwestern		-DNP-								
Connecticut		-DNP-								
Middle Tennessee		-DNP-								
North Carolina		-DNP-								
Georgia Tech										
Florida State										-
SMU										
Miami										
NC State										
Virginia Tech										
Wake Forest										-

Year	G/GS	Solo	Ast	Total	TFL	QBS	INT	PBU	CF	FR	QBH
2021	0/0	0	0	0	0.0-0	0.0-0	0	0	0	0	0
2022	6/0	4	9	13	0.5-1	0.0-0	0	0	0	0	0
2023	13/4	26	35	61	2.0-6	1.0-3	0	0	0	1	0
2024	1/1	0	1	1	0.5-0	0.0-0	0	0	0	0	0
Total	20/5	30	45	75	3.0-7	1.0-3	0	0	0	1	0

Total

NC State<sup>2</sup>

Louisville<sup>4</sup>

VIrginia

Year

Pittsburgh

Florida State<sup>3</sup>

Wake Forest⁵

North Carolina<sup>6</sup>

Maalik Mu	ırphy	QB							
2023									
Opponent	C-A	Pct.	Yds	TD-INT	Lg	Rush	Yds	Lg	TD
Rice	3-5	.600	40	0-0	17	0	0	0	0
Alabama		— DNP —							
Wyoming		— DNP —							
Baylor	0-1	.000	0	0-0	0	0	0	0	0
Kansas	0-0	.000	0	0-0	0	0	0	0	0
Oklahoma		— DNP —							
Houston	1-2	.500	7	0-0	7	0	0	0	0
BYU <sup>1</sup>	16-25	.640	170	2-1	30	1	-18	0	0
Kansas State <sup>2</sup>	19-37	.514	248	1-2	47	0	0	0	0
TCU		— DNP —							
Iowa State		— DNP —							
Texas Tech		— DNP —							
Oklahoma State	1-1	1.000	12	0-0	12	0	0	0	0
Washington		— DNP —							
2024									
Opponent	C-A	Pct.	Yds	TD-INT	Lg	Rush	Yds	Lg	TD
Elon <sup>3</sup>	26-40	.650	291	2-1	55	0	0	0	0
Northwestern <sup>4</sup>	24-39	615	242	3-1	25	3	-3	2	0

Opponent	C-A	Pct.	Yds	TD-INT	Lg	Rush	Yds	Lg	TD	
Elon <sup>3</sup>	26-40	.650	291	2-1	55	0	0	0	0	
Northwestern <sup>4</sup>	24-39	.615	242	3-1	25	3	-3	2	0	
Connecticut <sup>5</sup>	28-43	.651	267	3-1	45	1	-11	0	0	
Middle Tennessee <sup>6</sup>	14-21	.667	216	3-1	71	1	-11	0	0	
North Carolina7	15-34	.441	209	1-0	43	3	-22	0	0	
Georgia Tech										
Florida State										
SMU										
Miami										
NC State										
Virginia Tech										
Wake Forest										

Year	G/GS	Comp	Att	Pct.	Yards	TD	INT	Lg	
2023	7/2	40	71	.563	477	3	3	47	
2024	5/5	107	177	.605	1225	12	4	71	
Total	12/7	147	248	.593	1,702	15	7	71	

Year	G/GS	Rush	Yards	Avg.	TD	Lg
2023	7/2	1	-18	-18.00	0	0
2024	5/5	8	-47	-5.88	0	2
Total	12/7	9	-65	-7.22	0	2

NOTE: Played the 2022 and 2023 seasons at Texas

_						
Oz:	ziΔ	N	ich	$\mathbf{a}$	Iac	I D

2022											
Opponent	Solo	Ast	Total	TFL	QBS	INT	PBU	CF	FR	QBH	
Stetson <sup>1</sup>	1	2	3	1.0	1.0	0	0	1	0	0	
Lehigh <sup>2</sup>	1	3	4	0.0	0.0	0	0	0	0	0	
Columbia <sup>3</sup>	3	4	7	0.0	0.0	0	0	0	0	0	
Lafayette⁴	4	2	6	1.0	0.0	0	0	0	0	0	
Brown <sup>5</sup>	3	5	8	0.0	0.0	0	0	0	0	0	
Harvard <sup>6</sup>	1	7	8	0.0	0.0	0	0	0	0	1	
Cornell <sup>7</sup>	3	1	4	1.0	0.0	0	0	0	0	0	
Dartmouth <sup>8</sup>	4	7	11	0.0	0.0	0	1	0	0	0	
Yale <sup>9</sup>	5	4	9	1.0	0.0	1	0	0	0	0	
Pennsylvania <sup>10</sup>	8	7	15	0.0	0.0	0	0	1	0	0	

#### 2023

2023											
Opponent	Solo	Ast	Total	TFL	QBS	INT	PBU	CF	FR	QBH	
San Diego <sup>11</sup>	5	1	6	1.0	1.0	0	1	0	0	1	
Bryant <sup>12</sup>	10	5	15	0.0	0.0	0	0	0	0	0	
Columbia <sup>13</sup>	2	8	10	0.0	0.0	0	0	0	0	1	
Lafayette14	7	5	12	1.5	1.5	0	0	0	0	0	
Brown <sup>15</sup>	6	4	10	0.0	0.0	0	0	0	0	3	
Harvard <sup>16</sup>	4	6	10	1.0	1.0	0	0	0	0	1	
Cornell <sup>17</sup>	3	6	9	0.5	0.0	0	0	0	0	1	
Dartmouth <sup>18</sup>	4	5	9	1.5	0.0	0	0	0	0	0	
Yale <sup>19</sup>	5	10	15	1.0	1.0	0	0	0	0	0	
Pennsylvania <sup>20</sup>	3	5	8	0.0	0.0	0	2	1	1	0	

#### 2024

2027											
Opponent	Solo	Ast	Total	TFL	QBS	INT	PBU	CF	FR	QBH	
Elon	1	2	3	0.0-0	0.0-0	0	0	0	0	2	
Northwestern <sup>21</sup>	4	1	5	0.0-0	0.0-0	0	1	0	1	0	
Connecticut <sup>22</sup>	1	2	3	0.5-1	0.0-0	0	0	0	0	1	
Middle Tennessee <sup>2</sup>	3 4	2	6	0.5-1	0.0-0	0	0	0	0	0	
North Carolina <sup>24</sup>	2	8	10	0.5-1	0.0-0	0	0	0	0	0	
Goorgia Toch											

Georgia Tech Florida State

SMU Miami

NC State
Virginia Tech
Wake Forest

Year	G/GS	Solo	Ast	Total	TFL	QBS	INT	PBU	CF	FR	QBH
2021	5/0	0	0	0	0.0	0.0	0	0	0	0	0
2022	10/10	33	42	75	4.0	1.0	1	1	2	0	1
2023	10/10	49	55	104	6.5	4.5	0	3	1	1	7
2024	5/4	12	15	27	1.5	0.0	0	1	0	1	3
Total	30/24	94	112	206	12.0	5.5	1	5	3	2	11

NOTE: Played the 2020, 2021, 2022, and 2023 seasons at Princeton

El: Damael								
Eli Pancol wr <sup>2019</sup>								
Opponent	Rec	Yds	Lg	TD	Rush	Yds	Lg	TD
Alabama	0	0	0	0	0	0	0	0
North Carolina A&T	1	39	39	1	0	0	0	0
Middle Tennessee Virginia Tech	0	11 0	11 0	0	0	0	0	0
Pittsburgh	0	0	0	0	0	0	0	0
Georgia Tech	0	0	0	0	2	12	9	1
Virginia	2	33	23	1	1	8	8	0
North Carolina	0	0	0	0	0	0	0	0
Notre Dame	1	4	4	0	0	0	0	0
Syracuse	1	4	4	0	0	0	0	0
Wake Forest	0	0	0	0	0	0	0	0
Miami	0	0	0	0	0	0	0	0
2020								
Opponent	Rec	Yds	Lg	TD	Rush	Yds	Lg	TD
Notre Dame	3	78	55	0	0	0	0	0
Boston College	1	8	8	0	0	0	0	0
Virginia	0	0	12	0	0	0	0	0
Virginia Tech	4	32	13 14	0	0	<u>0</u> 4	0 4	0
Syracuse NC State	<u>3</u>	22	14 2	0	1 0	0	0	0
Charlotte	0	0	0	0	0	0	0	0
North Carolina	3	24	12	0	2	27	22	1
Georgia Tech	2	25	15	0	0	0	0	0
Miami	5	22	10	0	1	-11	0	0
Florida State	2	28	26	1	0	0	0	0
2021								
Opponent	Rec	Yds	Lg	TD	Rush	Yds	Lg	TD
Charlotte <sup>1</sup>	0	0	Ō	0	0	0	0	0
North Carolina A&T	2	35	18	0	0	0	0	0
Northwestern	3	38	16	0	0	0	0	0
Kansas	1	13	13	0	0	0	0	0
North Carolina	0	0	0	0	0	0	0	0
Georgia Tech	0	0	0	0	0	0	0	0
Virginia Wake Forest <sup>2</sup>	2 1	19 23	13 23	0	0	0	0	0
Pittsburgh <sup>3</sup>	3	42	27	0	0	0	0	0
Virginia Tech <sup>4</sup>	1	28	28	1	0	0	0	0
Louisville <sup>5</sup>	2	20	14	0	0	0	0	0
Miami <sup>6</sup>	2	15	9	0	0	0	0	0
2022								
Opponent	Rec	Yds	Lg	TD	Rush	Yds	Lg	TD
Temple <sup>7</sup>	4	49	19	0	0	0	0	0
Northwestern <sup>8</sup>	2	106	81	0	0	0	0	0
North Carolina A&T <sup>9</sup>	1	7	7	0	0	0	0	0
Kansas <sup>10</sup>	3	62	49	0	0	0	0	0
Virginia <sup>11</sup>	2	-6 27	10	0	0	0	0	0
Georgia Tech <sup>12</sup> North Carolina <sup>13</sup>	3	27 51	10 28	0	0	0	0	0
Miami <sup>14</sup>	3	39	21	0	0	0	0	0
Boston College		- DNP -						
Virginia Tech		- DNP -						
Pittsburgh		- DNP -						
Wake Forest		- DNP -						
UCF	2	12	7	0	0	0	0	0
2023								
	Rec	Yds	Lg	TD	Rush	Yds	Lg	TD
Opponent			-				-	
	- DNP -							
Clemson								
Clemson Lafayette	- DNP -							
Clemson Lafayette Northwestern Connecticut	- DNP - - DNP - - DNP - - DNP -							
Clemson Lafayette Northwestern Connecticut Notre Dame	- DNP DNP DNP DNP DNP -							
Opponent Clemson Lafayette Northwestern Connecticut Notre Dame NC State Florida State	- DNP - - DNP - - DNP - - DNP -							

2024										
Opponent		Rec	Yds	Lg	TD		Rush	Yds	Lg	TD
Elon <sup>15</sup>		7	81	55	1		0	0	0	0
Northwester		2	19	21	2		0	0	0	0
Connecticut		4	61	36	1		0	0	0	0
Middle Tenn		2	28	19	0		0	0	0	0
North Caroli	_	3	42	27	0		0	0	0	0
Georgia Tech										
Florida State	<u> </u>									
SMU Miami										
NC State										
Virginia Tech	1									
Wake Forest										
vake rorest	•									
Year	G/GS		Rec	١	/ards	Avg.		TD		Lg
2019	12/0		6		91	15.17		3		39
2020	11/0		24		241	10.04		1		55
2021	12/6		17		233	13.71		1		28
2022	9/8		23		347	15.08		0		81
2023	0/0		0		0	0.00		0		0
2024	5/5		18		231	12.83		4		55
Total	49/19		88	1	L,143	12.99		9		81
	•				•					
Year	G/GS		Rush	١	/ards	Avg.		TD		Lg
2019	12/0		3		20	6.67		1		9
2020	11/0		4		20	5.00		1		22
2021	12/6		0		0	0.00		0		0
2022	9/8		0		0	0.00		0		0
2023	0/0		0		0	0.00		0		0
2024	5/5		0		0	0.00		0		0
Total	49/19		7		40	5.71		2		22

NOTE: Missed the 2023 season due to injury

Florida State Louisville

Wake Forest North Carolina

Virginia Pittsburgh - DNP -

- DNP

- DNP

V		
	V	

Todd Peline	Oκ											
2022												
Opponent	FG-A	A	Made	Mis	ssed	Blk		PAT-	Α	Pts		
Temple			- DNP -									
Northwestern			- DNP -									
North Carolina A&1	Г		- DNP -									
Kansas			- DNP -									
Virginia			- DNP -									
Georgia Tech			- DNP -									
North Carolina			- DNP -									
Miami <sup>1</sup>	1-1		28		-	-		6-6	; )	9		
Boston College <sup>2</sup>	1-1		39		-	-		5-5		8		
Virginia Tech <sup>3</sup>	1-2		25		15	-		3-3		6		
Pittsburgh <sup>4</sup>	0-0		-		-	_		2-2		2		
Wake Forest <sup>5</sup>	2-2		32, 42		_			4-4		10		
UCF <sup>6</sup>	3-3		22, 48, 38	3	-	-		3-3		12		
2023												
Opponent	FG-A	Δ.	Made	Mi	ssed	Blk		PAT-	Α	Pts		
Clemson <sup>7</sup>	2-2		22, 42		- -	-		3-3		9		
Lafayette <sup>8</sup>	0-1				29			6-6				
Northwestern <sup>9</sup>	1-1		35		-			5-5		<u>6</u> 8		
Connecticut <sup>10</sup>	2-3		50, 40		- 15			5-5		11		
Notre Dame <sup>11</sup>	0-2		-		, 25			2-2		2		
NC State <sup>12</sup>	1-1		52					3-3		6		
Florida State <sup>13</sup>	2-2		45, 33		-	-		2-2		8		
Louisville <sup>14</sup>	2-2		- DNP -					2-2				
Wake Forest <sup>15</sup>	1-1		<sup>15</sup> 1-1		26		_			3-3		6
North Carolina <sup>16</sup>	1-1		49		-					7		
Virginia <sup>17</sup>	2-3				4-4 44 - 3-3			9				
Pittsburgh <sup>18</sup>	3-3		29, 34		-			3-3		12		
Troy <sup>19</sup>	3-3		47, 25, 48 34, 37, 45		_			3-3	)	9		
ПОУ	3 3		34, 37, 43									
2024												
Opponent	FG-A	Δ	Made	Mi	ssed	Blk		PAT-	Δ	Pts		
Elon <sup>20</sup>	2-2		32, 42		-	-		2-2		8		
Northwestern <sup>21</sup>	2-3		49, 22		33			2-2		8		
Connecticut <sup>22</sup>	2-2		53, 47		-	_		2-2		8		
Middle Tennessee <sup>2</sup>			23		-			6-6		9		
North Carolina <sup>24</sup>	0-1		-		- 17	-		3-3		3		
Georgia Tech	0-1				**			J-3	•			
Florida State												
SMU												
Miami												
NC State												
Virginia Tech												
Wake Forest												
Year G/GS		20-29	30-39	40-49	50+	Total	Lg	Blk	PAT	Pts		
2022 6/6	0-0	3-3	3-3	2-3	0	8-9	48	0	23-23	47		
2023 13/13	0-0	4-6	5-6	7-9	2-2	18-23	52	0	38-38	92		
2024 5/5	0-0	2-2	1-2	3-4	1-1	7-9	53	0	15-15	36		
	0-0	9-11	9-11	12-16	3-3	33-40	53	0	76-76	175		
-												
Year G/GS		Yards	Avg.	ТВ	ОВ							
2022 6/6	17	1,021	60.06	4	11							

Joshua Pi	<b>ckett</b> c	В								
2021										
Opponent	Solo	Ast	Total	TFL	QBS	INT	PBU	CF	FR	QBH
Charlotte North Carolina A	0 \&T 2	0 1	3	0.0-0	0.0-0	0	0	0	0	0
Northwestern	10(1 2	— DNP		0.0-0	0.0-0	U	- 0	U	0	U
Kansas	0	0	0	0.0-0	0.0-0	0	0	0	0	0
North Carolina	0	1	1	0.0-0	0.0-0	0	0	0	0	0
Georgia Tech	0	0	0	0.0-0	0.0-0	0	0	0	0	0
Virginia	0	0	0	0.0-0	0.0-0	0	0	0	0	0
Wake Forest	0	0	0	0.0-0	0.0-0	0	0	0	0	0
Pittsburgh	1	0	1	0.0-0	0.0-0	0	0	0	0	0
Virginia Tech Louisville	0	0	0	0.0-0	0.0-0	0	0	0	0	0
Miami	0	0	0	0.0-0	0.0-0	0	0	0	0	0
IVIIGITII	0		0	0.0 0	0.0 0		0			
2022										
Opponent	Solo	Ast	Total	TFL	QBS	INT	PBU	CF	FR	QBH
Temple <sup>1</sup>	2	0	2	0.0-0	0.0-0	0	1	0	0	0
Northwestern <sup>2</sup>	5	4	9	0.0-0	0.0-0	0	3	0	0	0
North Carolina A		0	1	0.0-0	0.0-0	0	0	0	0	0
Kansas <sup>4</sup>	3	0	3	1.0-4	1.0-4	0	0	0	0	0
Virginia <sup>5</sup> Georgia Tech <sup>6</sup>	1 3	3	<u>5</u> 6	0.0-0	0.0-0	0	0 0	0	0	0
North Carolina <sup>7</sup>	2	1	3	0.0-0	0.0-0	0	2	0	0	0
Miami <sup>8</sup>	1	0	1	0.0-0	0.0-0	0	0	0	0	0
Boston College <sup>9</sup>	3	0	3	0.0-0	0.0-0	0	0	0	0	0
Virginia Tech	2	0	2	0.0-0	0.0-0	0	0	0	0	0
Pittsburgh	1	1	2	0.0-0	0.0-0	0	0	0	0	0
Wake Forest <sup>10</sup>	1	2	3	0.0-0	0.0-0	0	1	0	0	0
UCF	0	1	1	0.0-0	0.0-0	0	0	0	0	0
2023										
	Cala	A =+	Total	TEI	OBC	INIT	DDII	CE	FD	OBIL
Opponent	Solo	Ast	Total	TFL	<b>QBS</b>	INT 0	<b>PBU</b>	<b>CF</b>	<b>FR</b>	QBH 0
Opponent Clemson	0	0	0	0.0-0	0.0-0	0	0	0	0	0
Opponent Clemson Lafayette				0.0-0	0.0-0					-
Opponent Clemson	0	0	0	0.0-0	0.0-0	0	0	0	0	0
Opponent Clemson Lafayette Northwestern	0 0 2	0 0 4	0 0 6	0.0-0 0.0-0 0.0-0	0.0-0 0.0-0 0.0-0	0 1 0	0 0	0 0	0 0	0 0
Opponent Clemson Lafayette Northwestern Connecticut Notre Dame NC State	0 0 2 2 2 1 0	0 0 4 0 0	0 0 6 2 1	0.0-0 0.0-0 0.0-0 0.0-0 0.0-0 0.0-0	0.0-0 0.0-0 0.0-0 0.0-0 0.0-0 0.0-0	0 1 0 0 0	0 0 0 1 0	0 0 0 0 0	0 0 0 0 0	0 0 0 0 0
Opponent Clemson Lafayette Northwestern Connecticut Notre Dame NC State Florida State	0 0 2 2 1 0	0 0 4 0 0 0	0 0 6 2 1 0	0.0-0 0.0-0 0.0-0 0.0-0 0.0-0 0.0-0	0.0-0 0.0-0 0.0-0 0.0-0 0.0-0 0.0-0 0.0-0	0 1 0 0 0 0	0 0 0 1 0 0	0 0 0 0 0 0	0 0 0 0 0	0 0 0 0 0 0
Opponent Clemson Lafayette Northwestern Connecticut Notre Dame NC State Florida State Louisville	0 0 2 2 1 0 1	0 0 4 0 0 0 0	0 0 6 2 1 0 1 2	0.0-0 0.0-0 0.0-0 0.0-0 0.0-0 0.0-0 0.0-0	0.0-0 0.0-0 0.0-0 0.0-0 0.0-0 0.0-0 0.0-0	0 1 0 0 0 0 0	0 0 0 1 0 0 0	0 0 0 0 0 0 0	0 0 0 0 0 0	0 0 0 0 0 0 0
Opponent Clemson Lafayette Northwestern Connecticut Notre Dame NC State Florida State Louisville Wake Forest	0 0 2 2 1 0 1 1	0 0 4 0 0 0 0 0 1	0 0 6 2 1 0 1 2	0.0-0 0.0-0 0.0-0 0.0-0 0.0-0 0.0-0 0.0-0 0.0-0	0.0-0 0.0-0 0.0-0 0.0-0 0.0-0 0.0-0 0.0-0 0.0-0	0 1 0 0 0 0 0 0	0 0 0 1 0 0 0 0	0 0 0 0 0 0 0 0	0 0 0 0 0 0 0 0	0 0 0 0 0 0 0
Opponent Clemson Lafayette Northwestern Connecticut Notre Dame NC State Florida State Louisville Wake Forest North Carolina	0 0 2 2 1 0 1 1 0	0 0 4 0 0 0 0 0 1 0	0 0 6 2 1 0 1 2 0	0.0-0 0.0-0 0.0-0 0.0-0 0.0-0 0.0-0 0.0-0 0.0-0 0.0-0	0.0-0 0.0-0 0.0-0 0.0-0 0.0-0 0.0-0 0.0-0 0.0-0 0.0-0	0 1 0 0 0 0 0 0 0	0 0 0 1 0 0 0 0 0	0 0 0 0 0 0 0 0	0 0 0 0 0 0 0 0	0 0 0 0 0 0 0 0
Opponent Clemson Lafayette Northwestern Connecticut Notre Dame NC State Florida State Louisville Wake Forest North Carolina Virginia <sup>11</sup>	0 0 2 2 1 0 1 1	0 0 4 0 0 0 0 0 1	0 0 6 2 1 0 1 2	0.0-0 0.0-0 0.0-0 0.0-0 0.0-0 0.0-0 0.0-0 0.0-0 0.0-0 0.0-0 0.0-0	0.0-0 0.0-0 0.0-0 0.0-0 0.0-0 0.0-0 0.0-0 0.0-0 0.0-0 0.0-0	0 1 0 0 0 0 0 0	0 0 0 1 0 0 0 0	0 0 0 0 0 0 0 0	0 0 0 0 0 0 0 0	0 0 0 0 0 0 0
Opponent Clemson Lafayette Northwestern Connecticut Notre Dame NC State Florida State Louisville Wake Forest North Carolina Virginia <sup>11</sup> Pittsburgh	0 0 2 2 1 0 1 1 0	0 0 4 0 0 0 0 0 1 0 0	0 0 6 2 1 0 1 2 0	0.0-0 0.0-0 0.0-0 0.0-0 0.0-0 0.0-0 0.0-0 0.0-0 0.0-0	0.0-0 0.0-0 0.0-0 0.0-0 0.0-0 0.0-0 0.0-0 0.0-0 0.0-0	0 1 0 0 0 0 0 0 0 0	0 0 0 1 0 0 0 0 0 0	0 0 0 0 0 0 0 0 0	0 0 0 0 0 0 0 0 0	0 0 0 0 0 0 0 0
Opponent Clemson Lafayette Northwestern Connecticut Notre Dame NC State Florida State Louisville Wake Forest North Carolina Virginia <sup>11</sup>	0 0 2 2 1 0 1 1 0 1 1	0 0 4 0 0 0 0 0 1 0 0 0	0 0 6 2 1 0 1 2 0 1 1	0.0-0 0.0-0 0.0-0 0.0-0 0.0-0 0.0-0 0.0-0 0.0-0 0.0-0 0.0-0 0.0-0 0.0-0	0.0-0 0.0-0 0.0-0 0.0-0 0.0-0 0.0-0 0.0-0 0.0-0 0.0-0 0.0-0 0.0-0 0.0-0	0 1 0 0 0 0 0 0 0 0 0	0 0 0 1 0 0 0 0 0 0 0	0 0 0 0 0 0 0 0 0 0	0 0 0 0 0 0 0 0 0 0	0 0 0 0 0 0 0 0 0
Opponent Clemson Lafayette Northwestern Connecticut Notre Dame NC State Florida State Louisville Wake Forest North Carolina Virginia <sup>11</sup> Pittsburgh	0 0 2 2 1 0 1 1 0 1 1	0 0 4 0 0 0 0 0 1 0 0 0	0 0 6 2 1 0 1 2 0 1 1	0.0-0 0.0-0 0.0-0 0.0-0 0.0-0 0.0-0 0.0-0 0.0-0 0.0-0 0.0-0 0.0-0 0.0-0	0.0-0 0.0-0 0.0-0 0.0-0 0.0-0 0.0-0 0.0-0 0.0-0 0.0-0 0.0-0 0.0-0 0.0-0	0 1 0 0 0 0 0 0 0 0 0	0 0 0 1 0 0 0 0 0 0 0	0 0 0 0 0 0 0 0 0 0	0 0 0 0 0 0 0 0 0 0	0 0 0 0 0 0 0 0 0
Opponent Clemson Lafayette Northwestern Connecticut Notre Dame NC State Florida State Louisville Wake Forest North Carolina Virginia <sup>11</sup> Pittsburgh Troy	0 0 2 2 1 0 1 1 0 1 1	0 0 4 0 0 0 0 0 1 0 0 0	0 0 6 2 1 0 1 2 0 1 1	0.0-0 0.0-0 0.0-0 0.0-0 0.0-0 0.0-0 0.0-0 0.0-0 0.0-0 0.0-0 0.0-0 0.0-0	0.0-0 0.0-0 0.0-0 0.0-0 0.0-0 0.0-0 0.0-0 0.0-0 0.0-0 0.0-0 0.0-0 0.0-0	0 1 0 0 0 0 0 0 0 0 0	0 0 0 1 0 0 0 0 0 0 0	0 0 0 0 0 0 0 0 0 0	0 0 0 0 0 0 0 0 0 0	0 0 0 0 0 0 0 0 0
Opponent Clemson Lafayette Northwestern Connecticut Notre Dame NC State Florida State Louisville Wake Forest North Carolina Virginia <sup>11</sup> Pittsburgh Troy  2024 Opponent Elon <sup>12</sup>	0 0 2 2 1 0 0 1 1 1 0 3 Solo 1	0 0 4 0 0 0 0 0 0 0 0 0 0 0 0 0 0 0 0 0	0 0 6 2 1 0 1 2 0 1 1 1 0 3	0.0-0 0.0-0 0.0-0 0.0-0 0.0-0 0.0-0 0.0-0 0.0-0 0.0-0 0.0-0 0.0-0 0.0-0 TFL	0.0-0 0.0-0 0.0-0 0.0-0 0.0-0 0.0-0 0.0-0 0.0-0 0.0-0 0.0-0 0.0-0 0.0-0 0.0-0 0.0-0	0 1 0 0 0 0 0 0 0 0 0 0 0	0 0 0 1 0 0 0 0 0 0 0 0 0 0	0 0 0 0 0 0 0 0 0 0 0	0 0 0 0 0 0 0 0 0 0 0 0	0 0 0 0 0 0 0 0 0 0 0 0 0
Opponent Clemson Lafayette Northwestern Connecticut Notre Dame NC State Florida State Louisville Wake Forest North Carolina Virginia <sup>11</sup> Pittsburgh Troy  2024 Opponent Elon <sup>12</sup> Northwestern <sup>13</sup>	0 0 2 2 1 0 1 1 1 0 3 Solo 1 2	0 0 4 0 0 0 0 0 0 0 0 0 0 0 0 0 0 0 0 0	0 0 6 2 1 1 0 1 1 1 0 3	0.0-0 0.0-0 0.0-0 0.0-0 0.0-0 0.0-0 0.0-0 0.0-0 0.0-0 0.0-0 0.0-0 0.0-0 TFL 1.0-4	0.0-0 0.0-0 0.0-0 0.0-0 0.0-0 0.0-0 0.0-0 0.0-0 0.0-0 0.0-0 0.0-0 0.0-0 0.0-0 0.0-0 0.0-0 0.0-0	0 1 0 0 0 0 0 0 0 0 0 0 0 0 0 0	0 0 0 1 0 0 0 0 0 0 0 0 0 0 1 1 0 0 0 0	0 0 0 0 0 0 0 0 0 0 0 0	0 0 0 0 0 0 0 0 0 0 0 0 0 0 0 0 0 0 0	0 0 0 0 0 0 0 0 0 0 0 0 0 0 0 0 0 0 0
Opponent Clemson Lafayette Northwestern Connecticut Notre Dame NC State Florida State Louisville Wake Forest North Carolina Virginia <sup>11</sup> Pittsburgh Troy  2024 Opponent Elon <sup>12</sup> Northwestern <sup>13</sup> Connecticut <sup>14</sup>	0 0 2 2 1 1 0 1 1 0 3 Solo 1 2 2	0 0 4 0 0 0 0 0 0 0 0 0 0 0 0 0 0 0 0 0	0 0 6 2 1 1 0 1 2 0 1 1 0 3	0.0-0 0.0-0 0.0-0 0.0-0 0.0-0 0.0-0 0.0-0 0.0-0 0.0-0 0.0-0 0.0-0 0.0-0 1.0-0 0.0-0 1.0-0 1.0-0 1.0-0 1.0-0 1.0-0 1.0-0 1.0-0	0.0-0 0.0-0 0.0-0 0.0-0 0.0-0 0.0-0 0.0-0 0.0-0 0.0-0 0.0-0 0.0-0 0.0-0 0.0-0 0.0-0 0.0-0 0.0-0 0.0-0	0 1 0 0 0 0 0 0 0 0 0 0 0 0 0 0 0 0 0 0	0 0 0 1 0 0 0 0 0 0 0 0 0 0 0 0 0 0 0 0	0 0 0 0 0 0 0 0 0 0 0 0 0 0 0 0 0 0 0	0 0 0 0 0 0 0 0 0 0 0 0 0 0 0 0 0 0 0	0 0 0 0 0 0 0 0 0 0 0 0 0 0 0 0 0 0 0
Opponent Clemson Lafayette Northwestern Connecticut Notre Dame NC State Florida State Louisville Wake Forest North Carolina Virginia <sup>11</sup> Pittsburgh Troy  2024 Opponent Elon <sup>12</sup> Northwestern <sup>13</sup> Connecticut <sup>14</sup> Middle Tennesse	0 0 2 2 1 0 1 1 0 3 Solo 1 2 2	0 0 4 0 0 0 0 0 0 0 0 0 0 0 0 0 0 0 0 0	0 0 6 2 1 0 1 2 0 1 1 0 3 3	0.0-0 0.0-0 0.0-0 0.0-0 0.0-0 0.0-0 0.0-0 0.0-0 0.0-0 0.0-0 0.0-0 0.0-0 TFL 1.0-4 1.0-1 0.0-0 0.0-0	0.0-0 0.0-0 0.0-0 0.0-0 0.0-0 0.0-0 0.0-0 0.0-0 0.0-0 0.0-0 0.0-0 0.0-0 0.0-0 0.0-0 0.0-0 0.0-0	0 1 0 0 0 0 0 0 0 0 0 0 0 0 0 0 0 0 0 0	0 0 0 1 0 0 0 0 0 0 0 0 0 0 0 1 1 0	0 0 0 0 0 0 0 0 0 0 0 0 0 0 0 0 0 0 0	0 0 0 0 0 0 0 0 0 0 0 0 0 0 0 0 0 0 0	0 0 0 0 0 0 0 0 0 0 0 0 0 0 0 0 0 0 0
Opponent Clemson Lafayette Northwestern Connecticut Notre Dame NC State Florida State Louisville Wake Forest North Carolina Virginia <sup>11</sup> Pittsburgh Troy  2024 Opponent Elon <sup>12</sup> Northwestern <sup>13</sup> Connecticut <sup>14</sup> Middle Tennesse North Carolina <sup>16</sup>	0 0 2 2 1 0 1 1 0 3 Solo 1 2 2	0 0 4 0 0 0 0 0 0 0 0 0 0 0 0 0 0 0 0 0	0 0 6 2 1 1 0 1 2 0 1 1 0 3	0.0-0 0.0-0 0.0-0 0.0-0 0.0-0 0.0-0 0.0-0 0.0-0 0.0-0 0.0-0 0.0-0 0.0-0 1.0-0 0.0-0 1.0-0 1.0-0 1.0-0 1.0-0 1.0-0 1.0-0 1.0-0	0.0-0 0.0-0 0.0-0 0.0-0 0.0-0 0.0-0 0.0-0 0.0-0 0.0-0 0.0-0 0.0-0 0.0-0 0.0-0 0.0-0 0.0-0 0.0-0 0.0-0	0 1 0 0 0 0 0 0 0 0 0 0 0 0 0	0 0 0 1 0 0 0 0 0 0 0 0 0 0 0 0 0 0 0 0	0 0 0 0 0 0 0 0 0 0 0 0 0 0 0 0 0 0 0	0 0 0 0 0 0 0 0 0 0 0 0 0 0 0 0 0 0 0	0 0 0 0 0 0 0 0 0 0 0 0 0 0 0 0 0 0 0
Opponent Clemson Lafayette Northwestern Connecticut Notre Dame NC State Florida State Louisville Wake Forest North Carolina Virginia <sup>11</sup> Pittsburgh Troy  2024 Opponent Elon <sup>12</sup> Northwestern <sup>13</sup> Connecticut <sup>14</sup> Middle Tennesse North Carolina <sup>16</sup> Georgia Tech	0 0 2 2 1 0 1 1 0 3 Solo 1 2 2	0 0 4 0 0 0 0 0 0 0 0 0 0 0 0 0 0 0 0 0	0 0 6 2 1 0 1 2 0 1 1 0 3 3	0.0-0 0.0-0 0.0-0 0.0-0 0.0-0 0.0-0 0.0-0 0.0-0 0.0-0 0.0-0 0.0-0 0.0-0 TFL 1.0-4 1.0-1 0.0-0 0.0-0	0.0-0 0.0-0 0.0-0 0.0-0 0.0-0 0.0-0 0.0-0 0.0-0 0.0-0 0.0-0 0.0-0 0.0-0 0.0-0 0.0-0 0.0-0 0.0-0	0 1 0 0 0 0 0 0 0 0 0 0 0 0 0 0 0 0 0 0	0 0 0 1 0 0 0 0 0 0 0 0 0 0 0 1 1 0	0 0 0 0 0 0 0 0 0 0 0 0 0 0 0 0 0 0 0	0 0 0 0 0 0 0 0 0 0 0 0 0 0 0 0 0 0 0	0 0 0 0 0 0 0 0 0 0 0 0 0 0 0 0 0 0 0
Opponent Clemson Lafayette Northwestern Connecticut Notre Dame NC State Florida State Louisville Wake Forest North Carolina Virginia <sup>11</sup> Pittsburgh Troy  2024 Opponent Elon <sup>12</sup> Northwestern <sup>13</sup> Connecticut <sup>14</sup> Middle Tennesse North Carolina <sup>16</sup>	0 0 2 2 1 0 1 1 0 3 Solo 1 2 2	0 0 4 0 0 0 0 0 0 0 0 0 0 0 0 0 0 0 0 0	0 0 6 2 1 0 1 2 0 1 1 0 3 3	0.0-0 0.0-0 0.0-0 0.0-0 0.0-0 0.0-0 0.0-0 0.0-0 0.0-0 0.0-0 0.0-0 0.0-0 TFL 1.0-4 1.0-1 0.0-0 0.0-0	0.0-0 0.0-0 0.0-0 0.0-0 0.0-0 0.0-0 0.0-0 0.0-0 0.0-0 0.0-0 0.0-0 0.0-0 0.0-0 0.0-0 0.0-0 0.0-0	0 1 0 0 0 0 0 0 0 0 0 0 0 0 0 0 0 0 0 0	0 0 0 1 0 0 0 0 0 0 0 0 0 0 0 1 1 0	0 0 0 0 0 0 0 0 0 0 0 0 0 0 0 0 0 0 0	0 0 0 0 0 0 0 0 0 0 0 0 0 0 0 0 0 0 0	0 0 0 0 0 0 0 0 0 0 0 0 0 0 0 0 0 0 0
Opponent Clemson Lafayette Northwestern Connecticut Notre Dame NC State Florida State Louisville Wake Forest North Carolina Virginia <sup>11</sup> Pittsburgh Troy  2024 Opponent Elon <sup>12</sup> Northwestern <sup>13</sup> Connecticut <sup>14</sup> Middle Tenness North Carolina <sup>16</sup> Georgia Tech Florida State	0 0 2 2 1 0 1 1 0 3 Solo 1 2 2	0 0 4 0 0 0 0 0 0 0 0 0 0 0 0 0 0 0 0 0	0 0 6 2 1 0 1 2 0 1 1 0 3 3	0.0-0 0.0-0 0.0-0 0.0-0 0.0-0 0.0-0 0.0-0 0.0-0 0.0-0 0.0-0 0.0-0 0.0-0 TFL 1.0-4 1.0-1 0.0-0 0.0-0	0.0-0 0.0-0 0.0-0 0.0-0 0.0-0 0.0-0 0.0-0 0.0-0 0.0-0 0.0-0 0.0-0 0.0-0 0.0-0 0.0-0 0.0-0 0.0-0	0 1 0 0 0 0 0 0 0 0 0 0 0 0 0 0 0 0 0 0	0 0 0 1 0 0 0 0 0 0 0 0 0 0 0 1 1 0	0 0 0 0 0 0 0 0 0 0 0 0 0 0 0 0 0 0 0	0 0 0 0 0 0 0 0 0 0 0 0 0 0 0 0 0 0 0	0 0 0 0 0 0 0 0 0 0 0 0 0 0 0 0 0 0 0
Opponent Clemson Lafayette Northwestern Connecticut Notre Dame NC State Florida State Louisville Wake Forest North Carolina Virginia <sup>11</sup> Pittsburgh Troy  2024 Opponent Elon <sup>12</sup> Northwestern <sup>13</sup> Connecticut <sup>14</sup> Middle Tennesse North Carolina <sup>16</sup> Georgia Tech Florida State SMU Miami NC State	0 0 2 2 1 0 1 1 0 3 Solo 1 2 2	0 0 4 0 0 0 0 0 0 0 0 0 0 0 0 0 0 0 0 0	0 0 6 2 1 0 1 2 0 1 1 0 3 3	0.0-0 0.0-0 0.0-0 0.0-0 0.0-0 0.0-0 0.0-0 0.0-0 0.0-0 0.0-0 0.0-0 0.0-0 TFL 1.0-4 1.0-1 0.0-0 0.0-0	0.0-0 0.0-0 0.0-0 0.0-0 0.0-0 0.0-0 0.0-0 0.0-0 0.0-0 0.0-0 0.0-0 0.0-0 0.0-0 0.0-0 0.0-0 0.0-0	0 1 0 0 0 0 0 0 0 0 0 0 0 0 0 0 0 0 0 0	0 0 0 1 0 0 0 0 0 0 0 0 0 0 0 1 1 0	0 0 0 0 0 0 0 0 0 0 0 0 0 0 0 0 0 0 0	0 0 0 0 0 0 0 0 0 0 0 0 0 0 0 0 0 0 0	0 0 0 0 0 0 0 0 0 0 0 0 0 0 0 0 0 0 0
Opponent Clemson Lafayette Northwestern Connecticut Notre Dame NC State Florida State Louisville Wake Forest North Carolina Virginia <sup>11</sup> Pittsburgh Troy  2024 Opponent Elon <sup>12</sup> Northwestern <sup>13</sup> Connecticut <sup>14</sup> Middle Tennesse North Carolina <sup>16</sup> Georgia Tech Florida State SMU Miami	0 0 2 2 1 0 1 1 0 3 Solo 1 2 2	0 0 4 0 0 0 0 0 0 0 0 0 0 0 0 0 0 0 0 0	0 0 6 2 1 0 1 2 0 1 1 0 3 3	0.0-0 0.0-0 0.0-0 0.0-0 0.0-0 0.0-0 0.0-0 0.0-0 0.0-0 0.0-0 0.0-0 0.0-0 TFL 1.0-4 1.0-1 0.0-0 0.0-0	0.0-0 0.0-0 0.0-0 0.0-0 0.0-0 0.0-0 0.0-0 0.0-0 0.0-0 0.0-0 0.0-0 0.0-0 0.0-0 0.0-0 0.0-0 0.0-0	0 1 0 0 0 0 0 0 0 0 0 0 0 0 0 0 0 0 0 0	0 0 0 1 0 0 0 0 0 0 0 0 0 0 0 1 1 0	0 0 0 0 0 0 0 0 0 0 0 0 0 0 0 0 0 0 0	0 0 0 0 0 0 0 0 0 0 0 0 0 0 0 0 0 0 0	0 0 0 0 0 0 0 0 0 0 0 0 0 0 0 0 0 0 0
Opponent Clemson Lafayette Northwestern Connecticut Notre Dame NC State Florida State Louisville Wake Forest North Carolina Virginia <sup>11</sup> Pittsburgh Troy  2024 Opponent Elon <sup>12</sup> Northwestern <sup>13</sup> Connecticut <sup>14</sup> Middle Tennesse North Carolina <sup>16</sup> Georgia Tech Florida State SMU Miami NC State	0 0 2 2 1 0 1 1 0 3 Solo 1 2 2	0 0 4 0 0 0 0 0 0 0 0 0 0 0 0 0 0 0 0 0	0 0 6 2 1 0 1 2 0 1 1 0 3 3	0.0-0 0.0-0 0.0-0 0.0-0 0.0-0 0.0-0 0.0-0 0.0-0 0.0-0 0.0-0 0.0-0 0.0-0 TFL 1.0-4 1.0-1 0.0-0 0.0-0	0.0-0 0.0-0 0.0-0 0.0-0 0.0-0 0.0-0 0.0-0 0.0-0 0.0-0 0.0-0 0.0-0 0.0-0 0.0-0 0.0-0 0.0-0 0.0-0	0 1 0 0 0 0 0 0 0 0 0 0 0 0 0 0 0 0 0 0	0 0 0 1 0 0 0 0 0 0 0 0 0 0 0 1 1 0	0 0 0 0 0 0 0 0 0 0 0 0 0 0 0 0 0 0 0	0 0 0 0 0 0 0 0 0 0 0 0 0 0 0 0 0 0 0	0 0 0 0 0 0 0 0 0 0 0 0 0 0 0 0 0 0 0
Opponent Clemson Lafayette Northwestern Connecticut Notre Dame NC State Florida State Louisville Wake Forest North Carolina Virginia <sup>11</sup> Pittsburgh Troy  2024 Opponent Elon <sup>12</sup> Northwestern <sup>13</sup> Connecticut <sup>14</sup> Middle Tennesse North Carolina <sup>16</sup> Georgia Tech Florida State SMU Miami NC State Virginia Tech Wake Forest	0 0 2 2 1 0 1 1 0 3 Solo 1 2 2 2 ee <sup>15</sup> 4	0 0 4 0 0 0 0 0 0 0 0 0 0 0 0 0 0 0 0 0	0 0 6 2 1 0 1 1 2 0 3 Total 1 2 4 5 2	0.0-0 0.0-0	0.0-0 0.0-0 0.0-0 0.0-0 0.0-0 0.0-0 0.0-0 0.0-0 0.0-0 0.0-0 0.0-0 0.0-0 0.0-0 0.0-0 0.0-0 0.0-0 0.0-0 0.0-0 0.0-0	0 1 0 0 0 0 0 0 0 0 0 0 0 0 0 0 0 0 0 0	0 0 0 1 0 0 0 0 0 0 0 0 0 0 0 0 0 0 0 0	0 0 0 0 0 0 0 0 0 0 0 0 0 0 0 0 0 0 0	0 0 0 0 0 0 0 0 0 0 0 0 0 0 0 0 0 0 0	0 0 0 0 0 0 0 0 0 0 0 0 0 0 0 0 0 0 0
Opponent Clemson Lafayette Northwestern Connecticut Notre Dame NC State Florida State Louisville Wake Forest North Carolina Virginia <sup>11</sup> Pittsburgh Troy  2024 Opponent Elon <sup>12</sup> Northwestern <sup>13</sup> Connecticut <sup>14</sup> Middle Tennesse North Carolina <sup>16</sup> Georgia Tech Florida State SMU Miami NC State Virginia Tech	0 0 2 2 1 1 0 1 1 1 0 3 Solo 1 2 2 2 ee <sup>15</sup> 4	0 0 4 0 0 0 0 0 0 0 0 0 0 0 0 0 0 0 0 0	0 0 6 2 1 1 0 1 1 0 3 Total	0.0-0 0.0-0	0.0-0 0.0-0 0.0-0 0.0-0 0.0-0 0.0-0 0.0-0 0.0-0 0.0-0 0.0-0 0.0-0 0.0-0 0.0-0 0.0-0 0.0-0 0.0-0 0.0-0 0.0-0 0.0-0	0 1 0 0 0 0 0 0 0 0 0 0 0 0 0 0 0 0 0 0	0 0 0 1 0 0 0 0 0 0 0 0 0 0 0 1 1 0	0 0 0 0 0 0 0 0 0 0 0 0 0 0 0 0 0 0 0	0 0 0 0 0 0 0 0 0 0 0 0 0 0 0 0 0 0 0	0 0 0 0 0 0 0 0 0 0 0 0 0 0 0 0 0 0 0

2024

Total

13/13 0

5/5 0 **24/24 17**  00.00

0.00

0

0

1,021 60.06

0

0

0

										1000
Michael Boo		_								
Michael Ree	ese D	E								
2020					0.00					0011
Opponent	Solo	Ast	Total	TFL	QBS	INT	PBU	CF	FR	QBH
Notre Dame	-	– DNP -								
Boston College		– DNP -								
Virginia		– DNP -								
Virginia Tech	0	0	0	0.0-0	0.0-0	0	0	0	0	0
Syracuse		– DNP -								
NC State		– DNP -								
Charlotte		– DNP -								
North Carolina	1	0	1	0.0-0	0.0-0	0	0	0	0	0
Georgia Tech	-	– DNP -	_							
Miami		– DNP -								
Florida State	-	– DNP -								
2021										
Opponent	Solo	Ast	Total	TFL	QBS	INT	PBU	CF	FR	QBH
Charlotte <sup>1</sup>	2	0	2	0.0-0	0.0-0	0	0	0	0	1
North Carolina A&T	1	1	2	0.0-0	0.0-0	0	0	0	0	0
Northwestern	0	0	0	0.0-0	0.0-0	0	0	0	0	0
Kansas	0	2	2	0.0-0	0.0-0	0	0	0	0	0
North Carolina	0	0	0	0.0-0	0.0-0	0	0	0	0	0
Georgia Tech	0	1	1	0.0-0	0.0-0	0	0	0	0	0
Virginia	1	0	1	1.0-1	1.0-1	0	0	0	0	1
Wake Forest	2	1	3	0.0-0	0.0-0	0	0	0	0	0
Pittsburgh	0	1	1	0.0-0	0.0-0	0	0	0	0	0
Virginia Tech	0	1	1	0.0-0	0.0-0	0	0	0	0	0
Louisville	0	0	0	0.0-0	0.0-0	0	0	0	0	0
Miami	1	1	2	0.0-0	0.0-0	0	0	0	0	0
2022										
Oppopent	Solo	A c+	Total	TEI	OPS	INIT	DDII	CE	ED	OPH

2020										
Opponent	Solo	Ast	Total	TFL	QBS	INT	PBU	CF	FR	QBH
Notre Dame		– DNP -								
Boston College		– DNP -	_							
Virginia		– DNP -								
Virginia Tech	0	0	0	0.0-0	0.0-0	0	0	0	0	0
Syracuse		– DNP -								
NC State		– DNP -	_							
Charlotte		– DNP -								
North Carolina	1	0	1	0.0-0	0.0-0	00	00	0	0	0
Georgia Tech		– DNP -								
Miami		– DNP -								
Florida State		– DNP -								
2021										
Opponent	Solo	Ast	Total	TFL	QBS	INT	PBU	CF	FR	QBH
Charlotte <sup>1</sup>	2	0	2	0.0-0	0.0-0	0	0	0	0	1
North Carolina A&T	1	1	2	0.0-0	0.0-0	0	0	0	0	0
Northwestern	0	0	0	0.0-0	0.0-0	0	0	0	0	0
Kansas	0	2	2	0.0-0	0.0-0	0	0	0	0	0
North Carolina	0	0	0	0.0-0	0.0-0	0	0	0	0	0
Georgia Tech	0	1	1	0.0-0	0.0-0	0	0	0	0	0
Virginia	1	0	1	1.0-1	1.0-1	0	0	0	0	1
Wake Forest	2	1	3	0.0-0	0.0-0	0	0	0	0	0
Pittsburgh	0	1	1	0.0-0	0.0-0	0	0	0	0	0
Virginia Tech	0	1	1	0.0-0	0.0-0	0	0	0	0	0
Louisville	0	0	0	0.0-0	0.0-0	0	0	0	0	0
Miami	1	1	2	0.0-0	0.0-0	0	0	0	0	0
2022										
Opponent	Solo	Ast	Total	TFL	QBS	INT	PBU	CF	FR	QBH
Temple	1	2	3	0.5-1	0.0-0	0	0	0	0	1_
Northwestern	0	11	11	0.0-0	0.0-0	0	0	0	0	2
North Carolina A&T	2	4	6	0.5-1	0.0-0	0	0	0	0	0
Kansas	11	0	1	0.0-0	0.0-0	0	0	0	0	0
Virginia	0	11	1	0.0-0	0.0-0	0	11	0	0	0
Georgia Tech	3	2	5	0.0-0	0.0-0	0	0	0	0	0
North Carolina	1	11	2	0.0-0	0.0-0	0	0	0	0	1
Miami	2	1	3	0.0-0	0.0-0	0	0	0	0	0
Boston College	0	0	0	0.0-0	0.0-0	0	0	0	0	0
Virginia Tech	0	2	<u>2</u> 4	0.0-0	0.0-0	0	0	0	0	0
Pittsburgh	0	<u>3</u> 0	0	0.0-0	0.0-0	0	0 1	0	0	0
Wake Forest UCF	0	0	0	0.0-0	0.0-0	0	0	0	0	0
OCI	- 0	- 0	- 0	0.0-0	0.0-0		- 0	U	0	
2023										
Opponent	Solo	Ast	Total	TFL	QBS	INT	PBU	CF	FR	QBH
Clemson	0	0	0	0.0-0	0.0-0	0	0	0	0	0
Lafayette	0	0	0	0.0-0	0.0-0	0	0	0	0	0
Northwestern	0	1	1	0.5-1	0.5-1	0	0	0	0	0
Connecticut	0	1	1	0.5-1	0.0-0	0	0	0	0	0
Notre Dame	0	0	0	0.0-0	0.0-0	0	0	0	0	0
NC State	0	0	0	0.0-0	0.0-0	0	0	0	0	0
Florida State	0	0	0	0.0-0	0.0-0	0	0	0	0	0
Louisville	0	0	0	0.0-0	0.0-0	0	0	0	0	0
Wake Forest	1	3	4	0.0-0	0.0-0	0	0	0	0	0
North Carolina	1	0	1	1.0-1	0.0-0	0	1	0	0	0
Virginia	1	0	1	0.0-0	0.0-0	0	0	0	0	0
Pittsburgh	0	1	1	0.0-0	0.0-0	0	0	0	0	0
Troy	0	1	1	0.0-0	0.0-0	0	0	0	0	0
2024										
Opponent Flon	Solo 1	Ast 5	Total 6	TFL 1.0-7	QBS 1.0-7	INT	PBU 0	CF O	FR ∩	QBH ∩

4

2

1.0-7

0.0-0

0.5-1

0.5-0

1.0-7

0.0-0

0.5-0

0.5-0

0

0

0

0

0 0 0

0 0 0

0 0 0

0 0 0

Year	G/GS	Solo	Ast	Total	TFL	QBS	INT	PBU	CF	FR	QBH
2020	2/0	1	0	1	0.0-0	0.0-0	0	0	0	0	0
2021	12/1	7	8	15	1.0-1	1.0-1	0	0	0	0	2
2022	13/0	11	17	28	1.0-2	0.0-0	0	2	0	0	4
2023	13/0	3	7	10	2.0-3	0.5-1	0	1	0	0	0
2024	5/0	4	15	19	2.5-8	2.0-7	0	0	0	0	0
Total	45/1	26	47	73	6.5-14	3.5-9	0	3	0	0	6

Elon

Northwestern Connecticut

North Carolina

Georgia Tech Florida State Miami NC State Virginia Tech Wake Forest

Middle Tennessee

0

0

0

0

0

				_		
ſ'n	an	dla	r R	ive	rc	CB

2022										
Opponent	Solo	Ast	Total	TFL	QBS	INT	PBU	CF	FR	QBH
Temple	2	1	3	0.0-0	0.0-0	0	1	0	0	0
Northwestern	4	0	4	0.0-0	0.0-0	0	0	0	0	0
North Carolina A&T	1	0	1	0.0-0	0.0-0	0	0	0	0	0
Kansas	2	1	3	0.0-0	0.0-0	0	0	0	0	0
Virginia	2	2	4	0.0-0	0.0-0	0	0	0	0	0
Georgia Tech	1	0	1	0.0-0	0.0-0	0	0	0	0	0
North Carolina	2	5	7	0.5-3	0.5-3	0	0	0	0	0
Miami <sup>1</sup>	5	1	6	0.0-0	0.0-0	0	2	0	0	0
Boston College <sup>2</sup>	2	2	4	0.5-1	0.0-0	0	0	0	0	0
Virginia Tech <sup>3</sup>	3	2	5	0.0-0	0.0-0	0	0	0	0	1
Pittsburgh⁴	2	1	3	0.0-0	0.0-0	0	2	0	0	0
Wake Forest⁵	2	3	5	0.0-0	0.0-0	0	1	0	0	1
UCF <sup>6</sup>	5	1	6	1.0-2	0.0-0	1	0	0	0	0

2023										
Opponent	Solo	Ast	Total	TFL	QBS	INT	PBU	CF	FR	QBH
Clemson <sup>7</sup>	7	4	11	0.0-0	0.0-0	0	0	0	0	0
Lafayette8	4	0	4	0.0-0	0.0-0	0	0	0	0	0
Northwestern <sup>9</sup>	5	1	6	0.0-0	0.0-0	0	1	0	0	0
Connecticut <sup>10</sup>	3	1	4	0.5-1	0.0-0	0	0	0	0	0
Notre Dame <sup>11</sup>	3	0	3	0.0-0	0.0-0	0	1	0	0	0
NC State <sup>12</sup>	0	1	1	0.5-1	0.0-0	0	1	0	0	0
Florida State <sup>13</sup>	3	4	7	0.0-0	0.0-0	1	0	0	0	0
Louisville <sup>14</sup>	1	2	3	0.0-0	0.0-0	0	0	0	0	0
Wake Forest15	1	2	3	0.0-0	0.0-0	0	0	0	0	0
North Carolina <sup>16</sup>	6	0	6	0.0-0	0.0-0	0	0	0	0	0
Virginia <sup>17</sup>	1	3	4	0.0-0	0.0-0	0	1	0	0	0
Pittsburgh <sup>18</sup>	1	0	1	0.0-0	0.0-0	0	0	0	0	0
Troy <sup>19</sup>	4	1	5	2.0-7	0.0-0	0	3	0	0	1

#### 2024

Opponent	Solo	Ast	Total	TFL	QBS	INT	PBU	CF	FR	QBH
Elon <sup>20</sup>	1	2	3	0.0-0	0.0-0	0	0	0	0	0
Northwestern <sup>21</sup>	5	0	5	2.0-15	0.0-0	0	1	0	0	0
Connecticut <sup>22</sup>	1	2	3	1.0-6	0.0-0	0	0	1	0	0
Middle Tennessee <sup>23</sup>	0	1	1	0.0-0	0.0-0	0	0	0	0	0
North Carolina <sup>24</sup>	2	2	4	0.0-0	0.0-0	0	3	0	0	1
Georgia Tech										
Florida State										
SMU										
Miami										
NC State										
Virginia Tech										
Wake Forest										

Year	G/GS	Solo	Ast	Total	TFL	QBS	INT	PBU	CF	FR	QBH
2022	13/6	33	19	52	2.0-6	0.5-3	1	6	0	0	2
2023	13/13	39	19	58	3.0-9	0.0-0	1	7	0	0	1
2024	5/5	9	7	16	3.0-21	0.0-0	0	4	1	0	1
Total	21/24	01	45	126	0.0.26	0.5.3		17	-1		4

**NOTE:** Blocked one punt against Pittsburgh, 2022

NOTE: Returned an interception for TD against Florida State, 2023

Jontavis R	obert	son v	₩R				-	
2020								
Opponent	Rec	Yds	Lg	TD		Rush	Yds	Lg
Notre Dame	1	13	13	0		0	0	0
Boston College	0	0	0	0		0	0	0
Virginia	1	4	4	0		0	0	0
Virginia Tech	0	0	0	0		0	0	0
Syracuse	0	0	0	0	-	0	0	0
NC State	0	0	0	0		0	0	0

Opponent	KOR	Yds	Lg	TD	PR	Yds	Lg	TD
Notre Dame	0	0	0	0	0	0	0	0
Boston College	0	0	0	0	0	0	0	0
Virginia	0	0	0	0	0	0	0	0
Virginia Tech	0	0	0	0	0	0	0	0
Syracuse	0	0	0	0	2	5	3	0
NC State	0	0	0	0	1	10	0	0
Charlotte	0	0	0	0	1	21	21	0
North Carolina	0	0	0	0	2	20	15	0
Georgia Tech	0	0	0	0	0	0	0	0
Miami	0	0	0	0	0	0	0	0
Florida State	0	0	0	0	1	-1	0	0

2021								
Opponent	Rec	Yds	Lg	TD	Ru	sh Y	ds Lg	TD
Charlotte	1	0	0	0	(	) (	0 0	0
North Carolina A&T	0	0	0	0	(	) (	0 0	0
Northwestern	1	10	10	0	(	) (	0 0	0
Kansas	0	0	0	0		) (	0 0	0
North Carolina	0	0	0	0	(	) (	0 0	0
Georgia Tech	5	31	17	0		L 4	4 4	0
Virginia	3	24	18	0		) (	0 0	0
Wake Forest	1	4	4	0	(	) (	0 0	0
Pittsburgh	0	0	0	0		) (	0 0	0
Virginia Tech	0	0	0	0	(	) (	0 0	0
Louisville	5	41	14	0	(	) (	0 0	0
Miami	1	5	5	0		) (	0 0	0

onent	KOR	Yds	Lg	TD	PR	Yds	Lg	
arlotte	0	0	0	0	0	0	0	
orth Carolina A&T	0	0	0	0	0	0	0	
orthwestern	0	0	0	0	0	0	0	
ansas	0	0	0	0	0	0	0	
North Carolina	0	0	0	0	0	0	0	
Georgia Tech	0	0	0	0	0	0	0	
Virginia	0	0	0	0	0	0	0	
Wake Forest	0	0	0	0	0	0	0	
Pittsburgh	1	13	13	0	0	0	0	
Virginia Tech	0	0	0	0	0	0	0	
Louisville	0	0	0	0	0	0	0	
Miami	0	0	0	0	0	0	0	

Charlotte

Miami

North Carolina

Georgia Tech

Florida State

0 0

6 0

0 0

Rec	Yds	Lg	TD		Rush	Yds	Lg	TD
1	5	5	0		0	0	0	0
0	0	0	0		0	0	0	0
1	15	15	0		0	0	0	0
2	40	38	0		0	0	0	0
1	3	3	0		0	0	0	0
3	41	22	0		0	0	0	0
0	0	0	0		0	0	0	0
1	6	6	0		0	0	0	0
0	0	0	0		0	0	0	0
5	81	28	1		0	0	0	0
0	0	0	0		0	0	0	0
	- DNP -							
0	0	0	0		0	0	0	0
	1 0 1 2 1 3 0 1 0 5	1 5 0 0 1 15 2 40 1 3 3 41 0 0 1 6 0 0 5 81 0 0	1 5 5 0 0 0 0 1 15 15 2 40 38 1 3 3 3 41 22 0 0 0 0 1 6 6 0 0 0 5 81 28 0 0 0	1 5 5 0 0 0 0 0 0 1 15 15 0 2 40 38 0 1 3 3 0 3 41 22 0 0 0 0 0 1 6 6 0 0 0 0 0 5 81 28 1 0 0 0 0	1 5 5 0 0 0 0 0 0 1 15 15 0 2 40 38 0 1 3 3 0 3 41 22 0 0 0 0 0 1 6 6 0 0 0 0 0 5 81 28 1 0 0 0 0	1 5 5 0 0 0 0 0 0 0 0 1 15 15 0 0 2 40 38 0 0 1 3 3 0 0 3 41 22 0 0 0 0 0 0 0 1 6 6 0 0 0 0 0 0 0 5 81 28 1 0 0 0 0 0 0	1 5 5 0 0 0 0 0 0 0 0 0 0 0 1 15 15 0 0 0 0 2 40 38 0 0 0 1 3 3 0 0 0 3 41 22 0 0 0 0 1 6 6 0 0 0 0 0 0 0 0 0 0 0 0 0 0 0 0 5 81 28 1 0 0 0 0 0 0 -DNP-	1 5 5 0 0 0 0 0 0 0 0 0 0 0 0 0 0 0 0 0

Opponent	KOR	Yds	Lg	TD	PR	Yds	Lg	TD
Temple	0	0	0	0	0	0	0	0
Northwestern	0	0	0	0	0	0	0	0
North Carolina A&	T 0	0	0	0	0	0	0	0
Kansas	2	59	33	0	0	0	0	0
Virginia	0	0	0	0	0	0	0	0
Georgia Tech1	1	20	20	0	0	0	0	0
North Carolina	0	0	0	0	0	0	0	0
Miami	0	0	0	0	0	0	0	0
Boston College	0	0	0	0	0	0	0	0
Virginia Tech	1	9	9	0	0	0	0	0
Pittsburgh	2	42	24	0	0	0	0	0
Wake Forest		- DNP -						
UCF	0	0	0	0	0	0	0	0

2023								
Opponent	Rec	Yds	Lg	TD	Rush	Yds	Lg	TD
Clemson	1	8	8	0	0	0	0	0
Lafayette	2	16	11	0	0	0	0	0
Northwestern	0	0	0	0	0	0	0	0
Connecticut	0	0	0	0	0	0	0	0
Notre Dame <sup>2</sup>	0	0	0	0	0	0	0	0
NC State	0	0	0	0	0	0	0	0
Florida State	0	0	0	0	0	0	0	0
Louisville	0	0	0	0	0	0	0	0
Wake Forest	0	0	0	0	0	0	0	0
North Carolina	0	0	0	0	0	0	0	0
Virginia	1	12	12	0	0	0	0	0
Pittsburgh								
Trov	0	Ω	Ω	Ω	0	Ω	0	0

Opponent	KOR	Yds	Lg	TD	PR	Yds	Lg	TD
Clemson	0	0	0	0	0	0	0	0
Lafayette	1	2	2	0	0	0	0	0
Northwestern	0	0	0	0	0	0	0	0
Connecticut	0	0	0	0	0	0	0	0
Notre Dame <sup>2</sup>	0	0	0	0	0	0	0	0
NC State	0	0	0	0	0	0	0	0
Florida State	0	0	0	0	0	0	0	0
Louisville	0	0	0	0	0	0	0	0
Wake Forest	0	0	0	0	0	0	0	0
North Carolina	0	0	0	0	0	0	0	0
Virginia	0	0	0	0	0	0	0	0
Pittsburgh	0	0	0	0	0	0	0	0
Troy	0	0	0	0	0	0	0	0

## 

Opponent		143	-6		itasii		-6	
Elon	1	9	9	0	0	0	0	0
Northwestern	2	15	10	0	0	0	0	0
Connecticut	3	14	5	0	0	0	0	0
Middle Tennessee	1	12	12	0	0	0	0	0
North Carolina	0	0	0	0	0	0	0	0
Georgia Tech								
Florida State								
SMII								

## Miami

IVII	amı
NC	Sta

Virginia Tec
Wake Fores

Opponent	KOR	Yds	Lg	TD	PR	Yds	Lg	TD
Elon	0	0	0	0	0	0	0	0
Northwestern	0	0	0	0	0	0	0	0
Connecticut	0	0	0	0	0	0	0	0
Middle Tennessee	0	0	0	0	0	0	0	0
North Carolina	0	0	0	0	0	0	0	0
Georgia Tech								
Florida State								
SMU								
Miami								

NC State Virginia Tech Wake Forest

Year	G/GS	Rec	Yards	Avg.	TD	Lg
2020	11/0	4	25	6.25	0	13
2021	12/0	17	115	6.76	0	18
2022	12/1	14	191	13.64	1	38
2023	13/1	4	36	9.00	0	12
2024	5/0	7	50	7.14	0	12
Total	53/2	46	417	9.07	1	38
Year	G/GS	Rush	Yards	Avg.	TD	Lg
2020	11/0	0	0	-	0	
2021	12/0	1	4	4.00	0	4
2022	12/1	0	0	-	0	-
2023	13/1	0	0	0.00	0	0
2024	5/0	0	0	0.00	0	0
Total	53/2	1	4	4.00	0	4
Year	G/GS	PR	Yards	Avg.	TD	Lg
2020	11/0	7	55	7.86	0	21
2021	12/0	0	0	-	0	0
2022	12/1	0	0	_	0	0
2023						
2025	13/1	0	0	0.00	0	0
2024	13/1 5/0	0	0	0.00		
					0	0
2024	5/0	0	0	0.00	0	0
2024	5/0	0	0	0.00	0	0
2024 Total	5/0 <b>53/2</b>	0 <b>7</b>	0 <b>55</b>	0.00 <b>7.86</b>	0 0 <b>0</b>	0 0 <b>21</b>
2024 Total Year	5/0 <b>53/2</b> <b>G/GS</b>	0 7 <b>KOR</b> 0	0 <b>55</b> Yards	0.00 <b>7.86</b> Avg.	0 0 0 TD	0 0 21 Lg
2024 Total Year 2020	5/0 53/2 G/GS 11/0	0 7 <b>KOR</b> 0	0 <b>55</b> <b>Yards</b> 0	0.00 7.86 Avg.	0 0 <b>0</b> <b>TD</b> 0	0 0 21 Lg 0
2024 Total Year 2020 2021	5/0 53/2 6/GS 11/0 12/0	0 7 <b>KOR</b> 0 1 6	0 55 Yards 0 13 130 2	0.00 7.86 Avg. - 13.00	0 0 0 TD 0	0 0 21 Lg 0 13
2024 Total Year 2020 2021 2022	5/0 53/2 G/GS 11/0 12/0 12/1	0 7 <b>KOR</b> 0 1 6	0 55 Yards 0 13 130	0.00 7.86 Avg. - 13.00 21.66	0 0 0 TD 0 0	0 0 21 Lg 0 13 33

Ryan Smith	DE									
2020										
Opponent	Solo	Ast	Total	TFL	QBS	INT	PBU	CF	FR	QBH
Notre Dame		– DNP -								
Boston College		– DNP -								
Virginia		– DNP -								
Virginia Tech	0	0	0	0.0-0	0.0-0	0	0	0	0	0
Syracuse	0	0	0	0.0-0	0.0-0	0	0	0	0	0
NC State		– DNP -								
Charlotte	1	0	1	0.0-0	0.0-0	0	0	0	0	0
North Carolina	0	00	00	0.0-0	0.0-0	00	0	0	0	0
Georgia Tech	0	0	0	0.0-0	0.0-0	0	0	0	0	0
Miami	0	0	0	0.0-0	0.0-0	0	0	0	0	0
Florida State	0	0	0	0.0-0	0.0-0	0	0	0	0	0
2021										
Opponent	Solo	Ast	Total	TFL	QBS	INT	PBU	CF	FR	QBH
Charlotte		– DNP -			~					
North Carolina A&1	Γ 0	0	0	0.0-0	0.0-0	0	0	0	0	0
Northwestern		– DNP -								
Kansas	0	0	0	0.0-0	0.0-0	0	0	0	0	0
North Carolina	0	0	0	0.0-0	0.0-0	0	0	0	0	0
Georgia Tech	0	0	0	0.0-0	0.0-0	0	0	0	0	0
Virginia	1	0	1	1.0-7	0.0-0	0	0	0	0	0
Wake Forest	2	1	3	0.0-0	0.0-0	0	1	1	0	C
Pittsburgh	1	0	1	0.0-0	0.0-0	0	0	0	0	C
Virginia Tech <sup>1</sup>	0	0	0	0.0-0	0.0-0	0	0	0	0	
Louisville	0	2	2	0.0-0	0.0-0	0	0	0	0	C
Miami	0	3	3	0.0-0	0.0-0	0	0	0	0	0
2022										
Opponent	Solo	Ast	Total	TFL	QBS	INT	PBU	CF	FR	QBH
Temple	1	0	1	0.0-0	0.0-0	0	0	0	0	0
Northwestern	0	1	1	0.0-0	0.0-0	0	0	0	0	C
North Carolina A&1	Г 0	0	0	0.0-0	0.0-0	0	0	0	0	C
Kansas	0	1	1	0.0-0	0.0-0	0	0	0	0	C
Virginia	0	0	0	0.0-0	0.0-0	0	0	0	0	0
Georgia Tech	3	0	3	1.0-2	0.0-0	0	0	0	0	C
North Carolina	0	0	0	0.0-0	0.0-0	0	0	0	0	0
Miami	0	0	0	0.0-0	0.0-0	0	0	0	0	0
Boston College	0	0	0	0.0-0	0.0-0	0	0	0	0	0
Virginia Tech	0	0	0	0.0-0	0.0-0	0	0	0	0	0
Pittsburgh	2	1	3	1.0-8	1.0-8	0	0	0	0	0
Wake Forest	0	1	1	0.0-0	0.0-0	0	0	0	0	0
UCF	1	2	3	1.0-6	1.0-6	0	0	1	0	C
2023					0					0-7
Opponent	Solo	Ast	Total	TFL	QBS	INT	PBU	CF	FR	QBH
Clemson	1	1	2	0.0-0	0.0-0	0	0	0	0	1
Lafayette	1	1	2	1.0-7	1.0-7	0	0	0	0	0
Northwestern	0	2	2	0.0-0	0.0-0	0	0	0	0	0
Connecticut	2	1	3	1.0-4	0.0-0	0	0	1	0	1
Notre Dame	0	0	0	0.0-0	0.0-0	0	0	0	0	C
NC State	1	0	1	0.0-0	0.0-0	0	0	0	0	C
Florida State	0	2	2	0.0-0	0.0-0	0	0	0	0	C
Louisville	4	2	6	1.0-8	1.0-8	0	0	0	0	C
Wake Forest	0	2	2	0.0-0	0.0-0	1	0	0	0	C
North Carolina	1	0	1	0.0-0	0.0-0	0	0	0	0	C
Virginia <sup>2</sup>	0	1	1	0.0-0	0.0-0	0	0	0	0	C
Pittsburgh	0	1	1	0.0-0	0.0-0	0	0	0	0	C
Troy	1	0	1	0.0-0	0.0-0	0	1	0	0	
2024			_	_						
Opponent	Solo	Ast	Total	TFL	QBS	INT	PBU	CF	FR	QBH
Elon	1	1	2	1.0-5	1.0-5	0	0	0	0	C
Northwestern	1	0	1	0.0-0	0.0-0	0	0	0	0	C
Connecticut	0	1	1	0.0-0	0.0-0	0	0	0	0	0
Middle Tennessee	0	0	0	0.0-0	0.0-0	0	1	0	0	0

0.5-0

0.5-0

Year	G/GS	Solo	Ast	Total	TFL	QBS	INT	PBU	CF	FR	QBH
2020	7/0	1	0	1	0.0-0	0.0-0	0	0	0	0	0
2021	10/1	4	6	10	1.0-7	0.0-0	0	1	1	0	0
2022	13/0	7	6	13	3.0-16	2.0-14	0	0	1	0	0
2023	13/1	11	13	24	3.0-19	2.0-15	1	1	1	0	2
2024	5/0	2	4	6	1.5-5	1.5-5	0	1	0	0	0
Total	48/2	25	29	54	8.5-47	5.5-34	1	3	3	0	2

NOTE: Blocked one punt against Virginia, 2022

North Carolina

Georgia Tech Florida State SMU Miami NC State Virginia Tech Wake Forest

lavlen	Stinsons

2020										
Opponent	Solo	Ast	Total	TFL	QBS	INT	PBU	CF	FR	QBH
Notre Dame	0	0	0	0.0-0	0.0-0	0	0	0	0	0
Boston College	1	1	2	0.0-0	0.0-0	0	0	0	0	0
Virginia	0	0	0	0.0-0	0.0-0	0	0	0	0	0
Virginia Tech	0	1	1	0.0-0	0.0-0	0	0	0	1	0
Syracuse	2	0	2	0.0-0	0.0-0	0	0	0	0	0
NC State	0	1	1	0.0-0	0.0-0	0	0	0	0	0
Charlotte	1	1	2	0.0-0	0.0-0	0	0	0	0	0
North Carolina	0	0	0	0.0-0	0.0-0	0	0	0	0	0
Georgia Tech	0	0	0	0.0-0	0.0-0	0	0	0	0	0
Miami	2	0	2	0.0-0	0.0-0	0	0	0	0	0
Florida State	2	0	2	0.0-0	0.0-0	0	0	0	0	0

Opponent	KOR	Yds	Lg	TD	PR	Yds	Lg	TD
Notre Dame	0	0	0	0	0	0	0	0
Boston College	0	0	0	0	0	0	0	0
Virginia	0	0	0	0	0	0	0	0
Virginia Tech	2	39	27	0	0	0	0	0
Syracuse	1	17	17	0	0	0	0	0
NC State	4	75	22	0	0	0	0	0
Charlotte	0	0	0	0	0	0	0	0
North Carolina	0	0	0	0	0	0	0	0
Georgia Tech	6	145	40	0	0	0	0	0
∕liami	1	23	23	0	0	0	0	0
Florida State	3	56	21	0	0	0	0	0

Opponent	Solo	Ast	Total	TFL	QBS	INT	PBU	CF	FR	QBH
Charlotte	2	0	2	0.0-0	0.0-0	0	0	0	0	0
North Carolina A&T	0	2	2	0.0-0	0.0-0	0	0	0	0	0
Northwestern	0	2	2	0.0-0	0.0-0	0	1	0	0	0
Kansas	4	4	8	0.0-0	0.0-0	0	0	0	0	0
North Carolina <sup>1</sup>	2	0	2	1.0-1	0.0-0	0	1	0	0	0
Georgia Tech <sup>2</sup>	1	1	2	0.0-0	0.0-0	0	0	0	0	0
Virginia	1	1	2	0.0-0	0.0-0	0	1	0	0	0
Wake Forest <sup>3</sup>	4	0	4	0.0-0	0.0-0	0	0	0	0	0
Pittsburgh	2	1	3	0.0-0	0.0-0	0	0	0	0	0
Virginia Tech	3	0	3	0.0-0	0.0-0	0	0	0	0	0
Louisville <sup>4</sup>	5	1	6	0.0-0	0.0-0	0	0	0	0	0
Miami <sup>5</sup>	4	3	7	0.0-0	0.0-0	0	0	0	0	0

Opponent	KOR	Yds	Lg	TD	PR	Yds	Lg	TD
Charlotte	3	66	25	0	0	0	0	0
North Carolina A&T	3	47	18	0	0	0	0	0
Northwestern	3	64	32	0	0	0	0	0
Kansas	0	0	0	0	0	0	0	0
North Carolina <sup>1</sup>	2	43	23	0	0	0	0	0
Georgia Tech <sup>2</sup>	3	61	28	0	0	0	0	0
Virginia	2	37	22	0	0	0	0	0
Wake Forest <sup>3</sup>	3	43	19	0	0	0	0	0
Pittsburgh	7	195	86	1	0	0	0	0
Virginia Tech	3	51	20	0	0	0	0	0
Louisville <sup>4</sup>	3	80	28	0	0	0	0	0
Miami <sup>5</sup>	2	131	94	1	0	0	0	0

## 2022

Opponent	Solo	Ast	Total	TFL	QBS	INT	PBU	CF	FR	QBH
Temple <sup>6</sup>	2	2	4	0.0-0	0.0-0	0	0	0	0	0
Northwestern <sup>7</sup>	6	5	11	0.0-0	0.0-0	0	1	1	0	0
North Carolina A&T	³ 5	1	6	1.5-2	1.0-1	0	0	0	0	0
Kansas <sup>9</sup>	4	0	4	0.0-0	0.0-0	0	0	0	1	0
Virginia <sup>10</sup>	1	4	5	0.0-0	0.0-0	0	0	0	0	0
Georgia Tech <sup>11</sup>	5	3	8	0.0-0	0.0-0	0	0	0	0	1
North Carolina <sup>12</sup>	4	4	8	0.0-0	0.0-0	0	0	0	0	0
Miami <sup>13</sup>	4	0	4	0.0-0	0.0-0	2	0	0	0	0
Boston College <sup>14</sup>	2	1	3	0.0-0	0.0-0	0	0	0	0	0
Virginia Tech15	3	2	5	0.0-0	0.0-0	0	0	0	0	0
Pittsburgh <sup>16</sup>	5	4	9	0.0-0	0.0-0	0	0	0	0	0
Wake Forest17	1	1	2	0.0-0	0.0-0	0	0	0	0	0
UCF <sup>18</sup>	2	3	5	0.0-0	0.0-0	0	0	0	0	0

Opponent	KOR	Yds	Lg	TD	PR	Yds	Lg	TD	
Temple <sup>6</sup>	0	0	0	0	0	0	0	0	
Northwestern <sup>7</sup>	2	34	18	0	0	0	0	0	
North Carolina A&T	8 1	67	67	0	0	0	0	0	
Kansas <sup>9</sup>	1	17	17	0	0	0	0	0	
Virginia <sup>10</sup>	3	69	28	0	0	0	0	0	
Georgia Tech <sup>11</sup>	1	25	25	0	0	0	0	0	
North Carolina <sup>12</sup>	1	26	26	0	0	0	0	0	
Miami <sup>13</sup>	1	16	16	0	0	0	0	0	
Boston College <sup>14</sup>	2	44	25	0	0	0	0	0	
Virginia Tech15	0	0	0	0	0	0	0	0	
Pittsburgh <sup>16</sup>	0	0	0	0	0	0	0	0	
Wake Forest <sup>17</sup>	3	82	35	0	0	0	0	0	
UCF <sup>18</sup>	0	0	0	0	0	0	0	0	

### 2023

Opponent	Solo	Ast	Total	TFL	QBS	INT	PBU	CF	FR	QBH
Clemson <sup>19</sup>	1	8	9	0.0-0	0.0-0	0	1	0	1	0
Lafayette <sup>20</sup>	3	2	5	0.0-0	0.0-0	0	1	0	0	0
Northwestern <sup>21</sup>	3	2	5	0.0-0	0.0-0	0	0	0	0	0
Connecticut <sup>22</sup>	3	2	5	0.5-5	0.0-0	0	1	0	0	0
Notre Dame <sup>23</sup>	1	4	5	0.0-0	0.0-0	0	1	0	0	0
NC State <sup>24</sup>	2	6	8	0.5-1	0.0-0	0	0	0	0	0
Florida State <sup>25</sup>	2	5	7	0.0-0	0.0-0	0	1	0	0	0
Louisville <sup>26</sup>	5	3	8	0.0-0	0.0-0	0	0	0	0	0
Wake Forest <sup>27</sup>	3	3	6	1.0-1	1.0-1	0	0	0	0	0
North Carolina <sup>28</sup>	6	1	7	1.0-3	0.0-0	1	0	0	0	0
Virginia <sup>29</sup>	5	5	10	0.0-0	0.0-0	0	0	0	0	0
Pittsburgh <sup>30</sup>	3	4	7	0.0-0	0.0-0	0	0	0	0	0
Troy <sup>31</sup>	5	1	6	0.0-0	0.0-0	0	1	0	0	0

Opponent	KOR	Yds	Lg	TD	PR	Yds	Lg	TD	
Clemson <sup>19</sup>	0	0	0	0	0	0	0	0	
Lafayette <sup>20</sup>	0	0	0	0	0	0	0	0	
Northwestern <sup>21</sup>	0	0	0	0	0	0	0	0	
Connecticut <sup>22</sup>	0	0	0	0	0	0	0	0	
Notre Dame <sup>23</sup>	0	0	0	0	0	0	0	0	
NC State <sup>24</sup>	0	0	0	0	0	0	0	0	
Florida State <sup>25</sup>	0	0	0	0	0	0	0	0	
Louisville <sup>26</sup>	0	0	0	0	0	0	0	0	
Wake Forest <sup>27</sup>	0	0	0	0	0	0	0	0	
North Carolina <sup>28</sup>	0	0	0	0	0	0	0	0	
Virginia <sup>29</sup>	0	0	0	0	0	0	0	0	
Pittsburgh <sup>30</sup>	0	0	0	0	0	0	0	0	
Troy <sup>31</sup>	0	0	0	0	0	0	0	0	

#### 2024

Opponent	Solo	Ast	Total	TFL	QBS	INT	PBU	CF	FR	QBH
Elon	1	0	1	1.0-4	0.0-0	0	0	0	0	0
Northwestern <sup>32</sup>	4	4	8	0.0-0	0.0-0	0	1	0	0	0
Connecticut <sup>33</sup>	5	2	7	0.0-0	0.0-0	0	2	0	0	0
Middle Tennessee <sup>34</sup>	1	0	1	0.0-0	0.0-0	0	0	0	0	0
North Carolina <sup>35</sup>	2	4	6	0.0-0	0.0-0	0	0	0	0	0
Georgia Tech										

lorida	State
IIM	

Miami
NC State

Virginia Te	ech
Wake For	act

## 2024

Opponent	KOR	Yds	Lg	TD	PR	Yds	Lg	TD	
Elon	0	0	0	0	0	0	0	0	
Northwestern	0	0	0	0	0	0	0	0	
Connecticut	0	0	0	0	0	0	0	0	
Middle Tennessee	0	0	0	0	0	0	0	0	
North Carolina	0	0	0	0	0	0	0	0	
Georgia Tech									
Florida State									

# SMU SMU

Miami
NC State

## Virginia Tech

# Wake Forest

Year	G/GS	Solo	Ast	Total	TFL	QBS	INT	PBU	CF	FR	QBH
2020	11/0	8	4	12	0.0-0	0.0-0	0	0	0	1	0
2021	12/5	28	15	43	1.0-1	0.0-0	0	3	0	0	0
2022	13/13	44	30	74	1.5-2	1.0-1	2	1	1	1	1
2023	13/13	42	46	88	3.0-10	1.0-1	1	6	0	1	0
2024	5/4	13	10	23	1.0-4	0.0-0	0	3	0	0	0
Total	54/35	135	105	240	6.5-17	2.0-2	3	13	1	3	1
Year	G/GS	KOR	Yards	Avg.	TD	Lg					
<b>Year</b> 2020	<b>G/GS</b> 11/0	<b>KOR</b> 17	Yards 355	<b>Avg.</b> 20.88	<b>TD</b> 0	<b>Lg</b> 40					
				_		_					
2020	11/0	17	355	20.88	0	40					
2020 2021	11/0 12/5	17 34	355 818	20.88	0 2	40 94					
2020 2021 2022	11/0 12/5 13/13	17 34 15	355 818 380	20.88 24.06 25.33	0 2 0	40 94 67					
2020 2021 2022 2023	11/0 12/5 13/13 13/13	17 34 15 0	355 818 380 0	20.88 24.06 25.33 0.00	0 2 0	40 94 67 0					

**NOTE:** Recovered one muffed punt for a TD against Virginia Tech, 2020 **NOTE:** Returned one kickoff 86 yards for a TD against Pittsburgh, 2021 **NOTE:** Returned one kickoff 94 yards for a TD against Miami, 2021

• M											
<b>DaShawn</b>	Stone	s									
2023											
Opponent	Solo	Ast	Total	TFL	QI	BS II	TV	PBU	CF	FR	QBH
Clemson		-DNP-									
Lafayette		-DNP-									
Northwestern	0	1	1	0.0-0	0.0	)-0	0	0	0	0	0
Connecticut		-DNP-									
Notre Dame		-DNP-									
NC State		-DNP-									
Florida State	0	0	0	0.0-0	0.0	)-0	0	0	0	0	0
Louisville	0	0	0	0.0-0	0.0	)-0	0	0	0	0	0
Wake Forest		-DNP-									
North Carolina		-DNP-									
VIrginia	0	0	0	0.0-0	0.0	)-0	0	0	0	0	0
Pittsburgh		-DNP-									
Troy	0	0	0	0.0-0	0.0	)-0	0	0	0	0	0
2024											
Opponent	Solo	Ast	Total	TFL	QI	BS II	TV	PBU	CF	FR	QBH
Elon <sup>1</sup>	4	2	6	0.0-0	0.0	)-0	0	0	0	0	0
Northwestern	1	1	2	0.0-0	0.0	)-0	0	0	0	0	0
Connecticut	0	3	3	0.0-0	0.0	)-0	0	0	0	0	0
Middle Tennesse	ee 2	2	4	0.0-0	0.0	)-0	1	0	0	1	0
North Carolina	0	5	5	0.0-0	0.0	)-0	0	0	0	0	0
Georgia Tech											
Florida State											
SMU											
Miami											
NC State											
Virginia Tech											
Wake Forest											
.,	C ICC	Cala	A	Takal	TF1	OBC	INIT	DDI	CF	FD	QBH
<b>Year</b> 2023	<b>G/GS</b> 5/0	Solo 0	Ast 1	Total 1	<b>TFL</b> 0.0-0	<b>QBS</b> 0.0-0	<b>INT</b> 0	<b>PBU</b>	0	0	<b>QБП</b>

20

21

14

0.0-0 0.0-0

0.0-0 0.0-0

0

2024

Total

10/1

			F.					
Star Thomas	S RB							
2020								
Opponent	Rush	Yds	Lg	TD	Rec	Yds	Lg	TD
Hutchinson CC	6	32	20	1	0	0	0	0
Dodge City CC		7 100	<u>8</u> 24	0 1	0	0	0	0
Highland CC - Kansas Butler CC - Kansas	24	154	43	4	0	0	0	0
Arkansas Baptist Coll		- DNP -	43		0			
Fort Scott CC	ege	- DNP -						
Garden City CC	5	19	14	0	1	3	3	0
Independence CC	7	90	50	0	1	-1	0	0
2021								
Opponent	Rush	Yds	Lg	TD	Rec	Yds	Lg	TD
Hutchinson CC <sup>1</sup>	16	77	30	0	0	0	0	0
Dodge City CC <sup>2</sup>	15	86	51	1	2	1	4	0
Highland CC - Kansas	<sup>3</sup> 4	58	37	1	0	0	0	0
Butler CC - Kansas <sup>4</sup>	20	227	82	2	1	14	14	0
Fort Scott CC <sup>5</sup>	13	69	22	1	1	17	17	0
Garden City CC <sup>6</sup>	8	11	5	0	0	0	0	0
Independence CC <sup>7</sup>	14	42	18	0	1	-1	0	0
Butler CC - Kansas <sup>8</sup>	4	-2	4	0	1	3	3	0
2022								
Opponent	Rush	Yds	Lg	TD	Rec	Yds	Lg	TD
Nevada	5	9	- <b>5</b>	0	1	2	2	0
Minnesota	3	7	4	0	1	1	1	0
UTEP	11	47	11	0	2	50	44	0
Wisconsin	9	46	22	0	0	0	0	0
Hawaii	11	144	57	1	1	8	8	0
FIU	9	19	5	1	0	0	0	0
					1			
New Mexico	13	54	37	1		-1	0	0
Massachusetts	7	23	7	0	1	-2	0	0 1
Lamar	5	21	9	0		30	30	
Missouri	9	35	12	1	0	0	0	0
Liberty	7	11	8	0	1	39	39	1
Valparaiso <sup>9</sup>	10	56	23	1	1	6	6	0
Bowling Green <sup>10</sup>	9	48	13	0	2	18	15	1
2023	Rush	Yds	l a	TD	Doo	Yds	۱a	TD
Opponent			<b>Lg</b> 9		Rec		Lg	0
Massachusetts	8 12	42		0	2	20	18	
Western Illinois Libertv <sup>11</sup>		96	25	2	3	32	13	0
	4	3	11	0	2	26	14	0
New Mexico <sup>12</sup>	10	54	15	1	0	0	0	0
Hawaii	9	38	15	0	4	35	21	1
FIU	8	25	13	1	2	17	11	0
Sam Houston	9	21	5	0	0	0	0	0
UTEP	7	42	14	0	0	0	0	0
Louisiana Tech <sup>13</sup>	10	88	40	0	2	17	10	0
Middle Tennessee	4	21	12	0	1	13	13	0
Western Kentucky	7	85	40	0	0	0	0	0
Auburn	7	67	31	0	1	17	17	1
Jacksonville State	8	22	11	0	3	23	13	0
Liberty	8	39	14	0	1	-6	0	0
Fresno State	1	10	10	0	1	6	6	0
2024								
Opponent	Rush	Yds	Lg	TD	Rec	Yds	Lg	TD
Elon	13	23	12	0	1	17	17	0
Northwestern	17	58	11	0	0	0	0	0
Connecticut <sup>14</sup>	22	122	22	0	1	24	24	0
Middle Tennessee <sup>15</sup>	17	111	25	2	0	0	0	0
North Carolina <sup>16</sup>	30	166	19	1	2	45	29	1
Georgia Tech	50	100				73		
Florida State								

Year	G/GS	Rush	Yards	Avg.	TD	Lg
2020	6/0	66	402	6.09	6	50
2021	8/8	94	568	6.04	5	82
2022	13/2	108	520	4.81	5	57
2023	15/3	112	653	5.83	4	40
2024	5/3	99	480	4.85	3	25
Total	47/16	479	2,626	5.48	23	82
Year	G/GS	Rec	Yards	Avg.	TD	Lg
<b>Year</b> 2020	<b>G/GS</b> 6/0	Rec 2	Yards 2	<b>Avg.</b> 1.00	<b>TD</b> 0	<b>Lg</b> 3
	•			_		_
2020	6/0	2	2	1.00	0	3
2020 2021	6/0 8/8	2	2 34	1.00 5.67	0	3 17
2020 2021 2022	6/0 8/8 13/2	2 6 12	2 34 151	1.00 5.67 12.58	0 0 3	3 17 44

**NOTE:** Played the 2020 and 2021 seasons at Coffevville Community College **NOTE:** Played the 2022 and 2023 seasons at New Mexico State


Florida State SMU Miami NC State Virginia Tech Wake Forest

										-
<b>Wesley Wil</b>	<u>liam</u>	<b>S</b> DE								
2023										
Opponent	Solo	Ast	Total	TFL	QBS	INT	PBU	CF	FR	QBH
Clemson	1	1	2	0.0-0	0.0-0	0	0	0	0	1
Lafayette	1	0	1	1.0-2	0.0-0	0	1	0	0	0
Northwestern	0	1	1	0.0-0	0.0-0	0	0	0	0	0
Connecticut	2	0	2	1.0-5	0.0-0	0	0	0	0	0
Notre Dame	0	5	5	0.0-0	0.0-0	0	0	0	0	0
NC State	1	3	4	0.0-0	0.0-0	0	0	0	0	1
Florida State	2	1	3	1.5-2	1.0-2	0	0	0	0	0
Louisville	2	1	3	1.0-3	0.0-0	0	0	0	0	0
Wake Forest	11	5	6	0.5-2	0.0-0	0	0	0	0	0
North Carolina	1	1	2	0.0-0	0.0-0	0	0	0	0	0
Virginia	0	7	7	1.0-2	0.0-0	0	0	0	0	0
Pittsburgh	0	1	11	0.0-0	0.0-0	0	0	0	0	0
Troy <sup>1</sup>	0	2	2	0.5-4	0.5-4	0	0	0	0	0
2024										
Opponent	Solo	Ast	Total	TFL	QBS	INT	PBU	CF	FR	QBH
Elon <sup>2</sup>	1	4	5	1.0-6	0.5-5	0	0	0	0	0
Northwestern <sup>3</sup>	2	0	2	1.0-4	0.0-0	0	0	0	0	1
Connecticut <sup>4</sup>	1	2	3	0.0-0	0.0-0	0	1	0	0	1
Middle Tennessee <sup>5</sup>	3	0	3	2.0-18	2.0-18	0	0	1	0	1
North Carolina <sup>6</sup>	2	2	4	0.0-0	0.0-0	0	0	0	0	2
Georgia Tech										
Florida State										
SMU										
Miami										
NC State										
Virginia Tech										
Wake Forest										

Year	G/GS	Solo	Ast	Total	TFL	QBS	INT	PBU	CF	FR	QBH	
2022	1/0	0	0	0	0.0-0	0.0-0	0	0	0	0	0	_
2023	13/1	11	28	39	6.5-20	1.5-6	0	1	0	0	2	
2024	5/5	9	8	17	4.0-28	2.5-23	0	1	1	0	5	
Total	19/6	20	36	56	10.5-48	4.0-29	0	2	1	0	7	

**NOTE:** Blocked two field goals against Clemson, 2023 **NOTE:** Blocked a punt against Elon, 2024





1942-2024

-41 years of service as Duke's radio play-by-play announcer -Called 471 consecutive football games from September 11, 1976 to November 26, 2016

-Duke Athletics Hall of Fame Class of 2018

-North Carolina Sports Hall of Fame Class of 2006

-Stanly County Sports Hall of Fame Class of 1993

-Three-time recipient of the North Carolina Broadcaster of the Year honor (1988, 1991, 2011)