



26 Bowl Appearances • 552 All-Time Wins • 12 Bowl Victories • 44 ACC Victories Since 2014



#20/#19 Louisville Cardinals

2-0 · 0-0 ACC

Georgia Tech Yellow Jackets 3-1, 1-1 ACC



Saturday, Sept. 21, 2024 • 3:30 p.m.• L&N Stadium • Louisville, Ky. • 59,823

VS.

2024 Schedule/Results

Date	Opponent (TV)	Time/Res							
Aug. 31	Austin Peay (ACC)	W, 62-0							
Sept. 7	Jacksonville St. (ACCX)	W, 49-14							
Sept. 21	Georgia Tech* (ESPN2)	3:30 p.m.							
Sept. 28	at Notre Dame (Peacock)	3:30 p.m.							
Oct. 5	SMU*	TBA							
Oct. 12	at Virginia*	TBA							
Oct. 19	Miami*	TBA							
Oct. 25	at Boston College* (ESPN2)	7:30 p.m.							
Nov. 2	at Clemson*	TBA							
Nov. 16	at Stanford*	TBA							
Nov. 23	Pitt*	TBA							
Nov. 30	at Kentucky	TBA							
*ACC Game									
All times	EST.								

On the Air

TV: ESPN2

• Play-by-Play: Mike Monaco	
Analyst: Mike Morrison	

•	Ar	٦C	ily:	st:	//\ike	Morrisc
					_	-

- Sideline: Dawn Davenport
- Online:
- Mobile App:

Radio: Louisville Sports Properties

•	Play	-by-Play:	Paul	Rogers	
---	------	-----------	------	--------	--

- Analyst: Craig Swabek
- Sideline: Jody Demling
- Engineer: Scott Cason
- LIVESTATS: louisville.statbroadcast.com

Social Media

X: @LouisvilleFootball | @GoCards.com | @Jeff Brohm

Instagram: Louisvillefb

Facebook: Facebook.com/LouisvilleFB

Strategic Communications

- Rocco Gasparro: Primary Contact
- Phone: 502-852-0102
- Email: rocco@gocards.com
- Cell: 502-262-2258

Stephen Williams (Secondary): Associate SID • Phone: 502-852-4857

• Email: s.williams@gocards.com

Mailing Address:

/ laining / laaness.
Louisville Strategic Communications
2100 S. Floyd St.
Louisville, Ky. 40208



#20/#I9 LOUISVILLE CARDINALS Head Coach: Jeff Brohm Record at Louisville: 12-4 Overall Record: 78-48

GEORGIA TECH YELLOW JACKETS Head Coach: Brent Key Record at Georgia Tech: 14-11 Overall Record: Same

GAME INFORMATION Facility: L&N Stadium Capacity: 59,823 TV: ESPN2 Radio: Louisville Sports Properties Series Record: GT leads 2-1 Last Meeting: Louisville 39-34, 2023 Series Streak: WI

CARDINALS OPEN ACC PLAY AT HOME VERSUS GEORGIA TECH

- After coming off the first of two bye weeks, the University of Louisville opens up Atlantic Coast Conference action when the Cards host Georgia Tech at L&N Stadium for the first time since 2018. Kickoff is scheduled for 3:30 p.m. on ESPN2.
- The Cardinals and Yellow Jackets are meeting for the fourth time in school history, with Georgia Tech holding a 2-1 advantage. Louisville won last season's contest 39-34 in the 2023 season opener for both schools in the Chick-fila-A Kickoff Classic.
- The Cardinals moved to 2-0 with an impressive 49-14 win over Jacksonville State on Sept. 7 at L&N Stadium. Quarterback Tyler Shough completed 21-of-33 passes for 349 yards and a pair of touchdowns a 48-yard strike to Chris Bell and a 12-yarder to Mark Redman.
- Louisville rushed for 233 yards and five touchdowns in the win, with five different players scoring on the ground. Maurice Turner led the way with 60 yards and a touchdown and Keyjuan Brown and Duke Watson each ran for 51 yards and a touchdown.
- The Cards enter Saturday's contest with the nine-best rushing offense in the nation, averaging 263.0 yards per game.
- Wide receiver Ja'Corey Brooks has emerged as the top receiver after catching six passes for 89 yards in the win over Jacksonville State, upping his season totals to 13 receptions for 172 yards and one score.
- Louisville amassed 610 yards of total offense, its second highest total under Jeff Brohm. The Cards reached 500 yards of total offense in back-to-back games for the first time since doing so Oct. 2-9, 2021, vs. Wake Forest and Virginia.
- Quincy Riley recorded his first interception of the season, giving him 14 in his career and seven at Louisville.
- By scoring 49 points in the win, Louisville has scored at least 30 points for the eighth time in nine home games under Brohm.
- Linebacker Stanquan Clark led Louisville defenders with nine tackles, including six solo stops as the Cardinals held the Gamecocks to 290 yards of total offense. The sophomore linebacker is the team leader in tackle with 11 after two contests.

THE SERIES

- This will be the fourth meeting between Louisville and Georgia Tech, with the Yellow Jackets holding a 2-1 series advantage.
- In their first trip to Louisville in 2018, the Yellow Jackets handed the Cardinals 66-31 defeat at L&N Stadium.
- Louisville opened the 2023 season with a 39-34 win over Georgia Tech at Mercedes Benz Stadium. The Yellow Jackets opened a 28-13 halftime lead before the Cardinals stormed back by scoring 26 second-half points to open the Jeff Brohm era.

HEAD COACHES

Louisville: Head coach Jeff Brohm is in his second season at Louisville and his 11th overall as a head coach. He owns a 78-48 overall coaching record and has won eight or more games six times during his career. Brohm has guided the Cards to an 12-4 record in his return to his alma mater.

▶ Georgia Tech: Brent Key is 14-11 in a little more than two seasons at Georgia Tech. He took over as the interim coach in 2022 and guided the Yellow Jackets to a 4-4 record before being named the full-time leader.

MEDIA INFORMATION

The University of Louisville Strategic Communications Office is ready to assist you to make the experience of covering UofL Athletics productive and rewarding.

Swain Student Activity Center 2100 S. Floyd St Louisville, Ky. 40208 502-852-0102 Website: GoCards.com

FOOTBALL CONTACTS

Rocco Gasparro (Primary) Director of Media Relations rocco@gocards.com 502-852-0102 (Office) 502-262-2258 (Cell)

Stephen Williams (Secondary) Associate Director stephen@gocards.com

ON THE WEB

Information on the University of LouisivIle football team is available at www.Go-Cards.com. To receive the UofL updates via email, please send a request to Rocco Gasparro (rocco@gocards.com).

PRACTICES

During a typical Saturday game week, media may interview players and coaches on Monday following head coach Jeff Brohm's weekly press conference. Practice is generally closed to the public. Anyone hoping to observe practice should contact UofL Athletics Strategic Communications in advance. Failure to do so may result in an individual's removal from the venue. During regulars season practices, unless otherwise noted, still and television photographers will be allowed to shoot stretching and select periods.

LIVE STATISTICS

 Live in-game statistics will be available via StatBroadcast.

INTERNET

Wireless Internet is available in the press box at L&N Stadium. Members of the Strategic Communications staff will be available to assist you.

WEEKLY MEDIA AVAILABILITY

Head Coach Jeff Brohm will be available to the media every Monday at 11 a.m. ET during the season with the exception of UofL's bye week. The press conference is streamed live on @LouisvilleFB. Players will be made available following Coach Brohm's press conference.

MEDIA CREDENTIALS

- Requests for official working media credentials should be directed to the UofL Strategic Communications Office. All requests should be received no later than noon, four days prior to the game. Visit the football page at GoCards.com to request credentials online.
- Season credentials will be available for pickup prior to the first game. Credentials may be picked up on gameday at the media will call located at Gate 7 of L&N Stadium. On gameday, media should park in the Yellow Lot and enter L&N Stadium through Gate 6 or Gate 8.

SCOUTING PASSES

Professional scouts may obtain credentials through UofL's Strategic Communications Office. Scouts will be issued seating in the press box on a space-available basis.

JEFF BROHM RADIO SHOW

- The hour-long program with Coach Jeff Brohm presented by the Coyler Law Firm at Rooster's, Paul Rogers will air weekly from 7-8 p.m. ET on 93.9 FM The Ville. Fans can listen online at iheart. com and through 93.9 Tunein app. For those who can't catch the program live, a podcast of the weekly program will be made available free of charge on 93.9 the Ville.
- Wednesday, August 28th
- Wednesday, September 4th
- Wednesday, September 18th
- Wednesday, September 25th
- Wednesday, October 2nd
- Wednesday, October 9th
- Wednesday, October 16th
- Tuesday, October 22nd
- Tuesday, October 29th
- Wednesday, November 13th
- Wednesday, November 20th
- Tuesday, November 26th

QUICK FACTS

· | · | · | · | · |

Head Coach: Jeff Brohm Alma Mater: Louisville Louisville Record: 12-4 Career Record: 78-48 (11th season)

ASSISTANT COACHES/SUPPORT STAFF

2	IAFF
	Brian Brohm, Offensive Coordinator/QB
	Ron English, Co-Def. Coordinator/Secondary
	Mark Hagen, Co-Def. Coordinator/DL
	Chris Barclay, Running Backs
	Steve Ellis, Cornerbacks
	Mark Ivey, Linebackers
	Karl Maslowski, Special Teams/Asst. LB
	Garrick McGee, Wide Receivers
	Richard Owens, Offensive Line
	Ryan Wallace, Tight Ends
_	Greg Brohm, Chief of Staff
	Domenic Reno, Strength and Conditioning
	Brison Manor, Assistant Strength Coach
	Brandon Pringle, Associate Strength Coach
	Geoff Stanford, Assistant Strength Coach
	Clarence Yancey, Assistant Strength Coach
	Ed Connell, Director of Equipment
	Shawn Love, Head Athletic Trainer
	Pete Nochta, Director of Recruiting
	John Herron, Dir. of Recruiting Strategy
	Trent Mossbrucker, Recruiting Coordinator
	Robyn Mattingly, Operations Coordinator
	Alec Pezuti, Video Coordinator
	Deion Branch, Development
	Jontavius Morris, Recruiting Coordinator
	Andrew Coverdale, QC Specialist
	Adam Mueller, Quality Control Specialist
	Mason Petrino, Quality Control Specialist
	Brian Reader, Quality Control Specialist

- Brian Redder, Quality Control Specialist
 Mark Sander, Quality Control Specialist
- Brandon Sharp, Quality Control Specialist
- Anna Williams, Operations Coordinator

GENERAL INFORMATION

Location: Louisville, Ky. Founded: 1798 Enrollment: 23,000 Football Stadium: L&N Stadium Capacity: 59,823 Surface: FieldTurf Nickname: Cardinals Colors: Red and Black Conference: Atlantic Coast Conference President: Dr. Kim Schatzel Athletic Director: Josh Heird Faculty Representative: Krista Wallace-Boaz Website: GoCards.com Twitter: @LouisvilleFB Instagram: @LouisvilleFB

2024 UNIVERSITY OF LOUISVILLE ROSTERS

ALPI	HABETICAL						NUMERICAL	_
#	Player	Pos	Ht	Wt	Cl	Hometown/Previous School	No. Name	Pos.
3	Duece Adams	QB	6-1	170	Fr.	Austin, Texas/Vandergrift	0 Chris Bell	WR
44	Eli Adams	WR	6-0	170	Fr.	Austin, Texas/Vandergrift	1 Ja'Corey Brooks	WR
2	Brady Allen	QB	6-6	220	R-So.	Fort Branch, Ind. / Gibson Southern	2 Jadon Thompson	WR
9	Drew Allen	WR	6-2	195	Fr.	Louisville, Ky. /Trinity	3 Quincy Riley	DB
70	Hamilton Atkins	TE	6-4	250	Fr.	Louisville, Ky. / St. Xavier	4 Maurice Turner	RB
15	Harrison Bailey	QB	6-5	230	R-Sr.	Marietta, Ga. / Marietta/UNLV	5 Caullin Lacy	WR
)	Chris Bell	WR	6-2	220	Jr.	Yazoo City, Miss. / Greenville Christian	6 Stanguan Clark	LB
39	Shaun Boykins	WR	6-1	190	Fr.	Radcliff, Ky. /North Hardin	7 Jimmy Calloway	WR
]	Ja'Corey Brooks	WR	6-3	195	R-Sr.	Bradenton, Fla. / IMG/Alabama	9 Ashton Gillotte	DL
25	Isaac Brown	RB	5-9	190	Fr.	Homestead, Fla. / Homestead	9 Tyler Shough	QB
22	Keyjuan Brown	RB	5-10	210	R-Fr.	Atlanta, Ga. / South Atlanta	10 Ben Perry	DB
56	Renato Brown	OL	6-4	315	R-Sr.	West Palm Beach, Fla. / Palm Beach	10 Pierce Clarkson	QB
44	Selah Brown	DL	6-2	285	R-So.	Louisville, Ky. / Male	11 Jamari Johnson	TE
7	Jimmy Calloway	WR	6-0	190	R-Jr.	Morrow, Ga. / Morrow/Tennessee	12 Brady Allen	QB
57	M.J. Campbell	LB	6-0	250	Fr.	Indianapolis, Ind. / Decateur West	12 Tamarion McDonald	DB
18	T.J. Capers	LB	6-2	220	R-Fr.	Miami, Fla. / Columbus	13 Aaron Williams	DB
72	Micah Carter	DL	6-6	250	R-Fr.	Louisville, Ky. / St. Xavier	13 Duece Adams	QB
43	Trent Carter	LB	6-3	225	Fr.	Jacksonville, Fla. / The Bolles School	14 Sam Vaulton	QB
21	Donald Chaney	RB	5-11	220	R-Jr.	Homestead, Fla. / Belen Jesuit/Miami	14 Corey Thorton	DB
36	Destin Cheirs	DB	6-2	190	R-Fr.	Madisonville, Ky. / North Hopkins		DB QB
5	Stanguan Clark	LB	6-3	230	So.	Miami, Fla. / Miami Central		LB
10	Pierce Clarkson	QB	6-1	195	R-Fr.	Bellflower, Calif. / St. John Bosco		
52	Saadig Clements	DL	6-4	290	R-Fr.	Henderson, Ky. / Henderson	17 Travis Egan	QB
51 51	Austin Collins	OL	6-3	295	R-Jr.	Perrysburg, Ohio / Perrysburg	18 Sam Young	QB
53	Drew Covington	LB	6-3	235	Fr.	Cincinnati, Ohio / Turpin / Toledo	18 T.J. Capers	LB
78	Joe Crocker	OL	6-6	310	R-Fr.	Nashville, Tenn. / Franklin Road	19 Tramel Logan	DL
34	Izayah Cummings	TE	6-4	235	R-Sr.	Louisville, Ky. / Male/Kentucky	19 Drew Allen	QE
54 59	Vic Cutler	OL	6-3	300	R-Sr.	West Monroe, La. / West Monroe	20 Tayon Holloway	DE
32		LB	6-0	230	R-Sr.		20 Ryan Zimmerman	QE
92 97	Jurriente Davis		6-4	230		Greensboro, N.C. / Dudley / Texas A&M	21 D'Angelo Hutchinson	DE
	Maurice Davis	DL			Fr.	Albany, Ga. / Dougherty	21 Donald Chaney	RE
73	Jared Dawson	DL	6-2	305	R-Jr.	Collierville, Tenn. / Collierville	22 Keyjuan Brown	RB
39	Trey Durbin	WR	6-1	210	Fr.	Elizabethtown, Ky/Elizabethtown	23 Tahveon Nicholson	DB
17	Travis Egan	QB	6-2	205	R-Fr.	Mt. Washington, Ky. / Bullitt East	24 Ahmari Huggins-Bruce	WR
37	Dan Foster	LB	6-3	225	R-Sr.	Riviera Beach, Fla. / Dwyer / Texas State	25 Isaac Brown	RB
43	Shammai Gates	RB	5-11	185	Fr.	Louisville, Ky./Male	26 M.J. Griffin	DB
)	Ashton Gillotte	DL	6-3	275	Sr.	Boca Raton, Fla. / Boca Raton	26 Duke Watson	RB
58	Michael Gonzalez	OL	6-4	305	Sr.	Indian Trail, N.C. / Sun Valley	27 Devin Neal	DB
98	Adonijah Green	DL	6-6	240	R-Fr.	Ellenwood, Ga. / Cedar Grove	28 Daeh McCullough	DB
26	M.J. Griffin	DB	6-1	200	R-Sr.	Ypsilanti, Mich. / Temple	29 Blake Ruffin	DB
50	Thor Griffith	DL	6-2	320	R-Sr.	Portsmouth, N.H./Portsmouth/Harvard		DB
94	Jordan Guerad	DL	6-2	295	R-Sr.	Valricico, Fla. / Bloomingdale		
79	Makhete Gueye	OL	6-6	305	R-So.	Bradenton, Fla. / Venice Senior	31 Jathan Hatch	DB
31	Jathan Hatch	DB	6-2	190	Fr.	Corinth, Miss./ Biggersville	32 Jurriente Davis	LB
31	Cataurus Hicks	WR	5-10	180	R-Fr.	Miami, Fla. / Miami Central	32 Hayden Travelstead	LS
73	Brady Hodges	Р	6-1	200	Sr.	Knoxville, Tenn. / Farragut	33 Myles Jernigan	DL
20	Tayon Holloway	DB	6-1	190	R-So.	Virginia Beach, Va. / Green Run/UNC	34 TJ Quinn	LB
49	Kris Hughes	WR	5-11	190	R-Fr.	Morganfield, Ky. / Union County	35 Antonio Watts	LB
24	Ahmari Huggins-Bruce	WR	5-11	180	Sr.	Dillon, S.C./Dillon/South Carolina	36 Destin Cheirs	DE
2]	D'Angelo Hutchinson	DB	6-3	195	Jr.	St. Petersburg, Fla. / Northeast	36 Cooper Ranvier	ķ
33	Myles Jernigan	DL	6-3	235	R-Sr.	Grand Prairie, Texas / S. Grand Prairie / Cal	37 Dan Foster	LE
52	Fred Johnson	OL	6-5	290	Fr.	Cleveland, Ohio / Glenville	37 A.J. Vinateri	K/F
1	Jamari Johnson	TE	6-5	265	R-Fr.	Inglewood, Calif. / Inglewood	38 Brock Travelstead	k
28	Nick Keller	K	6-1	200	R-So.	Hebron, Ky. / Conner	39 Carter Schwartz	F
17	Jaedon King	WR	6-0	175	R-Fr.	Columbus, Ind. / Carmel	39 Trey Durbin	WF
7) 7]	Richard Kinley	DL	6-3	235	R-Sr.	Memphis, Tenn. / Lausanne / M. Tennessee	40 Jaiden Spearman	DE
18	Shai Kochav	LS	6-3	230	R-Jr.	Miami, Fla. / TRU Prep/Arkansas St.	40 Jaiden Spearman 41 Ramon Puryear	DI
+0 90	Rene Konga	DL	6-4	290	R-Sr.	Ontario, Canada / Colonel / Rutgers	42 Jaden Minkins	DE
35	Nate Kurisky	TE	6-3	240	R-So.	Washington, D.C. / Gonzaga	42 Joden Minkins 43 Shammai Gates	RE
5	Caullin Lacy	WR	5-10	190	Sr.	Mobile, Ala. / Faith Academy/S. Alabama		LE
3 49	Eli Limouris	DB	5-10	190	Fr.	Glen Ellyn, Ill./ Glenbard West		
							44 Selah Brown	DL
9	Tramel Logan	DL	6-4	250	R-Sr.	Miami, Fla. / Booker T. Washington / USF	44 Eli Adams	WF
51	Ellis McAdoo	OL	6-5	295	Fr.	Oakdale, Conn. /St. Thomas More	45 Duane Martin	TE
16	Brady McEnaney	LB	6-2	220	Fr.	Louisville, Ky. / Trinity	46 Brady McEnaney	LS
32	Jahlil McClain	WR	5-11	180	R-Fr.	Bellflower, Calif. / St. John Bosco	47 Jaedon King	WF
45	Duane Martin	TE	6-2	260	Sr.	Laurens, S.C. / Laurens District 55	48 Shai Kochav	LS
28	Daeh McCullough	DB	6-2	190	R-Fr.	South Bend, Ind. / St. Joseph	48 Dakadrien Saunders	DB
77	Ransom McDermott	OL	6-8	305	Fr.	Noblesville, Ind. / Noblesville	49 Kris Hughes	WR
/								

ALPHABETICAL

2024 UNIVERSITY OF LOUISVILLE ROSTERS

#	Player	Pos	Ht	Wt	CI	Hometown/Previous School	NUME	RICAL	
" 12	Tamarion McDonald	DB	6-2	195	Sr.	Memphis, Tenn. / Whitehaven/Tennessee	No.	Name	Pos.
86	Antonio Meeks	WR	6-1	195	Jr.	Liburn, Ga. / Shiloh/Tuskegee	50	Thor Griffith	DL
76	Jonathan Mendoza	OL	6-9	310	R-Sr.	Westhampton Beach, N.Y. /Westhampton	50	Pete Nyara	OL
87	Dylan Messman	TE	6-5	230	Fr.	Saline, Mich. / Saline	51	Austin Collins	OL
50	Rasheed Miller	OL	6-7	310	R-Jr.	Lake Wales, Fla./Lake Wales/Ga, Souh.	51	Jake Scianna	LB
71	Monroe Mills		6-7	315	R-Sr.	Columbia, Mo./Father Tolton/Texas Tech	52	Saadia Clements	DL
42	Jaden Minkins	DB	5-10	180	R-Fr.	Louisville, Ky. / Ballard	52	Fred Johnson	OL
+2 30	Rae'mon Mosby	DB	6-0	180	Fr.	Marrero, La./ Westlake	53	Lance Robinson	OL
27 27	Devin Neal	DB	6-0	210	Sr.	Lexington, Ky. / Douglass//Baylor	53	Drew Covington	LB
23	Tahveon Nicholson	DB	5-11	185	R-Jr.	Jacksonville, Fla./Riverside/Illinois	53	Jaxon Panariello	LB
50	Pete Nyara	OL	6-4	300	R-Jr.	Indianapolis, Ind./Brownsburg/N. Illinois	55		OL
50 54	Jaxon Panariello	LB	6-2	220	R-Fr.	Louisville, Ky. / St. Xavier		Jimmy Williams	
0	Ben Perry	DB	6-3	205	R-Jr.	Chicago, III. / Hillcrest	55	William Spencer	DL
58	Xavier Porter	DL	6-2	205	Fr.	Tampa, Fla. / Tampa Catrholic	56	Renato Brown	OL
30 41		DL	6-3	270	R-Sr.		57	M.J. Campbell	DL
41 34	Ramon Puryear	LB		2/5		Louisville, Ky. / Eastern	58	Xavier Porter	DL
	TJ Quinn		6-1		R-Jr.	Valdosta, Ga. / Lowndes	59	Vic Cutler	OL
36	Cooper Ranvier	K	6-3	205	Fr.	Lexington, Ky. / Fredrick Douglass	60	Rasheed Miller	OL
33	Mark Redman	TE	6-6	255	R-Sr.	Newport Beach, Calif. / Del Mar / SD St.	61	Ellis McAdoo	OL
95	Mason Reiger	DL	6-4	250	Sr.	Hoffman Estates, III. / Conant	68	Michael Gonzalez	OL
3	Quincy Riley	DB	6-0	195	R-Sr.	Columbia, S.C. / A.C. Flora/Middle Tenn.	70	Trevonte Sylvester	OL
53	Lance Robinson	OL	6-4	295	Sr.	Camilla, Ga. / Mitchell County	71	Monroe Mills	OL
29	Blake Ruffin	DB	6-3	210	R-Jr.	Louisville, Ky. / Trinity / Eastern Illinois	73	Madden Sanker	OL
73	Madden Sanker	OL	6-5	310	R-Fr.	Douglasville, Ga. / South Paulding	76	Jonathan Mendoza	OL
48	Dakadrien Saunders	DB	5-10	180	Jr.	Eminence, Ky. / Eminence	77	Ransom McDermott	OL
39	Carter Schwartz	Р	6-4	230	R-Fr.	Louisville, Ky. / Trinity	78	Joe Crocker	OL
51	Jake Scianna	LB	5-11	220	Fr.	Frankfort, III. / Lincoln Way East	79	Makhete Gueye	OL
)	Tyler Shough	QB	6-5	225	R-Sr.	Chandler, Ariz. / Hamilton/Texas A&M	80	Jolo Stone, Jr.	WR
38	Jaleel Skinner	TE	6-5	225	So.	Greer, S.C. / IMG Academy / Miami	81	Cataurus Hicks	WR
10	Jaiden Spearman	DB	6-1	200	Fr.	Cornelius, N.C. / William Amos Hough	82	Jahlil McClain	WR
55	William Spencer	DL	6-5	305	R-Fr.	New Albany, Ind. / New Albany	83	Mark Redman	TE
30	JoJo Stone, Jr.	WR	5-11	180	Fr.	Fairburn, Ga. / Langston Hughes	84	Izavah Cumminas	TE
0	Trevonte Sylvester	OL	6-6	280	R-Jr.	Breaux Bridge, La. / Breaux Bridge	85	Nate Kurisky	TE
9	Dezmond Tell	DL	6-1	295	Sr.	Stockbridge, Ga. / Dutchtown	86	Antonio Meeks	WR
)	Jadon Thompson	WR	6-2	190	Sr.	Chicago, III. / Naperville, III./Cincinnati	87	Dylan Messman	TE
4	Corey Thornton	DB	6-1	195	Sr.	Miami, Fla. / Booker T. Washington/UCF	88	Jaleel Skinner	TE
38	Brock Travelstead	К	6-1	205	Sr.	Acworth, Ga. / North Paulding	89	Shaun Boykins	WR
32	Hayden Travelstead	LS	6-0	200	R-Fr.	Acworth, Ga. / North Paulding	90	Adam Winkenhofer	
1	Maurice Turner	RB	5-10	190	Jr.	Nicholls, Ga. / Coffee			K
4	Sam Vaulton	QB	6-3	210	Jr.	Knoxville, Tenn. / Venice	90	Rene Konga	DL
37	A.J. Vinateri	K/P	6-l	190	R-So.	Zionsville, Ind. / Zionsville	90	Hamilton Atkins	TE
26	Duke Watson	RB	6-0	180	Fr.	Forsyth, Ga. /Mary Parsons	91	Richard Kinley	DL
35	Antonio Watts	LB	6-2	225	Jr.	Columbus, Ga. / Carver	92	Micah Carter	DL
3	Aaron Williams	DB	6-2	185	R-Fr.	Moreno Valley, Calif. / S. John Bosco	93	Brady Hodges	P
55	Jimmy Williams	OL	6-4	290	Fr.	Fort Lauderdale, Fla. / American Heritage	93	Jared Dawson	DL
90	Adam Winkenhofer	К	5-10	195	Fr.	Bardstown, Ky. / Bethlehem	94	Jordan Guerad	DL
8	Sam Young	QB	6-3	195	Jr.	LaGrange, Ky. / Óldham County	95	Mason Reiger	DL
20	Ryan Zimmerman	QB	6-6	215	Fr.	Nobelsville, Ind. / Guerin Catholic	97	Maurice Davis	DL
						/ · · · · · · · ·	98	Adonijah Green	DL
							98	Nick Keller	K
							99	Dezmond Tell	DL

PRONUNCIATIONS

Renato Brown	reh-NOT-oh
Selah Brown	SAY-luh
Saadiq Clements	Sa-deek
Ashton Gillotte	jill-LOT-ee
Adonijah Green	A-don-i-jay
Jordan Guerard	Ger-raud
Shai Kochav	shy KOE-chav
Nate Kurisky	kuh-RISK-ee
Tahveon Nicholson	Tay-vee-on
Pete Nygra	Nie-GRA
Jaxon Panariello	Pan-a-rellow
Ramon Puryear	ruh-MOAN PER-year

Mason Reiger	RYE-ger
Jake Scianna	ski-anna
Tyler Shough	Shuck
Jaleel Skinner	Ja-lee-al
Brock Travelstead	TRAV-ull-stead
Sam Vauton	Vau-ton
A.J. Vinatieri	Vin-a-terry
Adam Wunkenhofer	WINK-en-hofer

DEPTH CHART

OFF	EN	ISE						
QB 9)	Tyler Shough (6-5, 225, R-Sr.)	10	Pierce Clarkson (6-1, 195, R-Fr.) OR 1	5 H	arrison Bailey (6-5, 230, R-Jr.) OR	12 B	Brady Allen (6-6-, 220, R-So.)
OR 1	3	Deuce Adams (6-1, 170, Fr.)						
RB 4	1	Maurice Turner (5-10, 190, Jr.)	21	Donald Chaney (5-11, 220, R-Jr.)	2	2 Keyjuan Brown (5-10, 210, R-Fr.)	25	Isaac Brown (5-9, 190, Fr.)
WR ()	Chris Bell (6-2, 220, Jr.)	7	Jimmy Calloway (6-0, 190, R-Jr.)				
WR 1		Ja'Corey Brooks (6-3, 195, R-Sr.)	86	Antonio Meeks (6-1, 195, Jr.)				
WR 2	2	Jadon Thompson (6-2, 190, Sr.)	81	Cataurus Hicks (5-10, 180, R-Fr.)	4	9 Kris Hughes (5-11, 190, R-Fr.)	82	Jahlil McClain (5-11, 180, R-Fr.)
TE 8	33	Mark Redman (6-5, 255, R-Sr.)	11	Jamari Johnson (6-5, 265, R-Fr.) OR	8	5 Nate Kurisky (6-3, 240, R-So.)	88	Jaleel Skinner (6-5, 225, So.)
8	34	Izayah Cummings (6-4, 235, R-Sr.)						
LT 7	7]	Monroe Mills (6-7, 315, R-Jr.)	70	Trevonte Sylvester (6-6, 280, R-Jr.)				
LG 6	68	Michael Gonzalez (6-4, 305, Sr.)	73	Madden Sanker (6-5, 310, R-Fr.)				
C 5	50	Pete Nygra (6-4, 300, R-Jr.)	59	Victor Cutler (6-3, 300, R-Sr.)				
RG 5	56	Renato Brown (6-4, 315, R-Sr.) OR	51	Austin Collins (6-3, 295, R-Jr.)				
RT 7	76	Jon Mendoza (6-9, 310, R-Sr.)	60	Rasheed Miller (6-7, 310, R-Sr.)				

DEFENSE

_		-				
DE	9	Ashton Gillotte (6-3, 275, Sr.)	41	Ramon Puryear (6-3, 275, R-Sr.)	91	Richard Kinley (6-3, 235, R-Sr.)
NT	99	Dez Tell (6-1, 290, Jr.)	90	Rene Konga (6-4, 290, R-Sr.)	55	Woo Spencer (6-5, 305, R-Fr.)
DT	93	Jared Dawson (6-2, 305, R-Jr.)	50	Thor Griffith (6-2, 320, R-Sr.)		
DE	19	Tramel Logan (6-4, 250, R-Sr.)	33	Myles Jernigan (6-2, 235, R-Sr.)	98	Adonijah Green (6-6, 240, R-Fr.)
LB	35	Antonio Watts (6-2, 225, Jr.) OR	10	Ben Perry (6-3, 205, R-So.)		
LB	6	Stanquan Clark (6-3, 230, So.)	15	Dan Foster (6-3, 230, R-Sr.)		
LB	34	T.J. Quinn (6-1, 230, R-Jr.)	32	Jurriente Davis (6-0, 230, R-Sr.)	18	T.J. Capers (6-2, 220, R-Fr.)
CB	14	Corey Thornton (6-1, 195, Sr. OR	23	Tahveon Nicholson (5-11, 185, R-Sr.)	13	Aaron Williams (6-2, 185, R-Fr.)
CB	3	Quincy Riley (6-0, 185, R-Jr.)	20	Tayon Holloway (6-1, 190, R-So.)		
FS	12	Tamarion McDonald (6-2, 195, Sr.) C	R	27Devin Neal (6-0, 210, Sr.)		
SS	26	M.J. Griffin (6-1, 200, R-Sr.)	21	D'Angelo Hutchinson (6-3, 195, Jr.)		

SPECIAL TEAMS

Ρ	93	Brady Hodges (6-1, 200, Sr.)		39Carter Schwartz (6-4, 230, R-Fr.)
К	38	Brock Travelstead (6-1, 205, Sr.)	98N	ick Keller (6-1, 200, R-So.)
н	93	Brady Hodges (6-1, 200, Sr.)	39	Carter Schwartz (6-4, 230, R-Fr.)
LS	48	Shai Kochav (6-3, 240, R-Jr.)	46	Brady McEnaney (6-2, 225, Fr.)
KR	4	Maurice Turner (5-10, 190, Jr.)	25	Isaac Brown (5-9, 190, Fr.)
PR	3	Quincy Riley (6-0, 185, R-Sr.)	2	Jadon Thompson (6-2, 190, Sr.)

OFFENSIVE COACHING STAFF



Brian Brohm (PB) Off. Coord./QB




Running Backs



Wide Receivers



Richard Owens Offensive Line



Ryan Wallace Tight Ends

DEFENSIVE COACHING STAFF



Ron English (PB) Def. Coord./Sec.



Steve Ellis Defensive Backs



Defensive Line



Linebackers



Karl Maslowski Special Teams

LAST TIME THEY MET

OPPONENT BREAKDOWN

Head Coach: Brent Key				
Record at Georgia Tech: Third Season				
Conference: Atlantic Coast Conference				
2024 Record: 3-1				
2024 Conference Record: 1-1				
2023 Record: 7-6				
2023 Conference Record: 5-3				

GAME-BY-GAME LAST MEETINGS

GEORGIA TECH (I-2)						
HOME: 0-1, AWAY: 0-1, NEUTRAL: 1-0						
DATE WLT SITE SCORE TOTAL						
OCT. 5, 2018	L	Н	31-66	31-66		
OCT. 9, 2020	L	А	27-46	58-112		
SEPT. 1, 2023	W	Ν	39-34	97-146		

	1	st	2nd	3rd	4th	F
Louisville		6	7	10	16	39
Georgia Tech		0	28	0	6	34
			d 33-yd fi			
			d 30-yd fi		:-1.)	
			l pass fror		аск)	
	Cooley	l-yd	run (Stew	art kick)		
5:42 LOU	- Coler	nan	9-yd pass	from Plu	mmer (ki	ck)
3:17 GT- 0	Cooley	23-y	d run (kick	c)		
0:42 GT -	Lane 4	8-yd	pass from	n King (k	ick)	
8:19 LOU	- Trave	lstea	d 22-yd F	G		
4:41 LOU	- Thras	h 5-y	/d pass fro	om Plumi	mer (kick	:)
8:08 LOU	- Thras	h 20	-yd pass f	rom Plun	nmer (kic	k)
3:41 LOU	- Jorda	n 74	-yd run (ki	ck)		
2:37 LOU	- Trave	lstea	d 38-yd F	G		
1:07 GT -	Singlet	on 5	-yd pass f	rom King	ı (pass fa	iled)
					•T	

	GT	LOU
FIRST DOWNS	21	23
NET YARDS RUSHING	34-227	38-175
NET YARDS PASSING	247	313
CompAttempts-Int	18-31-1	19-32-1
TOTAL OFFENSE YARDS	474	488
Total Offense Plays	65	70
Fumbles: Number-Lost	1-0	1-1
Penalties: Number-Yards	7-59	2-20
PR: Number-Yards-TD	2-6-0	3-24-0
KR: Number-Yds-TD	1-23-0	2-35-0
INT: Number-Yds-TD	11-0	1-0-0
Fumble: Number-Yds-TD	0-0-0	0-0-0
Possession Time	29:54	30:06
Third-Down Conversions	l of ll	6 of 13
Fourth-Down Conversions	l of l	0 of 1
Red-Zone Scores-Chances	6-6	3-5
Sacks By: Number-Yards	1-10	0-0

Individual Statistics

ī

Rushing: UL: Jordan 7-96-1, Plummer 9-51-0, Turner 7-30-0, Guerendo 6-27-0; GT: King 10-53-0, Cooley 9-52-2, Haynes 11-51-0

Passing: UL: Plummer 18-31-1-247-3; **GT:** King 19-32-1-313-3

Receiving: UL: Thrash 7-88-2, Coleman 3-66-1, Huggins-Bruce 3-18-0, Bell 2-40-0, Calloway 1-16-0, Guerendo 1-13-0, Jordan 1-6-0; **GT:** Rutherford 5-85-0, Haynes 4-56-0, Lane 3-69-1, Singleton 2-34-1

RECORD UNDER BROHM

	2024	STREAK
Overall	2-0	W2
Home	2-0	W2
Road	0-0	W1
Neutral	0-0	L2
Conference	0-0	W4
Home	0-0	L4
Road	0-0	W1
Neutral	0-0	LI
Non-Conference	2-0	W2
Home	2-0	W2
Road	0-0	W1
Neutral	0-0	L2
Postseason	0-0	L2

2024 ACC STANDINGS

TEAM	ACC	OVERALL
Syracuse	1-0	2-0
Boston College	1-0	2-1
Virginia	1-0	2-1
Georgia Tech]-]	3-1
SMU	0-0	2-0
Louisville	0-0	2-0
Cal	0-0	2-0
NC State	0-0]-]
North Carolina	0-0	1-0
Duke	0-0	1-0
Miami	0-0	2-0
Wake Forest	0-1]-]
Pitt	0-0	1-0
Virginia Tech	0-0	0-1
Clemson	0-0]-]
Stanford	0-0	0-1
Florida State	0-2	0-3

LOUISVILLE (2-0, 0-0 ACC)					
TEAM STATISTICS	UL	OPP			
Points/Game	55.0	7.0			
First Downs	52	28			
Rushing/Game	263.0	82.0			
Total Offense/Game	590.5	198.0			
Fumbles-6-60ost	0-0]-]			
Penalties	9-72	4-30			
Time of Possession	29:10	30:50			

RUSHING	i Att	Net	Avg	TD	YPG
Brown	13	166	12.8	1	83.0
PASSING	C-A-I	Pct.	Yds	TD	YPG
Shough	39-57-0	68.4	581	6	290.5
RECEIVIN	IG Rec	Yds	Avg	TD	YPG
Brooks	13	172	13.2	1	86.0
DEFENSE	U-A-TT	TFL	Sck.	Int	. PB
Clark	7-4-11	1-2	0-0	0	0
Dawson	5-3-8	3-13	2-11	0	0

THE MATCHUP

Georgia Tech (3-I, I-I ACC)				
TEAM STATISTICS	ĠT	OPP		
Points/Game	36.5	17.8		
First Downs	89	71		
Rushing/Game	179.3	98.5		
Total Offense/Game	446.3	317.5		
Fumbles-Lost	3-0	2-2		
Penalties	20-169	15-145		
Time of Possession	26:26	30:42		

INDIVIDUAL LEADERS							
RUSHING	Att	Net	Avg	TD	YPG		
Haynes	46	213	4.6	4	53.3		
PASSING	C-A-I	Pct.	Yds	TD	YPG		
King	81-106-1	76.4	962	6	240.5		
RECEIVIN	G Rec	Yds	Avg	TD	YPG		
Rutherford	22	285	13.0	2	71.3		
Singleton	16	250	13.0	1	62.5		
DEFENSE	U-A-TT	TFL	Sck.	Int	. PB		
Efford	12-20-32	3.5	1	0	0		

2024 NCAA TEAM CATEGORY	RANKI UL	NGS Opp
Total Offense	4	66
Rushing Offense	9	55
Passing Offense	13	13
Team Passing Efficiency	12	22
Scoring Offense	3	32
Total Defense	7	36
Rushing Defense	25	53
Passing Yards Allowed	10	81
Team Passing Effic. Def.	21	98
Scoring Defense	9	51
Turnover Margin	14	63
3rd Down Conv. Pct	11	30
4th Down Conv. Pct	1	37
3rd Down Conv. Pct Def.	5	64
Red Zone Offense	71	47
Red Zone Defense	22	32
Net Punting	130	32
Punt Returns	57	62
Kickoff Returns	127	123
First Downs Offense	3	26
First Downs Defense	89	100
Time of Possession	13	36

2024 HONORS

Isaac Brown

ESPN Freshman Preseason All-American

Renato Brown

Athlon's Preseason 4th Team All-ACC

Donald Chanev

Athlon's Preseason 4th Team All-ACC

Ashton Gillotte

- Walter Camp Preseason 1st Team AA
- Athlon's 2nd Team Preseason 1st Team AA
- Phil Steele Preseason 1st Team AA Phil Steele Preseason 1st Team All-ACC
- Athlon's Preseason 1st Team All-ACC All-ACC Preseason Team
- First Team Preseason AP All-American
- Lombardi Award Watch List
- Sporting News Preseason First Team AA Bednarik Award Watch List

Michael Gonzalez

- Phil Steele Preseason 1st Team All-ACC
- Athlon's Preseason 2nd Team All-ACC

M.J. Griffin

Athlon's Preseason 4th Team All-ACC

- Caullin Lacy Phil Steele Preseason 4thTeam AA
- Athlon's 4th Team Preseason 1st Team AA
- Phil Steele Preseason 1st Team All-ACC
- Athlon's Preseason 1st Team All-ACC Biletnikoff Award Watch List

Devin Neal

Phil Steele Preseason 3rd Team All-ACC Athlon's Preseason 3rdTeam All-ACC

Pete Nygra

Rimington Award Watch List

T.J. Quinn

Phil Steele Preseason 3rd Team All-ACC Athlon's Preseason 2nd Team All-ACC

- Quincy Riley Phil Steele Preseason 2nd Team All-ACC
- Athlon's Preseason 1st Team All-ACC Jim Thorpe Award Watch List
- Bednarik Award Watch List

Tyler Shough

- Unitas Award Watch List
- Athlon's Preseason 1st Team All-ACC Jim Thorpe Award Watch List

GENERAL NOTES

KEY STORYLINES

- The Cards are looking to go 3-0 to open the season for the second-straight season and are hoping to top last season's 6-0 start before they dropped a game at Pittsburgh last season.
- The Cards are averaging 55.0 points per game, which ranks third nationally.
- Head coach Jeff Brohm becomes the first Louisville coach to start 2-0 in his first two seasons since Bobby Petrino did so from 2003 to 2006 and 2014.
- Louisville extended its streak of holding opponents scoreless on their first possession to 20 games. Louisville has held its opponent scoreless in the first quarter for the 14th time in its last 17 games
- Tyler Shough has been impressive in two starts, throwing for 581 yards and six touchdowns in a pair of wins. His six touchdowns are tied for the sixth most nationally and is tied for second in the ACC. Shough is completing a solid 68.4 percent of his throws and is averaging 14.9 yards a completion.
- Louisville ranks second nationally with an average of 8.2 yards per carry. The Cards stand fourth nationally with seven runs of 20 or more yards and are fourth with four rushes of over 30 yards.
- Freshman running back Isaac Brown is the team's leading rusher with 166 yards, an average of 83.0 yards per game, while another rookie Duke Watson is second with 137 yards and two scores. Watson ranks second nationally with an average of 13.7 yards per carry, while Brown is fourth in the country at 12.8 yards a tote.
- Louisville has scored seven or more touchdowns in back-to-back games for the first time since doing so in each of the first four games of the 2016 season.
- Louisville has completed passes to 12 or more different receivers in each of the first two games, including 15 different pass catchers in the season opener against Austin Peay.
- The offensive line has yet to yield a sack in the first two games of the season. Shough hasn't been sacked in 57 pass attempts since taking over as the starter.
- Louisville has totaled 19.0 tackles for loss in the first two games, ranking eighth in the country. Jared Dawson, Tamarion McDonald and Tramel Logan each have 3.0 tackles for loss through two contests
- Louisville has outscored the opposition 128-28 in the last 16 games, including a 24-0 margin thus far in 2024.
- Head coach Jeff Brohm is 8-1 in two sea-sons at Louisville.

HOME IS WHERE THE "W" IS

- Louisville is 121-46 (72.1) at L&N Cardinal Stadium since the start of the 1998 season.
- The Cardinals are 27-14 at home in ACC

games since joining the league in 2014.

- Head coach Jeff Brohm is 8-1 all-time at L&N Stadium as head coach of the Cardinals.
- Brohm's teams are averaging 41.6 points per game since taking over the program, scoring over 50 points on three different occasions.
- Louisville has scored at least 30 points for the eighth time in nine home games under Brohm.

CARDS IOTH SEASON IN THE ACC

- Louisville begins its 10th season in the ACC when the Cards host Georgia Tech on Sept. 21. Louisville is 5-5 in ACC openers and has won two of its last three league beginners.
- Since joining the Atlantic Coast Conference in 2014, the Cardinals have posted a 44-38 overall record, with a pair of 7-1 seasons.
- The Cards defeated Georgia Tech 39-34 in last season's season opener in Atlanta.
- The Cardinals are 27-14 all-time at home in the ACC and has won seven consecutive league games at L&N Stadium since falling to Florida State 35-31 to open the home league schedule last season.
- The seven-game home conference winning streak is tied for the second-longest home winning streak in conference play.
- It's the longest since winning 12 straight in Conference USA and Big East from 2003-2006.

DURING THE SEPTEMBER MONTH

- The Cardinals have enjoyed success during the month of September, winning at a 58.4 clip in their history.
- Louisville is a solid 91-43-2 at home, where it plays its next two games in the month of September.
- Since taking over as the UofL head coach, Brohm has auided his teams to a perfect 6-0 record during the month of September.
- Head coach Jeff Brohm's team are 20-14 all-time during the month of September.

CHURNING OUT NFL TALENT

- Louisville made another major imprint on the NFL Draft during 2024 with four total selections – the most for the program since matching the feat in 2018.
- It marked the 10th time since 2003 that the Cardinals had four or more players selected.
- After running back Issac Guerendo was taken in the fourth round (69th pick) by the San Francisco 49'ers, cornerback Jarvis Brownlee was a fifth-round selection by the Tennessee Titans, and followed with the fifth round selection of Jamari Thrash by the Cleveland Browns. Running back Jawhar Jordan was a sixth-round pick by Houston.

RECORD BREAKDOWN

Category (Overall	ACC
at L&N Stadium	8-1	4-0
in Away Games	2-1	2-1
at Neutral Sites	2-2	1-0
Day Games	7-2	4-0
Night Games	5-2	3-1
vs. Top 25 teams	2-1	1-0
vs. Top 10 teams	1-1	0-0
vs. Top 5 teams	0-1	0-0
TV games	12-4	7-1
on ESPN	4-0	4-0
on ABC	2-2	1-0
on ESPN2	0-0	0-0
on ESPNU	0-0	0-0
on ACC Network	4-0	2-0
on Big Ten Network	1-0	0-0
on CW	0-1	0-1
on Fox	0-1	0-0
Scoring first	11-4	6-1
Opponents score first	1-0	1-0
Leading at halftime	8-2	4-1
Trailing at halftime	3-2	3-0
Tied at halftime	1-0	0-0
Leading after 3rd Q	8-2	4-1
Trailing after 3rd Q	3-3	3-1
Tied after 3rd Q	1-0	1-0
Overtime games	0-0	0-0
Scoring < than 20 pts	1-1	1-0
Scoring 20-29 pts	2-2	-
Scoring 30-39 pts	5-1	4-0
Scoring 40-49 pts	1-0	0-0
Scoring 50+ pts	3-0	1-0
Allow < than 20 pts	7-1	3-0
Allow 20-29 pts	3-0	2-0
Allow 30-39 pts	2-2	2-1
Allowing 40+ points	0-1	0-0
300-399 yards of offense	4-1	3-0
400-499 yards of offense	4-2	3-1
500-599 yards of offense	2-0	1-0
600+ yards offense	2-0	0-0
Rushing for <than 100="" td="" yards<=""><td>1-2</td><td> - </td></than>	1-2	-
Rushing for 150+ yards	11-2	6-0
Passing for less than 300 yard		5-0
Passing for 300-399 yards	4-1	2-1
Passing for 400-499 yards	0-0	0-0
Passing for 500+ yards	0-0	0-0
Allow < 100 yards rushing	7-3	4-1
Allow 100-199 yards rushing	5-1	3-0
Allow 200+ yds rushing	0-0	0-0
Allow < 200 yards passing	6-1	4-0
Allow 200-299 yards passing	3-2	1-1
Allowing 300-399 yards passing		3-0
Allow 400+ yards passing	0-0	0-0
Allow < 300 yards offense	6-3	3-1
Allow 300-399 yards offense	1-0	0-0
Allow 400-499 yards of offens		4-0
Allow 500+ yards of offense	0-0	0-0
Having no turnovers	5-0	3-0
Forcing no turnovers	2-2	2-1
Leading turnover margin	8-0	4-0
	1-4	1-1
Trailing turnover margin		
Tied in turnover margin	3-0	2-0
Having 0-1 takeaways	6-4	4-1
Having 2 or more takeaways	6-0	3-0
Leading in time of possession When trailing in time of poss.		5-1
WHEN IRCHING IN TIME OF DOSS	3-1	2-0

GENERAL NOTES

IO-WIN SEASONS

- Head coach Jeff Brohm became the first coach to win 10 games in his first season when he guided his team to a 10-4 overall mark, and also was only the fifth coach to accomplish the feat in school history.
- Brohm's team was just the seventh team to reach the 10-win plateau and the first since the 2013 campaign when the Cardinals went 12-1 in their first season in the American Athletic Conference.
- Howard Schnellenberger's 1990 team was the first team to reach 10 wins when the squad went 10-1-1 and defeated nationally ranked Alabama in the Fiesta Bowl.

10-WIN TEAMS

1990	10-1-1	H. Schnellenberger	Fiesta
2001	11-2	John L. Smith	Liberty
2004	11-1	Bobby Petrino	Liberty
2006	12-1	Bobby Petrino	Orange
2012	11-2	Charlie Strong	Sugar
2013	12-1	Charlie Strong	Russell

WELCOME TO LOUISVILLE

The Cardinals welcom	ed 27 transfers to the ros
ter for the 2024 seaso	
Ja'Corey Brooks	WR
Donald Chaney	RB
Izayah Cummings	TE
Victor Cutler	OL
Dan Foster	LB
Thor Griffith	DL
	DL
Jordan Guerad	
Jurriente Davis	LB
Tayon Holloway	DB
Myles Jernigan	DL
Richard Kinley	DL
Rene Konga	DL
Caullin Lacy	WR
Tramel Logan	DL
Tamarion McDonald	DB
Daeh McCullough	DB
Antonio Meeks	WR
Jonathan Mendoza	OL
Rasheed Miller	OL
Monroe Mills	OL
Tahveon Nicholson	DB
Pete Nygra	OL
Mark Redman	TE
Blake Ruffin	DB
Tyler Shough	QB
Jaleel Skinner	TE
Corey Thornton,	DB

TAKING DOWN THE RANKS

- Last season, the Cardinals defeated two AP ranked opponents in the same season for only the second time in school history when they knocked off No. 10 Notre Dame 33-20 and No. 20 Duke 23-0.
- The shutout over Duke marked the first over

a ranked a opponent in school history.

- The Cardinals are 20-63 all-time against teams ranked in the Associated Press Poll.
- Head coach Jeff Brohm is 10-15 all-time against opponents ranked in the AP Poll, which includes a 2-1 record since taking over at Louisville.
- As a Power 5 head coach, Brohm's teams have gone 10-12. He went 8-11 in his six seasons at Purdue.

BROHM VS. TOP 25 OPPONENTS

Dec. 2, 2023	vs. #4 Florida State	6-16
Oct. 28, 2023	#20 Duke	23-0
Oct. 7, 2023	#10 Notre Dame	33-20
Oct. 1, 2022	at #21 Minnesota*	20-10
Nov. 12, 2022	at #21 Illinois*	31-24
Dec. 3, 2022	vs. #2 Michigan	22-43
Sept. 18, 2021	at #10 Notre Dame	13-27
Oct. 16, 2021	at #2 lowa*	24-7
Oct. 23, 2021	#25 Wisconsin*	13-30
Nov. 6, 2021	#3 Michigan State*	40-29
Nov. 13, 2021	at #4 Ohio State*	31-59
Nov. 14, 2020	#23 Northwestern*	20-27
Oct. 5, 2019	at #12 Penn State*	7-35
Oct. 19, 2019	at #23 lowa*	20-26
Nov. 23, 2019	at #12 Wisconsin*	24-45
Sept. 22, 2018	#23 Boston College	30-13
Oct. 20, 2018	#2 Ohio State*	49-20
Nov. 3, 2018	#16 lowa*	38-36
Sept. 2, 2017	vs. #16 Louisville	28-35
Sept. 23, 2017	#8 Michigan*	10-28
Oct. 14, 2017	at #7 Wisconsin*	9-17
Nov. 11, 2017	at #23 Northwestern*	13-23
Sept. 10, 2016	at #1 Alabama	10-38
Oct. 24, 2015	at #5 LSU	20-48
Nov. 28, 2014	at #19 Marshall (ot)	67-66
Conference game		

CARDINAL GRADUATES

■ Thirty-one student-athletes on the 2024 football team have already graduated with their bachelor's degree: Harrison Bailey, Renato Brown, Donald Chaney, Izayah Cummings, Austin Collins, Vic Cutler, Jurriente Davis, Jared Dawson, Dan Foster, Ashton Gillotte, Michael Gonzalez, M.J. Griffin, Thor Griffith, Myles Jernigan, Richard Kinley, Tramel Logan, Duane Martin, Jonathan Mendoza, Monroe Mills, Ben Perry, Ramon Puryear, Mark Redman, Mason Reiger, Quincy Riley, Lance Robinson, Tyler Shough, Dez Tell, Jadon Thompson, Corey Thornton, Brock Travelstead.

LOOKING FOR THREE-STRAIGHT CONFER-ENCE CHAMPIONSHIP APPEARANCES

- Head coach Jeff Brohm looks for his thirdstraight conference championship game appearance if the Cards can represent the Atlantic Coast Conference again in Charlotte.
- Last season, the Cardinals made their first appearance in the title game, falling 16-6 to Florida State.

NATIONAL RANKINGS

Associated Press

	Associated Pr	ess
1	Texas	3-0
2	Georgia	3-0
3	Ohio State	2-0
4	Alabama	3-0
5	Ole Miss	3-0
6	Tennessee	3-0
7	Missouri	3-0
8	Miami	3-0
9	Oregon	3-0
10	Penn State	2-0
11	USC	2-0
12	Utah	3-0
13	Kansas State	3-0
14	Oklahoma State	3-0
15	Oklahoma	3-0
16	LSU	2-1
17	Notre Dame	2-1
18	Michigan	2-1
19	Louisville	2-0
20	Iowa State	2-0
21	Clemson]-]
22	Nebraska	3-0
23	Northern Illinois	2-0
24	Illinois	3-0
25	Texas A&M	2-1

Coaches Poll

1	Georgia	3-0
2	Texas	3-0
3	Ohio State	2-0
4	Alabama	3-0
5	Ole Miss	3-0
6	Oregon	3-0
7	Tennessee	3-0
8	Missouri	3-0
	Penn State	3-0
10	Utah	3-0
11	Miami	3-0
11	Utah	2-0
12	USC	3-0
13	Oklahoma	3-0
14	Kansas State	3-0
15	Oklahoma State	3-0
16	LSU	2-1
17	Michigan	2-1
18	Notre Dame	2-1
19	Clemson	2-1
20	Louisville	2-0
21	Iowa State]-]
22	Nebraska	3-0
23	Memphis	2-0
24	Texas A&M	2-1
25	UNLV	3-0

TRACKING THE CARDS

WEEK	AP	СР	CFP
Preseason	RV	NR	-
Week 1	22	24	-
Week 2	19	21	-
Week 3	19	20	-

GENERAL NOTES

- Before joining the Cards, Brohm led Purdue to the Big Ten West title where they ended up losing to Michigan in the Big Ten title game.
- Kirby Smart of Georgia is looking for his fourth-straight appearance in a title game, while Brohm and Jon Sumrall of Tulane, who guided Troy to back-to-back Sun Belt games are the only two coaches looking for their third consecutive.

OVERTIME RECORDS

- College football introduced overtime during the bowl season in 1995 and adopted it for regular season games in 1996. Since then, Louisville has played in 10 overtime games and has gone 5-5 in those games.
- Louisville hasn't played in an overtime game since winning at Cincinnati 31-24 during the 2013 season.
- Five of the 10 overtime games have come on the road. Louisville is 3-2 at L&N Stadium in extra time.

Date	Opponent	Score
10/7/99	at Army*	52-59 (2 OT)
9/2/00	Kentucky	40-34 (OT)
9/26/02	Florida State	26-20 (OT)
11/14/02	at Southern Miss.*	20-17 (2 OT)
10/4/03	at South Florida*	28-31 (2 OT)
10/15/05	at West Virginia*	44-46 (3 OT)
11/13/10	South Florida*	21-24 (OT)
10/26/12	Cincinnati*	34-31 (OT)
11/24/12	Connecticut*	20-23 (3 OT)
12/5/13	at Cincinnati*	31-24 (OT)

OVERTIME RECORDS

	W-L	Pct.	
Overall	5-5	.500	
Conference	3-5	.375	
Regular Season	5-5	.500	
Post-Season	0-0	.000	
Home	3-2	.600	
Away	2-3	.400	
Neutral	0-0	.000	
overtime period	4-1	.800	
overtime periods	1-2	.333	
overtime periods	0-2	.000	

FUTURE ACC SCHEDULES

- On Oct. 30, 2023. the ACC released its scheduling model for 2024-30 with the additions of SMU, Stanford and California.
- 2025: HOME: Boston College, Virginia, Clemson, California | AWAY: at Pittsburgh, at Virginia Tech, at Miami, at SMU
- 2026: HOME: Pittsburgh, Florida State, SMU, Stanford | AWAY: at Syracuse, at North Carolina, at NC State, at Georgia Tech
- 2027: HOME: Syracuse; Wake Forest, Virginia Tech, Clemson | AWAY: at Boston College, at Duke, at Miami, at California
- 2028: HOME: Boston College, NC State, Georgia Tech, California | AWAY: at Syracuse, at Virginia Tech, at Clemson, at SMU

- 2029: HOME: Syracuse, North Carolina, Duke, Virginia Tech | AWAY: at Pittsburgh, at Wake Forest, at Georgia Tech, at Stanford
- 2030: HOME: Boston College, Pittsburgh, Virginia, Georgia Tech | AWAY: at Syracuse, at NC State, at Duke, at Florida State

SEVEN WINS OVER BOWL TEAMS

- Louisville defeated seven bowl teams from its 2023 schedule last season, going 7-2 against programs that advanced to the postseason. The Cardinals defeated Georgia Tech, Boston College, NC State, Notre Dame, Duke, Virginia Tech and Miami, while suffering losses to Florida State and Kentucky.
- The 2024 season will see the Cards compete against eight teams who advanced to the postseason: Jacksonville State, Georgia Tech, Notre Dame, SMU, Miami, Boston College, Clemson and Kentucky.

CARDINALS WELCOME 4I NEWCOMERS

- Louisville welcomed 41 newcomers to the roster this season, 27 transfers and 14 high school student-athletes.
- The Cardinals added 13 players on the offensive side and 14 on defense. Jeff Brohm added five offensive linemen, three tight ends, three wide receivers, one quarterback and one running back.
- On defense, the Cards added six defensive linemen, six defensive backs and two linebackers.
- All 14 of the signed players in December were from high school. Nine of the signees are offensive players (one quarterback, two running backs, two wide receivers, one tight end and three offensive linemen) and five are defensive players (one linebacker, two defensive linemen, and two defensive backs).

FIRST TIME STARTERS

- Louisville had 13 new starters take the field when they opened the year against Austin Peay.
- Louisville welcomed seven first-time UofL starters on the offensive side of the ball led by quarterback Tyler Shough. Wide receiver Ja'Corey Brooks, running back Maurice Turner, offensive linemen Pete Nygra, Monroe Mills, and Jonathan Mendoza, and tight end Mark Redman were starters.
- Six players on the defensive side made their first starts at Louisville. Defensive backs Tamarion McDonald and Corey Thornton, defensive linemen Myles Jernigan and Rene Konga and linebackers Stanquan Clark and Antonio Watts were in the starting lineup.

SITUATIONAL RECORDS

	2023	2024
vs. Top 25 opponents	2-1	0-0
vs. Top-10 opponents]-]	0-0
UL scores first	9-3	2-0
Opponent scores first]-]	0-0
UL leads after 1st quarter	8-1	2-0
Opponent leads after 1st quarter	0-0	0-0
UL leads at halftime	6-2	2-0
Opponent leads at halftime	3-2	0-0
UL leads after 3rd quarter	6-1	2-0
Opponent leads after 3rd quarter	3-3	0-0
Overtime games	0-0	0-0

LOUISVILLE OFFENSE

SCORING: 20+ points	9-3	1-0
SCORING: 30+ points	7-1	2-0
TOTAL OFFENSE: 400+ yards	6-2	1-0
TOTAL OFFENSE: 500+ yards	2-0	2-0
RUSHING: 200+ yards	4-1	2-0
RUSHING: 300+ yards	1-0	0-0
RUSHING ATT: 40 or more	4-2	0-0
PASSING: 200+ yards	7-2	1-0
PASSING: 300+ yards	3-1	1-0
PASSING ATT: 25 or more	5-4	1-0
IST DOWNS: at least 20	6-3	2-0
3RD DOWN: convert at least 40%	3-2	2-0
TURNOVERS: two or less	9-2	2-0

LOUISVILLE DEFENSE

SCORING: allow 15 points or less	5-0	2-0
SCORING: allow 20 points or less	6-1	2-0
TO: allow 300 yards or less	5-3	2-0
RUSHING: allow 150 yards or less	8-3	2-0
RUSHING: allow 100 yards or less	6-3	1-0
PASSING: allow 150 yards or less	3-1	1-0
PASSING: allow 100 yards or less	2-1	1-0
IST DOWNS: allow 15 or less	4-2	1-0
3RD DOWN: opp. con 33% or less	6-3	2-0
TURN: opponent has two or more	5-0	0-0

TEAM COMPARISON

RUSHING YARDS: UL has more	9-2	2-0
PASSING YARDS: UL has more	4-3	2-0
TURNOVERS: UL has fewer	6-0	2-0
TIME OF POSSESSION: advantage	7-3	1-0
FIRST DOWNS: UL has more	6-3	2-0
PENALTIES: UL has fewer	4-1	1-0
SPECIAL TEAMS TD: UL scores	1-0	0-0

LOUISVILLE INDIVIDUALS

RUSHING: 100-yard rusher	6-1	1-0
PASSING: 200-yard passer	7-2	2-0
RECEIVING: 100-yard receiver	2-1	0-0
RUSH/PASS: 100-rush/200-pass	3-0	1-0

TRUE FRESHMAN

- Louisville had all 14 of its true freshmen who signed during the winter recruiting period saw action in Saturday's win over Austin Peay.
- The stars of the game were the two true freshmen running backs who combined to rush for 209 yards and a pair of touchdowns in the 62-0 win. Isaac Brown ran for 123 yards and Duke Watson added 86 in the victory.
- Quarterback Deuce Adams, wide receiver er Shaun Boykins, offensive linemen Fred Johnson, Jimmy William and Ransom Mc-Dermott and tight end Dylan Messman played on the offense.
- Linebacker Trent Carter, defensive lineman Xavier Porter and defensive backs Rae'mon Mosby and Jathan Hatch played on defense.
- A total of 100 players made an appearance versus Austin Peay.

NON-CONFERENCE ACTION

- Louisville played the second of its four non-conference games when it defeated Jacksonville State 49-14.
- Since joining the Atlantic Coast Conference, the Cardinals are 30-18 in non-conference action, including a 3-3 record last season.
- Head coach Jeff Brohm is 15-11 in non-conference action as a Power 4 head coach, which includes a 5-3 record at Louisville,

CONSISTENCY

- Head coach Jeff Brohm was one of the few staffs in the nation that kept his entire fulltime coaching staff intact from a year ago,
- Brohm kept all five coaches on the offensive side in Brian Brohm, Charis Barclay, Garrick McGee, Richard Owens and Ryan Wallace.
- On the other side of the football, Brohm also retained the entire group in Ron English, Steve Ellis, Mark Hagen, Mark Ivey and Karl Maslowski.
- Strength coach Domenic Reno also returned under Brohm.

SPREADING THE BALL AROUND

- Louisville has shown the ability to spread the football around the field over the first two games. A total of 17 different players have caught the football this season.
- In the season opener versus Austin Peay, the Cardinals saw 15 different players record receptions and 12 different players recorded receptions in the victory over Jacksonville State.
- Seven players have caught at least three passes for the Cardinals this season, with Ja'Corey Brooks leading the way with 13.

HUGGINS-BRUCE RETURNS

The Cardinals received a lift to the offense

NUMBERS TO KNOW

Ashton Gillotte has registered 23.0 sacks throughout his career, which stands ninth all-time in school history.

The Cardinals recorded 19 plays of 20 or more yards in the first two wins of the season.

20

9

19

The Cardinals haven't allowed a first quarter score in the last 20 contests.

Stanquan Clark led the Cards with nine tackles in the win over Jacksonville State.

when wide receiver Amhari Huggins-Bruce returned to the Louisville football program after transferring to South Carolina. Huggins-Bruce arrived back to campus the week of the season opener against Austin Peay.

- Since his return, Huggins-Bruce has caught two passes for 15 yards in the first two contests. He caught one pass for nine yards in the opener and another for six yards against Austin Peay.
- In four seasons, Huggins-Bruce has caught 82 passes for 1,036 yards and 10 touchdowns in 40 career games. He caught a career-best 31 passes for 365 yards and two touchdowns.

POINTS APLENTY

- Louisville enters its first Atlantic Coast Conference game versus Georgia Tech as the third-ranked scoring offense in the country at 55.5 points per game. The Cardinals have scored 62 in the opener against Austin Peay and added another 49 against Jacksonville State.
- Mississippi leads the country at 64.0 points per game, while Tennessee is next at 60.0 points per game. Louisville is tied for second nationally with 15 touchdowns scored through the first two games.
- The Cardinals have scored on 16 of 25 drives this season, which is a 64 percent scoring average through two games. Seven of the 16 scoring drives have been of 70 or more yards.
- Louisville has scored in 14 consecutive quarters, longest streak since scoring in the final 25 quarters of the 2017 season.
- The Cards have opened the season with a pair of 35-point wins for the fifth time in school history and the first time since 2013.

ACC PRESEASON POLL

Team	Points	
	FUILTS	
Florida State (81)	2708	
Clemson (55)	2657	
Miami (17)	2344	
NC State (8)	2318	
Louisville		1984
Virginia Tech (5)	1968	
SMU	1798	
North Carolina	1712	
Georgia Tech (1)	1539	
Cal (2)	1095	
Duke	1056	
Syracuse	1035	
Pitt	1016	
Boston College (1)	890	
Wake Forest	784	
Virginia	629	
Stanford	477	
	Clemson (55) Miami (17) NC State (8) Louisville Virginia Tech (5) SMU North Carolina Georgia Tech (1) Cal (2) Duke Syracuse Pitt Boston College (1) Wake Forest Virginia	Clemson (55) 2657 Miami (17) 2344 NC State (8) 2318 Louisville 2018 Virginia Tech (5) 1968 SMU 1798 North Carolina 1712 Georgia Tech (1) 1539 Cal (2) 1095 Duke 1035 Pitt 1016 Boston College (1) 890 Wake Forest 784 Virginia 629

2024 Preseason All-ACC Football Team

QB: Cam Ward, Miami (85)
RB: Omarion Hampton, North Carolina (114)
RB: Jaydn Ott, Cal (70)
WR: Kevin "KC" Concepcion, NC State (119)
WR: Xavier Restrepo, Miami (93)
WR: Elic Ayomanor, Stanford (42)
TE: Oronde Gadsden II, Syracuse (48)
AP: Jaydn Ott, Cal (49)
OT: Darius Washington, Florida State (93)
OT: Blake Miller, Clemson (53)
OG: Willie Lampkin, North Carolina (64)
OG: Michael Gonzalez, Louisville (56)
C: Maurice Smith, Florida State (62)
DE: Ashton Gillotte, Louisville (52)
DE: Rueben Bain, Jr., Miami (49)
DT: Joshua Farmer, Florida State (75)
DT: Aeneas Peebles, Virginia Tech (64)

LB: Barrett Carter, Clemson (129)
LB: Francisco Mauigoa, Miami (72)
LB: Marlowe Wax, Syracuse (67)
CB: Dorian Strong, Virginia Tech (65)
CB: Aydan White, NC State (56)
S: Jonas Sanker, Virginia (73)
S: R.J. Mickens, Clemson (44)
PK: Andres Borregales, Miami (92)
P: Alex Mastromanno, Florida State (81)
SP: Brashard Smith, SMU (36)

2024 ACC Preseason Player of the Year

Ro	ink Name, Position, School
1.	Cam Ward, QB, Miami (71)
2.	Omarion Hampton, RB, UNC (38)
3.	Barrett Carter, LB, Clemson (15)
4.	Kyron Drones, QB, Virginia Tech (13)
5.	Haynes King, QB, Georgia Tech (12)
6.	Jaydn Ott, RB, Cal (8)L
7.	Ashton Gillotte, DL, Louisville (5)

OFFENSIVE NOTES

The III points scored in the first two games is the most since 2016 when Lamar Jackson led the team to 132 points in a 70-14 win over Charlotte and a 62-28 victory at Syracuse.

FOURTH-RANKED TOTAL OFFENSE

- Jeff Brohm has continued to put a high-potent offensive attack on the field as evidence by the first two games of the season. Louisville enters Saturday's game with Georgia Tech ranked fourth nationally in total offense at 590.5 yards per game. The Cards totaled 610 yards of offense in the win over Jacksonville State on Sept. 7 — its second highest total under Brohm.
- In two seasons, Louisville has registered over 500 yards on four different occasions in a span of 16 games.
- In the season opener, Louisville rolled to a 62-0 win after totaling 571 yards of total offense.
- The Cards are averaging 8.9 yards per play the third best total in the nation behind Mississippi and Washington State.

	Top-Ranked Offenses		
1.	Mississippi	713.5	
2.	Arkansas	667.5	
3.	UCF	596.5	
4.	Louisville	590.5	
5.	Tennessee	589.0	

Yards Per PlayMississippi9.21Washington State9.08

1

2.	Washington State	9.08
3.	Louisville	8.88
4.	Auburn	8.87
5.	Purdue	8.83

The Cards rank second nationally with 19 plays of 20 or more yards and tied for seventh in the country with three plays of 50 or more yards.

THIRD-DOWN IMPROVEMENT

- Louisville has been efficient on third down through the first two contests. Louisville ranks 13th in the country in third down percentage at 55.5 percent. Louisville is 13-of-23 on third down after going a season best 9-of-13 in the win over Jacksonville State.
- The Cards were able to convert at a higher percentage against the Gamecocks because the average third-down distance was just 4.1 yards, compared to the 8.8 against Austin Peay, which saw the Cards go 4-of-10.
- Louisville enters the Georgia Tech contest ranked 13th nationally and third in the ACC in thirddown percentage at 56.5 percent.
- Louisville averaged 8.2 yards on first down in the win over Jacksonville State and gained a total of 302 yards on first down.

A NEW STARTER

- For the second-straight year, head coach Jeff Brohm introduced a new starting quarterback in transfer Tyler Shough, who is off to a 2-0 start. The seventh-year player has thrown for 581 yards and six touchdowns through the two wins. In the win over Jacksonville State, Shough completed 21-of-33 passes for 349 yards and a pair of touchdowns. It was the sixth 300-yard game of his career and the 10th multi-touchdown game.
- In his debut, Shough went 18-of-24 for 232 yards and four touchdown passes. Shough tied Browning Nagle's school record for most TD passes in a UofL starting debut with four.
- Shough's 232 yards passing was the highest first-half total for a QB in his UofL starting debut since Jay Gruden threw for 234 yards in the first half vs. WKU in 1986.
- In seven seasons between three schools, Shough has thrown for 5,206 yards and 42 touchdowns, while completing 63.2 percent of his passes.
- In three seasons at Texas Tech, Shough passed for 2,922 yards and 20 touchdowns. His best year came in 2022 when he threw for 1,304 yards and seven scores. In his last two games of that season, Shough combined to complete 55-of-89 passes for 687 yards and three scores, He threw for a career high 436 yards and two scores against Oklahoma, while completing 31-of-50 passes.
- At Oregon, Shough passed for 1,703 yards and 16 touchdown passes. He threw for 1,559 yards and 13 touchdowns, while completing 63.5 percent of his passes for the Ducks.
- With the Ducks in 2020, Shough was consistent in his first five games, passing for over 200 in a all five contests. In a win over UCLA, Shough passed for 334 yards and three touchdowns and was 21-of-30 for 312 yards with career high four touchdowns.

BROOKS OFF TO FAST START

With Caullin Lacy out with an injury, the Cardinals were looking for a go-to-receiver, and they might have found it in wide receiver Ja'Corey Brooks, a transfer from Alabama. The senior leads the team with 13 receptions for 172 yards and a touchdown. The Bradenton, Fla., native is fifth in the Atlantic Coast Conference in receptions per game at 6.5 and is ninth with an average of 86.0 yards per game.

OFFENSIVE NOTES

- In his first game with the Cards, Brooks caught seven passes for 86 yards and a nine-yard touchdown in the victory over Austin Peay.
- In the win over Jacksonville State, WR Ja'Corey Brooks led all receivers with six receptions for 89 yards.

FRESHMAN RUNNING BACKS TAKE THE STAGE

- The Cardinals lost a pair of NFL running backs last season in Isaac Guerendo and Jawhar Jordan so head coach Jeff Brohm went out and grabbed a pair of freshmen running backs who made an immediate impact in their collegiate debuts.
- True freshmen Isaac Brown and Duke Watson combined to rush for 303 yards and three touchdowns on just 23 carries (13.2 ypc.). Brown leads the way with 166 yards on 13 carries. He's averaging a healthy 12.8 yards per carry, which ranks fourth nationally for yards per carry.
- Brown led Louisville rushers with 123 yards and a touchdown on five carries in the season opener against Austin Peay and added one reception for nine yards. Brown had the highest rushing total in program history by a freshman in his first game.
- Brown became the first Louisville true freshman to rush for a TD since Keyjuan Brown did so vs. Murray State early last season. He posted the top mark by a freshman nationally and the 22nd-best by any back with 123 yards and his 24.6 yards per carry ranks third among all rushers nationally.
- Watson rushed for 86 yards and a TD on six carries versus Austin Peay and is second on the team with 137 yards and a pair of touchdowns. Watson and Brown are the third and fourth UofL true freshmen to rush for a TD in a season opener since 1970, following Larry Stricklin in 1985 and Anthony Allen in 2006.
- Watson is one of only three freshmen in the past 94 years to rush for a TD in Louisville's first two games of a season, joining Lamar Jackson (2015) and Tom Lucia (1947).
- Keyjuan Brown, who redshirted last season, is third on the team with 116 yards and is tied for the team lead with two scores. He tallied 51 yards and a touchdown against Jacksonville State and added 65 yards against Austin Peay. Brown is one of only three Louisville players in the past 70 years to rush for a TD in his first three games, joining Tiyon Evans (2022) and Calvin Prince (1976). He scored a touchdown in his lone game during the 2023 season.

OFFENSE HAS BEEN OFFENSIVE

- Louisville totaled 610 yards of total offense, its second highest total under Jeff Brohm, in the 49-14 win over Jacksonville State.
- The Cards reached 500 yards of total offense in back-to-back games for the first time since doing so Oct. 2-9, 2021, in wins over Wake Forest and Virginia.
- Louisville nets a 320-yard margin in total offense, reaching a 300-yard net margin in back-toback games for the first time since Sept. 23-30, 2017, vs. Kent State and Murray State.
- The Cardinals have rushed for over 200 yards in consecutive games for the fourth time in the Jeff Brohm era. Louisville ranks 13th nationally in rushing and stands second in the country with an 8.2 yards per carry average after two games.
- Five different players rushed for a touchdown against JSU, the first time Louisville has accomplished that vs. FBS competition since five players ran for TDs vs. Temple in 2006. Six different players have scored on the ground in the first two games.
- The Cardinals are averaging 8.9 yards a rush on first down and have recorded 21 first downs on rushing attempts.
- Louisville has registered 13 runs of 10 or more yards and seven or 20 or more yards.

30 IS A GOOD NUMBER

- In the first two seasons in Jeff Brohm's offense, the Cardinals are averaging 32.8 points per game after the 62-point outburst versus Austin Peay and the 49 points versus Jacksonville State. Thirty points has been the magic number for the Cardinals as they are now 9-1 in games when they scored 30 or more points, losing only once in a 38-31 loss at home to Kentucky.
- The 62 points in the win over Austin Peay were the most points scored by a Brohm coached team, besting the 56 points scored in wins over Murray State and Boston College last season.
- The Cards have tallied 20 or more points in 14 of 16 games.
- Louisville was 1-1 in contests where they scored 15 or less points, defeating NC State 13-10 and losing to Florida State 16-6 in the ACC title game.

PASSING GAME ON TARGET

- The Cardinals have been efficient throwing the football through the first two games of the season. The Cards enter Saturday's contest ranked 12th nationally and third in the ACC in passing efficient with a 189.90 rating.
- As a team, the Cardinals are ranked 12th by completing 72.5 percent of their passes and are 18th

UOFL FOOTBALL BOWL HISTORY

All-Time Record: 552-497-17

All-Time Conference Record: 171-164-4

Year	Bowl	Result
2023	Holiday Bowl	Lost to USC 42-28
2022	Fenway Bowl	Def. Cincinnati, 24-7
2021	First Responde	er Lost to Air Force, 28-21
2019	Music City	Def. Mississippi State, 38-28
2017	Tax Slayer	Lost to Mississippi St., 27-31
2016	Camping Wor	ld Lost to LSU, 29-9
2015	Music City	Def. Texas A&M, 27-21
2014	Belk	Lost to Georgia, 37-14
2013	Russell Athletic	Def. Miami, 36-9
2013	Sugar	Def. Florida, 33-23
2011	Belk	Lost to NC State, 24-31
2010	Beef 'O' Brady	's Def. Southern Miss., 31-28
2007	Orange	def. Wake Forest, 24-13
2006	Gator	Lost to Virginia Tech, 24-35
2004	Liberty	def. Boise State, 44-40
2003	GMAC	Lost to Miami (OH), 28-49
2002	GMAC	Lost to Marshall, 15-38
2001	Liberty	Def. BYU, 28-10
2000	Liberty	Lost to Colorado State, 17-22
1999	Humanitarian	Lost to Boise State, 31-34
1998	Motor City	Lost to Marshall, 28-49
1993	Liberty	Def. Michigan State, 18-7
1991	Fiesta	Def. Alabama, 34-7
1977	Independence	Lost to Louisiana Tech, 14-24
1970	Pasadena	Tied Long Beach St., 24-24
1958	Sun	Def. Drake, 34-20

Player	Pos	Team	
Clark, Kei'Trel	CB	Arizona	
Cunninghnatiam, Malik	WR	Baltimore	
Jackson, Lamar	QB	Baltimore	
Plummer, Jack	QB	Carolina	
Miller, Eric	OT/OG	Cincinnati	
Rankins, Sheldon	DT	Cincinnati	
Thrash, Jamari	WR	Cleveland	
Hudson, Bryan	С	Detroit	
Alexander, Jaire	CB	Green Bay	
Jordan, Jawhar	RB	Houston	
Abdullah, Yasir	LB	Jacksonville	
Atwell, Tutu	WR Lo	os Angeles Rams	
Duck, Storm	CB	Miami	
Tyler III, Willie	OG	New York Jets	
Becton, Mekhi	OT/OG	Philadelphia	
Fitzpatrick, Dez	WR	WR Pittsburgh	
Guerendo, Isaac	RB	San Francisco	
Diaby, Yaya	OLB	Tampa Bay	
Brownlee Jr., Jarvis	CB	Tennessee	
Christian, Geron	OT	Tennessee	

TURNOVER CHART

Game	UL	Орр	Mar
Austin Peay	0	1	+1
Jacksonville St.	0	1	+2
Georgia Tech	-	-	-
Notre Dame	-	-	-
SMU	-	-	-
Virginia	-	-	-
Miami	-	-	-
Boston College	-	-	-
Clemson	-	-	-
Stanford	-	-	-
Pitt	-	-	-
Kentucky	-	-	-

2024 LOUISVILLE FOOTBALL

OFFENSIVE/DEFENSIVE NOTES

in the country averaging 9.5 yards a pass attempt.

- Louisville is one of 23 teams who have yet to toss an interception this season. The Cardinals have yet to throw a pick in their first 69 pass attempts.
- Quarterback Tyler Shough is eighth in the country and third in the ACC in passing efficiency and ranks 14th in the nation by averaging 14.9 yards per completion.

TWO FOR TWO

- Head coach Jeff Brohm loves to use the tight end so he went out and added tight end Mark Redman, a transfer from San Diego State, to the roster. The senior has caught two passes for 33 yards this season, but both have ended up in the end zone. He made a leaping 21-yard catch in the end zone highlight his debut versus Austin Peay and added a 12-yard reception in the victory over Jacksonville State.
- Appearing in 23 games at San Diego State, Redman caught 58 passes for 633 yards and five scores. Last season, Redman was selected second team All-Mountain West after led the team with 37 catches, 394 receiving yards and three receiving touchdowns. He recorded multiple receptions in 11 of the 12 games this season.
- Jamari Johnson, who redshirted last season, has already caught three passes for 49 yards in the first two games and Nate Kurisky has recorded two receptions for 17 yards.
 Yards Per Rush

RUN TO WIN

Known for his ability to get the football down the field, Brohm's 2023 offense displayed its prominence to run the football. Brohm's team rushed for 293 yards in the win over Austin Peay — the second-best total in Brohm's brief tenure at Louisville and added 233 yards in the win over Jacksonville State.

Yards Per Rush		
1.	Boise State	8.7
2.	Louisville	8.2
3.	Bowling Green	7.2
4.	Kansas State	6.98
5.	Tennessee	6.96

- It marks the second-straight season under head coach Jeff Brohm that Louisville has rushed for over 200 yards in the first two games of the season.
- Louisville ranks ninth nationally and leads the ACC with an average of 263.0 yards per game and are tied for 15th in the country with eight rushing touchdowns.
- Louisville is averaging a remarkable 8.2 yards per carry, which ranks second in the country a full yard ahead of third place Bowling Green.
- Louisville has totaled seven runs of over 20 yards, which was the l6th-best total nationally and are ninth with four rushes of 30 or more yards.

PUSHING THE THE BALL DOWN THE FIELD

- The Cardinals have done a good job getting the ball down the field in the passing game in the first two games of the season. Louisville totaled 23 passes of 10 or more yards and 12 of 20 or more yards through the air. The Cardinals are fourth in the ACC in passing yards per completion, averaging 13.10 per completion.
- The Cardinals have seven players averaging 13.0 yards per reception. Chris Bell is averaging 21.3 yards per catch, while Jadon Thompson is second at 17.2 yards a catch.
- Ja'Corey Brooks, the team's top receiver, is averaging 13.2 yards per reception, while tight end Jamari Johnson is averaging 16.3 yards a catch.

THOMPSON MATCHES TOUCHDOWN TOTALS

- It looks like it took Jadon Thompson some time to get settled in at Louisville. Last season, Thompson caught 12 passes for 135 yards and one score. He entered the season with two career touchdown receptions in 42 games between Cincinnati and Louisville.
- Thompson matched his career touchdown total in one game when he recorded two touchdown receptions in the win over Austin Peay. He added two receptions for 42 yards against Jacksonville State.
- The Chicago, III., native grabbed three receptions for 44 yards and those two touchdowns in the win over the Governors. He caught a 33-yard touchdown pass in the second quarter and added a five-yard scoring reception later in that quarter for a 38-0 halftime lead.

GILLOTTE MOVING HIS WAY UP

- Defensive lineman Ashton Gillotte has been a sack machine and added one to his total in the win over Austin Peay. Gillotte added one sack to up his total to 23. Gillotte got his 23rd career sack to move into a tie with Marcus Jones for 9th place on Louisville's career sacks list.
- Gillotte has recorded 32.5 career TFL to move into ninth place on UofL's career TFL list.

DEFENSIVE NOTES

RECORDING LOUISVILLE

100-Yard Rushing Games

Donald Chaney (1)	•					
Isaac Brown (1)	123 vs. Austin Peay, 2024					
100-Yard Receiving	Games					
Caullin Lacy (10) 139, SE Louisiana, 2						
	104, at Oklahoma State, 2023					
-	132, Central Michigan, 2023					
	132, at James Madison, 2023					

156, LaMonroe, 2023
103, Southern Mississippi, 2023
131, Louisiana, 2023
126, Marshall, 2023
106, Georgia Tech, 2023
112, Louisiana, 2022
133, Louisiana-Monroe, 2022

117, Vanderbilt, 2022

Ja'Corey Brooks (1)

- The fourth-year senior recorded a career high 11 sacks last season, which ranked eighth in the country
 - The second-team All-American recorded sacks in seven games last season, including a career best 3.0 sacks in a win over Boston College.
- Gillotte would have to have a huge season to bre Gillotte is 14.5 sacks aways from breaking a school
- The native of West Palm Beach, Fla., was named league's preseason Player of the Year voting.

CAR	LEK			
1.	37.5	Dewayne White	2000-02	
2.	32	Elvis Dumervil	2002-05	
З.	31	Michael Josiah	1999-2001	
4.	29	Kendrick Gholston	1994-97	
5.	27	Mike Flores	1987-90	
6.	25	Joe Johnson	1991-93	
7.	24	Marcus Smith	2010-13	
8.	23.5	Yasir Abdullah	2018-22	
9.	23	Ashton Gillotte	2021-	
	23	Marcus Jones	2001-04	



INTERCEPTION KING

- Teams are starting to learn to not throw the football in the direction of cornerback Quincy Riley. In 46 career games at Middle Tennessee and Louisville, Riley has registered 14 career interceptions after recording one in the win over Jacksonville State — the seventh since transferring to Louisville for the 2022 season.
- The ACC Honorable Mention performer from 2023 recorded three interceptions after registering three during the 2022 season. He had two interceptions in a win over Wake Forest, including a 90-yard touchdown return in a 48-21 victory over the No. 10 Demon Deacons.
- Prior to joining the Cardinals, Riley played three seasons at Middle Tennessee where he recorded six career interceptions, including a career best five picks in 2021 when he was voted a first team All-Conference USA performer.

STOPPING THE RUN

- The Cardinals continue to be solid against the run during the tenure of defensive coordinator Ron English. Louisville enters Saturday's contest against Georgia Tech ranked 25th nationally and fourth in the ACC yielding an average of 82.0 yards per game.
- Louisville held Austin Peay to 34 yards on the ground in the season opener, which was the seventh fewest yards allowed nationally through week one.
- The Govs averaged 1.0 yards per carry for the game, which also was the seventh-best total. The longest run was just 11 yards in the win.
- The 34 yards allowed were the 10th time in 16 games that the Cards allowed fewer than 100 yards to an opponent.
- The 34 yards allowed on the ground were the lowest yards allowed during the Jeff Brohm era, besting the 55 yards allowed in last season's season opener.
- In 16 games as the defensive coordinator, English's defensive is giving up an average of 97.6 yards per game on the ground. English's defense has allowed a team to rush for over 100 yards in six of 16 games over the last two seasons.

DAWSON OFF TO A FAST START

- Defensive tackle Jared Dawson has been solid in his first three seasons, but he's taken his game to a higher level in 2024. Entering 2024 with 30 tackles and 5.0 sacks, Dawson is ready to eclipse those number this year.
- Through two games, Dawson is second on the team with eight tackles and is tied for the team lead with 3.0 tackles for loss and is second on the squad with a pair of sacks. In the win over Jacksonville State, Dawson recorded a career high seven tackles, two tackles for loss and a sack against the Gamecocks.

GOOD PICK UP

- The Cardinals had a late addition to the roster when defensive lineman Tramel Logan joined the squad when camp started. A transfer from USF, Logan played in 46 games with the Bulls and was a solid veteran addition.
- In the first two games. Logan has recorded four tackles and leads the team with 3.0 sacks.

DEFENSIVE NOTES

He recorded 2.0 sacks in the opener against Austin Peay and added one in the victory over Jacksonville State. The Miami native is tied for ninth nationally with 3.0 sacks through the first two games of the year.

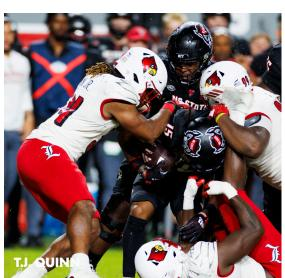
Last season with the Bulls, Logan finished season with 33 tackles (13 solo), 7.0 TFL, 1.5 sacks, one interception (returned 22-yards for a touchdown), and two fumble recoveries for a USF record 131 yards. He logged his first career touchdown at Navy (9/30) when he recovered a fumbled snap and returned it 70 yards

THIRD DOWN SUCCESS

- The Cardinals were one of the best last season long on third and fourth down defense last season, and are off to a great start in 2024.
- Louisville limited Austin Peay to 4-of-15 on third down in the 62-0 win and limited Jacksonville State to 2-of-12.
- The Cards rank 13th nationally in third-down defense, limiting opponents to a 22.2 conversion rate.
- Last season, Louisville finished ranked 10th nationally in third down defense, allowing opponents to convert on a 29.3 percent rate.
- Louisville has forced 19 punts in a two-game span for the first time since Sept. 9-17, 2016, in 62-28 and 63-20 wins vs. Syracuse (11 punts) and Florida State (8).
- In the loss to Florida State in the ACC title game, the Cardinals limited the Seminoles to just 2-of-16 on third down, which translated to a 12.5 conversion rate. The Cards held three opponents to a less than 20.0 percent conversion rate on third down and seven under 25 percent.

QUINN RETURNS AS THE TEAM'S LEADING TACKLERS

- Linebacker T.J. Quinn returns as the team's top tackler after recording 92 stops in his first year as a starter. He opened the 2024 season with three tackles against Austin Peay and added five in the win over Jacksonville State.
- The junior recorded four double-digit tackle games in 2023, including a string of three in a row. In a 13-10 road win over NC State, Quinn reached a then career high 11 tackles, followed by 10 against Notre Dame. He completed the string with a new career high of 12 against Pitt.
- Quinn notched his final game of 10 or more stops with 11 against Florida State in the ACC title game.



The Georgia native closed his first season as a starter ranked ninth in the ACC with 6.6 tackles per game.

GILLOTTE EARNS TOP HONORS

AT THE START								
OPPONENT	COIN TOSS	CHOICE	UL IST DRIVE	OPP FIRST DRIVE	GAME CAPTAINS			
Austin Peay	Lost	Received	FG	Punt	Michael Gonzalez, Ashton Gillotte			
Jacksonville St.	Lost	Received	TD	Punt	Chris Bell, Quincy Riley			
Georgia Tech								
Notre Dame								
SMU								
Virginia								
Miami								
Boston College								
Clemson								
Stanford								
Pitt								
Kentucky								

2024 LOUISVILLE FOOTBALL | GOCARDS.COM | @LOUISVILLEFB - 15

ON THIS DATE...

SEPT. Record: 6-2-1 21

Streak: Ll

Last Time: Florida State, L, 24-35

Series Meetings

Year	Opponent	Site	Result	Score
1940	Indiana State	Н	Т	0-0
1957	Evansville	А	W	33-7
1968	Southern Illinois	А	W	33-10
1985	W. Kentucky	Н	W	23-14
1995	North Carolina	Н	L	10-17
1996	Michigan State	А	W	30-20
2002	Army	А	W	45-14
2013	FIU	Н	W	72-0
2019	Florida State	А	L	24-35

NOTABLE

- When the Cards visited Michigan State in 1996, the home crowd got what they hoped for in the first half as Nick Saban's Spartans took a 10-0 lead into the locker room.
- Louisville, on the other hand, lost starting guarterback Jason Payne to a shoulder injury in the first half and rushed for only 8 yards in 17 first-half attempts.
- It was up to freshman quarterback Chris Redman to guide Louisville's offense the rest of the way, and he got help from an unexpected source as cornerback Sam Madison lined up at wide receiver. Madison caught two passes, a 51-yard strike for a touchdown and a 71-yard gain to the 2-yard line which set up a TD pass from Redman to tight end Ibn Green.
- Running back Donnell Gordon contributed two TDs on a 45-yard pass from Redman and a 7-yard run. UofL held Michigan State to 10 points after halftime to ensure its 30-point second-half explosion was enough to win.
- Redman completed 18 of 27 passes for 325 yards and three touchdowns in the first extended action of his college career.

2024 LOUISVILLE FOOTBALL DEFENSIVE NOTES

MOST SENIOR STUDENT-ATHLETES

Eastern Michigan	39
South Carolina	38
Indiana	36
Louisville	34
Oklahoma State	34
Hawaii	33
NIU	32
Bowling Green	32
New Mexico	30
Florida Atlantic	28
Auburn	28
Georgia Southern	28
Utah	28
Stanford	26
Baylor	25
Utah State	25

Seniors Who Have Played Entire Career at I School

Stanford	23
Navy	23
NIU	21
Bowling Green	17
lowa	17
Oklahoma State	16
Eastern Michigan	15
Louisville	8

LOUISVILLE VERSUS THE ACC

Opponent	First	Last	W	L	Т
Boston College	1986	2023	9	7	0
California	-	-	-	-	-
Clemson	2014	2022	0	8	0
Duke	2002	2023	4	0	0
Florida State	1952	2023	6	18	0
Georgia Tech	2018	2023	1	2	0
Miami (Fla.)	1933	2023	4	11	1
North Carolina	1988	2017	5	3	0
NC State	1951	2023	9	4	0
Pittsburgh	1976	2023	9	11	0
SMU	1983	1984	0	2	0
Stanford	-	-	-	-	-
Syracuse	1985	2022	13	8	0
Virginia	1988	2023	7	5	0
Virginia Tech	1979	2023	3	6	0
Wake Forest	2007	2022	7	3	0

The preseason accolades keep rolling in for senior defensive lineman Ashton Gillotte, who was tabbed a first team Preseason All-American by CBS Sports and a second-team honoree by The Sporting News. He also was a first team All-ACC preseason selection for the first time in his career and earned votes as the Player of the Year in the conference.

A second team All-American last season, Gillotte is coming off his best season, recording 11.0 sacks and 14.5 tackles for loss. He recorded a career best 3.0 sacks and 3.5 tackles for loss in a win over Boston College last season. His 11.0 sacks were ranked eighth nationally as the native of Boca Raton, Fla., was a runner-up for the ACC's Defensive Player of the Year Award and was a first team all-conference honoree.

UPGRADING THE SECONDARY

- The Cardinals were relatively thin in the secondary last season so the staff upgraded the position in the offseason by adding a safety and three corners to the mix.
- Tamarion McDonald is one of the team's top safeties added to the roster, and has worked his way into the rotation. He's started the first two games and has totaled six tackles and 3.0 tackles for loss. He opened the season with three tackles and recorded a pair of sacks in the win over Austin Peay. The Tennessee transfer has appeared in 43 career games with the Volunteers and Cardinals, recording 119 tackles and four interceptions. He played in 10 games in 2023 and recorded 40 tackles and 3.5 tackles for loss.
- UCF transfer Corey Thornton got the nod as the other starting cornerback in the first two contests and has recorded three tackles. He has played in 48 career games, making 39 starts. In four seasons, Thornton has recorded 142 tackles and four interceptions. He totaled 27 tackles with the Knights in 2023 and registered 12 pass break-ups.
- Tahveon Nicholson, a transfer from Illinois, joined the Cardinals in the spring and has four tackles in the first two games. The 185-pound junior played in 12 games for the Illini in 2023, recording 36 tackles and six pass break-ups. He played three seasons at Illinois and does have two seasons remaining.

TOP IO DEFENSE

- The Louisville defense continues to be one of the top defenses nationally. Through the first two games, the Cardinals enter Saturday's game ranked 10th in the country in total defense yielding only 198.0 yards per game. Louisville held Austin Peay to just 106 yards and limited Jacksonville State to 290 yards.
- The Cards are third nationally in yards per play allowed, yielding just 3.4 yards per play. The Cards held Austin Peay to 1.8 yards per play and limited Jacksonville State to 4.8 yards a play.
- Louisville has given up just two plays of 20 or more yards and is one of only four teams that have not allowed a play of 30 or more yards.

FROM WALK-ON TO STARTER

- Defensive lineman Ramon Puryear earned a full scholarship to play football at Louisville after walking on his first two seasons from Eastern High School in Louisville. He became the first player from that school to score a touchdown for Louisville since Richard Watson tallied a TD against Memphis in 1969.
- It was the team's first defensive touchdown in the Jeff Brohm era.
- After playing 14 games over the 2019 and 2020 seasons, former head coach Scott Satterfield awarded Puryear a full ride in the spring of 2021 after a 2020 campaign that saw him appear in 10 contests.
- Since the start of the 2021 season, Puryear has recorded 45 tackles, 9.5 tackles for loss and 6.5 sacks over that span to help the Cardinals play in three consecutive bowl games.
- The 2023 season was Puryear's best, recording 21 tackles, 6.0 tackles for loss and 4.0 sacks in helping the Cards capture its first 10-win season since 2013.

TOP 20 IN SACKS

- The Cards' pass rush has been on display in the first two games of the season, recording 9.0 sacks, which is tied for 15th.
- Louisville logged seven sacks in the 62-0 win over Austin Peay, the most since getting seven vs. Cincinnati in the 2022 Fenway Bowl, and 14 tackles for loss, the most since an equal number vs. Kent State in 2017.
- Newcomer Tramel Logan, a transfer from USF, leads the team with 3.0 sacks, while Jared Dawson and Tamarion McDonald are tied for second. Thor Griffith, Jared Dawson and Ashton Gillotte added sacks against Austin Peay.
- Over the last two seasons, the Cardinals have recorded 43 sacks in 16 games.



#9 TYLER SHOUGH

CAREER NOTABLES

• Played three seasons at Texas Tech

• Passed for 2,922 yards and 20 touchdowns in three seasons for Red Raiders.

• Thrown for 5,206 yards and 42 touchdowns in 32 career games,

• 8-1 as a starting quarterback at Texas Tech and 14-4 over his collegiate career

• Perfect 8-0 as a starter at Texas Tech in games he has finished

• Passed for 1,703 yards and 16 touchdowns at Oregon.

2024

• Passed for 349 yards and two scores in the win over Jacksonville State.

• Completed 18-of-24 passing for 232 yards, four touchdowns, and no interceptions, playing only the first half.

• Tied Browning Nagle's school record for most TD passes in a UofL starting debut with four.

• 232 yards passing was the highest first-half total for a QB in his UofL starting debut since Jay Gruden threw for 234 yards in the first half vs. WKU in 1986

2023

 \cdot Threw for 746 yards and seven touchdowns in 2023

• Pushed the Red Raiders to an undefeated record as the starting quarterback in 2022

• appeared in seven games overall with five starts, all wins

• Missed six games early in the season due to a shoulder injury suffered during the opener against Murray State

2022

• Closed the year 106-of-177 overall for 1,304 yards and seven touchdowns in 2022

• Averaged 243.8 passing yards per game in contests he started as well as 300.0 yards of total offense per game.

2021

• Departed the season opener versus Murray State (9/3) early in the second quarter following a shoulder injury

 Returned to the starting lineup against Kansas, leading the Red Raiders to a victory to start a four-game winning streak to end the season after completing 20-of-33 passes for 246 yard and a touchdown to go along with 12 rushes for 76 yards and another score

• Extremely accurate in the road win at Iowa State, finishing 15-of-21 overall for 141 yards and a touchdown

• Recorded the best passing performance of his career to close the regular season, throwing for a career-high 436 yards on 31-of-50 passing versus Oklahoma

• Set career highs for not only passing yards in the overtime win but also completions and attempts

• Wrapped the year by earning MVP honors of the TaxAct Texas Bowl with 353 yards of total offense in the win over Ole Miss (12/28) • Completed 24-of-39 passes for 242 yards and a touchdown in the win, while setting career highs with 25 rushing attempts for 111 yards and two touchdowns

• Broken collar bone injury eventually limited him to only four starts in 2021.

Made his Red Raider debut by completing 17of-24 passes for 231 yards and a touchdown in the come-from-behind victory over Houston
Put together his first career 300-yard game to close non-conference play after completing 26-of-35 passes for 399 yards and four touchdowns

2020

• Was the Ducks' starter at quarterback for their run to the Pac-12 Championship and an appearance in the Fiesta Bowl in 2020, throwing for 1,559 yards and 13 scores.

BY THE NUMBERS

CAR	EER						
	G	С	Α	Pct.	Yds	TD	1
2024	2	39	57	68.4	581	6	0
2023	4	67	111	60.4	746	7	4
2022	7	106	177	59.5	1,304	7	4
2021	4	64	92	69.6	872	6	3
2020	7	106	167	63.5	1,559	13	6
2019	5	12	15	80.0	144	3	0
2018	3	0	0	0.0	0	0	0
	32	394	619	63.7	5,206	42	17

2024					
C	Α	Pct.	Yds	TD	I.
Austin Peay 18	24	75.0	232	4	0
Jacksonville St.21	33	63.6	349	2	0

2023						
	С	Α	Pct.	Yds	TD	1
Wyoming	31	47	66.0	338	3	1
Oregon24	38	63.2	282	3	3	
Tarleton St.	10	20	500	123	1	0
West Va.	2	6	33.3	3	0	0

2022						
	С	Α	Pct.	Yds	TD	I.
Murray St.	6	10	60.0	154	1	0
Baylor	1	2	50.0	7	0	1
TCU	9	22	40.9	78	1	1
Kansas	20	33	60.6	246	1	0
lowa St.15	21	71.4	141	1	0	
Oklahoma	31	50	62.0	456	2	1
Mississippi	24	39	61,5	242	1	1

С	Α	Pct.	Yds	TD	T
17	24	70.8	231	1	0
12	22	54.5	174	1	2
26	35	74.3	399	4	0
9	11	81.8	68	0	1
	17 12	17 24 12 22	17 24 70.8 12 22 54.5 26 35 74.3	17 24 70.8 231 12 22 54.5 174 26 35 74.3 399	17 24 70.8 231 1 12 22 54.5 174 1 26 35 74.3 399 4

2020

	С	Α	Pct.	Yds	TD	I.
Stanford	17	26	65.4	227	1	1
Wash. St.	21	30	70.0	312	4	1
UCLA	19	30	63.3	334	3	0
Oregon St.	20	31	64.5	285	2	2
Cal	14	26	53.8	231	1	0
USC	8	15	53.3	91	2	1
lowa St.7	9	77.8	79	0]	

2019						
	С	Α	Pct.	Yds	TD	1
Nevada	8	9	88.9	92	2	0
Montana	1	1	1.000	-3	0	0
Colorado	1	2	50.0	14	0	0
USC	2	3	66.7	41	1	0

HEAD COACH JEFF BROHM SECOND SEASON • LOUISVILLE '93

Jeff Brohm was named Louisville's 24th full-time head football coach on Dec. 8, 2022, and immediately put the Cardinals in position to compete for the school's first Atlantic Coast Conference title and has the program on the verge of of becoming a consistent player on the national stage.

Brohm guided his first team to a 10-4 overall record, the program's first 10-win campaign since 2013. For his efforts, Brohm was named one of three semifinalists for the Steve Spurrier First Year Coach of the Year Award.

In his first season as a head coach of his alma mater, Brohm led the Cards to its first 10-win season since 2013 and the school's first appearance in the ACC title game against Florida State and a trip to the Holiday Bowl. He became the first coach in NCAA history to guide two different teams to conference championship game appearances in consecutive seasons.

The 2023 season saw the Cardinals race out to a 6-0 start for the first time since 2013, highlighted by wins over No. 10 Notre Dame in front of a record crowd at L&N Stadium and a victory over No. 20 Duke. The Cardinals cracked the Associated Press Top 10 at No. 9 for the first time since the 2016 campaign.

Hired on Dec. 5, 2016, he guided the Boilermakers to four bowl appearances and the school's first Big Ten West Divisional title in 2022. The Boilermakers fell to No. 2 Michigan in the Big Ten title game, but Purdue was awarded a trip to the Citrus Bowl.

Prior to taking over in West Lafayette, Brohm spent three seasons at Western Kentucky, where he compiled a remarkable 30-10 overall record (.750 winning percentage), including a 19-5 Conference USA mark (.792), from 2014 to 2016. The Hilltoppers were league champions in 2015 and 2016, the school's first back-to-back titles as an FBS member. They won the 2014 Bahamas Bowl (49-48 over Central Michigan) and the 2015 Miami Beach Bowl (45-35 over Miami), as well as the 2016 Boca Raton Bowl (51-31 over Memphis under interim head coach Nick Holt). Western Kentucky was ranked No. 24 in the final 2015 Associated Press poll.

One of the top quarterbacks in school history, Brohm returns to UofL where he enjoyed an outstanding collegiate career from 1989-93. A three-year starter, he still ranks among the Cardinals' career leaders in touchdown passes (tied for eighth, 38), total offense (ninth, 5,410), completion percentage (ninth, .562), passing yards (10th, 5,451), and passing efficiency (ninth, 129.97), passing attempts (10th, 715) and completions (10th, 402) through the 2022 season. Brohm was voted the team's Most Valuable Player during both his junior and senior seasons, and his No. 11 became part of the Louisville Ring of Honor in 2006.

Professionally, Brohm played eight seasons in the NFL, competing with the San Diego Chargers (1994), Washington Redskins (1995-96), San Francisco 49ers (1997-98), Tampa Bay Buccaneers (1998), Denver Broncos (1999)



and Cleveland Browns (2000).

A native of Louisville, Brohm, 51, earned his bachelor's degree in business administration in 1994. He and his wife, Jennifer, have a son, Brady, and a daughter, Brooke. Jeff is one of four family members to be a football letterwinner at Louisville.



PERSONAL INFORMATION Born: April 24, 1971

Hometown: Louisville, Ky. Wife: Jennifer Children: Brooke, Brady Education: Louisville '94 Year in Coaching: 22nd Twitter @JeffBrohm

Coaching Career

2023-current	Louisville	Head Coach
2017-22	Purdue	Head Coach
2014-16	Western Kentucky	Head Coach
2013	Western Kentucky	Offensive Coordinator/QB
2012	UAB	Offensive Coordinator/QB
2010-11	Illinois	Quarterbacks
2009	Florida Atlantic	Quarterbacks
2008	Louisville	Offensive Coordinator
2007	Louisville	Quarterbacks
2003-06	Louisville	Quarterbacks
2002	Louisville Fire - af2	Head Coach

Brohm's	s Head Coaching Record			
Year	School	Overall	Conference	Notable
2024	Louisville	2-0	0-0	
2023	Louisville	10-4	7-1	Guided team to first ACC title game appearance
2022	Purdue	8-5	6-3	Leads team to Big 10 title game
2021	Purdue	9-4	6-3	
2020	Purdue	2-4	2-4	
2019	Purdue	4-8	3-6	
2018	Purdue	6-7	5-4	
2017	Purdue	7-6	4-5	
2016	Western Kentucky	10-3	7-1	
2015	Western Kentucky	12-2	8-0	
2015	Western Kentucky	8-5	4-4	
Totals	11 seasons	78-48	52-31	

JEFF BROHM YEAR-BY-YEAR

LOUISV	ILLE		
2024 (2 [.] Date	·0, 0-0 ACC) Opponent	Score	W/I
Aug. 31	Austin Peav	62-0	Ŵ
Sept. 7	Jacksonville State	49-14	Ŵ
Sept. 21	Georgia Tech*		
ept. 28	at Notre Dame		
Dct. 5	SMU*		
Dct. 12	at Virginia*		
Dct. 12 Dct. 19	Miami*		
Dct. 15 Dct. 25	at Boston College*		
Vov. 2	at Clemson*		
Vov. 16	at Stanford Pitt*		
Vov. 23			
lov. 30	at Kentucky		
	-4, 7-1 ACC)		
Date	Opponent	Score	W/L
ept.]	vs. Georgia Tech*	39-34	W
ept. 7	Murray State	56-0	W
ept. 16	vs. Indiana	21-14	W
Sept. 23	Boston College*	56-28	W
Sept. 29	at NC State*	13-10	W
Dct. 7	#10 Notre Dame	33-20	W
Dct. 14	at Pitt*	21-38	L
Dct. 28	Duke*	23-0	W
Vov. 4	Virginia Tech*	34-3	W
lov. 9	Virginia*	31-24	W
lov. 18	at Miami*	38-31	W
Vov. 25	Kentucky	31-38	L
Dec. 2	vs. Florida State	6-16	L
	Holiday Bowl - San Die	ego, Calif.	
Dec. 27	vs. USC	28-42	L
PURDUI			
	-6, 6-3 BIG TEN)	CODE	NA7/1
DATE	OPPONENT	SCORE	W/L
sept. I	Penn State	31-35	L
ept. 10	Indiana State	56-0	W
6ept. 17	at Syracuse	29-32	L
ept. 24	FAU	28-26	W
Oct. 1	at #21 Minnesota*	20-10	W
Oct. 8	at Maryland*	31-29	W
Dct. 15	Nebraska*	43-37	W
Dct. 22	at Wisconsin*	24-35	L
lov. 5	lowa*	3-24	L
Jov. 12	at #21 Illinois*	31-24	W
Vov. 19	Northwestern*	17-9	W
Vov. 26	at Indiana	30-16	W
Dec. 3	vs. #2 Michigan	22-43	L
	4, 6-3 BIG TEN)		
DATE	OPPONENT	SCORE	W/L
Sept. 4	Oregon State (N)	30-21	
Sept. 11	at UConn	49-0	W
ept. 18	at #10 Notre Dame	13-27	L
Sept. 25	Illinois*	13-9	W
Dct. 2	Minnesota* at #2 lowa*	13-20	L
Oct. 16	$(11 \pm 7 10)$ $M/0^{\circ}$	24-7	W

Sept. 4		30-21	V V	36
Sept. 11	at UConn	49-0	W	0
Sept. 18	at #10 Notre Dame	13-27	L	0
Sept. 25	Illinois*	13-9	W	0
Oct. 2	Minnesota*	13-20	L	0
Oct. 16	at #2 lowa*	24-7	W	0
Oct. 23	#25 Wisconsin*	13-30	L	No
Oct. 30	at Nebraska*	28-23	W	No
Nov. 6	#3 Michigan State*	40-29	W	No
Nov. 13	at #4 Ohio State*	31-59	L	De
Nov. 20	vs. Northwestern*	32-14	W	
	Indiana*	44-7	W	De
	Music City Bowl — Nas	hville, Tenn.		
Dec. 30	vs. Tennessee	48-45 (OT)	W	20
				D/

W

W

L

L L

2020 (2-4, 2-4 BIG TEN) DATE OPPONENT Score W/L Oct. 24 Iowa* Oct. 31 at Illing 24-20 31-24 Oct. 31 at Illinois* Nov. 14 #23 Northwestern* Nov. 20 at Minnesota* 20-27 31-34 Nov. 28 Rutgers* Dec. 5 Nebraska* 30-37 27-37 2019 (4-8, 3-6 BIG TEN)

OPPONENT	SCORE	W/L

A . 00	- I N I I -	01.04	
Aug. 30	at Nevada	31-34	W
Sept. 7	Vanderbilt	42-24	VV
Sept. 14		13-24	L
	Minnesota*	31-38	L
Oct. 5	at #12 Penn State*	7-35	L
Oct. 12	Maryland*	40-14	W
Oct. 19		20-26	L
Oct. 26		6-24	L
Nov. 2	Nebraska*	31-27	W
Nov. 9	at Northwestern*	24-22	W
Nov. 23	at #12 Wisconsin*	24-45	L
Nov. 30	Indiana*	41-44 (2 C	DT) L
-			/
2018 (6-)	7, 5-4 BIG TEN)		
DATE	OPPONENT	Score	W/L
Aug. 30	Northwestern*	27-31	L
Sept. 8		19-20	L
Sept. 15	Missouri	37-40	
Sept. 22		30-13	Ŵ
Sept. 29	at Nebraska*	42-28	Ŵ
Oct. 13	at Illinois*	46-7	W
Oct. 20	#2 Ohio State*	49-20	Ŵ
Oct. 27	at Michigan State*	13-23	
Nov. 3		38-36	W
Nov. 10		10-41	
Nov. 17	Wisconsin*	44-47 (3 (DT) L
Nov. 24	at Indiana*	28-21	W
	Music City Bowl — Nasł		<u>v v</u>
Dec. 28	vs. Auburn	14-63	
Dec. 20		14-00	L

Aug. 29	Bowling Green at Illinois	59-31	Ŵ	
Sept. 6		34-42	L	
Sept. 13	at Middle Tennessee*	47-50 (3OT)	L	
Sept. 27	at Navy	36-27	W	
Oct. 4	UAB*	39-42	L	
Oct. 18	at Florida Atlantic*	38-45	L	
Oct. 25	Old Dominion*	66-51	W	
Nov. 1	at LA Tech*	10-59	L	
Nov. 8	UTEP*	35-27	W	
Nov. 15	Army	52-24	W	
Nov. 22	UTSÁ*	45-7	W	
Nov. 28	at #19 Marshall	67-66 (OT)	W	
Bahamas Bowl — Nassau, Bahamas				
Dec. 24	vs. Central Michigan	49-48	W	

SCORE

W/L

2014 (8-5, 4-4 C-USA) DATE OPPONENT

2017 (7-6, 4-5 BIG TEN) DATE OPPONENT SCORE W/L

Sept. 2 v:	s. #16 Louisville	28-35	L
Sept. 8	Ohio	44-21	W
Sept. 16	at Missouri	35-3	W
Sept. 23	#8 Michigan*	10-28	L
Oct. 7	Minnesota*	31-17	W
Oct. 14	at #7 Wisconsin*	9-17	L
Oct. 21	at Rutgers*	12-14	L
Oct. 28	Nebraska*	24-25	L
Nov. 4	Illinois*	29-0	W
Nov. 11	at #23 Northwestern*	13-23	L
Nov. 18	at lowa*	24-15	W
Nov. 25	Indiana*	31-24	W
	ster Farms Bowl — Santa	a Clara, Calif.	
Dec 27	vs Arizona	38-35	W

WESTERN KENTUCKY 2016 (11-3, 7-1 C-USA) DATE OPPONENT

2010 (11-	3, /-I L-U3A)		
DATE	OPPONENT	SCORE	W/L
Sept. 1	Rice*	46-14	W
Sept. 10	at #1 Alabama	10-38	L
Sept. 17	at Miami (Ohio)	31-24	W
Sept. 24	Vanderbilt	30-31 (OT)	L
Oct. 1	Houston Baptist	50-3	W
Oct. 6	at LA Tech*	5255	L
Oct. 15	at Middle Tennessee*	44-43 (2OT) W
Oct. 22	Old Dominion*	59-24	W
Oct. 29	at Florida Atlantic*	52-3	W
Nov. 5	FIU*	49-21	W
Nov. 12	North Texas*	45-7	W
Nov. 26	at Marshall*	60-6	W
Dec. 3	LA Tech#	58-44	W
	Boca Raton Bowl - Boca	Ration, Fla.	
Dec. 20	vs. Memphis	W, 51-31	W

2015 (12- DATE	2, 8-0 C-USA) OPPONENT	SCORE	W/L
Sept. 3	at Vanderbilt	14-12	Ŵ
Sept. 10	LA Tech*	41-38	W
Sept. 19	at Indiana	35-38	L
Sept. 26	Miami (Ohio)	56-14	W
Oct. 3	at Rice*	49-10	W
Oct. 10	Middle Tennessee*	58-28	W
Oct. 15	at North Texas*	55-28	W
Oct. 24	at #5 LSU	20-48	L
Oct. 31	at Old Dominion*	55-30	W
Nov. 7	Florida Atlantic*	35-19	W
Nov. 21	at FIU*	63-7	W
Nov. 27	Marshall*	49-28	W
Dec. 5	Southern Miss	45-28	W
	Miami Beach Bowl –		
Dec. 21	vs. South Florida	45-35	W

486

434

427

357

106

140

166

201

202

219

289

290

23

23

21

21

19

19

16

8

0

9

9

12

175

164

159

132

130

120

34

44

51

58

44

38

36

34

33

32

32

21

25

26

27

28

28

314

313

200

295

254

2024 LOUISVILLE FOOTBALL | GOCARDS.COM | @LOUISVILLEFB - 20

Total Offense Highs

488 vs. Georgia Tech, 2023

vs. Miami, 2023

vs. Virginia, 2023

vs. Indiana, 2023

Total Offense Lows vs. Austin Peay, 2024

vs. Virginia Tech, 2023

vs. Murray State, 2023

vs. Florida State. 2023

vs. lacksonville St., 2024

vs. Georaia Tech. 2023

vs. Boston College, 2023

vs. Jacksonville St., 2024

vs. NC State, 2023

vs. Kentucky, 2023

vs. Duke, 2023

First Down Highs

vs. Virginia, 2023

vs. Miami, 2023

vs. Indiana, 2023

vs. Kentucky, 2023

vs. Murray State, 2023

vs. Austin Peay, 2024 vs. Duke, 2023

vs. Florida State 2023

vs. Georgia Tech, 2023

vs. Florida State, 2023

vs. Boston College, 2023

vs. Jacksonville St., 2024

vs. Austin Peav. 2024

vs. Georaia Tech. 2023

vs. Miami, 2023

Virginia, 2023

vs. Duke, 2023

vs. Indiana, 2023

Rush Attempt Highs

vs. Virginia, 2023

vs. Florida State, 2023

vs. Austin Peay, 2024

vs. Jacksonville St., 2024

vs. Murray State, 2023

Rush Attempt Lows

vs. Kentucky, 2023

vs. Miami, 2023

vs. Indiana, 2023

Notre Dame 2023

Virainia Tech. 2023

vs. Virginia, 2023

vs. Indiana, 2023

vs. Georgia Tech, 2023

vs. Boston College, 2023

vs. Notre Dame, 2023

Passing Highs

329 vs. Miami, 2023

vs. Duke, 2023

vs. Pittsburgh, 2023

vs. Georgia Tech, 2023

Rushing Lows

vs. NC State, 2023

Rushing Highs

First Down Lows

vs. Boston College, 2023

OPPONENTS

vs. Florida State, 2023

vs. Austin Peay, 2024 vs. Virginia Tech, 2023

vs. Murrav State, 2023

vs. Jacksonville St., 2024

vs. Boston College, 2023

vs. Notre Dame, 2023

vsa. Virginia, 2023

Pass Attempt Lows

vs. Florida State 2023

vs. Murray State, 2023

vs. Virginia Tech, 2023

vs. Austin Peay, 2024

vs. Pittsburgh, 2023

Pass Comp Highs

vs Miami 2023

vs. Indiana, 2023

vs. Virginia, 2023

Pass Comp Lows

vs. Kentucky, 2023

vs. Pittsburgh, 2023

vs. NC State, 2023

Scoring Highs

Scoring Lows

vs. Virginia Tech, 2023

vs. Austin Peay, 2024

vs. Kentucky, 2023

vs. Miami, 2023

vs. Virginia, 2023

vs. Austin Peav. 2024

vs. Murray State, 2023

vs. Virginia Tech, 2023

vs. Jacksonville St., 2024

vs. Florida State, 2023

vs. NC State, 2023

vs. Duke, 2023

vs. Pittsburgh, 2023

vs. Georgia Tech, 2023

vs. Boston College, 2023

vs. Duke, 2023

vs. Notre Dame, 2023

vs. Boston College, 2023

vs. Jacksonville St., 2024

vs. Georgia Tech, 2023

vs. NC State, 2023

Pass Attempt Highs

vs. Miami, 2023

Passing Lows

55

72

72

72

112

160

41

30

38

32

31

21

22

23

24

26

28

24

24

22

21

20

12

12

12

13

13

14

38

38

34

31

28

24

0

0

0

3

10

14

16

LOUISVILLE

Passing Lows

31

Total Offense Highs

- 690 vs. Murray St., 2023 vs. Jacksonville St., 2024 610 582 vs. Boston College, 2023 vs. Austin Peay, 2023 571 474
- vs. Georgia Tech, 2023 470 vs. Miami, 2023
- 403 vs. Kentucky, 2023

Total Offense Lows

- 188 vs. Florida State, 2023
- 306 vs. NC State, 2023 330 vs. Notre Dame, 2023
- 351 vs. Duke, 2023

First Down Highs

- vs. Jacksonville Sy., 2024 29 29 vs. Murray State, 2023 vs. Pittsburgh, 2023 28 vs. Miami, 2023 26
- 23 vs. Austin Peay, 2024 23 vs. Kentucky, 2023
- 22 vs. Boston College, 2023
- 21 vs. Georaia Tech. 2023

First Down Lows

- 10 vs. Florida State, 2023 vs. Notre Dame, 2023
- 17 vs. Virginia Tech, 2023
- vs. NC State, 2023 18

- **Rushing Highs**
- 344 vs. Murray State, 2023 vs. Austin Peay, 2024 293 234 vs. Duke, 2023
- 233 vs. Jacksonville St., 2024
- vs. Virainia Tech. 2023 231
- vs. Georgia Tech, 2023 227

Rushing Lows

- 20 vs. NC State, 2023
- 71 vs. Pittsburgh, 2023 77
- vs. Florida State, 2023

Rush Attempt Highs

- vs. Duke, 2023 48 ЛЛ vs. Murray State, 2023 43 vs. Kentucky, 2023
- vs. Boston College, 2023 41 vs. Notre Dame, 2023 40

Rush Attempt Lows

- 28 vs. Austin Peay, 2024
- 29 vs. NC State, 2023
- 31 vs. Virginia, 2023
- 32 34
- 34
- 34 Florida Sta

Passing Highs

- 388 vs. Boston College, 2023
- 377
- 3/16
- 308
- 286 vs. NC State, 2023
- 278 vs. Austin Peay, 2024

117	vs. Duke, 2023
145	vs. Notre Dame, 2023
151	vs. Virginia Tech, 2023
Pas	s Attempt Highs
52	vs. Pittsburgh, 2023
47	vs. Miami, 2023
36	vs. Florida State, 2023
35	vs. Jacksonville St., 2024
35	vs. NC State, 2023
34	vs. Murray State, 2023
34	vs. Austin Peay, 2024
33	vs. Kentucky, 2023
31	vs. Georgia Tech. 2023

13	vs. Virginia Tech, 2023
16	vs. Duke, 2023
21	vs. Boston College, 2023

- 29 vs. Pittsburgh, 2023 27 vs. Austin Peay, 2024 24 vs. Miami, 2023 25 vs. Murray State, 2023 24 vs. Kentucky, 2023 23 vs. Jacksonville St., 2024
- 21 vs. NC State, 2023

11	vs. Duke, 2023
12	vs. Virginia Tech, 2023
13	vs. Indiana, 2023
	FL 1 1 CL 1 0000

Scoring Highs

- 62 vs. Austin Peay, 2024 56 vs. Murray State, 2023 56 49 39
- 38 vs. Miami, 2023
- 31 vs. Kentucky, 2023

- vs. NC State, 2023 13 21 vs. Indiana, 2023 21 vs. Pittsburgh, 2023
 - vs. Duke, 2023

6

vs. Pittsburgh, 2023

- vs. Georgia Tech, 2023
- vs. Miami, 2023

vs. Jacksonville St., 2024

vs. Pittsburgh, 2023 350

- vs. Murray State, 2023
 - vs. Miami, 2023

Pass Comp Lows

- vs. Florida State, 2023 14

- vs. Boston College, 2023 vs. Jacksonville St., 2024
- vs. Georaia Tech. 2023

Scoring Lows

- vs. Florida State, 2023
- 23

- vs. Georgia Tech, 2023

Pass Attempt Lows

3	vs. Virginia Tech, 2023
5	vs. Duke, 2023
1	vs. Boston College 2023

Pass Comp Highs

GAME BY-GAME STATISTICS

			2	024 Individ	dual Statistics	5			
Passing Game-By- #9 Tyler Shough	Game Comp	Att	Int	Pct	Yards	TD	Long	Sacked	Effic.
Austin Peay	18	24	0	75.0	232	4	33	1-10	211.2
Jacksonville St.	21	33	0	63.6	349	2	51	0-0	172.5
Georgia Tech									
Notre Dame									
SMU									
Virginia									
Miami									
Boston College									
Clemson									
Stanford									
Pitt									
Kentucky									

RUSHING Gan Player		ame ds/TD	A	SU	ISU	GT	ND	SMU	UVA	UM	BC	CLEM	STAN	PITT UK
Keyjuan Brown Duke Watson Isaac Brown Maurice Turner Tyler Shough Pierce Clarkson Duece Adams Travis Egan		/1 4-2 (0 1-10) 1-8 1-1/	86/1 4- 23/1 8- 27/0 12- 0/0 2- /0 DI /0 DI	NP										
RECEIVING Gan														
	-Yds/TD		JSU	GT	ND	SMU	UVA	UM	BC	CLE/	A STAN	PITT	UK	
Ja'Corey Brooks		7-83/1	6-89/0											
Jadon Thompson		3-44/2	2-42/0											
	3-49/0 3-34/0	2-20/0 2-10/0	1-29/0 1-24/0											
			1-24/0											
Kris Hughes	2-4/0	2-4/0												
Antonio Meeks Chris Bell	2-4/0	2-4/0												
	4-85/1 2-33/2	1-24/0 1-21/1	3-61/1 1-12/1											
		1-17/0	1-12/1											
Donald Chaney Jr. Huggins-Bruce	2-15/0	1-1//0	1-6/0											
Isaac Brown	3-21/0	1-9/-0	2-12/0											
Maurice Turner	1-8/0	1-8/0												
Izayah Cummings		1-5/0	2-28/0											
	2-62/0	1-11/0	1-51/0											
Jaleel Skinner	1-4/0	1-4/0												
All-Purpose Gan Player	ne-by-ga Yds	APSU	IA VCT	GT	ND	SMU	UVA	UM	ВС		A STAN	PITT	UK	
Keyjuan Brown	150	AFSU 75	75	01		3/10	UVA	UM	DC	CLE/	A SIAN	PIII	UK	
Isaac Brown	217	141	76											
Duke Watson	86	86												
Ja'Corey Brooks	172	83	89											
Chris Bell	85	24	61											
Maurice Turner	35	35												
Jadon Thompson	44	44												
Mark Redman	21	21												
Jamari Johnson	20	20												
Donald Chaney, Jr.		17												
T.J. Capers	29	29												
Quincy Riley	28	28												
Tyler Shough	-10	-10												
Huggins-Bruce	9	-10												
Travis Egan	9	9												
Catarus Hicks	6	6												
Izayah Cumming		5 4												
Jaleel Skinner	4													
Antonio Meeks	4	4												
Kris Hughes	4	4												
Duece Adams	1													

GAME BY-GAME STATISTICS

			2	2024 li	ndivid	lual G	ame-By	/-Gam e	Tackl	e Stati	stic			
Player	S-A	Total	APSU	JSU	GT	ND	SMU	UVA	UM	BC	CLEM	STAN	PITT	UK
T.J. Quinn	3-5	12	1-2	2-3										
Stanquan Clark	7-4	11]-]	6-3										
Jared Dawson	5-3	8	1-0	4-3										
Devin Neal	2-2	4	2-0	0-2										
Tamarion McDonald	5-1	6	3-0	2-1										
Tramel Logan	4-0	4	3-0	1-0										
Ben Perry	4-1	5	2-1	2-0										
Tahveon Nicholson	4-0	4	3-0	1-0										
Ashton Gillotte	2-5	7	2-2	0-3										
Corey Thornton	2-1	3	2-1											
D'Angelo Hutchinson	4-2	6	2-1	2-1										
Antonio Watts	4-1	5	2-0	2-1										
M.J. Griffin	7-0	7	2-0	5-0										
Rene Konga	3-0	3	2-0	1-0										
Ramon Puryear]-]	2]-]										
Quincy Riley]-]	2]-]										
Adonijah Green]-]	2]-]											
Dan Foster, Jr.	0-4	4	0-2	0-2										
Dezmond Tell	0-4	4	0-1	0-3										
T.J. Capers]-]	1]-]											
Tayon Holloway	1-0	1	1-0											
Jurriente Davis	1-3	4	1-0	0-3										
Myles Jernigan	1-0	1	1-0											
Jadon Minkins	1-0	1	1-0	DNP										
Dakadrien Saunders	1-0	1	1-0											
Thor Griffith	2-0	2	1-0	1-0										
Saadiq Clements	1-0	1	1-0											
Richard Kinley]-]	2	1-0	0-1										
Maurice Davis	1-0	1	1-0	DNP										
Dustin Cheirs	0-1	1	1-0	DNP										
Jake Scianna	0-1	1	1-0	DNP										
Jaxon Panariello	0-1	1	1-0	DNP										

	2024 Individual Game-By-Game Sacks Statistics													
Player	S-A	Total	APSU	JSU	GT	ND	SMU	UVA	UM	BC	CLEM	STAN	PITT	UK
Ashton Gillotte	1-0	1	1-5											
Tamarion McDonald	2-0	2	2-5											
Tramel Logan	3-0	3	2-27	1-9										
Thor Griffith	1-0	1	1-7											
Jared Dawson	2-0	2	1-5	1-6										

	2024 Individual Game-By-Game tackles for Loss Statistics													
Player	S-A	Total	APSU	JSU	GT	ND	SMU	UVA	UM	BC	CLEM	STAN	PITT	UK
Tramel Logan	3-0	3-36	2.0-27	1.0-9										
Tamarion McDonald	3-0	3-6	2.0-5	1.0-1										
Jared Dawson	2-0	3-13	1.0-5	2.0-8										
Ben Perry	1-0]-]		1.0-1										
Ashton Gillotte	1-1	1.5	1.5-5											
D'Angelo Hutchinson	1-1	1.5	1.5-2											
Stanquan Clark	1-0	1.0	1.0-2											
Tahveon Nicholson	1-0	1.0	1.0-3											
Antonio Watts	1-0	1-0	1.0-2											
Thor Griffith	1-0	1.0	1.0-7											
Maurice Davis	1-0	1.0	1.0-1											
T.J. Quinn	0-1	0.5	0.5-1											
Dezmond Tell	0-1	0.5	0.5-1											

MISCELLANEOUS STATISTICS

				Game-By-	Game Leade	¥6		
Opponent	Passing	Rushes	Rush Yards	Receptions	Receiving Yards		TFL	Sacks
Austin Peay	Shough-232	Brown-9	I. Brown-123	Brooks-7	Brooks-83	Gillotte-4	McDonald/Logan-2.0	McDonald-2
Jacksonville St.	Shough-349	Turner-12	Turner-60	Brooks-6	Brooks-89	Clark-9	McDonald/Logan/Perry-1.0 [Dawson/Logan-1
Georgia Tech	2							2
Notre Dame								
SMU								
Virginia								
Miami								
Boston College								
Clemson								
Stanford								
Pittsburgh								
Kentucky								

Opening Drive	e - Offense
1st	2nd
FG	TD
TD	Punt
	1st FG

Game-Opening Drives

	Louisv	ville		Ор)pponent		
Opponent	Pts	PI	Yds	Pts	PI	Yds	
Austin Peay	3	7	62	0	3	-2	
Jacksonville St.	7	9	62	0	5	16	
Georgia Tech							
Notre Dame							
SMU							
Virginia							
Miami							
Boston College							
Clemson							
Stanford							
Pittsburgh							
Kentucky							

Scoring Drive Analysis

	Loui	sville	Орро	nents
Yardage	TD	FG	TD	FG
1-10	7	0	0	0
11-20	1	0	2	0
21-30	3	1	0	0
31-40	2	1	0	0
41-50	1	0	0	0
51-60	0	0	0	0
61-70	0	0	0	0
71-80	1	0	0	0
81-90	0	0	0	0
91+	0	0	0	0

Opening Drive - Defense

Opening Drive - Det	ense	
Opponent	1st	2nd
Austin Peay	Punt	Punt
Jacksonville St.	Punt	INT
Georgia Tech		
Notre Dame		
SMU		
Virginia		
Miami		
Boston College		
Clemson		
Stanford		
Pittsburgh		
Kentucky		

Second Half Opening Drives

	Lou	isville	2	Oppor	nents	
Opponent	Pts	PI	Yds	Pts	PI	Yds
Austin Peay	0	3	0	0	3	S
Jacksonville St.	7	8	77	0	4	10
Georgia Tech						
Notre Dame						
SMU						
Virginia						
Miami						
Boston College						
Clemson						
Stanford						
Pittsburgh						
Kentucky						

Three-and-Outs

		_
Opponent	Louisville 3-&-Outs	Opponents 3-&-Outs
Austin Peay	2/13	6/14
Jacksonville St	. 1/12	2/11
Georgia Tech		
Notre Dame		
SMU		
Virginia		
Miami		
Boston Colleg	е	
Clemson		
Stanford		
Pittsburgh		
Kentucky		

Cardinals On Coin Flips

Opponent	Flip	Decision	Result
Austin Peay	Loss	Recieve	Win
Jacksonville St.	Loss	Recieve	Win
Georgia Tech			
Notre Dame			
SMU			
Virginia			
Miami			
Boston College			
Clemson			
Stanford			
Pittsburgh			
Kentucky			

Giveaways/Takeaways

	Givea	way	/	Take	eawa	iy 🛛	
Opponent	Fum	Int	Tot	Fum	Int	Tot	Dif
Austin Peay	0	0	0	1	1	2	+2
Jacksonville St.	0	0	0	0	1	1	+]
Georgia Tech							
Notre Dame							
SMU							
Virginia							
Miami							
Boston College							
Clemson							
Stanford							
Pittsburgh							
Kentucky							
Weather Co	nditio	ns					
Opponent	Sit	le	Temp			W	/ind
Austin Peay	Н		Sunny	/86 d	eq.	4 m	nph.
JSU	Н		Suuny	/72 de	eq.	12r	nph
Georgia Teo	h		,		5		
Notre Dame							
SMU							
Virginia							
Miami							
Boston Colle	eqe						
Clemson	5						
Stanford							
Pittsburgh							
Kentucky							

										Gai	me-E	ly-G	ame Su	mma	arie	5						
	Final	Sco			arter		First [Rushing			sing			Offense	Punting	Fumbles	Penalties	Third	
Game	Score	1	2	3	4	Ru	Pa	Pn	Tot	Att	Yds	TD	C-A-I	Yds	TD	Att	Yds	NoAvg	NoLost	NoYds.	Downs	TOP
Austin Peay	0	0	0	0	0	5	4	0	9	34	34	0	14-24-1	72	0	58	106	11-33.8	1-1	1-5	4-15	29:10
Louisville	62	10	28	21	3	10	13	0	23	28	293	3	27-34-0	278	4	62	571	3-42.3	0-0	4-30	4-10	30:50
Jacksonville St.	14	0	14	0	0	7	9	3	19	32	130	1	17-28-1	160	1	60	290	8-40.0	0-0	5-55	2-12	23:37
Louisville	49	14	14	7	14	11	16	2	29	36	233	5	23-35-0	377	2	71	610	2-36.5	1-0	5-42	9-13	36:23
Georgia Tech																						
Louisville																						
Louisville																						
Notre Dame																						
SMU																						
Louisville																						
Louisville																						
Virginia																						
Miami																						
Louisville																						
Louisville																						
Boston College																						
Louisville																						
Clemson																						
Louisville																						
Stanford																						
Pitt																						
Louisville																						
Louisville																						
Kentucky																						

STARTING LINEUPS

Game-By-G	ja me	Starters									
OFFENSE GAME	LT	LG	С	RG	RT	QB	RB	TE	WR	WR	WR
Austin Peay	Mills	Gonzalez	Nygra	Collins	Mendoza	Shough	Turner	Redman	Bell	Brooks	Thompson
Jacksonville St.	Mills	Gonzalez	Nygra	Collins	Mendoza	Shough	Turner	Redman	Bell	Brooks	Thompson
Georgia Tech											
Notre Dame											
SMU											
Virginia											
Miami											
Clemson											
Boston College											
Stanford											
Pitt											
Kentucky											
,											

DEFENSE

_

_

GAME	DE	NT	DT	DE	LB	LB	LB	CB	S	S	CB
Austin Peay	Gillotte	Tell	Konga	Jernigan	Watts	Clark	Quinn	Riley	Griffin	McDonald	Thornton
Jacksonville St.	Gillotte	Tell	Konga	Jernigan	Watts	Clark	Quinn	Riley	Griffin	McDonald	Thornton
Georgia Tech											
Notre Dame											
SMU											
Virginia											
Miami											
Clemson											
Boston College											
Stanford											
Pitt											
Kentucky											

GAMES PLAYED/STARTED

	MES PLATED/S								
	Player	2019	2020	2021	2022	2023	2024	Total	
WR	Chris Bell			9/1	14/11	23/12	2/2	48/26	
WR	Ja'Corey Brooks			*15/2	*13/8	*9/0	2/2	39/12	
WR	Jadon Thompson		*6/2	*12/1	*12/10	12/2	2/2	44/17	
DB	Quincy Riley	*3/0	*6/5	*9/7	12/2	14/14	2/2	49/30	
RB	Maurice Turner				8/0	14/0	2/2	24/2	
DB	Aaron Williams								
WR	Caullin Lacy		*11/1	*11/6	*13/9	*12/12		47/28	
LB	Stanquan Clark					14/0	2/2	15/2	
WR	Jimmy Calloway		*8/0	*3/1	*9/0	14/3		34/4	
DL	Ashton Gillotte			13/4	12/12	14/14	2/2	40/31	
QB	Tyler Shough*3/0	*5/0	*7/7	*4/4	*7/5	*4/4	2/2	31/21	
QB	Pierce Clarkson					1/0	1/0	2/0	
DB	Benjamin Perry			4/0	13/10	14/14	2/0	33/24	
ΤE	Jamari Johnson					5/0	2/0	7/0	
QB	Brady Allen				*1/0	1/0	1/0	3/0	
DB	Tamarion McDonald		*7/1	*12/0	*13/13	*10/10	2/2	44/26	
QB	Deuce Adams						1/0	1/0	
DB	Corey Thornton		*10/10	*12/6	*13/10	*12/12	2/2	49/40	
QB	Sam Vaulton					1/0	1/0	2/0	
QB	Harrison Bailey		*6/3	*1/0	*6/0	1/0	2/0	16/3	
LB	Dan Foster		*8/0	*10/0	*9/0	*13/13	2/0	42/13	
QB	Travis Egan					1/0	2/0	3/0	
LB	T.J. Capers						2/0	2/0	
QB	Sam Young						1/0	1/0	
DB	Tayon Holloway					*10/6	2/0	12/6	
RB	Donald Chaney		*11/0	*2/0	*1/0	*11/2	2/0	27/2	
DB	D'Angelo Hutchinson				8/0	12/0	2/0	22/0	
RB	Keyjuan Brown					1/0	2/0	3/0	
DB	Tahveon Nicholson			*8/2	*10/10	*12/11	2/0	32/23	
RB	Isaac Brown						2/0	2/0	
DB	M.J. Griffin		*5/0	*6/1	*11/6	12/7	2/2	36/16	
RB	Duke Watson						2/0	2/0	
DB	Devin Neal		*9/0	*13/0	*11/7	14/13	2/0	49/20	
DB	Daeh McCullough					*1/0		1/0	
DB	Blake Ruffin			*11/0		*11/11		22/11	
DB	Raemon Mosby						1/0	1/0	

GAMES STARTED/GAMES PLAYED

TE Mark Redman *4/0 *12/1 *13/12 *12/12 2/2 43/27 TE Izayah Cummings *9/0 *13/2 *13/1 *12/1 2/0 49/4 TE Nate Kurisky *9/0 *13/2 *13/1 *12/1 2/0 49/4 TE Nate Kurisky 2/0 14/10 2/0 18/10 WR Antonio Meeks 2/0 14/10 2/0 23/17 TE Dylan Mesman 1/0 1/0 TE Jaleel Skinner 1/0 1/0 TE Jaleel Skinner 1/0 1/0 DL Rene Konga 1/0 1/0 DL Richard Kinley *4/0 *8/1 *13/13 *6/0 *9/5 2/0 42/19 DL					JAMES	JIAKI	ED/GA	MES P	LATED
S. Hogden insoletical	DB	Jathan Hatch	 					1/0	1/0
S. Hogden insoletical	LB	Jurriente Davis	 		*12/12	*13/1	*2/0	2/0	29/13
DL Mess Janigan			 						
Bit U.Q. I/Q I/Q I/Q LB U.Q. I/Q Z/Z 80/16 LB Action Watts I/Q Z/Z 80/16 LB Action Watts I/Q 1/Q Copyer Rarvier I/Q 1/Q Copyer Rarvier I/Q 1/Q Copyer Rarvier I/Q 1/Q Copyer Rarvier 1/Q 1/Q 1/Q 2/Q 2/Q District Rarvier 2/Q 2/Q District Rarvier 2/Q 2/Q Station Rarvier 2/Q 2/Q Station Rarvier			 						
H8 Tr. Opin		Inden Minkins	 					1/0	1/0
B. Arionio Walts 1/0 1/0 Social Checks 1/0 1/0 K. Cooper Rowier 1/0 1/0 K. Deck Trowelsteed 1/0 2/0 De Carle Schwatz 2/0 2/0 De Carle Schwatz 2/0 2/0 Die Bedon Socomon 2/0 2/0 Die Bedon Socomon 2/0 2/0 Die Schwatz 2/0 2/0 Die Schwatz 2/0 2/0 3/2 Die Schwatz 2/0 3/0 2/0 Stackaden Schwatz 1/0 2/0 3/0 2/0 Die Schwatz 1/0 1/0 2/0 3/0 Die Schwatz									
DB Desith Cheirs 1/0 1/0 K/P AL, Windfeit								2/2	
K Cooper Rarvier									
K/P A.J. Wnotleri 2/0 5/0	-								
K Bioxit Travelsieed									
P Corter Schwartz D8 Jolden Spearmenn 2/0 E E Image 2/0 E E E E E 2/0 E E E E E E E E E E E E E E E E E E Z E									
DB Joiden Spearman									
Dit. Ramon Puryeer	-								
IB Tearl Conter									
DL Selch Brown 3/0 1/0 8/0 WR Jaedon King 3/0 2/0 5/0 Shai Korbav 3/0 2/0 3/0 DS Shai Korbav 1/0 2/0 3/0 DS Dakadrien Saunders 1/0 2/0 3/0 DL Thor Griffith 1/0 1/0 2/0 3/2 OL Pete Nygno 1/0 1/0 2/0 3/0 DL Toor Griffith 1/0 1/0 DL Sacking Clements DL Immy Willings, III									
TE Duone Martin			 						
WR locdon King 3/0 2/0 5/0 IS Shafi Kochav 1/0 2/0 3/0 DB Daladrien Sounders 1/0 2/0 3/0 DI Thor Griffith 1/0 2/0 3/2 DI Thor Griffith 1/0 1/0 2/0 3/2 2/2 OL Austin Collins 2/0 1/2 2/2 2/2 2/2 OL Social Clements 2/0 1/0 1/0 DL Social Clements 3/0 1/0 DL Social Clements 3/0 3/0 DL Lance Robison </td <td></td> <td></td> <td> </td> <td></td> <td></td> <td></td> <td></td> <td></td> <td></td>			 						
IS Sol Kochov 1/0 1/0 2/0 3/0 WR Kris Hughes 1/0 2/0 3/0 UR Kris Hughes 1/0 1/0 3/0 OL Austin Collins 1/0 1/0 3/0 LB Joss Scienna 1/0 1/0 3/0 LB Joss Scienna 1/0 1/0 LB Joss Scienna <		Duane Martin	 	3/0	12/0	13/0			
DB Dekkodrien Sounders	WR		 					2/0	
WR Kris Hughes	LS	Shai Kochav	 		*1/0	13/0	14/0	2/0	30/0
WR Kris Hughes	DB	Dakadrien Saunders	 				1/0	2/0	3/0
Di. Thor Griffith +0/1 *10/9 *10/10 2/0 32/20 CI. Pete Nygra 1/0 1/0 B. Joke Scionna 1/0 1/0 D. Social Clements 1/0 D. Social Clements			 						
QL Pete Nygra *2/0 *1/1 *1/2/12 2/2 28/25 LB Joke Scianna 1/0 5/0 11/7 2/2 20/0 LB Joke Scianna 1/0 1/0 1/0 DL Sacalq Clements 2/0 2/0 DL Intro Multions, III 2/0 3/0 DL Intro Multions, III DL Multions, IIII DL Multions, IIII DL Multions, IIII		Thor Griffith			*10/1	*]0/9		2/0	32/20
Cl. Austin Collins 1/0 1/0 DL Socodig Clements 2/0 2/0 DL Fed Johnson 2/0 2/0 30/24 DL Socodig Clements 30/24 30/24 DL Socol Rancis Bencer 1/0 1/0 DL Ronto Brown OL Ronto Brown OL Sovier Porter OL Sovier Porter									
LB Joke Scianna 1/0 LS Soadig Clements 2/0 2/0 OL Fred Johnson 2/0 30/24 Lance Robinson 13/12 13/11 2/0 DL Lance Robinson DL Milliams, Illians, Ill									
Dit Scada S									
OL Fried Johnson 30/24 LB Jaxon Panariello 10 1/0 1/0 1/0 LB Jaxon Panariello </td <td></td> <td></td> <td></td> <td></td> <td></td> <td></td> <td></td> <td></td> <td></td>									
OL Lance Robinson -2/1 *13/12 *13/11 2/0 30/24 LB Jaxon Panoriello I/0 1/0 U William Spencer I/0 2/0 3/0 OL Immry Willoms, III OL Karton Ponter OL Kotor Cutler OL Kotor Cutler 8/1 12/5 14/14 2/2 36/22 OL Rasheed Miller *1/0 1/0 2/0 2/2/1 OL Mondel Sanker *1/0 1/0 1/1/1 2/2/2 2/2/2 OL Macden Sanker *1/0 1/0 2/0 2/0 0 OL Macdalen Sanker -									
IB lowon Panariella 1/0 1/0 DL Williams, gill <t< td=""><td></td><td></td><td></td><td></td><td></td><td></td><td></td><td></td><td></td></t<>									
D.L. Williams Spencer <t< td=""><td></td><td></td><td></td><td></td><td></td><td></td><td></td><td></td><td></td></t<>									
OL linmy Williams, III OL Renoto Brown 3/0 II/9 I2/12 I3/13 6/6 I/0 46/40 M.J. Compbell I/0 I/0 I/0 DL Xovier Porter I/0 1/0 OL Kictor Cutler *8/2 *7/6 *1/12 2/0 26/13 OL Richael Gonzalez *8/1 12/5 14/14 2/2 36/22 OL Michael Gonzalez *8/1 11/0 1/0 2/0 25/0 OL Montoe Milis *1/0 *1/0 11/0 2/2 28/28 OL Mansom McDermott *1/0 1/0 2/0 4/0 WR Johaitan Medoza 1/0 1/0 2/0 2/0 OL Macriseks <td></td> <td></td> <td> </td> <td></td> <td></td> <td></td> <td></td> <td></td> <td></td>			 						
OL. Renotio Brown 3/0 11/9 12/12 13/13 6/6 1/0 46/40 LB MJ. Compbell 1/0 1/0 2/0 2/0 2/0 1/0 1/0 1/0 1/0 1/0 1/0 2/0 2/0 2/0 2/0			 						
LB MJ, Campbell	-								
DL Xavier Porter <td>OL</td> <td>Renato Brown</td> <td> 3/0</td> <td>11/9</td> <td>12/12</td> <td>13/13</td> <td>6/6</td> <td>1/0</td> <td>46/40</td>	OL	Renato Brown	 3/0	11/9	12/12	13/13	6/6	1/0	46/40
OL Victor Cutler *8/2 *7/6 *12/12 *4/0 2/0 33/20 OL Risheed Miller *8/1 *1/10 *1/10 2/0 26/13 OL Michael Gonzolez *8/1 12/5 14/14 2/2 36/22 OL Trevonte Sylvester *1/0 *10/10 *11/11 23/21 OL Machael Sanker *1/0 *10/10 *1/10 10/0 2/0 OL Machael Sanker *7/7 *9/9 *10/10 1/0 2/0 OL Ionathan Mendoza 1/0 1/0 OL loc Crocker 1/0 1/0 2/0 OL Machaele Guye 1/0 1/0 1/0 WR Iohlil McClain 1/0 1/0 WR Iohlil McCl	LB	M.J. Campbell	 					1/0	1/0
OL Victor Cutler **8/2 **7/6 *12/12 *1/0 2/0 33/20 OL Risheed Miller **1/0 **3/1 *12/12 2/0 26/13 OL Michael Gonzolez **1/0 **1/0 *1/0 2/0 26/13 OL Trevorte Sylvester **1/0 **1/0 **1/0 2/0 25/0 OL Mance Mills **1/0 **10/0 **10/1 2/0 22/0 OL Mance Mills **7/7 *9/9 *10/10 2/2 28/28 OL Ransom McDermott **7/7 *9/9 *10/10 1/0 2/0 OL Rob Crocker **7/7 *9/9 *10/10 1/0 2/0 OL Rob Crocker **7 *1/0 1/0 1/0 WR Isolin **7 *1/0 1/0 1/0 WR	DL	Xavier Porter	 						
OL Rasheed Miller *1/0 *3/0 *8/1 *12/12 2/0 26/13 OL Michael Gonzalez 8/1 12/5 14/14 2/2 36/22 OL Trevonte Sylvester *1/0 *10/10 *11/11 23/21 OL Madden Sanker *1/0 *10/10 *11/11 23/21 OL Madden Sanker *1/7 *9/9 *10/10 2/2 28/28 OL Ransom McDermott *- *1/0 1/0 2/0 OL Joe Crocker *1/0 1/0 2/0 OL Makhete Gueye *1/0 1/0 1/0 WR Jolo Stone *1/0 1/0 1/0 VR Kalfil McClain *1/2 *13/12 *12/12 2/2 43/27 Texayah Cummings <td< td=""><td>OL</td><td>Victor Cutler</td><td> </td><td>*8/2</td><td>*7/6</td><td>*12/12</td><td>*4/0</td><td>2/0</td><td>33/20</td></td<>	OL	Victor Cutler	 	*8/2	*7/6	*12/12	*4/0	2/0	33/20
OL Michael Gonzalez 8/1 12/5 14/14 2/2 36/22 OL Trevorte Sylvester *1/20 11/0 2/0 25/0 OL Mandeen Sanker *1/20 *1/0/10 *1/11 23/21 OL Mandeen Sanker 1/20 1/20 1/20 2/2 OL Jonathan Mendoza 1/2 1/2 28/28 OL Jonathan Mendoza 1/0 1/0 2/2 28/28 OL Jonathan Mendoza 1/0 1/0 2/0 2/0 2/0 0 1/0 OL Joac Stone 2/0 4/0 1/0 1/0 1/0 1/0 1/0 1/0 1/0 1/0 1/0 1/0 1/0 1/0 1/0 1/0 1/0 1/0 1/0			 						
OL Trevonte Sylvester +- +- +- +- +1/0 *1/0 *1/0 2/0 25/0 OL Monroe Mills *1/0 *1/0 *1/0 *1/0 2/2 28/2 OL Jonathan Mendoza *7/7 *9/9 *10/10 2/2 28/28 OL Jonathan Mendoza *7 *9/9 *10/10 2/2 28/28 OL Jonathan Mendoza *7 *1/0 1/0 2/0 OL Jonathan Mendoza *7 *1/0 1/0 2/0 OL Stone *7 *1/0 1/0 4/0 WR Stone *7 *1/0 1/0 1/0 WR Stone *1/0 *1/12 *13/11 *12/12 2/2 43/27 TE Izoy			 					2/2	
OL Monroe Mills *1/0 *1/0 *10/10 *11/11 23/21 OL Madden Sanker 1/0 1/0 2/0 OL Jonathan Mendoza 1/0 1/0 2/2 OL Joe Crocker 1/0 1/0 2/2 OL Joe Stone 1/0 1/0 2/0 WR Jolo Stone 3/0 1/0 1/0 WR Joli Stone 1/0 1/0 WR Johli McClain 1/0 1/0 TE Mark Redman 1/0 1/0 TE Joan Messan 2/0 1/1/18 1/0 2/0 2/3/17 TE Dyan Mes	-								
OL Madden Sanker +- 1/0 1/0 2/0 OL Jonathan Mendoza +- *7/7 *9/9 *10/10 2/2 28/28 OL Ronsom McDernott 1/0 1/0 2/0 OL Joe Crocker 1/0 1/0 2/0 OL Makhete Gueye 3/0 1/0 4/0 WR Job Stone 2/0 2/0 4/0 WR JobIII McClain 1/0 1/0 TE Mary Clainings *12/1 *13/1 *12/1 2/0 49/4 TE Natk Kurisky *4/0 *13/1 *12/1 2/0 18/10 WR Antonio Meeks *11/8 *10/9 2/0 13/2 <td></td> <td></td> <td></td> <td></td> <td></td> <td></td> <td></td> <td></td> <td></td>									
OL Jonathan Mendoza *7/7 *9/9 *10/10 2/2 28/28 OL Ransom McDermott I/O 1/O OL Joe Crocker I/O 1/O OL Makhete Gueye 3/O 1/O 4/O WR Jolo Stone 1/O 1/O WR Jolo Stone 1/O 1/O WR Jolo Stone 1/O 1/O WR Jolo Stone 2/O 2/O 4/O WR Jolo Stone 1/O 1/O TE Mark Redman 2/O 18/10 2/O 2/O TE Nate Kurisky									
OL Ransom McDermott 1/0 1/0 OL Joe Crocker *1/0 1/0 2/0 OL Makhete Gueye 3/0 1/0 4/0 WR Job Stone 3/0 1/0 1/0 WR Johlil McClain 2/0 2/0 4/0 WR Johlil McClain 1/0 1/0 TE Mark Redman 2/0 2/0 4/0 TE Izayah Cummings *13/2 *12/1 *12/1 2/0 49/4 TE Nate Kurisky 2/0 14/10 2/0 18/10 WR Antonio Meeks 1/0 1/0 TE Jaleel Skinner	-								
OL Joe Crocker +- +- +- +1/0 1/0 2/0 OL Makhete Gueye 3/0 1/0 4/0 WR Jolo Stone 1/0 1/0 WR Catourus Hicks 1/0 1/0 WR Johli McClain 1/0 1/0 WR Jahli McClain 1/0 1/0 TE Mark Redman *1/0 1/1/1 *1/3/12 *1/2/1 2/1/2 2/2 43/27 TE Jate Kurisky *1/2 *1/3/1 *1/2/1 2/1 2/0 49/4 TE Jate Skinner 1/0 1/0 WR Antonio Meeks <t< td=""><td></td><td></td><td></td><td></td><td></td><td></td><td></td><td></td><td></td></t<>									
OL Makhete Gueye 1/0 4/0 WR Jolo Stone 1/0 1/0 WR Cataurus Hicks 1/0 1/0 WR Jolo Stone 1/0 1/0 WR Jolo Stone 2/0 2/0 4/0 WR Jolo Stone 2/0 2/0 4/0 WR Jolo Stone 2/0 2/0 4/0 TE Nark Redman *12/1 *13/12 *12/12 2/2 43/27 TE Note Kurisky *13/2 *13/1 *10/9 2/0 23/17 TE Dylan Mesman *11/8 *10/9 2/0 23/17 TE Jaleel Skinner 1/0 1/0 DL									
WR Jolo Stone 1/0 1/0 WR Jahlil McClain 2/0 2/0 4/0 WR Jahlil McClain 1/0 1/0 TE Mark Redman 1/0 1/0 TE Jayah Cummings *12/1 *13/12 *12/12 2/2 43/27 TE Layah Cummings *9/0 *13/2 *13/12 *12/1 2/0 49/4 TE Nate Kurisky 2/0 14/10 2/0 18/10 WR Antonio Meeks 1/0 1/0 TE Jaleel Skinner 1/0 1/0 DL Rene Konga 1/0 1/0 DL Rene Konga			 				^1/0		
WR Cataurus Hicks 2/0 2/0 4/0 WR Jahlil McClain 1/0 1/0 TE Mark Redman *12/1 *13/12 *12/12 2/2 43/27 TE Izayah Cummings *9/0 *13/2 *13/1 *12/1 2/0 49/4 TE Nate Kurisky *9/0 *13/2 *13/1 *12/1 2/0 49/4 WR Antonio Meeks *- 2/0 14/10 2/0 18/10 WR Antonio Meeks *11/8 *10/9 2/0 23/17 TE Jaleel Skinner *1/8 *10/9 2/0 23/2 WR Shaun Boykins 1/0 1/0 DL Rene Konga DL Ri			 			3/0			
WR Jahlil McClain 1/0 1/0 TE Mark Redman *4/0 *12/1 *13/12 *12/12 2/2 43/27 TE Jzyah Cummings *9/0 *13/2 *13/1 *12/1 2/0 49/4 TE Nate Kurisky 2/0 14/10 2/0 48/10 WR Antonio Meeks 2/0 14/10 2/0 23/17 TE Dylan Mesman *11/8 *10/9 2/0 23/17 TE Jaleel Skinner *11/8 *10/9 2/0 23/17 TE Jaleel Skinner *1/0 1/0 1/0 DL Rene Konga 1/0 1/0 DL Rene Kinley *4/0 *8/1 *13/13 *6/0 *9/5			 						
TE Mark Redman *4/0 *12/1 *13/12 *12/12 2/2 43/27 TE Izayah Cummings *9/0 *13/2 *13/1 *12/1 2/0 49/4 TE Nate Kurisky 2/0 14/10 2/0 18/10 WR Antonio Meeks 2/0 14/10 2/0 18/10 WR Antonio Meeks 2/0 14/10 2/0 18/10 WR Antonio Meeks 1/0 1/0 TE Jaleel Skinner 1/0 1/0 DL Rene Konga 1/0 1/0 DL Rene Konga DL Richard Kinley *13/13 *6/0 *9/5 2/0 42/19 DL Micah Carter		Cataurus Hicks	 				2/0		
TE Mark Redman *4/0 *12/1 *13/12 *12/12 2/2 43/27 TE Izayah Cummings *9/0 *13/2 *13/1 *12/1 2/0 49/4 TE Nate Kurisky *9/0 *13/2 *13/1 *12/1 2/0 49/4 WR Antonio Meeks 2/0 14/10 2/0 18/10 WR Antonio Meeks *11/8 *10/9 2/0 23/17 TE Dylan Mesman *1/0 1/0 TE Jaleel Skinner *1/0 1/0 DL Rene Konga 1/0 1/0 DL Rene Konga DL Richard Kinley *4/0 *8/1 *13/13 *6/0 *9/5 2/0 42/19 DL Micah Carter <t< td=""><td>WR</td><td>Jahlil McClain</td><td> </td><td></td><td></td><td></td><td></td><td></td><td></td></t<>	WR	Jahlil McClain	 						
TE Izayah Cummings *9/0 *13/2 *13/1 *12/1 2/0 49/4 TE Nate Kurisky 2/0 14/10 2/0 18/10 WR Antonio Meeks 2/0 14/10 2/0 23/17 TE Dylan Mesman *11/8 *10/9 2/0 23/17 TE Jaleel Skinner *11/8 *10/9 2/0 23/17 TE Jaleel Skinner 1/0 1/0 TE Jaleel Skinner *1/0 1/0 DL Rene Konga 1/0 1/0 DL Richard Kinley *4/0 *8/1 *13/13 *6/0 *9/5 2/0 42/19 DL Micah Carter 1/0 1/0 DL Jared Dawson			 				*12/12	2/2	
TE Nate Kurisky 2/0 14/10 2/0 18/10 WR Antonio Meeks *11/8 *10/9 2/0 23/17 TE Dylan Mesman 1/0 1/0 TE Jaleel Skinner 1/0 1/0 TE Jaleel Skinner 1/0 1/0 DL Rene Konga 1/0 1/0 DL Rene Konga 1/0 1/0 DL Rene Konga 1/0 1/0 DL Richard Kinley *4/0 *8/1 *13/13 *6/0 *9/5 2/0 42/19 DL Micah Carter 1/0 1/0 DL Jared Dawson	TE		 	*9/0				2/0	
WR Antonio Meeks *11/8 *10/9 2/0 23/17 TE Dylan Mesman 1/0 1/0 TE Jaleel Skinner 1/0 1/0 TE Jaleel Skinner *9/2 *2/0 2/0 13/2 WR Shaun Boykins *9/2 *2/0 2/0 13/2 WR Shaun Boykins 1/0 1/0 DL Rene Konga 1/0 1/0 DL Rene Konga DL Richard Kinley *4/0 *8/1 *13/13 *6/0 *9/5 2/0 42/19 DL Micah Carter 1/0 1/0 DL Jared Dawson </td <td>TE</td> <td></td> <td> </td> <td></td> <td></td> <td></td> <td></td> <td></td> <td></td>	TE		 						
TE Dylan Mesman 1/0 1/0 TE Jaleel Skinner *9/2 *2/0 2/0 13/2 WR Shaun Boykins *9/2 *2/0 2/0 13/2 DL Rene Konga 1/0 1/0 DL Rene Konga 1/0 1/0 P Adam Winkenhofer DL Richard Kinley *4/0 *8/1 *13/13 *6/0 *9/5 2/0 42/19 DL Micah Carter 1/0 1/0 DL Jared Dawson 3/0 3/0 11/0 11/0 2/0 30/0 P Brady Hodges *5/0 *11/7 *12/10 28/17 DL Jordan Guerad									
TE Jaleel Skinner *9/2 *2/0 2/0 13/2 WR Shaun Boykins 1/0 1/0 DL Rene Konga 1/0 1/0 P Adam Winkenhofer DL Richard Kinley *4/0 *8/1 *13/13 *6/0 *9/5 2/0 42/19 DL Micah Carter DL Jared Dawson 3/0 3/0 11/0 11/0 2/0 30/0 P Brady Hodges 12/0 13/0 14/0 2/0 41/0 DL Jordan Guerad *5/0 *11/7 *12/10 28/17 DL Mason Reiger 1/0 1/0 1/0 DL<									
WR Shaun Boykins 1/0 1/0 DL Rene Konga *2/0 *9/0 *10/0 2/2 23/2 P Adam Winkenhofer DL Richard Kinley *4/0 *8/1 *13/13 *6/0 *9/5 2/0 42/19 DL Micah Carter 1/0 1/0 DL Jared Dawson 1/0 1/0 DL Jared Dawson 3/0 3/0 11/0 11/0 2/0 30/0 P Brady Hodges 12/0 13/0 14/0 2/0 41/0 DL Jordan Guerad *12/10 28/17 DL Mason Reiger 9/0 13/0 11/2 33/2 DL A									
DL Rene Konga *2/0 *9/0 *10/0 2/2 23/2 P Adam Winkenhofer DL Richard Kinley *4/0 *8/1 *13/13 *6/0 *9/5 2/0 42/19 DL Micah Carter 1/0 1/0 DL Jared Dawson 1/0 1/0 DL Jared Dawson 3/0 3/0 11/0 11/0 2/0 30/0 P Brady Hodges 12/0 13/0 14/0 2/0 41/0 DL Jordan Guerad *5/0 *11/7 *12/10 28/17 DL Mason Reiger 9/0 13/0 11/2 33/2 DL Maurice Davis 4/0 2/0 6/0									
P Adam Winkenhofer 1/0 1/0									
DL Richard Kinley *4/0 *8/1 *13/13 *6/0 *9/5 2/0 42/19 DL Micah Carter 1/0 1/0 DL Jared Dawson 3/0 3/0 11/0 11/0 2/0 30/0 P Brady Hodges 12/0 13/0 14/0 2/0 41/0 DL Jordan Guerad *5/0 *11/7 *12/10 28/17 DL Mason Reiger 9/0 13/0 11/2 33/2 DL Maurice Davis 4/0 2/0 6/0 L Adonijah Green 4/0 2/0 6/0									
DL Micah Carter 1/0 1/0 DL Jared Dawson 3/0 3/0 11/0 11/0 2/0 30/0 P Brady Hodges 12/0 13/0 14/0 2/0 41/0 DL Jordan Guerad *5/0 *11/7 *12/10 28/17 DL Mason Reiger 9/0 13/0 11/2 33/2 DL Maurice Davis 4/0 2/0 6/0 DL Adonijah Green 4/0 1/0 5/0	<u>.</u>								
DL Jared Dawson 3/0 3/0 11/0 11/0 2/0 30/0 P Brady Hodges 12/0 13/0 14/0 2/0 41/0 DL Jordan Guerad 12/0 13/0 14/0 2/0 41/0 DL Jordan Guerad *5/0 *11/7 *12/10 28/17 DL Mason Reiger 9/0 13/0 11/2 33/2 DL Maurice Davis 1/0 1/0 DL Adonijah Green 4/0 2/0 6/0 K Nick Keller 4/0 1/0 5/0									
P Brady Hodges 12/0 13/0 14/0 2/0 41/0 DL Jordan Guerad *5/0 *11/7 *12/10 28/17 DL Mason Reiger 9/0 13/0 11/2 33/2 DL Maurice Davis 1/0 1/0 DL Adonijah Green 4/0 2/0 6/0 K Nick Keller 4/0 1/0 5/0									
DL Jordan Guerad *5/0 *11/7 *12/10 28/17 DL Mason Reiger 9/0 13/0 11/2 33/2 DL Maurice Davis 1/0 1/0 DL Adonijah Green 4/0 2/0 6/0 K Nick Keller 4/0 1/0 5/0			 	3/0					
DL Jordan Guerad *5/0 *11/7 *12/10 28/17 DL Mason Reiger 9/0 13/0 11/2 33/2 DL Maurice Davis 1/0 1/0 DL Adonijah Green 4/0 2/0 6/0 K Nick Keller 4/0 1/0 5/0	Ρ	Brady Hodges	 					2/0	
DL Mason Reiger 9/0 13/0 11/2 33/2 DL Maurice Davis 1/0 1/0 DL Adonijah Green 4/0 2/0 6/0 K Nick Keller 4/0 1/0 5/0	DL		 						
DL Maurice Davis 1/0 1/0 DL Adonijah Green 4/0 2/0 6/0 K Nick Keller 4/0 1/0 5/0	DL		 						
DL Adonijah Green 4/0 2/0 6/0 K Nick Keller 4/0 1/0 5/0									
K Nick Ќeller 4/0 1/0 5/0									
		Destriona Ieli		0/1	771	10/10	1 - 7/10	L/ L	00 (דד

LOUISVILLE 20-YARD PLAYS

Pass
By Game vs. Austin Peay
By Quarter 1st 5

20-PLUS YARD PLAYS OF 2024						
YARDS	ТҮРЕ	PLAYER	OPP.	QTR		
77	Run	Isaac BrowN	Austin Peay	3rd		
58	Run	Duke Watson	Austin Peay	4th		
51	Pass	Cataurus Hicks	Jacksonville St.	4th		
48	Pass	Chris Bell	Jacksonville St.	3rd		
36	Run	Isaac Brown	Austin Peay	2nd		
33	Pass	Jadon Thompson	Austin Peay	2nd		
31	Pass	Jadon Thompson	Jacksonville St.	2nd		
29	Pass	Jamari Johnson	Jacksonville St.	3rd		
27	Pass	Ja'Corey Brooks	Jacksonville St.	lst		
24	Pass	Keyjuan Brown	Jacksonville St.	3rd		
24	Run	Keyjuan Brown	Austin Peay	4th		
24	Pass	Chris Bell	Austin Peay	lst		
22	Pass	Ja'Corey Brooks	Jacksonville St.	lst		
22	Run	Keyjuan Brown	Jacksonville St.	lst		
21	Pass	Ja'Corey Brooks	Austin Peay	2nd		
21	Pass	Mark Redman	Austin Peay	2nd		
21	Run	Maurice Turner	Austin Peay	lst		
20	Pass	Ja'Corey Brooks	Austin Peay	2nd		

lst	5
2nd	6
3rd	
4th	4
Overtime	

GAME RECAPS

GAME 1 AUG. 31, 2024 LOUISVILLE, KY., 47,067					
00 62					
AUSTIN PEAY0LOUISVILLE10	2 3 0 0 28 21	4 F 0 0 3 62			
	AP	UL			
FIRST DOWNS	9	23			
RUSHES-YDS (NET)	34	293			
PASSING YDS (NET)	72	278			
Passes Comp-Att-Int TOTAL OFFENSE PLAYS-YDS	58-106	<u>27-34-0</u> 62-571			
Fumble Returns-Yards	0-0	1-22			
Punt Returns-Yards	0-0	5-40			
Kickoff Returns-Yards	1-16	0-0			
Interception Returns-Yards	0-0	1-29			
Punts (Number-Avg)	11-372	3-127			
Fumbles-Lost	-	0-0			
Penalties-Yards	1-5	4-30			
Possession Time	29:10	30:50			
Third-Down Conversions	4-15	4-10			
Fourth-Down Conversions	0-0	0-0			
Red-Zone Scores-Chances	0-0	6-7			
Sacks By: Number-Yards	2-18	7-49			
Attendance: 47,067					

Rushing: APSU: Wright 7-23-0, Williams 7-19-0, Garcia 6-7-0, Allison 7-5-0, Smith 7-(-20)-0: UL: Brown 5-123-1, Watson 6-86-1, Brown 9-65-1, Turner 4-27-0, Egan 1-9-0, Adams 1-1-0, Clarkson 1-(-8)-0, Shough 1-(-10)-0

Passsing: APSU: Smith 11-16-1-53-0, Garcia 3-8-0-19-0; UL: Shough 18-24-0-232-4, Harrison 6-6-0-35-0, Clarkson 3-4-0-11-0

Receiving: APSU: Barnes 3-30-0, Bowen-Sims 3-20-0, Wright 3-5-0, Allison 2-2-0, Kneeland 1-14-0, Copeland Jr. 1-3-0, Carter 1-(-2)-0; UL: Brooks 7-83-1, Thompson 3-44-2, Johnson 2-20-0, Brown 2-10-0, Hughes 2-4-0, Meeks 2-4-0, Bell 1-24-0, Redman 1-21-1, Chaney, Jr. 1-17-0, I. Brown 1-9-0, Huggins-Bruce 1-9-0, Turner 1-8-0, Hicks 1-6-0, Cummings1-5-0, Skinner 1-4-0.

Scoring Summary

seeming summary
IQ, 10:48 LOU- Travelstead 30-yard field goal
1Q, 08:10 LOU - Brooks 9 yd pass from T.Shough
2Q, 14:51 LOU -Brown 4 yd rush
2Q, 10:55 LOU - Thompson 33 yd pass from T.Shough
2Q, 07:17 LOU - M.Redman 21 yd pass from T.Shough
2Q, 00:10 LOU -Thompson 5 yd pass froM T.Shough
3Q, 08:04 LOUBrown 77 yd rush
3Q, 02:39 LOU- Puryear 22 yd fumble return
3Q, 00:17 LOU-D.Watson 7 yd rush
4Q, 05:00 LOU-B.Travelstead 38 yd FG

GAME 2
SEPT. 7, 2024
LOUISVILLE, KY., 48,575

_ _ . . _ _



Passes Comp-Att-Int	1/-28-1	22-35-0
TOTAL OFFENSE PLAYS-YDS	60-290	71-610
Fumble Returns-Yards	0-0	0-0
Punt Returns-Yards	0-0	3-31
Kickoff Returns-Yards	1-20	3-33
Interception Returns-Yards	0-0	1-0
Punts (Number-Avg)	8-40.0	2-36.5
Fumbles-Lost	0-0	1-0
Penalties-Yards	5-55	5-42
Possession Time	23:37	36:23
Third-Down Conversions	2-12	9-13
Fourth-Down Conversions]-]]-]
Red-Zone Scores-Chances	2-3	4-5
Sacks By: Number-Yards	0-0	2-15
Attendance: 48,575		

Rushing: JAXST: Huff 18-101-1, Lewis 6-14-0, Stewart 4-9-0, Turner 1-3-0, Paul 2-2-0, Franklin 1-1-0; UL: Turner 13-60-1, K. Brown 5-51-1, Watson 4-51-1, I. Brown 8-43-0, Chaney Jr. 3-21-1, Shough 2-6-0, Martin 1-2-1

Passsing: JAXST: Huff 17-27-1-160-1, Turner 0-1-0-0; UL: Shough 21-33-0-349-2, Bailey 2-2-0-28-0

Receiving: JAXST: Pettway 4-30-0, Lacey 2-30-0, Brown 2-28-1, Rudolph 2-15-0, Rechsteiner 2-14-0, Wells 2-6-0, McCants 1-18-0, Baldwin 1-16-0, Vaughn 1-3-0; UL: Brooks 6-89-0, Bell 3-61-1, Thompson 2-42-0, Cummings 2-28-0, Kurisky 2-17-0, I. Brown 2-12-0, Hicks 1-51-0, Johnson 1-29-0, K. Brown 1-24-0, Redman 1-12-1, Martin 1-6-0, Huggins-Bruce 1-6-0.

Scoring Summary IQ, 10:29 LOU- D.Chaney, Jr. 10 yd rush IQ, 03:37 LOU- K.Brown 22 yd rush 2Q, 14:24 JSU - S.Brown 11 yd pass from T.Huff 2Q, 09:47 LOU - M.Turner 1 yd rush 2Q, 02:37 LOU - D.Martin 2 yd rush 2Q, 00:36 JSU - T.Huff 15 yd rush 3Q, 08:58 LOU- C.Bell 48 yd pass from T.Shough 4Q, 07:43 LOU- M.Redman 12 yd pass from T.Shough 4Q, 01:50 LOU-D.Watson 40 yd rush

THE LAST TIME

	THE LAST TIME	
RUSHING	Louisville	Opponent
Had 400 or more yards:	411, Syracuse, 2017	517, Kentucky, 2019
Had 300-399 or more yards	344, Murray State, 2023	362, Kentucky, 2021
Had 200-299 yards:	233, Jacksonville St., 2024	248, Clemson, 2022
Had 51-100 yards:	77, Florida State, 2023	71, USC, 2023
Had 1-50 yards:	20, NC State, 2023	34, Austin Peay, 2024
Had fewer than 0 yards:	-1, Pittsburgh, 2015	-14, Boston College, 2015
Had 70 or more rush attempts:	71, Wichita State, 1977	73, Army, 1991
Had 60-69 rush attempts:	66, Northern Illinois, 1996	61, Boston College, 2018
Had 50-59 rush attempts:	51, Kentucky, 2019	55, Air Force, 2021
Had seven or more rush touchdowns:	7, Florida State, 2016	7, Kentucky, 2021
Had six rush touchdowns:	6, Murray State, 2023	6, Kentucky, 2019
Had five rush touchdowns:	5, Jacksonville St., 2024	5, Virginia Tech, 2020
Had four rush touchdowns:	4, USC, 2023	4, Ole Miss, 2021
PASSING	Louisville	Opponent
Had 500 or more yards:	555, Syracuse, 2007	571, Kentucky, 1998
Had 400-499 yards:	428, Boston College, 2019	487, Virginia, 2021
Had 300-399 yards:	377, Jacksonville St., 2024	372, USC, 2023
Had 200-299 yards:	278, Austin Peay, 2024	206, Kentucky, 2023
Had fewer than 75 yards:	26, Tulsa, 1991	72, Austin Peay, 2024
Had 50 or more pass attempts:	52, Pittsburgh, 2023	50, Duke, 2021
Had 40-49 pass attempts:	40, Florida State, 2021	41, Boston College, 2023
Had 30-39 pass attempts:	34, Jacksonville St., 2024	33, USC, 2023
Had 20 or fewer pass attempts:	13, Virginia Tech, 2023	15, Cincinnati, 2022
Had 30 or more pass completions:	30, Wake Forest, 2018	33, Duke, 2021
Had 20-29 pass completions:	27, Jacksonville St., 2024	23, USC, 2023
Had fewer than 10 pass completions:	9, Boston College, 2021	8, Florida State, 2023
Had six or more passing touchdowns:	8, Charlotte, 2016	6, USC, 2023
Had five passing touchdowns:	5, Boston College, 2023	5, Wake Forest, 2019
Had four passing touchdowns:	4, Austin Peay, 2024	4, Florida State, 2022
Had three passing touchdowns:	3, Miami, 2023	3, Boston College, 2023
Had zero passing touchdowns:	0, USC, 2023	0, Austin Peay, 2024
Had seven passes intercepted:	7, Tennessee St., 1984	Never
Had six passes intercepted:	6, Florida State, 1991	6, Army, 1983
Had five passes intercepted:	5, SMU, 1984	5, Houston, 2000
Had four passes intercepted:	4, Mississippi State, 2017	4, Wake Forest, 2022
Had three passes intercepted:	3, Virginia Tech, 2020	3, Purdue, 2017
Did not throw an interception:	0, Jacksonville St., 2024	0, Florida State, 2023
Completed passes to 10 or more players:	12, Jacksonville St., 2024	11, Notre Dame, 2023
Completed passes to nine players:	9, Notre Dame, 2023	9. Jacksonville St., 2024
Completed passes to eight players:	8, USC, 2023	8, Austin Peay, 2024
TOTAL OFFENSE	Louisville	Opponent
Had 700 or more yards:	727, Syracuse, 2017	801, Kentucky, 1998
Had 600-699 yards:	610, Jaacksonville St. 2024	668, Wake Forest, 2019
Had 500-599 yards:	571, Austin Peay, 2024	511, Kentucky, 2021
Had 400-499 yards:	403, Kentucky, 2023	443, USC, 2023
Had fewer than 100 yards:	13, Arizona State, 1992	80, Murray State, 2017
Ran 85 or more plays:	85, Pittsburgh, 2023	90, Wake Forest, 2022
Ran 55 or fewer plays:	51, Virginia Tech, 2023	52, USC, 2023
SCORING		Opponent
Scored 80 or more points:	100, Washington (Tenn.), 1913	105, Murray State, 1932
Scored 70-79 points:	70, Charlotte, 2016	77, Clemson, 2018
Scored 60-69 points:	62, Austin Peay, 2024	66, Georgia Tech, 2018
Scored 50-59 points:	56, Boston College, 2023	52, Kentucky, 2021
Scored 40-49 points:	49, Jacksonville St., 2024	42, USC, 2023
Scored 30-39 points: Scored 0 points:	31, Kentucky, 2023 0, Florida State, 2000	38, Kentucky, 2023
		0, Austin Peay, 2024
Won by 45 points or more:	62, Austin Peay, 2024	46, Kentucky, 2018
Won by 30-44 points:	35, Jacksonville St., 2024	31, Kentucky, 2021
Won by 20-29 points:	23, Duke, 2023	24, Syracuse, 2022
Scored on first drive of game:	Jacksonville St., 2024	Clemson, 2022
Recorded a safety:	Eastern Kentucky, 2010	Florida State, 2020
Recorded two or more safeties:	Syracuse, 2014	Florida State, 1979
Scored on a blocked field goal:	West Virginia, 2011 Virginia, 2021	Never Western Kentucky, 2020
Scored on first offensive play of game:		

THE LAST TIME

	THE LAST TIME	
TURNOVERS	Louisville	Opponent
Lost eight or more turnovers:	9, Southern Miss, 1982	8, Wake Forest, 2022
Lost seven turnovers:	South Florida, 2007	NC State, 1994
_ost six turnovers:	Southern Miss, 1996	Houston, 2000
Lost five turnovers:	West Virginia, 2008	Notre Dame, 2023
ost four turnovers:	Cincinnati, 2022	Pitt, 2022
Lost four or more fumbles:	4, Southern Miss, 2002	4, Wake Forest, 2022
Threw four or more interceptions:	4, Mississippi State, 2017	4, Wake Forest, 2022
Did not commit a turnover:	Jacksonville St., 2024	Florida State, 2023
ost a game and did not commit a turnover:	Air Force, 2021	Miami, Fla., 2023
Two turnovers returned for TD:	Wake Forest, 2022	Kentucky, 2014
Two interceptions returned for TD:	Wake Forest, 2022	East Carolina, 1997
Two fumbles returned for TD:	Tennessee Tech, 2008	Kentucky, 2008
DEFENSE	Louisville	Opponent
Recorded 10 or more sacks:	10, Grambling, 2000	11, Houston, 2016
Recorded nine sacks:	Rutgers, 2010	TCU, 2001
Recorded eight sacks:	Wake Forest, 2022	LSU, 2016
Recorded seven sacks:	Austin Peay, 2024	Florida State, 2023
Recorded six sacks:	Florida State, 2021	Kentucky, 2019
Recorded five sacks:	Notre Dame, 2023	Clemson, 2019
Recorded 10 or more TFL:	14, Austin Peay, 2024	14, Florida State, 2023
Broke up 10 or more passes:	12, Florida State, 2020	10, Florida State, 2023
SPECIAL TEAMS	Louisville	Opponent
Returned a punt for TD:	Eastern Kentucky, 2021	Clemson, 2014
Returned a blocked punt for TD:	Virginia, 2023	Boston College, 2018
Blocked punt for a safety:	Texas Christian, 2002	Rutgers, 2005
Returned a kickoff for TD:	NC State, 2022	Kentucky, 2023
Blocked a punt:	Virginia, 2023	USC, 2023
Punted 10 or more times:	10, Boston College, 2018	11, Austin Peay, 2024×
Did not record a punt:	Kentucky, 2017	Kentucky, 2018
Blocked a field goal:	Western Kentucky, 2018	Syracuse, 2018
Blocked a PAT:	Georgia Tech, 2020	Miami 2023
Recovered an onside kick:	Miami, 2020	Notre Dame, 2023
	Never	
Made five or more field goals:		5, Tulane, 1997 Kantusky, 2022
Made four field goals: Scored via offense, defense & special teams:	4, Notre Dame, 2023 Connecticut, 2013	Kentucky, 2022 Alabama, 2018
	1	0
MISCELLANEOUS		Opponent
Had 30 or more first downs:	31, Wake Forest, 2018	31, Ole Miss, 2021
Had 10 or fewer first downs:	10, Florida State, 2023	9, Austin Peay, 2024
Had 20 or more penalties:	Never	Never
Had 15-19 penalties:	17, Syracuse, 2018	18, Syracuse, 2022
Had 100 or more penalty yards:	121, Miami, 2019	100, Virginia, 2023
Had fewer than 25 penalty yards:	20, Cincinnati, 2022	20, Florida State, 2023
Had zero penalties:	Wake Forest, 2017	Kentucky, 2023
Had 35+ minutes of possession:	36:23, Jacksonville St., 2024	35:26, Air Force, 2021
Scoring drive of 15 or more plays:	15, Kentucky, 2023	17 (FG), Air Force, 2021
Scoring drive of 99 yards:	Kentucky, 2017	NC State, 2018
RUSHING		
Rushed 30 or more times:	31, Maurice Turner vs. Cincinnati, 2022	
Rushed for 300 or more yards:	Never	
Rushed for 200-299 yards:	224, Malik Cunningham at Duke, 2021	
,		
Rushed for 150-199 yards:	161, Isaac Guerendo vs. USC, 2023	
	161, Isaac Guerendo vs. USC, 2023 113, Malik Cunningham vs. USF, 2022	
QB rushed for 100 or more yards:		
QB rushed for 100 or more yards: QB rushed for a TD of 50 or more yards:	113, Malik Cunningham vs. USF, 2022 72, Malik Cunningham at Duke, 2021	
QB rushed for 100 or more yards: QB rushed for a TD of 50 or more yards: Had four or more rushing touchdowns:	113, Malik Cunningham vs. USF, 2022 72, Malik Cunningham at Duke, 2021 4, Lamar Jackson vs. Florida State, 2016	
QB rushed for 100 or more yards: QB rushed for a TD of 50 or more yards: Had four or more rushing touchdowns: Had three rushing touchdowns:	113, Malik Cunningham vs. USF, 2022 72, Malik Cunningham at Duke, 2021 4, Lamar Jackson vs. Florida State, 2016 Isaac Guerendo vs. USC, 2023	
QB rushed for 100 or more yards: QB rushed for a TD of 50 or more yards: Had four or more rushing touchdowns: Had three rushing touchdowns: Had a run of 80 or more yards:	113, Malik Cunningham vs. USF, 2022 72, Malik Cunningham at Duke, 2021 4, Lamar Jackson vs. Florida State, 2016 Isaac Guerendo vs. USC, 2023 90, Javian Hawkins vs. Virginia Tech, 2020	
QB rushed for 100 or more yards: QB rushed for a TD of 50 or more yards: Had four or more rushing touchdowns: Had three rushing touchdowns: Had a run of 80 or more yards: Had a run of 70-79 yards:	113, Malik Cunningham vs. USF, 2022 72, Malik Cunningham at Duke, 2021 4, Lamar Jackson vs. Florida State, 2016 Isaac Guerendo vs. USC, 2023 90, Javian Hawkins vs. Virginia Tech, 2020 77, Isaac Brown vs. Austin Peay, 2024	
Rushed for 150-199 yards: QB rushed for 100 or more yards: QB rushed for a TD of 50 or more yards: Had four or more rushing touchdowns: Had three rushing touchdowns: Had a run of 80 or more yards: Had a run of 70-79 yards: Had two or more players with 100+ rush yards: Maur Had two players with 150+ rush yards: Lamar Jackson	 113, Malik Cunningham vs. USF, 2022 72, Malik Cunningham at Duke, 2021 4, Lamar Jackson vs. Florida State, 2016 Isaac Guerendo vs. USC, 2023 90, Javian Hawkins vs. Virginia Tech, 2020 77, Isaac Brown vs. Austin Peay, 2024 ice Turner (160) and Jawhar Jordan (115) vs. Cincinnati, 2022 	
QB rushed for 100 or more yards: QB rushed for a TD of 50 or more yards: Had four or more rushing touchdowns: Had three rushing touchdowns: Had a run of 80 or more yards: Had a run of 70-79 yards: Had two or more players with 100+ rush yards: Maur Had two players with 150+ rush yards: Lamar Jackson	 113, Malik Cunningham vs. USF, 2022 72, Malik Cunningham at Duke, 2021 4, Lamar Jackson vs. Florida State, 2016 Isaac Guerendo vs. USC, 2023 90, Javian Hawkins vs. Virginia Tech, 2020 77, Isaac Brown vs. Austin Peay, 2024 ice Turner (160) and Jawhar Jordan (115) vs. Cincinnati, 2022 	
QB rushed for 100 or more yards: QB rushed for a TD of 50 or more yards: Had four or more rushing touchdowns: Had three rushing touchdowns: Had a run of 80 or more yards: Had a run of 70-79 yards: Had two or more players with 100+ rush yards: Maur Had two players with 150+ rush yards: Lamar Jackson PASSING	 113, Malik Cunningham vs. USF, 2022 72, Malik Cunningham at Duke, 2021 4, Lamar Jackson vs. Florida State, 2016 Isaac Guerendo vs. USC, 2023 90, Javian Hawkins vs. Virginia Tech, 2020 77, Isaac Brown vs. Austin Peay, 2024 ice Turner (160) and Jawhar Jordan (115) vs. Cincinnati, 2022 (199) and Brandon Radcliff (156) at Syracuse, 2016 	
QB rushed for 100 or more yards: QB rushed for a TD of 50 or more yards: Had four or more rushing touchdowns: Had three rushing touchdowns: Had a run of 80 or more yards: Had a run of 70-79 yards: Had two or more players with 100+ rush yards: Maur Had two players with 150+ rush yards: Lamar Jackson PASSING Passed for 400 or more yards:	 113, Malik Cunningham vs. USF, 2022 72, Malik Cunningham at Duke, 2021 4, Lamar Jackson vs. Florida State, 2016 Isaac Guerendo vs. USC, 2023 90, Javian Hawkins vs. Virginia Tech, 2020 77, Isaac Brown vs. Austin Peay, 2024 ice Turner (160) and Jawhar Jordan (115) vs. Cincinnati, 2022 (199) and Brandon Radcliff (156) at Syracuse, 2016 417, Lamar Jackson at Marshall, 2016 	
QB rushed for 100 or more yards: QB rushed for a TD of 50 or more yards: Had four or more rushing touchdowns: Had three rushing touchdowns: Had a run of 80 or more yards: Had a run of 70-79 yards: Had two or more players with 100+ rush yards: Maur Had two players with 150+ rush yards: Lamar Jackson PASSING Passed for 400 or more yards:	 113, Malik Cunningham vs. USF, 2022 72, Malik Cunningham at Duke, 2021 4, Lamar Jackson vs. Florida State, 2016 Isaac Guerendo vs. USC, 2023 90, Javian Hawkins vs. Virginia Tech, 2020 77, Isaac Brown vs. Austin Peay, 2024 ice Turner (160) and Jawhar Jordan (115) vs. Cincinnati, 2022 (199) and Brandon Radcliff (156) at Syracuse, 2016 417, Lamar Jackson at Marshall, 2016 349, Tyler Shough vs. Jacksonville St., 2024 	
QB rushed for 100 or more yards: QB rushed for a TD of 50 or more yards: Had four or more rushing touchdowns: Had three rushing touchdowns: Had a run of 80 or more yards: Had a run of 70-79 yards: Had two or more players with 100+ rush yards: Maur Had two players with 150+ rush yards: Lamar Jackson PASSING Passed for 400 or more yards:	 113, Malik Cunningham vs. USF, 2022 72, Malik Cunningham at Duke, 2021 4, Lamar Jackson vs. Florida State, 2016 Isaac Guerendo vs. USC, 2023 90, Javian Hawkins vs. Virginia Tech, 2020 77, Isaac Brown vs. Austin Peay, 2024 ice Turner (160) and Jawhar Jordan (115) vs. Cincinnati, 2022 (199) and Brandon Radcliff (156) at Syracuse, 2016 417, Lamar Jackson at Marshall, 2016 	

	THE LAST TIME	
Threw five or more touchdown passes:	5, Jack Plummer vs. Boston College, 2023	
Threw four touchdown passes:	4, Tyler Shough vs. Austin Peay, 2024	
Threw five or more interceptions:	6, Erik Watts vs. Florida State,1991	
Threw four interceptions:	Lamar Jackson vs. Mississippi State, 2017	
Completed a pass of 75 or more yards:	75, Jack Plummer vs. Boston College, 2023	
Completed a pass to 10 or more receivers:	12, Jack Plummer vs. Miami, 2021	
RECEIVING		
Caught 15 or more passes:	15, Arnold Jackson at Cincinnati, 1999	
Had 200 or more receiving yards:	214, DeVante Parker vs. Florida State, 2014	
Caught three touchdowns:	3. Tutu Atwell vs. Western Kentucky, 2019	
Had two players with 100+ yards receiving: 1	Dez Fitzpatrick (110) and Braden Smith (110) vs. Western Kentucky, 2020	
	y:Tutu Atwell (110), Seth Dawkins (170), and Dez Fitzpatrick (100) vs. Mississippi State, 2019)
· · · · · · · · · · · · · · · · · · ·		
TOTAL OFFENSE		
Had 500 or more yards:	527, Malik Cunningham at Duke, 2021	
Had 400-499 yards:	429, Malik Cunningham at Boston College, 2020	
QB had 100 yards or more passing AND rus	shing: Malik Cunningham vs. USF, 2022	
DEFENSE		
Intercepted three or more passes:	3, Gerod Holliman at Boston College, 2014	
Intercepted two passes:	2, Devin Neal vs. Notre Dame, 2023	
Recovered two or more fumbles:	2, Chucky Williams at Clemson, 2016	
Forced two or more fumbles:	2, Yasir Abdullah at Clemson, 2022	
Recorded four or more sacks:	4, Rodney Gnat vs. Eastern Kentucky, 2010	
Recorded three sacks:	Ashton Gillotte vs. Boston College, 2023	
Recorded 15 or more tackles:	15, Qwynnterrio Cole vs. Kentucky, 2021	
Returned an interception for a touchdown:	Quincy Riley & Kei'Trel Clark vs. Wake Forest, 2022	
Returned a fumble for a touchdown:	Ramon Puryear vs. Austin Peay, 2024	
Recorded 4.5 or more tackles for loss in a ge	jame: 4.5, Devonte' Fields at Kentucky, 2015	
SPECIAL TEAMS		
Scored 13 or more points kicking:	15, Brock Travelstead vs. Notre Dame, 2023	
Made four or more field goals:	4, Brock Travelstead vs. Notre Dame 2023	
Made two field goals of 50 or more yards:		
	Never	
	Never	
Had a punt of 70 or more yards:	Never 73, Mark Vassett at Florida State, 2021	
Had a punt of 70 or more yards: Had a punt of 60-69 yards:	Never 73, Mark Vassett at Florida State, 2021 68, Mark Vassett at Clemson, 2022	
Had a punt of 70 or more yards: Had a punt of 60-69 yards: Punted nine or more times:	Never 73, Mark Vassett at Florida State, 2021 68, Mark Vassett at Clemson, 2022 9, Brady Hodges vs. Florida State, 2023	
Had a punt of 70 or more yards: Had a punt of 60-69 yards: Punted nine or more times: Had 100 or more kick return yards:	Never 73, Mark Vassett at Florida State, 2021 68, Mark Vassett at Clemson, 2022 9, Brady Hodges vs. Florida State, 2023 111, Jawhar Jordan at Syracuse, 2022	
Made a field goal of 60 or more yards: Had a punt of 70 or more yards: Had a punt of 60-69 yards: Punted nine or more times: Had 100 or more kick return yards: Had a kickoff return for a TD:	Never 73, Mark Vassett at Florida State, 2021 68, Mark Vassett at Clemson, 2022 9, Brady Hodges vs. Florida State, 2023 111, Jawhar Jordan at Syracuse, 2022 Jawhar Jordan vs. NC State, 2022	
Had a punt of 70 or more yards: Had a punt of 60-69 yards: Punted nine or more times: Had 100 or more kick return yards: Had a kickoff return for a TD: Had 100 or more punt return yards:	Never 73, Mark Vassett at Florida State, 2021 68, Mark Vassett at Clemson, 2022 9, Brady Hodges vs. Florida State, 2023 111, Jawhar Jordan at Syracuse, 2022 Jawhar Jordan vs. NC State, 2022 130, Jaire Alexander vs. Florida State, 2016	
Had a punt of 70 or more yards: Had a punt of 60-69 yards: Punted nine or more times: Had 100 or more kick return yards: Had a kickoff return for a TD: Had 100 or more punt return yards: Had a punt return for a TD:	Never 73, Mark Vassett at Florida State, 2021 68, Mark Vassett at Clemson, 2022 9, Brady Hodges vs. Florida State, 2023 111, Jawhar Jordan at Syracuse, 2022 Jawhar Jordan vs. NC State, 2022 130, Jaire Alexander vs. Florida State, 2016 Braden Smith vs. Eastern Kentucky, 2021	
Had a punt of 70 or more yards: Had a punt of 60-69 yards: Punted nine or more times: Had 100 or more kick return yards: Had a kickoff return for a TD: Had 100 or more punt return yards: Had a punt return for a TD: Blocked a punt:	Never 73, Mark Vassett at Florida State, 2021 68, Mark Vassett at Clemson, 2022 9, Brady Hodges vs. Florida State, 2023 111, Jawhar Jordan at Syracuse, 2022 Jawhar Jordan vs. NC State, 2022 130, Jaire Alexander vs. Florida State, 2016 Braden Smith vs. Eastern Kentucky, 2021 D'Angelo Hutchinson vs. Virginia, 2023	
Had a punt of 70 or more yards: Had a punt of 60-69 yards: Punted nine or more times: Had 100 or more kick return yards: Had a kickoff return for a TD: Had 100 or more punt return yards: Had a punt return for a TD: Blocked a punt: Blocked a field goal:	Never 73, Mark Vassett at Florida State, 2021 68, Mark Vassett at Clemson, 2022 9, Brady Hodges vs. Florida State, 2023 111, Jawhar Jordan at Syracuse, 2022 Jawhar Jordan vs. NC State, 2022 130, Jaire Alexander vs. Florida State, 2016 Braden Smith vs. Eastern Kentucky, 2021 D'Angelo Hutchinson vs. Virginia, 2023 Jared Goldwire vs. Western Kentucky, 2018	
Had a punt of 70 or more yards: Had a punt of 60-69 yards: Punted nine or more times: Had 100 or more kick return yards: Had a kickoff return for a TD: Had 100 or more punt return yards: Had a punt return for a TD: Blocked a punt:	Never 73, Mark Vassett at Florida State, 2021 68, Mark Vassett at Clemson, 2022 9, Brady Hodges vs. Florida State, 2023 111, Jawhar Jordan at Syracuse, 2022 Jawhar Jordan vs. NC State, 2022 130, Jaire Alexander vs. Florida State, 2016 Braden Smith vs. Eastern Kentucky, 2021 D'Angelo Hutchinson vs. Virginia, 2023 Jared Goldwire vs. Western Kentucky, 2018	

RESULTS

Date	Opponent		Score	Overall	Conf	Time	Attend
08/31/2024	Austin Peay	W	62-0	1-0	0-0	3:09	47067
09/07/2024	Jacksonville St.	W	49-14	2-0	0-0	3:19	48575

TEAM STATISTICS

	LOU	OPP
Scoring	111	14
Points per game	55.5	7.0
Points Off Turnovers	14	0
First Downs	52	28
Rushing	21	12
Passing	29	13
Penalty	2	3
Rushing Yardage	526	164
Yards gained rushing	556	236
Yards lost rushing	30	72
Rushing attempts	64	66
Average per rush	8.2	2.5
Average per game	263.0	82.0
TDs Rushing	8	1
Passing Yardage	655	232
Comp-Att-Int	50-69-0	31-52-2
Average per pass	9.5	4.5
Average per catch	13.1	7.5
Average per game	327.5	116.0
TDs Passing	6	1
Total offense	1181	396
Total plays	133	118
Average per play	8.9	3.4
Average per game	590.5	198.0
Kick returns: #-Yards	3-33	2-36
Punt returns: #-Yards	7-68	0-0
Int returns: #-Yards	2-29	0-0
Kick return average	11.0	18.0
Punt return average	9.7	0.0
Int return average	14.5	0.0
Fumbles-Lost	0-0	1-1
Penalties-Yards	9-72	6-60
Average per game	36.0	30.0
Punts-Yards	5-200	18-654
Average per punt	40.0	36.3
Net punt average	32.0	31.6
Kickoffs-Yards	19-1226	4-199
Average per kick	64.5	49.8
Net kick average	40.5	35.3

TEAM STATISTICS (cont.)

	LOU	OPP
Time of possession / game	33:36	26:23
3rd-down conversion	13/23	6/27
3rd-down pct	57%	22%
4rd-down conversion	1/1	1/1
4rd-down pct	100%	100%
Sacks by-Yards	9-64	2-18
Misc Yards	0	0
Touchdowns scored	15	2
Field goals - attempts	2-4	0-1
On-Side kicks	0-0	0-0
Red-zone scores	(10-12) 83%	(2-3) 67%
Red-zone touchdowns	(8-12) 67%	(2-3) 67%
PAT-attempts	(15-15) 100%	(2-2) 100%
2-point conversion-attempts	(0-0) 0%	(0-0) 0%
Attendance	95642	0
Games / Avg per game	2/47821	0/0
Neutral site games	-	0/0

Score by Periods

Team	1st	2nd	3rd	4th	ОТ	тот
Louisville	24	42	28	17	0	111
Opponents	0	14	0	0	0	14

INDIVIDUAL STATISTICS

Rushing

Player	gp	att	gain	loss	net	avg	td	lg	avg/g
Isaac Brown	2	13	171	5	166	12.8	1	77	83.0
Duke Watson	2	10	140	3	137	13.7	2	58	68.5
Keyjuan Brown	2	14	116	0	116	8.3	2	24	58.0
Maurice Turner	2	16	90	3	87	5.4	1	21	43.5
Donald Chaney, Jr.	2	3	21	0	21	7.0	1	10	10.5
Travis Egan	2	1	9	0	9	9.0	0	9	4.5
Duane Martin	2	1	2	0	2	2.0	1	2	1.0
Deuce Adams	1	1	1	0	1	1.0	0	1	1.0
Tyler Shough	2	3	6	10	-4	-1.3	0	3	-2.0
Pierce Clarkson	1	1	0	8	-8	-8.0	0	0	-8.0
Team	2	1	0	1	-1	-1.0	0	0	-0.5
Total	2	64	556	30	526	8.2	8	77	263.0
Opponents	2	66	236	72	164	2.5	1	21	82.0

Punt Returns

Player	no.	yds	avg	td	lg
Quincy Riley	4	50	12.5	0	29
Isaac Brown	2	9	4.5	0	9
Antonio Meeks	1	9	9.0	0	9
Total	7	68	9.7	0	29
Opponents	0	0	0.0	0	0

Interceptions

Player	no.	yds	avg	td	lg
Quincy Riley	1	0	0.0	0	0
T.J. Capers	1	29	29.0	0	29
Total	2	29	14.5	0	29
Opponents	0	0	0.0	0	0

Kick Returns

Passing

Player	gp	effic	comp-att-int	pct	yds	td	lg	avg/g
Tyler Shough	2	188.8	39-57-0	68.4	581	6	51	290.5
Bailey Harrison	1	149.0	6-6-0	100.0	35	0	9	35.0
Pierce Clarkson	1	98.1	3-4-0	75.0	11	0	7	11.0
Harrison Bailey	1	217.6	2-2-0	100.0	28	0	19	28.0
Total	2	180.9	50-69-0	72.5	655	6	51	327.5
Opponents	2	95.7	31-52-2	59.6	232	1	18	116.0

Player	no.	yds	avg	td	lg				
Nate Kurisky	1	8	8.0	0	8				
Stanquan Clark	1	4	4.0	0	4				
Isaac Brown	1	21	21.0	0	21				
Total	3	33	11.0	0	21				
Opponents	2	36	18.0	0	20				

Fumble Returns

Player	no.	yds	avg	td	lg
Ramon Puryear	1	22	22.0	1	22
Total	1	22	22.0	1	22
Opponents	0	0	0.0	0	0

Receiving

Player	gp	no.	yds	avg	td	lg	avg/g
Ja'Corey Brooks	2	13	172	13.2	1	27	86.0
Jadon Thompson	2	5	86	17.2	2	33	43.0
Chris Bell	2	4	85	21.3	1	48	42.5
Izayah Cummings	2	3	33	11.0	0	19	16.5
Jamari Johnson	2	3	49	16.3	0	29	24.5
Keyjuan Brown	2	3	34	11.3	0	24	17.0
Isaac Brown	2	3	21	7.0	0	10	10.5
Mark Redman	2	2	33	16.5	2	21	16.5
Ahmari Huggins-Bruce	2	2	15	7.5	0	9	7.5
Nate Kurisky	2	2	17	8.5	0	14	8.5
Antonio Meeks	2	2	14	7.0	0	8	7.0
Cataurus Hicks	2	2	57	28.5	0	51	28.5
Kris Hughes	2	2	4	2.0	0	4	2.0
Duane Martin	2	1	6	6.0	0	6	3.0
Donald Chaney, Jr.	2	1	17	17.0	0	17	8.5
Maurice Turner	2	1	8	8.0	0	8	4.0
Jaleel Skinner	2	1	4	4.0	0	4	2.0
Total	2	50	655	13.1	6	51	327.5
Opponents	2	31	232	7.5	1	18	116.0

INDIVIDUAL STATISTICS

Scoring									
				PAT	•				
Player	td	fg	kick	rush	rcv	pass	dxp	saf	pts
Brock Travelstead	-	2-4	13-13	-	-	-	-	-	19
Mark Redman	2	-	-	-	-	-	-	-	12
Jadon Thompson	2	-	-	-	-	-	-	-	12
Keyjuan Brown	2	-	-	-	-	-	-	-	12
Duke Watson	2	-	-	-	-	-	-	-	12
Ramon Puryear	1	-	-	-	-	-	-	-	6
Duane Martin	1	-	-	-	-	-	-	-	6
Donald Chaney, Jr.	1	-	-	-	-	-	-	-	6
Ja'Corey Brooks	1	-	-	-	-	-	-	-	6
Maurice Turner	1	-	-	-	-	-	-	-	6
Chris Bell	1	-	-	-	-	-	-	-	6
Isaac Brown	1	-	-	-	-	-	-	-	6
Nick Keller	-	-	1-1	-	-	-	-	-	1
Cooper Ranvier	-	-	1-1	-	-	-	-	-	1
Total	15	2-4	15-15	0	0	0	0	0	111
Opponents	2	0-1	2-2	0	0	0	0	0	14

Total Offense						
Player	g	plays	rush	pass	total	avg/g
Tyler Shough	2	60	-4	581	577	288.5
Isaac Brown	2	13	166	0	166	83.0
Duke Watson	2	10	137	0	137	68.5
Keyjuan Brown	2	14	116	0	116	58.0
Maurice Turner	2	16	87	0	87	43.5
Bailey Harrison	1	6	0	35	35	35.0
Harrison Bailey	1	2	0	28	28	28.0
Donald Chaney, Jr.	2	3	21	0	21	10.5
Travis Egan	2	1	9	0	9	4.5
Pierce Clarkson	1	5	-8	11	3	3.0
Duane Martin	2	1	2	0	2	1.0
Deuce Adams	1	1	1	0	1	1.0
Team	2	0	-1	0	-1	-0.5
Total	2	133	526	655	1181	590.5
Opponents	2	118	164	232	396	198.0

Punting

Field	Goals

Player	fg	pct.	01-19	20-29	30-39	40-49	50-99	lg	blk
Brock Travelstead	2-4	50.0	0-0	0-1	2-2	0-0	0-1	38	0
Opponents	0-1	0.0	0-0	0-0	0-1	0-0	0-0	0	0

Puncing									
Player	no.	yds	avg	lg	tb	fc	i20	50+	blk
Carter Schwartz	3	121	40.3	48	1	0	0	0	0
Brady Hodges	2	79	39.5	46	1	0	0	0	0
Total	5	200	40.0	48	2	0	0	0	0
Opponents	18	654	36.3	49	1	5	2	0	2

FG Sequence

1 d Sequence								
Team Name	Louisville	Opponents						
Austin Peay	(30),(38)							
Jacksonville St.	60,28	38						

Numbers in (parentheses) indicate field goal was made

Kickoffs

Player	no.	yds	avg	tb	ob	retn	net	ydln
Brock Travelstead	11	708	64.4	9	0			
Nick Keller	8	518	64.8	7	0			
Total	19	1226	64.5	16	0	2	40.5	24
Opponents	4	199	49.8	1	0	3	35.3	29

INDIVIDUAL STATISTICS

All Purpose

Player	g	rush	rcv	pr	kr	ir	total	avg/g
Isaac Brown	2	166	21	9	21	0	217	108.5
Ja'Corey Brooks	2	0	172	0	0	0	172	86.0
Keyjuan Brown	2	116	34	0	0	0	150	75.0
Duke Watson	2	137	0	0	0	0	137	68.5
Maurice Turner	2	87	8	0	0	0	95	47.5
Jadon Thompson	2	0	86	0	0	0	86	43.0
Chris Bell	2	0	85	0	0	0	85	42.5
Cataurus Hicks	2	0	57	0	0	0	57	28.5
Quincy Riley	2	0	0	50	0	0	50	25.0
Jamari Johnson	2	0	49	0	0	0	49	24.5
Donald Chaney, Jr.	2	21	17	0	0	0	38	19.0
Izayah Cummings	2	0	33	0	0	0	33	16.5
Mark Redman	2	0	33	0	0	0	33	16.5
T.J. Capers	2	0	0	0	0	29	29	14.5
Nate Kurisky	2	0	17	0	8	0	25	12.5
Antonio Meeks	2	0	14	9	0	0	23	11.5
Ahmari Huggins-Bruce	2	0	15	0	0	0	15	7.5
Travis Egan	2	9	0	0	0	0	9	4.5
Duane Martin	2	2	6	0	0	0	8	4.0
Jaleel Skinner	2	0	4	0	0	0	4	2.0
Stanquan Clark	2	0	0	0	4	0	4	2.0
Kris Hughes	2	0	4	0	0	0	4	2.0
Deuce Adams	1	1	0	0	0	0	1	1.0
Tyler Shough	2	-4	0	0	0	0	-4	-2.0
Pierce Clarkson	1	-8	0	0	0	0	-8	-8.0
Team	2	-1	0	0	0	0	-1	-0.5
Total	2	526	655	68	33	29	1311	655.5
Opponents	2	164	232	0	36	0	432	216.0

PASSING

#9 Tyler Shough	Comp	Att	Int	Pct	Yards	TD	Long	Sacked	Effic.
Austin Peay	18	24	0	75.0	232	4	33	1-10	211.2
Jacksonville St.	21	33	0	63.6	349	2	51	0-0	172.5
Totals	39	57	0	68.4	581	6	51	1-10	188.8
#10 Pierce Clarkson	Cor	np /	Att I	nt Pc	t Yard	s TD	Long	Sacked	Effic.
Austin Peay		3	4	0 75.0) 1	1 0	7	1-8	98.1
Totals		3	4	0 75.0) 1:	10	7	1-8	98.1
#15 Harrison Bailey	Com	p At	t Int	: Pct	t Yards	5 TD	Long	Sacked	Effic.
Jacksonville St.		2 2	2 0	100.0	28	0	19	0-0	217.6
Totals	:	2 2	20	100.0	28	0	19	0-0	217.6
#15 Bailey Harrison	Com	p At	t Int	Pct	t Yards	5 TD	Long	Sacked	Effic.
Austin Peay	6	56	50	100.0	35	0	9	0-0	149.0
Totals		5 6	50	100.0	35	0	9	0-0	149.0

RUSHING

Player	No-Yds/TD	APSU	JSU
Maurice Turner	16-87/1	4-27/0	12-60/1
Keyjuan Brown	14-116/2	9-65/1	5-51/1
Isaac Brown	13-166/1	5-123/1	8-43/0
Duke Watson	10-137/2	6-86/1	4-51/1
Donald Chaney, Jr.	3-21/1	-	3-21/1
Tyler Shough	34/0	110/0	2-6/0
Travis Egan	1-9/0	1-9/0	-
Duane Martin	1-2/1	-	1-2/1
Deuce Adams	1-1/0	1-1/0	DNP
Pierce Clarkson	18/0	18/0	DNP

RECEIVING

Player	No-Yds/TD	APSU	JSU
Ja'Corey Brooks	13-172/1	7-83/1	6-89/0
Jadon Thompson	5-86/2	3-44/2	2-42/0
Chris Bell	4-85/1	1-24/0	3-61/1
Jamari Johnson	3-49/0	2-20/0	1-29/0
Keyjuan Brown	3-34/0	2-10/0	1-24/0
Izayah Cummings	3-33/0	1-5/0	2-28/0
Isaac Brown	3-21/0	1-9/0	2-12/0
Cataurus Hicks	2-57/0	1-6/0	1-51/0
Mark Redman	2-33/2	1-21/1	1-12/1
Nate Kurisky	2-17/0	-	2-17/0
Ahmari Huggins-Bruce	2-15/0	1-9/0	1-6/0
Antonio Meeks	2-14/0	2-14/0	-
Kris Hughes	2-4/0	2-4/0	-
Donald Chaney, Jr.	1-17/0	1-17/0	-
Maurice Turner	1-8/0	1-8/0	-
Duane Martin	1-6/0	-	1-6/0
Jaleel Skinner	1-4/0	1-4/0	-

DEFENSE

				Tá	ackles		Sacks	Pass	defen	se	Fumbl	es	blk	cd
##	Player	gp	ua	а	tot	tfl/yds	no-yds	int-yds	brup	qbh	fr-yds	ff	kick	saf
6	Stanquan Clark	2	7	4	11	1-2						•		
34	T.J. Quinn	2	3	5	8	0.5-1						•		
93	Jared Dawson	2	5	3	8	3-13	2-11					•		
26	M.J. Griffin	2	7	•	7							•		
9	Ashton Gillotte	2	2	5	7	1.5-5	1-5			1		•		•
21	D'Angelo Hutchinson	2	4	2	6	1.5-2						•		
12	Tamarion McDonald	2	5	1	6	3-6	2-5					•		
10	Ben Perry	2	4	1	5	1-1						•		
35	Antonio Watts	2	4	1	5	1-2						•		•
99	Dezmond Tell	2		4	4	0.5-1				1		•		
27	Devin Neal	2	2	2	4							•	1	
19	Tramel Logan	2	4		4	3-36	3-36	•				1		
23	Tahveon Nicholson	2	4		4	1-3						•		
15	Dan Foster, Jr.	2		4	4							•	1	
32	Jurriente Davis	2	1	3	4							•		
14	Corey Thornton	2	2	1	3			•	2			•		
90	Rene Konga	2	3		3					•		•		
98	Adonijah Green	2	1	1	2					•		•		
50	Thor Griffith	2	2		2	1-7	1-7			•		•		
3	Quincy Riley	2	1	1	2			1-0	1			•		•
91	Richard Kinley	2	1	1	2					•		•		
41	Ramon Puryear	2	1	1	2					1	1-22	•		
20	Tayon Holloway	2	1		1							•		
33	Myles Jernigan	2	1		1	•		•		1		•		•
22	Keyjuan Brown	2		1	1				•			•		<u> </u>
33	Jaden Minkins	1	1		1			•				•		•
48	Dakadrien Saunders	2	1		1							•		
52	Saadiq Clements	2	1		1			•				•		
18	T.J. Capers	2	1		1			1-29				•		
97	Maurice Davis	1	1		1	1-1						•		
36	Destin Cheirs	1	•	1	1							•		•
51	Jake Scianna	1	•	1	1							•		
54	Jaxon Panariello	1		1	1									
	Totals	2	70	44	114	19-80	9-64	2-29	3	4	1-22	1	2	0
	Opponents	2	78	56	134	6-29	2-18	0-0	4	6	0-0	:	0	0

TACKLES

Player	S-A	Total	APSU	JSU
Stanquan Clark	7-4	11	1-1	6-3
Jared Dawson	5-3	8	1-0	4-3
T.J. Quinn	3-5	8	1-2	2-3
M.J. Griffin	7-0	7	2-0	5-0
Ashton Gillotte	2-5	7	2-2	0-3
Tamarion McDonald	5-1	6	3-0	2-1
D'Angelo Hutchinson	4-2	6	2-1	2-1
Ben Perry	4-1	5	2-1	2-0
Antonio Watts	4-1	5	2-0	2-1
Tramel Logan	4-0	4	3-0	1-0
Tahveon Nicholson	4-0	4	3-0	1-0
Devin Neal	2-2	4	2-0	0-2
Jurriente Davis	1-3	4	1-0	0-3
Dan Foster, Jr.	0-4	4	0-2	0-2
Dezmond Tell	0-4	4	0-1	0-3
Rene Konga	3-0	3	2-0	1-0
Corey Thornton	2-1	3	2-1	-
Thor Griffith	2-0	2	1-0	1-0
Quincy Riley	1-1	2	-	1-1
Ramon Puryear	1-1	2	-	1-1
Richard Kinley	1-1	2	1-0	0-1
Adonijah Green	1-1	2	1-1	-
T.J. Capers	1-0	1	1-0	-
Tayon Holloway	1-0	1	1-0	-
Myles Jernigan	1-0	1	1-0	-
Jaden Minkins	1-0	1	1-0	DNP
Dakadrien Saunders	1-0	1	1-0	-
Saadiq Clements	1-0	1	1-0	-
Maurice Davis	1-0	1	1-0	DNP
Keyjuan Brown	0-1	1	0-1	-
Destin Cheirs	0-1	1	0-1	DNP
Jake Scianna	0-1	1	0-1	DNP
Jaxon Panariello	0-1	1	0-1	DNP

SACKS

Player	UA-A	Total	APSU	JSU
Tramel Logan	3-0	3	2-27	1-9
Tamarion McDonald	2-0	2	2-5	-
Jared Dawson	2-0	2	1-5	1-6
Ashton Gillotte	1-0	1	1-5	-
Thor Griffith	1-0	1	1-7	-

TACKLES FOR LOSS

Player	UA-A	Total	APSU	JSU
Tamarion McDonald	3-0	3.0	2.0-5	1.0-1
Tramel Logan	3-0	3.0	2.0-27	1.0-9
Jared Dawson	3-0	3.0	1.0-5	2.0-8
Ashton Gillotte	1-1	1.5	1.5-5	-
D'Angelo Hutchinson	1-1	1.5	1.5-2	-
Stanquan Clark	1-0	1.0	1.0-2	-
Ben Perry	1-0	1.0	-	1.0-1
Tahveon Nicholson	1-0	1.0	1.0-3	-
Antonio Watts	1-0	1.0	1.0-2	-
Thor Griffith	1-0	1.0	1.0-7	-
Maurice Davis	1-0	1.0	1.0-1	DNP
T.J. Quinn	0-1	0.5	0.5-1	-
Dezmond Tell	0-1	0.5	0.5-1	-

FUMBLES RECOVERED

Player	Number	APSU	JSU
Ramon Puryear	1	1	-

FUMBLE RETURNS

Player	No-Yds	APSU JS	U
Ramon Puryear	1-22	1-22 -	

PUNT RETURNS

Player	No-Yds	APSU	JSU
Quincy Riley	4-50	2-28	2-22
Isaac Brown	2-9	2-9	-
Antonio Meeks	1-9	-	1-9

KICK RETURNS

Player	No-Yds	APSU	JSU
Isaac Brown	1-21	-	1-21
Nate Kurisky	1-8	-	1-8
Stanquan Clark	1-4	-	1-4

INTERCEPTION RETURNS

Player	No-Yds	APSU	JSU
T.J. Capers	1-29	1-29	-
Quincy Riley	1-0	-	1-0

THIRD DOWN CONVERSIONS

Date	Opponent		Score	Ove	rall	1st	Qtr	2nd	d Qtr	3rd	l Qtr	4th	n Qtr	Over	time
08/31/2024	Austin Peay	W	62-0	4-10	40.0	1-2	50.0	2-3	66.7	0-2	0.0	1-3	33.3	0-0	0.0
09/07/2024	Jacksonville St.	W	49-14	9-13	69.2	2-3	66.7	2-2	100.0	1-4	25.0	4-4	100.0	0-0	0.0
	Louisville	,		13-23	56.5	3-5	60.0	4-5	80.0	1-6	16.7	5-7	71.4	0-0	0.0
	Louisville Opponents				22.2	2-6	33.3	2-6	33.3	1-9	11.1	1-6	16.7	0-0	0.0

FOURTH DOWN CONVERSIONS

Date	Opponent		Score	Ov	erall	1st	Qtr	2nd	Qtr	3rc	l Qtr	4th	Qtr	Over	time
08/31/2024	Austin Peay	W	62-0	0-0	0.0	0-0	0.0	0-0	0.0	0-0	0.0	0-0	0.0	0-0	0.0
09/07/2024	Jacksonville St.	W	49-14	1-1	100.0	0-0	0.0	0-0	0.0	1-1	100.0	0-0	0.0	0-0	0.0
	Louisville			1-1	100.0	0-0	0.0	0-0	0.0	1-1	100.0	0-0	0.0	0-0	0.0
	Opponents			1-1	100.0	0-0	0.0	0-0	0.0	1-1	100.0	0-0	0.0	0-0	0.0

TIME OF POSSESSION

Date	Opponent		Score	Overall	1st Qtr	2nd Qtr	3rd Qtr	4th Qtr	Overtime
08/31/2024	Austin Peay	W	62-0	30:50	05:48	10:32	04:51	09:39	00:00
09/07/2024	Jacksonville St.	W	49-14	36:23	07:59	09:00	08:06	11:18	00:00
	Louisville		Total	67:13	13:47	19:32	12:57	20:57	00:00
			Avg.	33:36	06:53	09:46	06:29	10:29	00:00
	Opponents		Total	52:47	07:17	19:24	14:14	11:52	00:00
			Avg.	26:23	03:38	09:42	07:07	05:56	00:00

COMPARISON

			First Do	owns		Rushing	Passing		Total Offense	Return	Turn-
Opponent	Score	Total	Rush	Pass	Pen	Number-Yards	Comp-AttInt	Yards	Plays-Yards	Yards	Overs
Austin Peay	62-0	23/9	10/5	13/4	0/0	28-293 / 34-34	27-34-0 / 14-24-1	278 / 72	62-571 / 58-106	88 / 16	0/2
Jacksonville St.	49-14	29/19	11/7	16/9	2/3	36-233 / 32-130	23-35-0 / 17-28-1	377 / 160	71-610 / 60-290	64 / 20	0/1
Totals	111-14	52 / 28	21/12	29 / 13	2/3	64-526 / 66-164	50-69-0 / 31-52-2	655 / 232	133-1181 / 118-396	152 / 36	0/3

	3rd Down	4th Down	Time of	ТОР	Avg	Avg	Avg	Punting	Penalties	
Opponents	Conversion	Conversion	Possession	Margin	Yds/Rush	Yds/Pass	Yds/Play	Number-Avg	Number-Yards	Sacks
Austin Peay	4-10 / 4-15	0-0 / 0-0	30:50 / 29:10	01:40	10.5 / 1.0	8.2 / 3.0	9.2 / 1.8	3-42.3 / 11-33.8	4-30.0 / 1-5.0	7/2
Jacksonville St.	9-13 / 2-12	1-1/1-1	36:23 / 23:37	12:46	6.5 / 4.1	10.8 / 5.7	8.6 / 4.8	2-36.5 / 7-40.3	5-42.0 / 5-55.0	2/0
Totals	13-23 / 6-27	1-1 / 1-1	67:13 / 52:47	14:26	8.2 / 2.5	9.5 / 4.5	8.9 / 3.4	5-40.0 / 18-36.3	9-72.0 / 6-60.0	9/2

Note: Game totals are displayed in the format TEAM/OPPONENT for each category

CARDS IN THE RED ZONE

				Times	Times	Total		Rush	Pass	FGs	F	ailed t	:0 S	core in	side	RZ
Date	Opponent		Score	In RZ	Scored	Pts	TDs	TDs	TDs	Made	FGA	Down	Int	Fumb	Half	Game
08/31/2024	Austin Peay	W	62-0	7	6	34	4	2	2	2	2	0	0	0	0	1
09/07/2024	Jacksonville St.	W	49-14	5	4	28	4	3	1	0	0	0	0	0	0	0
	Totals 10 of 1	2 (8	3.3%)	12	10	62	8	5	3	2	2	0	0	0	0	1

OPPONENTS IN THE RED ZONE

				Times	Times	Total		Rush	Pass	FGs	Fa	ailed t	0 S	core in	side	RZ
Date	Opponent		Score	In RZ	Scored	Pts	TDs	TDs	TDs	Made	FGA	Down	Int	Fumb	Half	Game
08/31/2024	Austin Peay	W	62-0	0	0	0	0	0	0	0	0	0	0	0	0	0
09/07/2024	Jacksonville St.	W	49-14	3	2	14	2	1	1	0	1	0	0	0	0	0
	Totals 2 of 3 (66.	7%)	3	2	14	2	1	1	0	1	0	0	0	0	0

CARDS GAME BY GAME

			Rushi	ing		R	eceiv	/in	g	Pass	sing			Kic	k Re	tuı	rns	Pur	nt Re	etu	rns	tot
Date	Opponent	no.	yds	td	lg	no.	yds	td	lg	cmp-att-int	yds	td	lg	no.	yds	td	lg	no.	yds	td	lg	off
08/31/2024	Austin Peay	28	293	3	77	27	278	4	33	27-34-0	278	4	33	0	0	0	0	4	37	0	29	571
09/07/2024	Jacksonville St.	36	233	5	40	23	377	2	51	23-35-0	377	2	51	3	33	0	21	3	31	0	20	610
Louisville		64	526	8	77	50	655	6	51	50-69-0	655	6	51	3	33	0	21	7	68	0	29	1181
Opponents	i.	66	164	1	21	31	232	1	18	31-52-2	232	1	18	2	36	0	20	0	0	0	0	396

Louisville Averages

Games	Avg/ rush	Avg/ catch	Pass effic	KR avg	PR avg	All purpose avg/game	Total offense avg/game
2	8.2	13.1	180.9	11.0	9.7	655.5	590.5

					Sacks	Fu	umble	Pass I	Defer	ise	blkd	PAT at	ttempts	off		
Date	Opponent	ua	a	total	tfl-yds	no-yds	ff	fr-yds	int-yds	qbh l	brup	kick	kick	rush rcv	saf t/o	pts
08/31/2024	Austin Peay	39	16	55	14.0-61	7-49	1	1-22	1-29	1	2	2	8-8	0 0	0 7	62
09/07/2024	Jacksonville St.	31	28	59	5.0-19	2-15	0	0-0	1-0	3	1	0	7-7	0 0	0 7	49
Louisville		70	44	114	19.0-80	9-64	1	1-22	2-29	4	3	2	15-15	0 0	0 14	111
Opponents	5	78	56	134	6.0-29	2-18	0	0-0	0-0	6	4	0	2-2	0 0	0 0	14

					Punt	ing				Field	l Goa	ls		Kic	koffs		
Date	Opponent	no.	yds	avg	long	blkd t	b fc	50+	i20	md-att	long	blkd	no.	yds	avg	tb	ob
08/31/2024	Austin Peay	3	127	42.3	48	0	L 0	0	0	2-2	38	0	11	713	64.8	10	0
09/07/2024	Jacksonville St.	2	73	36.5	40	0	L 0	0	0	0-2	0	0	8	513	64.1	6	0
Louisville		5	200	40.0	48	0 2	2 0	0	0	2-4	38	0	19	1226	64.5	16	0
Opponents	;	18	654	36.3	49	2 :	L 5	0	2	0-1	0	0	4	199	49.8	1	0

OPPONENTS GAME BY GAME

		I	Rushi	ing		R	eceiv	ving	J	Pass	sing		K	ick I	Retu	rns	Pur	nt Re	eturns	to	ot
Date Op	oponent	no.	yds	td	lg	no.	yds	td	lg	cmp-att-int	yds	dl	g no	o. yd	s td	lg	no.	yds	td lo) (off
08/31/2024 Au	ıstin Peay	34	34	0	11	14	72	0	14	14-24-1	72	0 1	1	1 1	50	16	0	0	0 0	10	.06
09/07/2024 Jac	cksonville St.	32	130	1	21	17	160	1	18	17-28-1	160	1 1	3	12	0 0	20	0	0	0 0	29	90
Opponents		66	164	1	21	31	232	1	18	31-52-2	232	1 1	3 3	2 3	5 0	20	0	0	0 0	39	96
Louisville		64	526	8	77	50	655	6	51	50-69-0	655	65	L :	3 3	30	21	7	68	0 29	118	81

Opponents Averages

Games	Avg/ rush	Avg/ catch	Pass effic	KR avg	PR avg	All purpose avg/game	Total offense avg/game
2	2.5	7.5	95.7	18.0	0.0	216.0	198.0

		Tackles		Sacks	Fumble Pass Defense		nse	blkd PAT attempts		ots	off							
Date	Opponent	ua	a	total	tfl-yds	no-yds	ff	fr-yds	int-yds	qbh	brup	kick	kick	rush	rcv	saf	t/o	pts
08/31/2024	Austin Peay	38	26	64	4.0-23	2-18	0	0-0	0-0	3	2	0	0-0	0	0	0	0	0
09/07/2024	Jacksonville St.	40	30	70	2.0-6	0-0	0	0-0	0-0	3	2	0	2-2	0	0	0	0	14
Opponents	6	78	56	134	6.0-29	2-18	0	0-0	0-0	6	4	0	2-2	0	0	0	0	14
Louisville		70	44	114	19.0-80	9-64	1	1-22	2-29	4	3	2	15-15	0	0	0	14	111

			Punting					Field Goals			Kickoffs							
Date	Opponent	no.	yds	avg	long	blkd	tb f	c 5(0+ i	20	md-att	long	blkd	no.	yds	avg	tb	ob
08/31/2024	Austin Peay	11	372	33.8	49	2	1 3	3	0	1	0-0	0	0	1	65	65.0	1	0
09/07/2024	Jacksonville St.	7	282	40.3	45	0	0 2	2	0	1	0-1	0	0	3	134	44.7	0	0
Opponents	5	18	654	36.3	49	2	1 5	5	0	2	0-1	0	0	4	199	49.8	1	0
Louisville		5	200	40.0	48	0	2 0)	0	0	2-4	38	0	19	1226	64.5	16	0

LOUISVILLE HIGHS

RUSHES	36	Jacksonville St. (09/07/2024)
YARDS RUSHING	293	Austin Peay (08/31/2024)
YARDS PER RUSH	10.5	Austin Peay (08/31/2024)
TD RUSHES	5	Jacksonville St. (09/07/2024)
PASS ATTEMPTS	35	Jacksonville St. (09/07/2024)
PASS COMPLETIONS	27	Austin Peay (08/31/2024)
YARDS PASSING	377	Jacksonville St. (09/07/2024)
YARDS PER PASS	10.8	Jacksonville St. (09/07/2024)
TD PASSES	4	Austin Peay (08/31/2024)
TOTAL PLAYS	71	Jacksonville St. (09/07/2024)
TOTAL OFFENSE	610	Jacksonville St. (09/07/2024)
YARDS PER PLAY	9.2	Austin Peay (08/31/2024)
POINTS	62	Austin Peay (08/31/2024)
SACKS BY	7	Austin Peay (08/31/2024)
FIRST DOWNS		Jacksonville St. (09/07/2024)
PENALTIES	5	Jacksonville St. (09/07/2024)
PENALTY YARDS	42	Jacksonville St. (09/07/2024)
TURNOVERS	0	Jacksonville St. (09/07/2024)
	0	Austin Peay (08/31/2024)
PUNTS	3	Austin Peay (08/31/2024)
PUNTING AVG	42.3	Austin Peay (08/31/2024)
LONG PUNT	48	Austin Peay (08/31/2024)
PUNTS INSIDE 20	0	Jacksonville St. (09/07/2024)
	0	Austin Peay (08/31/2024)
LONG PUNT RETURN	29	Austin Peay (08/31/2024)

LOUISVILLE LOWS

RUSHES	28	Austin Peay (08/31/2024)
YARDS RUSHING	233	Jacksonville St. (09/07/2024)
YARDS PER RUSH	6.5	Jacksonville St. (09/07/2024)
TD RUSHES	3	Austin Peay (08/31/2024)
PASS ATTEMPTS	34	Austin Peay (08/31/2024)
PASS COMPLETIONS	23	Jacksonville St. (09/07/2024)
YARDS PASSING	278	Austin Peay (08/31/2024)
YARDS PER PASS	8.2	Austin Peay (08/31/2024)
TD PASSES	2	Jacksonville St. (09/07/2024)
TOTAL PLAYS	62	
TOTAL OFFENSE	571	Austin Peay (08/31/2024)
YARDS PER PLAY	8.6	Jacksonville St. (09/07/2024)
POINTS	49	Jacksonville St. (09/07/2024)
SACKS BY	2	Jacksonville St. (09/07/2024)
FIRST DOWNS	23	Austin Peay (08/31/2024)
PENALTIES	4	Austin Peay (08/31/2024)
PENALTY YARDS	30	Austin Peay (08/31/2024)
INTERCEPTIONS BY	1	Jacksonville St. (09/07/2024)
		Austin Peay (08/31/2024)
PUNTS	2	Jacksonville St. (09/07/2024)
PUNTING AVG	36.5	Jacksonville St. (09/07/2024)
LONG PUNT	40	Jacksonville St. (09/07/2024)
PUNTS INSIDE 20	0	
	0	Austin Peay (08/31/2024)
LONG PUNT RETURN	20	Jacksonville St. (09/07/2024)

OPPONENT HIGHS

RUSHES	34	Austin Peay (08/31/2024)
YARDS RUSHING	130	Jacksonville St. (09/07/2024)
YARDS PER RUSH	4.1	Jacksonville St. (09/07/2024)
TD RUSHES	1	Jacksonville St. (09/07/2024)
PASS ATTEMPTS	28	Jacksonville St. (09/07/2024)
PASS COMPLETIONS	17	Jacksonville St. (09/07/2024)
YARDS PASSING	160	Jacksonville St. (09/07/2024)
YARDS PER PASS	5.7	Jacksonville St. (09/07/2024)
TD PASSES	1	Jacksonville St. (09/07/2024)
TOTAL PLAYS	60	Jacksonville St. (09/07/2024)
TOTAL OFFENSE	290	Jacksonville St. (09/07/2024)
YARDS PER PLAY	4.8	Jacksonville St. (09/07/2024)
POINTS	14	Jacksonville St. (09/07/2024)
SACKS BY	2	Austin Peay (08/31/2024)
FIRST DOWNS	19	Jacksonville St. (09/07/2024)
PENALTIES	5	Jacksonville St. (09/07/2024)
PENALTY YARDS	55	Jacksonville St. (09/07/2024)
TURNOVERS	2	Austin Peay (08/31/2024)
PUNTS	11	Austin Peay (08/31/2024)
PUNTING AVG	40.3	Jacksonville St. (09/07/2024)
LONG PUNT	49	Austin Peay (08/31/2024)
PUNTS INSIDE 20	1	Jacksonville St. (09/07/2024)
	1	Austin Peay (08/31/2024)
LONG PUNT RETURN	0	,
	0	Austin Peay (08/31/2024)

OPPONENT LOWS

RUSHES	32	Jacksonville St. (09/07/2024)
YARDS RUSHING	34	Austin Peay (08/31/2024)
YARDS PER RUSH	1.0	Austin Peay (08/31/2024)
TD RUSHES	0	Austin Peay (08/31/2024)
PASS ATTEMPTS	24	Austin Peay (08/31/2024)
PASS COMPLETIONS	14	Austin Peay (08/31/2024)
YARDS PASSING	72	Austin Peay (08/31/2024)
YARDS PER PASS	3.0	Austin Peay (08/31/2024)
TD PASSES	0	Austin Peay (08/31/2024)
TOTAL PLAYS	58	Austin Peay (08/31/2024)
TOTAL OFFENSE	106	Austin Peay (08/31/2024)
YARDS PER PLAY	1.8	Austin Peay (08/31/2024)
POINTS	0	Austin Peay (08/31/2024)
SACKS BY	0	Jacksonville St. (09/07/2024)
FIRST DOWNS	9	Austin Peay (08/31/2024)
PENALTIES	1	Austin Peay (08/31/2024)
PENALTY YARDS	5	Austin Peay (08/31/2024)
INTERCEPTIONS BY	0	Jacksonville St. (09/07/2024)
	0	Austin Peay (08/31/2024)
PUNTS	7	Jacksonville St. (09/07/2024)
PUNTING AVG	33.8	Austin Peay (08/31/2024)
LONG PUNT	45	Jacksonville St. (09/07/2024)
PUNTS INSIDE 20	1	Jacksonville St. (09/07/2024)
	1	Austin Peay (08/31/2024)
LONG PUNT RETURN	0	Jacksonville St. (09/07/2024)
	0	Austin Peay (08/31/2024)

LOUISVILLE INDIVIDUAL HIGHS

RUSHES	12	Maurice Turner vs Jacksonville St. (09/07/2024)
YARDS RUSHING	123	Isaac Brown vs Austin Peay (08/31/2024)
TD RUSHES	1	Duane Martin vs Jacksonville St. (09/07/2024)
	1	Donald Chaney, Jr. vs Jacksonville St. (09/07/2024)
	1	Maurice Turner vs Jacksonville St. (09/07/2024)
	1	Keyjuan Brown vs Jacksonville St. (09/07/2024)
	1	Duke Watson vs Jacksonville St. (09/07/2024)
	1	Keyjuan Brown vs Austin Peay (08/31/2024)
	1	Isaac Brown vs Austin Peay (08/31/2024)
	1	Duke Watson vs Austin Peay (08/31/2024)
LONG RUSH	77	Isaac Brown vs Austin Peay (08/31/2024)
PASS ATTEMPTS	33	Tyler Shough vs Jacksonville St. (09/07/2024)
PASS COMPLETIONS	21	Tyler Shough vs Jacksonville St. (09/07/2024)
YARDS PASSING	349	Tyler Shough vs Jacksonville St. (09/07/2024)
TD PASSES	4	Tyler Shough vs Austin Peay (08/31/2024)
LONG PASS	51	Tyler Shough vs Jacksonville St. (09/07/2024)
RECEPTIONS	7	Ja'Corey Brooks vs Austin Peay (08/31/2024)
YARDS RECEIVING	89	Ja'Corey Brooks vs Jacksonville St. (09/07/2024)
TD RECEPTIONS	2	Jadon Thompson vs Austin Peay (08/31/2024)
LONG RECEPTION	51	Cataurus Hicks vs Jacksonville St. (09/07/2024)
PUNTS	2	Carter Schwartz vs Austin Peay (08/31/2024)
PUNTING AVG	46.0	Brady Hodges vs Austin Peay (08/31/2024)
LONG PUNT	48	Carter Schwartz vs Austin Peay (08/31/2024)
PUNTS INSIDE 20	none	
LONG PUNT RETURN	29	Quincy Riley vs Austin Peay (08/31/2024)
LONG KICKOFF RETURN	21	Isaac Brown vs Jacksonville St. (09/07/2024)
TACKLES	9	Stanquan Clark vs Jacksonville St. (09/07/2024)
SACKS	2	Tamarion McDonald vs Austin Peay (08/31/2024)
	2	Tramel Logan vs Austin Peay (08/31/2024)
TACKLES FOR LOSS	2	Jared Dawson vs Jacksonville St. (09/07/2024)
	2	Tamarion McDonald vs Austin Peay (08/31/2024)
	2	Tramel Logan vs Austin Peay (08/31/2024)

RUSHES	18	Tyler Huff vs Jacksonville St. (09/07/2024)
YARDS RUSHING	101	Tyler Huff vs Jacksonville St. (09/07/2024)
TD RUSHES	1	Tyler Huff vs Jacksonville St. (09/07/2024)
LONG RUSH	21	Tyler Huff vs Jacksonville St. (09/07/2024)
PASS ATTEMPTS	27	Tyler Huff vs Jacksonville St. (09/07/2024)
PASS COMPLETIONS	17	Tyler Huff vs Jacksonville St. (09/07/2024)
YARDS PASSING	160	Tyler Huff vs Jacksonville St. (09/07/2024)
TD PASSES	1	Tyler Huff vs Jacksonville St. (09/07/2024)
LONG PASS	18	Tyler Huff vs Jacksonville St. (09/07/2024)
RECEPTIONS	4	Michael Pettway vs Jacksonville St. (09/07/2024)
YARDS RECEIVING	30	Michael Pettway vs Jacksonville St. (09/07/2024)
	30	Demarcus Lacey vs Jacksonville St. (09/07/2024)
	30	Jaden Barnes vs Austin Peay (08/31/2024)
TD RECEPTIONS	1	Sean Brown vs Jacksonville St. (09/07/2024)
LONG RECEPTION	18	Jordan McCants vs Jacksonville St. (09/07/2024)
FIELD GOALS	none	
LONG FIELD GOALS	none	
PUNTS	9	Dominik Stadlman vs Austin Peay (08/31/2024)
PUNTING AVG	41.3	
LONG PUNT	49	
PUNTS INSIDE 20	1	Jack Dawson vs Jacksonville St. (09/07/2024)
	1	Dominik Stadlman vs Austin Peay (08/31/2024)
LONG PUNT RETURN	none	
LONG KICKOFF RETURN	20	
TACKLES	12	Patrick Taylor vs Jacksonville St. (09/07/2024)
SACKS	1	Dion Hunter vs Austin Peay (08/31/2024)
	1	Davion Hood vs Austin Peay (08/31/2024)
TACKLES FOR LOSS	1.5	J-Rock Swain vs Jacksonville St. (09/07/2024)
INTERCEPTIONS	none	

OPPONENT INDIVIDUAL HIGHS

PARTICIPATION

##	Player	GP-GS	APSU	JSU
0	Chris Bell	2/2	START	START
1	Ja'Corey Brooks	2/2	START	START
2	Jadon Thompson	2/2	START	START
3	Quincy Riley	2/2	START	START
4	Maurice Turner	2/2	START	START
5	Caullin Lacy	0/0		
6	Stanquan Clark	2/2	START	START
7	Jimmy Calloway	0/0		
9	Tyler Shough	2/2	START	START
9	Ashton Gillotte	2/2	START	START
10	Ben Perry	2/0	ХХХ	ххх
10	Pierce Clarkson	1/0	XXX	
11	Jamari Johnson	2/0	ХХХ	ххх
12	Tamarion McDonald	2/2	START	START
12	Brady Allen	1/0	ххх	
13	Aaron Williams	0/0		
13	Deuce Adams	1/0	ххх	
14	Corey Thornton	2/2	START	START
14	Sam Vaulton	1/0	XXX	
15	Harrison Bailey	1/0		XXX
15	Dan Foster, Jr.	2/0	XXX	XXX
15	Bailey Harrison	1/0	XXX	
17	Travis Egan	2/0	XXX	 XXX
18	Sam Young	1/0	XXX	
18	T.J. Capers	2/0	XXX	 XXX
19	Tramel Logan	2/0	XXX	XXX
19	Drew Allen	2/0 1/0	XXX	
20			XXX	 XXX
20	Tayon Holloway	2/0		
	Ryan Zimmerman	0/0		 VVV
21	Donald Chaney, Jr.	2/0	XXX	XXX
21	D'Angelo Hutchinson	2/0	XXX	XXX
22	Keyjuan Brown	2/0	XXX	XXX
23	Tahveon Nicholson	2/0	XXX	XXX
24	Ahmari Huggins-Bruce	2/0	XXX	XXX
25	Isaac Brown	2/0	XXX	XXX
26	M.J. Griffin	2/2	START	START
26	Duke Watson	2/0	XXX	XXX
27	Devin Neal	2/0	XXX	XXX
28	Daeh McCullough	0/0		
29	Blake Ruffin	0/0		
30		1/0	XXX	
31	Jathan Hatch	1/0	XXX	
32	Jurriente Davis	2/0	XXX	ххх
32	Hayden Travelstead	0/0		
33	Myles Jernigan	2/2	START	START
33	Jaden Minkins	1/0	XXX	
34	T.J. Quinn	2/2	START	START
35	Antonio Watts	2/2	START	START
36	Destin Cheirs	1/0	ххх	
36	Cooper Ranvier	1/0	XXX	
37	A.J. Vinatieri Jr.	0/0		
38	Brock Travelstead	2/0	ХХХ	ХХХ
39	Carter Schwartz	2/0	ххх	ххх
39	Trey Durbin	0/0		
40	Jaiden Spearman	1/0	XXX	
	Ramon Puryear	2/0	XXX	XXX
41	:			
41 43	Trent Carter	: 2/0 !	XXX	
43	Trent Carter Shammai Gates	2/0 0/0	XXX	XXX
	Trent Carter Shammai Gates Selah Brown	2/0 0/0 0/0		

PARTICIPATION (cont.)

##	Player	GP-GS	APSU	JSU
45	Duane Martin	2/0	XXX	XXX
46	Brady McEnaney	0/0		
40	Jaedon King	2/0	 XXX	 XXX
47				
	Shai Kochav	2/0	XXX	XXX
48	Dakadrien Saunders	2/0	XXX	XXX
49	Kris Hughes	2/0	XXX	XXX
49	Eli Limouris	1/0	XXX	
50	Pete Nygra	2/2	START	START
50	Thor Griffith	2/0	XXX	XXX
51	Austin Collins	2/2	START	START
51	Jake Scianna	1/0	XXX	
52	Saadiq Clements	2/0	XXX	XXX
52	Fred Johnson	1/0	XXX	
53	Lance Robinson	0/0		
53	Drew Covington	1/0	XXX	
54	Jaxon Panariello	1/0	XXX	
55	William Spencer	2/0	XXX	XXX
55	Jimmy Williams	1/0	XXX	
56	Renato Brown	2/0	ХХХ	ххх
57	M.J. Campbell	1/0	XXX	
58	Xavier Porter	1/0	ХХХ	
59	Victor Cutler	2/0	XXX	ххх
60	Rasheed Miller	2/0	ххх	ххх
61	Chris McAdoo	1/0	XXX	
68	Michael Gonzalez	2/2	START	START
70	Trevonte Sylvester	2/0	XXX	XXX
71	Monroe Mills	2/2	START	START
73	Madden Sanker	1/0	XXX	
76	Jonathan Mendoza	2/2	START	 START
77	Ransom McDermott		XXX	-
		1/0		•••
78	Joe Crocker	1/0	XXX	
79	Makhete Gueye	1/0	XXX	
80	JoJo Stone	1/0	XXX	
81	Cataurus Hicks	2/0	XXX	XXX
82	Jahill McClain	1/0	XXX	
83	Mark Redman	2/2	START	START
84	Izayah Cummings	2/0	XXX	XXX
85	Nate Kurisky	2/0	XXX	XXX
86	Antonio Meeks	2/0	XXX	XXX
87	Dylan Messman	1/0	XXX	
88	Jaleel Skinner	2/0	XXX	XXX
89	Shaun Boykins	1/0	XXX	
90	Rene Konga	2/2	START	START
90	Hamilton Atkins	1/0	XXX	
90	Adam Winkenhofer	0/0		
91	Richard Kinley	2/0	XXX	ХХХ
92	Micah Carter	1/0	XXX	
93	Jared Dawson	2/0	XXX	XXX
93	Brady Hodges	2/0	XXX	XXX
94	Jordan Guerad	0/0		
94 95	Mason Reiger			
95 97		0/0	 VVV	
	Maurice Davis	1/0	XXX	
98	Nick Keller	1/0	XXX	
98 99	Adonijah Green	2/0	XXX	XXX
	Dezmond Tell	2/2	START	START

FBS RANKINGS

Statistic	National Co Rank	nference Rank	Value National Leader	Value Conference Leader	Value
3rd Down Conversion Pct (133 ranked)	11	3	0.565 Arkansas	0.675 Miami (FL)	0.606
3rd Down Conversion Pct Defense (133 ranked)	5	2	0.222 Miami (FL)	0.147 Miami (FL)	0.147
4th Down Conversion Pct (125 ranked)	1	1	1.000 14 teams tied	1.000 Syracuse Louisville	1.000 1.000
4th Down Conversion Pct Defense (125 ranked)	125	17	1.000 17 teams tied	0.000 Clemson Stanford	0.000 0.000
Blocked Kicks (12 ranked)	2	1	2 TCU	3 Georgia Tech Louisville	2 2
Blocked Kicks Allowed (133 ranked)	1	1	0 103 teams tied	0 13 teams tied	0
Blocked Punts (3 ranked)	1	1	2 Louisville ULM	2 Louisville 2	2
Blocked Punts Allowed (119 ranked)	1	1	0 118 teams tied	0 13 teams tied	0
Completion Percentage (133 ranked)	12	4	0.725 Oregon	0.837 Miami (FL)	0.752
Defensive TDs (9 ranked)	9	2	1 Arizona St. Coastal Carolina	3 NC State 3	2
Fewest Penalties (133 ranked)	8	2	9 Miami (OH)	5 Stanford	8
Fewest Penalties Per Game (133 ranked)	23	5	4.50 Miami (OH)	2.50 Virginia	3.33
Fewest Penalty Yards (132 ranked)	12	2	72 Miami (OH)	25 Stanford	54
Fewest Penalty Yards Per Game (133 ranked)	22	5	36.00 Miami (OH)	12.50 Boston College	
First Downs Defense (132 ranked)	3	1	28 Ohio St.	17 Louisville	28
First Downs Offense (133 ranked)	89	13	52 Ole Miss	104 Georgia Tech	89
Fumbles Lost (133 ranked)	1	1	0 31 teams tied	0 5 teams tied	0
Fumbles Recovered (53 ranked)	53	9	1 Air Force Oklahoma	6 8 teams tied 6	2
Kickoff Return Defense (133 ranked)	57	9	18.00 Arizona Louisiana Tech NC State	0.00 NC State 0.00 0.00	0.00
Kickoff Returns (130 ranked)	127	17	11.00 Alabama	52.00 Virginia	26.00
Net Punting (133 ranked)	130	17	32.00 Baylor	50.75 Florida St.	45.42
Passes Had Intercepted (133 ranked)	1	1	0 23 teams tied	0 Louisville	0
Passes Intercepted (93 ranked)	56	8	2 California	9 California	9
Passing Offense (133 ranked)	13	4	327.5 Ole Miss	434.3 Miami (FL)	405.3
Passing Yards Allowed (133 ranked)	10	1	116.0 Baylor	75.7 Louisville	116.0
Passing Yards per Completion (133 ranked)	44	4	13.10 Navy	19.00 Boston College	16.54
Punt Return Defense (133 ranked)	11	2	0.00 Bowling Green	-7.00 Boston College	-1.00
Punt Returns (133 ranked)	57	7	9.71 Troy	43.00 Stanford	34.00
Red Zone Defense (101 ranked)	22	1	0.667 Ohio St.	0.000 Louisville	0.667
Red Zone Offense (133 ranked)	71	10	0.833 28 teams tied	1.000 4 teams tied	1.000
Rushing Defense (133 ranked)	25	4	82.0 Ole Miss	33.3 Stanford	64.5
Rushing Offense (133 ranked)	9	1	263.0 Army West Point	390.0 Louisville	263.0
Sacks Allowed (132 ranked) Scoring Defense (133 ranked)	29 9	2 1	1.00 8 teams tied 7.0 Ohio St. Ole Miss	0.00 Georgia Tech 3.0 Louisville 3.0	0.00 7.0
Scoring Offense (133 ranked)	3	1	55.5 Tennessee	63.7 Louisville	55.5
Tackles for Loss Allowed (133 ranked)	16	3	3.00 Army West Point Navy	1.00 Syracuse 1.00	2.50
Team Passing Efficiency (133 ranked)	12	3	180.90 Penn St.	209.67 Miami (FL)	203.43
Team Passing Efficiency Defense (133 ranked)	21	4	95.75 Iowa St.	72.00 Miami (FL)	76.74
Team Sacks (131 ranked)	2	1	4.50 Rice	4.67 Louisville	4.50
Team Tackles for Loss (133 ranked)	5	2	9.5 East Carolina	12.0 Duke	11.3
Time of Possession (133 ranked)	13	2	33:36 Oregon St.	37:09 Miami (FL)	34:02
Total Defense (133 ranked)	7	2	198.0 Ohio St.	138.0 Miami (FL)	188.7
Total Offense (133 ranked)	4	2	590.5 Ole Miss	692.0 Miami (FL)	609.3
Turnover Margin (133 ranked)	14	3	1.50 Maryland	3.00 California	2.67
Turnovers Gained (117 ranked)	66	8	3 4 teams tied	10 California	10
Turnovers Lost (133 ranked)	1	1	0 5 teams tied	0 Louisville	0
Winning Percentage (123 ranked)	1	1	1.000 43 teams tied	1.000 7 teams tied	1.000

FBS RANKINGS

Statistic	Player	National Co Rank	onference Rank	Value	National Leader	Value	Conference Leader	Value
All Purpose (200 ranked)	Isaac Brown	55	9	108.50	Ashton Jeanty, Boise St.	235.50	Desmond Reid, Pittsburgh	188.00
	Ja'Corey Brooks	130	19	86.00				
	Keyjuan Brown	183	25	75.00				
Blocked Kicks (1 ranked)	0.1				Cade Haberman, NIU	2		007
Combined Kick Returns (196 ranked)	Quincy Riley Isaac Brown	134 181	22 27	50 30	DeAndre Buchannon, Ga. Southern	274	Kenny Johnson, Pittsburgh	207
Completion Percentage (118 ranked)	Tyler Shough	29			Dillon Gabriel, Oregon	0.840	Haynes King, Georgia Tech	0.764
Completions Per Game (100 ranked)	Tyler Shough	48	10		Kyle McCord, Syracuse		Kyle McCord, Syracuse	29.50
Field Goal Percentage (109 ranked)	Brock Travelstead	94	13		25 players tied		6 players tied	1.000
Field Goals Per Game (116 ranked)	Brock Travelstead	70	11		4 players tied		Collin Rogers, SMU	2.67
Forced Fumbles (38 ranked)	Tramel Logan	12	2		Andrew Simpson, Boise St.		Antwaun Powell-Ryland, Virginia Tech	
Fumbles Recovered (3 ranked)	Ramon Puryear	3	1		CJ Heard, Fla. Atlantic Justin Wodtly, Arizona St.		21 players tied	1
Interceptions Per Game (63 ranked)	T.J. Capers Quincy Riley	30 30	5 5	0.5 0.5	Nohl Williams, California	1.3	Nohl Williams, California	1.3
Kickoff Return TDs (1 ranked)					7 players tied	1	Nohl Williams, California	1
Kickoff Returns (58 ranked)					Justin Pegues, Bowling Green	46.0	Chris Tyree, Virginia	24.5
Passes Defended (21 ranked)					Nohl Williams, California	2.3	Nohl Williams, California	2.3
Passing Efficiency (118 ranked)	Tyler Shough	8	3	188.8	Ethan Hampton, NIU	235.9	Cameron Ward, Miami (FL)	209.3
Passing TDs (67 ranked)	Tyler Shough	26	6	6	Cameron Ward, Miami (FL)	11	Cameron Ward, Miami (FL)	11
Passing Yards (130 ranked)	Tyler Shough	63	12	581	Jaxson Dart, Ole Miss	1,172	Cameron Ward, Miami (FL)	1,035
Passing Yards Per Game (130 ranked)	Tyler Shough	18	6	290.5	Jaxson Dart, Ole Miss	390.7	Kyle McCord, Syracuse	367.5
Passing Yards per Completion (118 ranked)	Tyler Shough	14	3	14.90	John Mateer, Washington St.	19.24	Thomas Castellanos, Boston College	16.83
Points Responsible For (197 ranked)	Tyler Shough	48	9	36	Jalen Milroe, Alabama	84	Cameron Ward, Miami (FL)	72
Points Responsible For Per Game (200 ranked)	Tyler Shough	15	5		Jalen Milroe, Alabama	28.0	Kyle McCord, Syracuse	24.0
	Brock Travelstead	115	20	9.5			Cameron Ward, Miami (FL)	24.0
Punt Return TDs (1 ranked)					23 players tied	1	5 players tied	1
Punt Returns (78 ranked)	Quincy Riley	22	4	12.5	Tiger Bachmeier, Stanford	34.0	Tiger Bachmeier, Stanford	34.0
Punting (72 ranked)					Alex Mastromanno, Florida St.	49.8	Alex Mastromanno, Florida St.	49.8
Receiving TDs (44 ranked)	Mark Redman Jadon Thompson	44 44	9 9	2 2	Nick Nash, San Jose St.	6	4 players tied	4
Receiving Yards (199 ranked)	Ja'Corey Brooks	105	15	172	Nick Nash, San Jose St.	485	Jordan Moore, Duke	306
Receiving Yards Per Game (199 ranked)	Ja'Corey Brooks	42	7		Nick Nash, San Jose St.	161.7	Jordan Moore, Duke	102.0
Receptions Per Game (190 ranked)	Ja'Corey Brooks	28	4	6.5	Nick Nash, San Jose St.	11.3	Jordan Moore, Duke	7.7
Rush Yards Per Carry (145 ranked)					Ashton Jeanty, Boise St.	10.20	Jaivian Thomas, California	7.77
Rushing TDs (28 ranked)					Ashton Jeanty, Boise St. Dylan Sampson, Tennessee	9	Jamal Haynes, Georgia Tech Bhayshul Tuten, Virginia Tech	4 4
Rushing Yards (199 ranked)	Isaac Brown Duke Watson	99 145	11 19	166 137	Kaleb Johnson, Iowa	479	Omarion Hampton, North Carolina	416
	Keyjuan Brown	145	26	116				
Rushing Yards Per Game (198 ranked)	Isaac Brown	44			Ashton Jeanty, Boise St.	229.5	Omarion Hampton, North Carolina	138.7
······································	Duke Watson	73	10	68.5	-			
	Keyjuan Brown	104	13	58.0				
	Maurice Turner	166	22	43.5				
Sacks (109 ranked)	Tramel Logan	4	2		Mike Green, Marshall	1.75	Jahvaree Ritzie, North Carolina	1.67
	Jared Dawson Tamarion McDonald	12 12	5 5	1.00 1.00				
	Ashton Gillotte	109	19	0.50				
	Thor Griffith	109	19	0.50				
Scoring (143 ranked)	Brock Travelstead	39	9	9.5	Ashton Jeanty, Boise St.	27.0	Trebor Pena, Syracuse	15.0
	Keyjuan Brown	143	22	6.0				
	Mark Redman	143	22	6.0				
	Jadon Thompson Duke Watson	143 143	22 22	6.0 6.0				
Solo Tackles (26 ranked)	Duke Walson	145	22	0.0	Trey Rucker, Oklahoma St.	8.0	Nick Andersen, Wake Forest	7.0
	Jared Dawson	07	7	1 5				3.0
Tackles For Loss (66 ranked)	Tramel Logan	27 27	7 7	1.5	Fadil Diggs, Syracuse	3.0	Fadil Diggs, Syracuse	3.0
	Tamarion McDonald	27	7	1.5				
Total Interceptions (30 ranked)	T.J. Capers	30	5	1	Nohl Williams, California	4	Nohl Williams, California	4
	Quincy Riley	30	5	1				
Total Offense (199 ranked)	Tyler Shough	26	6	288.5	Jaxson Dart, Ole Miss	408.7	Kyle McCord, Syracuse	372.0
	Isaac Brown	165	25	83.0				
	Duke Watson	194	28	68.5				
Total Points Scored (126 ranked)	Brock Travelstead	118	20		RJ Harvey, UCF		Ben Sauls, Pittsburgh	31
Total Tackles (450 ranked)	Stanquan Clark	274	40		Shaun Dolac, Buffalo Isaac Smith, Mississippi St.	14.3		12.0
Total Touchdowns (131 ranked)	Keyjuan Brown	131	18		RJ Harvey, UCF		Trebor Pena, Syracuse	5
	Mark Redman Jadon Thompson	131 131	18 18		Ashton Jeanty, Boise St. Dylan Sampson, Tennessee		Desmond Reid, Pittsburgh Bhayshul Tuten, Virginia Tech	5 5
	Duke Watson	131	18	2		9	unayonun nuten, virginia rech	э
Yards per Pass Attempt (118 ranked)	Tyler Shough	11	3		Ethan Hampton, NIU	12 /0	Cameron Ward, Miami (FL)	11.63
Yards per Reception (200 ranked)	Chris Bell	32	4		Antario Brown, NIU		Bryant Wesco Jr., Clemson	33.75
	Jadon Thompson	78	- 8	17.20		.2.70		55.75
		-	-					



Π WR • 6-2 • 220 • JR YAZOO CITY, MISS. **GREENVILLE CHRISTIAN**

CHRIS

GAME BY GAME STATISTICS

OPPONENT	NO	YARDS	TD	AVG	LONG
AUSTIN PEAY	1	24	0	24.0	24
JACKSONVILLE STATE	3	61	1	20.3	48
GEORGIA TECH					
NOTRE DAME					
SMU					
VIRGINIA					
MIAMI					
BOSTON COLLEGE					
CLEMSON					
STANFORD					
PITT					
KENTUCKY					

..... **CAREER STATISTICS**

YEAR	GP	NO	YARDS	TD	AVG	LONG
2022	9	7	105	0	15.0	29
2023	14	29	407	2	14.0	48
2024	2	4	85	1	21.3	48
TOTALS	25	40	597	3	14.9	48
TOTALS	25	40	597	3	14.9	

CAREER HIGHS

.....

RECEPTIONS	
RECEIVING YARDS	85 AT NC STATE, 9/29/23
RECEIVING TOUCHDOWNS	1, THREE TIMES
LONG RECEPTION	48, TWO TIMES



OPPONENT

AUSTIN PEAY

GEORGIA TECH NOTRE DAME SMU VIRGINIA MIAMI **BOSTON COLLEGE** CLEMSON STANFORD PITT KENTUCKY

JACKSONVILLE STATE

GAME BY GAME STATISTICS

NO

7

6

YARDS

83

89

JA'COREY RBUUKS WR • 6-3 • 195 • R-SR

BRADENTON, FLA. IMG ACADEMY I ALABAMA

TD

1

0

AVG

11.9

14.8

AVG

12.8

17.3

10.0

13.2

15.3

TD

2

8

0

1

11

LONG

44

41

25

27

44

LONG

21

27



JADON 2 THOMPSON

CHICAGO, ILL. NAPERVILLE CENTRAL | CINCINNATI

.....

GAME BY GAME STATISTICS

OPPONENT	NO	YARDS	TD	AVG	LONG
AUSTIN PEAY	3	44	2	14.7	33
JACKSONVILLE STATE	2	42	0	21.0	31
GEORGIA TECH					
NOTRE DAME					
SMU					
VIRGINIA					
MIAMI					
BOSTON COLLEGE					
CLEMSON					
STANFORD					
PITT					
KENTUCKY					

CAREER STATISTICS

YEAR	GP	NO	YARDS	TD	AVG	LONG
2020*	6	6	58	0	9.7	18
2021*	12	14	208	0	14.9	47
2022*	12	27	393	1	14.6	39
2023	12	12	135	1	11.3	37
2024	2	5	86	2	17.2	33
TOTALS	44	64	880	4	13.8	47

CAREER HIGHS

.....

NO

15

39

3

13

70

CAREER STATISTICS

GP

15

13

9

2

39

YEAR

2021*

2022*

2023*

2024

TOTALS

* AT ALABAMA

.....

RECEPTIONS	
RECEIVING YARDS	
RECEIVING TOUCHDOWNS	
LONG RECEPTION	

YARDS

192

674

30

172

1068

CAREER HIGHS

.....

RECEPTIONS	
RECEIVING YARDS	
RECEIVING TOUCHDOWNS	
LONG RECEPTION	



QUINCY 3 DB • 6-0 • 195 • R-SR COLUMBIA, S.C. A.C. FLORA | MIDDLE TENNESSEE

GAME BY GAME STATISTICS

OPPONENT	U-A-T	TFL	SACKS	FF	FR	INT	PBU
AUSTIN PEAY	0-0-0	0.0	0.0	0	0	0	1
JACKSONVILLE STATE	1-1-2	0.0	0.0	0	0	1	0
GEORGIA TECH							
NOTRE DAME							
SMU							
VIRGINIA							
міамі							
BOSTON COLLEGE							
CLEMSON							
STANFORD							
PITT							
KENTUCKY							

..... **CAREER STATISTICS**

YEAR	GP	U-A-T	TFL	SACKS	FF	FR	INT	PBU
2019*	3	3-0-3	0.0	0.0	0	0	0	0
2020*	6	11-3-14	1.0	0.0	0	0	2	4
2021*	9	23-8-31	4.0	1.0	0	0	5	9
2022	13	24-3-27	1.0	1.0	0	0	3	2
2023	14	29-20-49	1.5	0.0	0	0	3	12
2024	2	1-1-Z	0.0	0.0	0	0	1	1
TOTALS	49	91-35-126	7.5	2.0	0	0	14	28

* AT MIDDLE TENNESSEE

CAREER HIGHS

TACKLES	
TACKLES FOR LOSS	
SACKS	
INTERCEPTIONS	
PASS BREAKUPS	





..... **GAME BY GAME STATISTICS**

OPPONENT	NO	YARDS	TD	AVG	LONG
AUSTIN PEAY	4	27	0	6.8	21
JACKSONVILLE STATE	12	60	1	5.0	19
GEORGIA TECH					
NOTRE DAME					
SMU					
VIRGINIA					
MIAMI					
BOSTON COLLEGE					
CLEMSON					
STANFORD					
PITT					
KENTUCKY					

CAREER RUSHING STATISTICS

YEAR	GP	NO	YARDS	TD	AVG	LONG
2022	8	65	314	0	4.8	48
2023	14	62	284	1	4.6	41
2024	2	16	87	1	5.4	21
TOTALS	24	143	685	2	4.8	48

CAREER RECEIVING STATISTICS

YEAR	GP	NO	YARDS	TD	AVG	LONG
2022	8	12	72	0	6.0	24
2023	14	11	87	0	7.9	27
2024	2	1	8	0	8.0	8
TOTALS	24	24	167	0	7.0	27

CAREER HIGHS

RUSHES	
RUSHING YARDS	160 VS. CINCINNATI, 12/17/22
RUSHING TOUCHDOWNS	1, TWO TIMES
LONG RUSH	
RECEPTIONS	5 AT KENTUCKY, 11/26/22
RECEIVING YARDS	40 VS. USF, 9/24/22
LONG RECEPTION	27 VS. BOSTON COLLEGE, 9/23/23



CAULLIN I ACY

WR • 5-10 • 190 • SR MOBILE, ALA. FAITH ACADEMY | SOUTH ALABAMA

GAME BY GAME STATISTICS

OPPONENT	NO	YARDS	TD	AVG	LONG
AUSTIN PEAY			-DNP-		
JACKSONVILLE STATE			-DNP-		
GEORGIA TECH					
NOTRE DAME					
SMU					
VIRGINIA					
MIAMI					
BOSTON COLLEGE					
CLEMSON					
STANFORD					
PITT					
KENTUCKY					

CAREER STATISTICS

YEAR	GP	NO	YARDS	TD	AVG	LONG
2020*	11	11	98	0	8.9	28
2021*	11	41	291	0	7.1	30
2022*	13	64	812	6	12.7	44
2023*	12	91	1316	7	14.5	84
2024	0	0	0	0	0.0	0
TOTALS	47	207	2517	13	12.2	84
* AT SOUTH		201	2011	10	12.2	

CAREER HIGHS

.....

RECEPTIONS	
RECEIVING YARDS	
RECEIVING TOUCHDOWNS	
LONG RECEPTION	84 VS. SOUTHEASTERN LOUISIANA, 9/9/23



STANQUAN 6 LB • 6-3 • 230 • SO

MIAMI, FLA. MIAMI CENTRAL

GAME BY GAME STATISTICS

OAME DI OAME		100					
OPPONENT	U-A-T	TFL	SACKS	FF	FR	INT	PBU
AUSTIN PEAY	1-1-2	1.0	0.0	0	0	0	0
JACKSONVILLE STATE	6-3-9	0.0	0.0	0	0	0	0
GEORGIA TECH							
NOTRE DAME							
SMU							
VIRGINIA							
MIAMI							
BOSTON COLLEGE							
CLEMSON							
STANFORD							
PITT							
KENTUCKY							

••••••••••••••••••••••••••••••••••• **CAREER STATISTICS**

YEAR	GP	U-A-T	TFL	SACKS	FF	FR	INT	PBU
2023	14	8-7-15	2.0	0.0	1	0	0	0
2024	2	7-4-11	1.0	0.0	0	0	0	0
TOTALS	16	15-11-26	3.0	0.0	1	0	0	0

CAREER HIGHS

TACKLES	
TACKLES FOR LOSS	
FORCED FUMBLES	



JIMMY 7 CALLOWAY WR • 6-0 • 190 • R-JR

MORROW, GA. MORROW I TENNESSEE

GAME BY GAME STATISTICS OPPONENT NO YARDS TD AVG LONG -DNP-AUSTIN PEAY JACKSONVILLE STATE -DNP-GEORGIA TECH NOTRE DAME SMU VIRGINIA MIAMI **BOSTON COLLEGE** CLEMSON STANFORD PITT KENTUCKY

CAREER STATISTICS

YEAR	GP	NO	YARDS	TD	AVG	LONG
2020*	8	2	20	0	10.0	14
2021*	3	5	84	1	16.8	44
2022*	9	2	20	0	10.0	17
2023	14	20	242	0	12.1	34
2024	0	0	0	0	0.0	0
TOTALS	34	29	366	1	12.6	44
* AT TENNES	SEE					

.....

CAREER HIGHS

RECEPTIONS	5 AT PITT, 10/14/23
RECEIVING YARDS	
RECEIVING TOUCHDOWNS	1 VS. PITT, 9/11/21
LONG RECEPTION	



GAME BY GAME STATISTICS OPPONENT TFL SACKS FF FR INT PBU U-A-T AUSTIN PEAY 0 0 0 2-2-4 1.5 1.0 0 JACKSONVILLE STATE 0-3-3 0.0 0 0 0 0 0.0 GEORGIA TECH NOTRE DAME SMU VIRGINIA MIAMI BOSTON COLLEGE CLEMSON STANFORD PITT KENTUCKY

..... **CAREER STATISTICS**

YEAR	GP	U-A-T	TFL	SACKS	FF	FR	INT	PBU
2021	13	15-4-19	8.0	4.0	0	0	0	0
2022	12	12-12-24	8.0	7.0	1	2	0	1
2023	14	23-22-45	14.5	11.0	3	1	0	0
2024	2	2-5-7	1.5	1.0	0	0	0	0
TOTALS	41	52-43-95	32.0	23.0	4	3	0	1

CAREER HIGHS

TACKLES	
TACKLES FOR LOSS	
SACKS	
FORCED FUMBLES	
FUMBLE RECOVERIES	
PASS BREAKUPS	



HILLCREST



Q TYLER SHOUGH

QB • 6-5 • 225 • R-SR CHANDLER, ARIZ. HAMILTON I TEXAS TECH

.....

GAME BY GAME STATISTICS

ONME DI ONME O							
OPPONENT	C	A	INT	YDS	TD	LG	RU-YDS-TD
AUSTIN PEAY	18	24	0	232	4	33	1-(-10)-0
JACKSONVILLE STATE	21	33	0	349	2	51	2-6-0
GEORGIA TECH							
NOTRE DAME							
SMU							
VIRGINIA							
MIAMI							
BOSTON COLLEGE							
CLEMSON							
STANFORD							
PITT							
KENTUCKY							
-							

..... **CAREER PASSING STATISTICS**

YEAR	GP	COMP	ATT	INT	YDS	TD	PCT	LONG
2018*	3	0	0	0	0	0	0.0	0
2019*	5	12	15	0	144	3	80.0	35
2020*	7	106	167	6	1559	13	63.5	71
2021^	4	64	92	3	872	6	69.6	75
2022 ^	7	106	177	4	1304	7	59.9	47
2023 ^	4	67	111	4	746	7	60.4	46
2024	2	39	57	0	581	6	68.4	51
TOTALS	32	394	619	17	5206	42	63.7	75

* AT OREGON

^ AT TEXAS TECH

CAREER RUSHING STATISTICS

YEAR	GP	NO	YARDS	TD	AVG	LONG
2018*	3	0	0	0	0.0	0
2019*	5	2	11	0	5.5	13
2020*	7	66	271	2	4.1	33
2021 ^	4	16	14	2	0.9	14
2022 ^	7	72	269	4	3.7	36
2023 ^	4	48	149	2	3.1	58
2024	2	3	-4	0	-1.3	3
TOTALS	32	207	710	10	3.4	58
* AT OREGON	l					

^ AT TEXAS TECH

CAREER HIGHS

COMPLETIONS	ES
ATTEMPTS	22
PASSING YARDS	22
TOUCHDOWN PASSES	ES
LONG PASS	21
RUSHES	22
RUSHING YARDS111 VS. OLE MISS, 12/28/3	22
RUSHING TOUCHDOWNS	22
LONG RUSH	Z3

.....



OPPONENT

AUSTIN PEAY

GEORGIA TECH NOTRE DAME SMU VIRGINIA MIAMI BOSTON COLLEGE CLEMSON STANFORD PITT KENTUCKY

JACKSONVILLE STATE

CAREER STATISTICS

GP

3

13

14

2

32

CAREER HIGHS

YEAR

2021

2022

2023

2024

TOTALS

GAME BY GAME STATISTICS

U-A-T TFL

2-1-3 0.0 0.0

2-0-2 1.0 0.0

U-A-T

2-2-4

31-12-43

26-30-56

4-1-5

63-45-108

TFL SACKS

0.0

0.0 0

1.0 0 0 0 7

0.0 0.0 0 0 0 0

1.0

6.5 1.0 0 0 0 4

1.0

8.5

FF

0 0 0 3

BENJAMIN 10 DB • 6-3 • 205 • R-JR CHICAGO, ILL.

SACKS FF FR INT PBU

0 0 0

0

PBU

FR INT

0 0 0

0 0 0 0



IUHNSON TE • 6-5 • 265 • R-FR INGLEWOOD, CALIF.

-

GAME BY GAME STATISTICS

OPPONENT	NO	YARDS	TD	AVG	LONG
AUSTIN PEAY	2	20	0	10.0	12
JACKSONVILLE STATE	1	29	0	29.0	29
GEORGIA TECH					
NOTRE DAME					
SMU					
VIRGINIA					
MIAMI					
BOSTON COLLEGE					
CLEMSON					
STANFORD					
PITT					
KENTUCKY					

CAREER STATISTICS

YEAR	GP	NO	YARDS	TD	AVG	LONG
2023	5	0	0	0	0.0	0
2024	2	3	49	0	16.3	29
TOTALS	7	3	49	0	16.3	29

CAREER HIGHS

RECEPTIONS	
RECEIVING YARDS	
LONG RECEPTION	

TACKLES	
TACKLES FOR LOSS	
SACKS	
PASS BREAKUPS	2 VS. NOTRE DAME, 10/7/23



TAMARION 12 ΜΓΠΟΝΔΙ Π

DB • 6-2 • 195 • SR MEMPHIS, TENN. WHITEHAVEN | TENNESSEE

GAME BY GAME STATISTICS

OPPONENT	U-A-T	TFL	SACKS	FF	FR	INT	PBU
AUSTIN PEAY	3-0-3	2.0	2.0	0	0	0	0
JACKSONVILLE STATE	2-1-3	1.0	0.0	0	0	0	0
GEORGIA TECH							
NOTRE DAME							
SMU							
VIRGINIA							
MIAMI							
BOSTON COLLEGE							
CLEMSON							
STANFORD							
PITT							
KENTUCKY							

CAREER STATISTICS

.....

YEAR	GP	U-A-T	TFL	SACKS	FF	FR	INT	PBU
2020*	7	5-6-11	0.0	0.0	0	0	0	1
2021*	12	8-1-9	1.0	0.0	0	0	1	1
2022*	13	38-17-55	4.0	0.0	0	1	2	6
2023*	10	23-17-40	3.5	1.0	0	0	1	4
2024	2	5-1-6	3.0	2.0	0	0	0	0
TOTALS	44	79-42-121	11.5	3.0	0	1	4	12
* AT TENNESSEE								

CAREER HIGHS

TACKLES	10 AT ALABAMA, 10/21/23
TACKLES FOR LOSS	2.0, TWO TIMES
SACKS	
FUMBLE RECOVERIES	1 AT GEORGIA, 11/5/22
INTERCEPTIONS	1, FOUR TIMES
PASS BREAKUPS	2 AT VANDERBILT, 11/26/22



OPPONENT

AUSTIN PEAY

GEORGIA TECH NOTRE DAME SMU VIRGINIA MIAMI **BOSTON COLLEGE** CLEMSON STANFORD PITT KENTUCKY

JACKSONVILLE STATE

CAREER STATISTICS

GP

0

0

0

U-A-T

0-0-0

0-0-0

0-0-0

YEAR

2023

2024

TOTALS

GAME BY GAME STATISTICS

AARON 13 WILLIAMS DB • 6-2 • 185 • R-FR

U-A-T TFL SACKS FF FR INT PBU

-DNP-

-DNP-

0.0 0.0 0 0 0 0

0.0

0 0.0 0 0 0 0

TFL SACKS

0.0 0 0

FF

MORENO VALLEY, CALIF. ST. JOHN BOSCO



14 COREY THORNTON DB • 6-1 • 195 • SR MIAMI, FLA. **BOOKER T. WASHINGTON | UCF**

.....

GAME BY GAME S	STATIST	ICS					
OPPONENT	U-A-T	TFL	SACKS	FF	FR	INT	PBU
AUSTIN PEAY	2-1-3	0.0	0.0	0	0	0	1
JACKSONVILLE STATE	0-0-0	0.0	0.0	0	0	0	0
GEORGIA TECH							
NOTRE DAME							
SMU							
VIRGINIA							
MIAMI							
BOSTON COLLEGE							
CLEMSON							
STANFORD							
PITT							
KENTUCKY							
-							

CAREER STATISTICS

FR INT PBU

0 0

GP	U-A-T	TFL	SACKS	FF	FR	INT	PBU
10	23-7-30	0.0	0.0	0	0	1	2
12	22-10-32	2.5	1.0	0	0	0	6
13	37-13-50	1.0	0.0	1	0	0	7
12	23-4-27	0.0	0.0	0	0	3	9
2	2-1-3	0.0	0.0	0	0	0	1
49	107-35-142	3.5	1.0	1	0	4	25
	101 00 112	0.0		•		-	-
	10 12 13 12 2	10 23-7-30 12 22-10-32 13 37-13-50 12 23-4-27 2 2-1-3	10 23-7-30 0.0 12 22-10-32 2.5 13 37-13-50 1.0 12 23-4-27 0.0 2 2-1-3 0.0	10 23-7-30 0.0 0.0 12 22-10-32 2.5 1.0 13 37-13-50 1.0 0.0 12 23-4-27 0.0 0.0 2 2-1-3 0.0 0.0	10 23-7-30 0.0 0.0 0 12 22-10-32 2.5 1.0 0 13 37-13-50 1.0 0.0 1 12 23-4-27 0.0 0.0 0 2 2-1-3 0.0 0.0 0	10 23-7-30 0.0 0.0 0 0 12 22-10-32 2.5 1.0 0 0 13 37-13-50 1.0 0.0 1 0 12 23-4-27 0.0 0.0 0 0 12 23-4-27 0.0 0.0 0 0	10 23-7-30 0.0 0.0 0 0 1 12 22-10-32 2.5 1.0 0 0 0 13 37-13-50 1.0 0.0 1 0 0 12 23-4-27 0.0 0.0 0 0 3 2 2-1-3 0.0 0.0 0 0 0 0

CAREER HIGHS

TACKLES	
TACKLES FOR LOSS	1.O, THREE TIMES
SACKS	1.0 VS. TULANE, 11/6/21
FORCED FUMBLES	1 AT EAST CAROLINA, 10/22/22
INTERCEPTIONS	
PASS BREAKUPS	

2024 LOUISVILLE FOOTBALL | GOCARDS.COM | @LOUISVILLEFB



15 DAN FOSTER, JR. LB • 6-3 • 230 • R-SR

RIVIERA BEACH, FLA. **DWYER | TEXAS STATE**

GAME BY GAME STATISTICS

OPPONENT	U-A-T	TFL	SACKS	FF	FR	INT	PBU
AUSTIN PEAY	0-2-2	0.0	0.0	0	0	0	0
JACKSONVILLE STATE	0-2-2	0.0	0.0	0	0	0	0
GEORGIA TECH							
NOTRE DAME							
SMU							
VIRGINIA							
MIAMI							
BOSTON COLLEGE							
CLEMSON							
STANFORD							
PITT							
KENTUCKY							

CAREER STATISTICS

YEAR	GP	U-A-T	TFL	SACKS	FF	FR	INT	PBU
2020*	8	2-1-3	0.0	0.0	0	0	0	0
2021*	10	2-4-6	0.0	0.0	0	1	0	0
2022*	9	1-6-7	0.5	0.0	0	0	0	1
2023 ^	13	25-27-52	3.5	0.0	1	1	0	0
2024	2	0-4-4	0.0	0.0	0	0	0	0
TOTALS	42	30-42-72	4.0	0.0	1	2	0	1
* AT MARS	HALL							

^ AT TEXAS STATE

CAREER HIGHS

TACKLES	
TACKLES FOR LOSS	1.O, THREE TIMES
FORCED FUMBLES	1 VS. NEVADA, 9/23/23
FUMBLE RECOVERIES	1, TWO TIMES
PASS BREAKUPS	1 VS. GEORGIA STATE, 11/26/22

.....



T.J. 18 CAPERS LB • 6-2 • 220 • R-FR MIAMI, FLA. COLUMBUS



GAME BY GAME STATISTICS

GAME BY GAME STATISTICS

OPPONENT	U-A-T	TFL	SACKS	FF	FR	INT	PBU
AUSTIN PEAY	1-0-1	0.0	0.0	0	0	1	0
JACKSONVILLE STATE	0-0-0	0.0	0.0	0	0	0	0
GEORGIA TECH							
NOTRE DAME							
SMU							
VIRGINIA							
MIAMI							
BOSTON COLLEGE							
CLEMSON							
STANFORD							
PITT							
KENTUCKY							

CAREER STATISTICS

GP	U-A-T	TFL	SACKS	FF	FR	INT	PBU
0	0-0-0	0.0	0.0	0	0	0	0
2	1-0-1	0.0	0.0	0	0	1	0
2	1-0-1	0.0	0.0	0	0	1	0
	-	0 0-0-0 2 1-0-1	0 0-0-0 0.0 2 1-0-1 0.0	0 0-0-0 0.0 0.0 2 1-0-1 0.0 0.0	0 0-0-0 0.0 0.0 0 2 1-0-1 0.0 0.0 0	0 0-0-0 0.0 0.0 0 0 2 1-0-1 0.0 0.0 0 0	0 0-0-0 0.0 0.0 0 0 2 1-0-1 0.0 0.0 0 0 1

.....

3-0-3 1-0-1	2.0 1.0	2.0 1.0	1 0	0	0	0
1-0-1	1.0	1.0	0	Π	0	•
				U	0	0

CAREER STATISTICS

YEAR	GP	U-A-T	TFL	SACKS	FF	FR	INT	PBU
2020*	7	4-2-6	1.0	1.0	0	0	0	0
2021*	11	8-7-15	2.0	1.0	0	0	0	3
2022*	12	16-21-37	5.5	0.5	0	0	0	2
2023*	13	13-20-33	8.0	1.5	0	2	1	4
2024	2	4-0-4	3.0	3.0	1	0	0	0
TOTALS	45	45-50-95	19.5	7.0	1	2	1	9
* AT USF								

.....

CAREER HIGHS

TACKLES	
TACKLES FOR LOSS	
SACKS	
FORCED FUMBLES	1 VS. AUSTIN PEAY, 8/31/24
FUMBLE RECOVERIES	
INTERCEPTIONS	1 VS. TEMPLE, 11/11/23
PASS BREAKUPS	



20 TAYON ΗΠΙΙΠΨΑΥ

DB • 6-1 • 190 • R-SO VIRGINIA BEACH, VA. **GREEN RUN İ NORTH CAROLINA**

GAME BY GAME STATISTICS

	UAT		010/0				
OPPONENT	U-A-T	TFL	SACKS	FF	FR	INT	PBU
AUSTIN PEAY	1-0-1	0.0	0.0	0	0	0	0
JACKSONVILLE STATE	0-0-0	0.0	0.0	0	0	0	0
GEORGIA TECH							
NOTRE DAME							
SMU							
VIRGINIA							
МІАМІ							
BOSTON COLLEGE							
CLEMSON							
STANFORD							
PITT							
KENTUCKY							

CAREER STATISTICS

.....

YEAR	GP	U-A-T	TFL	SACKS	FF	FR	INT	PBU
2022*	0	0-0-0	0.0	0.0	0	0	0	0
2023*	10	16-3-19	1.5	0.0	0	0	0	1
2024	2	1-0-1	0.0	0.0	0	0	0	0
TOTALS	12	17-3-20	1.5	0.0	0	0	0	1
* AT UNC								

CAREER HIGHS

TACKLES	
TACKLES FOR LOSS	
PASS BREAKUPS	1 VS. MIAMI, 10/14/23



OPPONENT

AUSTIN PEAY

GEORGIA TECH NOTRE DAME SMU VIRGINIA MIAMI BOSTON COLLEGE CLEMSON STANFORD PITT KENTUCKY

YEAR

2020*

2021*

2022*

2023*

2024

TOTALS

* AT MIAMI

JACKSONVILLE STATE

GAME BY GAME STATISTICS

NO

0

3

.....

NO

68

11

2

94

3

178

.

YARDS

322

44

8

478

21

873

CAREER RUSHING STATISTICS

GP

11

2

1

11

2

27

DONALD 21 CHANFY RB • 5-11 • 220 • R-JR HOMESTEAD, FLA.

BELEN JESUIT İ MIAMI

TD

0

1

AVG

0.0

7.0

AVG

4.7

4.0

4.0

5.1

7.0

4.9

TD

3

1

0

2

1

7

LONG

33

20

5

29

10

33

LONG

0

10

YARDS

0

21



D'ANGELO 21 HITCHINSON 0B • 6-3 • 195 • JR

ST. PETERSBURG. FLA. NORTHEAST

GAME BY GAME STATISTICS

OPPONENT	U-A-T	TFL	SACKS	FF	FR	INT	PBU
AUSTIN PEAY	2-1-3	1.5	0.0	0	0	0	0
JACKSONVILLE STATE	2-1-3	0.0	0.0	0	0	0	0
GEORGIA TECH							
NOTRE DAME							
SMU							
VIRGINIA							
MIAMI							
BOSTON COLLEGE							
CLEMSON							
STANFORD							
PITT							
KENTUCKY							

CAREER STATISTICS

YEAR	GP	U-A-T	TFL	SACKS	FF	FR	INT	PBU
2022	8	3-3-6	0.0	0.0	0	0	0	0
2023	12	3-2-5	0.0	0.0	0	0	0	0
2024	2	4-2-6	1.5	0.0	0	0	0	0
TOTALS	22	10-7-17	1.5	0.0	0	0	0	0

.....

CAREER HIGHS

TACKLES	
TACKLES FOR LOSS	1.5 VS. AUSTIN PEAY, 8/31/24

CAREER RECEIVING STATISTICS YEAR YARDS GP NO TD AVG LONG 2020* 11 143 0 13.0 56 11 2021* 2 1 4 0 4.0 4 2022* 0 0 1 0 0 0.0 2023* 11 5 15 0 3.0 4 2024 1 17 17 1 0 17.0 TOTALS 26 18 179 0 9.9 56 * AT MIAMI

•••••••••••••••••• CAREER HIGHS

RUSHES	
RUSHING YARDS	106 VS. GEORGIA TECH, 10/7/23
RUSHING TOUCHDOWNS	
LONG RUSH	
RECEPTIONS	4 AT DUKE, 12/5/20
RECEIVING YARDS	
LONG RECEPTION	



22 KEYJUAN

RB • 5-10 • 210 • R-FR ATLANTA, GA. SOUTH ATLANTA

GAME BY GAME STATISTICS

INIIOI				
NO	YARDS	TD	AVG	LONG
9	65	1	7.2	24
5	51	1	10.2	22
	ND 9	NO YARDS 9 65	NO YARDS TD 9 65 1	NO YARDS TD AVG 9 65 1 7.2

..... **CAREER RUSHING STATISTICS**

YEAR	GP	NO	YARDS	TD	AVG	LONG
2023	1	11	65	1	5.9	14
2024	2	14	116	2	8.3	24
TOTALS	3	25	181	3	7.2	24

CAREER RECEIVING STATISTICS

			TD	AVG	LONG
1	0	0	0	0.0	0
2	1	24	0	24.0	24
3	1	24	0	24.0	24
	1 2 3	1 0 2 1 3 1			2 1 24 0 24.0

CAREER HIGHS

RUSHES	11 VS. MURRAY STATE, 9/7/23
RUSHING YARDS	65, TWO TIMES
RUSHING TOUCHDOWNS	1, THREE TIMES
LONG RUSH	
RECEPTIONS	1 VS. JACKSONVILLE STATE, 9/7/24
RECEIVING YARDS	
LONG RECEPTION	



OPPONENT

AUSTIN PEAY

GEORGIA TECH NOTRE DAME SMU VIRGINIA MIAMI BOSTON COLLEGE CLEMSON STANFORD PITT KENTUCKY

JACKSONVILLE STATE

CAREER STATISTICS

GP

0

8

10

12

2

32

U-A-T

0-0-0

9-2-11

18-1-19

26-10-36

4-0-4

57-13-70

YEAR

2020*

2021*

2022*

2023*

2024

TOTALS

* AT ILLINOIS

TACKLES

CAREER HIGHS

FORCED FUMBLES.....

INTERCEPTIONS.....

PASS BREAKUPS

GAME BY GAME STATISTICS

U-A-T TFL

3-0-3

1-0-1 0.0 0.0

0.0 0.0 0 0 0 0

0.0

1.0 0.0 1 0 1 6

2.0

1.0 0.0 0 0 0 0

4.0 0.0 3

.....

TFL SACKS

0.0

0.0

FF

0 0 0 2

2 1 0 6

> 1 1 14

.....1, THREE TIMES

......6. TWO TIMES

FR INT

PBU

TAHVEON 23 NICHOI SON DB • 5-11 • 185 • R-SR

SACKS FF FR INT PBU

0 0 0

0

0

0 0 0

JACKSONVILLE, FLA. **RIVERSIDE I ILLINOIS**

> 0.0 1.0



24 AHMARI **HUGGINS-BRUCE**

WR • 5-11 • 180 • SR DILLON, S.C. DILLON

GAME BY GAME STATISTICS

OPPONENT	NO	YARDS	TD	AVG	LONG
AUSTIN PEAY	1	9	0	9.0	9
JACKSONVILLE STATE	1	6	0	6.0	6
GEORGIA TECH					
NOTRE DAME					
SMU					
VIRGINIA					
MIAMI					
BOSTON COLLEGE					
CLEMSON					
STANFORD					
PITT					
KENTUCKY					

CAREER STATISTICS

YEAR	GP	NO	YARDS	TD	AVG	LONG
2021	12	29	344	4	11.9	40
2022	12	31	365	2	11.8	55
2023	14	20	312	4	15.6	55
2024	2	2	15	0	7.5	9
TOTALS	40	82	1036	10	12.6	55

CAREER HIGHS

RECEPTIONS	
RECEIVING YARDS	110 VS. BOSTON COLLEGE, 9/23/23
RECEIVING TOUCHDOWNS	
LONG RECEPTION	

.....

2024 LOUISVILLE FOOTBALL | GOCARDS.COM | @LOUISVILLEFB



25 ISAAC

RB • 5-9 • 190 • FR HOMESTEAD, FLA. HOMESTEAD

GAME BY GAME STATISTICS

UAINE DI UAINE 3	INIIJI				
OPPONENT	NO	YARDS	TD	AVG	LONG
AUSTIN PEAY	5	123	1	24.6	77
JACKSONVILLE STATE	8	43	0	5.4	16
GEORGIA TECH					
NOTRE DAME					
SMU					
VIRGINIA					
MIAMI					
BOSTON COLLEGE					
CLEMSON					
STANFORD					
PITT					
KENTUCKY					

CAREER RUSHING STATISTICS

YEAR	GP	NO	YARDS	TD	AVG	LONG
2024	2	13	166	1	12.8	77
TOTALS	2	13	166	1	12.8	77

CAREER RECEIVING STATISTICS

YEAR	GP	NO	YARDS	TD	AVG	LONG
2024	2	3	21	0	7.0	10
TOTALS	2	3	21	0	7.0	10

..... **CAREER HIGHS**

RUSHES	
RUSHING YARDS	
RUSHING TOUCHDOWNS	1 VS. AUSTIN PEAY, 8/31/24
LONG RUSH	
RECEPTIONS	2 VS. JACKSONVILLE STATE, 9/7/24
RECEIVING YARDS	12 VS. JACKSONVILLE STATE, 9/7/24
LONG RECEPTION	10 VS. JACKSONVILLE STATE, 9/7/24



.



GAME BY GAME STATISTICS

OPPONENT	NO	YARDS	TD	AVG	LONG
AUSTIN PEAY	6	86	1	14.3	58
JACKSONVILLE STATE	4	51	1	12.8	40
GEORGIA TECH					
NOTRE DAME					
SMU					
VIRGINIA					
MIAMI					
BOSTON COLLEGE					
CLEMSON					
STANFORD					
PITT					
KENTUCKY					

CAREER RUSHING STATISTICS

YEAR	GP	NO	YARDS	TD	AVG	LONG
2024	2	10	137	2	13.7	58
TOTALS	2	10	137	2	13.7	58

CAREER RECEIVING STATISTICS

YEAR	GP	NO	YARDS	TD	AVG	LONG
2024	1	0	0	0	0.0	0
TOTALS	1	0	0	0	0.0	0

CAREER HIGHS

.....

RUSHES	
RUSHING YARDS	
RUSHING TOUCHDOWNS	1, TWO TIMES
LONG RUSH	



GAME BY GAME STATISTICS

OPPONENT	U-A-T	TFL	SACKS	FF	FR	INT	PBU
AUSTIN PEAY	2-0-2	0.0	0.0	0	0	0	0
JACKSONVILLE STATE	5-0-5	0.0	0.0	0	0	0	0
GEORGIA TECH							
NOTRE DAME							
SMU							
VIRGINIA							
MIAMI							
BOSTON COLLEGE							
CLEMSON							
STANFORD							
PITT							
KENTUCKY							

CAREER STATISTICS

YEAR	GP	U-A-T	TFL	SACKS	FF	FR	INT	PBU
2019*	5	1-0-1	0.0	0.0	0	0	0	0
2020*	6	16-6-22	1.0	0.0	1	0	0	1
2021*	11	42-23-65	3.0	1.0	0	1	0	4
2022	12	23-22-45	0.5	0.0	1	0	2	1
2023	0	0-0-0	0.0	0.0	0	0	0	0
2024	2	7-0-7	0.0	0.0	0	0	0	0
TOTALS	36	89-51-140	4.5	1.0	2	1	2	6
* AT TEMPLE								

.....

CAREER HIGHS

.

TACKLES	
TACKLES FOR LOSS	
SACKS	1.0 VS. HOUSTON, 11/13/21
FORCED FUMBLES	1, TWO TIMES
FUMBLE RECOVERIES	1 VS. MEMPHIS, 10/2/21
INTERCEPTIONS	
PASS BREAKUPS	



27 DEVIN NFΔ DB • 6-0 • 210 • SR LEXINGTON, KY. **DOUGLASS | BAYLOR**

.....

GAME BY GAME STATISTICS

OPPONENT	U-A-T	TFL	SACKS	FF	FR	INT	PBU
AUSTIN PEAY	2-0-2	0.0	0.0	0	0	0	0
JACKSONVILLE STATE	0-2-2	0.0	0.0	0	0	0	0
GEORGIA TECH							
NOTRE DAME							
SMU							
VIRGINIA							
MIAMI							
BOSTON COLLEGE							
CLEMSON							
STANFORD							
PITT							
KENTUCKY							

CAREER STATISTICS

YEAR	GP	U-A-T	TFL	SACKS	FF	FR	INT	PBU
2020*	9	2-1-3	0.0	0.0	0	0	0	0
2021*	13	16-6-22	0.0	0.0	1	0	0	0
2022*	11	31-10-41	2.0	1.0	1	0	2	1
2023	14	47-27-74	3.0	0.0	0	1	4	6
2024	2	2-2-4	0.0	0.0	0	0	0	0
TOTALS	49	98-46-144	5.0	1.0	2	1	6	7
* AT BAYLO	IR							

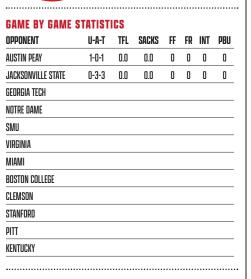
CAREER HIGHS

TACKLES	
TACKLES FOR LOSS	
SACKS	
FORCED FUMBLES	
FUMBLE RECOVERIES	
INTERCEPTIONS	
PASS BREAKUPS	



JURRIENTE 32 NAVIS LB • 6-0 • 230 • R-SR GREENSBORO, N.C.

DUDLEY | TEXAS A&M



CAREER STATISTICS

YEAR	GP	U-A-T	TFL	SACKS	FF	FR	INT	PBU			
2021*	12	32-36-68	5.5	3.0	0	2	0	2			
2022 ^	13	38-20-58	7.5	1.0	1	0	0	1			
2023~	2	2-4-6	0.0	0.0	0	0	0	0			
2024	2	1-3-4	0.0	0.0	0	0	0	0			
TOTALS	29	73-63-136	13.0	4.0	1	2	0	3			
* AT MIDDI	* AT MIDDLE TENNESSEE										

^ AT JACKSON STATE

~ AT TEXAS A&M

CAREER HIGHS

TACKLES	
TACKLES FOR LOSS	
SACKS	
ENRCEN FIIMRI ES	
	1. TWO TIMES
6499 RKFAKA69	1, THREE TIMES

.....



IFRNIGAN DL • 6-2 • 235 • R-SR **GRAND PRAIRIE, TEXAS** SOUTH GRAND PRAIRIE I CAL

MYLES

GAME BY GAME STATISTICS

OPPONENT	U-A-T	TFL	SACKS	FF	FR	INT	PBU
AUSTIN PEAY	1-0-1	0.0	0.0	0	0	0	0
JACKSONVILLE STATE	0-0-0	0.0	0.0	0	0	0	0
GEORGIA TECH							
NOTRE DAME							
SMU							
VIRGINIA							
MIAMI							
BOSTON COLLEGE							
CLEMSON							
STANFORD							
PITT							
KENTUCKY							

CAREER STATISTICS

YEAR	GP	U-A-T	TFL	SACKS	FF	FR	INT	PBU
2019*	0	0-0-0	0.0	0.0	0	0	0	0
2020*	3	1-1-2	0.0	0.0	0	0	0	0
2021*	8	1-4-5	0.0	0.0	0	0	0	0
2022*	12	21-30-51	5.0	4.0	1	1	0	1
2023*	12	11-9-20	2.5	1.0	2	1	0	1
2024	2	1-0-1	0.0	0.0	0	0	0	0
TOTALS	37	35-44-79	7.5	5.0	3	2	0	2
* AT CAL								

.....

CAREER HIGHS

TACKLES	
TACKLES FOR LOSS	
SACKS	1.0, FOUR TIMES
FORCED FUMBLES	1, THREE TIMES
FUMBLE RECOVERIES	
PASS BREAKUPS	



34 TJ LB • 6-1 • 230 • R-JR

VALDOSTA, GA. LOWNDES

GAME BY GAME STATISTICS

U-A-T 1-2-3	TFL	SACKS	FF	FR	INT	PBU
1-2-3						
	0.5	0.0	0	0	0	0
2-3-5	0.0	0.0	0	0	0	0
	2-3-5					

CAREER STATISTICS

.....

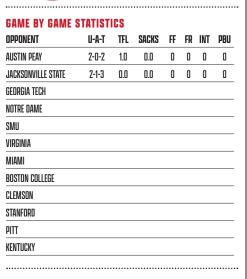
YEAR	GP	U-A-T	TFL	SACKS	FF	FR	INT	PBU
2021	1	0-2-2	0.0	0.0	0	0	0	0
2022	13	9-9-18	0.5	0.0	0	0	0	0
2023	14	34-58-92	2.5	0.5	0	1	1	2
2024	2	3-5-8	0.5	0.0	0	0	0	0
TOTALS	30	46-74-120	3.5	0.5	0	1	1	2

CAREER HIGHS

TACKLES	
TACKLES FOR LOSS	
SACKS	0.5 VS. VIRGINIA TECH, 11/4/23
FUMBLE RECOVERIES	
INTERCEPTIONS	
PASS BREAKUPS	1, TWO TIMES



ANTONIO 35 WATTS LB • 6-2 • 225 • JR COLUMBUS, GA. CARVER



CAREER STATISTICS

YEAR	GP	U-A-T	TFL	SACKS	FF	FR	INT	PBU
2022	1	0-0-0	0.0	0.0	0	0	0	0
2023	14	18-12-30	6.0	1.0	1	0	0	0
2024	2	4-1-5	1.0	0.0	0	0	0	0
TOTALS	17	22-13-35	7.0	1.0	1	0	0	0

CAREER HIGHS

TACKLES	4, TWO TIMES
TACKLES FOR LOSS	2.0, TWO TIMES
SACKS	1 VS. VIRGINIA, 11/9/23
FORCED FUMBLES	1 VS. VIRGINIA, 11/9/23



GAME BY GAME STATISTICS

OPPONENT	U-A-T	TFL	SACKS	FF	FR	INT	PBU
AUSTIN PEAY	0-0-0	0.0	0.0	0	1	0	0
JACKSONVILLE STATE	1-1-2	0.0	0.0	0	0	0	0
GEORGIA TECH							
NOTRE DAME							
SMU							
VIRGINIA							
MIAMI							
BOSTON COLLEGE							
CLEMSON							
STANFORD							
PITT							
KENTUCKY							
					_		

CAREER STATISTICS

YEAR	GP	U-A-T	TFL	SACKS	FF	FR	INT	PBU
2019	3	0-0-0	0.0	0.0	0	0	0	0
2020	10	2-6-8	1.5	0.0	0	0	0	0
2021	12	4-6-10	1.5	1.0	0	0	0	0
2022	13	7-7-14	2.0	1.5	0	0	0	0
2023	14	10-11-21	6.0	4.0	0	2	1	0
2024	2	1-1-2	0.0	0.0	0	1	0	0
TOTALS	54	24-31-55	11.0	6.5	0	3	1	0

.....

CAREER HIGHS

TACKLES	5 AT NC STATE, 9/29/23
TACKLES FOR LOSS	
SACKS	1.0, FIVE TIMES
FUMBLE RECOVERIES	1, THREE TIMES
INTERCEPTIONS	1 AT GEORGIA TECH, 9/1/23



45 DUANE RTIN TE • 6-2 • 260 • SR

LAURENS, S.C. LAURENS DISTRICT 55

GAME BY GAME STATISTICS

OPPONENT	NO	YARDS	TD	AVG	LONG
AUSTIN PEAY	0	0	0	0.0	0
JACKSONVILLE STATE	1	6	0	6,0	6
GEORGIA TECH					
NOTRE DAME					
SMU					
VIRGINIA					
MIAMI					
BOSTON COLLEGE					
CLEMSON					
STANFORD					
PITT					
KENTUCKY					

..... **CAREER STATISTICS**

YEAR	GP	NO	YARDS	TD	AVG	LONG
2020	3	2	27	0	13.5	25
2021	11	1	8	0	8.0	8
2022	13	1	22	0	22.0	22
2023	13	2	27	0	13.5	19
2024	2	1	6	0	6.0	6
TOTALS	42	7	90	0	12.9	25

CAREER HIGHS

RECEPTIONS	
RECEIVING YARDS	
LONG RECEPTION	



THOR 50 GRIFFITH DL • 6-2 • 320 • R-SR PORTSMOUTH, N.H.

PORTSMOUTH | HARVARD

GAME BY GAME STATISTICS OPPONENT SACKS FF FR INT PBU U-A-T TFL AUSTIN PEAY 1-0-1 1.0 1.0 0 0 0 0 JACKSONVILLE STATE 1-0-1 0.0 0.0 0 0 0 0 GEORGIA TECH NOTRE DAME SMU VIRGINIA MIAMI **BOSTON COLLEGE** CLEMSON STANFORD PITT KENTUCKY

CAREER STATISTICS

YEAR	GP	U-A-T	TFL	SACKS	FF	FR	INT	PBU	
2021*	10	15-16-31	10.5	5.0	1	0	0	0	
2022*	10	24-22-46	12.0	5.0	0	0	0	0	
2023*	10	25-30-55	11.0	3.5	1	0	0	0	
2024	2	2-0-2	1.0	1.0	0	0	0	0	
TOTALS	32	66-68-134	34.5	14.5	2	0	0	0	
* AT HAR\	* AT HARVARD								

CAREER HIGHS

.....

.

TACKLES	10 VS. PENN, 11/11/23
TACKLES FOR LOSS	4.0 VS. MERRIMACK, 9/16/22
SACKS	
FORCED FUMBLES	1, TWO TIMES



GAME BY GAME STATISTICS OPPONENT NO YARDS TD AVG LONG AUSTIN PEAY 0 0 0.0 0 0 JACKSONVILLE STATE -DNP-GEORGIA TECH NOTRE DAME SMU VIRGINIA MIAMI **BOSTON COLLEGE** CLEMSON STANFORD PITT KENTUCKY

..... **CAREER STATISTICS**

YEAR	GP	NO	YARDS	TD	AVG	LONG
2024	1	0	0	0	0.0	0
TOTALS	1	0	0	0	0.0	0



81 CATAURUS

WR • 5-10 • 180 • R-FR MIAMI, FLA. MIAMI CENTRAL

GAME BY GAME STATISTICS

OPPONENT	NO	YARDS	TD	AVG	LONG
AUSTIN PEAY	1	6	0	6.0	6
JACKSONVILLE STATE	1	51	0	51.0	51
GEORGIA TECH					
NOTRE DAME					
SMU					
VIRGINIA					
MIAMI					
BOSTON COLLEGE					
CLEMSON					
STANFORD					
PITT					
KENTUCKY					

CAREER STATISTICS

YEAR	GP	NO	YARDS	TD	AVG	LONG
2023	2	1	11	0	11.0	11
2024	2	2	57	0	28.5	51
TOTALS	4	3	68	0	22.7	51

CAREER HIGHS

RECEPTIONS	1, THREE TIMES
RECEIVING YARDS	
LONG RECEPTION	



MARK 83 REDMAN TE • 6-5 • 255 • R-SR

NEWPORT BEACH, CALIF. CORONA DEL MAR | SAN DIEGO STATE

GAME BY GAME STATISTICS

OPPONENT	NO	YARDS	TD	AVG	LONG
AUSTIN PEAY	1	21	1	21.0	21
JACKSONVILLE STATE	1	12	1	12.0	12
GEORGIA TECH					
NOTRE DAME					
SMU					
VIRGINIA					
MIAMI					
BOSTON COLLEGE					
CLEMSON					
STANFORD					
PITT					
KENTUCKY					

CAREER STATISTICS

YEAR	GP	NO	YARDS	TD	AVG	LONG
2020*	4	0	0	0	0.0	0
2021*	12	1	5	0	5.0	5
2022 ^	13	21	233	2	11.1	28
2023 ^	12	38	408	3	10.7	29
2024	2	2	33	2	16.5	21
TOTALS	43	62	679	7	11.0	29
* AT WASHIN	NGTON					

^ AT SAN DIEGO STATE

CAREER HIGHS

RECEPTIONS	
RECEIVING YARDS	77 AT OREGON STATE, 9/16/23
RECEIVING TOUCHDOWNS	
LONG RECEPTION	29 AT OREGON STATE, 9/16/23

.....



GAME BY GAME STATISTICS

OPPONENT	NO	YARDS	TD	AVG	LONG
AUSTIN PEAY	1	5	0	5.0	5
JACKSONVILLE STATE	2	28	0	14.0	19
GEORGIA TECH					
NOTRE DAME					
SMU					
VIRGINIA					
MIAMI					
BOSTON COLLEGE					
CLEMSON					
STANFORD					
PITT					
KENTUCKY					

CAREER STATISTICS

YEAR	GP	NO	YARDS	TD	AVG	LONG	
2020*	9	0	0	0	0.0	0	
2021*	13	14	195	3 1	13.9	31	
2022*	13	0	0	0	0.0	0	
2023*	12	4	98	0	24.5	55	
2024	2	3	33	0	11.0	19	
TOTALS	49	21	326	3	15.5	55	

.....

CAREER HIGHS

RECEPTIONS	
RECEIVING YARDS	
RECEIVING TOUCHDOWNS	
LONG RECEPTION	

.....



85 NATE KURISKY

TE • 6-3 • 240 • R-SO WASHINGTON, D.C. GONZAGA

GAME BY GAME STATISTICS

UAIVIE DI UAIVIE J									
OPPONENT	NO	YARDS	TD	AVG	LONG				
AUSTIN PEAY	0	0	0	0.0	0				
JACKSONVILLE STATE	2	17	0	8.5	14				
GEORGIA TECH									
NOTRE DAME									
SMU									
VIRGINIA									
MIAMI									
BOSTON COLLEGE									
CLEMSON									
STANFORD									
PITT									
KENTUCKY									

CAREER STATISTICS

.....

YEAR	GP	NO	YARDS	TD	AVG	LONG
2022	2	0	0	0	0.0	0
2023	14	18	141	2	7.8	23
2024	2	2	17	0	8.5	14
TOTALS	18	20	158	2	7.9	23

.....

CAREER HIGHS

RECEPTIONS	5 AT MIAMI, 11/18/23
RECEIVING YARDS	
RECEIVING TOUCHDOWNS	1, TWO TIMES
LONG RECEPTION	23 AT MIAMI, 11/18/23



OPPONENT

AUSTIN PEAY

GEORGIA TECH NOTRE DAME SMU VIRGINIA MIAMI BOSTON COLLEGE CLEMSON STANFORD PITT KENTUCKY

JACKSONVILLE STATE

GAME BY GAME STATISTICS

88 JALEEL SKINNER TE • 6-5 • 225 • SO GREER, S.C.

IMG ACADEMY | MIAMI

TD

0

0

AVG

4.0

0.0

AVG

14.3

9.0

4.0

12.9

TD

1

0

0

1

LONG

30

9

4

30

LONG

4

0

YARDS

4

0

NO

1

0

.....

NO

9

1

1

11

YARDS

129

9

4

142

CAREER STATISTICS

GP

9

2

2

13

YEAR

2022*

2023*

2024

TOTALS

* AT MIAMI

RECEPTIONS..

CAREER HIGHS

RECEIVING YARDS

LONG RECEPTION



90 RENE KONGA DL • 6-4 • 290 • R-SR OTTAWA, ONTARIO **COLONEL THE SECONDARY | RUTGERS**

GAME BY GAME STATISTICS

OPPONENT	U-A-T	TFL	SACKS	FF	FR	INT	PBU
AUSTIN PEAY	2-0-2	0.0	0.0	0	0	0	0
JACKSONVILLE STATE	1-0-1	0.0	0.0	0	0	0	0
GEORGIA TECH							
NOTRE DAME							
SMU							
VIRGINIA							
MIAMI							
BOSTON COLLEGE							
CLEMSON							
STANFORD							
PITT							
KENTUCKY							

CAREER STATISTICS

YEAR	GP	U-A-T	TFL	SACKS	FF	FR	INT	PBU		
2021*	2	1-0-1	0.0	0.0	0	0	0	0		
2022*	9	2-3-5	1.0	1.0	0	0	0	2		
2023*	10	5-3-8	2.0	1.0	1	0	0	0		
2024	2	2-0-2	0.0	0.0	0	0	0	0		
TOTALS	23	10-6-16	3.0	2.0	1	0	0	2		
* AT RUTG	* AT RUTGERS									

.....

CAREER HIGHS

TACKLES	
TACKLES FOR LOSS	
SACKS	
FORCED FUMBLES	
PASS BREAKUPS	

.....



JARED 93 NAWSON DL • 6-2 • 305 • R-JR

COLLIERVILLE, TENN. COLLIERVILLE

GAME BY GAME STATISTICS

OPPONENT	U-A-T	TFL	SACKS	FF	FR	INT	PBU
AUSTIN PEAY	1-0-1	1.0	1.0	0	0	0	0
JACKSONVILLE STATE	4-3-7	2.0	1.0	0	0	0	0
GEORGIA TECH							
NOTRE DAME							
SMU							
VIRGINIA							
MIAMI							
BOSTON COLLEGE							
CLEMSON							
STANFORD							
PITT							
KENTUCKY							

CAREER STATISTICS

.....

YEAR	GP	U-A-T	TFL	SACKS	FF	FR	INT	PBU
2020	1	0-0-0	0.0	0.0	0	0	0	0
2021	5	1-1-2	0.0	0.0	0	0	0	0
2022	11	10-6-16	3.0	2.5	1	0	0	0
2023	11	7-7-14	4.0	2.5	0	0	0	1
2024	2	5-3-8	3.0	2.0	0	0	0	0
TOTALS	30	23-17-40	10.0	7.0	1	0	0	1

CAREER HIGHS

TACKLES	
TACKLES FOR LOSS	
SACKS	
FORCED FUMBLES	
PASS BREAKUPS	1 VS. USC, 12/27/23



OPPONENT

AUSTIN PEAY

GEORGIA TECH NOTRE DAME SMU VIRGINIA MIAMI BOSTON COLLEGE CLEMSON STANFORD PITT KENTUCKY

JACKSONVILLE STATE

GAME BY GAME STATISTICS

94 JORDAN GIIERAD DL • 6-2 • 295 • R-SR

U-A-T TFL SACKS FF FR INT PBU

-DNP-

-DNP-

VALRICO, FLA. **BLOOMINGDALE | FIU**



GAME BY GAME STATISTICS

OPPONENT	U-A-T	TFL	SACKS	FF	FR	INT	PBU
AUSTIN PEAY	1-1-2	0.0	0.0	0	0	0	0
JACKSONVILLE STATE	0-0-0	0.0	0.0	0	0	0	0
GEORGIA TECH							
NOTRE DAME							
SMU							
VIRGINIA							
MIAMI							
BOSTON COLLEGE							
CLEMSON							
STANFORD							
PITT							
KENTUCKY							
					_		

CAREER STATISTICS

YEAR	GP	U-A-T	TFL	SACKS	FF	FR	INT	PBU
2023	4	2-0-2	0.0	0.0	0	0	0	0
2024	1	1-1-2	0.0	0.0	0	0	0	0
TOTALS	5	3-1-4	0.0	0.0	0	0	0	0

.....

CAREER HIGHS

CAREER HIGHS

CAREER STATISTICS

GP

5

11

12

1

28

YEAR

2021*

2022*

2023*

2024

TOTALS

* AT FIU

TACKLES	
TACKLES FOR LOSS	
SACKS	
FORCED FUMBLES	

TFL SACKS

0.0 0 0 0 0

3.0 0 0 0 0

0.0 0 0 0 0

5.0 1 0 0 0

0.5

5.5

7.0 2.0 1 0 0 0

0.0

13.0

FF

FR INT

PBU

.....

U-A-T

3-8-11

16-18-34

21-17-38

0-0-0

40-43-83



GAME BY GAME STATISTICS

UNIVE DI UNIVE J	IAII9I	169					
OPPONENT	U-A-T	TFL	SACKS	FF	FR	INT	PBU
AUSTIN PEAY	0-1-1	0.5	0.0	0	0	0	0
JACKSONVILLE STATE	0-3-3	0.0	0.0	0	0	0	0
GEORGIA TECH							
NOTRE DAME							
SMU							
VIRGINIA							
MIAMI							
BOSTON COLLEGE							
CLEMSON							
STANFORD							
PITT							
KENTUCKY							

CAREER STATISTICS

YEAR	GP	U-A-T	TFL	SACKS	FF	FR	INT	PBU
2020	7	2-3-5	1.0	0.0	0	0	0	0
2021	8	3-6-9	0.5	0.0	0	0	0	0
2022	13	10-16-26	4.5	2.0	0	1	0	0
2023	14	8-12-20	4.0	2.0	1	0	0	0
2024	2	0-4-4	0.5	0.0	0	0	0	0
TOTALS	44	23-41-64	10.5	4.0	1	1	0	0

.....

CAREER HIGHS

TACKLES	
TACKLES FOR LOSS	1.O, SEVEN TIMES
SACKS	1.0, THREE TIMES
FORCED FUMBLES	1 AT GEORGIA TECH, 9/1/23
PASS BREAKUPS	1 AT VIRGINIA, 10/8/22