ORGIA TEC

129TH SEASON ● 34 NCAA REGIONAL APPEARANCES ● 3 COLLEGE WORLD SERIES APPEARANCES ● 9 ACC CHAMPIONSHIPS

2024 Official Game Notes | RamblinWreck.com | Contact: Andrew Clausen • aclausen@athletics.gatech.edu • (678) 764-0867

GEORGIA TECH BY THE NUMBERS

Overall Record	28-18
ACC Record	12-12
at Mac Nease Baseball Park	20-8
Road Games	8-9
Neutral Site Games	0-1
Streak	L2
Last 10 Games	6-4

2024 SCHEDULE / RESULTS

DATE	OPPONENT	TV	TIME/RESULT
FEB. 16	RADFORD	ACCNX	W, 21-8
FEB. 17	RADFORD	ACCNX	W, 7-3
FEB. 18	RADFORD	ACCNX	W, 6-3
Feb. 20	@Georgia Southern	ESPN+	W, 7-4
FEB. 23	CORNELL	ACCNX	W, 9-6
FEB. 24	CORNELL	ACCNX	W, 12-2
FEB. 25	CORNELL	ACCNX	L, 11-4
FEB. 27	GEORGIA STATE	ACCNX	W, 10-0
MARCH 1	GEORGIA	ACCNX	CCL'D
March 2	@Georgia	SECN+	L, 3-1
MARCH 3	VS. GEORGIA^	N/A	L, 11-9
MARCH 5	NORTHEASTERN	ACCNX	L, 7-0
MARCH 8	YOUNGSTOWN STATE	ACCNX	W, 15-5 (8)
MARCH 9	YOUNGSTOWN STATE [1]	ACCNX	W, 16-6 (8)
MARCH 9	YOUNGSTOWN STATE [2]	ACCNX	W, 17-7 (7)
MARCH 10		ACCNX	W, 18-2 (7)
March 12	@Mercer #13 NC STATE*	ESPN+ ACCNX	W, 9-5
	#13 NC STATE*	ACCNX	W, 9-5 W, 8-7
	#13 NC STATE*	ACCNX	W, 15-5 (7)
March 19	@Georgia State	ESPN+	W, 6-4
March 22	@#20 North Carolina*	ACCNX	L, 5-4
March 23	@#20 North Carolina*	ACCNX	L, 11-5
March 24	@#20 North Carolina*	ACCN	L, 9-2
March 26	@Kennesaw State	ESPN+	PPD
MARCH 28		ACCNX	L, 10-3
MARCH 29	BOSTON COLLEGE*	ACCNX	L, 5-3 (10)
MARCH 30	BOSTON COLLEGE*	ACCNX	L, 16-7
APRIL 2	PRESBYTERIAN	ACCNX	W, 9-8 (10)
April 5	@Pitt*	ACCNX	W, 6-3
April 6	@Pitt*	ACCNX	L, 3-2
April 7	@Pitt*	ACCN	W, 7-4
APRIL 9	GEORGIA SOUTHERN	ACCNX	W, 5-4
APRIL 12	#16 VIRGINIA TECH*	ACCNX	L, 11-1
APRIL 13	#16 VIRGINIA TECH*	ACCNX	W, 19-0
APRIL 14	#16 VIRGINIA TECH*	ACCNX	W, 11-7
April 16	@Auburn	SECN	L, 12-8
April 19	@#10 Virginia*	ACCNX	W, 13-2 (8)
April 20	@#10 Virginia*	ACCNX	L, 8-7 (11)
April 21 APRIL 23	@#10 Virginia* KENNESAW STATE	ACCNX ACCNX	W, 17-12 W, 13-2 (7)
APRIL 25 APRIL 26	MIAMI*	ACCNX	vv, 13-2 (7) L, 6-4
APRIL 27	MIAMI*	ACCNX	W, 9-4
APRIL 28	MIAMI*	ACCNX	W, 17-1 (7)
May 3	@#4 Clemson* (DH-1)	ACCNX	L. 11-4
May 3	@#4 Clemson* (DH-2)	ACCNX	W, 14-12
May 5	@#4 Clemson*	ACCNX	L. 9-3
MAY 7	AUBURN	ACCN	L, 7-2
MAY 10	#9 DUKE*	ACCNX	6 PM
MAY 11	#9 DUKE*	ACCNX	4 PM
MAY 12	#9 DUKE*	ACCNX	1 PM
MAY 14	MERCER	ACCNX	6 PM
May 16	@#8 Florida State*	ACCNX	6 PM
May 17	@#8 Florida State*	ACCNX	6 PM
May 18	@#8 Florida State*	ACCNX	1 PM
May 21-26	2024 ACC Baseball Cham	pionship	0 (0 5:15

Home Games = Gold all caps * ACC games ^ Lawrenceville, Ga. (Coolray Field)

@ ACC Tournament (Charlotte, N.C.)

Ranks for past/current games = highest ranking at time of game

MAY 10-12 VS. DUKE | ATLANTA, GA.



GEORGIA TECH YELLOW JACKETS

Record	28-18 (12-12 ACC)
Ranking	rv (Coaches, NCBWA)
Last Season	30-27 (12-18 ACC)
Head Coach	Danny Hall
Career Record 1	,406-767-1 (37th season)
Record at GT1	1.198-651-1 (31st season)



DUKE BLUE DEVILS

Record	33-14 (14-10 ACC)
Ranking	No. 9 (D1)
Last Season	39-24 (16-13 ACC)
Head Coach	Chris Pollard
Career Record 75	57-587-3 (25th season)
Record at Duke	372-269 (12th season)

MATCHUPS AT A GLANCE

IAI UIIUI 3 AI	AULANUL				
DUKE	OFFENSE	GT	DUKE	PITCHING/DEF.	GT
.316	Batting	310	4.19	ERA	5.96
.549	Slugging	529	410.1	P	394.1
				CGs	
101	Doubles	98	10	Saves	7
8	Triples	5	2.36	K/BB	2.21
88	Home Runs	79	.210	OBA	274
234	Walks	291	34	Errors	34
41-54	SB-SBA	61-65	12	Double Plays	25

PROBABLE PITCHERS

FRI: GT RHP Aeden Fianteri (Jr., 5-2, 5.31 ERA) vs. Duke LHP Jonathan Santucci (Jr., 6-1, 3.54 ERA) SAT: GT LHP Cam Jones (Jr., 3-1, 4.70 ERA) vs. Duke LHP Kvle Johnson (Fr., 3-1, 3.29 ERA) SUN: GT RHP Tate McKee (Jr., 3-0, 5.23 ERA) vs. Duke TBD

GAME COVERAGE

Date	TV/Stream	Play-by-Play	Analyst	Radio	PxP/Analyst
May 10	ACC Network Extra	Andy Demetra	Bobby Moranda	91.1 FM/GT App	Wiley Ballard
May 11	ACC Network Extra	Andy Demetra	Bobby Moranda	91.1 FM/GT App	Wiley Ballard
May 12	ACC Network Extra	Andy Demetra	Dusty Isaacs	91.1 FM/GT App	Wiley Ballard
	Live Stats - buzz.gt	/BSB-Stats24	Twitter - @GTBas	eball I #WreckHavoc	x #StingEm

TOP STORYLINES

- Georgia Tech baseball continues its final homestand on May-10 when it hosts No. 9 Duke at Mac Nease Baseball Park at Russ Chandler Stadium.
- Duke is Tech's eighth-most common opponent as the Jackets and Blue Devils have squared off 139 times dating back to 1903 with Tech holding a 99-40 lead.
- Tech's final three weeks of the season are rated as the toughest in the ACC and fourth-toughest in all of Division I as those opponents have a combined .712 winning percentage (337-136).
- Tech has taken four of its last five ACC series.
- Tech has already beaten then-No. 16 Virginia Tech and No. 10 Virginia, while it took one game against then-No. 4 Clemson, but still has No. 9 Duke and No. 8 FSU to go.
- Tech currently holds 13 wins against Quad 1 and 2 teams with only Clemson, Virginia, North Carolina and Duke having more among ACC teams .500 in the league.

- Freshman phenom **Drew Burress** continues to lead the pack, hitting a team-best .375 for the season (.370 in ACC play) with 14 doubles and 21 home runs, breaking the program's freshman record vs. Miami.
- Burress' sights now turn to the single-season GT record of 26 (Kevin Parada, 2022) and the ACC/NCAA freshman record of 27 (Tommy White, NC State).
- Burress still leads ACC freshmen in a whopping 10 categories and leads all freshmen nationally in six.
- Tech hit nine home runs against then-No. 4 Clemson last weekend, but none more important than Mike Becchetti's go-ahead, two-run homer in the top of the ninth.
- Becchetti is hitting .304 on the season, including .444 in his last 10 games.
- Friday night's starter Aeden Finateri is fifth in the ACC in strikeout-to-walk ratio at 4.57.



2024 QUICK FACTS

GENERAL INFORMATION

SchoolGeorgia	Institute of Technology (Georgia Tech)
Location	Atlanta, Ga. 30332
Enrollment	45,295
Founded	1885
Nickname	Yellow Jackets, Ramblin' Wreck
Mascot	"Buzz" the Yellow Jacket
Official Colors	Tech Gold and White
Conference	Atlantic Coast Conference (ACC)
President	Dr. Angel Cabrera
Faculty Athletic Represent	ativeDr. Jenna Jordan
Director of Athletics	J Batt
Website	www.RamblinWreck.com

BASEBALL STAFF (up to date records)

Dito-Dita- Other (ap to date 1000)	doj
Head Coach	Danny Hall (31st season)
Alma Mater, Year	Miami-Ohio, 1977
Office Phone	(404) 894-5471
Associate Head Coach / Recruiting	James Ramsey (6th year)
Alma Mater, Year	Florida State, 2012
Assistant Coach/Pitching	Matt Taylor (1st year)
Alma Mater, Year	Columbus State, 2017
Assistant Coach/Catchers	Zeke Pinkham (4th year)
Alma Mater, Year	Louisville, 2019
Director of Baseball Operations	Tyler Gibson
Strength and Conditioning	Steve Tamborra
Athletic Trainer	Paul Wolkoff
Equipment Manager	Bill Shackelford

HISTORICAL INFORMATION (up to date records)

Record Since 1895	2,638-1,695-27 (.609)
Record at Mac Nease Baseball Park (19	985-present) 1,031-339-1 (.755)
ACC Regular Season Record (1980-p	present) 605-458-2 (.571)
ACC Regular Season Championsh	ips (Divisional)9
1987, 1993, 1997, 2000, 200	04, 2005, (2011, 2019, 2021)

1994 (2nd), 2002 (T-5th), 2006 (T-7th)

College World Series Record......4-5 (.444)

STADIUM INFORMATION

Name:Mac Ne	ase Baseball Park at Russ Chandler Stadium
Year Opened	1985
Last Renovated	2020-21
Capacity	3,194
Dimensions	329-382-390-350-334
Fence Height	10 feet
AddressFo	wler Street & Fifth Street, Atlanta, Ga. 30332

2024 TEAM INFORMATION

Lettermen Returning	16
Starting Position Player	1
Starting Pitchers	1
Newcomers	26

2023 YEAR IN REVIEW

Overall Record	30-27
ACC Record	12-18
ACC Finish	Sixth - Coastal
ACC Tournament	0-2
Final Ranking	N/A

- Georgia Tech has made three out of the last four NCAA Regionals, snapping a three-year streak last season.
- Tech has finished .500 or better in the ACC three of the last four seasons, snapping a three-year streak last season.

NCAA TOURNAMENT RESUME

- Standing at .500 (12-12) in the Atlantic Coast Conference and with 28 wins on the season, Georgia Tech holds its postseason aspirations in its hands.
- With its thrilling Game 2 win over then-No. 4 Clemson, Tech vaulted to 46 in RPI.
- Tech currently holds 13 wins against Quad 1 and 2 teams.
- Only Clemson, Virginia, North Carolina and Duke have more Q1-2 wins with a .500 record in the league.

QUADRANT 1 AND 2 WINS - ACC

Pro	gram (RPI)	Q1	Q2	Total
1.	Clemson (4)	13	8	21
2.	Virginia (12) North Carolina (6)	7	9	16
3.	North Carolina (6)	6	8	14
	Duke (22)	10	4	14
	Boston College (76)	8	6	14
6.	Georgia Tech (46)	6	7	13
	Louisville (57)	7	6	13
8.	Wake Forest (11)	8	4	12
9.	Florida State (7)	7	3	10
	NC State (11)	7	3	10
	Virginia Tech (38)	5	5	10
12.	Miami (Fla.) (84)	8	1	9
13.	Pitt (99)	5	2	7
14.	Notre Dame (52)	2	3	5
				5

RECRUITING SUCCESS

- Georgia Tech is looking to take full advantage of a string of some of the top recruiting classes in Tech history.
- With four straight top-10 classes and the first coming of junior eligibility this season, the mix of youth and experienced, both from transfers and homegrown talent will make for an anticipated season.

JACKETS FROM 2023 NO. 5 RECRUITING CLASS

Name	Hometown	Position
Drew Burress	Houston County, Ga.	OF
Nathanael Coupet	Boynton Beach, Fla.	С
Petey Craska	Gibsonia, Pa.	INF
Brett Denby	New Albany, Ind.	INF
Michael Graziano	Marco Island, Fla.	OF
Ryan Jaros	Bayonne, N.J.	INF
Carson Kerce	Marietta, Ga.	INF
Michal Kovala	Ostrava, Czech Republic	RHP
Vahn Lackey	Suwanee, Ga.	С
Tate McKee	Kennesaw, Ga.	RHP
Tyler Neises	Dalton, Ga.	INF
Jackson Sobel	Charleston, S.C.	LHP

JACKETS FROM 2022 NO. 3 RECRUITING CLASS

Name	Hometown	Position
Parker Brosius	Suwanee, Ga.	0F
Jackson Gaspard	Flowery Branch, Ga.	UTL/RHP
Tyler Minnick	Marietta, Ga.	С
Demitri Diamant	Las Vegas, Nev.	INF/RHP
Riley Stanford	Gainesville, Ga.	OF/RHP
Nico Senese	Senoia, Ga.	INF
Carsten Sabathia	Alpine, N.J.	INF
Caden Gaudette	Alpharetta, Ga.	RHP
Aidan Jolley	Acworth, Ga.	С
Carson Ballard	Alpharetta, Ga.	RHP

JACKETS FROM 2021 NO. 8 RECRUITING CLASS

Name	Hometown	Position
Dawson Brown	Macon, Ga.	RHP

JACKETS FROM 2020 NO. 4 RECRUITING CLASS

Name	Hometown	Position	
John Giesler	Marietta, Ga.	INF	
Ben King	Calhoun, Ga.	LHP	

CARDIAC JACKETS

- Georgia Tech baseball has been in for exciting baseball since 2019, posting a 31-20 record in one-run games.
- Since 2002, Tech has posted a nearly 60-percent win percentage in one-run games (.583).

GT BASEBALL RECORD IN ONE-RUN GAMES

- SINCE 2002

OHIOL LOUL		
Year	Record	Pct.
2024	3-3	.500
2023	4-6	.400
2022	6-3	.667
2021	8-4	.667
2020	2-2	.500
2019	10-5	.667
2018	4-5	.444
2017	3-9	.250
2016	8-5	.615
2015	9-3	.750
2014	8-10	.444
2013	8-6	.571
2012	9-7	.563
2011	5-5	.500
2010	5-2	.714
2009	7-3	.700
2008	9-4	.692
2007	5-5	.500
2006	9-6	.600
2005	9-9	.500
2004	10-5	.667
2003	7-4	.636
2002	10-3	.769
TOTAL	156-112	.582

• Tech is also 48-33 (.600) in games decided by two runs or less since 2019.

IT STARTS AT HOME...

- Since 1985, Tech has won a whopping .755 percent of its games at home (1,029-335-1).
- In 28 home games in 2024, Tech has hit .335 with 69 doubles, four triples and 55 home runs for 251 RBI.
- In 30 home games last season, Tech was 23-7 and hit a blistering .357 with 86 doubles, 10 triples and 63 home runs
- \bullet Since 2002, Tech has only hit below .300 at home in two full season 2017 and 2021.

CHASE FOR 1,400 WINS

ABCA Hall of Famer **Danny Hall** became the 11th NCAA Division I coach all-time to real the 1,400 career win mark on April 14 when Tech defeated then-No. 16 Virginia Tech, 11-7.

ALL-TIME WINNINGEST COACHES -- DIVISION I

Rk.	Coach	Wins
1.	Mike Martin	2,029
2. 3. 4. 5. 6.	Augie Garrido	1,975
3.	Gene Stephenson	1,768
4.	Mark Marquess	1,627
5.	Jim Morris	1,594
6.	Larry Hays	1,508
7. 8.	Paul Mainieri	1,505
8.	Mike Fox	1,487
9.	Chuck Hartman	1,444
10.	Cliff Gustafson	1,427
11.	Danny Hall*	1,406
12.	Keith Guttin*	1,392
13.	John Anderson*	1,386
14.	Ron Polk	1,373
15.	Gary Gilmore*	1,363
*Activo	ly coaching	

• In addition to his career-win milestone, Coach Hall is also two wins away from reaching 1,200 wins at Georgia Tech, currently standing at 1,198.

OFFENSE

- Georgia Tech baseball will once again look to revamp its offense after losing most of its lineup to professional baseball last season.
- Though its early, Tech's new-look offense looks to keep pace with years prior.

GEORGIA TECH — 2024 NAT'L/ACC RANKS

Category	No.	D1 Rank	ACC Rank
Base on Balls	291	10th	2nd
On-Base Percentage	.426	13th	2nd
Batting Average	.310	23rd	6th
Doubles	98	55th	6th
Scoring	8.5	28th	7th
Slugging Percentage	.529	25th	7th
Runs	393	34th	8th
Home Runs/Game	1.72	33rd	8th
Home Runs	79	36th	8th

• Tech hit a .262 cold spell offensively (4.9 runs/game), but has righted the ship of late, but the month of April wound up being one of its hottest on record.

GEORGIA TECH — APRIL 2024 ACC RANKS

UEUNUIA TEUN — APNIL 2024 AUG NANKS				
Category	No.	ACC Rank		
Runs/Game	9.3	1st		
On-Base Percentage	.436	1st		
Strikeouts	106	1st		
RBI/Game	8.8	1st		
Batting Average	.335	2nd		
Runs Scored	148	2nd		
Runs Batted In	141	2nd		
Doubles	41	2nd		
Walks	89	2nd		
Hits/Game	11.6	2nd		
Doubles/Game	2.6	2nd		
Slugging Percentage	.543	3rd		
Hits	186	3rd		

• Last season, Tech finished in the top 15 nationally in five offensive categories.

GEORGIA TECH — 2023 FINAL NAT'L/ACC RANKS

Category	No.	D1 Rank	ACC Rank
Doubles/Game	2.49	3rd	2nd
Average	.323	4th	2nd
Doubles	142	10th	2nd
Slugging percentage	.538	11th	1st
On-base percentage	.416	15th	3rd

• The last two years have seen Tech's offense become its calling card as 2022 featured an even more potent threat.

GEORGIA TECH — 2022 FINAL NAT'L/ACC RANKS

acollain icoli	LULL I MAL MAI LIAGO MAMMO			
Category	No.	D1 Rank	ACC Rank	
Runs per game	9.4	3rd	1st	
Average	.327	1st	1st	
On-base percentage	.419	6th	2nd	
Slugging percentage	.551	5th	2nd	
Home runs	115	10th	3rd	

- In 2023, Tech also set the program record for most triples in a single game on Feb. 17 vs. Miami (Ohio) with four.
- Tech also tied the program record for most doubles in a single game on March 14 vs. No. 18 Auburn with eight hitting six in the third inning alone.
- As Tech looked to revamp its roster, it gained more OPS points than any Power 5 team through the portal this offseason (min. 5 transfers).

TOP 10 OPS GAINED ON D1 TRANSFERS TO POWER 5 SCHOOLS

_		
Rk	. School	0PS
1.	Georgia Tech	+.244
2.	TCU	+.243
3.	Oklahoma	+.235
4.	Texas Tech	+.194
5.	Washington State	+.152
6.	Baylor	+.130
7.	Kansas State	+.084
8.	Texas A&M	+.079
9.	Georgia	+.050
10.	. Missouri	+.042

- Tech looked true to form in again being one of the top powerhouse offenses in the ACC on Opening Weekend, setting the school record for runs scored on Opening Day (21).
- Part of the season-opening onslaught was seven home runs for Tech, the most in a single game for the first time since 2009.

MOST HOME RUNS, SINGLE GAME -- GT HISTORY (SINCE 2000)

(0	OE 2000,		
Rk.	HRs	Opponent	Date
1.	8	at Mercer	April 22, 2008
2.	7	vs. Radford	Feb. 16, 2024
	7	vs. Presbyterian	May 3, 2009
	7	vs. Alabama St.	March 26, 2008

INFIELDERS

- The veteran on the team and the lone returning position player from the end of last season, **John Giesler** will be looked after a terrific junior campaign.
- Giesler started the season at third base and looked good at the plate, finishing with three hits on Opening Weekend two doubles and a triple.
- Giesler returned to the lineup against Boston College after not having played due to injury since Feb. 25 against Cornell.
- As he's looked to regain his footing after missing a chunk of the season, Giesler showed signs at Pitt, hitting his second home run of the season in the crucial rubber match.
- Giesler was once again looking his old self on Tuesday against Georgia Southern (April 10), mashing a go-ahead three-run homer in the sixth to give Tech the win.
- Giesler continues to provide the key hit when Tech needs it, mashing a go-ahead, three-run homer in the sixth to clinch the series against then-No. 16 Virginia Tech.
- He went 2-for-3 with the walk-off run rule of Kennesaw State on April 23.
- Giesler continued his red hot hitting against Miami (Fla.) launching two home runs in the Sunday rout to clinch the series.
- Giesler is the second-best returning ACC hitter in conference games by OPS behind Wake Forest's Nick Kurtz.
- Last season, Giesler hit .333 in 47 games and 41 starts, recording 52 hits, 13 doubles, two triples and eight home runs, also driving in 37 runs. He reached base at a .422 clip in 2023.
- Playing first base Opening Weekend was transfer **Cam Jones** from Georgia State.

JACKETS IN THE POLLS

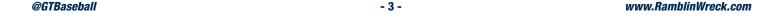
		<u> </u>			
WEEK	BA	USA	NCBWA	D1	PG
Preseason	-	-	-	-	-
Feb. 19	-	rv	-	-	-
Feb. 26	-	rv	rv	-	-
Mar. 5	-	-	rv	-	-
Mar. 12	-	-	rv	-	-
Mar. 19	-	rv	rv	-	-
Mar. 26	-	-	-	-	-
Apr. 4	-	-	-	-	-
Apr. 11	-	-	-	-	-
Apr. 18	-	-	-	-	-
Apr. 25	-	rv	rv	-	-
May 1	-	rv	rv	-	-
May 8	-	rv	rv	-	-
May 15	-	-	-	-	-
May 22	-	-	-	-	-
May 29	-	-	-	-	-

BA = Baseball America, USA = USA Today,

NCBWA = NCBWA, D1= D1Baseball.com, PG = Perfect Game

N/A = poll not out before release of notes

ry = receiving votes





OFFENSE

- Jones showed why he was a two-way star in the Sun Belt against Ga. Southern (Feb. 20), going 2-for-5 at the plate and getting the win on the mound, pitching the final 3.2 innings scoreless and striking out a career-high eight batters.
- He went 3-for-4 with two RBI on the road at Auburn on April 16.
- Jones was also on fire at then-No. 10 Virginia, recording two hits in each of the three games, including a mammoth grand slam in Game 1.
- Jones was sensational, putting on one of the top two-way performances of the year on Saturday vs. Miami (Fla.), pitching a 9.0 inning complete game, while also hitting 4-for-5 at the plate with two doubles.
- On the season, Jones is hitting .330 with 58 hits, 11 doubles and three home runs.
- In 24 games against the ACC, Jones is hitting .316 with 30 hits, four doubles and a home run for 12 RBI.
- Jones had a 18-game hitting streak snapped at then-No. 20 North Carolina, and has hit in 34 of the last 36.
- Jones had his 31-game reached base streak broken on Friday against then-No. 16 Virginia Tech.
- He's also third in the ACC and 31ar nationally with 23 stolen bases.
- He was named the John Olerud Two-Way Player of the Week after Miami (Fla.) as well as named to the Olerud Award watch list.
- Jones was the 2022 John Olerud Award runner up who was named first-team all-Sun Belt three times with the Panthers.
- For his career in Panthersville, Jones hit .341 with 75 RBI and 106 runs and finished second in program history with 50 career stolen bases.
- On the opposite corner, one of the leading contenders for third base has been true freshman **Ryan Jaros**.
- Jaros started two games against Georgia (March 2-3) and has a .333 average in his limited action. On Sunday at Coolray Field, He went 2-for-4 with a double and two RBI.
- He hit his first home run on Sunday against Boston College a two-run shot.
- Jaros had his biggest hit of the season on Tuesday against Presbyterian, smacking an RBI single up the middle with two outs to keep the ninth-inning rally alive.
- Jaros has continued to take advantage of his chances, getting the start on Sunday at Pitt (April 7) and going 3-for-4 with two doubles.
- In 25 games and 11 starts, Jaros is hitting a hot .343 with 12 hits, four doubles and a home run.
- Perhaps even more impressive is that he's hit .368 in 10 ACC games, going 7-for-19 with three doubles and a homer.

- Jaros was an all-state New Jersey high school third baseman, displaying terrific defensive skill with a solid offensive package.
- He finished his prep career with 100 career hits in 213 at-bats (three seasons due to Covid-19) and was rated the top third baseman in New Jersey and No. 4 third baseman overall by *Perfect Game*.
- With the injury to Giesler, Carson Kerce has come on the scene to be an ultra-important member of the Jackets' infield, starting 18 games at third and the last two at second.
- Kerce went 8-for-11 (.727) against Youngstown State in three starts, rocketing a double with six RBI.
- In 39 games and 26 starts this season, Kerce is hitting .279 with 22 RBI.
- In 23 games against ACC competition, the true freshman is hitting .239 with 16 hits, two doubles and two home runs.
- Kerce hit his first two collegiate home runs against then-No. 13 NC State.
- In a weekend where Tech was held relatively quiet offensively at then-No. 20 UNC, Kerce was an outlier, recording four hits and three RBI to raise his average 15 points to a team-best .383.
- Kerce had a pinch-hit two-run double in the fifth on Sunday against then-No. 16 Virginia Tech, pulling the Jackets within one run en route to completing the comeback and taking the series.
- Kerce's diving snag at third with bases loaded and two outs on Sunday against then-No. 10 Virginia made SportsCenter's Top 10 as the No. 10 play
- Kerce, a Marietta, Ga. and Pope High School product, was rated as the No. 11 shortstop and No. 37 overall prospect by Perfect Game.
- Kerce helped lead Pope to a state championship in Truist Park in 2022 and was named Cobb County Player of the Year, Region Player of the Year, first-team all-county and first-team all-region in 2023.
- Up the middle, Tech will look to a completely new grouping acquired in the offseason.
- Transfer **Mike Becchetti** will likely hold down second base, coming off a career at Fairfield that featured multiple all-conference selections.
- Becchetti is once again hitting well, hitting .304 with 41 hits, six doubles and eight home runs for 33 RBI.
- Becchetti hit the go-ahead two-out, two-run double in the eighth inning to give Tech the win over Georgia Southern on Tuesday night (Feb. 20).
- Becchetti had struggled in ACC play, recording just three hits entering then-No. 10 Virginia, but had four hits against the Cavaliers to ignite his swing.
- Becchetti then launched his seventh home run of the season against Kennesaw State on April 23.

- Perhaps the highlight of the season for Becchetti game in Game 2 against then-No. 4 Clemson when he hit a two-out, two-run homer in the top of the ninth to push Tech out front for the eventual win.
- In his last 10 games, Becchetti has led the team, hitting .444 with 16 hits, three doubles, two home runs and two walks for a .474 on-base percentage.
- Becchetti led the MAAC in fielding percentage as a plus defender and has been graded highly on toughness and his ability to turn double plays.
- In 2023, Becchetti was first-team all-conference and named second team all-region in the northeast, batting .329 with 73 hits, 66 runs scored, 13 home runs and 54 RBI.
- In 2023, Becchetti had a career-high 20-game hitting streak good for second-longest in Fairfield history.
- Transfer **Payton Green** brings 110 career starts with him at shortstop from NC State.
- Green is currently hitting .325 for 55 hits, 13 doubles, two triples and 10 home runs for 39 RBI.
- In his last 10 games, Green has hit .395 with 15 hits, three doubles and three home runs for 14 RBI.
- Green was sensational in his first weekend on The Flats, earning ACC Player of the Week honors (Feb. 19).
- Green hit a gaudy .636 with seven hits and three home runs for seven RBI to win the award.
- In addition to slugging 1.455, he also drew four walks and failed to strike out for a .733 on-base percentage.
- His first eight plate appearances included six hits and two walks.
- In four games against Youngstown State (March 8-10), Green hit .615 with eight hits, four doubles and one home run for four RBI.
- Against his former team last weekend, then-ranked No.
 13 NC State, Green hit .462 with six hits, two doubles and a homer to drive in five runs, striking out just once.
- Against then-No. 16 Virginia Tech, Green hit .500 with four hits and three RBI, drawing three walks as well to reach base at a .667 clip.
- Green turned in another strong weekend at then-No. 10 Virginia, hitting .375 for six hits, two doubles and five RBI.
- In 2023 at NC State, he batted .274 with 57 hits, 12 doubles, 10 homers and 45 RBI while also leading the Wolfpack with nine stolen bases.
- Known as #CatcherU, Georgia Tech once again has two dependable catchers behind the dish for the 2023 campaign.
- Adding in the offseason as a grad transfer, Matthew
 Ellis looks to be the Opening Day starter behind the dish.
- Ellis has been one of the hottest hitters in the ACC lately, hitting .306 on the season with 52 hits, 11 doubles and 14 home runs.

OFFERICE

- In his last 10 games, Ellis has slowed, hitting .256 with two doubles and four home runs and 13 RBI, reaching base at a .388 clip.
- In the month of April, Ellis hit .403 with 25 hits, five doubles and eight home runs for a whopping 30 RBI.
- He currently had a 16-game hitting streak and 30-game reached base streak snapped against Miami (Fla.)
- He hit home runs in back-to-back games entering North Carolina, including the two-run, go-ahead homer in the top of the ninth at Georgia State on Tuesday (March 19) to give Tech the win.
- Ellis hit .462 against Youngstown State (March 8-10), recording six hits, a double and a home run for 10 RBI in four games.
- He hit his first home run as a Yellow Jacket to spark a four-run inning on Sunday vs. Georgia at Coolray Field (March 3).
- Ellis breathed life into the Georgia Tech dugout on Tuesday against Presbyterian (April 2), hitting a leadoff home run in the ninth to ignite a three-run rally to force extras before hitting a leadoff double in the 10th, which proved to be the winning run.
- Ellis was once again electric at Pitt, hitting .538 for seven hits, two doubles and two home runs in the three-game series, slugging 1.725.
- Ellis hit by far the furthest home run this season by a Yellow Jacket when his Sunday Pitt blast traveled a ridiculous 484 feet, according to TrackMan data.
- Ellis remained hot against then-No. 16 Virginia Tech, hitting .444, including two home runs (including a grand slam) for seven RBI, slugging 1.111.
- He remained hot to mash his second grand slam of the season at Auburn on April 16.
- Ellis earned ACC Player of the Week honors after his performance at then-No. 10 Virginia, when he hit .500 with six hits, one home run and seven RBI.
- Against the Cavs, Ellis struck out just once and walked five times for a .647 on-base percentage.
- Ellis was limited due to injury in his last season at Indiana, but in 2022, the backstop tied Kyle Schwarber's home run record with 18.
- Also getting a chance Opening Weekend is true freshman Vahn Lackey.
- Lackey made his first appearance on Opening Day, in a pinch-hit situation, and drove his first collegiate hit out of the park to become the fifth Yellow Jacket since 2015 to homer in his first career plate appearance.

HOME RUN IN FIRST CAREER PLATE APPEARANCE -- GT HISTORY (SINCE 2015)

Player	Opponent	Year	
Vahn Lackey	vs. Radford	2024	
Nicholas Romano	vs. Wright State	2022	
Drew Compton	vs. St. Peter's	2020	
Michael Guldberg	vs. Dartmouth	2018	
Blake Johnson	vs. St. John's	2015	

- Lackey then hit his second home run in just his fourth collegiate at-bat against Cornell on Feb. 25.
- Lackey got his first career start against Georgia State (Feb. 27), drawing two walks, throwing out one would-be base thief and back-picking another runner off first.
- Lackey threw out two base thieves against then-No. 10 Virginia.
- Lackey's third home run of his career game in a clutch moment in Game 2 against then-No. 4 Clemson as he belted a solo shot in the top of the ninth to give Tech a two-run lead after Mike Becchetti had hit the go-ahead homer.

OUTFIELDERS

- For the second year in a row, Georgia Tech will debut a completely new-look outfield when compared to last year's opening day lineup.
- The lone familiar face in the outfield will be **Parker Brosius**, who returns for his sophomore season at Tech.
- After a somewhat dormant Opening Weekend performance, Brosius was red-hot on Tuesday night against Georgia Southern (Feb. 20), going 2-for-3 with a key RBI in the eighth inning to cap a four-run, come-from-behind effort and give Tech a 7-4 lead.
- Brosius continued to be red-hot at the plate last weekend against Cornell, recording three hits and drawing six walks (four in one game) in the three-game series.
- Brosius hit first career home run to tie the game 1-1 at Georgia (March 2).
- Brosius was lights-out against Youngstown State (March 8-10), hitting .667 with 10 hits and three doubles to drive home 10 runs.
- He hit his first-career walkoff on April 2 against Presbyterian when he laid down a perfect two-out bunt single to drive in the winning run.
- Brosius broke then-No. 16 Virginia Tech's back in the eighth inning on Sunday when his slash bunt through the 6-hole drove in a much-needed insurance run en route to the series clinch.
- Brosius is now seventh on the team, hitting .302 and is also a perfect 9-for-9 in stolen bases.
- Brosius was a breakout star in the Northwoods League this summer, hitting .292 with a .446 on-base percentage and a gaudy 42 stolen bases.
- In very limited action in 2023, Brosius hit .182 with two hits in 11 at-bats over 30 appearances (often as a pinch runner).
- Also looking to contribute early with be true freshman **Drew Burress**, who is the top prospect to arrive on The Flats and has already been named a preseason freshman all-American by *ProspectsLive*.
- Burress became the first Georgia Tech true freshman to bat leadoff on Opening Day since Kyle Wren led off 2011.

- Burress showed no freshman slump in his collegiate debut, hitting .429 on Opening Weekend with three doubles and three home runs, slugging 1.286.
- Despite only hitting seven home runs in ACC play, Burress has still shown his prowess at the plate, hitting .370 overall with 30 hits, four doubles for 20 RBI.
- Burress etched his name in history on Feb. 27 vs. Georgia State, hitting a school-record four home runs (only swinging four times on the night as a whole).

MOST HOME RUNS -- GT HISTORY (SINCE 2009)

	Player	Opponent	Date
1. 4	Drew Burress	vs. Georgia St.	Feb. 27, 2024
2. 3	Stephen Reid	vs. Pitt	May 7, 2023
	Jackson Finley	vs. Long Island	Feb. 27, 2023
	Kyle McCann	vs. Dartmouth	Feb. 24, 2018
	Kel Johnson	at Ga. Southern	Feb. 21, 2017
	Chase Burnette	vs. Presbyterian	May 3, 2009

- Burress becomes the 14th player and third freshman in NCAA Division I to accomplish the feat since 2012.
- Only two players in all of last season hit four home runs: Mississippi's Calvin Harris and Texas State's Chase Mora.
- Burress is creating a terrific campaign for ACC Player of the Year, not just ACC Freshman of the Year, currently in the Top-3 in three statistical categories and Top-10 in six.

DREW BURRESS — 2024 NAT'L/ACC RANKS

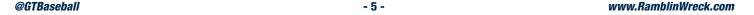
Category	No.	D1 Rank	ACC Rank
Home Runs	21	13th	1st
Slugging Percentage	.824	14th	1st
Total Bases	145	15th	1st
Walks	43	26th	4th
Runs	59	27th	4th
Runs Batted In	58	41st	8th
Batting Average	.375	86th	9th

 Compared against all freshmen nationally, Burress currently widely considered the front-runner for National Freshman of the Year.

DREW BURRESS — 2024 NAT'L/ACC RANKS AMONG

LUESHIMEN			
Category	No.	D1 Rank	ACC Rank
Home Runs	21	1st	1st
Home Runs/Game	0.46	1st	1st
Slugging Percentage	.824	1st	1st
Total Bases	145	1st	1st
Walks	43	1st	1st
Runs Batted In	58	1st	1st
Runs Batted In/Game	1.26	2nd	1st
Runs	59	2nd	1st
Walks/Game	0.93	2nd	1st
On-Base Percentage	.498	4th	1st
Batting Average	.375	5th	2nd

- Burress tied the Georgia Tech freshman record of 18, held by Jeremy Slayden (2002), on Sunday, April 28 vs. Miami (Fla.), before breaking it in Game 2 against then-No. 4 Clemson, hitting two to give him 20 on the season.
- Now, the freshman phenom has his sights on the Georgia Tech single-season record (26 - Kevin Parada, 2022) and the ACC and NCAA's freshman record of 27 (Tommy White, NC State).





OFFENSE

MOST HOME RUNS IN A SINGLE-SEASON

- ai moioni					
Name	No.	Year			
Kevin Parada	26	2022			
Anthony Maisano	25	1990			
Mark Fischer	24	1997			
Kyle McCann	23	2019			
Andy Bruce	22	1991			
Jason Varitek	22	1993			
J.J. Thomas	22	1997			
J.J. Thomas	21	1996			
Tony Plagman	21	2010			
Drew Burress*	21	2024			
Billy Parham	20	1988			
Luke Murton	20	2009			
Jay Payton	20	1994			
Ryan Ritter	20	1995			
Matt Skole	20	2010			
Tim Borden II	20	2022			
Jeff Distasio	19	1986			
Mike Fowler	18	1987			
Billy Parham	18	1987			
K.G. White	18	1988			
Mark Teixeira	18	2000			
Jeremy Slayden*	18	2002			
Jeremy Slayden*	18	2002			
	Kevin Parada Anthony Maisano Mark Fischer Kyle McCann Andy Bruce Jason Varitek J.J. Thomas J.J. Thomas Tony Plagman Drew Burress* Billy Parham Luke Murton Jay Payton Ryan Ritter Matt Skole Tim Borden II Jeff Distasio Mike Fowler Billy Parham K.G. White Mark Teixeira	Kevin Parada 26 Anthony Maisano 25 Mark Fischer 24 Kyle McCann 23 Andy Bruce 22 Jason Varitek 22 J.J. Thomas 21 Tony Plagman 21 Drew Burress* 21 Billy Parham 20 Luke Murton 20 Jay Payton 20 Ryan Ritter 20 Matt Skole 20 Tim Borden II 20 Jeff Distasio 19 Mike Fowler 18 Billy Parham 18 K.G. White 18 Mark Teixeira 18			

^{*} freshmen

- With 58 RBI in 46 games, Burress is also looking to break Matt Wieters freshmen RBI record of 69, set in 2005.
- Perfect Game rated Burress as the sixth-best position player to make it to a college campus and the second-best outfielder.
- Representing the impact Burress has been in his young career, he is the only freshman in the top 10 nationally in wins above replacement (WAR) rating and is second in the ACC.

WINS ABOVE REPLACEMENT (WAR) -- 2024

	WAR	Player	Year
1.	5.99	Charlie Condon	Georgia
2.	5.57	Jac Caglianone	Florida
3.	5.26	Travis Bazzana	Oregon State
4.	4.71	Vance Honeycutt	North Carolina
5.	4.57	Lawson Harrill	Campbell
6.	4.53	Braden Montgomery	Texas A&M
7.	4.42	Carson Benge	Oklahoma State
8.	4.40	Drew Burress*	Georgia Tech
9.	4.36	Gage Miller	Alabama
10.	3.26	Jace Laviolette	Texas A&M
* Fre	eshman		According to 643 Charts

- Many media outlets have touted him as the favorite or runner-up in the preseason to win ACC Freshman of the Year and have doubled down in the midseason awards by *Perfect Game* and *D1Baseball*.
- Also a threat in the outfield and at the plate is transfer **Trey Yunger**.
- Yunger began the season in left field and was Tech's third-best hitter Opening Weekend, hitting .417 with five hits, six RBI and an inside-the-park home run.
- Yunger's inside-the-park home run was the first by a Yellow Jacket since Austin Wilhite in 2018.

INSIDE-THE-PARK HOME RUNS -- GT HISTORY (SINCE 2005)

Player	Opponent	Date
Trey Yunger	vs. Radford	Feb. 16, 2024
Austin Wilhite	vs. Florida State	April 8, 2018
Coleman Poje	vs. Savannah State	May 10, 2016
Kyle Wren	vs. Clemson	April 28, 2012
Tyler Greene	vs. Wake Forest	March 11, 2005

- Yunger then hit 2-for-4 with the game-tying RBI in the eighth inning on Tuesday at Georgia Southern (Feb. 20).
- Yunger sustained an minor upper-body injury after one at-bat against Cornell (Feb. 23) and was day-to-day until returning against Georgia (March 1-3).
- Against Youngstown State (March 8-10), Yunger was moved to leadoff and hit .538 for seven hits, 10 runs and five walks, striking out just once.
- In his first weekend of ACC play against then-No. 13 NC State, Yunger hit .417 for five hits and two home runs for five RBI.
- At Pitt (April 5-7), Yunger was terrific, hitting .429 for six hits, a double and a home run, striking out just twice in 14 at-bats.
- Through 43 games as a Yellow Jacket, he has been Tech's most consistent hitter with a .359 average with 65 hits and four home runs for 27 RBI.
- He's also tied for second on the team, going 12-for-13 in stolen bases.
- In 24 games against the ACC, Yunger is second on the team, hitting .364 for 40 hits, six doubles and three home runs for 17 RBI
- Yunger brings 178 games and 157 starts of experience from three years at Wofford.
- For his career, he totaled a .329 average with 196 hits, four home runs, 114 RBI, 142 runs scored and 65 stolen bases.
- In 2023, Yunger hit .360 in 58 starts with 81 hits, four homers, 49 RBI and 26 steals.
- Also competing for the outfield or designated hitter spot is transfer **Bobby Zmarzlak**.
- On the season, Zmarzlak is hitting .270 for 24 hits, six double and three home runs for 25 RBI.
- In 19 ACC games, Zmarzlak has hit .279 for 12 hits, two doubles and a home run for 10 RBI.
- Easily the biggest moment of the season for Tech came when Zmarzlak blasted a go-ahead three-run homer in the eighth to clinch the series over then-No. 13 NC State.
- In two games against then-No. 10 Virginia, Zmarzlak had four hits and a double for four RBI.
- At Maryland in 2022, Zmarzlak launched 15 home runs but had strikeout issues. In 2023, the production dipped slightly but the strikeout rate was cut in half.
- In the Maryland single-season record book, Zmarzlak ranks No. 7 in runs (64), No. 14 in home runs (15), No. 17 in at-bats (234) and No. 20 in hit-by-pitch (20).

PITCHING/DEFENSE

- After struggling last year on the mound, Tech brought in new pitching coach Matt Taylor as its pitching coach and Jason Richman as director of pitching to lead this season.
- Taylor joins the Yellow Jackets after earning an opportunity to be the minor league pitching coordinator for the Atlanta Braves following three years as the pitching coach and recruiting coordinator at nearby Georgia State.
- In three seasons at Georgia State, Taylor's time in downtown Atlanta culminated in 2022 when he helped coach the Panthers to their first 30-win season in seven years as his staff had a 5.21 ERA (4.67 ERA in Sun Belt Conference play), a program-record 505 strikeouts and 17 saves good for second-most in program history.
- Richman joins the Yellow Jackets after a three-year stint as the pitching coach at USC Aiken. He helped the Pacers to an 11-year improvement in 2022, reaching the PBC Tournament semifinals after a 20-10 conference season. He tutored multiple all-conference and all-region selections.
- Prior to USC Aiken, Richman was the player development coach at his alma mater, Georgia Southern for three seasons. As a player in Statesboro, Richman was tabbed the 2014 Southern Conference Most Outstanding Player and was the Tom Walter/Pete Frates College Baseball Inspiration Award Winner.
- Despite a lackluster performance last season, one of the biggest storylines in 2023 was the injuries to key pitchers for Georgia Tech, including all three of the weekend rotation.
- In days between appearances, Tech pitchers have missed a combined 140 days from games and practices due to nagging injuries.

DAYS MISSED DUE TO INJURY, GEORGIA TECH 2023

Days	Player	Injury
65+	Logan McGuire	Upper body
30+	Dawson Brown	Upper body
30+	Camron Hill	Lower body
15+	Jackson Finley*	Upper body
* 11.1		

^{*}was able to hit and play first base

- Now with three of those four back and healthy (Finley drafted), Tech is looking for deeper starts and more consistent performances from its arms.
- Thus far, Georgia Tech's starters have been led by **Cam Jones** (4.30 ERA in starts), **Aeden Finateri** (5.31 ERA) and **Tate McKee** (8.14 ERA).
- \bullet Tech also averages 9.5 strikeouts per nine inning, ranking fourth in the ACC.
- As with the offense, few teams were as good as Tech was pitching and defending in the month of April.

GEORGIA TECH — APRIL 2024 ACC RANKS

GEUKGIA TEGN — APKIL 2024 AGG KANKS				
Category	No.	ACC Rank		
Doubles Allowed	17	1st		
Doubles Allowed/Game	1.11	1st		
Runs Allowed	87	2nd		
Fielding Percentage	.984	2nd		
Walks Allowed	59	3rd		
Walks Allowed/Game	3.87	4th		
Runs Allowed/Game	5.7	4th		
Earned Run Average	5.44	5th		
Hits Allowed	140	6th		

G_I

PITCHING/DEFENSE

STARTERS

- Georgia Tech's starting lineup for Opening Weekend was **Terry Busse** on Friday, **Aeden Finateri** on Saturday and transfer **Mason Patel** on Sunday.
- Busse earned the Friday night role after being one of the nation's top closers a season ago.
- Unfortunately, Busse had a tough-luck, six-run first inning and has since been moved back to the bullpen.
- In his first relief appearance of the season, Busse was terrific tossing a clean inning in a one-run game.
- Busse was a midseason All-American, but as injuries continued to plague the Jackets, was forced into the starting rotation, which affected his numbers.
- Busse finished 2023 with nine saves, ranking tied for sixth all-time in Georgia Tech single-season history and was the most since Matthew Gorst (2016).

MOST SAVES IN A SINGLE-SEASON -- GT HISTORY

	Saves	Player	Year
1.	14	Brett Binkley	1993
2,	12	Tucker Barr	1995
	12	Matthew Gorst	2016
4.	11	Mike Hostetler	1989
5.	10	Jim Poole	1987
6.	9	Terry Busse	2023
	9	Jim Poole	1988
	9	Chris Hicks	2008
9.	8	Keith Fleming	1986
	8	Chris Myers	1992
	8	Mark Pope	2009
	8	Brian Burks	2003
	8	Andrew Robinson	2010
	8	Luke Bard	2011
	8	Sam Clay	2014

- Finateri got the Saturday start after being one of Tech's top competitors on the mound last season and finishing with the second-best ERA.
- He was sensational in his first start of 2024, carving up Radford's hitters to the tune of 6.0 innings and a career-high eight strikeouts. He allowed just one run and one walk.
- His second start was even better as he carved up a career-high 10 batters -- including six-straight at one point to put up a scoreless 5.0 innings.
- Once again, Finateri was outstanding in a pitchers duel against Georgia on March 2. He turned in his second quality start of the season, allowing just one run in 6.0 innings.
- Against Youngstown State (March 9), but still battled to get his third win, surrendering four runs on five hits.
- Finateri had his toughest start against then-No. 20 North Carolina (March 23), allowing three earned runs in 3.2 innings before Tech turned to the bullpen.
- Finateri looked back to form against Boston College, going 5.0 inning and surrendering just a solo home run on two hits, striking out six, despite not getting a decision.
- Finateri was moved up to the Friday starter at Pitt and was terrific, going 5.2 innings with three runs scattered across seven hits for his fourth win of the season.

- Finateri was once again fantastic at then-No. 10 Virginia, working a career-long 6.2 innings, allowing just one earned run, no walks and striking out eight.
- Despite the no decision last outing, Finateri went toe-totoe with Miami's Gage Ziehl, going a career-long 7.0 innings and allowing just three runs on six hits with five strikeouts (no walks).
- Finateri had his toughest start of the season when seven scored against him in just two innings at then-No. 4 Clemson.
- Through 12 starts, Finateri has a 5.31 ERA with a 4.57:1 strikeout-to-walk ratio.
- Finateri ranks top-10 in the ACC in strikeout-to-walk ratio and walks per nine (2.12).
- Finateri also ranks eighth in the ACC with five wins on the season.
- Finateri sported a 4.64 ERA over 23 appearances and four starts in 2023, striking out 56 hitters in 50.2 innings.
- As a lower slot righty with a 88-91 mph sinker, Finateri has been dangerous no matter what his role has been.
- Patel took on the Friday start against then-No. 13 NC
 State and kept the game manageable, allowing just two runs in the first four innings before passing the baton to **Tate** McKee.
- Patel joined Tech after a terrific three seasons at Georgia State, where he recorded a 3.47 career ERA with 60 strikeouts in 59.2 innings and a .247 average against.
- Patel's 2023 season was cut short after just 15.2 innings and three starts due to a season-ending injury.
- Patel had two sun-aided "hits" foil his first start at Georgia Tech as three runs crossed against him in the first three innings.
- In total, three hits went against both Radford and Georgia Tech pitchers on Sunday due to getting lost in the sun.
- Patel got his first win as a Yellow Jacket on Friday in relief, pitching the final 4.1 innings and allowing just two runs on two hits against Youngstown State (March 8).
- Patel was terrific in relief on Sunday at then-No. 10
 Virginia, pitching the final 2.2 innings and surrendering just one run on two hits to give Tech the series.
- Patel got his second win of the season in an outstanding final two innings of relief against then-No. 4 Clemson, when he allowing just one hit and struck out three to hold on to the comeback win.
- If healthy, Tech's weapon this season is depth in that multiple pitchers should make cases for starting, whether on weekends or in midweeks.
- Other starters in contention to start the year included Logan McGuire and true freshman Tate McKee.

- Tuesday's starter at Georgia Southern (Feb. 20), McGuire had a shaky three-run first inning, but managed to settle in and shut out the Eagles his next three innings, striking out a career-high seven batters.
- McGuire returned to the mound for the first time in 2024 against Georgia Southern, getting his first start since April 11, 2023.
- McGuire moved to the Sunday spot against Georgia, in his first start since Feb. 20.
- McGuire turned in his best career start against UGA, going 5.0 innings and surrendering just two runs (in the fifth), punching out a career-high nine batters and walking none.
- McGuire finally got his first win of the season, despite having good starts the whole season, going 5.0 innings against Youngstown State (March 10) and allowing just one two-run homer.
- McGuire's first ACC start of the season was fantastic, going 5.0 innings of two-hit, one-run ball, striking out five to improve to 2-0 on the year.
- McGuire struggled against then-No. 20 North Carolina, allowing five runs on five hits in 3.0 innings.
- McGuire returned to start on Wednesday against Ga. Southern (April 10), going 2.0 scoreless innings with two strikeouts in the staff day.
- McGuire struggled in his last out at Auburn (April 16), allowing seven runs on five hits in 0.2 innings.
- McGuire was very promising to start in 2023, but was shut down and limited to just four starts on the season due to injury.
- McGuire was one of Tech's top pitchers going into the season, but nagging injuries limited his action to the tune of just four starts between Feb. 18 and April 11 before getting shut down the rest of the year.
- McKee made a spot start earlier in the season on the second of a doubleheader, going four scoreless innings in the seven-inning blowout, striking out seven and allowing just two hits.
- McKee was then electric in his first ACC start at Pitt (April 7), allowing just one hit (a solo homer) in five innings, while striking out a career-high nine batters.
- McKee pitched in the Sunday slugfest at then-No. 10 Virginia where a combined 29 runs were scored.
- McKee allowed six runs on five hits in the outing but battled to get to 2.1 innings to set up **Ben King's** middle relief.
- McKee had one of his best starts on Sunday against Miami, going 5.0 innings and punching out nine while surrendering just one hit (a solo home run).
- McKee struggled against then-No. 4 Clemson, giving up six runs on six hits in 3.1 innings for his fourth loss of the season.
- In just his six starts, McKee has a 3-1 record, 8.14 ERA and 30 strikeouts.



PITCHING/DEFENSE

- Redshirt freshman RHP Carson Ballard got his first career start on Tuesday vs. Georgia State (Feb. 27), where he went 5.0 innings of three-hit, six-strikeout ball, walking none, for his first win.
- His debut came in relief against Radford (Feb. 18), where he pitched 4.0 innings hitless in less than 50 pitches, walking none and striking out two to get his first career save.
- His third start against Northeastern (March 6), broke the zero ERA as he allowed two earned runs in 4.0 innings. He also issued his first two walks of the season.
- His fourth start was his best as he mowed down Mercer hitters on March 12, going 7.0 shutout innings of four-hit work in just 71 pitches.
- Despite struggling some on the overall line, Ballard was once again strong on Tuesday at Georgia State (March 19), allowing two earned runs (four overall) in 4.0 innings, striking out five and walking one.
- Ballard had back-to-back rough starts against Boston College (March 28) and Presbyterian (April 2), going just 1.1 innings in each.
- He closed in the Friday night victory against then-No. 10 Virginia, pitching 1.0 scoreless.
- He pitched 3.0 innings of one-run baseball against then-No. 4 Clemson (Game 1), allowing just four runs while striking out three
- Through six starts and 11 relief appearances, Ballard sports an impressive 3.48 ERA in 33.2 innings of work.
- Making his first start of the season at Pitt, Cam Jones
 performed admirably, going a season-long 4.1 innings and
 allowing just two runs in the pitchers duel.
- Jones was once again sensational against then-No. 16
 Virginia Tech, throwing a 7.0-inning complete-game shutout on Saturday, striking out six and walking none.
- Jones' complete-game shutout was Tech's first since 2021
- Jones would once again shine on Saturday against Miami, going the distance for a second time his season, allowing just four runs and six hits in 9.0 (111 pitches)innings. He also struck out seven and walked none.
- For his effort, he was named John Olerud Two-Way Player of the Week (hitting 4-for-5 the same day) and was officially named to the Olerud Award watch list.
- Jones struggled against then-No. 4 Clemson as well in Game 2, surrendering a season-high five runs on two hits in 4.0 innings of work
- In five starts, Jones has a 2-0 record and a 4.30 ERA with 19 strikeouts.

RELIEVERS

 Where the Jackets had some success last season was its bullpen, but fatigue set in as it had to cover so many innings due to short starts.

- **Ben King** returns as the veteran stopper of the group after a sensational second season.
- King was once again reliable as he was first out of the bullpen on Friday night, setting the game for 2.0 innings scoreless after six scored in the first against Tech.
- King had two runs cross against him in the third inning before getting relieved.
- King had an inherited run go against him after 0.2 innings on Tuesday at Georgia Southern (Feb. 20) as Tech mixed and matched matchups.
- King pitched 2.2 innings against Cornell (Feb. 25) and worked 2.2 innings of work, striking out five without an earned run against him.
- After a rough start to the season, King has looked much more to form, not allowing a single run in his last four appearances.
- Since March 17 against NC State, King has worked 5.1 innings and allowed just one hit and has struck out six with two walks.
- King earned his first career save on April 10 vs. Georgia Southern, pitching 2.0 innings with two runs allowed on tough-luck homer to finish the game.
- King earned his second win of the season, pitching a career-long 4.0 innings on Sunday at then-No. 10 Virginia.
- In his first year back from elbow surgery, King led the Jackets with a 3.73 ERA, 55 strikeouts and 6-2 record on the year.
- In just his relief appearances alone, he recorded a 2.72 ERA with a 6-1 record.
- King has been a total student-athlete for Georgia Tech, leading the Student-Athlete Advisory Board at Tech, graduating undergrad with a 4.0 in pre-med, and earning the ACC's postgraduate scholarship.
- King will begin medical school at Emory in midtown Atlanta after baseball.
- One of Tech's top relievers to start the season was twoway transfer **Cam Jones** from Georgia State.
- A John Olerud Two-Way Player of the Year runner-up and three-time first-team all-Sun Belt selection, Jones has impressed on the mound through his first eight appearances, sporting a 5.40 ERA, three saves and 1-1 record -- half of his runs allowed coming on March 30 against Boston College.
- He struck out a career-high eight batters on Tuesday night at Georgia Southern (Feb. 20) to get his first win of the season.
- Jones got his second save of the season on March 15 against then-No. 13 NC State, pitching a shutdown ninth in 15 pitches to secure the Friday night win for Tech.
- He got his third save of the season on a 1-2-3 ninth at his former school, Georgia State on March 19.

- Jones made his first start of the season at Pitt (April 6) and performed admirably, going a season-long 4.1 innings and allowing just two runs in the pitchers duel.
- McKee has been one of the top freshman arms, working up to 96 in the fall with solid command.
- Before transitioning to the weekend rotation, McKee was a top bullpen arm.
- McKee looked terrific in his first action of his college career, pitching 2.1 innings of work and allowing just one hit
- McKee's second appearance saw him work six pitches and four strikes for three outs on Feb. 24 vs. Cornell.
- He then tossed two more hitless innings against Georgia State (Feb. 27), striking out four.
- With a four-game set against Youngstown State (March 8-10), McKee got a chance to make his first career start.
- McKee was sensational, getting the win in the seveninning game with 4.0 innings of two-hit, seven-strikeout work, issuing just one walk.
- McKee then anchored the Friday night game against then-No. 13 NC State, pitching 2.0 innings, allowing just one run on two hits to get his second win of the season.
- McKee had his first tough-luck outing at then-No. 20 North Carolina, surrendering four runs on five hits in 2.2 innings, despite five strikeouts.
- McKee was electric in his first ACC start at Pitt (April 7), allowing just one hit (a solo homer) in five innings, while striking out a career-high nine batters.
- Through 11 appearances and four starts, McKee has a 6.39 ERA in 31.0 innings of work with 44 strikeouts, 18 walks and just 28 hits (20 of which in three outings).
- McKee was a top-35 right-handed pitcher in the country, according to *Perfect Game* after being a four-year letterwinner at Mount Paran, playing both shortstop and pitcher.
- Another relief arm that Tech will rely on will be transfer **Brett Thomas**.
- In 18 outings, Thomas has worked 22.2 innings and had just 12 earned runs go against him.
- He looked his best retiring all six batters he faced to close the thrilling 8-7 victory against then-No. 13 NC State (March 16) to get his first win of the season.
- Thomas earned his second win of the season of the season on Wednesday vs. Georgia Southern, striking out the side in the lone inning of work.
- Thomas earned his third win against then-No. 16 Virginia Tech on April 14 when he tossed 2.2 innings of three-hit, shutout work.
- Thomas took the extra-innings loss on Saturday at then-No. 10 Virginia, but was terrific, pitching a season-long 4.1 innings of three-hit, one run ball while striking out five.

PITCHING/DEFENSE

- Thomas has struggled in each of his two appearances since Virginia, allowing a run and three walks in 0.1 innings against Miami (April 26) and two runs on two hits with one walk at then-No. 4 Clemson (May 3).
- Thomas is finally healthy after battling several injuries at South Carolina and sat mid-90s with nasty breaking pitches.
- Thomas made just six appearances in 2023 for the Gamecocks due to injury.
- A true freshman to watch will be **Michal Kovala** out of the Czech Republic.
- Kovala pitched in the World Baseball Classic for his home country and was the top European prospect, according to Perfect Game.
- Kovala pitched four scoreless to close with a narrow 7-4 lead in a win-or-go-home WBC game against Germany, ending the game by inducing a ground-ball double play from former Big Leaguer Bruce Maxwell.
- His first high-leverage spot came on Friday night against then-No. 13 NC State, where he pitched a strong 2.1 innings and allowed just two hits and a two-out error allowed two unearned runs to go against him.
- Through 13 appearances, Kovala has been one of Tech's most reliable arms, working a 3.31 ERA with six earned runs in 16.1 innings of work.
- Tech will also look to enjoy the services of a healthy
 Dawson Brown this season.
- A veteran arm, Brown had been hampered by nagging injuries all season in 2023, making only 12 appearances after beginning the first seven weeks of the season as the Friday night starter.
- Brown had one of his best appearances of his career when he carved up Presbyterian on Tuesday for his first win of the season, retiring all nine batters he faced to close the game and striking out seven.
- Brown continued his dominance at Pitt, closing twice to help Tech take the series.
- On Friday at Pitt, Brown closed the three-run game with 1.1 hitless innings to get his first save of the season.
- Then on Sunday, Brown appeared again, allowing just one run on three hits with three strikeouts over 2.0 innings to secure the 7-4 win.
- Brown earned his second save of the season on Sunday against then-No. 16 Virginia Tech, throwing 2.1 innings of shutout work (one hit) to slam the door on the Hokies.
- Moving into the bullpen after two starts has been LHP **Camron Hill**.
- Hill was the Cape Cod Pitcher of the Year in 2023, taking a big jump forward from a spring season that saw his ERA at 7.98.
- Hill worked a quick and efficient 2.0 innings of hitless baseball on Sunday vs. Radford, striking out three.

- Hill's first start of the season came on Friday night against Cornell (Feb. 23), where after a shaky first inning that featured two walks, one hit and a run, he settled in to pitch three more hitless innings and struck out a career-high seven batters.
- Hill was unable to go 5.0 innings against Youngstown State (March 8), going 3.2 innings with three runs on eight hits going against him.
- Hill's first two appearances back out of the bullpen have shown spurts of what he's capable of.
- In 2.0 innings against NC State in the pivotal Saturday game, he got through one inning clean before it began raining hard during his second inning where two runs scored.
- In a dry atmosphere at Georgia State (March 19), he was terrific, tossing a hitless eighth before Tech scored three in the ninth to win the game and give Hill the decision.
- After not pitching for 11 days, Hill returned against Kennesaw State (April 23) in his third start of the year and was sensational.
- He set career highs in length (5.0 innings) and strikeouts (eight), allowing just a solo home run and two hits total, also issuing just one walk.
- He once again showed promise on Tuesday against Auburn, but had three runs cross against him in the fourth hamper his final line.



MISCELLANEOUS

ATOP THE CONFERENCE

 Georgia Tech baseball ranks among the most prolific winners in ACC history.

MOST ACC TOURNAMENT TITLES, SINCE 2000

•	Titles	Years
Florida State	6	2002, 2004, 2010, 2015, 2017, 2018
Georgia Tech	5	2000, 2003, 2005, 2012, 2014
North Carolina	4	2007, 2013, 2019, 2022
Clemson	3	2006, 2016, 2023
Virginia	2	2009, 2011

MOST ACC REGULAR-SEASON, DIVISIONAL TITLES SINCE 1994

SINGE 1994		
-	Titles	Regular-Season Years (Divisional)
Florida State	14	1996, 1998, 1999, 2001, 2002, 2003
		(2007, 2008, 2009, 2010*, 2011,
		2012, 2013, 2014)
Georgia Tech	7	1997, 2000, 2004, 2005 (2011, 2019,
		2021)
North Carolina	7	(2006, 2007, 2009, 2012, 2013, 2017,
		2018)
Louisville	5	(2015, 2016, 2017, 2019, 2022)
Clemson	5	1994, 1995 (2006, 2010*, 2018)
Miami	4	(2008, 2014, 2015, 2016)
*co-champion		•

• Tech will play all of its most commonly played opponents.

GEORGIA TECH'S MOST COMMON OPPONENTS

	Games	First Meeting	Series Record
Georgia	389	1898	UGA leads 219-168-2
Auburn	247	1897	AU leads 128-113-5
Clemson	242	1902	CU leads 121-118-3
Mercer	175	1897	GT leads 117-58
North Carolina	158	1901	GT leads 83-75
NC State	143	1921	GT leads 81-62
Ga. Southern	140	1947	GT leads 109-32
Duke	139	1903	GT leads 99-40
Virginia	138	1924	GT leads 79-64-2
Wake Forest	123	1898	GT leads 76-46-1

TOUGHEST REMAINING SCHEDULE

- Tech's final three weeks of the schedule is rated as the toughest in the ACC and fourth-toughest in all of Division I as its remaining opponents have a combined .712 winning percentage (337-136).
- Midway through the gauntlet, Tech has already taken series against then-No. 16 Virginia Tech and then-No. 10 Virginia, while it took a game at No. 4 Clemson.
- Tech's still has weekend series against two Top-10 ranked teams No. 10 Duke, and No. 7 Florida State.

TOUGHEST SCHEDULES REMAINING - DIVISION I

		Future Opposition
Rk.	. School	(Wins-Losses) Pct
1.	Vanderbilt	332-105 (.760)
2.	Florida	328-109 (.751)
3.	Arkansas	321-114 (.738)
4.	Georgia Tech	337-136 (.712)
5.	Cal State Northridge	339-150 (.693)
6.	NC State	299-143 (.676)
7.	Boston College	267-129 (.674)
8.	New Mexico State	295-147 (.667)
	Kentucky	326-163 (.667)
10.	Duke	289-145 (.666)



2024 ACC PRESEASON POLL

OVERALL CHAMPION

Wake Forest

ATLANTIC DIVISION	POINTS
1. Wake Forest (10)	95
2. Clemson (2)	79
3. NC State	68
4. Florida State	54
5. Louisville	48
6. Notre Dame	31
7. Boston College	17
(first-place votes)	

COASTAL DIVISION	POINTS
1. Virginia (7)	88
2. North Carolina (6)	86
3. Duke (1)	71
4. Miami	56
5. Georgia Tech	40
6. Virginia Tech	34
7. Pitt	17
(first-place votes)	

2024 HONORS

MIKE BECCHETTI

Preseason Top 100 Second Basemen (D1Baseball) (Feb. 2)

DREW BURRESS

Preseason All-American (Prospects Live) (Feb. 13)
Preseason Top 50 Outfielders (D1Baseball) (Feb. 7)
Perfect Game National Player of the Week (March 5)
Golden Spikes Performance of the Week (March 6)
Perfect Game Midseason Freshman of the Year (April 2)
Perfect Game Midseason All-American (April 3)
D1Baseball Midseason All-American (April 3)
Golden Spikes Award Midseason Watch List (April 4)

TERRY BUSSE

Preseason Top 100 Starting Pitcher (D1Baseball) (Feb. 8)

MATTHEW ELLIS

Preseason Top 50 Catchers (D1Baseball) (Feb. 6) Buster Posey Award Watch List (April 18) ACC Player of the Week (April 22)

JOHN GIESLER

Preseason Top 50 First Basemen (D1Baseball) (Jan. 31)

PAYTON GREEN

Preseason Top 50 Shortstops (D1Baseball) (Feb. 6) ACC Player of the Week (Feb. 19)

CAMRON HILL

Preseason Top 100 Starting Pitcher (D1Baseball) (Feb. 8)

CAM JONES

John Olerud Two-Way Player of the Week (May 1) John Olerud Two-Way Player of the Year Watch List (May 1)



BUR	RESS BOMBS TR	ACKER								
No.	Date	Gm#	Opponent	Pitcher	On Base	Inn.	Outs	Count	Score	Final
1.	Feb. 16, 2024	1	Radford	Ludy, T.	0	3	1	2-2	6-6	W, 21-8
2.	Feb. 16, 2024	1	Radford	Keefe, B.	0	4	1	3-1	10-8	W, 21-8
3.	Feb. 18, 2024	3	Radford	Ladd, R.	0*	5	0	2-2	5-3	W, 6-3
4.	Feb. 24, 2024	6	Cornell	Holcombe	0*	1	0	2-0	0-0	W, 12-2
5.	Feb. 25, 2024	6	Cornell	Holcombe	2	1	2	0-0	5-0	W, 12-2
6.	Feb. 27, 2024	8	Georgia State	White, C.	0*	1	0	2-1	0-0	W, 10-0
7.	Feb. 27, 2024	8	Georgia State	McManmon	0*	3	0	2-1	1-0	W, 10-0
8.	Feb. 27, 2024	8	Georgia State	Rich, K.	1	6	0	1-0	5-0	W, 10-0
9.	Feb. 27, 2024	8	Georgia State	Varnadoe, H.	1	7	2	1-2	7-0	W, 10-0
10.	March 9, 2024	13	Youngstown State	Perez, N.	3	5	0	3-2	9-4	W, 16-6
<u>11.</u>	March 15, 2024	17	NC State	Highfill	1	5	2	0-2	2-2	W, 8-5
12.	March 16, 2024	18	NC State	Whitaker	0	3	2	1-2	1-1	W, 8-7
13.	March 16, 2024	18	NC State	Dudan	1	7	2	2-1	3-7	W, 8-7
14.	March 22, 2024	21	North Carolina	Boaz	0	1	1	3-2	0-0	L, 4-5
<u>15.</u>	April 5, 2024	28	Pitt	Andrade	1	3	1	2-0	0-0	W, 6-3
16.	April 16, 2024	35	Auburn	Murphy, H.	0	7	0	2-0	7-11	L, 8-12
17.	April 21, 2024	38	Virginia	Jaxel	1	6	2	2-2	13-8	W, 17-12
18.	April 28, 2024	42	Miami (Fla.)	Hernandez	1	3	0	2-1	2-1	W, 17-1
<u>19.</u>	May 3, 2024	44	Clemson	Garris	2	7	1	2-2	3-8	W, 14-12
20.	May 3, 2024	44	Clemson	Gordon	2	8	2	1-1	8-12	W, 14-12
<u>21.</u>	May 7, 2024	46	Auburn	Gonzalez	0	1	1	1-0	0-0	L, 2-7

BURRESS BY THE NUMBERS

Runs Batted In - First among all freshmen nationally

Walks - ACC freshman leader, Fourth among all freshmen nationally

Home Runs - ACC leader, First among all freshmen nationally

15 Multi-RBI Games

Number of statistical categories Burress leads all ACC freshmen

Slugging Percentage - First among all freshman nationally

On-Base Percentage - Fourth among all freshman nationally

- 11 -



WHAT THEY'RE SAYING ABOUT BURRESS..

- **G**T

"On top of his power prowess, Burress has shown a mature approach with plus bat-to-ball skills to the tune of a 92% in-zone contact rate. He is also an excellent athlete who has so far defended well in centerfield while flashing a plus arm. It's early and lots will change, but Burress is the early favorite to take home national freshman of the year honors."

- Peter Flaherty, Baseball America

"If he continues to crush the ball at anything mirroring his current rate, he could follow in [Dylan] Crews' footsteps and reach his high ceiling when he's eligible for the 2026 Draft."

- Jesus Cano, MLB.com

"He has thunderous bat speed and does a nice job creating leverage in his swing, and shows off plus power, especially to the pull side."

- Peter Flaherty, Baseball America

"Drew Burress makes the jump to No. 1 [2026 College Draft Prospects] after a dominant start to his collegiate career."

- Tyler Henninger, Perfect Game USA

"The plate coverage with power he has is remarkable for a true freshman."

- Peter Flaherty, Baseball America


"Burress is the runaway leader in the race for national freshman of the year honors at the halfway point."

- Aaron Fitt, D1Baseball





2024 RECORD B	REAKDO	WN
	ACC	Overall
Overall	12-12	28-18
Home	7-5	20-8
Road	5-7	8-9
Neutral	0-0	0-1
Day Games	11-8	23-12
Night Games (6 p.m. or later)	1-4	5-6
Yellow Jackets Score First	8-6	15-8
Opponent Scores First	4-6	13-10
Yellow Jackets Score in 1st inning	5-3	14-4
Walk-off Victories	0-2	1-2
As a Ranked Team (All Polls)	0-0	0-0
vs. Ranked Team (All Polls)	5-4	8-7
vs. LHP (starter)	6-5	12-6
vs. RHP (starter)	6-7	16-11
Yellow Jacket Starter 6+ IP	3-1	5-2
Yellow Jacket Starter 7+ IP	2-1	3-1
Yellow Jacket Starter 8+ IP	1-0	1-0
Hitting A Home Run	11-6	26-11
Not Hitting A Home Run	1-6	2-7
Out Hit Oppopart	10.0	20.0
Out Hit Opponent	10-2	23-3
Get Out Hit By Opponent	1-9	3-14
Equal Number of Hits	1-1	2-1
February	0-0	7-1
March	3-6	9-9
April	8-4	11-5
May	1-2	1-3
June	0-0	0-0
Monday	0-0	0-0
Tuesday	0-0	6-3
Wednesday	0-0	1-0
Thursday	0-1	0-1
Friday	4-5	7-5
Saturday	3-4	7-5
Sunday	5-2	7-4
One-Run Games	1-3	2-3
Two-Run Games	1-2	2-4
Three-Run Games	3-0	6-0
Four+ Run Games	8-6	18-11
Leading After 6	10-2	21-3
Trailing After 6	2-8	6-12
Tied After 6	0-2	1-3
Leading After 7	7-0	17-2
Trailing After 7	2-9	5-15
Tied After 7	0-2	0-2
Leading After 8	7-0	16-1
Trailing After 8	1-10	3-15
Tied After 8	0-2	0-2
Shutouts	1-0	2-1
Extra Innings	0-2	1-2
Score 0-5 Runs	0-10	1-14
Score 6+ Runs	12-2	27-4
Allow 0-5 Runs	8-3	20-4
Allow 6+ Runs	4-9	9-13
Commit 0 Erro	0.0	10.5
Commit 0 Errors Commit 1 Error	8-3	16-5
	3-5	10-6
Commit 2+ Errors	1-4	2-7



WINNINGEST ACTIVE DIVISION I **BASEBALL COACHES**

ENTERING 2024 SEASON

		-
1.	Danny Hall, Georgia Tech	1,378
2.	Keith Guttin, Missouri State	1,373
3.	John Anderson, Minnesota	1,365
4.	Gary Gilmore, Coastal Carolina	1,335
5.	Elliott Avent, NC State	1,222
6.	Dave Van Horn, Arkansas	1,210
7.	Rich Hill, Hawaii	1,136
8.	Steve Owens, Rutgers	1,018
9.	Rick Heller, Iowa	1,010
10	. Tim Corben, Vanderbilt	989
l		

HALL OF FAME COACH

• Danny Hall is in his 31st season at Georgia Tech and his 37th overall as a head coach in 2024. He is the winningest baseball coach in Tech history with 1,198 wins.

• Hall, who won his 1,300th career game on April 25, 2021 and his 1,000th win at Georgia Tech on March 20, 2018, stands first among active Division I coaches in career victories entering the 2024 season.

- Prior to the 2024 season, Hall was named to the ABCA Hall of Fame.
- In his career both as an assistant and head coach - Hall has been part of over 1,600 victories and seven trips to the College World Series.
- Hall has led Tech to the NCAA Tournament on 22 occasions and guided the Jackets to the NCAA College World Series in 1994, 2002 and 2006 -- the program's only three berths.

HALL RV THE NIIMRERS

BY THE NUMBERS
career wins as a head coach
wins at Georgia Tech
total draft picks coached at Tech
all-ACC honors
all-American selections by 45 GT players
Tech's school record for wins set in 2002
freshman all-Americans
NCAA Regional appearances at Tech
top-two ACC offensive finishes
Academic all-America honors by GT players
Yellow Jackets drafted in the first round
ACC regular season/division titles ('97, '00, '04, '05, '11, '19, '21)
NCAA Super Regional appearances at Tech
ACC tournament titles (2000, 2003, 2005, 2012, 2014)
College World Series appearances (only three in Tech history)

GAI	ME	ш	CI	UC
UAI	VIC	пі	uı	73

	u	AINE IIIUIIU
TEAM BATTI	NG	
At bats:	51	at Virginia (Apr 21, 2024)
Runs scored:	21	vs Radford (Feb 16, 2024)
Hits:	25	at Virginia (Apr 21, 2024)
RBIs:	21	vs Radford (Feb 16, 2024)
Doubles:	6	vs Cornell (Feb 24, 2024)
Triples:	1	(5 games)
Home runs:	7	vs Radford (Feb 16, 2024)
Total bases:	44	vs Radford (Feb 16, 2024)
Walks:	19	vs Virginia Tech (Apr 13, 2024)
Strikeouts:	15	at North Carolina (Mar 23, 2024)
Sac hits:	2	(4 games)
Sac flies:	2	vs Youngstown State (Mar 09, 2024)
	2 5	at Mercer (Mar 12, 2024)
Stolen bases:		vs Georgia (Mar 03, 2024 at Lawrenceville, Ga
	5	vs Youngstown State (Mar 10, 2024)
	5	vs Presbyterian (Apr 02, 2024)
Hit by pitch:	3	(4 games)
Caught stealing:	1	(4 games)
Runners LOB:	16	vs Radford (Feb 16, 2024)
Hit into DP:	3	vs Cornell (Feb 25, 2024)
	3	vs Virginia Tech (Apr 12, 2024)
TEARS FIELD	INC	

TEAM FIELDING

Putouts:	31	at Virginia (Apr 20, 2024)
Assists:	14	vs Miami (Apr 27, 2024)
Errors:	2	(9 games)
Passed balls:	1	(10 games)
DPs turned:	3	at Pittsburgh (Apr 06, 2024)
	3	vs Miami (Apr 26, 2024)

TEAM PITCH	ING	
Innings pitched:	10.1	at Virginia (Apr 20, 2024)
Runs allowed:	16	vs Boston College (Mar 30, 2024)
Earned runs:	15	vs Boston College (Mar 30, 2024)
Walks allowed:	10	vs Cornell (Feb 23, 2024)
Strikeouts:	17	at Georgia Southern (Feb 20, 2024)
Hits allowed:	20	vs Virginia Tech (Apr 12, 2024)
Doubles allowed:	4	(5 games)
Triples allowed:	1	vs Boston College (Mar 30, 2024)
	1	at Clemson (May 05, 2024)
Homers allowed:	4	vs Boston College (Mar 30, 2024)
	4	vs Virginia Tech (Apr 12, 2024)
Wild pitches:	4	at Clemson (May 03, 2024)
Hit batters:	3	at Clemson (May 03, 2024)
	3	at Clemson (May 03, 2024)

INDIVIDUAL BATTING

	DAIIIIU	
At bats:	6	(12 games)
Runs scored:	5	Drew Burress at Virginia (Apr 21, 2024)
Hits:	4	(12 games)
RBIs:	6	Trey Yunger vs Radford (Feb 16, 2024)
	6	Drew Burress vs Georgia State (Feb 27, 2024)
	6	Drew Burress at Clemson (May 03, 2024)
Doubles:	2	(12 games)
Triples:	1	(5 games)
Home runs:	4	Drew Burress vs Georgia State (Feb 27, 2024)
Total bases:	16	Drew Burress vs Georgia State (Feb 27, 2024)
Walks:	4	Parker Brosius vs Cornell (Feb 23, 2024)
	4	Cam Jones vs Virginia Tech (Apr 13, 2024)
Strikeouts:	4	Payton Green at North Carolina (Mar 23, 2024)
Sac hits:	1	(18 games)
Sac flies:	i	(18 games)
Stolen bases:	3	Trey Yunger vs Georgia (Mar 03, 2024 at Law-
renceville, Ga.)	Ü	no) rangor to doorgia (mar oo; 252 r at 241
Hit by pitch:	2	Mike Becchetti vs Radford (Feb 16, 2024)
riit by pitori.	2	Bobby Zmarzlak vs Youngstown State (Mar 10,
2024)	-	bobby Emarcial vo roungolown olato (mai 10,
2024)	2	John Giesler at Virginia (Apr 20, 2024)
Caught stealing:	1	(4 games)
Runners LOB:	7	Cam Jones vs Presbyterian (Apr 02, 2024)
numera LUD.	1	vaiii julies vs i resuyteriali (Apr UZ, 2024)

INDIVIDUAL FIELDING

INDIVIDUA	LIILLDINU	
Putouts:	16	Matthew Ellis at Georgia Southern (Feb 20, 2024)
Assists:	8	Mike Becchetti vs Miami (Apr 27, 2024)
Errors:	1	(34 games)
Passed halls:	1	(10 games)

INDIVIDUAL PITCHING

IIIDITIDUAL		iu .
Innings pitched:	9.0	Cam Jones vs Miami (Apr 27, 2024)
Runs allowed:	7	Aeden Finateri vs Virginia Tech (Apr 12, 2024)
	7	Logan McGuire at Auburn (Apr 16, 2024)
	7	Aeden Finateri at Clemson (May 03, 2024)
Earned runs:	7	Aeden Finateri vs Virginia Tech (Apr 12, 2024)
	7	Logan McGuire at Auburn (Apr 16, 2024)
	7	Aeden Finateri at Clemson (May 03, 2024)
Walks allowed:	4	Logan McGuire vs NC State (Mar 17, 2024)
	4	Cam Jones at Pittsburgh (Apr 06, 2024)
Strikeouts:	10	Aeden Finateri vs Cornell (Feb 24, 2024)
Hits allowed:	12	Aeden Finateri at Virginia (Apr 19, 2024)
Doubles allowed:	3	(4 games)
Triples allowed:	1	Camron Hill vs Boston College (Mar 30, 2024)
	1	Tate McKee at Clemson (May 05, 2024)
Homers allowed:	2	(12 games)
Wild pitches:	2	(4 games)
Hit batters:	3	Aeden Finateri at Clemson (May 03, 2024)

SERIES BY SERIES STATS

HITTING	W-L	Avg.	R	Н	2В	3E	3 1	ΉR	RBI	ВВ	K	SB
Radford	3-0	.346	34	36	9	1	1	0	33	25	20	5
Ga. Southern	2-0	.283	12	17	3	0		2	12	8	12	2
Cornell	2-1	.291	25	30	10	1		8	25	24	19	8
Ga. State	2-0	.299	16	20	3	0		6	15	15	16	3
Georgia	0-2	.206	10	14	2	1		2	8	16	21	6
Northeastern	0-1	.161	0	5	2	0		0	0	7	7	0
Youngstown St.	4-0	.448	66	60	12	0		5	58	36	22	10
Mercer	1-0	.281	9	9	3	0		1	8	10	7	2
NC State	3-0	.315	31	29	4	0	1	0	30	19	23	3
North Carolina	0-3	.212	11	21	2	0		1	10	17	28	1
Boston College	0-3	.275	13	30	4	2		1	41	12	27	1
Presbyterian	1-0	.350	9	14	5	0		1	9	9	12	5
Pitt	2-1	.262	15	27	6	0		5	15	11	22	3
Virginia Tech	2-1	.354	31	34	6	0		4	28	30	25	2
Auburn	0-2	.254	10	18	3	0		3	10	8	18	2
Virginia	2-1	.370	37	47	9	0		3	35	12	17	4
Kennesaw St.	1-0	.455	13	15	4	0		3	13	7	3	2
Miami	2-1	.344	30	32	9	0		5	28	13	12	0
Clemson	1-2	.264	21	29	2	0		9	20	12	27	2
DITOUNIO						_					_	
PITCHING	W-L	ERA	IP.			R	ER 10	BB	K	Орр		/g.
Radford	3-0	4.33	27.0) 1	8 1	14	13	16	29		186	/g.
Radford Ga. Southern	3-0 2-0	4.33	27.0 18.0) 1	8 1 5	14 8	13 8	16 10	29 26		186 221	/g.
Radford Ga. Southern Cornell	3-0 2-0 2-1	4.33 4.00 4.33	27.0 18.0 27.0) 1) 1) 2	8 1 5 8 1	14 8 19	13 8 13	16 10 14	29 26 39		186 221 267	/g.
Radford Ga. Southern Cornell Ga. State	3-0 2-0 2-1 2-0	4.33 4.00 4.33 1.00	27.0 18.0 27.0 18.0) 1) 1) 2) 1	8 1 5 8 1 0	14 8 19 4	13 8 13 2	16 10 14 2	29 26 39 25		186 221 267 161	/g.
Radford Ga. Southern Cornell Ga. State Georgia	3-0 2-0 2-1 2-0 0-2	4.33 4.00 4.33 1.00 7.41	27.0 18.0 27.0 18.0 17.0) 1) 1) 2) 1	8 1 5 8 1 0 9 1	8 19 4	13 8 13 2 14	16 10 14 2 8	29 26 39 25 18		186 221 267 161 288	rg.
Radford Ga. Southern Cornell Ga. State Georgia Northeastern	3-0 2-0 2-1 2-0 0-2 0-1	4.33 4.00 4.33 1.00 7.41 5.00	27.0 18.0 27.0 18.0 17.0 9.0) 1) 1) 2) 1) 1) 1	8 1 5 8 1 0 9 1 2	8 19 4 14 7	13 8 13 2 14 5	16 10 14 2 8 6	29 26 39 25 18 5		221 267 161 288 343	rg.
Radford Ga. Southern Cornell Ga. State Georgia Northeastern Youngstown St.	3-0 2-0 2-1 2-0 0-2 0-1 4-0	4.33 4.00 4.33 1.00 7.41 5.00 5.40	27.0 18.0 27.0 18.0 17.0 9.0 30.0) 1) 1) 2) 1) 1) 3	8 1 5 8 1 0 9 1 2 5 2	14 8 19 4 14 7	13 8 13 2 14 5	16 10 14 2 8 6 10	29 26 39 25 18 5 36		186 221 267 161 288 343 299	/g.
Radford Ga. Southern Cornell Ga. State Georgia Northeastern Youngstown St. Mercer	3-0 2-0 2-1 2-0 0-2 0-1 4-0 1-0	4.33 4.00 4.33 1.00 7.41 5.00 5.40 5.00	27.0 18.0 27.0 18.0 17.0 9.0 30.0 9.0) 1) 2) 1) 1) 1) 3	8 1 0 9 1 2 5 2	14 8 19 4 14 7 20 5	13 8 13 2 14 5 18	16 10 14 2 8 6 10 2	29 26 39 25 18 5 36 6		186 221 267 161 288 343 299 306	/g.
Radford Ga. Southern Cornell Ga. State Georgia Northeastern Youngstown St. Mercer NC State	3-0 2-0 2-1 2-0 0-2 0-1 4-0 1-0 3-0	4.33 4.00 4.33 1.00 7.41 5.00 5.40 5.40	27.0 18.0 27.0 18.0 17.0 9.0 30.0 9.0 25.0) 1) 1) 2) 1) 1) 1) 3) 3	8 1 0 9 1 2 5 2 1 2 1	14 8 19 4 14 7 20 5	13 8 13 2 14 5 18 5	16 10 14 2 8 6 10 2 20	29 26 39 25 18 5 36 6 19		186 221 267 161 288 343 299 306 237	/g.
Radford Ga. Southern Cornell Ga. State Georgia Northeastern Youngstown St. Mercer NC State North Carolina	3-0 2-0 2-1 2-0 0-2 0-1 4-0 1-0 3-0 0-3	4.33 4.00 4.33 1.00 7.41 5.00 5.40 5.40 9.00	27.0 18.0 27.0 18.0 17.0 9.0 30.0 9.0 25.0 24.0) 1) 1) 2) 1) 1) 1 1) 3 () 2) 2	8 1 5 8 1 0 9 1 2 5 2 1 2 1	14 8 19 4 14 7 20 5 17	13 8 13 2 14 5 18 5 15 24	16 10 14 2 8 6 10 2 20 16	29 26 39 25 18 5 36 6 19 23		186 221 267 161 288 343 299 306 237 302	/g.
Radford Ga. Southern Cornell Ga. State Ga. State Georgia Northeastern Youngstown St. Mercer NC State North Carolina Boston College	3-0 2-0 2-1 2-0 0-2 0-1 4-0 1-0 3-0 0-3	4.33 4.00 4.33 1.00 7.41 5.00 5.40 5.40 9.00 9.00	27.0 18.0 27.0 18.0 17.0 9.0 30.0 9.0 25.0 24.0 28.0) 1) 1) 2) 1) 1) 3) 3 () 2 () 2 () 4	8 1 5 8 1 0 9 1 2 5 2 1 9 2 5 3	14 8 19 4 14 7 20 5 17 25	13 8 13 2 14 5 18 5 15 24 28	16 10 14 2 8 6 10 2 20 16 13	29 26 39 25 18 5 36 6 19 23 29		186 221 267 161 161 288 3343 299 306 237 3302 3375	/g.
Radford Ga. Southern Cornell Ga. State Georgia Northeastern Youngstown St. Mercer NC State North Carolina Boston College Presbyterian	3-0 2-0 2-1 2-0 0-2 0-1 4-0 1-0 3-0 0-3 1-0	4.33 4.00 4.33 1.00 7.41 5.00 5.40 5.00 5.40 9.00 9.00 7.20	27.0 18.0 27.0 18.0 9.0 30.0 9.0 25.0 24.0 28.0) 1) 1) 2) 1) 1) 3) 3) 2) 2) 2) 4	8 1 5 8 1 0 9 1 2 2 5 2 1 1 2 1 7	14 8 19 4 14 7 7 20 5 5 17 25 8	13 8 13 2 14 5 18 5 15 24 28 8	16 10 14 2 8 6 10 2 20 16 13 4	29 26 39 25 18 5 36 6 19 23 29		186 221 267 161 288 343 299 306 237 302 3194	/g.
Radford Ga. Southern Cornell Ga. State Georgia Northeastern Youngstown St. Mercer NC State North Carolina Boston College Presbyterian Pitt	3-0 2-0 2-1 2-0 0-2 0-1 4-0 1-0 3-0 0-3 0-3 1-0 2-1	4.33 4.00 4.33 1.00 7.41 5.00 5.40 5.40 9.00 9.00 7.20 3.46	27.0 18.0 27.0 18.0 17.0 9.0 30.0 9.0 25.0 24.0 28.0 10.0) 1) 1) 2) 1) 1) 1) 3) 3) 2) 2) 2) 4) 4	8 1 5 5 8 1 0 0 9 1 2 2 1 9 2 5 3 7 7 3 1 1	14 8 19 4 14 7 7 20 5 17 25 31 8	13 8 13 2 14 5 18 5 15 24 28 8 10	16 10 14 2 8 6 10 2 20 16 13 4	29 26 39 25 18 5 36 6 19 23 29 14 24		186 221 267 161 288 3343 306 237 302 237 194 240	/g.
Radford Ga. Southern Cornell Ga. State Georgia Northeastern Youngstown St. Mercer NC State North Carolina Boston College Presbyterian Pitt Virginia Tech	3-0 2-0 2-1 2-0 0-2 0-1 4-0 1-0 3-0 0-3 1-0 2-1 2-1	4.33 4.00 4.33 1.00 7.41 5.00 5.40 5.00 5.40 9.00 9.00 7.20 3.46 6.12	27.0 18.0 27.0 18.0 17.0 9.0 30.0 9.0 25.0 24.0 28.0 26.0 25.0	10 1 1 1 1 1 1 1 1 1 1 1 1 1 1 1 1 1 1	8 1 5 8 1 0 9 1 2 2 1 9 2 5 3 7 7 3 1 4 1	14 8 19 4 14 7 7 20 5 17 25 31 8	13 8 13 2 14 5 18 5 15 24 28 8 10	16 10 14 2 8 6 10 2 20 16 13 4 16 7	29 26 39 25 18 5 36 6 19 23 29 14 24 22		186 221 267 161 161 288 3843 2299 306 3375 194 2240 3318	/g.
Radford Ga. Southern Cornell Ga. State Georgia Northeastern Youngstown St. Mercer NC State North Carolina Boston College Presbyterian Pitt Virginia Tech Auburn	3-0 2-0 2-1 2-0 0-2 0-1 4-0 1-0 3-0 0-3 1-0 2-1 2-1 0-2	4.33 4.00 4.33 1.00 7.41 5.00 5.40 5.00 5.40 9.00 9.00 7.20 3.46 6.12 8.47	27.0 18.0 27.0 18.0 17.0 9.0 30.0 25.0 24.0 26.0 25.0 17.0	10 1 1 1 1 1 1 1 1 1 1 1 1 1 1 1 1 1 1	8 1 5 8 1 0 9 1 2 1 2 1 1 2 1 1 1 1 1 1 1 1 1 1 1 1	14 8 19 4 14 7 7 20 5 17 25 31 8 10	13 8 13 2 14 5 18 5 15 24 28 8 10 17	16 10 14 2 8 6 10 2 20 16 13 4 16 7	29 26 39 25 18 5 36 6 19 23 29 14 24 22 21		186 221 267 161 161 288 3343 299 306 237 302 240 240 318 2292	/g.
Radford Ga. Southern Cornell Ga. State Georgia Northeastern Youngstown St. Mercer NC State North Carolina Boston College Presbyterian Pitt Virginia Tech Auburn Virginia	3-0 2-0 2-1 2-0 0-2 0-1 4-0 1-0 3-0 0-3 1-0 2-1 2-1 0-2 2-1	4.33 4.00 4.33 1.00 7.41 5.00 5.40 5.00 5.40 9.00 7.20 3.46 6.12 8.47 6.59	27.(10 1 1 1 1 1 1 1 1 1 1 1 1 1 1 1 1 1 1	8 1 5 8 1 0 9 1 2 2 5 2 7 7 3 1 4 1 1 1 1	14 8 19 4 14 7 7 20 5 17 225 31 8 10 18	13 8 13 2 14 5 18 5 15 24 28 8 10 17 16 20	16 10 14 2 8 6 10 2 20 16 13 4 16 7 10 17	29 26 39 25 18 5 36 6 19 23 29 14 24 22 21 22		186 221 267 161 161 288 3843 299 3806 2237 3802 240 318 2292 3321	/g.
Radford Ga. Southern Cornell Ga. State Georgia Northeastern Youngstown St. Mercer NC State North Carolina Boston College Presbyterian Pitt Virginia Tech Auburn Virginia Kennesaw St.	3-0 2-0 2-1 2-0 0-2 0-1 4-0 1-0 3-0 0-3 1-0 2-1 2-1 0-2 2-1 1-0	4.33 4.00 4.33 1.00 7.41 5.00 5.40 9.00 9.00 7.20 3.46 6.12 8.47 6.59 2.57	27.0 18.0 27.1 18.0 17.0 9.0 30.0 9.0 25.0 24.0 26.0 25.0 27.7 7.0	10 1 1 1 1 1 1 1 1 1 1 1 1 1 1 1 1 1 1	8 1 5 8 1 0 9 1 2 5 2 1 2 1 7 7 3 1 1 1 1 1 5 2	14 8 19 4 14 7 7 20 5 17 25 31 8 10 18 19 22 22	13 8 13 2 14 5 18 5 15 24 28 8 10 17 16 20 2	16 10 14 2 8 6 10 2 20 16 13 4 16 7 10 17	29 26 39 25 18 5 36 6 19 23 29 14 24 22 21 22 8		186 221 267 161 288 3343 2299 306 237 302 240 240 240 321 321	/g.
Radford Ga. Southern Cornell Ga. State Georgia Northeastern Youngstown St. Mercer NC State North Carolina Boston College Presbyterian Pitt Virginia Tech Auburn Virginia	3-0 2-0 2-1 2-0 0-2 0-1 4-0 1-0 3-0 0-3 1-0 2-1 2-1 0-2 2-1	4.33 4.00 4.33 1.00 7.41 5.00 5.40 5.00 5.40 9.00 7.20 3.46 6.12 8.47 6.59	27.(100 100 100 100 100 100 100 100 100 100	8 1 5 8 1 0 9 1 2 5 2 1 1 2 1 1 1 1 1 1 5 2 5 5 5 5 1 5 1	14 8 19 4 14 7 7 20 5 17 25 31 8 10 18 19 22 22 21	13 8 13 2 14 5 18 5 15 24 28 8 10 17 16 20	16 10 14 2 8 6 10 2 20 16 13 4 16 7 10 17	29 26 39 25 18 5 36 6 19 23 29 14 24 22 21 22		186 221 267 161 161 288 3843 299 3806 2237 3802 240 318 2292 3321	/g.

MONTH-BY-MONTH

			NNY HAL	L (1994-pı	resent)
Year	Jan./Feb.	Mar.	Apr.	May/June	Final
1994	6-2	15-2	13-6	16-7	50-17
1995	7-3	11-6	13-6	7-7	38-22
1996	4-6	15-3	11-8	10-7	40-24
1997	9-0	18-2	9-8	10-5	46-15
1998	8-4	13-5	11-8	9-5	41-22
1999	8-4	15-2	8-9	7-5	38-20
2000	8-3	13-5	16-3	13-5	50-16
2001	10-1	12-6	11-7	8-6	41-20
2002	8-1	14-3	14-5	16-7	52-16
2003	7-0	14-5	11-6	12-7	44-18
2004	6-3	10-8	9-6	19-4	44-21
2005	7-2	14-3	10-7	14-7	45-19
2006	10-0	12-4	11-8	17-6	50-18
2007	6-5	12-6	9-6	5-8	32-25
2008	5-1	17-4	9-8	10-8	41-21
2009	6-1	12-3	10-7-1	10-8	38-19-1
2010	7-1	15-2	13-5	12-7	47-15
2011	5-3	16-2	10-8	11-8	42-21
2012	7-2	11-8	8-9	12-7	38-26
2013	8-1	13-5	7-10	9-11	37-27
2014	5-4	10-9	11-6	11-8	37-27
2015	7-3	11-7	8-7	6-6	32-23
2016	7-0	12-5	10-9	9-11	38-25
2017	7-1	7-9	7-11	6-7	27-28
2018	6-2	10-9	8-10	7-6	31-27
2019	5-3	14-6	11-5	11-4	43-16
2020	7-3	4-2	-	-	11-5
2021	6-1	7-6	7-10	11-7	31-25
2022	7-1	10-8	10-8	9-7	36-24
2023	8-0	9-9	9-9	4-9	30-27
2024	7-1	9-9	11-5	1-3	28-18
TOTALS	214-62		303-220-	1	1198-648-1
		376-163		302-204	

GAME-WINNING PLAYS

Game-winning plays are ones that give Tech the lead or break a tie en route to win

Game	Play	Inn.	Final
RAD 1	Burress solo HR	3	21-8
RAD 2	Green RBI single	1	7-3
RAD 3	Green Grand Slam	3	6-3
GS 1	Becchetti 2RBI double	7	7-4
COR 1	Burress 3RBI double	8	9-6
COR 2	Burress solo HR	1	12-2
GSU 1	Burress solo HR	1	10-0
YSU 1	Becchetti 2RBI double	7	15-5
YSU 2	Becchetti RBI groundout	1	16-6
YSU 3	Green 2RBI double	1	17-7
YSU 4	Yunger scored on E2	1	18-2
MER 1	Zmarzlak solo HR	2	9-5
NCSU 1	Green 2RBI HR	6	8-5
NCSU 2	Zmarzlak 3RBI HR	8	8-7
NCSU 3	Yunger solo HR	1	15-5
GSU 2	Ellis 2RBI HR	9	6-4
PC	Brosius 1B Bunt	10	9-8
Pitt 1	Burress 2RBI HR	3	6-3
Pitt 2	Ellis RBI double	1	7-4
GS 2	Giesler 3RBI HR	6	5-4
VT 2	Yunger wild pitch	1	19-0
VT 3	Giesler 3RBI HR	6	11-7
UVA 1	Yunger RBI single	3	13-2
UVA 3	Ellis 2RBI single	4	17-12
KSU	Ellis 2RBI double	1	13-2
MIA 2	Green 3RBI double	1	9-4
MIA 3	Ellis sac fly RBI	1	17-1
CLEM 2	Becchetti 2RBI HR	9	14-12

GAME WINNING RBI LEADERS	2024	CAREER
Drew Burress	5	5
Matthew Ellis	5	5
Payton Green	5	5
Mike Becchetti	4	4
John Giesler	2	4
Trey Yunger	4	4
Bobby Zmarzlak	2	2
Parker Brosius	1	1
Demitri Diamant	-	1
Tyler Minnick	-	1
Nico Senese	-	1

CAREER WALK-OFF HITS

Player (Date)	Play	Inn. Final
Parker Brosius vs. YSU (3/8/24)*	2RBI double	8 15-5
Demitri Diamant vs. YSU (3/9/24)*	hit-by-pitch	8 16-6
Cam Jones vs. NCSU (3/17/24)*	RBI single	7 15-5
Parker Brosius vs. Presbyterian (4/2/24)	RBI bunt single	10 9-8
John Giesler vs. Kennesaw St. (4/23/24)*	2RBI HR	7 13-2
*Run-Rule Walkoff		



2024 MLB #PROJACKETS

Charlie Blackmon, OF	Rockies
Joey Bart, C	Pirates
Buck Farmer, RHP	Reds
Xzavion Curry, RHP	Guardians
Kyle McCann, C	Athletics
Amos Willingham, RHP	Nationals

2/16		W JACKETS BIG						
3 9 5 7 0	DATE		INN.					GT RESULT
2/18	2/16	Radford	1				-	W, 21-8
2/18 Radford 3 6 4 1 0 W, 6-3 2/20 Ga. Southern 8 8 4 4 0 W, 7-4 2/23 Cornell 7 8 4 1 2 W, 9-6-3 2/24 Cornell 1 12 8 7 0 W, 12-2 3/8 Youngstown St. 7 9 5 3 0 W, 15-5 3/8 Youngstown St. 1 8 7 6 4 1 3/9-1 Youngstown St. 1 8 4 4 0 W, 16-6 3/9-2 Youngstown St. 1 8 8 4 3 0 W, 17-7 3/10 Youngstown St. 1 7 4 6 1 W, 18-2 3/10 Youngstown St. 1 7 4 6 1 W, 18-2 3/12 Mercer 8 8 5							-	
2/20 Ga. Southern 8 8 4 4 0 W, 7-4 2/23 Cornell 7 8 4 1 2 W, 9-6 2/24 Cornell 1 12 8 7 0 W, 12-2 3/3 Georgia 3 7 4 2 1 L, 11-9 3/38 Youngstown St. 7 9 5 3 0 W, 15-5 3/38 Youngstown St. 1 8 7 6 4 1 3/9-1 Youngstown St. 1 8 4 4 0 W, 15-5 3/9-2 Youngstown St. 1 8 8 4 3 0 W, 17-7 3/10 Youngstown St. 1 7 4 6 1 W, 18-2 3/10 Youngstown St. 1 7 4 6 1 W, 18-2 3/12 Mercer 8 8 5								
2/23 Cornell 7 8 4 1 2 W, 9-6 2/24 Cornell 1 12 8 7 0 W, 12-2 3/3 Georgia 3 7 4 2 1 L, 11-5 3/8 Youngstown St. 7 9 5 3 0 W, 15-5 3/9-1 Youngstown St. 1 8 4 4 0 W, 16-6 3/9-2 Youngstown St. 1 8 4 4 0 W, 17-7 3/10 Youngstown St. 1 7 4 6 1 W, 18-2 3/10 Youngstown St. 1 7 4 6 1 W, 18-2 3/10 Youngstown St. 1 7 4 6 1 W, 18-2 3/15 Mcreer 8 8 5 1 2 W, 9-5 3/15 NC State 6 8 4 3 <td< td=""><td></td><td></td><td></td><td></td><td></td><td></td><td></td><td></td></td<>								
2/24 Cornell 1 12 8 7 0 W, 12-2 3/3 Georgia 3 7 4 2 1 L, 11-9 3/8 Youngstown St. 7 9 5 3 0 W, 15-6 3/9-1 Youngstown St. 1 8 4 4 0 W, 16-6 5 13 9 5 0 0 W, 16-6 3/9-2 Youngstown St. 8 8 4 3 0 W, 17-7 3/10 Youngstown St. 1 7 4 6 1 W, 18-2 3/10 Youngstown St. 1 7 4 6 1 W, 18-2 3/10 Youngstown St. 1 7 4 6 1 W, 18-2 3/12 Mercer 8 8 5 1 2 W, 9-5 3/15 NC State 6 8 4 3 0 W, 15-								
3/3 Georgia 3 7 4 2 1 L, 11-5								
3/8 Youngstown St. 7 9 5 3 0 W, 15-5								
Section Sect								
3/9-1 Youngstown St.	3/8	Youngstown St.						W, 15-5
S					6	4		
3/9-2 Youngstown St. 8 8 4 3 0 W, 17-7 3/10 Youngstown St. 1 7 4 6 1 W, 18-2 3/10 Horcer 8 8 5 2 0 3/12 Mercer 8 8 5 1 2 W, 9-5 3/15 NC State 6 8 4 3 0 W, 8-5 3/17 NC State 7 8 5 5 0 W, 15-5 3/30 Boston College 8 9 4 3 0 L, 16-7 4/5 Pitt 3 7 4 3 0 W, 15-6 3/30 Boston College 8 9 4 3 0 W, 15-6 4/5 Pitt 3 7 4 3 0 W, 6-3 4/10 Ga. Southern 6 7 4 3 0 W, 19-6-3 <td>3/9-1</td> <td>Youngstown St.</td> <td></td> <td></td> <td></td> <td></td> <td>0</td> <td>W, 16-6</td>	3/9-1	Youngstown St.					0	W, 16-6
3/10 Youngstown St. 1 7 4 6 1 W, 18-2			5		9		0	
3 9 5 2 0	3/9-2	Youngstown St.	8			3	0	W, 17-7
Section Sect	3/10	Youngstown St.	1	7			1	W, 18-2
3/12 Mercer 8 8 5 1 2 W, 9-5		-	3	9		2	0	
3/15 NC State 6 8 4 3 0 W, 8-5			6	10	6	5	0	
3/17 NC State 7 8 5 5 0 W, 15-5 3/30 Boston College 8 9 4 3 0 L, 16-7 4/5 Pitt 3 7 4 3 0 W, 6-3 4/10 Ga. Southern 6 7 4 3 0 W, 5-4 4/13 Virginia Tech 2 12 6 3 0 W, 19-0 4/13 Virginia Tech 5 13 8 4 1 4/14 Virginia Tech 5 11 6 5 0 W, 11-7 4/16 Auburn 4 7 4 3 0 L, 12-6 4/19 Virginia 3 10 6 6 0 W, 13-2 4/20 Virginia 7 9 4 4 1 L, 8-7 4/21 Virginia 6 8 5 4 1 W, 17-12	3/12	Mercer	8	8	5	1	2	W, 9-5
3/17 NC State 7 8 5 5 0 W, 15-5 3/30 Boston College 8 9 4 3 0 L, 16-7 4/5 Pitt 3 7 4 3 0 W, 6-3 4/10 Ga. Southern 6 7 4 3 0 W, 5-4 4/13 Virginia Tech 2 12 6 3 0 W, 19-6 4/13 Virginia Tech 5 13 8 4 1 4/14 Virginia Tech 5 11 6 5 0 W, 11-7 4/16 Auburn 4 7 4 3 0 L, 12-6 4/19 Virginia 3 10 6 6 0 W, 13-2 4/20 Virginia 7 9 4 4 1 L, 8-7 4/21 Virginia 6 8 5 4 1 W, 17-12	3/15	NC State	6	8	4	3	0	W, 8-5
4//5 Pitt 3 7 4 3 0 W, 6-3 4/10 Ga. Southern 6 7 4 3 0 W, 5-4 4/13 Virginia Tech 2 12 6 3 0 W, 19-6 4/13 Virginia Tech 5 13 8 4 1 4/14 Virginia Tech 5 11 6 5 0 W, 11-7 4/16 Auburn 4 7 4 3 0 L, 12-8 4/19 Virginia 3 10 6 6 0 W, 13-2 4/20 Virginia 7 9 4 4 1 L, 8-7 4/21 Virginia 6 8 5 4 1 W, 13-2 4/23 Kennesaw State 1 11 7 5 1 W, 13-2 4/28 Miami (Fla.) 3 10 4 3 0 W, 17-1 </td <td>3/17</td> <td>NC State</td> <td>7</td> <td>8</td> <td>5</td> <td>5</td> <td>0</td> <td></td>	3/17	NC State	7	8	5	5	0	
4/10 Ga. Southern 6 7 4 3 0 W, 5-4 4/13 Virginia Tech 2 12 6 3 0 W, 19-0 5 13 8 4 1 4/14 Virginia Tech 5 11 6 5 0 W, 11-7 4/16 Auburn 4 7 4 3 0 L, 12-8 4/19 Virginia 3 10 6 6 0 W, 13-2 4/20 Virginia 7 9 4 4 1 L, 8-7 4/21 Virginia 6 8 5 4 1 W, 17-12 4/23 Kennesaw State 1 11 7 5 1 W, 13-2 4/27 Miami (Fla.) 5 10 4 3 0 W, 9-4 4/28 Miami (Fla.) 3 10 5 6 0 W, 17-12 4/28 <td>3/30</td> <td>Boston College</td> <td>8</td> <td>9</td> <td>4</td> <td>3</td> <td>0</td> <td>L, 16-7</td>	3/30	Boston College	8	9	4	3	0	L, 16-7
4/10 Ga. Southern 6 7 4 3 0 W, 5-4 4/13 Virginia Tech 2 12 6 3 0 W, 19-0 4/14 Virginia Tech 5 13 8 4 1 4/14 Virginia Tech 5 11 6 5 0 W, 11-7 4/16 Auburn 4 7 4 3 0 L, 12-8 4/19 Virginia 3 10 6 6 0 W, 13-2 4/20 Virginia 7 9 4 4 1 L, 8-7 4/21 Virginia 6 8 5 4 1 W, 17-12 4/23 Kennesaw State 1 11 7 5 1 W, 13-2 4/27 Miami (Fla.) 5 10 4 3 0 W, 17-1 4/28 Miami (Fla.) 3 10 5 6 0 <t< td=""><td>4/5</td><td>Pitt</td><td>3</td><td>7</td><td>4</td><td>3</td><td>0</td><td>W. 6-3</td></t<>	4/5	Pitt	3	7	4	3	0	W. 6-3
4/13 Virginia Tech 2 12 6 3 0 W, 19-C 4/14 Virginia Tech 5 13 8 4 1 4/16 Auburn 4 7 4 3 0 L, 12-E 4/19 Virginia 3 10 6 6 0 W, 13-2 4/20 Virginia 7 9 4 4 1 L, 8-7 4/21 Virginia 6 8 5 4 1 W, 17-12 4/23 Kennesaw State 1 11 7 5 1 W, 13-2 4/27 Miami (Fla.) 5 10 4 3 0 W, 9-4 4/28 Miami (Fla.) 3 10 5 6 0 W, 17-1 5 9 4 3 1 0 W, 17-1 5 9 4 3 1 0 W, 14-12 5 9<	4/10	Ga. Southern		7	4	3	0	
5 13 8 4 1 4/14 Virginia Tech 5 11 6 5 0 W, 11-7 4/16 Auburn 4 7 4 3 0 L, 12-8 4/19 Virginia 3 10 6 6 0 W, 13-2 8 9 6 4 0 4/20 Virginia 7 9 4 4 1 L, 8-7 4/21 Virginia 6 8 5 4 1 W, 17-12 4/23 Kennesaw State 1 11 7 5 1 W, 13-2 4/27 Miami (Fla.) 5 10 4 3 0 W, 9-2 4/28 Miami (Fla.) 3 10 5 6 0 W, 17-1 5/3-2 Clemson 7 7 4 3 0 W, 14-12	4/13	Virginia Tech	2	12			0	
4/14 Virginia Tech 5 11 6 5 0 W,11-7 4/16 Auburn 4 7 4 3 0 L,12-8 4/19 Virginia 3 10 6 6 0 W,13-2 4/20 Virginia 7 9 4 4 1 L,8-7 4/21 Virginia 6 8 5 4 1 W,17-12 4/23 Kennesaw State 1 11 7 5 1 W,13-2 4/27 Miami (Fla.) 5 10 4 3 0 W,9-4 4/28 Miami (Fla.) 3 10 5 6 0 W,17-1 5 9 4 3 1 0 W,14-12 5/3-2 Clemson 7 7 4 3 0 W,14-12		J	5	13			1	, -
4/16 Auburn 4 7 4 3 0 L,12-8 4/19 Virginia 3 10 6 6 0 W,13-2 4/20 Virginia 7 9 4 4 1 L,8-7 4/21 Virginia 6 8 5 4 1 W,17-12 4/23 Kennesaw State 1 11 7 5 1 W,13-2 4/27 Miami (Fla.) 5 10 4 3 0 W,9-4 4/28 Miami (Fla.) 3 10 5 6 0 W,17-1 4 9 6 4 0 0 5 9 4 3 1 5/3-2 Clemson 7 7 4 3 0 W,14-12	4/14	Virginia Tech				5	0	W. 11-7
4/19 Virginia 3 10 6 6 0 W, 13-2 4/20 Virginia 7 9 4 4 1 L, 8-7 4/21 Virginia 6 8 5 4 1 W, 17-12 4/23 Kennesaw State 1 11 7 5 1 W, 13-2 4/27 Miami (Fla.) 5 10 4 3 0 W, 9-2 4/28 Miami (Fla.) 3 10 5 6 0 W, 17-1 4 9 6 4 0 5 9 4 3 1 5/3-2 Clemson 7 7 4 3 0 W, 14-12	4/16		4	7	4	3	0	L. 12-8
8 9 6 4 0 4/20 Virginia 7 9 4 4 1 L, 8-7 4/21 Virginia 6 8 5 4 1 W, 17-12 4/23 Kennesaw State 1 11 7 5 1 W, 13-2 4/27 Miami (Fla.) 5 10 4 3 0 W, 9-2 4/28 Miami (Fla.) 3 10 5 6 0 W, 17-1 4 9 6 4 0 5 9 4 3 1 5/3-2 Clemson 7 7 4 3 0 W, 14-12	4/19	Virginia	3	10	6		0	
4/20 Virginia 7 9 4 4 1 L, 8-7 4/21 Virginia 6 8 5 4 1 W, 17-12 4/23 Kennesaw State 1 11 7 5 1 W, 13-2 4/27 Miami (Fla.) 5 10 4 3 0 W, 9-4 4/28 Miami (Fla.) 3 10 5 6 0 W, 17-1 4 9 6 4 0 5 9 4 3 1 5/3-2 Clemson 7 7 4 3 0 W, 14-12		J	8	9	6	4	0	, -
4/21 Virginia 6 8 5 4 1 W, 17-12 4/23 Kennesaw State 1 11 7 5 1 W, 13-2 4/27 Miami (Fla.) 5 10 4 3 0 W, 9-4 4/28 Miami (Fla.) 3 10 5 6 0 W, 17-1 4 9 6 4 0 5 9 4 3 1 5/3-2 Clemson 7 7 4 3 0 W, 14-12	4/20	Virginia					1	L, 8-7
4/23 Kennesaw State 1 11 7 5 1 W, 13-2 4/27 Miami (Fla.) 5 10 4 3 0 W, 9-2 4/28 Miami (Fla.) 3 10 5 6 0 W, 17-1 4 9 6 4 0 5 9 4 3 1 5/3-2 Clemson 7 7 4 3 0 W, 14-12	4/21						1	
4/27 Miami (Fla.) 5 10 4 3 0 W, 9-4 4/28 Miami (Fla.) 3 10 5 6 0 W, 17-1 4 9 6 4 0 5 9 4 3 1 5/3-2 Clemson 7 7 4 3 0 W, 14-12	4/23						1	
4/28 Miami (Fla.) 3 10 5 6 0 W, 17-1 4 9 6 4 0 5 9 4 3 1 5/3-2 Clemson 7 7 4 3 0 W, 14-12	4/27						0	
4 9 6 4 0 5 9 4 3 1 5/3-2 Clemson 7 7 4 3 0 W, 14-12	4/28							, -
5 9 4 3 1 5/3-2 Clemson 7 7 4 3 0 W, 14-12	0	.marri (r rar)						,
5/3-2 Clemson 7 7 4 3 0 W, 14-12							-	
	5/3-2	Clemson						W 14-12
	0/0 2	Ololliooli	8	8	4	2	0	₹V, 1 1 12

RECORD WITH A BIG INNING: 22-4

OPPON	IENT BIG INNIN	GS		* FOUR	OR MO	RE RUN	S
DATE	OPPONENT	INN.	BATTERS	R	Н	Е	GT RESULT
2/16	Radford	1	10	6	3	0	W, 21-8
2/25	Cornell	9	8	4	2	1	L, 11-4
3/3	Georgia	7	9	3	2	1	L, 11-9
3/9-2	Youngstown St.	7	9	5	5	0	W, 17-7
3/17	NC State	7	8	4	3	0	W, 15-5
3/19	Georgia State	5	8	4	3	1	W, 6-4
3/23	North Carolina	7	9	4	5	0	L, 11-5
3/24	North Carolina	6	7	4	3	0	L, 9-2
3/30	Boston College	1	8	5	3	1	L, 16-7
		4	11	5	6	1	
		8	10	5	5	0	
4/16	Auburn	1	11	8	6	0	L, 12-8
4/20	Virginia	6	9	6	3	1	L, 8-7
5/3-1	Clemson	2	9	5	4	0	L, 11-4
5/3-2	Clemson	7	9	4	4	0	W, 14-12
5/5	Clemson	4	7	4	4	0	L, 9-3

RECORD WHEN ALLOWING A BIG INNING: 5-9



GAMES STARTED (POSITION PLAYERS)

UAIIIEU UTA		I COITION	I LATLITO)
Player	2024	CAREER	CURRENT STREAK
John Giesler	29	76	18
Drew Burress	46	46	46
Payton Green	46	46	46
Cam Jones	46	46	46
Matthew Ellis	45	45	45
Trey Yunger	43	43	38
Mike Becchetti	38	38	9
Parker Brosius	31	31	1
Tyler Minnick	3	27	-
Carson Kerce	26	26	-
Bobby Zmarzlak	27	27	-
Nico Senese	-	12	-
Vahn Lackey	17	17	2
Ryan Jaros	11	11	-
Demitri Diamant	3	5	-
Jeff Lovett	-	4	-
Michael Graziano	1	1	-

CADEED UNIV	IF DIINC							
CAREER HOM						P – Inside-the-		– Grand Slam
MIKE BECCHETTI	Opponent		On Base	Inning	Outs	Count	Score	Final
1. Feb. 16, 2024	Radford		0	3	0	3-2	5-6	W, 21-8
2. Feb. 24, 2024	Cornell		<u>. 1</u>	1	2	0-1	3-0	W, 12-2
3. Feb. 24, 2024	Cornell Georgia State	*	0	5 5	0	2-1 2-1	8-0 4-0	W, 12-2
4. Feb. 27, 2024 5. March 10, 2024	Youngstown State		0	1	1	1-1	2-0	W, 10-0 W. 18-2
6. April 13, 2024	No. 16 Virginia Tech		0	6	1	1-2	16-0	W, 10-2 W, 19-0
7. April 23, 2024	Kennesaw State		0	6	2	3-1	10-0	W. 13-2
8. May 3, 2024	at No. 4 Clemson		. 1	9	2	0-0	11-12	W, 14-12
PARKER BROSIUS	Opponent		On Base	Inning	Outs	Count	Score	Final
1. March 2, 2024 2. May 5, 2024	at Georgia at No. 4 Clemson	*	0	<u>3</u> 9	0	3-2 2-1	0-1 1-9	L, 1-3 L, 3-9
								,
DREW BURRESS 1. Feb. 16, 2024	Opponent Radford		On Base	Inning 3	Outs 1	2-2	Score 6-6	Final W. 21-8
2. Feb. 16, 2024	Radford		0	4	1	3-1	10-8	W. 21-8
3. Feb. 18, 2024	Radford	*	0	5	0	2-2	5-3	W, 6-3
4. Feb. 24, 2024	Cornell	*	0	1	0	2-0	0-0	W, 12-2
5. Feb. 25, 2024	Cornell		2 .	<u>i</u>	2	0-0	5-0	W, 12-2
6. Feb. 27, 2024	Georgia State	*	0	1	0	2-1	0-0	W, 10-0
7. Feb. 27, 2024	Georgia State	*	0	3	0	2-1	1-0	W, 10-0
8. Feb. 27, 2024	Georgia State		. 1	6	0	1-0	5-0	W, 10-0
9. Feb. 27, 2024	Georgia State		<u>. 1</u>	7	2	1-2	7-0	W, 10-0
10. March 9, 2024	Youngstown State	GS	3	5	0	3-2	9-4	W, 16-6
11. March 15, 2024	NC State		<u>. 1</u>	5	2	0-2	2-2	W, 8-5
12. March 16, 2024	NC State		0	3	2	1-2	1-1	W, 8-7
13. March 16, 2024	NC State		<u>. 1</u>	7	2	2-1	3-7	W, 8-7
14. March 22, 2024 15. April 5, 2024	North Carolina Pitt		0	<u>1</u> 3	1	3-2 2-0	0-0	L, 5-4 W, 6-3
16. April 16, 2024	Auburn	*		<u> </u>	0	2-0	7-11	L. 8-12
17. April 21, 2024	at No. 10 Virginia			6	2	2-0	13-8	W. 17-12
18. April 28, 2024	Miami (Fla.)		<u>. I</u>	3	0	2-1	2-1	W. 17-12
19. May 3, 2024	at No. 4 Clemson		2 .	7	1	2-2	3-8	W. 14-12
20. May 3, 2024	at No. 4 Clemson		2 .	8	2	1-1	8-12	W. 14-12
21. May 7, 2024	Auburn		0	1	1	1-0	0-0	L, 2-7
MATTHEW ELLIS	Opponent		On Base	Inning	Outs	Count	Score	Final
1. March 3, 2024	vs. Georgia		1 1	3	2	1-1	2-0	L. 9-11
2. March 8, 2024	Youngstown State	*	0	6	0	0-0	1-4	W, 15-5
3. March 17, 2024	NC State		. 1	2	2	0-2	4-0	W, 15-5
4. March 19, 2024	at Georgia State		. i	9	1	0-0	4-4	W. 6-4
5. April 2, 2024	Presbyterian	*	0	9	0	1-1		N, 9-8 (10)
6. April 5, 2024	Pitt		. 1	3	1	1-1	2-0	W, 6-3
7. April 7, 2024	Pitt	*	0	8	0	1-1	6-1	W, 7-4
8. April 12, 2024	No. 16 Virginia Tech		0	6	1	1-2	16-0	L, 1-11
9. April 13, 2024	No. 16 Virginia Tech		3	2	0	2-2	3-0	W, 19-0
10. April 16, 2024	at Auburn	GS	3	4	2	2-1	3-8	L, 8-12
11. April 21, 2024	at No. 10 Virginia			5	')	0-0		W. 17-12
			<u>. 1</u>		2	0.0	8-7	
12. April 28, 2024	Miami (Fla.)		0	3	1	3-2	5-1	Ŵ, 17-1
12. April 28, 2024 13. May 3, 2024	Miami (Fla.) at No. 4 Clemson		0	3 7	1	2-0	5-1 3-10	Ŵ, 17-1 L, 4-11
12. April 28, 2024	Miami (Fla.)		0	3	1		5-1	Ŵ, 17-1
12. April 28, 2024 13. May 3, 2024 14. May 3, 2024 JOHN GIESLER	Miami (Fla.) at No. 4 Clemson at No. 4 Clemson Opponent		0	3 7 7 Inning	1 1 0uts	2-0 1-1 Count	5-1 3-10 6-8 Score	W, 17-1 L, 4-11 W, 14-12
12. April 28, 2024 13. May 3, 2024 14. May 3, 2024 JOHN GIESLER 1. Feb. 25, 2022	Miami (Fla.) at No. 4 Clemson at No. 4 Clemson Opponent Gardner-Webb	*	0	3 7 7 Inning 7	1 1 1 Outs 2	2-0 1-1 Count 3-0	5-1 3-10 6-8 Score 12-0	W, 17-1 L, 4-11 W, 14-12 Final W, 14-0
12. April 28, 2024 13. May 3, 2024 14. May 3, 2024 JOHN GIESLER 1. Feb. 25, 2022 2. April 2, 2023	Miami (Fla.) at No. 4 Clemson at No. 4 Clemson Opponent Gardner-Webb Boston College	*	0	3 7 7 Inning 7 4	1 1 1 Outs 2	2-0 1-1 Count 3-0 3-2	5-1 3-10 6-8 Score 12-0 3-5	W, 17-1 L, 4-11 W, 14-12 Final W, 14-0 L, 12-24
12. April 28, 2024 13. May 3, 2024 14. May 3, 2024 JOHN GIESLER 1. Feb. 25, 2022 2. April 2, 2023 3. April 2, 2023	Miami (Fla.) at No. 4 Clemson at No. 4 Clemson Opponent Gardner-Webb Boston College Boston College	*	0	3 7 7 Inning 7 4	1 1 1 Outs 2 0	2-0 1-1 Count 3-0 3-2 3-2	5-1 3-10 6-8 Score 12-0 3-5 10-24	W, 17-1 L, 4-11 W, 14-12 Final W, 14-0 L, 12-24 L, 12-24
12. April 28, 2024 13. May 3, 2024 14. May 3, 2024 JOHN GIESLER 1. Feb. 25, 2022 2. April 2, 2023 3. April 2, 2023 4. April 21, 2023	Miami (Fla.) at No. 4 Clemson at No. 4 Clemson Opponent Gardner-Webb Boston College No. 17 Miami (Fla.)	*	0	3 7 7 Inning 7 4 9	1 1 1 Outs 2 0 1	2-0 1-1 Count 3-0 3-2 3-2 0-0	5-1 3-10 6-8 Score 12-0 3-5 10-24 0-3	W, 17-1 L, 4-11 W, 14-12 Final W, 14-0 L, 12-24 L, 12-24 L, 2-4
12. April 28, 2024 13. May 3, 2024 14. May 3, 2024 JOHN GIESLER 1. Feb. 25, 2022 2. April 2, 2023 3. April 2, 2023 4. April 21, 2023 5. April 23, 2023	Miami (Fla.) at No. 4 Clemson at No. 4 Clemson Opponent Gardner-Webb Boston College Boston College No. 17 Miami (Fla.) No. 17 Miami (Fla.)	*	0	3 7 7 Inning 7 4 9 5	1 1 1 Outs 2 0 1 1	2-0 1-1 Count 3-0 3-2 3-2 0-0 2-2	5-1 3-10 6-8 Score 12-0 3-5 10-24 0-3 4-2	W, 17-1 L, 4-11 W, 14-12 Final W, 14-0 L, 12-24 L, 12-24 L, 2-4 W, 9-5
12. April 28, 2024 13. May 3, 2024 14. May 3, 2024 JOHN GIESLER 1. Feb. 25, 2022 2. April 2, 2023 3. April 2, 2023 4. April 21, 2023 5. April 23, 2023 6. April 28, 2023	Miami (Fla.) at No. 4 Clemson at No. 4 Clemson Opponent Gardner-Webb Boston College Boston College No. 17 Miami (Fla.) No. 17 Miami (Fla.) Gardner-Webb	*	0	3 7 7 Inning 7 4 9 5 3 4	1 1 1 2 0 1 1 1 2	2-0 1-1 Count 3-0 3-2 3-2 0-0 2-2 2-1	5-1 3-10 6-8 Score 12-0 3-5 10-24 0-3 4-2 8-3	W, 17-1 L, 4-11 W, 14-12 Final W, 14-0 L, 12-24 L, 12-24 U, 9-5 W, 15-5
12. April 28, 2024 13. May 3, 2024 14. May 3, 2024 JOHN GIESLER 1. Feb. 25, 2022 2. April 2, 2023 3. April 2, 2023 4. April 21, 2023 5. April 23, 2023 6. April 28, 2023 7. May 7, 2023 8. May 12, 2023	Miami (Fla.) at No. 4 Clemson at No. 4 Clemson Opponent Gardner-Webb Boston College Boston College No. 17 Miami (Fla.) No. 17 Miami (Fla.)	*	0	3 7 7 Inning 7 4 9 5	1 1 1 Outs 2 0 1 1	2-0 1-1 Count 3-0 3-2 3-2 0-0 2-2	5-1 3-10 6-8 Score 12-0 3-5 10-24 0-3 4-2	W, 17-1 L, 4-11 W, 14-12 Final W, 14-0 L, 12-24 L, 12-24 L, 2-4 W, 9-5
12. April 28, 2024 13. May 3, 2024 14. May 3, 2024 JOHN GIESLER 1. Feb. 25, 2022 2. April 2, 2023 3. April 2, 2023 4. April 21, 2023 5. April 23, 2023 6. April 28, 2023 7. May 7, 2023 8. May 12, 2023 9. May 23, 2023	Miami (Fla.) at No. 4 Clemson at No. 4 Clemson Opponent Gardner-Webb Boston College Boston College No. 17 Miami (Fla.) No. 17 Miami (Fla.) Gardner-Webb Pitt	*	0	3 7 7 Inning 7 4 9 5 3 4 6	1 1 1 2 0 1 1 1 1 2 2	2-0 1-1 Count 3-0 3-2 3-2 0-0 2-2 2-1 3-2 2-1	5-1 3-10 6-8 Score 12-0 3-5 10-24 0-3 4-2 8-3 9-2	W, 17-1 L, 4-11 W, 14-12 Final W, 14-0 L, 12-24 L, 12-24 U, 9-5 W, 15-5 W, 15-3
12. April 28, 2024 13. May 3, 2024 14. May 3, 2024 JOHN GIESLER 1. Feb. 25, 2022 2. April 2, 2023 3. April 2, 2023 4. April 21, 2023 5. April 23, 2023 6. April 28, 2023 7. May 7, 2023	Miami (Fla.) at No. 4 Clemson at No. 4 Clemson Opponent Gardner-Webb Boston College No. 17 Miami (Fla.) No. 17 Miami (Fla.) Gardner-Webb Pitt at No. 10 Duke	*	0	3 7 7 Inning 7 4 9 5 3 4 6	1 1 1 2 0 1 1 1 1 2 2 2	2-0 1-1 Count 3-0 3-2 3-2 0-0 2-2 2-1 3-2	5-1 3-10 6-8 Score 12-0 3-5 10-24 0-3 4-2 8-3 9-2 2-0	W, 17-1 L, 4-11 W, 14-12 Final W, 14-0 L, 12-24 L, 12-24 L, 2-4 W, 9-5 W, 15-5 W, 15-3 W, 8-5
12. April 28, 2024 13. May 3, 2024 14. May 3, 2024 JOHN GIESLER 1. Feb. 25, 2022 2. April 2, 2023 3. April 2, 2023 4. April 21, 2023 5. April 23, 2023 6. April 28, 2023 7. May 7, 2023 8. May 12, 2023 9. May 23, 2023 10. Feb. 23, 2024 11. April 7, 2024	Miami (Fla.) at No. 4 Clemson at No. 4 Clemson Opponent Gardner-Webb Boston College Boston College Boston College No. 17 Miami (Fla.) No. 17 Miami (Fla.) Gardner-Webb Pitt at No. 10 Duke vs. North Carolina Cornell	*	0	3 7 7 Inning 7 4 9 5 3 4 6 1 6 1 6	0 Uts 2 0 1 1 1 2 2 2 2 2 0 0 0 0	2-0 1-1 Count 3-0 3-2 3-2 0-0 2-2 2-1 3-2 2-1 2-1 2-1 1-0	5-1 3-10 6-8 Score 12-0 3-5 10-24 0-3 4-2 8-3 9-2 2-0 1-4 4-5 1-0	W, 17-1 L, 4-11 W, 14-12 Final W, 14-0 L, 12-24 L, 12-24 L, 2-4 W, 9-5 W, 15-3 W, 8-5 L, 5-11 W, 9-6 W, 7-4
12. April 28, 2024 13. May 3, 2024 14. May 3, 2024 JOHN GIESLER 1. Feb. 25, 2022 2. April 2, 2023 3. April 21, 2023 5. April 23, 2023 6. April 28, 2023 7. May 7, 2023 8. May 12, 2023 9. May 23, 2023 10. Feb. 23, 2024 11. April 7, 2024 12. April 10, 2024	Miami (Fla.) at No. 4 Clemson at No. 4 Clemson Opponent Gardner-Webb Boston College No. 17 Miami (Fla.) No. 17 Miami (Fla.) Gardner-Webb Pitt at No. 10 Duke vs. North Carolina Cornell Pitt Ga. Southern	*	0	3 7 7 Inning 7 4 9 5 3 4 6 1 6 1 6 8 2 6	0 Uts 2 0 1 1 1 2 2 2 2 2 0 0 0 2 2	2-0 1-1 Count 3-0 3-2 3-2 0-0 2-2 2-1 3-2 2-1 2-2 1-0 1-1	5-1 3-10 6-8 Score 12-0 3-5 10-24 0-3 4-2 8-3 9-2 2-0 1-4 4-5 1-0 2-2	W, 17-1 L, 4-11 W, 14-12 Final W, 14-0 L, 12-24 L, 12-24 L, 2-4 W, 9-5 W, 15-3 W, 8-5 L, 5-11 W, 9-6 W, 7-4 W, 5-4
12. April 28, 2024 13. May 3, 2024 14. May 3, 2024 15. Feb. 25, 2022 2. April 2, 2023 3. April 2, 2023 4. April 21, 2023 5. April 23, 2023 6. April 28, 2023 7. May 7, 2023 8. May 12, 2023 9. May 23, 2023 10. Feb. 23, 2024 11. April 7, 2024 12. April 10, 2024 13. April 14, 2024	Miami (Fla.) at No. 4 Clemson at No. 4 Clemson Opponent Gardner-Webb Boston College No. 17 Miami (Fla.) No. 17 Miami (Fla.) Gardner-Webb Pitt at No. 10 Duke vs. North Carolina Cornell Pitt Ga. Southern No. 16 Virginia Tech	*	0	3 7 7 7 Inning 7 4 9 5 3 4 6 1 6 8 8 2 6 6	0 Outs 2 0 1 1 1 1 2 2 2 2 0 0 0 2 2 0 0 0 0 0	2-0 1-1 Count 3-0 3-2 3-2 0-0 2-2 2-1 3-2 2-1 2-2 1-0 1-1 1-0 0-0	5-1 3-10 6-8 Score 12-0 3-5 10-24 0-3 4-2 8-3 9-2 2-0 1-4 4-5 1-0 2-2 6-7	W, 17-1 L, 4-11 W, 14-12 Final W, 14-0 L, 12-24 L, 12-24 U, 9-5 W, 15-5 W, 15-5 W, 15-3 W, 8-5 L, 5-11 W, 9-6 W, 7-4 W, 5-4 W, 11-7
12. April 28, 2024 13. May 3, 2024 14. May 3, 2024 15. Feb. 25, 2022 2. April 2, 2023 3. April 2, 2023 4. April 21, 2023 6. April 28, 2023 7. May 7, 2023 8. May 12, 2023 9. May 23, 2023 10. Feb. 23, 2024 11. April 7, 2024 12. April 10, 2024 13. April 14, 2024 14. April 23, 2024	Miami (Fla.) at No. 4 Clemson at No. 4 Clemson Opponent Gardner-Webb Boston College No. 17 Miami (Fla.) No. 17 Miami (Fla.) Gardner-Webb Pitt at No. 10 Duke vs. North Carolina Cornell Pitt Ga. Southern No. 16 Virginia Tech Kennesaw State	*	0	3 7 7 Inning 7 4 9 5 3 4 6 1 6 8 2 6 6	0 Uts 2 0 1 1 1 2 2 2 2 0 0 0 2 0 0 1 1	2-0 1-1 Count 3-0 3-2 3-2 0-0 2-2 2-1 3-2 2-1 2-2 1-0 1-1 1-0 0-0 0-0	5-1 3-10 6-8 Score 12-0 3-5 10-24 0-3 4-2 8-3 9-2 2-0 1-4 4-5 1-0 2-2 6-7	W, 17-1 L, 4-11 W, 14-12 Final W, 14-0 L, 12-24 L, 12-24 W, 9-5 W, 15-5 W, 15-5 W, 15-5 W, 8-5 L, 5-11 W, 9-6 W, 7-4 W, 5-4 W, 11-7 W, 13-2
12. April 28, 2024 13. May 3, 2024 14. May 3, 2024 14. May 3, 2024 JOHN GIESLER 1. Feb. 25, 2022 2. April 2, 2023 3. April 2, 2023 4. April 21, 2023 5. April 28, 2023 7. May 7, 2023 8. May 12, 2023 9. May 23, 2023 10. Feb. 23, 2024 11. April 7, 2024 12. April 10, 2024 13. April 10, 2024 14. April 23, 2024 15. April 28, 2024	Miami (Fla.) at No. 4 Clemson at No. 4 Clemson at No. 4 Clemson Opponent Gardner-Webb Boston College Boston College No. 17 Miami (Fla.) No. 17 Miami (Fla.) Gardner-Webb Pitt at No. 10 Duke vs. North Carolina Cornell Pitt Ga. Southern No. 16 Virginia Tech Kennesaw State Miami (Fla.)	*	0	3 7 7 Inning 7 4 9 5 3 4 6 1 1 6 8 2 6 6 7 3	0 Uts 2 0 1 1 1 2 2 2 2 0 0 0 2 0 1 1 1 1	2-0 1-1 Count 3-0 3-2 3-2 0-0 2-2 2-1 3-2 2-1 1-0 1-1 1-0 0-0 3-2	5-1 3-10 6-8 Score 12-0 3-5 10-24 0-3 4-2 8-3 9-2 2-0 1-4 4-5 1-0 2-2 6-7 11-2 5-1	W, 17-1 L, 4-11 W, 14-12 Final W, 14-0 L, 12-24 L, 12-24 U, 9-5 W, 15-5 W, 15-3 W, 8-5 L, 5-11 W, 9-6 W, 7-4 W, 5-4 W, 11-7 W, 13-2 W, 17-1
12. April 28, 2024 13. May 3, 2024 14. May 3, 2024 14. May 3, 2024 JOHN GIESLER 1. Feb. 25, 2022 2. April 2, 2023 3. April 21, 2023 5. April 23, 2023 6. April 28, 2023 7. May 7, 2023 8. May 12, 2023 9. May 23, 2023 10. Feb. 23, 2024 11. April 7, 2024 12. April 10, 2024 13. April 11, 2024 14. April 23, 2024 15. April 28, 2024 16. April 28, 2024	Miami (Fla.) at No. 4 Clemson at No. 4 Clemson at No. 4 Clemson Opponent Gardner-Webb Boston College Boston Co	*	0	3 7 7 Inning 7 4 9 5 3 4 6 1 6 8 2 6 6	0 Uts 2 0 1 1 1 2 2 2 2 0 0 0 2 0 0 1 1	2-0 1-1 Count 3-0 3-2 3-2 0-0 2-2 2-1 3-2 2-1 2-2 1-0 1-1 1-0 0-0 0-0 3-2 2-0	5-1 3-10 6-8 Score 12-0 3-5 10-24 0-3 4-2 8-3 9-2 2-0 1-4 4-5 1-0 2-2 6-7 11-2 5-1 7-1	W, 17-1 L, 4-11 W, 14-12 Final W, 14-0 L, 12-24 L, 12-24 L, 2-4 W, 9-5 W, 15-5 W, 15-3 W, 8-5 L, 5-11 W, 9-6 W, 7-4 W, 5-4 W, 13-2 W, 13-2 W, 17-1 W, 17-1
12. April 28, 2024 13. May 3, 2024 14. May 3, 2024 14. May 3, 2024 15. April 2, 2023 2. April 2, 2023 3. April 2, 2023 4. April 21, 2023 5. April 23, 2023 6. April 28, 2023 7. May 7, 2023 8. May 12, 2023 9. May 23, 2023 10. Feb. 23, 2024 11. April 7, 2024 12. April 10, 2024 13. April 11, 2024 14. April 23, 2024 15. April 28, 2024 16. April 28, 2024 17. May 3, 2024	Miami (Fla.) at No. 4 Clemson at No. 4 Clemson at No. 4 Clemson Opponent Gardner-Webb Boston College No. 17 Miami (Fla.) No. 17 Miami (Fla.) Gardner-Webb Pitt at No. 10 Duke vs. North Carolina Cornell Pitt Ga. Southern No. 16 Virginia Tech Kennesaw State Miami (Fla.) Miami (Fla.) at No. 4 Clemson	*	0	3 7 7 Inning 7 4 9 5 3 4 6 1 6 8 2 6 6 6 7 3 4	0 Uts 2 0 1 1 1 2 2 2 2 0 0 0 2 0 1 1 1 1 1 1	2-0 1-1 Count 3-0 3-2 3-2 0-0 2-2 2-1 3-2 2-1 2-2 1-0 1-1 1-0 0-0 0-0 3-2 2-2	5-1 3-10 6-8 Score 12-0 3-5 10-24 0-3 4-2 8-3 9-2 2-0 1-4 4-5 1-0 2-2-2 6-7 11-2 5-1 7-1 2-7	W, 17-1 L, 4-11 W, 14-12 Final W, 14-0 L, 12-24 L, 12-24 U, 9-5 W, 15-5 W, 15-5 W, 15-5 W, 15-11 W, 9-6 W, 7-4 W, 5-4 W, 5-4 W, 5-4 W, 17-1 W, 13-2 W, 17-1 W, 17-1 W, 14-12
12. April 28, 2024 13. May 3, 2024 14. May 3, 2024 14. May 3, 2024 15. April 2, 2023 2. April 2, 2023 3. April 2, 2023 4. April 21, 2023 5. April 23, 2023 6. April 28, 2023 7. May 7, 2023 8. May 12, 2023 9. May 23, 2023 10. Feb. 23, 2024 11. April 7, 2024 12. April 10, 2024 13. April 14, 2024 14. April 23, 2024 15. April 28, 2024 16. April 28, 2024 17. May 3, 2024	Miami (Fla.) at No. 4 Clemson at No. 4 Clemson at No. 4 Clemson Opponent Gardner-Webb Boston College No. 17 Miami (Fla.) No. 17 Miami (Fla.) Gardner-Webb Pitt at No. 10 Duke vs. North Carolina Cornell Pitt Gas. Southern No. 16 Virginia Tech Kennesaw State Miami (Fla.) Miami (Fla.) at No. 4 Clemson Opponent	*	0	3 7 7 1nning 7 4 9 5 3 4 6 1 1 6 8 2 6 6 7 3 4 6	0 Uts 2 0 1 1 1 2 2 2 2 0 0 0 2 2 0 0 1 1 1 1	2-0 1-1 Count 3-0 3-2 3-2 0-0 2-2 2-1 3-2 2-1 2-2 1-0 1-1 1-0 0-0 0-0 3-2 2-0 0-2 Count	5-1 3-10 6-8 Score 12-0 3-5 10-24 0-3 4-2 8-3 9-2 2-0 1-4 4-5 1-0 2-2 6-7 11-2 5-1 7-1 2-7	W, 17-1 L, 4-11 W, 14-12 Final W, 14-0 L, 12-24 L, 12-24 U, 9-5 W, 15-5 W, 15-5 W, 15-5 W, 8-5 L, 5-11 W, 9-6 W, 7-4 W, 5-4 W, 11-7 W, 11-7 W, 11-7 W, 11-1 W, 17-1 W, 17-1 W, 14-12
12. April 28, 2024 13. May 3, 2024 14. May 3, 2024 14. May 3, 2024 15. April 21, 2023 16. April 21, 2023 17. May 7, 2023 18. May 12, 2023 19. May 23, 2023 10. Feb. 23, 2024 11. April 7, 2024 12. April 10, 2024 13. April 10, 2024 14. April 29, 2024 15. April 28, 2024 16. April 28, 2024 17. May 3, 2024 18. April 29, 2024 19. April 29, 2024 19. April 29, 2024 19. April 29, 2024 10. April 29, 2024 11. April 29, 2024 12. April 29, 2024 13. April 29, 2024 14. April 29, 2024 15. April 28, 2024 16. April 28, 2024 17. May 3, 2024 17. May 3, 2024 17. Feb. 16, 2024	Miami (Fla.) at No. 4 Clemson at No. 4 Clemson at No. 4 Clemson at No. 4 Clemson Opponent Gardner-Webb Boston College Boston College Boston College Ro. 17 Miami (Fla.) No. 17 Miami (Fla.) Gardner-Webb Pitt at No. 10 Duke vs. North Carolina Cornell Pitt Ga. Southern No. 16 Virginia Tech Kennesaw State Miami (Fla.) Miami (Fla.) at No. 4 Clemson Opponent Radford	* *	0	3 7 7 1nning 7 4 9 5 3 4 6 1 1 6 8 2 6 6 6 7 3 4 6 6 1 1 6 6 7	Outs 2 0 1 1 1 2 2 2 0 0 0 1 1 1 1 1 2 2 0 0 0 0	2-0 1-1 Count 3-0 3-2 3-2 0-0 2-2 2-1 3-2 2-1 1-0 1-1 1-0 0-0 3-2 2-0 0-2 Count 0-2	5-1 3-10 6-8 Score 12-0 3-5 10-24 0-3 4-2 8-3 9-2 2-0 1-4 4-5 1-0 2-2 6-7 11-2 5-1 7-1 2-7 Score 11-8	W, 17-1 L, 4-11 W, 14-12 Final W, 14-0 L, 12-24 L, 12-24 L, 2-4 W, 9-5 W, 15-5 W, 15-3 W, 8-5 L, 5-11 W, 9-6 W, 7-4 W, 5-4 W, 11-7 W, 11-7 W, 11-1 W, 17-1 W, 17-1 W, 14-12 Final W, 21-8
12. April 28, 2024 13. May 3, 2024 14. May 3, 2024 14. May 3, 2024 15. Feb. 25, 2022 2. April 2, 2023 3. April 21, 2023 4. April 21, 2023 5. April 23, 2023 6. April 28, 2023 7. May 7, 2023 8. May 12, 2023 9. May 23, 2023 10. Feb. 23, 2024 11. April 7, 2024 12. April 10, 2024 13. April 14, 2024 14. April 23, 2024 15. April 28, 2024 16. April 28, 2024 17. May 3, 2024 18. PAYTON GREEN 1. Feb. 16, 2024 2. Feb. 17, 2024	Miami (Fla.) at No. 4 Clemson at No. 4 Clemson at No. 4 Clemson Opponent Gardner-Webb Boston College No. 17 Miami (Fla.) No. 17 Miami (Fla.) Gardner-Webb Pitt at No. 10 Duke vs. North Carolina Cornell Pitt Ga. Southern No. 16 Virginia Tech Kennesaw State Miami (Fla.) at No. 4 Clemson Opponent Radford Radford Radford	* *	0	3 7 7 7 8 9 9 5 3 4 6 1 6 8 8 2 6 6 6 7 3 4 6 6 7	0 Uts 2 2 2 2 2 0 0 1 1 1 1 1 1 1 1 1 1 1 1 1	2-0 1-1 Count 3-0 3-2 3-2 0-0 2-2 2-1 3-2 2-1 1-0 1-1 1-0 0-0 3-2 2-0 0-2 Count 0-2 1-1	5-1 3-10 6-8 Score 12-0 3-5 10-24 0-3 4-2 8-3 9-2 2-0 1-4 4-5 1-0 2-2 6-7 11-2 5-1 7-1 2-7 Score 11-8 3-1	W, 17-1 L, 4-11 W, 14-12 W, 14-0 L, 12-24 L, 12-24 W, 9-5 W, 15-3 W, 15-3 W, 8-5 L, 5-11 W, 9-6 W, 7-4 W, 11-7 W, 13-2 W, 17-1 W, 17-1 W, 17-1 W, 14-12 W, 21-8 W, 7-3
12. April 28, 2024 13. May 3, 2024 14. May 3, 2024 14. May 3, 2024 15. Feb. 25, 2022 2. April 2, 2023 3. April 2, 2023 4. April 21, 2023 5. April 23, 2023 6. April 28, 2023 7. May 7, 2023 8. May 12, 2023 9. May 23, 2023 10. Feb. 23, 2024 11. April 7, 2024 12. April 10, 2024 13. April 14, 2024 14. April 23, 2024 15. April 28, 2024 17. May 3, 2024 17. May 3, 2024 18. PayTon GREEN 1. Feb. 16, 2024 2. Feb. 17, 2024 3. Feb. 17, 2024	Miami (Fla.) at No. 4 Clemson at No. 4 Clemson at No. 4 Clemson Opponent Gardner-Webb Boston College No. 17 Miami (Fla.) No. 17 Miami (Fla.) Gardner-Webb Pitt at No. 10 Duke vs. North Carolina Cornell Pitt Ga. Southern No. 16 Virginia Tech Kennesaw State Miami (Fla.) Miami (Fla.) Miami (Fla.) at No. 4 Clemson Opponent Radford Radford Radford Radford	* * *	0	3 7 7 1nning 7 4 9 5 3 4 6 1 1 6 8 2 6 6 6 7 3 4 6 6 1 1 6 6 7	Outs 2 0 1 1 1 2 2 2 0 0 0 1 1 1 1 1 2 2 0 0 0 0	2-0 1-1 Count 3-0 3-2 3-2 0-0 2-2 2-1 3-2 2-1 1-0 1-1 1-0 0-0 3-2 2-0 0-2 Count 0-2	5-1 3-10 6-8 Score 12-0 3-5 10-24 0-3 4-2 8-3 9-2 2-0 1-4 4-5 1-0 2-2 6-7 11-2 5-1 7-1 2-7 Score 11-8 3-1 0-3	W, 17-1 L, 4-11 W, 14-12 Final W, 14-0 L, 12-24 L, 12-24 L, 2-4 W, 9-5 W, 15-5 W, 15-5 W, 15-3 W, 8-5 L, 5-11 W, 9-6 W, 7-4 W, 5-4 W, 11-7 W, 13-2 W, 17-1 W, 17-1 W, 17-1 W, 17-1 W, 17-1 W, 17-1 W, 17-1 W, 17-3 W, 21-8 W, 21-8 W, 21-8 W, 21-8 W, 7-3 W, 6-3
12. April 28, 2024 13. May 3, 2024 14. May 3, 2024 14. May 3, 2024 15. Feb. 25, 2022 2. April 2, 2023 3. April 21, 2023 4. April 21, 2023 5. April 23, 2023 6. April 28, 2023 7. May 7, 2023 8. May 12, 2023 9. May 23, 2023 10. Feb. 23, 2024 11. April 7, 2024 12. April 10, 2024 13. April 14, 2024 14. April 23, 2024 15. April 28, 2024 16. April 28, 2024 17. May 3, 2024 18. PAYTON GREEN 1. Feb. 16, 2024 2. Feb. 17, 2024	Miami (Fla.) at No. 4 Clemson at No. 4 Clemson at No. 4 Clemson Opponent Gardner-Webb Boston College No. 17 Miami (Fla.) No. 17 Miami (Fla.) Gardner-Webb Pitt at No. 10 Duke vs. North Carolina Cornell Pitt Ga. Southern No. 16 Virginia Tech Kennesaw State Miami (Fla.) at No. 4 Clemson Opponent Radford Radford Radford	* * * *	0	3 7 7 7 Inning 7 4 9 5 3 4 6 1 6 8 2 6 6 6 7 3 4 6 1 1 6 8 2 6 6 7 7 8 8 8 8 8 8 8 8 8 8 8 8 8 8 8 8	0 Uts 2 2 2 2 2 2 0 0 1 1 1 1 1 1 1 1 1 1 1 1	2-0 1-1 Count 3-0 3-2 3-2 0-0 2-2 2-1 3-2 1-0 1-1 1-0 0-0 0-0 3-2 2-0 0-2 Count 0-2 1-1 2-0	5-1 3-10 6-8 Score 12-0 3-5 10-24 0-3 4-2 8-3 9-2 2-0 1-4 4-5 1-0 2-2 6-7 11-2 5-1 7-1 2-7 Score 11-8 3-1	W, 17-1 L, 4-11 W, 14-12 W, 14-0 L, 12-24 L, 12-24 W, 9-5 W, 15-3 W, 15-3 W, 8-5 L, 5-11 W, 9-6 W, 7-4 W, 11-7 W, 13-2 W, 17-1 W, 17-1 W, 17-1 W, 14-12 W, 21-8 W, 7-3
12. April 28, 2024 13. May 3, 2024 14. May 3, 2024 14. May 3, 2024 15. Feb. 25, 2022 2. April 2, 2023 3. April 21, 2023 4. April 21, 2023 5. April 23, 2023 6. April 28, 2023 7. May 7, 2023 8. May 12, 2023 9. May 23, 2023 10. Feb. 23, 2024 11. April 7, 2024 12. April 10, 2024 13. April 14, 2024 14. April 23, 2024 15. April 28, 2024 16. April 28, 2024 17. May 3, 2024 17. May 3, 2024 18. Feb. 16, 2024 2. Feb. 17, 2024 3. Feb. 18, 2024 4. Feb. 18, 2024 4. Feb. 18, 2024	Miami (Fla.) at No. 4 Clemson at No. 4 Clemson at No. 4 Clemson Opponent Gardner-Webb Boston College No. 17 Miami (Fla.) No. 17 Miami (Fla.) Cardner-Webb Pitt at No. 10 Duke vs. North Carolina Cornell Pitt Ga. Southern No. 16 Virginia Tech Kennesaw State Miami (Fla.) Miami (Fla.) Miami (Fla.) at No. 4 Clemson Opponent Radford Radford Radford Radford Cornell	* * *	0	3 7 7 7 8 9 5 3 4 6 1 6 8 2 6 6 6 7 3 4 6 1 6 8 2 6 6 6 7 8 9 9 9 9 9 9 9 9 9 9 9 9 9 9 9 9 9 9	Outs 2 0 1 1 1 2 2 2 2 0 0 1 1 1 1 1 0 0 0 0	2-0 1-1 Count 3-0 3-2 3-2 0-0 2-2 2-1 3-2 2-1 1-0 1-1 1-0 0-0 3-2 2-0 0-2 Count 0-2 1-1 2-0 1-0 1-0 0-0	5-1 3-10 6-8 Score 12-0 3-5 10-24 0-3 4-2 8-3 9-2 2-0 1-4 4-5 1-0 2-2 6-7 11-2 5-1 7-1 2-7 Score 11-8 3-1 0-3 6-5	W, 17-1 L, 4-11 W, 14-12 W, 14-0 L, 12-24 L, 12-24 W, 9-5 W, 15-3 W, 15-3 W, 8-5 L, 5-11 W, 9-6 W, 7-4 W, 11-7 W, 13-2 W, 17-1 W, 17-1 W, 17-1 W, 14-12 Final W, 21-8 W, 9-6 W, 7-3 W, 16-6 W, 9-6 W, 9-6 W, 9-6 W, 9-8 W, 16-6 W, 8-5
12. April 28, 2024 13. May 3, 2024 14. May 3, 2024 14. May 3, 2024 15. Feb. 25, 2022 2. April 2, 2023 3. April 2, 2023 4. April 21, 2023 5. April 23, 2023 6. April 28, 2023 7. May 7, 2023 8. May 12, 2023 9. May 23, 2023 10. Feb. 23, 2024 11. April 7, 2024 12. April 10, 2024 13. April 14, 2024 14. April 23, 2024 15. April 28, 2024 17. May 3, 2024 17. May 3, 2024 18. Peb. 18, 2024 19. PAYTON GREEN 1. Feb. 16, 2024 2. Feb. 17, 2024 3. Feb. 18, 2024 4. Feb. 23, 2024 5. March 9, 2024 6. March 15, 2024 6. March 15, 2024	Miami (Fla.) at No. 4 Clemson at No. 4 Clemson at No. 4 Clemson Opponent Gardner-Webb Boston College No. 17 Miami (Fla.) No. 17 Miami (Fla.) Gardner-Webb Pitt at No. 10 Duke vs. North Carolina Cornell Pitt Ga. Southern No. 16 Virginia Tech Kennesaw State Miami (Fla.) Miami (Fla.) at No. 4 Clemson Opponent Radford Radford Radford Radford Radford Cornell Youngstown State NC State Ga. Southern	* * * * * * * * * * * * * * * * * * * *	0	3 7 7 7 8 9 5 3 4 6 1 6 8 2 6 6 6 7 3 4 6 8 9 9 1 6 6 7 8 8 9 9 9 9 9 9 9 9 9 9 9 9 9 9 9 9 9	0 Uts 2 2 2 2 2 0 0 1 1 1 1 1 1 1 1 1 1 1 1 1	2-0 1-1 Count 3-0 3-2 3-2 0-0 2-2 2-1 3-2 1-0 1-1 1-0 0-0 0-0 3-2 2-0 0-2 Count 0-2 1-1 2-0 1-0 1-0 1-0 1-0 1-0 1-0 1-0 1-0 1-0 1	5-1 3-10 6-8 Score 12-0 3-5 10-24 0-3 4-2 8-3 9-2 2-0 1-4 4-5 1-0 2-2 6-7 11-2 5-1 7-1 2-7 Score 11-8 3-1 0-3 6-5 6-4 4-3 0-2	W, 17-1 L, 4-11 W, 14-12 W, 14-0 L, 12-24 L, 12-24 U, 9-5 W, 15-5 W, 15-5 W, 15-3 W, 8-5 L, 5-11 W, 9-6 W, 7-4 W, 5-4 W, 11-7 W, 13-2 W, 17-1 W, 17-1 W, 17-1 W, 14-12 Final W, 21-8 W, 9-6 W, 9-6 W, 19-6 W,
12. April 28, 2024 13. May 3, 2024 14. May 3, 2024 14. May 3, 2024 15. Feb. 25, 2022 2. April 2, 2023 3. April 2, 2023 4. April 21, 2023 5. April 23, 2023 6. April 28, 2023 7. May 7, 2023 8. May 12, 2023 9. May 23, 2023 10. Feb. 23, 2024 11. April 7, 2024 12. April 10, 2024 13. April 14, 2024 14. April 23, 2024 15. April 28, 2024 17. May 3, 2024 18. April 28, 2024 19. April 28, 2024 19. April 28, 2024 10. April 28, 2024 11. April 29, 2024 12. April 29, 2024 13. April 28, 2024 14. April 28, 2024 15. April 28, 2024 16. April 28, 2024 2024 21. Feb. 18, 2024 22. Feb. 17, 2024 23. Feb. 18, 2024 24. Feb. 23, 2024 25. March 9, 2024 26. March 15, 2024 27. April 10, 2024 28. April 23, 2024 29, 2024 2024 2024 2024 2024 2024 2024 2024	Miami (Fla.) at No. 4 Clemson at No. 4 Clemson at No. 4 Clemson Gardner-Webb Boston College No. 17 Miami (Fla.) No. 17 Miami (Fla.) Ar North Carolina Cornell Pitt Ga. Southern No. 16 Virginia Tech Kennesaw State Miami (Fla.) Miami (Fla.) Miami (Fla.) At No. 4 Clemson Opponent Radford Radford Radford Radford Cornell Youngstown State NC State Ga. Southern Kennesaw State Radford Radford Radford Radford Radford Radford Cornell Youngstown State NC State Ga. Southern Kennesaw State	*	0	3 7 7 7 Inning 7 4 9 5 3 4 6 6 6 6 7 3 4 6 6 6 6 7 3 4 6 6 6 7 8 9 9 9 9 9 9 9 9 9 9 9 9 9 9 9 9 9 9	0	2-0 1-1 Count 3-0 3-2 3-2 0-0 2-2 2-1 3-2 1-0 1-1 1-0 0-0 0-0 3-2 2-0 0-2 Count 0-2 1-1 2-0 1-0 1-0 0-0 0-0 1-0 1-0 0-0 1-0 1-0 1	5-1 3-10 6-8 Score 12-0 3-5 10-24 0-3 4-2 8-3 9-2 2-0 1-4 4-5 1-0 2-2 5-1 7-1 2-7 Score 11-8 3-1 0-3 6-5 6-4 4-3 0-2 9-2	W, 17-1 L, 4-11 W, 14-12 Final W, 14-0 L, 12-24 L, 12-24 W, 9-5 W, 15-5 W, 15-5 W, 15-5 W, 15-11 W, 9-6 W, 7-4 W, 5-4 W, 11-7 W, 13-2 W, 17-1 W, 14-12 Final W, 21-8 W, 7-3 W, 6-3 W, 9-6 W, 16-6 W, 16-6 W, 16-6 W, 15-3 W, 15-3
12. April 28, 2024 13. May 3, 2024 14. May 3, 2024 14. May 3, 2024 15. Feb. 25, 2022 2. April 2, 2023 3. April 21, 2023 4. April 21, 2023 5. April 23, 2023 6. April 28, 2023 7. May 7, 2023 8. May 12, 2023 9. May 23, 2023 10. Feb. 23, 2024 11. April 7, 2024 12. April 10, 2024 13. April 14, 2024 14. April 28, 2024 15. April 28, 2024 17. May 3, 2024 18. April 28, 2024 19. April 28, 2024 2. Feb. 17, 2024 3. Feb. 18, 2024 4. Feb. 23, 2024 5. March 9, 2024 6. March 15, 2024 7. April 10, 2024 8. April 20, 2024 9. April 20, 2024	Miami (Fla.) at No. 4 Clemson at No. 4 Clemson at No. 4 Clemson Opponent Gardner-Webb Boston College No. 17 Miami (Fla.) No. 17 Miami (Fla.) Gardner-Webb Pitt at No. 10 Duke vs. North Carolina Cornell Pitt Ga. Southern No. 16 Virginia Tech Kennesaw State Miami (Fla.) Miami (Fla.) at No. 4 Clemson Opponent Radford Radford Radford Radford Cornell Youngstown State NC State Ga. Southern Kennesaw State Miami (Fla.)	*	0	3 7 7 7 Inning 7 4 9 5 3 4 6 8 2 6 6 7 3 4 6 6 7 3 4 6 6 7 3 4 6 6 7 7 8 7 8 8 8 8 8 8 8 8 8 8 8 8 8 8	Outs 2 0 1 1 1 2 2 2 2 0 0 1 1 1 1 1 0 0 0 0	2-0 1-1 Count 3-0 3-2 3-2 0-0 2-2 2-1 3-2 2-1 1-0 1-1 1-0 0-0 0-0 3-2 2-0 0-2 Count 0-2 1-1 2-0 1-0 1-0 0-0 0-0 2-1	5-1 3-10 6-8 Score 12-0 3-5 10-24 4-2 8-3 9-2 2-0 1-4 4-5 1-0 2-2 5-1 7-1 2-7 Score 11-8 3-1 0-3 6-5 6-4 4-3 0-2 9-2 3-3	W, 17-1 L, 4-11 W, 14-12 Final W, 14-0 L, 12-24 L, 12-24 L, 2-4 W, 9-5 W, 15-5 W, 15-5 W, 15-1 W, 9-6 W, 7-4 W, 5-4 W, 11-7 W, 11-7 W, 17-1 W, 14-12 Final W, 21-8 W, 7-3 W, 6-3 W, 6-3 W, 16-6 W, 8-5 W, 16-6 W, 13-2 L, 4-6
12. April 28, 2024 13. May 3, 2024 14. May 3, 2024 14. May 3, 2024 15. Feb. 25, 2022 2. April 2, 2023 3. April 2, 2023 4. April 21, 2023 5. April 23, 2023 6. April 28, 2023 7. May 7, 2023 8. May 12, 2023 9. May 23, 2023 10. Feb. 23, 2024 11. April 7, 2024 12. April 10, 2024 13. April 14, 2024 14. April 23, 2024 15. April 28, 2024 17. May 3, 2024 18. April 28, 2024 19. April 28, 2024 19. April 28, 2024 10. April 28, 2024 11. April 29, 2024 12. April 29, 2024 13. April 28, 2024 14. April 28, 2024 15. April 28, 2024 16. April 28, 2024 2024 21. Feb. 18, 2024 22. Feb. 17, 2024 23. Feb. 18, 2024 24. Feb. 23, 2024 25. March 9, 2024 26. March 15, 2024 27. April 10, 2024 28. April 23, 2024 29, 2024 2024 2024 2024 2024 2024 2024 2024	Miami (Fla.) at No. 4 Clemson at No. 4 Clemson at No. 4 Clemson Gardner-Webb Boston College No. 17 Miami (Fla.) No. 17 Miami (Fla.) Ar North Carolina Cornell Pitt Ga. Southern No. 16 Virginia Tech Kennesaw State Miami (Fla.) Miami (Fla.) Miami (Fla.) At No. 4 Clemson Opponent Radford Radford Radford Radford Cornell Youngstown State NC State Ga. Southern Kennesaw State Radford Radford Radford Radford Radford Radford Cornell Youngstown State NC State Ga. Southern Kennesaw State	*	0	3 7 7 7 Inning 7 4 9 5 3 4 6 6 6 6 7 3 4 6 6 6 6 7 3 4 6 6 6 7 8 9 9 9 9 9 9 9 9 9 9 9 9 9 9 9 9 9 9	0	2-0 1-1 Count 3-0 3-2 3-2 0-0 2-2 2-1 3-2 1-0 1-1 1-0 0-0 0-0 3-2 2-0 0-2 Count 0-2 1-1 2-0 1-0 1-0 0-0 0-0 1-0 1-0 0-0 1-0 1-0 1	5-1 3-10 6-8 Score 12-0 3-5 10-24 0-3 4-2 8-3 9-2 2-0 1-4 4-5 1-0 2-2 5-1 7-1 2-7 Score 11-8 3-1 0-3 6-5 6-4 4-3 0-2 9-2	W, 17-1 L, 4-11 W, 14-12 Final W, 14-0 L, 12-24 L, 12-24 W, 9-5 W, 15-5 W, 15-5 W, 15-5 W, 15-11 W, 9-6 W, 7-4 W, 5-4 W, 11-7 W, 13-2 W, 17-1 W, 14-12 Final W, 21-8 W, 7-3 W, 6-3 W, 9-6 W, 16-6 W, 16-6 W, 16-6 W, 15-3 W, 15-3
12. April 28, 2024 13. May 3, 2024 14. May 3, 2024 14. May 3, 2024 15. Feb. 25, 2022 2. April 2, 2023 3. April 21, 2023 4. April 21, 2023 5. April 23, 2023 6. April 28, 2023 7. May 7, 2023 8. May 12, 2023 9. May 23, 2023 10. Feb. 23, 2024 11. April 7, 2024 12. April 10, 2024 13. April 14, 2024 14. April 28, 2024 15. April 28, 2024 17. May 3, 2024 18. April 28, 2024 19. April 28, 2024 2. Feb. 17, 2024 3. Feb. 18, 2024 4. Feb. 23, 2024 5. March 9, 2024 6. March 15, 2024 7. April 10, 2024 8. April 20, 2024 9. April 20, 2024	Miami (Fla.) at No. 4 Clemson at No. 4 Clemson at No. 4 Clemson Opponent Gardner-Webb Boston College No. 17 Miami (Fla.) No. 17 Miami (Fla.) Gardner-Webb Pitt at No. 10 Duke vs. North Carolina Cornell Pitt Ga. Southern No. 16 Virginia Tech Kennesaw State Miami (Fla.) Miami (Fla.) at No. 4 Clemson Opponent Radford Radford Radford Radford Cornell Youngstown State NC State Ga. Southern Kennesaw State Miami (Fla.)	*	0	3 7 7 7 Inning 7 4 9 5 3 4 6 8 2 6 6 7 3 4 6 6 7 3 4 6 6 7 3 4 6 6 7 7 8 7 8 8 8 8 8 8 8 8 8 8 8 8 8 8	Outs 2 0 1 1 1 2 2 2 2 0 0 1 1 1 1 1 0 0 0 0	2-0 1-1 Count 3-0 3-2 3-2 0-0 2-2 2-1 3-2 2-1 1-0 1-1 1-0 0-0 0-0 3-2 2-0 0-2 Count 0-2 1-1 2-0 1-0 1-0 0-0 0-0 2-1	5-1 3-10 6-8 Score 12-0 3-5 10-24 4-2 8-3 9-2 2-0 1-4 4-5 1-0 2-2 5-1 7-1 2-7 Score 11-8 3-1 0-3 6-5 6-4 4-3 0-2 9-2 3-3	W, 17-1 L, 4-11 W, 14-12 Final W, 14-0 L, 12-24 L, 12-24 L, 2-4 W, 9-5 W, 15-5 W, 15-5 W, 15-1 W, 9-6 W, 7-4 W, 5-4 W, 11-7 W, 11-7 W, 17-1 W, 14-12 Final W, 21-8 W, 7-3 W, 6-3 W, 6-3 W, 16-6 W, 8-5 W, 16-6 W, 13-2 L, 4-6



CAREER HOM	IE RUNS	* – Leadoff ITF	– Inside-the-Pa	ırk GS — G	Grand Slam		
CAM JONES	Opponent	On Base	Inning	Outs	Count	Score	Final
1. Feb. 16, 2024	Radford	. 1	4	1	3-1	10-8	W, 21-8
2. March 9, 2024	Youngstown State		3	1	1-1	5-0	W, 17-7
3. April 19, 2024	at No. 10 Virginia G	0 3S 3	8	1	3-1	9-2	W, 13-2
CARSON KERCE	Opponent	On Base	Inning	Outs	Count	Score	Final
1. March 15, 2024	NC State	0	5	2	3-2	1-2	W, 8-5
2. March 16, 2024	NC State *	0	5	2	1-1	2-6	W, 8-7
VAHN LACKEY	Opponent	On Base	Inning	Outs	Count	Score	Final
1. Feb. 16, 2024	Radford	0	8	2	1-0	20-8	W, 21-8
2. Feb. 25, 2024	Cornell *	0	9	0	1-2	3-11	L, 4-11
3. May 3, 2024	at No. 4 Clemson	0	9	2	0-2	13-12	W, 14-12
JETT LOVETT	Opponent	On Base	Inning	Outs	Count	Score	Final
1. Mar. 19, 2022	Wake Forest	. 1	9	0	0-2	5-27	L, 7-27
TYLER MINNICK	Opponent	On Base	Inning	Outs	Count	Score	Final
1. Feb. 21, 2023	at Georgia Southern	2 .	2	1	1-0	1-5	W, 8-6
2. April 16, 2023	at Virginia Tech	0	8	2	0-0	1-9	L, 2-9
CARSTEN SABATHIA	Opponent	On Base	Inning	Outs	Count	Score	Final
1. March 4, 2023	Georgia	2 .	9	1	2-0	3-16	L, 6-16
	_					•	
TREY YUNGER	Opponent	On Base	Inning	Outs	Count	Score	Final
TREY YUNGER 1. Feb. 16, 2024		Un Base TP . 1	<u>inning</u> 6	2	2-0	12-8	W, 21-8
		<i>TP</i> . 1	6 1	2	2-0 1-1	12-8 0-0	W, 21-8 W, 15-5
1. Feb. 16, 2024	Radford /	<i>TP</i> . 1	6 1 2	2	2-0	12-8	W, 21-8
1. Feb. 16, 2024 2. March 17, 2024	Radford /7 NC State *	<i>TP</i> . 1	6 1	2	2-0 1-1	12-8 0-0	W, 21-8 W, 15-5
1. Feb. 16, 2024 2. March 17, 2024 3. March 17, 2024	Radford / / NC State * NC State	TP . 1	6 1 2	2	2-0 1-1 2-1	12-8 0-0 3-0	W, 21-8 W, 15-5 W, 15-5
1. Feb. 16, 2024 2. March 17, 2024 3. March 17, 2024 4. April 7, 2024	Radford // NC State * NC State at Pitt	TP . 1	6 1 2 7 Inning 6	2 0 2 1	2-0 1-1 2-1 2-0	12-8 0-0 3-0 4-1	W, 21-8 W, 15-5 W, 15-5 W, 7-4
1. Feb. 16, 2024 2. March 17, 2024 3. March 17, 2024 4. April 7, 2024 BOBBY ZMARZLAK	Radford // NC State * NC State at Pitt Opponent	TP . 1	6 1 2 7	2 0 2 1	2-0 1-1 2-1 2-0	12-8 0-0 3-0 4-1	W, 21-8 W, 15-5 W, 15-5 W, 7-4



STARTERS

STARTING PITCHER RECORDS

PITCHER	2024 STARTS	2024	CAREER
Carson Ballard	6	2-2	2-2
Dawson Brown	-	-	1-2
Terry Busse	1	0-0	0-1
Aeden Finateri	11	5-2	5-4
Camron Hill	4	1-1	1-2
Cam Jones	5	2-0	2-0
Ben King	=	-	0-1
Logan McGuire	8	2-3	4-4
Tate McKee	5	3-1	3-1
Mason Patel	4	0-2	0-2

^{*} CAREER RECORD IS RECORD AS A STARTER (NOT OVERALL)

STARTING PITCHERS GAME-BY-GAME

											SCORE	FINAL
PITCHER	DATE	OPPONENT	DEC.	IP	Н	R	ER	BB	S0	NP	W/LEF1	SCORE
Terry Busse	2/16	Radford	ND	1.0	3	6	6	3	0	40	5-6	21-8
Aeden Finateri	2/17	Radford	W	6.0	4	1	1	1	8	85	5-1	7-3
Mason Patel	2/18	Radford	ND	3.0	6	3	3	1	4	63	4-3	6-3
Logan McGuire	2/20	Ga. Southern	ND	4.0	2	3	3	3	7	78	1-3	7-4
Camron Hill	2/23	Cornell	ND	4.0	1	1	1	3	7	70	2-1	9-6
Aeden Finateri	2/24	Cornell	W	5.0	4	0	0	1	10	90	9-0	12-2
Mason Patel	2/25	Cornell	L	4.0	7	4	4	0	3	64	0-4	4-11
Carson Ballard	2/27	Ga. State	W	5.0	3	0	0	0	6	73	5-0	10-0
Aeden Finateri	3/2	Georgia	ND	6.0	4	1	1	2	3	85	1-1	1-3
Logan McGuire	3/3	Georgia	ND	5.0	3	2	2	0	9	90	6-2	9-11
Carson Ballard	3/6	Northeastern	L	4.0	7	4	2	2	2	82	0-4	0-7
Camron Hill	3/8	Youngstown St.	ND	3.2	8	3	3	2	4	75	1-3	15-5
Aeden Finateri	3/9-1	Youngstown St.	W	5.0	5	4	4	1	5	74	6-4	16-6
Tate McKee	3/9-2	Youngstown St.	W	4.0	2	0	0	1	7	56	7-0	17-7
Logan McGuire	3/10	Youngstown St.	W	5.0	6	2	2	3	5	78	9-2	18-2
Carson Ballard	3/12	Mercer	W	7.0	4	0	0	1	2	71	9-0	9-5
Mason Patel	3/15	NC State*	ND	4.0	5	2	2	2	2	82	1-2	8-5
Aeden Finateri	3/16	NC State*	ND	3.0	4	4	4	2	3	68	2-4	8-7
Logan McGuire	3/17	NC State*	W	5.0	2	1	1	4	5	88	10-1	15-5
Carson Ballard	3/19	Georgia State	ND	4.0	4	4	2	1	5	62	0-4	6-4
Mason Patel	3/22	North Carolina*	L	4.0	7	5	5	2	4	78	2-5	4-5
Aeden Finateri	3/23	North Carolina*	ND	3.2	5	4	3	3	4	76	2-4	5-11
Logan McGuire	3/24	North Carolina*	L	3.0	5	5	5	3	0	54	1-5	2-9
Carson Ballard	3/28	Boston College*	L	1.1	4	4	3	0	0	26	0-4	3-10
Aeden Finateri	3/29	Boston College*	ND	5.0	2	1	1	1	6	94	2-1	3-5
Logan McGuire	3/30	Boston College*	1	0.2	3	5	4	1	1	30	0-5	7-16
Carson Ballard	4/2	Presbyterian	ND	1.1	5	4	4	1	1	42	0-4	9-8
Aeden Finateri	4/5	Pitt	W	5.2	7	3	3	2	4	93	5-3	6-3
Cam Jones	4/6	Pitt	ND	4.1	7	2	2	4	1	80	1-2	2-3
Tate McKee	4/7	Pitt	W	5.0	1	1	1	3	9	85	3-1	7-4
Logan McGuire	4/10	Ga. Southern	ND	2.0	0	0	0	2	2	34	0-0	5-4
Aeden Finateri	4/12	Virginia Tech*	L	4.1	11	7	7	1	5	88	1-7	1-11
Cam Jones	4/13	Virginia Tech*	W	7.0	3	0	0	0	6	81	19-0	19-0
Tate McKee	4/14	Virginia Tech*	ND	1.1	5	6	5	0	1	40	0-6	11-7
Logan McGuire	4/16	Auburn	1	0.2	5	7	7	2	2	36	0-7	8-12
Aeden Finateri	4/19	Virginia*	W	6.2	12	2	1	0	8	99	7-2	13-2
Cam Jones	4/20	Virginia*	ND	5.0	4	3	3	1	3	74	1-3	7-8
Tate McKee	4/21	Virginia*	ND	2.1	5	6	6	3	1	69	5-6	17-12
Camron Hill	4/23	Kennesaw State	W	5.0	2	1	1	1	8	74	9-1	13-2
Aeden Finateri	4/26	Miami (Fla.)*	ND	7.0	6	3	3	0	5	86	3-3	4-6
Cam Jones	4/27	Miami (Fla.)*	W	9.0	6	4	4	0	7	111	9-4	9-4
Tate McKee	4/28	Miami (Fla.)*	W	5.0	1	1	1	2	9	91	17-1	17-1
Aeden Finateri	5/3	Clemson* [1]	L	2.0	7	7	7	0	3	39	1-7	4-11
Cam Jones	5/3	Clemson* [2]	ND	4.0	2	5	5	3	1	71	2-5	14-12
Tate McKee	5/5	Clemson*	I	3.1	6	6	6	2	3	66	1-6	3-9
	5/7	Aubum	L	4.0	3	3	2	2	 5	75	2-3	2-7
Camron Hill	J/ /	MUUUIII	L	4.0	J	J			Ü	70	2-3	2-1



BULLPEN GAME-BY-GAME

BULLPEN GA OPPONENT	DATE	W-L-S	PITCHERS	INN.	IP	Н	R-ER	BB-S0
Radford	2/16	1-0-0	King (W), McKee, Brown, Gaudette	2nd	8.0	5	2-2	6-10
Radford	2/17	0-0-1	Thomas, Diamant, Jones (S)	7th	3.0	0	2-1	4-3
Radford	2/18	1-0-1	Hill (W), Ballard (S)	4th	6.0	0	0-0	1-4
Ga. Southern	2/20	1-0-0	King, Brown, Jones (W)	5th	5.0	6	1-1	4-10
Cornell	2/23	1-0-0	Landry, Thomas, Stanford (W), Busse, Kovala	5th	5.0	7	5-4	7-4
Cornell	2/24	0-0-0	McKee, Barfield, Gaudette	6th	4.0	5	2-2	1-4
Cornell	2/25	0-0-0	Brown, Thomas, King, Kovala	5th	5.0	4	7-2	2-11
Ga. State	2/27	0-0-0	McKee, Stanford, Thomas	6th	4.0	1	0-0	1-8
Georgia	3/2	0-0-0	McKee (L), Jones	7th	2.0	3	2-2	1-2
Georgia	3/3	0-1-0	Stanford, King, Brown, Thomas, Jones (L), Patel	6th	3.0	9	9-9	5-4
Northeastern	3/6	0-0-0	Kovala, Stanford, Busse, Gaudette, Gaspard	5th	5.0	5	3-3	4-3
Youngstown St.	3/8	1-0-0	Patel	4th	4.1	2	2-2	2-5
Youngstown St.	3/9-1	0-0-0	Thomas, Barfield	6th	3.0	3	2-2	1-5
Youngstown St.	3/9-1	0-0-0	Brown, King, Landry, Gaspard	5th	3.0	<u> </u>	7-7	0-4
	3/9-2	0-0-0	Stanford, Gaudette	6th	2.0	0	0-0	0-4
Youngstown St.	3/10	0-0-0	•			0	5-5	1-4
Mercer NC State	3/12		Stanford, Gaudette, Jones	8th	2.0 5.0	3	3-3	5-5
		1-0-1	McKee (W), Hill, Jones (S)	5th				
NC State	3/16 3/17	1-0-0 0-0-0	Kovala, Barfield, Thomas (W) Barfield, Stanford, Gaudette, King	4th 6th	6.0 3.0	4 4	3-1 4-4	3-2 4-2
Ga. State	3/19	1-0-1	King, Brown, Hill (W), Jones (S)	5th	5.0	2	0-0	0-6
North Carolina	2/22	0-0-0	Busse, Thomas, King, Kovala	5th	4.0	1	0-0	2-4
North Carolina	2/23	0-1-0	McKee (L), Hill, Brown	4th	4.1	6	7-7	3-8
North Carolina	2/24	0-0-0	King, Thomas, Jones	4th	5.0	4	5-5	3-3
Boston College	3/28	0-0-0	Patel, Brown, Kovala, Hill, Busse, Diamant	2nd	7.2	14	6-5	3-8
Boston College	3/29	0-1-0	King, McKee (L), Thomas	6th	5.0	6	4-4	4-6
Boston College	3/30	0-0-0	Denby, Landry, Busse	1st	8.1	15	11-11	4-8
Presbyterian	4/2	1-0-0	King, Thomas, Barfield, Kovala, Brown (W)	2nd	8.2	2	4-4	3-13
Pitt	4/5	0-0-1	King, Brown (S)	6th	3.1	1	0-0	0-3
Pitt	4/6	0-1-0	Barfield, Thomas, King (L)	5th	3.2	3	1-1	4-2
Pitt	4/7	0-0-0	Kovala, Barfield, Brown	6th	4.0	4	3-3	3-4
Ga. Southern	4/10	1-0-1	Kovala, Busse, Thomas (W), Stanford, King (S)	3rd	7.0	7	4-4	1-7
Virginia Tech	4/12	0-0-0	Hill, Stanford, Gaspard, Ballard	5th	4.2	9	4-4	1-5
Virginia Tech	4/13	0-0-0	N/A					
Virginia Tech	4/14	1-0-1	King, Barfield, Thomas (W), Brown (S)	2nd	7.2	5	1-1	5-5
Auburn	4/16	0-0-0	Kovala, King, Barfield, Stanford, Ballard	1st	7.1	9	5-4	3-8
Virginia	4/19	0-0-0	King, Ballard	7th	1.1	1	0-0	3-0
Virginia	4/20	0-1-0	Brown, Kovala, Thomas (L)	6th	5.1	5	5-4	5-5
Virginia	4/21	1-0-0	King (W), Stanford, Patel	3rd	7.0	8	6-6	5-5
Kennesaw State	4/23	0-0-0	Gaspard, Barfield	6th	2.0	3	1-1	0-0
Miami (Fla.)	4/26	0-1-0	King (L), Thomas, Kovala	8th	2.0	2	3-3	4-2
Miami (Fla.)	4/27	0-0-0	N/A					
Miami (Fla.)	4/28	0-0-0	Brown, McGuire	6th	2.0	0	0-0	0-2
Clemson [1]	5/3	0-0-0	King, Ballard, Gaspard, Gaudette	3rd	6.0	9	4-4	0-7
Clemson [2]	5/3	1-0-0	Thomas, Kovala, Barfield, Brown, Stanford, Patel (W)	5th	5.0	9	7-7	4-9
Clemson	5/5	0-0-0	Barfield, King, Patel, Brown, Diamant, Busse	4th	4.2	2	3-3	2-4
Auburn	5/7	0-0-0	Kovala, Barfield, Brown, Thomas, Busse, Patel	5th	5.0	4	4-3	3-6
	0, 1	0 0 0			0.0			



OUT OF THE BULLPEN *

* DOES NOT INCLUDE STARTS

Player	era	w-l	app g	5	cg	sho	sv	ip	h	r	er	bb	so	2b	3b	hr b/avg	wp	hp	bk s	sfa s	sha
Logan McGuire	0.00	0-0	1 ()	0	0/0	0	1.0	0	0	0	0	1	0	0	0 .000	0	0	0	0	0
Carson Ballard	1.64	0-0	5 ()	0	0/0	1	11.0	7	2	2	3	10	1	0	0 .189	0	0	0	0	0
Michal Kovala	3.31	0-0	14 ()	0	0/0	0	16.1	16	10	6	14	16	3	0	2 .267	7	2	0	1	3
Jackson Gaspard	3.86	0-0	6 ()	0	0/0	0	4.2	5	2	2	0	2	2	0	0 .278	0	1	0	0	0
Terry Busse	4.50	0-0	8 ()	0	0/0	0	6.0	4	4	3	6	6	0	0	2 .190	1	1	1	0	1
Demitri Diamant	4.50	0-0	3 ()	0	0/0	0	2.0	1	1	1	2	1	0	0	0 .143	0	0	0	0	0
Brett Thomas	4.76	3-1	18 ()	0	0/1	0	22.2	21	14	12	19	26	5	0	1 .241	5	1	0	1	3
Brett Barfield	5.28	0-0	14 ()	0	0/0	0	15.1	19	12	9	9	17	4	0	0 .292	0	3	0	0	0
Cam Jones	5.40	1-1	9 ()	0	0/0	3	16.2	18	10	10	8	17	6	0	2 .290	0	0	0	3	1
Caden Gaudette	5.62	0-0	8 ()	0	0/0	0	8.0	9	5	5	3	6	3	0	2 .300	1	1	0	0	1
Dawson Brown	5.73	1-0	18 ()	0	0/0	2	22.0	18	14	14	8	36	2	0	3 .217	2	6	0	2	0
Riley Stanford	5.73	1-0	13 ()	0	0/1	0	11.0	14	8	7	9	12	1	0	2 .311	1	2	0	0	0
Tate McKee	6.08	1-3	7 ()	0	0/1	0	13.1	14	9	9	9	17	4	0	1 .269	1	0	0	0	2
Ben King	6.90	2-2	21 ()	0	0/0	1	30.0	29	27	23	12	31	7	0	6 .254	3	5	0	2	4
Mason Patel	6.91	2-0	7 ()	0	0/0	0	14.1	17	11	11	7	14	3	0	3 .315	2	2	0	3	1
Camron Hill	7.88	2-0	7 ()	0	0/0	0	8.0	10	7	7	5	9	2	1	3 .313	1	2	0	1	0
Camren Landry	43.20	0-0	3 ()	0	0/0	0	1.2	8	8	8	1	1	0	0	1 .571	0	1	0	0	0
Brett Denby	99.00	0-0	1 ()	0	0/0	0	0.0	2	2	2	2	0	0	0	0 1.000	1	0	0	0	0
Totals	5.78	13-7	46	0	0	2/1	7	204.0	212	146	131	117	222	43	1	28 .270	25	27	1	13	16
Opponents	8.74	12-11	46	0	0	1/1	9	209.0	271	236	203	181	200	56	3	47 .317	43	29	2	14	9

STARTING PITCHERS STATS *

^{*} STATS AS A STARTER in 2024, NOT OVERALL

Player	era	w-l	app gs	сg	sho	sv	ip	h	r	er	bb	so	2b	3b	hr	b/avg	wp	hp	bk s	sfa s	sha_
Camron Hill	3.78	1-1	4 4	0	0/0	0	16.2	14	8	7	8	24	3	0	3	.222	2	1	0	1	1
Cam Jones	4.30	2-0	5 5	2	1/0	0	29.1	22	14	14	8	18	1	0	6	.208	3	3	0	0	0
Carson Ballard	4.37	2-2	6 6	0	0/1	0	22.2	27	16	11	5	16	6	0	4	.300	1	1	1	1	3
Aeden Finateri	5.31	5-2	12 12	0	0/0	0	59.1	71	37	35	14	64	9	0	12	.295	2	8	0	2	0
Tate McKee	8.14	3-1	6 6	0	0/0	0	21.0	20	20	19	11	30	4	1	5	.244	2	2	1	1	0
Mason Patel	8.40	0-2	4 4	0	0/0	0	15.0	25	14	14	5	13	4	0	3	.379	0	0	0	1	0
Logan McGuire	8.53	2-3	8 8	0	0/0	0	25.1	26	25	24	18	31	5	0	6	.274	0	3	1	1	2
Terry Busse	54.00	0-0	1 1	0	0/0	0	1.0	3	6	6	3	0	1	0	0	.500	0	1	0	0	0
Totals	6.15	15-11	46 46	2	2/1	0	190.1	208	140	130	72	196	33	1	39	.278	10	19	3	7	6
Opponents	7.09	6-17	46 46	0	1/1	0	176.1	216	157	139	110	138	42	2	32	.301	22	13	3	4	9



GAME-BY-GAME RESULTS

					PITCHEI	R OF RECORD		
DATE	OPPONENT	W-L	SCORE	ATT.	GT PITCHER	OPP. PITCHER	RECORD	NOTES
2/16	Radford	W	21-8	970	Ben King	Trey Ludy	1-0	Fall beind 6-0; GT hits 7 HR; Opening Day record 21 runs
2/17	Radford	W	7-4	1,012	Aeden Finateri	Dylan Howard	2-0	Finateri shoves 6 IP of 1 R, career-high 8 K;
2/18	Radford	W	6-3	1,015	Camron Hill	Jordan Irizarry	3-0	Green hits third-inning grand slam; Hill/Ballard combine for 6 hitless
2/20	at Georgia Southern	W	7-4	3,145	Cam Jones	Ben Johnson	4-0	GS scores 3 in 1st; McGuire/Jones with career-high K's; Becchetti two-run 2B for lead
2/23	Cornell	W	9-6	1,063	Riley Stanford	Noah Keller	5-0	Hill w/ career 7 K's; Burress 3RBI double in 8th to go ahead; Green massive HR
2/24	Cornell	W	12-2	1,320	Aeden Finateri	Huxley Holcombe	6-0	Finateri w/ career 10 K's; GT has 8-run 1st; Burress 2 HR in 1st; Becchetti 2 HR
2/25	Cornell	L	4-11	1,182	Mason Patel	William Juan	6-1	Held cold offensively; six unearned runs off two errors; Zmarzlak had three-run HR
2/27	Georgia State	W	10-0	883	Carson Ballard	Caleb White	7-1	Burress school-record 4 HR; Staff strikes out 14, walks 1; Ballard first career start
3/2	at Georgia	L	1-3	3,638	Tate McKee	Josh Roberge	7-2	Classic pitching duel, Finateri 6 IP, 1 R; Brosius HR; UGA scores one in 7th and 8th
3/3	vs. Georgia#	L	9-11	8,163	Cam Jones	Josh Roberge	7-3	McGuire 5.0 IP, 2 R, 9 K, 0 BB start; GT led 9-3 into 7th; UGA scores 5 in 8th, 3 in 9th
3/6	Northeastern	L	0-7	767	Carson Ballard	Jake Gigliotti	7-4	NU up 3-0 after 3; GT held to five hits; Becchetti has two hits
3/8	Youngstown State	W	15-5 (8)	848	Mason Patel	Brandin Anderson	8-4	Patel relief 4.1 IP with 2 runs for win; Becchetti RBI double for lead; GT scores 11 in 6/7
3/9	Youngstown State [1]	W	16-6 (8)	1,391	Aeden Finateri	Sloan Ulrich	9-4	GT scores 4 in 1st and 9 in 5th; Diamant run-rule walk-off hit-by-pitch
3/9	Youngstown State [2]	W	17-7 (7)	1,391	Tate McKee	Braden Gebhardt	10-4	McKee 7 K's in first start, YSU scores 5 in top 7th; Brosius walk-off double in bottom 7th
3/10	Youngstown State	W	18-2 (7)	1,035	Logan McGuire	Lane Rhodes	11-4	McGuire first win; GT has three big innings; wire-to-wire run-rule
3/12	at Mercer	W	9-5	1,872	Carson Ballard	Logan Fagerstrom	12-4	Ballard goes 7.0 shutout innings in 71 pitches; Zmarzlak HR; 5-run eighth for GT
3/15	#13 NC State*	W	8-5	1,008	Tate McKee	Sam Highfill	13-4	Tech hits three HR, scores 7 runs in 5th and 6th; Jones pitches shutdown 9th for save
3/16	#13 NC State*	W	8-7	1,509	Brett Thomas	Jacob Dudan	14-4	Tech trails 7-5 entering 8th; Zmarzlak hits 3-run HR in 8th; Thomas hitless 2.0 to close
3/17	#13 NC State*	W	15-5 (7)	1,098	Logan McGuire	Dominic Fritton	15-4	Tech scores 6 in first 2 inn; Yunger HR twice; Ellis HR; McGuire 5 inn of 1 hit work
3/19	at Georgia State	W	6-4	400	Camron Hill	Brian Garmon	16-4	Ellis 2-run HR in ninth; Burress RBI double in ninth ties it; bullpen goes 5.0 shutout
3/22	#20 North Carolina*	L	4-5	1,915	Mason Patel	Matthew Matthijs	16-5	Bullpen throws 4.0 shutout; GT scores two in ninth, end game with bases loaded
3/23	#20 North Carolina*	L	5-11	2,594	Tate McKee	Kyle Percival	16-6	UNC scores seven unanswered in final two innings after GT has 5-4 lead thru six
3/24	#20 North Carolina*	L	2-9	2,408	Logan McGuire	Shea Sprague	16-7	Sprague throws 8.0, holding Tech to five hits; Tech has four at-bats with RISP
3/28	Boston College*	L	3-10	883	Carson Ballard	Evan Moore	16-8	BC had 18 hits and 6 runs in first 5 inn.; GT left 12 men on base
3/29	Boston College*	L	3-5 (10)	1,176	Tate McKee	Jordan Fisse	16-9	BC's West threw 117 pitches; Finateri 5.0 IP, 1 R, 6 K; BC scores 7 in 10th
3/30	Boston College*	L	7-16	1,747	Logan McGuire	A.J. Colarusso	16-10	BC scored 5 in three different innings; Tech limited to three runs before 4-run eighth
4/2	Presbyterian	W	9-8 (10)	1,018	Dawson Brown	Tanner Smith	17-10	Tech scores 3 in the 9th to tie; Brosius walkoff RBI bunt in 10th; Brown goes 3.0 IP, 7 K
4/5	at Pitt*	W	6-3	477	Aeden Finateri	Ryan Andrade	18-10	Ellis had 4 hits, 1 HR; Burress HR; Finateri went 5.2 IP, 3 R; King/Brown went 3.1 of 0 R
4/6	at Pitt*	L	2-3	594	Ben King	Phil Fox	18-11	Tech had two on, no outs in 8th, couldn't score; Pitt walks off ground-rule RBU 2B
4/7	at Pitt*	W	7-4	476	Tate McKee	Ryan Reed	19-11	Yunger, Ellis, Giesler hit HR; McKee goes 5.0 IP and career-high 9 K, Brown closes
4/10	Georgia Southern	W	5-4	1,020	Brett Thomas	Garrett Mackowiak	20-11	Giesler go-ahead 3-run HR in 6th; only 2 of 6 GT pitchers allow runs; King first save
4/12	#16 Virginia Tech*	L	1-11	1,093	Aeden Finateri	Brett Renfrow	20-12	GT helds to just seven hits; Ellis HR; VT scored in all but two innings
4/13	#16 Virginia Tech*	W	19-0	1,701	Cam Jones	Wyatt Parliament	21-12	Jones throws CG shutout; Ellis grand slam ignites rout
4/14	#16 Virginia Tech*	W	11-7	1,318	Brett Thomas	Matthew Siverling	22-12	GT scores 11 unanswered; Giesler hits go-ahead HR in 5th
4/16	at Auburn	L	8-12	4536	Logan McGuire	Hayden Murphy	22-13	Auburn scores 8 in first; Ellis hits grand slam to pull within 1; Burress hits 16th HR
4/19	at #10 Virginia*	W	13-2 (8)	4601	Aeden Finater	Evan Blanco	23-13	Jones grand slam gives GT run rule; Finateri goes 6.2 IP, 1 ER, 8 K, 0 BB, 12 H
4/20	at #10 Virginia*	L	7-8 (11)	4853	Brett Thomas	Chase Hungate	23-14	UVA scores 6 in sixth; GT scores 4 in seventh; Thomas goes 4.1 IP, 3 H, 1 R, 5 K
4/21	at #10 Virginia*	W	17-12	5815	Ben King	Ryan Osinski	24-14	GT has 25 hits; King goes career long; Burress and Ellis homer; Patel closes 2.2 IP 1 R
4/23	Kennesaw State	W	13-2 (7)	968	Camron Hill	Brayden Eidson	25-14	GT scores 7 in first inning on four doubles; GT homers three times; Hill 5.0 IP, 2 H, 8 K
4/26	Miami (Fla.)*	L	4-6	1,184	Ben King	Gage Ziehl	25-15	Finateri-Ziehl pitching duel; Green HR in 7th; King gives up 2 in the 8th
4/27	Miami (Fla.)*	W	9-4	1,148	Cam Jones	Rafe Schlesinger	26-15	Jones throws 111-pitch CG; also has 4 hits; Green bases-clearing 2B kickstarts offense
4/28	Miami (Fla.)*	W	17-1 (7)	1,449	Tate McKee	Herick Hernandez	27-15	McKee strikes out 9 in 5.0 IP; Brown/McGuire close; GT hits 4 HR; Giesler hits 2 HR
5/3	at #4 Clemson* [1]	L	4-11	6,498	Aeden Finateri	Lucas Mahlsted	27-16	Clemson scores 10 in first three innings, score 9 two-out runs; Ellis hits HR
5/3	at #4 Clemson* [2]	W	14-12	6,498	Mason Patel	Austin Gordon	28-16	Becchetti hits go-ahead 2-run HR in 9th; Patel slams door; GT scores 11 in final 3 inn.
5/5	at #4 Clemson*	L	3-9	4,623	Tate McKee	Billy Barlow	28-17	GT held to three runs on five hits; Clemson four-run fourth too much; Green, Brosius HR
5/7	Auburn	L	2-7	2,010	Camron Hill	Ben Schorr	28-18	GT allows two unearned runs on two errors, Auburn scores 3 in fifth and 3 in ninth
	**		•	,				age to the second of the secon

[] game in doubleheader

() extra inning game

* ACC games

@ ACC Tournament

^ NCAA Tournament

Coolray Field (Lawrenceville, Ga.)



2024 OVERALL SEASON FINAL STATISTICS

RECORD: 28-18 HOME: 20-8 AWAY: 8-9 NEUTRAL: 0-1 ACC: 12-12

Diaman	l		۱ ـــ			21-	2 L	L			-1-0/		L			- 1-0/		_1_	-144	l	_	_	£1.40/
Player	_	gp-gs	ab	<u></u>	<u>h</u>	2b			<u>rbi</u>	tb	slg%	<u>bb</u>			gdp	ob%	_		sb-att	ро	<u>a</u>	<u>е</u>	fld%
Drew Burress	.375		176	59	66	14		21	58	145	.824	43	4	31	6	.498		0	7-9	111	7	1	.992
Trey Yunger		43-43	181	46	65	8	0	4	27	85	.470	22	0	27	2	.426	1		12-13	62	5	2	
Cam Jones	.330	46-46	176	38	58	11	0	3	25	78	.443	33	1	27	2	.436	1	1		253	17	1	.996
Payton Green	.325	46-46	169	45	55	13	2	10	39	102	.604	24	6	30	1	.421	3	6	6-6	32	102	10	.931
Matthew Ellis	.306	46-45	170	45	52	11	0	14	52	105	.618	39	3	39	6	.437	3	0	0-0	214	20	1	.996
Mike Becchetti	.304	42-38	135	30	41	6	0	8	33	71	.526	23	2	34	2	.410	1	1	1-1	54	94	1	.993
Parker Brosius	.302	41-31	106	30	32	7	1	2	27	47	.443	24	5	18	0	.445	2	3	9-9	60	0	1	.984
John Giesler	.288	29-29	104	29	30	11	1	8	30	67	.644	17	5	26	5	.413	0	0	0-0	114	25	1	.993
Carson Kerce	.279	39-27	104	22	29	4	0	2	22	39	.375	17	4	30	3	.397	1	4	1-1	21	56	3	.963
Bobby Zmarzlak	.270	37-27	89	21	24	6	0	3	25	39	.438	21	7	27	3	.441	1	0	1-1	15	0	0	1.000
			•																				
Ryan Jaros	.343	26-11	35	9	12	4	0	1	8	19	.543	10	2	11	0	.511	0	0	0-0	10	17	2	.931
Jett Lovett	.273	15-1	11	2	3	1	0	0	2	4	.364	3	0	4	0	.429	0	0	0-0	1	0	0	1.000
Michael Graziano	.250	9-1	8	2	2	0	0	0	2	2	.250	3	0	3	0	.455	0	0	0-0	2	0	0	1.000
Tyler Minnick	.188	16-3	16	2	3	0	0	0	3	3	.188	2	0	7	0	.278	0	0	0-0	42	5	0	1.000
Vahn Lackey	.183	27-17	60	8	11	1	0	3	9	21	.350	4	2	12	1	.258	0	2	1-1	158	14	3	.983
Demitri Diamant	.143	14-3	14	3	2	1	0	0	1	3	.214	3	1	3	1	.333	0	0	0-0	5	9	1	.933
Tyler Neises	.143	10-0	7	0	1	0	0	0	1	1	.143	1	0	4	0	.250	0	0	0-0	3	1	0	1.000
Carsten Sabathia	.143	11-0	7	1	1	0	0	0	3	1	.143	1	0	4	0	.222	1	0	0-0	11	0	0	1.000
Riley Stanford	.000	2-0	2	0	0	0	0	0	0	0	.000	0	0	1	0	.000	0	0	0-0	0	1	0	1.000
Aidan Jolley	.000	4-0	2	1	0	0	0	0	1	0	.000	1	0	0	0	.333	0	0	0-0	1	0	0	1.000
Brett Denby	.000	3-0	0	0	0	0	0	0	0	0	.000	0	0	0	0	.000	0	0	0-0	0	1	0	1.000
Totals	.310	46	1572	393	487	98	5	79	368	832	.529	291	42	338	32	.426	18	18	61-65	1183	407	34	.979
Opponents	.274	46	1535	286	420	76	2	67	263	701	.457	189	46	418	16	.366	20	22	52-64	1156	423	47	.971

LOB - Team (394), Opp (343). DPs turned - Team (25), Opp (42). CI - Team (0), Opp (2). IBB - Team (7), Burress, D 4, Ellis, M 2, Brosius, P 1, Opp (7). Picked off - Jones, C 3, Burress, D 2, Green, P 1.

(All games Sorted by Earned run avg)

Player	era	w-l	app gs	cg	sho	sv	ip	h	r	er	bb	so	2b	3b	hr	b/avg	wp	hp	bk s	sfa	<u>sha</u>
Cam Jones	4.70	3-1	14 5	2	1/0	3	46.0	40	24	24	16	35	7	0	8	.238	3	3	0	3	1
Aeden Finateri	5.31	5-2	12 12	0	0/0	0	59.1	71	37	35	14	64	9	0	12	.295	2	8	0	2	0
Michal Kovala	3.31	0-0	14 0	0	0/0	0	16.1	16	10	6	14	16	3	0	2	.267	7	2	0	1	3
Carson Ballard	3.48	2-2	11 6	0	0/1	1	33.2	34	18	13	8	26	7	0	4	.268	1	1	1	1	3
Jackson Gaspard	3.86	0-0	6 0	0	0/0	0	4.2	5	2	2	0	2	2	0	0	.278	0	1	0	0	0
Demitri Diamant	4.50	0-0	3 0	0	0/0	0	2.0	1	1	1	2	1	0	0	0	.143	0	0	0	0	0
Brett Thomas	4.76	3-1	18 0	0	0/1	0	22.2	21	14	12	19	26	5	0	1	.241	5	1	0	1	3
Camron Hill	5.11	3-1	11 4	0	0/0	0	24.2	24	15	14	13	33	5	1	6	.253	3	3	0	2	1
Brett Barfield	5.28	0-0	14 0	0	0/0	0	15.1	19	12	9	9	17	4	0	0	.292	0	3	0	0	0
Caden Gaudette	5.62	0-0	8 0	0	0/0	0	8.0	9	5	5	3	6	3	0	2	.300	1	1	0	0	1
Dawson Brown	5.73	1-0	18 0	0	0/0	2	22.0	18	14	14	8	36	2	0	3	.217	2	6	0	2	0
Riley Stanford	5.73	1-0	13 0	0	0/1	0	11.0	14	8	7	9	12	1	0	2	.311	1	2	0	0	0
Ben King	6.90	2-2	21 0	0	0/0	1	30.0	29	27	23	12	31	7	0	6	.254	3	5	0	2	4
Tate McKee	7.34	4-4	13 6	0	0/1	0	34.1	34	29	28	20	47	8	1	6	.254	3	2	1	1	2
Mason Patel	7.67	2-2	11 4	0	0/0	0	29.1	42	25	25	12	27	7	0	6	.350	2	2	0	4	1
Logan McGuire	8.20	2-3	9 8	0	0/0	0	26.1	26	25	24	18	32	5	0	6	.265	0	3	1	1	2
Terry Busse	11.57	0-0	9 1	0	0/0	0	7.0	7	10	9	9	6	1	0	2	.259	1	2	1	0	1
Camren Landry	43.20	0-0	3 0	0	0/0	0	1.2	8	8	8	1	1	0	0	1	.571	0	1	0	0	0
Brett Denby	99.00	0-0	1 0	0	0/0	0	0.0	2	2	2	2	0	0	0	0	1.000	1	0	0	0	0
Totals	5.96	28-18	46 46	2	2/1	7	394.1	420	286	261	189	418	76	2	67	.274	35	46	4	20	22
Opponents	7.99	18-28	46 46	0	1/1	9	385.1	487	393	342	291	338	98	5	79	.310	65	42	5	18	18

PB - Team (10), Lackey, V 5, Ellis, M 3, Minnick, T 1, Jolley, A 1, Opp (5). Pickoffs - Team (6), Ellis, M 2, Thomas, B 1, McKee, T 1, Patel, M 1, Lackey, V 1, Opp (6). SBA/ATT - Ellis, M (30-35), Lackey, V (17-22), King, B (9-10), Brown, D (8-8), Thomas, B (6-8), Finateri, A (5-7), McGuire, L (4-6), McKee, T (4-4), Jones, C (2-4), Ballard, C (2-4), Minnick, T (3-4), Patel, M (2-3), Stanford, R (3-3), Hill, C (2-2), Busse, T (2-2), Landry, C (1-1), Jolley, A (1-1), Diamant, D (1-1), Kovala, M (1-1).



2024 GEORGIA TECH BASEBALL ROSTERS

No.	Name		Position	B/T	Height	Weight	Elig.	Hometown/High School (Prev. School)
0	Mike Becchetti	"buh-chet-tee"	INF	R/R	5-8	180	Sr.	Eastchester, N.Y./Archbishop Stepinac (Farfield)
1	Parker Brosius	"bro-shuss"	OF	R/L	6-2	193	So.	Suwanee, Ga./Lambert HS
2	Cam Jones		LHP/OF	R/L	6-1	190	Sr.	Houston Country, Ga./Houston County HS (Georgia State)
3	Jackson Gaspard		UTL/RHP	R/R	6-0	183	RS Fr.	Flowery Branch, Ga./Buford HS
4	Tyler Minnick		С	R/R	6-4	228	So.	Marietta, Ga./Mount Paran Christian
5	Demitri Diamant	"die-mont"	INF/RHP	R/R	5-11	188	So.	Las Vegas, Nev./Bishop Gorman HS
6	Carson Kerce	"curse"	INF	R/R	6-1	200	Fr.	Marietta, Ga./Pope HS
7	Jett Lovett		OF	L/R	5-11	180	Jr.	Newnan, Ga./Newnan HS
8	Drew Burress		OF	R/R	5-9	182	Fr.	Houston County, Ga./Houston County HS
9	Payton Green		INF	R/R	6-3	192	Jr.	Cary, N.C./Pro5 Baseball Academy (NC State)
10	Ryan Jaros	"j-air-os"	INF	R/R	6-3	218	Fr.	Cranford, N.J./Cranford HS
12	Bobby Zmarzlak	"za-mar-zlak"	OF	R/R	6-5	212	Sr.	Stamford, Conn./Westhill HS (Maryland)
14	Camron Hill	"cameron"	LHP	L/L	6-6	215	Jr.	Fayetteville, Ga./Whitewater HS
15	Riley Stanford		OF/RHP	R/R	6-4	236	RS Fr.	Gainesville, Ga./Buford HS
16	Nico Senese	"suh-neese"	INF	R/R	6-3	185	So.	Senoia, Ga./East Coweta HS
18	Trey Yunger		INF/OF	R/R	5-9	180	Sr.	Atlanta, Ga./IMG Academy (Wofford)
20	JD Smith		RHP	R/R	5-11	182	So.	Valdosta, Ga./Valdosta HS (College of
								Central Florida)
21	Ben King		RHP	R/R	6-3	215	RS Jr.	Calhoun, Ga./Calhoun HS
22	Tate McKee		RHP	R/R	6-3	200	Fr.	Kennesaw, Ga./Mount Paran Christian
24	Carsten Sabathia		INF	R/R	6-4	232	So.	Alpine, N.J./Bergen Catholic HS
25	Vahn Lackey		С	R/R	6-2	200	Fr.	Suwanee, Ga./Collins Hill HS
26	Brett Denby		INF	R/R	5-11	172	Fr.	New Albany, Ind./Jefferson HS
27	Dawson Brown		RHP	R/R	6-1	200	Sr.	Macon, Ga./Tattnall Square Academy
28	Logan McGuire		RHP	R/R	6-3	215	Jr.	Acworth, Ga./Allatoona HS
29	Mason Patel	"puh-tell"	RHP	R/R	6-1	196	Jr.	Knoxville, Tenn./The Webb School (Georgia State)
30	Brett Thomas	1	RHP	R/R	6-5	248	Sr.	Atlanta, Ga./Riverwood HS (South Carolina)
32	Brett Barfield		LHP	L/L	6-2	203	So.	Cumming, Ga./North Forsyth HS (Florida State)
34	Aeden Finateri		RHP	R/R	6-0	222	Jr.	Watertown, Conn./Avon Old Farms
35	Michael Graziano		0F	R/R	6-3	212	Fr.	Naples, Fla./Naples HS
36	Aidan Jolley		С	R/R	5-9	186	So.	Acworth, Ga./Allatoona HS
37	Caden Gaudette		RHP	R/R	6-0	207	So.	Alpharetta, Ga./Milton HS
38	Carson Ballard		RHP	R/R	6-1	195	RS Fr.	Alpharetta, Ga./Wesleyan HS
39	Tyler Neises	"nice-us"	INF	L/R	6-3	216	Fr.	Dalton, Ga./Dalton HS
40	John Giesler	"gees-ler"	INF	R/R	6-3	220	Sr.	Marietta, Ga./Walton HS
								,
45	Michal Kovala	"michael" "co-vaul-	-a" RHP	L/R	6-0	183	Fr.	Ostrava, Czech Republic/P27 Academy
46	Camren Landry		RHP	R/R	6-3	191	Sr.	Johns Creek, Ga./Centennial HS (Georgia State)
48	Jackson Sobel	"sow-bull"	LHP	L/L	6-2	196	Fr.	Charleston, S.C./Oceanside Collegiate Academy
50	Petey Craska		INF	L/R	6-0	243	Fr.	Gibsonia, Pa./Mars Area HS
51	Terry Busse	"bus-ee"	RHP	R/R	6-3	217	Jr.	Valparaiso, Ind./Valparaiso HS (John A. Logan JC)
55	Matthew Ellis	200 00	C	L/R	6-4	248	Sr.	Waddy, Ky./Shelby County (Indiana)
77	Reed Schaefer		LHP	L/L	6-3	203	Jr.	Las Vegas, Nev./Desert Oasis HS (Arizona)
								onunciations available on baseball roster at ramblinwreck com

Audio pronunciations available on baseball roster at ramblinwreck.com

COACHES & STAFF

Head Coach:
Associate Head Coach/Hitting:
Assistant Coach/Pitching:
Volunteer Assistant Coach:
Undergraduate Assistant Coach:
Director of Baseball Operations:
Athletic Trainer:
Strength & Conditioning:
Equipment Manager:

7 Danny Hall (Miami, Ohio '77), 31st year at Tech

3 James Ramsey (Florida State '12), 6th year

99 Matt Taylor (Columbus State '07), 1st year

54 Zeke Pinkham (Louisville '19), 5th year

Deck McGuire, 1st year

Tyler Gibson

Paul Wolkoff (Georgia Tech, '93), 17th year Steve Tamborra (Florida State '94), 26thyear

Bill Shackelford, 1st year

38 Carson Ballard 32 Brett Barfield 0 Mike Becchetti Parker Brosius 27 Dawson Brown 8 Drew Burress 51 Terry Busse 50 Petey Craska 26 Brett Denby 5 Demitri Diamant 55 Matthew Ellis 34 Aeden Finateri 3 Jackson Gaspard 37 Caden Gaudette 40 John Giesler 35 Michael Graziano 9 Payton Green 14 Camron Hill 10 Ryan Jaros 36 Aidan Jolley Cam Jones Carson Kerce 21 Ben King 45 Michal Kovala 25 Vahn Lackey 46 Camren Landry 7 Jett Lovett 28 Logan McGuire 22 Tate McKee 4 Tyler Minnick 39 Tyler Neises 29 Mason Patel 24 Carsten Sabathia

ALPHABETICAL No. Name

BY STATE/COUNTRY

Georgia (25)
Carson Ballard
Parker Brosius
Brett Barfield Cumming
Dawson Brown Macon
Drew Burress
Jackson Gaspard Flowery Branch
Caden GaudetteAlpharetta
John Giesler
Camron Hill Fayetteville
Aidan Jolley Acworth
Cam Jones
Carson Kerce Marietta
Vahn Lackey Suwanee
Camren Landry Johns Creek
Ben King Calhoun
Jett Lovett Newnan
Logan McGuire Acworth
Tate McKee
Tyler Minnick Marietta
Tyler Neises Dalton

Nico Senese Senoia JD Smith Valdosta Riley Stanford Gainesville Brett Thomas Atlanta Trey Yunger Atlanta
New Jersey (2)
Ryan Jaros
Connecticut (2)
Aeden Finateri Watertown Bobby Zmarzlak Stamford
Florido (1)
Florida (1) Michael Graziano Naples
Indiana (1)
Terry Busse Laparaiso
Ventualar (1)
Kentucky (1) Matthew Ellis

Nevada (1) Demitri Diamant Las Vegas
New York (1) Mike Becchetti Eastchester
North Carolina (1) Payton Green
Pennsylvania (1) Petey Craska Gibsonia
South Carolina (1) Jackson Sobel
Czech Republic (1) Michal Kovala

BY ELIGIBILITY

77 Reed Schaefer16 Nico Senese20 JD Smith48 Jackson Sobel

15 Riley Stanford

30 Brett Thomas

12 Bobby Zmarzlak

18 Trey Yunger

Seniors (9): Bechetti, Brown, Ellis^, Giesler, C. Jones^, Landry^, Thomas^, Yunger^, Zmarzlak^

Juniors (9): Busse^, Finateri, Green^, Hill, King*, Lovett, McGuire, Patel^, Schaefer^

Sophomores (9): Barfield^, Bosius, Diamant, Gaudette, Jolley, Minnick, Sabathia, Senese, Smith^,

Freshman (14): Ballard*, Burress, Craska, Denby, Gaspard*, Graziano, Jaros, Kerce, Kovala, Lackey, McKee, Neises, Sobel, Stanford*

* redshirt ^transfer