ORGIA TEI

129TH SEASON ● 34 NCAA REGIONAL APPEARANCES ● 3 COLLEGE WORLD SERIES APPEARANCES ● 9 ACC CHAMPIONSHIPS

2024 Official Game Notes | RamblinWreck.com | Contact: Andrew Clausen • aclausen@athletics.gatech.edu • (678) 764-0867

GEORGIA TECH BY THE NUMBERS

Overall Record	11-4
ACC Record	0-0
at Mac Nease Baseball Park	10-3
Road Games	1-0
Neutral Site Games	0-1
Streak	W4
Last 10 Games	6-4

2024 SCHEDULE / RESULTS

2024 SUILDULL / NLSULIS			
DATE	OPPONENT	TV	TIME/RESULT
FEB. 16	RADFORD	ACCNX	W, 21-8
FEB. 17	RADFORD	ACCNX	W, 7-3
FEB. 18	RADFORD	ACCNX	W, 6-3
Feb. 20	@Georgia Southern	ESPN+	W, 7-4
FEB. 23	CORNELL	ACCNX	W, 9-6
FEB. 24	CORNELL	ACCNX	W, 12-2
FEB. 25	CORNELL	ACCNX	L, 11-4
FEB. 27	GEORGIA STATE	ACCNX	W, 10-0
MARCH 1	GEORGIA	ACCNX	SUSP.
March 2	@Georgia	SECN+	L, 3-1
MARCH 3	VS. GEORGIA^	N/A	L, 11-9
MARCH 5	NORTHEASTERN	ACCNX	L, 7-0
MARCH 8	YOUNGSTOWN STATE	ACCNX	W, 15-5 (8)
MARCH 9	YOUNGSTOWN STATE [1]	ACCNX	W, 16-6 (8)
MARCH 9	YOUNGSTOWN STATE [2]	ACCNX	W, 17-7 (7)
MARCH 10	YOUNGSTOWN STATE	ACCNX	W, 18-2 (7)
March 12	@Mercer	ESPN+	6 PM
MARCH 15	NC STATE*	ACCNX	6 PM
MARCH 16	NC STATE*	ACCNX	4 PM
MARCH 17		ACCNX	1 PM
March 19	@Georgia State	TBD	4 PM
March 22	@North Carolina*	ACCNX	6 PM
March 23	@North Carolina*	ACCNX	2 PM
March 24	@North Carolina*	ACCN	12 PM
			12 PM 6 PM
March 26	@Kennesaw State	ACCNX	
	BOSTON COLLEGE*	ACCNX	6 PM
	BOSTON COLLEGE*	ACCNX	6 PM
MARCH 30		ACCNX	1 PM
APRIL 2	PRESBYTERIAN	ACCNX	6 PM
April 5	@Pitt*	ACCNX	3 PM
April 6	@Pitt*	ACCNX	3 PM
April 7	@Pitt*	ACCN	2 PM
APRIL 9	GEORGIA SOUTHERN	ACCNX	6 PM
APRIL 12	VIRGINIA TECH*	ACCNX	6 PM
APRIL 13	VIRGINIA TECH*	ACCNX	4 PM
APRIL 14	VIRGINIA TECH*	ACCNX	1 PM
April 16	@Auburn	SECN	7 PM
April 19	@Virginia*	ACCNX	6 PM
April 20	@Virginia*	ACCNX	4 PM
April 21	@Virginia*	ACCNX	1 PM
APRIL 23	KENNESAW STATE	ACCNX	6 PM
APRIL 26	MIAMI*	ACCNX	6 PM
APRIL 27	MIAMI*	ACCNX	4 PM
APRIL 27	MIAMI*	ACCNX	1 PM
	@Clemson*		
May 3		ACCNX	6 PM
May 4	@Clemson*	ACCNX	2 PM
May 5	@Clemson*	ACCNX	1 PM
MAY 7	AUBURN	ACCN	6 PM
MAY 10	DUKE*	ACCNX	6 PM
MAY 11	DUKE*	ACCNX	4 PM
MAY 12	DUKE*	ACCNX	1 PM
MAY 14	MERCER	ACCNX	6 PM
May 16	@Florida State*	ACCNX	6 PM
May 17	@Florida State*	ACCNX	6 PM
May 18	@Florida State*	ACCNX	1 PM
May 21-26	2024 ACC Baseball Cham		
	Gold all caps * ACC games ^		e, Ga. (Coolray Field)

Home Games = Gold all caps * ACC games ^ Lawrenceville, Ga. (Coolray Field) @ ACC Tournament (Charlotte, N.C.)

Ranks for past/current games = highest ranking at time of game

MARCH 12 AT MERCER I MACON, GA.



GEORGIA TECH YELLOW JACKETS

Record 11	1-4 (0-0 ACC)
Ranking	N/A
Last Season 30-27	(12-18 ACC)
Head Coach	Danny Hall
Career Record 1,389-753-1	(37th season)
Record at GT1.181-636-1	(31st season)



MERCER BEARS

Record	10-6 (0-0 SoCon)
Ranking	None
Last Season	33-25 (13-8 SoCon)
Head Coach	Craig Gibson
Career Record	674-456 (21st season)
Record at MFR	Same

MATCHUPS AT A GLANCE

MER	OFFENSE	GT	MER	PITCHING/DEF.	GT
.264	Batting	329	3.99	ERA	4.71
.444	Slugging	594	142.0	P	128.0
.373	On-Base Pct	468	0	CGs	0
24	Doubles	38	7	Saves	2
3	Triples	3	2.76	K/BB	2.54
21	Home Runs	30	.261	OBA	256
66	Walks	121	11	Errors	11
18-26	SB-SBA	31-32	9	Double Plays	9

PROBABLE PITCHERS

TUE: GT RHP Carson Ballard (Fr., 1-1, 1.38 ERA) vs. MER RHP Reid Fagerstrom (Sr., 1-1, 4.50 ERA)

GAME COVERAGE

Date	TV/Stream	Play-by-Play	Analyst	Radio	PxP/Analyst
Mar. 12	ESPN+	Luke Winstel	TBD	91.1 FM/GT App	Colin Lacy

Live Stats - buzz.gt/BSB-Stats24 Twitter - @GTBaseball | #WreckHavoc x #StingEm

TOP STORYLINES

- Georgia Tech baseball heads out on the road for the midweek after a five-game homestand, traveling down I-75 to face in-state foe Mercer on Tuesday, March 12.
- The Yellow Jackets and Bears have faced off 174 times since 1897, making them Tech's third most-common played opponent in school history. Tech leads the all-time series 116-58.
- Last season, Tech and Mercer split the series with the Jackets winning 6-3 at home and dropping a 7-6 contest that was shortened to six innings due to weather on the road.
- Tech comes off a 4-0 weekend in which it run-ruled Youngstown State in four consecutive games.
- Leading the Tech offense has been Trey Yunger, who's hitting .410 after recently moving to the leadoff spot.
- All eight position players this weekend are currently hitting .300 or better on the season.

- Payton Green is hitting .392, followed by Parker Brosius (.391), Mike Becchetti (.377), Drew Burress (.377), Cam Jones (.309), Matthew Ellis (.309) and Carson Kerce (.400).
- · Kerce and Brosius raked against YSU this weekend, hitting .727 and .667, respectively, for a combined 16 RBI.
- Kerce joins Burress as one of Tech's top true freshman and has filled in well at third base due to injury.
- Burress continues to lead the ACC in home runs after launching his 11th and first career grand slam vs. YSU.
- . Tech starting pitching continued to look solid this weekend with RHP Carson Ballard looking to keep that trend going.
- Through three appearances and two starts, Ballard has an ERA of 1.38 and a 1-1 record with 10 strikeouts and iust two walks.



2024 QUICK FACTS

GENERAL INFORMATION

SchoolGe	eorgia Institute of Technology (Georgia Tech)
Location	Atlanta, Ga. 30332
Enrollment	45,295
Founded	1885
Nickname	Yellow Jackets, Ramblin' Wreck
Mascot	"Buzz" the Yellow Jacket
Official Colors	Tech Gold and White
Conference	Atlantic Coast Conference (ACC)
President	Dr. Angel Cabrera
Faculty Athletic Repre	sentative Dr. Jenna Jordan
Director of Athletics	J Batt
Website	www.RamblinWreck.com

BASEBALL STAFF (up to date records)

DAGEDALL STALL (up to date lecol	us)
Head Coach	Danny Hall (31st season)
Alma Mater, Year	Miami-Ohio, 1977
Office Phone	(404) 894-5471
Associate Head Coach / Recruiting	James Ramsey (6th year)
Alma Mater, Year	Florida State, 2012
Assistant Coach/Pitching	Matt Taylor (1st year)
Alma Mater, Year	Columbus State, 2017
Assistant Coach/Catchers	Zeke Pinkham (4th year)
Alma Mater, Year	Louisville, 2019
Director of Baseball Operations	Tyler Gibson
Strength and Conditioning	Steve Tamborra
Athletic Trainer	Paul Wolkoff
Equipment Manager	Bill Shackelford

HISTORICAL INFORMATION (up to date records)

Record Since 1895	2,621-1,681-27 (.609)
Record at Mac Nease Baseball Park (198	35-present) 1,021-333-1 (.753)
ACC Regular Season Record (1980-pre	esent) 593-446-2 (.571)
ACC Regular Season Championship	ps (Divisional)9
1987, 1993, 1997, 2000, 200	4, 2005, (2011, 2019, 2021)
ACC Tournament Annearances	42

1959, 1971, 1985, 1986, 1987, 1988, 1989, 1990, 1991, 1992, 1993, 1994, 1995, 1996, 1997, 1998, 2000, 2001, 2002, 2003, 2004, 2005, 2006, 2008, 2009, 2010, 2011, 2012, 2013, 2014, 2016, 2019, 2021, 2022

2000, 2002, 2004, 2005, 2006 **College World Series Appearances**3

1994 (2nd), 2002 (T-5th), 2006 (T-7th)

College World Series Record.......4-5 (.444)

STADIUM INFORMATION

Name:Mac N	ease Baseball Park at Russ Chandler Stadium
Year Opened	1985
Last Renovated	2020-21
Capacity	3,194
Dimensions	329-382-390-350-334
Fence Height	10 feet
AddressF	owler Street & Fifth Street, Atlanta, Ga. 30332

2024 TEAM INFORMATION

Lettermen keturning	10
Starting Position Player	1
Starting Pitchers	1
Newcomers	26

2023 YEAR IN REVIEW

Overall Record	30-27
ACC Record	12-18
ACC Finish	Sixth - Coastal
ACC Tournament	0-2
Final Ranking	N/A

- Looking to contribute early with be true freshman **Drew Burress**, who is the top prospect to arrive on The Flats and has already been named a preseason freshman all-American by *ProspectsLive*.
- Perfect Game rated Burress as the sixth-best position player to make it to a college campus and the second-best outfielder.
- Other freshmen who impressed in the offseason were **Ryan Jaros, Tyler Neises** and **Tate Mckee**.
- Georgia Tech has made three out of the last four NCAA Regionals, snapping a three-year streak last season.
- Tech has finished .500 or better in the ACC three of the last four seasons, snapping a three-year streak last season.
- Georgia Tech is looking to take full advantage of a string of some of the top recruiting classes in Tech history.
- With four straight top-10 classes and the first coming of junior eligibility this season, the mix of youth and experienced, both from transfers and homegrown talent will make for an anticipated season.

JACKETS FROM 2023 NO. 5 RECRUITING CLASS

Name	Hometown	Position
Drew Burress	Pery, Ga.	0F
Nathanael Coupet	Boynton Beach, Fla.	С
Petey Craska	Gibsonia, Pa.	INF
Brett Denby	New Albany, Ind.	INF
Michael Graziano	Marco Island, Fla.	0F
Ryan Jaros	Bayonne, N.J.	INF
Carson Kerce	Marietta, Ga.	INF
Michal Kovala	Ostrava, Czech Republic	RHP
Vahn Lackey	Suwanee, Ga.	С
Tate McKee	Kennesaw, Ga.	RHP
Tyler Neises	Dalton, Ga.	INF
Jackson Sobel	Charleston, S.C.	LHP

JACKETS FROM 2022 NO. 3 RECRUITING CLASS

Name	Hometown	Position
Parker Brosius	Suwanee, Ga.	OF
Jackson Gaspard	Flowery Branch, Ga.	UTL/RHP
Tyler Minnick	Marietta, Ga.	С
Demitri Diamant	Las Vegas, Nev.	INF/RHP
Riley Stanford	Gainesville, Ga.	OF/RHP
Nico Senese	Senoia, Ga.	INF
Carsten Sabathia	Alpine, N.J.	INF
Caden Gaudette	Alpharetta, Ga.	RHP
Aidan Jolley	Acworth, Ga.	С
Carson Ballard	Alpharetta, Ga.	RHP

JACKETS FROM 2021 NO. 8 RECRUITING CLASS

Name	Hometown	Position
Dawson Brown	Macon, Ga.	RHP

JACKETS FROM 2020 NO. 4 RECRUITING CLASS

Name	Hometown	Position
John Giesler	Marietta, Ga.	INF
Ben King	Calhoun, Ga.	LHP

CARDIAC JACKETS

- Georgia Tech baseball has been in for exciting baseball since 2019, posting a 31-20 record in one-run games.
- Since 2019, Tech is also a whopping 10-5 in games tied after 8 innings.
- Since 2002, Tech has posted a nearly 60-percent win percentage in one-run games (.583).

GT BASEBALL RECORD IN ONE-RUN GAMES - SINCE 2002

Year	Record	Pct.
2023	4-6	.400
2022	6-3	.667
2021	8-4	.667
2020	2-2	.500
2019	10-5	.667
2018	4-5	.444
2017	3-9	.250
2016	8-5	.615
2015	9-3	.750
2014	8-10	.444
2013	8-6	.571
2012	9-7	.563
2011	5-5	.500
2010	5-2	.714
2009	7-3	.700
2008	9-4	.692
2007	5-5	.500
2006	9-6	.600
2005	9-9	.500
2004	10-5	.667
2003	7-4	.636
2002	10-3	.769
TOTAL	154-110	.583

 Tech is also 46-30 (.605) in games decided by two runs or less since 2019.

IT STARTS AT HOME...

- "It Starts at Home" has been the offseason motto for Georgia Tech, putting an emphasis on getting victories at Mac Nease Baseball Park at Russ Chandler Stadium after going 26-11 in 2019.
- Since 1985, Tech has won a whopping .753 percent of its games at home (1,021-333-1).
- In 30 home games last season, Tech was 23-7 and hit a blistering .357 with 86 doubles, 10 triples and 63 home runs.
- Tech was excellent at home in 2022, recording a 22-9 record at Mac Nease Baseball Park at Russ Chandler Stadium.
- \bullet Since 2002, Tech has only hit below .300 at home in two full season 2017 and 2021.
- In 2022, Tech hit a gaudy .349 at home.

OFFENSE

- Georgia Tech baseball will once again look to revamp its offense after losing most of its lineup to professional baseball last season.
- Though its early, Tech's new-look offense looks to keep pace with years prior.

GEORGIA TECH — 2024 NAT'L/ACC RANKS

Category	No.	D1 Rank	ACC Rank
Base on Balls	121	7th	1st
On-Base Percentage	.468	7th	1st
Slugging Percentage	.594	9th	4th
Home Runs/Game	2.00	15th	6th
Home Runs	30	15th	5th
Scoring	10.1	17th	5th
Runs	152	19th	4th
Doubles/Game	2.53	20th	2nd
Doubles	38	22th	2nd
Stolen Base	31	26th	3rd
Stolen Base/Game	2.07	29th	3rd

• Last season, Tech finished in the top 15 nationally in five offensive categories.

GEORGIA TECH — 2023 FINAL NAT'L/ACC RANKS

Category	No.	D1 Rank	ACC Rank
Doubles/Game	2.49	3rd	2nd
Average	.323	4th	2nd
Doubles	142	10th	2nd
Slugging percentage	.538	11th	1st
On-base percentage	.416	15th	3rd

• The last two years have seen Tech's offense become its calling card as 2022 featured an even more potent threat.

GEORGIA TECH — 2022 FINAL NAT'L/ACC RANKS

Category	No.	D1 Rank	ACC Rank		
Runs per game	9.4	3rd	1st		
Average	.327	1st	1st		
On-base percentage	.419	6th	2nd		
Slugging percentage	.551	5th	2nd		
Home runs	115	10th	3rd		

- In 2023, Tech also set the program record for most triples in a single game on Feb. 17 vs. Miami (Ohio) with four.
- Tech also tied the program record for most doubles in a single game on March 14 vs. No. 18 Auburn with eight hitting six in the third inning alone.
- As Tech looked to revamp its roster, it gained more OPS points than any Power 5 team through the portal this offseason (min. 5 transfers).

TOP 10 OPS GAINED ON D1 TRANSFERS TO POWER

ว เ	OUTUULO	
Rk	. School	OPS
1.	Georgia Tech	+.244
2.	TCU	+.243
3.	Oklahoma	+.235
4.	Texas Tech	+.194
5.	Washington State	+.152
6.	Baylor	+.130
7.	Kansas State	+.084
8.	Texas A&M	+.079
9.	Georgia	+.050
10.	Missouri	+.042

- Tech looked true to form in again being one of the top powerhouse offenses in the ACC on Opening Weekend, setting the school record for runs scored on Opening Day (21).
- Part of the season-opening onslaught was seven home runs for Tech, the most in a single game for the first time since 2009.

MOST HOME RUNS, SINGLE GAME -- GT HISTORY (SINCE 2000)

,	0 = =000,		
Rk.	HRs	Opponent	Date
1.	8	at Mercer	April 22, 2008
2.	7	vs. Radford	Feb. 16, 2024
	7	vs. Presbyterian	May 3, 2009
	7	vs. Alabama St.	March 26, 2008

INFIELDERS

- The veteran on the team and the lone returning position player from the end of last season, **John Giesler** will be looked after a terrific junior campaign.
- Giesler started the season at third base and looked good at the plate, finishing with three hits on Opening Weekend two doubles and a triple.
- Giesler is hitting .280 on the season with seven hits none of which have been singles (five doubles, one triple and one home run).
- Giesler is the second-best returning ACC hitter in conference games by OPS behind Wake Forest's Nick Kurtz.
- Last season, Giesler hit .333 in 47 games and 41 starts, recording 52 hits, 13 doubles, two triples and eight home runs, also driving in 37 runs. He reached base at a .422 clip in 2023.
- Playing first base Opening Weekend was transfer **Cam Jones** from Georgia State.
- Jones showed why he was a two-way star in the Sun Belt against Ga. Southern (Feb. 20), going 2-for-5 at the plate and getting the win on the mound, pitching the final 3.2 innings scoreless and striking out a career-high eight batters
- On the season, Jones is hitting .309 with 17 hits, four doubles and two home runs.
- He also leads the ACC and is fourth nationally in stolen bases with 12.
- Jones was the 2022 John Olerud Award runner up who was named first-team all-Sun Belt three times with the Panthers
- For his career in Panthersville, Jones hit .341 with 75 RBI and 106 runs and finished second in program history with 50 career stolen bases.
- On the opposite corner, one of the leading contenders for third base has been true freshman **Ryan Jaros**.
- Jaros started two games last weekend against Georgia (March 2-3) and has a .333 average in his limited action.
 On Sunday at Coolray Field, He went 2-for-4 with a double and two RBI.
- Jaros was an all-state New Jersey high school third baseman, displaying terrific defensive skill with a solid offensive package.
- He finished his prep career with 100 career hits in 213 at-bats (three seasons due to Covid-19) and was rated the top third baseman in New Jersey and No. 4 third baseman overall by *Perfect Game*.
- The latest contender to hold down the hot corner has been freshman Carson Kerce.

JACKETS IN THE POLLS

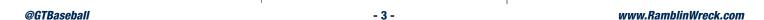
		<u>LIUI</u>	<u> </u>	ULL	<u> </u>
WEEK	ВА	USA	NCBWA	D1	PG
Preseason	-	-	-	-	-
Feb. 19	-	rv	-	-	-
Feb. 26	-	rv	rv	-	-
Mar. 5	-	-	-	-	-
Mar. 12	-	-	-	-	-
Mar. 19	-	-	-	-	-
Mar. 26	-	-	-	-	-
Apr. 4	-	-	-	-	-
Apr. 11	-	-	-	-	-
Apr. 18	-	-	-	-	-
Apr. 25	-	-	-	-	-
May 1	-	-	-	-	-
May 8	-	-	-	-	-
May 15	-	-	-	-	-
May 22	-	-	-	-	-
May 29	-	-	-	-	-

BA = Baseball America, USA = USA Today,

NCBWA = NCBWA, D1= D1Baseball.com, PG = Perfect Game

N/A = poll not out before release of notes

rv = receiving votes





OFFENSE

- Kerce went 8-for-11 (.727) against Youngstown State in three starts, rocketing a double with six RBI.
- In 10 games and four starts this season, Kerce is hitting .400 with no fielding errors.
- Kerce, a Marietta, Ga. and Pope High School product, was rated as the No. 11 shortstop and No. 37 overall prospect by Perfect Game.
- Kerce helped lead Pope to a state championship in Truist Park in 2022 and was named Cobb County Player of the Year, Region Player of the Year, first-team all-county and first-team all-region in 2023.
- Up the middle, Tech will look to a completely new grouping acquired in the offseason.
- Transfer **Mike Becchetti** will likely hold down second base, coming off a career at Fairfield that featured multiple all-conference selections.
- Becchetti has been tremendous both defensively and offensively in his first four games as a Yellow Jacket.
- Becchetti is currently No. 4 on the team, hitting .377 with 20 hits, two doubles and five home runs for 19 RBI.
- Becchetti hit .357 in four games against Youngstown State (March 8-10), recording five hits, a double and a homer for eight RBI.
- Becchetti hit two home runs in the Saturday game against Cornell.
- Becchetti hit the go-ahead two-out, two-run double in the eighth inning to give Tech the win over Georgia Southern on Tuesday night (Feb. 20).
- Becchetti led the MAAC in fielding percentage as a plus defender and has been graded highly on toughness and his ability to turn double plays.
- In 2023, Becchetti was first-team all-conference and named second team all-region in the northeast, batting .329 with 73 hits, 66 runs scored, 13 home runs and 54 RBI.
- In 2023, Becchetti had a career-high 20-game hitting streak good for second-longest in Fairfield history.
- Transfer **Payton Green** brings 110 career starts with him at shortstop from NC State.
- Green was sensational in his first weekend on The Flats, earning ACC Player of the Week honors (Feb. 19).
- Green hit a gaudy .636 with seven hits and three home runs for seven RBI to win the award.
- In addition to slugging 1.455, he also drew four walks and failed to strike out for a .733 on-base percentage.
- His first eight plate appearances included six hits and two walks.
- Green continues to be atop the team leaderboard, currently No. 2 with a .392 average for 20 hits, four doubles, a triple and five home runs for 14 RBI.

- Green has only struck out eight times and drawn 14 walks for a .500 on-base percentage.
- In four games against Youngstown State (March 8-10), Green hit .615 with eight hits, four doubles and one home run for four RBI.
- In 2023 at NC State, he batted .274 with 57 hits, 12 doubles, 10 homers and 45 RBI while also leading the Wolfpack with nine stolen bases.
- Known as #CatcherU, Georgia Tech once again has two dependable catchers behind the dish for the 2023 campaign.
- Adding in the offseason as a grad transfer, Matthew
 Ellis looks to be the Opening Day starter behind the dish.
- Ellis started the season well, hitting .357 with five hits and three doubles over Opening Weekend.
- Since Opening Weekend, he has been up and down to be hitting .309 on the season with 17 hits, six doubles and two home runs.
- Ellis hit .462 against Youngstown State (March 8-10), recording six hits, a double and a home run for 10 RBI in four games.
- He hit his first home run as a Yellow Jacket to spark a four-run inning on Sunday vs. Georgia at Coolray Field (March 3).
- Ellis was limited due to injury in his last season at Indiana, but in 2022, the backstop tied Kyle Schwarber's home run record with 18.
- Ellis' long history of home-run power and on-base percentage makes him a deadly contender in the middle of Tech's revamped lineup.
- Another option behind the dish for Tech is blue-chip recruit
 Tyler Minnick, who appeared in 27 games and made 24
 starts last season.
- Minnick hit .263 for the year, recording 21 hits, six doubles and two home runs, driving in 14 runs.
- Minnick was rated a top-35 catcher nationally and the No. 2 catcher in the state of Georgia for the 2023 class before reclassifying and enrolling mid-year at Tech.
- Also getting a chance Opening Weekend is true freshman **Vahn Lackey**.
- Lackey made his first appearance on Opening Day, in a pinch-hit situation, and drove his first collegiate hit out of the park to become the fifth Yellow Jacket since 2015 to homer in his first career plate appearance.

HOME RUN IN FIRST CAREER PLATE APPEARANCE -- GT HISTORY (SINCE 2015)

Player	Opponent	Year	
Vahn Lackey	vs. Radford	2024	
Nicholas Romano	vs. Wright State	2022	
Drew Compton	vs. St. Peter's	2020	
Michael Guldberg	vs. Dartmouth	2018	
Blake Johnson	vs. St. John's	2015	

• Lackey then hit his second home run in just his fourth collegiate at-bat against Cornell on Feb. 25.

 Lackey got his first career start against Georgia State (Feb. 27), drawing two walks, throwing out one would-be base thief and back-picking another runner off first.

OUTFIELDERS

- For the second year in a row, Georgia Tech will debut a completely new-look outfield when compared to last year's opening day lineup.
- The lone familiar face in the outfield will be **Parker Brosius**, who returns for his sophomore season at Tech.
- After a somewhat dormant Opening Weekend performance, Brosius was red-hot on Tuesday night against Georgia Southern (Feb. 20), going 2-for-3 with a key RBI in the eighth inning to cap a four-run, come-from-behind effort and give Tech a 7-4 lead.
- Brosius continued to be red-hot at the plate last weekend against Cornell, recording three hits and drawing six walks (four in one game) in the three-game series.
- His eye continued to be good against Georgia State (Feb. 27), only having one official at-bat, drawing two walks, getting hit once and scoring all three times.
- Brosius hit first career home run to tie the game 1-1 at Georgia (March 2).
- Brosius was lights-out against Youngstown State (March 8-10), hitting .667 with 10 hits and three doubles to drive home 10 runs.
- Brosius ranks fifth in the ACC in walks drawn (16) and sixth in on-base percentage (.554).
- Brosius is also top-10 in the ACC in toughest-to-strikeout, averaging 11.5 at-bats per strikeout (8th).
- Brosius is now hitting .391 with a .554 on-base percentage and a perfect 7-for-7 in stolen bases.
- Brosius was a breakout star in the Northwoods League this summer, hitting .292 with a .446 on-base percentage and a gaudy 42 stolen bases.
- He has tremendous speed and great bat-to-ball skill who can play all three positions in the outfield, but will more than likely wind up in left field.
- In very limited action in 2023, Brosius hit .182 with two hits in 11 at-bats over 30 appearances (often as a pinch runner).
- Also looking to contribute early with be true freshman Drew Burress, who is the top prospect to arrive on The Flats and has already been named a preseason freshman all-American by ProspectsLive.
- Burress became the first Georgia Tech true freshman to bat leadoff on Opening Day since Kyle Wren led off 2011.
- Burress showed no freshman slump in his collegiate debut, hitting .429 with three doubles and three home runs, slugging 1.286 on Opening Weekend.
- Despite having just one hit on Tuesday against Georgia Southern, he drove in two runs to pull Tech within one in the seventh and drove in the team's first run in the game on a sac fly, just missing a home run.

OFFENSE

- Burress then had two doubles, including the go-ahead bases-clearing double in the eighth inning on Friday night against Cornell (Feb. 23).
- He followed that up with two home runs in the first inning against Cornell on Saturday (Feb. 24).
- Burress etched his name in history on Tuesday vs. Georgia State, hitting a school-record four home runs.

MOST HOME RUNS -- GT HISTORY (SINCE 2009)

	Player	Opponent	Date
1. 4	Drew Burress	vs. Georgia St.	Feb. 27, 2024
2. 3	Stephen Reid	vs. Pitt	May 7, 2023
	Jackson Finley	vs. Long Island	Feb. 27, 2023
	Kyle McCann	vs. Dartmouth	Feb. 24, 2018
	Kel Johnson	at Ga. Southern	Feb. 21, 2017
	Chase Burnette	vs. Presbyterian	May 3, 2009

- Burress becomes the 14th player and third freshman in NCAA Division I to accomplish the feat since 2012.
- Only two players in all of last season hit four home runs: Mississippi's Calvin Harris and Texas State's Chase Mora.
- Burress is creating a terrific campaign for ACC Player of the Year, not just ACC Freshman of the Year, currently leading the conference in four statistical categories and Top-3 in six.

DREW BURRESS — 2024 NAT'L/ACC RANKS

Category	No.	D1 Rank	ACC Rank
Total Bases	62	2nd	1st
Home Runs	10	3rd	1st
Home Runs/Game	0.67	3rd	1st
Slugging Percentage	1.016	4th	1st
Runs Batted In	26	8th	2nd
Runs Batted In/Game	1.73	13th	3rd
Doubles	7	40th	6th
Runs	21	45th	8th
Doubles/Game	0.47	71st	9th
Hits	23	87th	10th

- Perfect Game rated Burress as the sixth-best position player to make it to a college campus and the second-best outfielder.
- Many media outlets have touted him as the favorite or top-2 favorite in the preseason to win ACC Freshman of the Year
- Also a threat in the outfield and at the plate is transfer **Trey Yunger**.
- Yunger began the season in left field and was Tech's third-best hitter Opening Weekend, hitting .417 with five hits, six RBI and an inside-the-park home run.
- Yunger's inside-the-park home run was the first by a Yellow Jacket since Austin Wilhite in 2018.

INSIDE-THE-PARK HOME RUNS -- GT HISTORY (SINCE 2005)

Player	Opponent	Date
Trey Yunger	vs. Radford	Feb. 16, 2024
Austin Wilhite	vs. Florida State	April 8, 2018
Coleman Poje	vs. Savannah State	May 10, 2016
Kyle Wren	vs. Clemson	April 28, 2012
Tyler Greene	vs. Wake Forest	March 11, 2005

- Yunger then hit 2-for-4 with the game-tying RBI in the eighth inning on Tuesday at Georgia Southern (Feb. 20).
- Yunger sustained an minor upper-body injury after one at-bat against Cornell (Feb. 23) and was day-to-day until returning against Georgia (March 1-3).

- Through 12 games as a Yellow Jacket, he leads the team with a .410 average with 16 hits and a home run for nine RRI
- Against Youngstown State (March 8-10), Yunger was moved to leadoff and hit .538 for seven hits, 10 runs and five walks, striking out just once.
- Yunger brings 178 games and 157 starts of experience from three years at Wofford.
- For his career, he totaled a .329 average with 196 hits, four home runs, 114 RBI, 142 runs scored and 65 stolen bases.
- In 2023, Yunger hit .360 in 58 starts with 81 hits, four homers, 49 RBI and 26 steals.
- Also competing for the outfield or designated hitter spot is transfer **Bobby Zmarzlak**.
- Zmarzlak came alive against Cornell last weekend, recording six hits with three doubles and a home run to drive in six runs overall.
- On the season, Zmarzlak is hitting .222 for eight hits, three doubles and one home run for 10 RBI.
- At Maryland in 2022, Zmarzlak launched 15 home runs but had strikeout issues. In 2023, the production dipped slightly but the strikeout rate was cut in half.
- In the Maryland single-season record book, Zmarzlak ranks No. 7 in runs (64), No. 14 in home runs (15), No. 17 in at-bats (234) and No. 20 in hit-by-pitch (20).

PITCHING/DEFENSE

- After struggling last year on the mound, Tech brought in new pitching coach **Matt Taylor** as its pitching coach and **Jason Richman** as director of pitching to lead this season.
- Taylor joins the Yellow Jackets after earning an opportunity to be the minor league pitching coordinator for the Atlanta Braves following three years as the pitching coach and recruiting coordinator at nearby Georgia State.
- In three seasons at Georgia State, Taylor's time in downtown Atlanta culminated in 2022 when he helped coach the Panthers to their first 30-win season in seven years as his staff had a 5.21 ERA (4.67 ERA in Sun Belt Conference play), a program-record 505 strikeouts and 17 saves good for second-most in program history.
- Richman joins the Yellow Jackets after a three-year stint as the pitching coach at USC Aiken. He helped the Pacers to an 11-year improvement in 2022, reaching the PBC Tournament semifinals after a 20-10 conference season. He tutored multiple all-conference and all-region selections.
- Prior to USC Aiken, Richman was the player development coach at his alma mater, Georgia Southern for three seasons. As a player in Statesboro, Richman was tabbed the 2014 Southern Conference Most Outstanding Player and was the Tom Walter/Pete Frates College Baseball Inspiration Award Winner.
- Despite a lackluster performance last season, one of the biggest storylines in 2023 was the injuries to key pitchers for Georgia Tech, including all three of the weekend rotation.
- In days between appearances, Tech pitchers have missed a combined 140 days from games and practices due to nagging injuries.

DAYS MISSED DUE TO INJURY. GEORGIA TECH 2023

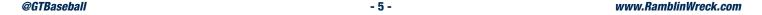
Days	Player	Injury
65+	Logan McGuire	Upper body
30+	Dawson Brown	Upper body
30+	Camron Hill	Lower body
15+	Jackson Finley*	Upper body

^{*}was able to hit and play first base

- Now with three of those four back and healthy (Finley drafted), Tech is looking for deeper starts and more consistent performances from its arms.
- Thus far, Georgia Tech's starters have fit the bill, each holding a sub-5 ERA **Camron Hill** (3.72), **Aeden Finateri** (2.45), **Logan McGuire** (4.50) and **Carson Ballard** (1.38).
- Tech is also sporting a healthy 2.55:1 strikeout-to-walk ratio, which ranks sixth in the ACC.
- Tech also averages 11.1 strikeouts per nine inning, ranking fourth in the ACC and 23rd nationally.

STARTERS

- Georgia Tech's starting lineup for Opening Weekend was **Terry Busse** on Friday, **Aeden Finateri** on Saturday and transfer **Mason Patel** on Sunday.
- Busse earned the Friday night role after being one of the nation's top closers a season ago.
- Unfortunately, Busse had a tough-luck, six-run first inning and has since been moved back to the bullpen.





PITCHING/DEFENSE

- In his first relief appearance of the season, Busse was terrific tossing a clean inning in a one-run game.
- Busse was a midseason All-American, but as injuries continued to plague the Jackets, was forced into the starting rotation, which affected his numbers.
- Busse finished 2023 with nine saves, ranking tied for sixth all-time in Georgia Tech single-season history and was the most since Matthew Gorst (2016).

MOST SAVES IN A SINGLE-SEASON -- GT HISTORY

	Saves	Player	Year
1.	14	Brett Binkley	1993
2,	12	Tucker Barr	1995
	12	Matthew Gorst	2016
4.	11	Mike Hostetler	1989
5.	10	Jim Poole	1987
6.	9	Terry Busse	2023
	9	Jim Poole	1988
	9	Chris Hicks	2008
9.	8	Keith Fleming	1986
	8	Chris Myers	1992
	8	Mark Pope	2009
	8	Brian Burks	2003
	8	Andrew Robinson	2010
	8	Luke Bard	2011
	8	Sam Clay	2014
_		•	

- Finateri got the Saturday start after being one of Tech's top competitors on the mound last season and finishing with the second-best ERA.
- He was sensational in his first start of 2024, carving up Radford's hitters to the tune of 6.0 innings and a career-high eight strikeouts. He allowed just one run and one walk.
- His second start was even better as he carved up a career-high 10 batters -- including six-straight at one point to put up a scoreless 5.0 innings.
- Once again, Finateri was outstanding in a pitchers duel against Georgia on March 2. He turned in his second quality start of the season, allowing just one run in 6.0 innings.
- Finateri had his "worst" start of the season against Youngstown State (March 9), but still battled to get his third win, surrendering four runs on five hits.
- Through four starts, Finateri has a 2.45 ERA with a 26:5 strikeout-to-walk ratio.
- His 5.20:1 strikeout-to-walk ratio and 2.05 walks per nine innings both rank sixth in the ACC.
- Finateri sported a 4.64 ERA over 23 appearances and four starts in 2023, striking out 56 hitters in 50.2 innings.
- As a lower slot righty with a 88-91 mph sinker, Finateri has been dangerous no matter what his role has been.
- Patel joined Tech after a terrific three seasons at Georgia State, where he recorded a 3.47 career ERA with 60 strikeouts in 59.2 innings and a .247 average against.
- Patel's 2023 season was cut short after just 15.2 innings and three starts due to a season-ending injury.
- Patel had two sun-aided "hits" foil his first start at Georgia Tech as three runs crossed against him in the first three innings.

- In total, three hits went against both Radford and Georgia Tech pitchers on Sunday due to getting lost in the sun.
- Patel got his first win as a Yellow Jacket on Friday in relief, pitching the final 4.1 innings and allowing just two runs on two hits against Youngstown State (March 8).
- If healthy, Tech's weapon this season is depth in that multiple pitchers should make cases for starting, whether on weekends or in midweeks.
- Other starters in contention include **Cam Hill**, **Logan McGuire** and true freshman **Tate McKee**.
- Hill was the Cape Cod Pitcher of the Year in 2023, taking a big jump forward from a spring season that saw his ERA at 7.98.
- Hill worked a quick and efficient 2.0 innings of hitless baseball on Sunday vs. Radford, striking out three.
- Hill's first start of the season came on Friday night against Cornell (Feb. 23), where after a shaky first inning that featured two walks, one hit and a run, he settled in to pitch three more hitless innings and struck out a career-high seven batters.
- Hill was unable to go 5.0 innings against Youngstown
 State (March 8), going 3.2 innings with three runs on eight hits going against him.
- Tuesday's starter at Georgia Southern (Feb. 20), McGuire had a shaky three-run first inning, but managed to settle in and shut out the Eagles his next three innings, striking out a career-high seven batters.
- McGuire moved to the Sunday spot against Georgia, in his first start since Feb. 20.
- McGuire turned in his best career start against UGA, going 5.0 innings and surrendering just two runs (in the fifth), punching out a career-high nine batters and walking none.
- McGuire finally got his first win of the season, despite having good starts the whole season, going 5.0 innings against Youngstown State (March 10) and allowing just one two-run homer.
- McGuire was very promising to start in 2023, but was shut down and limited to just four starts on the season due to injury.
- McGuire returns to the mound for the first time in 2024 on Tuesday, getting his first start since April 11, 2023.
- McGuire was one of Tech's top pitchers going into the season, but nagging injuries limited his action to the tune of just four starts between Feb. 18 and April 11 before getting shut down the rest of the year.
- Redshirt freshman RHP **Carson Ballard** got his first career start on Tuesday vs. Georgia State (Feb. 27), where he went 5.0 innings of three-hit, six-strikeout ball, walking none, for his first win.
- His debut came in relief against Radford (Feb. 18), where he pitched 4.0 innings hitless in less than 50 pitches, walking none and striking out two to get his first career save.

- His third start against Northeastern (March 6), broke the zero ERA as he allowed two earned runs in 4.0 innings. He also issued his first two walks of the season.
- Through three starts, Ballard sports a healthy 1.38 ERA in 13.0 innings of work.

RELIEVERS

- Where the Jackets had some success last season was its bullpen, but fatigue set in as it had to cover so many innings due to short starts.
- **Ben King** returns as the veteran stopper of the group after a sensational second season.
- King was once again reliable as he was first out of the bullpen on Friday night, setting the game for 2.0 innings scoreless after six scored in the first against Tech.
- King had two runs cross against him in the third inning before getting relieved.
- King had an inherited run go against him after 0.2 innings on Tuesday at Georgia Southern (Feb. 20) as Tech mixed and matched matchups.
- King pitched 2.2 innings against Cornell (Feb. 25) and worked 2.2 innings of work, striking out five without an earned run against him.
- In his first year back from elbow surgery, King led the Jackets with a 3.73 ERA, 55 strikeouts and 6-2 record on the year.
- In just his relief appearances alone, he recorded a 2.72 ERA with a 6-1 record.
- One of Tech's top relievers thus far as been two-way transfer **Cam Jones** from Georgia State.
- A John Olerud Two-Way Player of the Year runner-up and three-time first-team all-Sun Belt selection, Jones has impressed on the mound through his first two appearances, sporting a 0.00 ERA and 1-0 record.
- He struck out a career-high eight batters on Tuesday night at Georgia Southern (Feb. 20) to get his first win of the season.
- He currently has an 13:6 strikeout-to-walk ratio.
- McKee has been one of the top freshman arms, working up to 96 in the fall with solid command.
- McKee looked terrific in his first action of his college career, pitching 2.1 innings of work and allowing just one hit.
- McKee's second appearance saw him work six pitches and four strikes for three outs on Feb. 24 vs. Cornell.
- He then tossed two more hitless innings against Georgia State (Feb. 27), striking out four.
- With a four-game set against Youngstown State (March 8-10), McKee got a chance to make his first career start.
- McKee was sensational, getting the win in the seveninning game with 4.0 innings of two-hit, seven-strikeout work, issuing just one walk.

G_T

PITCHING/DEFENSE

- Through five appearances, McKee has a 0.87 ERA in 10.1 innings of work with 14 strikeouts, three walks and just four hite.
- McKee was a top-35 right-handed pitcher in the country, according to *Perfect Game* after being a four-year letterwinner at Mount Paran, playing both shortstop and pitcher.
- Another relief arm that Tech will rely on will be transfer Brett Thomas.
- In three outings, Thomas has worked 2.2 innings and had one earned run go against him.
- Thomas is finally healthy after battling several injuries at South Carolina and sat mid-90s with nasty breaking pitches.
- Thomas made just six appearances in 2023 for the Gamecocks due to injury.
- A true freshman to watch will be **Michal Kovala** out of the Czech Republic.
- Kovala pitched in the World Baseball Classic for his home country and was the top European prospect, according to Perfect Game.
- Kovala pitched four scoreless to close with a narrow 7-4 lead in a win-or-go-home WBC game against Germany, ending the game by inducing a ground-ball double play from former Big Leaguer Bruce Maxwell.
- Tech will also look to enjoy the services of a healthy **Dawson Brown** this season.
- A veteran arm, Brown had been hampered by nagging injuries all season in 2023, making only 12 appearances after beginning the first seven weeks of the season as the Friday night starter.
- Fully healthy, Brown looked terrific in his first action of the season, striking out the side in his inning of work Opening Weekend against Radford.
- In three appearances out of the pen, Brown has worked 3.1 innings with just two hits and one run against him, but has also piled up seven strikeouts.
- Other top arms out of the pen have been redshirt freshmen **Caden Gaudette** and **Riley Stanford**.
- Gaudette has made four appearances in relief and has a 1.59 ERA with just three hits allowed in 5.2 innings.
- Stanford has made five relief appearances and has a 1-0 record with a 1.80 ERA.

G_I

MISCELLANEOUS

ATOP THE CONFERENCE

 Georgia Tech baseball ranks among the most prolific winners in ACC history.

MOST ACC TOURNAMENT TITLES, SINCE 2000

	Titles	Years
Florida State	6	2002, 2004, 2010, 2015, 2017, 2018
Georgia Tech	5	2000, 2003, 2005, 2012, 2014
North Carolina	4	2007, 2013, 2019, 2022
Clemson	3	2006, 2016, 2023
Virginia	2	2009, 2011

MOST ACC REGULAR-SEASON, DIVISIONAL TITLES SINCE 1994

<i>SINCE 1994</i>		
	Titles	Regular-Season Years (Divisional)
Florida State	14	1996, 1998, 1999, 2001, 2002, 2003
		(2007, 2008, 2009, 2010*, 2011,
		2012, 2013, 2014)
Georgia Tech	7	1997, 2000, 2004, 2005 (2011, 2019,
		2021)
North Carolina	7	(2006, 2007, 2009, 2012, 2013, 2017,
		2018)
Louisville	5	(2015, 2016, 2017, 2019, 2022)
Clemson	5	1994, 1995 (2006, 2010*, 2018)
Miami	4	(2008, 2014, 2015, 2016)
*co-champion		

• Tech will play all of its most commonly played opponents.

GEORGIA TECH'S MOST COMMON OPPONENTS

	Games	First Meeting	Series Record
Georgia	389	1898	UGA leads 219-168-2
Auburn	245	1897	AU leads 126-113-5
Mercer	174	1897	GT leads 116-58
North Carolina	155	1901	GT leads 83-72
Duke	139	1903	GT leads 99-40
Ga. Southern	139	1947	GT leads 108-32
Clemson	138	1902	CU leads 117-119-3
NC State	137	1921	GT leads 78-59
Virginia	135	1924	GT leads 77-63-2
Wake Forest	123	1898	GT leads 76-46-1



2024 ACC PRESEASON POLL

OVERALL CHAMPION

Wake Forest

ATLANTIC DIVISION	POINTS
1. Wake Forest (10)	95
2. Clemson (2)	79
3. NC State	68
4. Florida State	54
5. Louisville	48
6. Notre Dame	31
7. Boston College	17
(first-place votes)	

COASTAL DIVISION	POINTS
1. Virginia (7)	88
2. North Carolina (6)	86
3. Duke (1)	71
4. Miami	56
5. Georgia Tech	40
6. Virginia Tech	34
7. Pitt	17
(first-place votes)	

2024 HONORS

MIKE BECCHETTI

Preseason Top 100 Second Basemen (D1Baseball) (Feb. 2)

DREW BURRESS

Preseason All-American (Prospects Live) (Feb. 13) Preseason Top 50 Outfielders (D1Baseball) (Feb. 7) Perfect Game National Player of the Week (March 5) Golden Spikes Performance of the Week (March 6)

TERRY BUSSE

Preseason Top 100 Starting Pitcher (D1Baseball) (Feb. 8)

MATTHEW ELLIS

Preseason Top 50 Catchers (D1Baseball) (Feb. 6)

JOHN GIESLER

Preseason Top 50 First Basemen (D1Baseball) (Jan. 31)

PAYTON GREEN

Preseason Top 50 Shortstops (D1Baseball) (Feb. 6) ACC Player of the Week (Feb. 19)


I IIH MAS

Preseason Top 100 Starting Pitcher (D1Baseball) (Feb. 8)



A DECODO DDEAVOONA

2024 RECORD B	REAKDOL	NN
	ACC	Overall
Overall	0-0	11-4
Home	0-0	10-3
Road	0-0	1-1
Neutral	0-0	0-0
Day Games	0-0	10-4
Night Games (6 p.m. or later)	0-0	1-0
Yellow Jackets Score First	0-0	5-1
Opponent Scores First	0-0	6-3
Yellow Jackets Score in 1st inning	0-0	8-0
Walk-off Victories	0-0	0-0
As a Ranked Team (All Polls)	0-0	0-0
vs. Ranked Team (All Polls)	0-0	0-0
vs. LHP (starter)	0-0	5-1
vs. RHP (starter)	0-0	6-3
Yellow Jacket Starter 6+ IP	0-0	1-1
Yellow Jacket Starter 7+ IP	0-0	0-0
Yellow Jacket Starter 8+ IP	0-0	0-0
Hitting A Home Dun	0-0	10.2
Hitting A Home Run Not Hitting A Home Run	0-0	10-3 1-1
Out Hit Opponent	0-0	10-0
Get Out Hit By Opponent	0-0	1-4
Equal Number of Hits	0-0	0-0
February	0-0	7-1
March	0-0	4-3
April	0-0	0-0
May	0-0	0-0
June	0-0	0-0
Monday	0-0	0-0
Tuesday	0-0	2-1
Wednesday	0-0	0-0
Thursday	0-0	0-0
Friday	0-0	3-0
Saturday	0-0	4-1
Sunday	0-0	2-2
One-Run Games	0-0	0-0
Two-Run Games	0-0	0-2
Three-Run Games	0-0	3-0
Four+ Run Games	0-0	8-2
Leading After 6	0-0	8-1
Trailing After 6	0-0	2-2
Tied After 6	0-0	1-1
Leading After 7	0-0	8-1
Trailing After 7	0-0	1-3
Tied After 7	0-0	0-0
Leading After 8	0-0	7-1
Trailing After 8	0-0	0-3
Tied After 8	0-0	0-0
Shutouts	0-0	1-1
Extra Innings	0-0	0-0
00.F.D		
Score 0-5 Runs	0-0	0-3
Score 6+ Runs	0-0	11-1
Allow 6 - Runs	0-0	7-1
Allow 6+ Runs	0-0	4-3
Commit 0 Errors	0-0	5-2
Commit 1 Error	0-0	5-0
Commit 2+ Errors	0-0	1-2



• Danny Hall is in his 31st season at Georgia Tech and his 37th overall as a head coach in 2024. He is the winningest baseball coach in Tech history with 1,181 wins.

• Hall, who won his 1,300th career game on April 25, 2021 and his 1,000th win at Georgia Tech on March 20, 2018, stands first among active Division I coaches in career victories entering the 2024 season.

> • Prior to the 2024 season, Hall was named to the ABCA Hall of Fame.

• In his career – both as an assistant and head coach - Hall has been part of over 1,600 victories and seven trips to the College World Series.

• Hall has led Tech to the NCAA Tournament on 22 occasions and guided the Jackets to the NCAA College World Series in 1994, 2002 and 2006 -- the program's only three berths.

WINNINGEST ACTIVE DIVISION I **BASEBALL COACHES ENTERING 2024 SEASON**

1.	Danny Hall, Georgia Tech1,37	8
2.	Keith Guttin, Missouri State1,37	'3
3.	John Anderson, Minnesota1,36	5
4.	Gary Gilmore, Coastal Carolina1,33	35
5.	Elliott Avent, NC State1,22	2
6.	Dave Van Horn, Arkansas1,21	0
7.	Rich Hill, Hawaii1,13	6
8.	Steve Owens, Rutgers1,01	8
9.	Rick Heller, lowa1,01	0
10	. Tim Corben, Vanderbilt98	89

HALL BY THE NUMBERS

NALL	DI INC NUNDENJ
1,389	career wins as a head coach
1,181	wins at Georgia Tech
159	total draft picks coached at Tech
141	all-ACC honors
119	all-American selections by 45 GT players
52	Tech's school record for wins set in 2002
28	freshman all-Americans
23	NCAA Regional appearances at Tech
18	top-two ACC offensive finishes
19	Academic all-America honors by GT players
15	Yellow Jackets drafted in the first round
7	ACC regular season/division titles ('97, '00, '04, '05, '11, '19, '21)
6	NCAA Super Regional appearances at Tech
5	ACC tournament titles (2000, 2003, 2005, 2012, 2014)
3	College World Series appearances (only three in Tech history)

CA	ME	Ш	C	ЦÇ
UA	IVIC	п	u	ПΘ

	l.	AME HIGHS
TEAM BATTI	NG	
At bats:	43	vs Radford (Feb 16, 2024)
Runs scored:	21	vs Radford (Feb 16, 2024)
Hits:	20	vs Radford (Feb 16, 2024)
RBIs:	21	vs Radford (Feb 16, 2024)
Doubles:	6	vs Cornell (Feb 24, 2024)
Triples:	1	vs Radford (Feb 18, 2024)
	1	vs Cornell (Feb 23, 2024)
	1	at Georgia (Mar 02, 2024)
Home runs:	7	vs Radford (Feb 16, 2024)
Total bases:	44	vs Radford (Feb 16, 2024)
Walks:	13	vs Radford (Feb 16, 2024)
Strikeouts:	12	vs Georgia (Mar 03, 2024)
Sac hits:	1	vs Radford (Feb 16, 2024)
	1	at Georgia Southern (Feb 20, 2024)
	1	at Georgia (Mar 02, 2024)
Sac flies:	2 5	vs Youngstown State (Mar 09, 2024)
Stolen bases:	5	vs Georgia (Mar 03, 2024)
	5	vs Youngstown State (Mar 10, 2024)
Hit by pitch:	3 3 3	vs Radford (Feb 16, 2024)
	3	vs Cornell (Feb 24, 2024)
		vs Youngstown State (Mar 10, 2024)
Caught stealing:	1	vs Radford (Feb 17, 2024)
Runners LOB:	16	vs Radford (Feb 16, 2024)
Hit into DP:	3	vs Cornell (Feb 25, 2024)
TEAM FIELD	NC	

TEAM	FIELD	ING
Dutauta		0-

I CAIVI FIELD	/ING	
Putouts:	27	(10 games)
Assists:	13	vs Cornell (Feb 25, 2024)
	13	at Georgia (Mar 02, 2024)
	13	vs Northeastern (Mar 06, 2024)
Errors:	2	vs Cornell (Feb 25, 2024)
	2	vs Northeastern (Mar 06, 2024)
	2	vs Youngstown State (Mar 09, 2024)
Passed balls:	1	vs Cornell (Feb 25, 2024)
	1	vs Youngstown State (Mar 09, 2024)
DPs turned:	2	at Georgia (Mar 02, 2024)
	2	vs Northeastern (Mar 06, 2024)
	2	vs Youngstown State (Mar 10, 2024)

TEAM PITCHING

Innings pitched:	9.0	(10 games)
Runs allowed:	11	vs Cornell (Feb 25, 2024)
	11	vs Georgia (Mar 03, 2024)
Earned runs:	11	vs Georgia (Mar 03, 2024)
Walks allowed:	10	vs Cornell (Feb 23, 2024)
Strikeouts:	17	at Georgia Southern (Feb 20, 2024)
Hits allowed:	12	vs Georgia (Mar 03, 2024)
	12	vs Northeastern (Mar 06, 2024)
Doubles allowed:	3	(6 games)
Homers allowed:	2	(4 games)
Wild pitches:	2	vs Cornell (Feb 23, 2024)
	2	vs Northeastern (Mar 06, 2024)
Hit hatters:	2	(5 games)

INDIVIDUAL BATTING

At bats:	6	Trey Yunger vs Radford (Feb 16, 2024)
	6	Mike Becchetti vs Georgia (Mar 03, 2024)
	6	Drew Burress vs Georgia (Mar 03, 2024)
Runs scored:	4	Payton Green vs Radford (Feb 16, 2024)
	4	Drew Burress vs Georgia State (Feb 27, 2024)
Hits:	4	(4 games)
RBIs:	6	Trey Yunger vs Radford (Feb 16, 2024)
	6	Drew Burress vs Georgia State (Feb 27, 2024)
Doubles:	2	(7 games)
Triples:	1	John Giesler vs Radford (Feb 18, 2024)
	1	Payton Green vs Cornell (Feb 23, 2024)
	1	Drew Burress at Georgia (Mar 02, 2024)
Home runs:	4	Drew Burress vs Georgia State (Feb 27, 2024)
Total bases:	16	Drew Burress vs Georgia State (Feb 27, 2024)
Walks:	4	Parker Brosius vs Cornell (Feb 23, 2024)
Strikeouts:	2	(18 games)
Sac hits:	1	Cam Jones vs Radford (Feb 16, 2024)
	1	Parker Brosius at Georgia Southern (Feb 20, 2024)
	1	Carson Kerce at Georgia (Mar 02, 2024)
Sac flies:	1	(7 games)
Stolen bases:	3	Trey Yunger vs Georgia (Mar 03, 2024)
Hit by pitch:	2	Mike Becchetti vs Radford (Feb 16, 2024)
	2	Bobby Zmarzlak vs Youngstown State (Mar 10,
2024)		
Caught stealing:	1	Drew Burress vs Radford (Feb 17, 2024)
Runners LOB:	5	Matthew Ellis vs Radford (Feb 16, 2024)
	5	Cam Jones at Georgia (Mar 02, 2024)
	5	Parker Brosius vs Georgia (Mar 03, 2024)

INDIVIDUAL FIELDING

Putouts:	16	Matthew Ellis at Georgia Southern (Feb 20, 2024)
Assists:	6	Mike Becchetti vs Northeastern (Mar 06, 2024)
Errors:	1	(11 games)
Passed balls:	1	Tyler Minnick vs Cornell (Feb 25, 2024)
	1	Aidan Jolley vs Youngstown State (Mar 09, 2024)

INDIVIDUAL DITCHING

INDIVIDUAL	PHUMI	Vu
Innings pitched:	6.0	Aeden Finateri vs Radford (Feb 17, 2024)
	6.0	Aeden Finateri at Georgia (Mar 02, 2024)
Runs allowed:	6	Terry Busse vs Radford (Feb 16, 2024)
Earned runs:	6	Terry Busse vs Radford (Feb 16, 2024)
Walks allowed:	3	(4 games)
Strikeouts:	10	Aeden Finateri vs Cornell (Feb 24, 2024)
Hits allowed:	8	Camron Hill vs Youngstown State (Mar 08, 2024)
Doubles allowed:	2	(4 games)
Homers allowed:	2	Aeden Finateri vs Youngstown State (Mar 09, 2024)
Wild pitches:	1	(6 games)
Hit batters:	1	(14 games)

SERIES BY SERIES STATS

 W-L
 Avg.
 R
 H
 2B
 3B
 HR
 RBI
 BB
 K SB

 3-0
 .346
 34
 36
 9
 1
 10
 33
 25
 20
 5

 1-0
 .303
 7
 10
 2
 0
 0
 7
 4
 7
 1

HITTING

Ga. Southern

Radford

2-1	.291	25	30	10	1	8	3	25	24	19 8	3
1-0	.353	10	12	1	0	5	5	9	9	5 1	_
0-2	.206	10	14	2	1	2	2	8	16	21 6	5
0-1	.161	0	5	2	0	()	0	7	7 0)
4-0	.448	66	60	12	0	Ę	5	58	36	22 10	0
W-L	ERA	IP	ı	ı ı	? E	R	ВВ	K	Орр	. Avg	
3-0	4.33	27.0	1	8 1	4 1	3	16	29		186	
1-0	4.00	9.0	8	3 4		4	7	17		229	
2-1	4.33	27.0	2	8 1	9 1	3	14	39		267	
1-0	0.00	9.0		1 () ()	1	14		133	
0-2	7.41	17.0	1	9 1	4 1	4	8	18		288	
0-1	5.00	9.0	1	2 7	' (5	6	5		343	
	- 40					_	40	00		200	_
	1-0 0-2 0-1 4-0 W-L 3-0 1-0 2-1 1-0 0-2 0-1	### Company ### Company ### Company ###	1-0 .353 10 0-2 .206 10 0-1 .161 0 4-0 .448 66 W-L ERA IP 3-0 4.33 27.0 1-0 4.00 9.0 2-1 4.33 27.0 1-0 0.00 9.0 0-2 7.41 17.0 0-1 5.00 9.0	1-0 .353 10 12 0-2 .206 10 14 0-1 .161 0 5 4-0 .448 66 60 W-L ERA IP I 3-0 4.33 27.0 1 1-0 4.00 9.0 8 2-1 4.33 27.0 2 1-0 0.0 9.0 4 0-2 7.41 17.0 1 0-1 5.00 9.0 1	1-0 .353 10 12 1 -0-2 .206 10 14 2 -0-1 .161 0 5 2 -0-2 .448 66 60 12	1-0 .353 10 12 1 0 0-2 .206 10 14 2 1 0-1 .161 0 5 2 0 4-0 .448 66 60 12 0 W-L ERA IP H R E 3-0 4.33 27.0 18 14 1 1-0 4.00 9.0 8 4 4 2-1 4.33 27.0 28 19 1 1-0 0.00 9.0 4 0 0 0-2 7.41 17.0 19 14 1 0-1 5.00 9.0 12 7 3	1-0 .353 10 12 1 0 5 0-2 .206 10 14 2 1 2 0-1 .161 0 5 2 0 0 4-0 .448 66 60 12 0 5 W-L ERA IP H R ER 3-0 4.33 27.0 18 14 13 1-0 4.00 9.0 8 4 4 2-1 4.33 27.0 28 19 13 1-0 0.00 9.0 4 0 0 2-7 741 17.0 19 14 14 0-1 5.00 9.0 12 7 5	1-0 .353 10 12 1 0 5 0-2 .206 10 14 2 1 2 0-1 .161 0 5 2 0 0 4-0 .448 66 60 12 0 5 w-L ERA IP H R ER BB 3-0 4.33 27.0 18 14 13 16 1-0 4.00 9.0 8 4 4 7 2-1 4.33 27.0 28 19 13 14 1-0 9.0 4 0 0 1 0-2 7.41 17.0 19 14 14 8 0-1 5.00 9.0 12 7 5 6	1-0 .353 10 12 1 0 5 9 0-2 .206 10 14 2 1 2 8 0-1 .161 0 5 2 0 0 0 4-0 .448 66 60 12 0 5 58 W-L ERA IP H R ER BB K 3-0 4.33 27.0 18 14 13 16 29 1-0 4.00 9.0 8 4 4 7 17 2-1 4.33 27.0 28 19 13 14 39 1-0 0.00 9.0 4 0 0 1 14 0-2 7.41 17.0 19 14 14 8 18 0-1 5.00 9.0 12 7 5 6 5	1-0 .353 10 12 1 0 5 9 9 0-2 .206 10 14 2 1 2 8 16 0-1 .161 0 5 2 0 0 0 7 4-0 .448 66 60 12 0 5 58 36 W-L ERA IP H R ER BB K OPP 3-0 4.33 27.0 18 14 13 16 29 1-0 4.00 9.0 8 4 4 7 17 2-1 4.33 27.0 28 19 13 14 39 1-0 4.00 9.0 4 0 0 1 14 14 0-2 7.41 17.0 19 14 14 8 18 0-1 1.4 14 8 18 0-1 5.00 9.0 12 7	1-0 .353 10 12 1 0 5 9 9 5 1 0-2 .206 10 14 2 1 2 8 16 21 6 0-1 .161 0 5 2 0 0 0 7 7 0 4-0 .448 66 60 12 0 5 58 36 22 1 W-L ERA IP H R ER BB K Opp. Avg 3-0 4.33 27.0 18 14 13 16 29 .186 1-0 4.00 9.0 8 4 4 7 17 .229 2-1 4.33 27.0 28 19 13 14 39 .267 1-0 0.00 9.0 4 0 0 1 14 .133 0-2 7.41 17.0 19 14 14 8 18 .288

MONTH-BY-MONTH

UNDER COACH DANNY HALL (1994-present)								
Year	Jan./Feb.	Mar.	Apr.	May/June	Final			
1994	6-2	15-2	13-6	16-7	50-17			
1995	7-3	11-6	13-6	7-7	38-22			
1996	4-6	15-3	11-8	10-7	40-24			
1997	9-0	18-2	9-8	10-5	46-15			
1998	8-4	13-5	11-8	9-5	41-22			
1999	8-4	15-2	8-9	7-5	38-20			
2000	8-3	13-5	16-3	13-5	50-16			
2001	10-1	12-6	11-7	8-6	41-20			
2002	8-1	14-3	14-5	16-7	52-16			
2003	7-0	14-5	11-6	12-7	44-18			
2004	6-3	10-8	9-6	19-4	44-21			
2005	7-2	14-3	10-7	14-7	45-19			
2006	10-0	12-4	11-8	17-6	50-18			
2007	6-5	12-6	9-6	5-8	32-25			
2008	5-1	17-4	9-8	10-8	41-21			
2009	6-1	12-3	10-7-1	10-8	38-19-1			
2010	7-1	15-2	13-5	12-7	47-15			
2011	5-3	16-2	10-8	11-8	42-21			
2012	7-2	11-8	8-9	12-7	38-26			
2013	8-1	13-5	7-10	9-11	37-27			
2014	5-4	10-9	11-6	11-8	37-27			
2015	7-3	11-7	8-7	6-6	32-23			
2016	7-0	12-5	10-9	9-11	38-25			
2017	7-1	7-9	7-11	6-7	27-28			
2018	6-2	10-9	8-10	7-6	31-27			
2019	5-3	14-6	11-5	11-4	43-16			
2020	7-3	4-2	-	-	11-5			
2021	6-1	7-6	7-10	11-7	31-25			
2022	7-1	10-8	10-8	9-7	36-24			
2023	8-0	9-9	9-9	4-9	30-27			
2024	7-1	4-3			11-4			
TOTALS	214-62		293-215-		1181-635-1			
		371-157	1	301-201				

GAME-WINNING PLAYS

Game-winning plays are ones that give Tech the lead or break a tie en route to win

Game	Play	Inn. Final
RAD 1	Burress solo HR	3 21-8
RAD 2	Green RBI single	1 7-3
RAD 3	Green Grand Slam	3 6-3
GS 1	Becchetti 2RBI double	7 7-4
COR 1	Burress 3RBI double	8 9-6
COR 2	Burress solo HR	1 12-2
GSU 1	Burress solo HR	1 10-0
YSU 1	Becchetti 2RBI double	7 15-5
YSU 2	Becchetti RBI groundout	1 16-6
YSU 3	Green 2RBI double	1 17-7
YSU 4	Yunger scored on E2	1 18-2

GAME WINNING RBI LEADERS	2024	CAREER
Drew Burress	4	4
Mike Becchetti	3	3
Payton Green	3	3
John Giesler	-	2
Demitri Diamant	-	1
Tyler Minnick	-	1
Nico Senese	-	1
Trey Yunger	1	1

CAREER WALK-OFF HITS

Player (Date)	Play	Inn. Final
Parker Brosius vs. YSU (3/8/24)*	2RBI double	8 15-5
Demitri Diamant vs. YSU (3/9/24)*	hit-by-pitch	8 16-6
*Run-Rule Walkoff		



2024 MLB #PROJACKETS

Charlie Blackmon, OF	Rockies
Joey Bart, C	Giants
Buck Farmer, RHP	Reds
Xzavion Curry, RHP	Guardians
Amos Williamham, RHP	Nationals

DATE	OPPONENT	INN.	BATTERS	R	Н	Е	GT RESULT
2/16	Radford	1	10	5	3	0	W, 21-8
		3	9	5	7	0	
		7	11	6	2	0	
2/18	Radford	3	6	4	1	0	W, 6-3
2/20	Ga. Southern	8	8	4	4	0	W, 7-4
2/23	Cornell	7	8	4	1	2	W, 9-6
2/24	Cornell	1	12	8	7	0	W, 12-2
3/3	Georgia	3	7	4	2	1	L, 11-9
3/8	Youngstown St.	7	9	5	3	0	W, 15-5
		8	7	6	4	1	
3/9-1	Youngstown St.	1	8	4	4	0	W, 16-6
		5	13	9	5	0	
3/9-2	Youngstown St.	8	8	4	3	0	W, 17-7
3/10	Youngstown St.	1	7	4	6	1	W, 18-2
		3	9	5	2	0	
		6	10	6	5	0	-

RECORD WITH A BIG INNING: 9-1

<i>OPPOI</i>	Vent big innin	GS		* FOUR	R OR MO	RE RUN	S
DATE	OPPONENT	INN.	BATTERS	R	Н	Е	GT RESULT
2/16	Radford	1	10	6	3	0	W, 21-8
2/25	Cornell	9	8	4	2	1	L, 11-4
3/3	Georgia	7	9	3	2	1	L, 11-9
3/9-2	Youngstown St.	7	9	5	5	0	W. 17-7

RECORD WHEN ALLOWING A BIG INNING: 2-2



GAMES STARTED (POSITION PLAYERS)

UAIIIEU UTA		1 COITION	I LATLITO)
Player	2023	CAREER	CURRENT STREAK
John Giesler	48	54	-
Tyler Minnick	27	27	-
Nico Senese	12	12	-
Mike Becchetti	15	15	15
Drew Burress	15	15	15
Parker Brosius	15	15	15
Matthew Ellis	15	15	15
Payton Green	15	15	15
Cam Jones	15	15	15
Trey Yunger	12	12	7
Demitri Diamant	5	5	-
Bobby Zmarzlak	10	10	-
Carson Kerce	4	4	3
Jeff Lovett	4	4	-
Ryan Jaros	3	3	-
Vahn Lackey	2	2	1
Michael Graziano	1	1	

CAREER HOM	IF RIINS			*	Leadoff li	TP — Inside-the	Dark CC	– Grand Slam
MIKE BECCHETTI	Opponent		On Base	Inning	Outs	Count	Score	Final
1. Feb. 16, 2024	Radford	*	0	3	0	3-2	5-6	W, 21-8
2. Feb. 24, 2024	Cornell		. 1	1	2	0-1	3-0	W, 12-2
3. Feb. 24, 2024	Cornell		0	5	1	2-1	8-0	W, 12-2
4. Feb. 27, 2024	Georgia State	*	0	5	0	2-1	4-0	W, 10-0
5. March 10, 2024	Youngstown State		0	1	1	1-1	2-0	W, 18-2
DREW BURRESS	Opponent		On Base	Inning	Outs	Count	Score	Final
1. Feb. 16, 2024	Radford		0	3	1	2-2	6-6	W, 21-8
2. Feb. 16, 2024	Radford		0	4	1	3-1	10-8	W, 21-8
3. Feb. 18, 2024	Radford	*	0	5	0	2-2	5-3	W, 6-3
4. Feb. 24, 2024	Cornell	*	0	1	0	2-0	0-0	W, 12-2
5. Feb. 25, 2024	Cornell	*	2 .	1	2	0-0	5-0	W, 12-2
6. Feb. 27, 2024 7. Feb. 27, 2024	Georgia State	*	0	3	0	2-1 2-1	0-0 1-0	W, 10-0
8. Feb. 27, 2024	Georgia State Georgia State		0	<u> </u>	0	1-0	5-0	W, 10-0 W. 10-0
9. Feb. 27, 2024	Georgia State		4	7	2	1-2	7-0	W. 10-0
10. March 9, 2024	Youngstown State	GS	<u>. I</u> 3	5	0	3-2	9-4	W, 16-6
		uo		0	-			
MATTHEW ELLIS	Opponent Va Coordia		On Base	Inning	Outs	Count 	Score	Final L, 9-11
1. March 3, 2024 2. March 8, 2024	vs. Georgia Youngstown State	*	0	<u>3</u> 6	<u>2</u> 0	0-0	2-0 1-4	W, 15-5
	_							
JOHN GIESLER 1. Feb. 25, 2022	Opponent Gardner-Webb		On Base	Inning 7	Outs 2	Count 3-0	Score 12-0	Final W. 14-0
2. April 2, 2023	Boston College	*	0	4	0	3-2	3-5	L, 12-24
3. April 2, 2023	Boston College		0	9	1	3-2	10-24	L, 12-24
4. April 21, 2023	No. 17 Miami (Fla.)		. 1	5	1	0-0	0-3	1.2-4
5. April 23, 2023	No. 17 Miami (Fla.)		. 1	3	1	2-2	4-2	W, 9-5
6. April 28, 2023	Gardner-Webb		0	4	2	2-1	8-3	W, 15-5
7. May 7, 2023	Pitt		0	6	2	3-2	9-2	W, 15-3
8. May 12, 2023	at No. 10 Duke		. 1	1	2	2-1	2-0	W, 8-5
9. May 23, 2023	vs. North Carolina		0	6	2	2-2	1-4	L, 5-11
10. Feb. 23, 2024	Cornell		<u>. 1</u>	8	0	1-0	4-5	W, 9-6
PAYTON GREEN	Opponent		On Base	Inning	Outs	Count	Score	Final
1. Feb. 16, 2024	Radford	*	0	6	0	0-2	11-8	W, 21-8
2. Feb. 17, 2024	Radford	*	0	3	0	1-1	3-1	W, 7-3
3. Feb. 18, 2024	Radford	*	3	2	2	2-0	0-3	W, 6-3
4. Feb. 23, 2024	Cornell Vaungatawa State	*	0	<u>8</u> 5	0	1-0 1-0	6-5 6-4	W, 9-6
5. March 9, 2024	Youngstown State		0	<u> </u>	U	1-0	0-4	W, 16-6
CAM JONES	Opponent		On Base	Inning	Outs	Count	Score	Final
1. Feb. 16, 2024 2. March 9, 2024	Radford Youngstown State		0	3	1	3-1 1-1	10-8 5-0	W, 21-8 W, 17-7
2. Maich 3, 2024	Tourigatown State		0	J	- '	1-1	3-0	
VAHN LACKEY	Opponent		On Base	Inning	Outs	Count	Score	Final
1. Feb. 16, 2024	Radford	*	0	8	2	1-0	20-8	W, 21-8
2. Feb. 25, 2024	Cornell		0	9	0	1-2	3-11	L, 4-11
JETT LOVETT	Opponent		On Base	Inning	Outs	Count	Score	Final
1. Mar. 19, 2022	Wake Forest		. 1	9	0	0-2	5-27	L, 7-27
TVI ED MINNION	0		On Door	landa.	0	0	Caarra	Final
TYLER MINNICK	Opponent		On Base	Inning	Outs	Count	Score	Final
1. Feb. 21, 2023	at Georgia Southern		2 .	2	1	1-0	1-5	W, 8-6
2. April 16, 2023	at Virginia Tech		0	8	2	0-0	1-9	L, 2-9
PARKER BROSIUS	Opponent		On Base	Inning	Outs	Count	Score	Final
1. March 2, 2024	at Georgia	*	0	3	0	3-2	0-1	L, 1-3
CARSTEN SABATHIA	Opponent		On Base	Inning	Outs	Count	Score	Final
1. March 4, 2023	Georgia		2 .	9	1	2-0	3-16	L, 6-16
TREY YUNGER	Opponent		On Base	Inning	Outs	Count	Score	Final
1. Feb. 16, 2024	Radford	ITP		6	2	2-0	12-8	W, 21-8
DODDY 7544 D71 41	Onnonor†		On Door	Inclus	0	Cot	Cana	Fine!
BOBBY ZMARZLAK 1. Feb. 25, 2024	Opponent Cornell		On Base	Inning 6	Outs	Count 3-1	Score 0-7	Final L, 4-11
1. 160.20,2024	OULIEII		2 .	U	I .	J-1	U-1	L, 4-11



STARTERS

STARTING PITCHER RECORDS

PITCHER	2024 STARTS	2024	CAREER
Carson Ballard	2	1-1	1-1
Dawson Brown	-	-	1-2
Terry Busse	1	0-0	0-1
Aeden Finateri	4	3-0	3-3
Camron Hill	2	0-0	0-1
Ben King	-	-	0-1
Logan McGuire	3	1-0	3-1
Tate McKee	1	1-0	1-0
Mason Patel	2	0-1	0-1

^{*} CAREER RECORD IS RECORD AS A STARTER (NOT OVERALL)

STARTING PITCHERS GAME-BY-GAME

											SCORE	FINAL
PITCHER	DATE	OPPONENT	DEC.	IP	Н	R	ER	BB	S0	NP	W/LEF	T SCORE
Terry Busse	2/16	Radford	ND	1.0	3	6	6	3	0	40	5-6	21-8
Aeden Finateri	2/17	Radford	W	6.0	4	1	1	1	8	85	5-1	7-3
Mason Patel	2/18	Radford	ND	3.0	6	3	3	1	4	63	4-3	6-3
Logan McGuire	2/20	Ga. Southern	ND	4.0	2	3	3	3	7	78	1-3	7-4
Camron Hill	2/23	Cornell	ND	4.0	1	1	1	3	7	70	2-1	9-6
Aeden Finateri	2/24	Cornell	W	5.0	4	0	0	1	10	90	9-0	12-2
Mason Patel	2/25	Cornell	L	4.0	7	4	4	0	3	64	0-4	4-11
Carson Ballard	2/27	Ga. State	W	5.0	3	0	0	0	6	73	5-0	10-0
Aeden Finateri	3/2	Georgia	ND	6.0	4	1	1	2	3	85	1-1	1-3
Logan McGuire	3/3	Georgia	ND	5.0	3	2	2	0	9	90	6-2	9-11
Carson Ballard	3/6	Northeastern	L	4.0	7	4	2	2	2	82	0-4	0-7
Camron Hill	3/8	Youngstown St.	ND	3.2	8	3	3	2	4	75	1-3	15-5
Aeden Finateri	3/9-1	Youngstown St.	W	5.0	5	4	4	1	5	74	6-4	16-6
Tate McKee	3/9-2	Youngstown St.	W	4.0	2	0	0	1	7	56	7-0	17-7
Logan McGuire	3/10	Youngstown St.	W	5.0	6	2	2	3	5	78	9-2	18-2



BULLPEN GAME-BY-GAME

DULLI LII UF	WIL DI	UAIIIL						
OPPONENT	DATE	W-L-S	PITCHERS	INN.	IP	Н	R-ER	BB-S0
Radford	2/16	1-0-0	King (W), McKee, Brown, Gaudette	2nd	8.0	5	2-2	6-10
Radford	2/17	0-0-1	Thomas, Diamant, Jones (S)	7th	3.0	0	2-1	4-3
Radford	2/18	1-0-1	Hill (W), Ballard (S)	4th	6.0	0	0-0	1-4
Ga. Southern	2/20	1-0-0	King, Brown, Jones (W)	5th	5.0	6	1-1	4-10
Cornell	2/23	1-0-0	Landry, Thomas, Stanford (W), Busse, Kovala	5th	5.0	7	5-4	7-4
Cornell	2/24	0-0-0	McKee, Barfield, Gaudette	6th	4.0	5	2-2	1-4
Cornell	2/25	0-0-0	Brown, Thomas, King, Kovala	5th	5.0	4	7-2	2-11
Ga. State	2/27	0-0-0	McKee, Stanford, Thomas	6th	4.0	1	0-0	1-8
Georgia	3/2	0-1-0	McKee (L), Jones	7th	2.0	3	2-2	1-2
Georgia	3/3	0-1-0	Stanford, King, Brown, Thomas, Jones (L), Patel	6th	3.0	9	9-9	5-4
Northeastern	3/6	0-0-0	Kovala, Stanford, Busse, Gaudette, Gaspard	5th	5.0	5	3-3	4-3
Youngstown St.	3/8	1-0-0	Patel	4th	4.1	2	2-2	2-5
Youngstown St.	3/9-1	0-0-0	Thomas, Barfield	6th	3.0	3	2-0	1-5
Youngstown St.	3/9-2	0-0-0	Brown, King, Landry, Gaspard	5th	3.0	9	7-7	0-4
Youngstown St.	3/10	0-0-0	Stanford, Gaudette	6th	2.0	0	0-0	0-1



OUT OF THE BULLPEN *

* DOES NOT INCLUDE STARTS

Player	era	w-l	app gs	cg	sho	sv	ip	h	r	er	bb	so	2b	3b	hr	b/avg	wp	hp	bk s	sfa s	<u>ha</u>
Carson Ballard	0.00	0-0	1 0	0	0/0	1	4.0	0	0	0	0	2	0	0	0	.000	0	0	0	0	0
Camron Hill	0.00	1-0	1 0	0	0/0	0	2.0	0	0	0	1	2	0	0	0	.000	0	0	0	0	0
Terry Busse	0.00	0-0	2 0	0	0/0	0	1.0	0	0	0	4	0	0	0	0	.000	1	0	0	0	1
Jackson Gaspard	0.00	0-0	2 0	0	0/0	0	0.2	0	0	0	0	1	0	0	0	.000	0	0	0	0	0
Tate McKee	1.42	0-1	4 0	0	0/1	0	6.1	2	1	1	2	7	1	0	1	.095	0	0	0	0	0
Caden Gaudette	1.59	0-0	4 0	0	0/0	0	5.2	3	1	1	2	4	0	0	1	.158	0	1	0	0	0
Riley Stanford	1.80	1-0	5 0	0	0/1	0	5.0	5	2	1	3	4	0	0	1	.278	0	1	0	0	0
Brett Barfield	2.25	0-0	2 0	0	0/0	0	4.0	6	3	1	1	6	2	0	0	.333	0	1	0	0	0
Mason Patel	3.86	1-0	2 0	0	0/0	0	4.2	3	2	2	2	6	1	0	0	.231	0	1	0	1	1
Brett Thomas	3.86	0-0	6 0	0	0/1	0	4.2	5	4	2	4	7	2	0	0	.238	0	1	0	0	0
Cam Jones	4.00	1-1	4 0	0	0/0	1	9.0	8	4	4	6	13	3	0	0	.242	0	0	0	1	0
Ben King	7.36	1-0	5 0	0	0/0	0	7.1	8	10	6	5	10	2	0	1	.276	1	1	0	0	1
Dawson Brown	7.71	0-0	5 0	0	0/0	0	4.2	6	4	4	4	10	2	0	0	.286	0	1	0	0	0
Michal Kovala	12.00	0-0	3 0	0	0/0	0	3.0	5	4	4	2	5	2	0	1	.385	2	0	0	0	1
Camren Landry	54.00	0-0	2 0	0	0/0	0	1.1	8	8	8	1	1	0	0	1	.615	0	1	0	0	0
Demitri Diamant	99.00	0-0	1 0	0	0/0	0	0.0	0	1	1	2	0	0	0	0		0	0	0	0	0
Totals	4.97	5-2	15 0	0	1/1	2	63.1	59	44	35	39	78	15	0	6	.245	4	8	0	2	4
Opponents	9.93	2-4	15 0	0	1/1	3	74.1	97	91	82	83	67	22	2	18	.320	18	14	0	6	2

STARTING PITCHERS STATS *

^{*} STATS AS A STARTER in 2024, NOT OVERALL

Player	era	w-l	app gs	сg	sho	sv	ip	h	r	er	bb	so	2b	3b	hr l	b/avg	wp	hp	bk s	sfa s	<u>sha</u>
Tate McKee	0.00	1-0	1 1	0	0/0	0	4.0	2	0	0	1	7	0	0	0	.154	0	0	0	0	0
Carson Ballard	2.00	1-1	2 2	0	0/1	0	9.0	10	4	2	2	8	3	0	1	.286	0	0	0	1	0
Aeden Finateri	2.45	3-0	4 4	0	0/0	0	22.0	17	6	6	5	26	2	0	2	.215	0	2	0	0	0
Logan McGuire	4.50	1-0	3 3	0	0/0	0	14.0	11	7	7	6	21	1	0	2	.224	0	2	0	0	1
Camron Hill	4.70	0-0	2 2	0	0/0	0	7.2	9	4	4	5	11	3	0	0	.290	2	1	0	0	1
Mason Patel	9.00	0-1	2 2	0	0/0	0	7.0	13	7	7	1	7	3	0	1	.419	0	0	0	1	0
Terry Busse	54.00	0-0	1 1	0	0/0	0	1.0	3	6	6	3	0	1	0	0	.500	0	1	0	0	0
Totals	4.45	6-2	15 15	0	1/1	0	64.2	65	34	32	23	80	13	0	6	.266	2	6	0	2	2
Opponents	10.92	2-7	15 15	0	1/1	0	45.1	70	61	55	38	34	16	1	12	.343	12	3	0	1	1



GAME-BY-GAME RESULTS

					PITCHE	R OF RECORD		
DATE	OPPONENT	W-L	SCORE	ATT.	GT PITCHER	OPP. PITCHER	RECORD	NOTES
2/16	Radford	W	21-8	970	Ben King	Trey Ludy	1-0	Fall beind 6-0; GT hits 7 HR; Opening Day record 21 runs
2/17	Radford	W	7-4	1,012	Aeden Finateri	Dylan Howard	2-0	Finateri shoves 6 IP of 1 R, career-high 8 K;
2/18	Radford	W	6-3	1,015	Camron Hill	Jordan Irizarry	3-0	Green hits third-inning grand slam; Hill/Ballard combine for 6 hitless
2/20	at Georgia Southern	W	7-4	3,145	Cam Jones	Ben Johnson	4-0	GS scores 3 in 1st; McGuire/Jones with career-high K's; Becchetti two-run 2B for lead
2/23	Cornell	W	9-6	1,063	Riley Stanford	Noah Keller	5-0	Hill w/ career 7 K's; Burress 3RBI double in 8th to go ahead; Green massive HR
2/24	Cornell	W	12-2	1,320	Aeden Finateri	Huxley Holcombe	6-0	Finateri w/ career 10 K's; GT has 8-run 1st; Burress 2 HR in 1st; Becchetti 2 HR
2/25	Cornell	L	4-11	1,182	Mason Patel	William Juan	6-1	Held cold offensively; six unearned runs off two errors; Zmarzlak had three-run HR
2/27	Georgia State	W	10-0	883	Carson Ballard	Caleb White	7-1	Burress school-record 4 HR; Staff strikes out 14, walks 1; Ballard first career start
3/2	at Georgia	L	1-3	3,638	Tate McKee	Josh Roberge	7-2	Classic pitching duel, Finateri 6 IP, 1 R; Brosius HR; UGA scores one in 7th and 8th
3/3	vs. Georgia#	L	9-11	8,163	Cam Jones	Josh Roberge	7-3	McGuire 5.0 IP, 2 R, 9 K, 0 BB start; GT led 9-3 into 7th; UGA scores 5 in 8th, 3 in 9th
3/6	Northeastern	L	0-7	767	Carson Ballard	Jake Gigliotti	7-4	NU up 3-0 after 3; GT held to five hits; Becchetti has two hits
3/8	Youngstown State	W	15-5 (8)	848	Mason Patel	Brandin Anderson	8-4	Patel relief 4.1 IP with 2 runs for win; Becchetti RBI double for lead; GT scores 11 in 6/7
3/9	Youngstown State [1]	W	16-6 (8)	1,391	Aeden Finateri	Sloan Ulrich	9-4	GT scores 4 in 1st and 9 in 5th; Diamant run-rule walk-off hit-by-pitch
3/9	Youngstown State [2]	W	17-7 (7)	1,391	Tate McKee	Braden Gebhardt	10-4	McKee 7 K's in first start, YSU scores 5 in top 7th; Brosius walk-off double in bottom 7th
3/10	Youngstown State	W	18-2 (7)	1,035	Logan McGuire	Lane Rhodes	11-4	McGuire first win; GT has three big innings; wire-to-wire run-rule

[] game in doubleheader

() extra inning game

* ACC games

@ ACC Tournament

^ NCAA Tournament

Coolray Field (Lawrenceville, Ga.)



2024 OVERALL SEASON FINAL STATISTICS

RECORD: 11-4 HOME: 10-3 AWAY: 1-1 NEUTRAL: 0-0 ACC: 0-0

Player	avg	gp-gs	ab	r	h	2b	3b	hr	rbi	tb	slg%	bb	hp	so	gdp	ob%	sf	sh	sb-att	ро	а	e f	fld%
Trey Yunger	.410	12-12	39	17	16	0	0	1	9	19	.487	11	0	4	0	.540	0	0	5-5	18	1	1	.950
Payton Green	.392	15-15	51	21	20	4	1	5	14	41	.804	14	1	8	0	.515	2	0	4-4	8	25	3	.917
Parker Brosius	.391	15-15	46	14	18	4	0	1	13	25	.543	16	2	4	0	.554	1	1	7-7	24	0	1	.960
Mike Becchetti	.377	15-15	53	16	20	2	0	5	19	37	.698	12	2	10	1	.507	0	0	0-0	23	28	0	1.000
Drew Burress	.377	15-15	61	21	23	7	1	10	26	62	1.016	10	2	9	2	.467	2	0	2-3	23	2	0	1.000
Cam Jones	.309	15-15	55	15	17	4	0	2	8	27	.491	13	0	8	0	.441	0	1	12-12	88	1	1	.989
Matthew Ellis	.309	15-15	55	14	17	6	0	2	14	29	.527	12	0	11	2	.426	1	0	0-0	89	14	0	1.000
John Giesler	.280	7-7	25	7	7	5	1	1	7	17	.680	5	1	8	2	.419	0	0	0-0	20	8	0	1.000
Bobby Zmarzlak	.222	14-10	36	7	8	3	0	1	10	14	.389	7	4	11	1	.404	0	0	1-1	4	0	0	1.000
Carson Kerce	.400	10-4	20	8	8	1	0	0	7	9	.450	3	2	4	1	.520	0	1	0-0	5	11	0	1.000
Ryan Jaros	.333	12-3	9	0	3	1	0	0	4	4	.444	5	1	4	0	.600	0	0	0-0	3	8	2	.846
Jett Lovett	.286	7-1	7	2	2	0	0	0	0	2	.286	3	0	3	0	.500	0	0	0-0	0	0	0	.000
Tyler Minnick	.222	6-3	9	2	2	0	0	0	2	2	.222	2	0	2	0	.364	0	0	0-0	27	4	0	1.000
Carsten Sabathia	.200	8-0	5	1	1	0	0	0	3	1	.200	1	0	3	0	.286	1	0	0-0	9	0	0	1.000
Demitri Diamant	.167	9-2	12	2	2	1	0	0	1	3	.250	2	1	2	1	.333	0	0	0-0	4	8	1	.923
Vahn Lackey	.167	10-2	12	2	2	0	0	2	2	8	.667	2	1	4	0	.333	0	0	0-0	33	5	0	1.000
Michael Graziano	.167	6-1	6	2	1	0	0	0	0	1	.167	2	0	2	0	.375	0	0	0-0	2	0	0	1.000
Tyler Neises	.000	5-0	4	0	0	0	0	0	0	0	.000	0	0	3	0	.000	0	0	0-0	1	0	0	1.000
Riley Stanford	.000	2-0	2	0	0	0	0	0	0	0	.000	0	0	1	0	.000	0	0	0-0	0	0	0	.000
Aidan Jolley	.000	2-0	0	1	0	0	0	0	1	0	.000	1	0	0	0	1.000	0	0	0-0	1	0	0	1.000
Totals	.329	15	507	152	167	38	3	30	140	301	.594	121	17	101	10	.468	7	3	31-32	384	129	11	.979
Opponents	.256	15	485	78	124	28	0	12	69	188	.388	62	14	158	7	.354	4	6	17-22	359	140	13	.975

LOB - Team (144), Opp (109). DPs turned - Team (9), Opp (13). IBB - Team (2), Brosius, P 1, Ellis, M 1, Opp (3). Picked off - Burress, D 1.

(All games Sorted by Earned run avg)

Player	era	w-l	app gs	cg	sho	sv	ip	h	r	er	bb	so	2b	3b	hr	b/avg	wp	hp	bk s	sfa s	sha
Carson Ballard	1.38	1-1	3 2	0	0/1	1	13.0	10	4	2	2	10	3	0	1	.213	0	0	0	1	0
Aeden Finateri	2.45	3-0	4 4	0	0/0	0	22.0	17	6	6	5	26	2	0	2	.215	0	2	0	0	0
Logan McGuire	4.50	1-0	3 3	0	0/0	0	14.0	11	7	7	6	21	1	0	2	.224	0	2	0	0	1
Mason Patel	6.94	1-1	4 2	0	0/0	0	11.2	16	9	9	3	13	4	0	1	.364	0	1	0	2	1
Jackson Gaspard	0.00	0-0	2 0	0	0/0	0	0.2	0	0	0	0	1	0	0	0	.000	0	0	0	0	0
Tate McKee	0.87	1-1	5 1	0	0/1	0	10.1	4	1	1	3	14	1	0	1	.118	0	0	0	0	0
Caden Gaudette	1.59	0-0	4 0	0	0/0	0	5.2	3	1	1	2	4	0	0	1	.158	0	1	0	0	0
Riley Stanford	1.80	1-0	5 0	0	0/1	0	5.0	5	2	1	3	4	0	0	1	.278	0	1	0	0	0
Brett Barfield	2.25	0-0	2 0	0	0/0	0	4.0	6	3	1	1	6	2	0	0	.333	0	1	0	0	0
Camron Hill	3.72	1-0	3 2	0	0/0	0	9.2	9	4	4	6	13	3	0	0	.243	2	1	0	0	1
Brett Thomas	3.86	0-0	6 0	0	0/1	0	4.2	5	4	2	4	7	2	0	0	.238	0	1	0	0	0
Cam Jones	4.00	1-1	4 0	0	0/0	1	9.0	8	4	4	6	13	3	0	0	.242	0	0	0	1	0
Ben King	7.36	1-0	5 0	0	0/0	0	7.1	8	10	6	5	10	2	0	1	.276	1	1	0	0	1
Dawson Brown	7.71	0-0	5 0	0	0/0	0	4.2	6	4	4	4	10	2	0	0	.286	0	1	0	0	0
Michal Kovala	12.00	0-0	3 0	0	0/0	0	3.0	5	4	4	2	5	2	0	1	.385	2	0	0	0	1
Terry Busse	27.00	0-0	3 1	0	0/0	0	2.0	3	6	6	7	0	1	0	0	.375	1	1	0	0	1
Camren Landry	54.00	0-0	2 0	0	0/0	0	1.1	8	8	8	1	1	0	0	1	.615	0	1	0	0	0
Demitri Diamant	99.00	0-0	1 0	0	0/0	0	0.0	0	1	1	2	0	0	0	0		0	0	0	0	0
Totals	4.71	11-4	15 15	0	1/1	2	128.0	124	78	67	62	158	28	0	12	.256	6	14	0	4	6
Opponents	10.30	4-11	15 15	0	1/1	3	119.2	167	152	137	121	101	38	3	30	.329	30	17	0	7	3

PB - Team (2), Jolley, A 1, Minnick, T 1. Pickoffs - Team (6), Ellis, M 2, Patel, M 1, Lackey, V 1, Thomas, B 1, McKee, T 1, Opp (1). SBA/ATT - Ellis, M (13-15), McGuire, L (3-4), King, B (3-3), Minnick, T (2-3), Patel, M (1-2), Thomas, B (1-2), Busse, T (2-2), Ballard, C (1-2), Finateri, A (1-2), Lackey, V (1-2), Hill, C (2-2), Landry, C (1-1), Stanford, R (1-1), McKee, T (1-1), Jolley, A (1-1).



2024 GEORGIA TECH BASEBALL ROSTERS

No.	Name		Position	B/T	Height	Weight	Elig.	Hometown/High School (Prev. School)
0	Mike Becchetti	"buh-chet-tee"	INF	R/R	5-8	180	Sr.	Eastchester, N.Y./Archbishop Stepinac (Farfield)
1	Parker Brosius	"bro-shush"	OF	R/L	6-2	193	So.	Suwanee, Ga./Lambert HS
2	Cam Jones		LHP/OF	R/L	6-1	190	Sr.	Houston Country, Ga./Houston County HS (Georgia State)
3	Jackson Gaspard		UTL/RHP	R/R	6-0	183	RS Fr.	Flowery Branch, Ga./Buford HS
4	Tyler Minnick		С	R/R	6-4	228	So.	Marietta, Ga./Mount Paran Christian
5	Demitri Diamant	"die-mont"	INF/RHP	R/R	5-11	188	So.	Las Vegas, Nev./Bishop Gorman HS
6	Carson Kerce	"curse"	INF	R/R	6-1	200	Fr.	Marietta, Ga./Pope HS
7	Jett Lovett		OF	L/R	5-11	180	Jr.	Newnan, Ga./Newnan HS
8	Drew Burress		OF	R/R	5-9	182	Fr.	Houston County, Ga./Houston County HS
9	Payton Green		INF	R/R	6-3	192	Jr.	Cary, N.C./Pro5 Baseball Academy (NC State)
10	Ryan Jaros	"j-air-os"	INF	R/R	6-3	218	Fr.	Cranford, N.J./Cranford HS
12	Bobby Zmarzlak	"za-mar-zlak"	OF	R/R	6-5	212	Sr.	Stamford, Conn./Westhill HS (Maryland)
14	Camron Hill	"cameron"	LHP	L/L	6-6	215	Jr.	Fayetteville, Ga./Whitewater HS
15	Riley Stanford		OF/RHP	R/R	6-4	236	RS Fr.	Gainesville, Ga./Buford HS
16	Nico Senese	"suh-neese"	INF	R/R	6-3	185	So.	Senoia, Ga./East Coweta HS
18	Trey Yunger		INF/OF	R/R	5-9	180	Sr.	Atlanta, Ga./IMG Academy (Wofford)
20	JD Smith		RHP	R/R	5-11	182	So.	Valdosta, Ga./Valdosta HS (College of
								Central Florida)
21	Ben King		RHP	R/R	6-3	215	RS Jr.	Calhoun, Ga./Calhoun HS
22	Tate McKee		RHP	R/R	6-3	200	Fr.	Kennesaw, Ga./Mount Paran Christian
24	Carsten Sabathia		INF	R/R	6-4	232	So.	Alpine, N.J./Bergen Catholic HS
25	Vahn Lackey		С	R/R	6-2	200	Fr.	Suwanee, Ga./Collins Hill HS
26	Brett Denby		INF	R/R	5-11	172	Fr.	New Albany, Ind./Jefferson HS
27	Dawson Brown		RHP	R/R	6-1	200	Sr.	Macon, Ga./Tattnall Square Academy
28	Logan McGuire		RHP	R/R	6-3	215	Jr.	Acworth, Ga./Allatoona HS
29	Mason Patel	"puh-tell"	RHP	R/R	6-1	196	Jr.	Knoxville, Tenn./The Webb School (Georgia State)
30	Brett Thomas	·	RHP	R/R	6-5	248	Sr.	Atlanta, Ga./Riverwood HS (South Carolina)
32	Brett Barfield		LHP	L/L	6-2	203	So.	Cumming, Ga./North Forsyth HS (Florida State)
34	Aeden Finateri		RHP	R/R	6-0	222	Jr.	Watertown, Conn./Avon Old Farms
35	Michael Graziano		OF	R/R	6-3	212	Fr.	Marco Island, Fla./Naples HS
36	Aidan Jolley		С	R/R	5-9	186	So.	Acworth, Ga./Allatoona HS
37	Caden Gaudette		RHP	R/R	6-0	207	So.	Alpharetta, Ga./Milton HS
38	Carson Ballard		RHP	R/R	6-1	195	RS Fr.	Alpharetta, Ga./Wesleyan HS
39	Tyler Neises	"nice-us"	INF	L/R	6-3	216	Fr.	Dalton, Ga./Dalton HS
40	John Giesler	"gees-ler"	INF	R/R	6-3	220	Sr.	Marietta, Ga./Walton HS
45	Michal Kovala	"michael" "co-vaul	-a" RHP	L/R	6-0	183	Fr.	Ostrava, Czech Republic/P27 Academy
46	Camren Landry		RHP	R/R	6-3	191	Sr.	Johns Creek, Ga./Centennial HS (Georgia State)
48	Jackson Sobel	"sow-bull"	LHP	L/L	6-2	196	Fr.	Charleston, S.C./Oceanside Collegiate Academy
50	Petey Craska		INF	L/R	6-0	243	Fr.	Gibsonia, Pa./Mars Area HS
51	Terry Busse	"bus-ee"	RHP	R/R	6-3	217	Jr.	Valparaiso, Ind./Valparaiso HS (John A. Logan JC)
55	Matthew Ellis		С	L/R	6-4	248	Sr.	Waddy, Ky./Shelby County (Indiana)
77	Reed Schaefer		LHP	L/L	6-3	203	Jr.	Las Vegas, Nev./Desert Oasis HS (Arizona)
								onunciations available on baseball roster at ramblinwreck.com

COACHES & STAFF

Head Coach:
Associate Head Coach/Hitting:
Assistant Coach/Pitching:
Volunteer Assistant Coach:
Undergraduate Assistant Coach:
Director of Baseball Operations:
Athletic Trainer:
Strength & Conditioning:
Equipment Manager:

7 Danny Hall (Miami, Ohio '77), 31st year at Tech

James Ramsey (Florida State '12), 6th year

99 Matt Taylor (Columbus State '07), 1st year 54 Zeke Pinkham (Louisville '19), 5th year

Deck McGuire, 1st year

Tyler Gibson

Paul Wolkoff (Georgia Tech, '93), 17th year Steve Tamborra (Florida State '94), 26thyear

Bill Shackelford, 1st year

ALPHABETICAL No. Name

38 Carson Ballard32 Brett Barfield0 Mike Becchetti1 Parker Brosius

27 Dawson Brown8 Drew Burress

51 Terry Busse

50 Petey Craska26 Brett Denby

5 Demitri Diamant55 Matthew Ellis

34 Aeden Finateri3 Jackson Gaspard

37 Caden Gaudette 40 John Giesler

35 Michael Graziano9 Payton Green

14 Camron Hill10 Ryan Jaros

36 Aidan Jolley
2 Cam Jones

6 Carson Kerce21 Ben King

45 Michal Kovala25 Vahn Lackey

46 Camren Landry
7 Jett Lovett

28 Logan McGuire22 Tate McKee

4 Tyler Minnick

39 Tyler Neises29 Mason Patel

24 Carsten Sabathia

77 Reed Schaefer

16 Nico Senese 20 JD Smith

48 Jackson Sobel

15 Riley Stanford30 Brett Thomas

18 Trey Yunger

12 Bobby Zmarzlak

BY STATE/COUNTRY

ucui yia (23)	
Carson Ballard	a
Parker Brosius Suwanee	Э
Brett Barfield Cumming	q
Dawson Brown Macor	
Drew Burress Pern	
Jackson Gaspard Flowery Branch	
Caden Gaudette	
John Giesler Marietta	
Camron Hill Fayetteville	
Aidan Jolley Acwortt	
Cam Jones Kathleer	
Carson KerceMarietta	
Vahn Lackey Suwanee	
Camren Landry Johns Creek	
Ben King	
Jett Lovett Newnar	
Logan McGuire Acworth	
Tate McKee Kennesav	
Tyler Minnick Marietta	
Tyler Neises Daltor	1

Nico Senese Senoia JD Smith Valdosta Riley Stanford Gainesville Brett Thomas Atlanta Trey Yunger Atlanta
New Jersey (2)
Ryan Jaros Cranford Carsten Sabathia Alpine
Connecticut (2)
Aeden Finateri Watertown
Bobby Zmarzlak Stamford
Florida (1) Michael Graziano
Indiana (1)
Terry Busse Laparaiso
Kentucky (1) Matthew Ellis

Nevada (1) Demitri DiamantLas Vegas
New York (1) Mike BecchettiEastchester
North Carolina (1) Payton Green
Pennsylvania (1) Petey Craska
South Carolina (1) Jackson Sobel
Czech Republic (1) Michal Kovala

BY ELIGIBILITY

Seniors (9): Bechetti, Brown, Ellis^, Giesler, C. Jones^, Landry^, Thomas^, Yunger^, Zmarzlak^

Juniors (9): Busse^, Finateri, Green^, Hill, King*, Lovett, McGuire, Patel^, Schaefer^

Sophomores (9): Barfield^, Bosius, Diamant, Gaudette, Jolley, Minnick, Sabathia, Senese, Smith^

Freshman (14): Ballard*, Burress, Craska, Denby, Gaspard*, Graziano, Jaros, Kerce, Kovala, Lackey, McKee, Neises, Sobel, Stanford*

* redshirt ^transfer