

2023-24 GEORGIA TECH WOMEN'S BASKETBALL

Georgia Tech Athletic Association Communications & Public Relations • WBB Contact: Liz Ryan Office: 404-894-5445 • Cell: 404-431-9619 • Email: Irvan@athletics.gatech.edu • @GTWBB

2023-24 SCHEDULE

Date	Opponent	Time	TV
Nov. 3	GEORGIA COLLEGE (Exh.)		W, 93-56
Nov. 6	COASTAL CAROLINA	11 a.m.	W, 83-53
Nov. 11	FURMAN	2 p.m.	W, 91-56
Nov. 16	at Rice	8 p.m.	W, 78-75
Nov. 19	KENNESAW STATE	2 p.m.	W, 77-38
Nov. 23	vs. Creighton&	4 p.m.	L, 57-46
Nov. 24	vs. New Mexico&	6:30 p.m.	W, 66-55
Nov. 29	FLORIDA#	5 p.m.	L, 68-58
Dec. 2	at Nebraska	3 p.m.	L, 80-72
Dec. 5	MERCER	7 p.m.	W, 73-60
Dec. 10	GEORGIA STATE	2 p.m.	W, 94-70
Dec. 16	at Georgia	1:30 p.m.	W, 64-53
Dec. 20	USC UPSTATE	2 p.m.	W, 81-50
Dec. 29	at No. 22/22 Florida State*	2 p.m.	L, 95-80
Jan. 4	VIRGINIA*	7 p.m.	W, 63-60
Jan. 7	at Pitt*	2 p.m.	W, 68-58
Jan. 11	CLEMSON*	7 p.m.	W, 70-62
Jan. 14	at Duke*	2 p.m.	L, 84-46
Jan. 18	No. 23/24 NORTH CAROLIN	A* 6 p.m.	ACCN
Jan. 21	BOSTON COLLEGE*	2 p.m.	ACCNX
Jan. 25	at Virginia Tech*	6 p.m.	ACCNX
Jan. 28	FLORIDA STATE*	4 p.m.	ACCN
Feb. 1	NOTRE DAME*	7 p.m.	ACCNX
Feb. 4	at Wake Forest*	2 p.m.	ACCNX
Feb. 8	at Syracuse*	7 p.m.	ACCNX
Feb. 11	MIAMI*	2 p.m.	ACCNX
Feb. 15	at Clemson*	7 p.m.	ACCNX
Feb. 18	at NC State*	12 p.m.	CW
Feb. 22	LOUISVILLE*	6 p.m.	ACCN
Feb. 25	WAKE FOREST*	2 p.m.	ACCNX
March 3	at Miami*	2 p.m.	ACCN
March 6-10	at ACC Tournament!		

Home games in BOLD

- * ACC Conference Game
- ! ACC Tournament (Greensboro, N.C.)
- &- Cancun Challenge, Cancun, Mexico
- # ACC/SEC Challenge

TODAY'S GAME INFORMATION

RADIO

Announcer Listen Live

WATCH ACC Network

PxP: Pam Ward Analyst: Jasmine Thomas

Georgia Tech Yellow Jackets App

Richard Musterer

Georgia Tech (12-5, 3-2 ACC) vs. No. 23/24 North Carolina (12-5, 4-1 ACC)

Game No. 17 | Jan. 14 | 2:00 p.m. EST | Durham. N.C. | Cameron Indoor Stadium

YELLOW JACKETS | TAR HEELS

Record at GT: 83-53 (5th year) Career Record: 245-170 (14th year)

Head Coach: Nell Fortner Head Coach: Courtney Banghart Record at UNC: 88-48 (5th year) Career Record: 342-151 (17th year)



STORYLINES

• Georgia Tech opens a two-game homestand on Thursday, hosting North Carolina, and will play four of the next five inside McCamish Pavilion. The Yellow Jackets and Tar Heels tip at 6 p.m. on ACC Network with Pam Ward and Jasmine Thomas on the call.

• Georgia Tech looks to get back to winning ways on Thursday after it dropped an 84-46 decision at Duke. The Jackets allowed 13 three-pointers by the Blue Devils, marking the most by an opponent this season, as Duke shot 59.1 percent from long distance. Nearly half Duke's field goals came from three-point distance. Kara Dunn led the Jackets offensively with 14 points for her 10th-consecutive game scoring in double-figures. Ariadna Termis was second in scoring, producing a season-best 12 points, hitting a pair of three-pointers.

• North Carolina leads the all-time series, 61-21, against Georgia Tech dating back to the first meeting in 1980. The Tar Heels have won five of the past six meetings, but the Jackets won the last tilt in Atlanta in 2022. Last season in Chapel Hill, Tonie Morgan dropped a team-high 15 points and eight rebounds, in a 70-57 loss. Deja Kelly and Alyssa Utsby combined to score 35 points for UNC.

• With 10-straight games scoring in double-figures, Kara Dunn has put together an impressive sophomore season thus far. She finished last week - against Clemson and at Duke - tied for 11th in the league in scoring, averaging 16.5 points per game. Additionally, Dunn was a perfect 7-for-7 at the free throw line during the week to finish tied for first. On the season as a whole, Dunn ranks eighth in the ACC in scoring, averaging 16.4 points per game. In league games only, Dunn is tied for fifth in scoring with a 21.4 points per game average.

• Through Tech's first 17 games of the season, Tonie Morgan has posted double-figure scoring totals in 15 outings. She has been held to single-digits only twice this season - against Mercer and at Duke. Meanwhile, Kayla Blackshear has recorded 11 games in double-figures to date. Combined, Blackshear and Morgan have scored 452 points on the season, accounting for 37 percent of Tech's offense.

• Freshman Rusne Augustinaite has opened her collegiate career in style. The Lithuanian has finished 11 games in double-figures, highlighted by a career-high 30 points against Florida. She has led Tech from threepoint distance in 12 outings (tving for the team-high at Rice, against Mercer and Virginia, and at Pitt). She is currently shooting 36.6 percent from three-point distance with a team-best 41 made three-pointers. She is fourth in the ACC in 3-point field goals made.

· Georgia Tech is one of only three teams in the league with multiple players recording 30-plus point games - the others being Florida State and Virginia Tech. Sophomore Kara Dunn owns the single-season high in the ACC, having dropped a remarkable 39 points against Georgia State, earning her ACC Player of the Week.

 Rusne Augustinaite is one of only 19 players in the ACC to own a game with 30 points or more this season. Additionally, Augustiniate is one of only two freshmen in the league to own a 30-point game, the other being freshman guard Hannah Hidalgo from Notre Dame.

STA	RT	ERS (BASED OFF LAST GAME)	GP-GS	PPG	RPG	MPG	NOTES
5	G	Tonie Morgan (So., 5-9, Tallahassee, Fla.)	17-17	14.2	7.4	29.0	Recorded fourh double-double of the season at Pitt
13	F	Kayla Blackshear (Jr., 6-1, Orlando, Fla.)	17-17	12.4	6.8	32.0	Recorded double-double in win against Clemson
22	G	Inés Noguero (So., 5-9, Gijón, Spain)	16-16	7.1	5.3	29.1	Recorded first collegiate double-double against Mercer
23	G	Rusne Augustinaite (Fr., 6-0, Šiauliai, Lithuania)	17-15	11.9	4.3	30.7	Scored career-high 30 points against Florida
25	G	Kara Dunn (So., 5-11, Dallas, Ga.)	14-10	16.4	3.4	27.3	Scored career-high 39 points against Georgia State
OFF	TH	E BENCH					
1	G	Caitlyn Wilson (5th,5-10, Cordova, Tenn.)	5-0	1.2	0.4	3.5	Made GT debut against Coastal Carolina, coming off the bench
4	G	Anisa Clark (Sr., 5-7, McDonough, Ga.)	2-0	0.0	0.0	1.6	Saw game action in the season-opener against Coastal Carolina
11	F	Aixa Wone Aranaz (5th, 6-3, Pamplona, Spain)	16-10	2.2	2.3	17.6	Earned the start in the season-opener, playing 19 minutes
12	F/C	Jada Bediako (Fr., 6-3, Brampton, Ontario)	8-0	1.0	1.4	6.1	Scored first collegiate bucket against Furman
15	G	Avyonce Carter (Sr., 5-10, Norcross, Ga.)	11-0	1.9	1.5	9.5	Contributed seven points against Furman off the bench
20	С	Ariadna Termis (Fr., 6-6, Zaragoza, Spain)	14-0	2.8	1.6	9.8	Went 4-for-4 from the field to post eight points against Furman
21	G	Sydney Johnson (5th, 5-9, Powder Springs, Ga.)	17-0	2.0	1.7	16.0	Hit two three-pointers against Furman, finished with eight points
32	G/F	D'Asia Thomas-Harris (Fr., 6-2, Katy, Texas)	14-0	4.9	3.7	9.2	Notched double-double in win at Rice

QUICK FACTS

GENERAL	
Full Name:	Georgia Institute of Technology
Location:	Atlanta, Ga.
Founded:	
Enrollment:	
Nicknames:	Ramblin' Wreck, Yellow Jackets
Colors:	Old Gold and White
Arena (Cap.):	McCamish Pavilion (8,600)
President:	Dr. Ángel Cabrera
Athletics Director:	J Batt
Faculty Ath. Representative:	Dr. Jenna Jordan
Sport Administrator:	Joeleen Akin

COACHING STAFF

Head Coach:	Nell Fortner
Years at Tech:	5th
Twitter:	@NellOnWheels
Career Record:	
Record at Tech:	83-53 (.597)/4 years
Alma Mater:	Texas, 1982
Associate Head Coach	Blanche Alverson
Assistant Coach:	LaSondra Barrett
Assistant Coach:	Michael Scruggs
Asst. Coach/Dir. of Recruiting Ops:	Caleb Currier
Director of WBB Ops:	Ashlee Villarreal

TEAM INFORMATION

2022-23 Overall Record:	13-17
2022-23 ACC Record:	
2022-23 Home Record:	
2022-23 Road Record:	
2022-23 Neutral Record	2-2
Letterwinners R/L:	
Starters R/L:	
Newcomers	6

HISTORY

First Year:	
Overall Record:	
ACC Record:	
ACC Tournament Record:	
Postseason Record:	. 23-26 (NCAA, WNIT & AIAW)
NCAA Appearances/Last:	
NCAA Tournament Record:	
WNIT Record:	
All-Time Home Record:	
All-Time Road Record:	
All-Time Neutral Record:	

ATHLETIC COMMUNICATIONS & PUBLIC RELATIONS

WBB Contact:	Liz Ryan
Email:	. Iryan@athletics.gatech.edu
Phone:	404-894-5445
Cell Phone:	
Press Row:	
Website:	www.ramblinwreck.com

It is incorrect to call it "Georgia Tech University."

Officially, it's The Georgia Institute of Technology. But just call us "Georgia Tech."

0000 01	AFABAIA	TEOU MA			DAATED
2023-24	GEUKGIA	IEGH WU	IMEN'S I	BASKETBALI	. KUSTEK

Nun	nerical					
No.	Name	YR	HT	POS	Hometown	High School/Previous School
1	Caitlyn Wilson	5th	5-10	G	Cordova, Tenn.	Arlington HS/Cincinnati
4	Anisa Clark	Sr.	5-7	G	McDonough, Ga.	Union Grove
5	Tonie Morgan	So.	5-9	G	Tallahassee, Fla.	Florida State University Schools
11	Aixa Wone Aranaz	5th	6-3	F	Pamplona, Spain	IES Joaquim Blume/Ohio State
12	Jada Bediako	Fr.	6-3	F/C	Brampton, Onatrio	Southwest Academy
13	Kayla Blackshear	Jr.	6-1	F	Orlando, Fla.	Lake Highland Prep/Alabama
15	Avyonce Carter	Sr.	5-10	G	Norcross, Ga.	Wesleyan
20	Ariadna Termis	Fr.	6-6	С	Zaragoza, Spain	IES Joaquim Blume Barcelona
21	Sydney Johnson	5th	5-9	G	Powder Springs, Ga.	The Lovett School/Boston University
22	Inés Noguero	So.	5-9	G	Gijón, Spain	IES Joaquim Blume
23	Rusne Augustinaite	Fr.	6-0	G	Šiauliai, Lithuania	Montverde Academy (Fla.)
25	Kara Dunn	So.	5-11	G	Dallas, Ga.	Mount Paran Christian School
32	D'Asia Thomas-Harris	Fr.	6-2	G/F	Katy, Texas	Houston Christian
Alp	habetical					
No.	Name	YR	HT	POS	Hometown	High School/Previous School
11	Aixa Wone Aranaz	5th	6-3	F	Pamplona, Spain	IES Joaquim Blume/Ohio State
23	Rusne Augustinaite	Fr.	6-0	G	Šiauliai, Lithuania	Montverde Academy (Fla.)
12	Jada Bediako	Fr.	6-3	F/C	Brampton, Onatrio	Southwest Academy
13	Kayla Blackshear	Jr.	6-1	F	Orlando, Fla.	Lake Highland Prep/Alabama
15	Avyonce Carter	Sr.	5-10	G	Norcross, Ga.	Wesleyan
4	Anisa Clark	Sr.	5-7	G	McDonough, Ga.	Union Grove
25	Kara Dunn	So.	5-11	G	Dallas, Ga.	Mount Paran Christian School
21	Sydney Johnson	5th	5-9	G	Powder Springs, Ga.	The Lovett School/Boston University
5	Tonie Morgan	So.	5-9	G	Tallahassee, Fla.	Florida State University Schools
22	Inés Noguero	So.	5-9	G	Gijón, Spain	IES Joaquim Blume
20	Ariadna Termis	Fr.	6-6	С	Zaragoza, Spain	IES Joaquim Blume Barcelona
32	D'Asia Thomas-Harris	Fr.	6-2	G/F	Katy, Texas	Houston Christian
1	Caitlyn Wilson	5th	5-10	G	Cordova, Tenn.	Arlington HS/Cincinnati

Head Coach: Nell Fortner (Texas, 1982), 5th season

Associate Head Coach: Blanche Alverson (Auburn, 2013), 5th season Assistant Coach: LaSondra Barrett (LSU, 2011), 2nd season Assistant Coach: Michael Scruggs (Tennessee, 2008), 1st season Assistant Coach/Director of Recruiting Operations: Caleb Currier (Tennessee, 2019), 2nd season Director of Operations: Ashlee Villarreal (Texas Tech, 2017), 5th season Director of Scouting and Video Operations: Greg Callan (Colorado, 2020), 2nd season Director of External Operations/NIL Liaison: Becca Bornhorst (Butler, 2013), 2nd season Creative Director: Jayda Hill (Central Missouri, 2018), 1st season Graduate Manager: Lauren James (Taylor University, 2022), 2nd season Athletic Trainer: Rachel Stewart (NCCU, 2013), 7th season Player Development Coach: Shannon Jackson (Auburn, 2013), 3rd season

Aixa Wone Aranaz eye-sha wone (like	HOW TO SAY IT eye-sha wone (like moan) ah-duh-nas rus-NUH O-goose-ti-nigh-te bid-e-AH-ko ah-vee-on-ce a-knee-suh		e-nez no-RAY-doh ari-AH-na
BY CLASS: Super Seniors (3): Aixa Wone Aranaz, Sydney Johnson, Caitlyn Wilson Seniors (2): Anisa Clark, Avyonce Carter Juniors (1): Kayla Blackshear Sophomores (3): Kara Dunn, Tonie Morgan, Inés Noguero Freshmen (4): Jada Bediako, Ariadna Termis, Rusne Augustinaite, D'Asia Thomas-Harris	Lithuania: Rusne A	ako k, Avyonce Carter, y Johnson kshear, Tonie Morgan ugustinaite vranaz, Inés Noguero, Wilson	BY POSITION: Guards: Rusne Augustinaite, Avyonce Carter, Anisa Clark, Kara Dunn, Sydney Johnson, Tonie Morgan, Inés Noguero, D'Asia Thomas-Harris, Caitlyn Wilson Forwards: Aixa Wone Aranaz, Kayla Blackshear Center: Ariadna Termis Forward/Center: Jada Bediako



Overall: North Carolina leads 61-21 Current Streak: L1 Home Games: North Carolina leads 24-13 Last: 1/23/22 - Georgia Tech 55, North Carolina 38 Away Games: North Carolina leads 30-7 Last: 1/22/23 - North Carolina 70. Georgia Tech 57 Neutral Sites: North Carolina leads 7-1

LAST MEETINGS VS. NORTH CAROLINA

Jan. 22, 2023	а	L	70-57
Jan. 23, 2022	h	W	55-38
Feb. 25, 2021	а	L	84-59
Jan. 23, 2020	h	L	67-60 (ot)
March 7, 2019	n	L	80-73
Jan. 31, 2019	а	L	91-90
Feb. 15, 2018	h	W	79-61
Feb. 16, 2017	а	L	89-88
Jan. 14, 2016	h	W	80-73
March 5, 2015	n	L	64-84
Jan. 11, 2015	а	L	81-96
Feb. 6, 2014	h	W	94-91
Feb. 10, 2013	h	L	58-60
Jan. 13, 2013	а	L	58-79

EAM COMPARISON





Record 12-5 Record 12-5 Conference Record 3-2 Conference Record 4-1 Points per game. 71.2 Points per game. 70.6 Scoring Margin +8.0 Scoring Margin +12.6 FG Percentage
--

GEORGIA TECH'S LAST 12 POSTSEASONS

VEAD	OVERALL		DOOTOFACON
YEAR	OVERALL	ACC TOURN.	POSTSEASON
2022-23	13-17	0-1 (R1)	N/A
2021-22	21-11	1-1 (QF)	NCAA
2020-21	17-9	1-1 (SF)	NCAA
2019-20	20-11	1-1 (QF)	Canceled
2018-19	17-13	0-1 (R2)	Declined WNIT
2017-18	20-14	1-1 (R2)	WNIT 3rd Round
2016-17	22-15	1-1 (R2)	WNIT Runners-Up
2015-16	20-13	1-1 (QF)	WNIT 2nd Round
2014-15	19-15	1-1 (R2)	WNIT 2nd Round
2013-14	20-12	1-1 (QF)	NCAA 1st Round
2012-13	14-16	0-1 (R1)	N/A
2011-12	26-9	2-1 (CG)	NCAA Sweet 16

A YEAR'S DIFFERENCE

Practice and focus in the offseason pays off and no one has seen it more than sophomore Kara Dunn. As a freshman last season, Dunn was fourth on the team in scoring and averaged 7.6 points per game. She shot 42.9 percent from the field and 25.0 percent from three-point distance.

With her focus in the offseason on improving her game, Dunn has seen an incredible difference. She currently leads the team in scoring, averaging 16.4 points per game. She is shooting 48.9 percent from the field and 34.0 percent from three-point distance.

To date, Dunn owns 11 games scoring in double-figures and six games with 20 or more points. Compared to last season when the Dallas, Ga., native had only nine games scoring in double-figures and two games with 20 or more points.

JACKETS IN THE RANKINGS

In conference games only, Georgia Tech is putting up some strong numbers in the rankings. Kara Dunn is tied for fifth in ACC only games, averaging 21.40 points per game, while Tonie Morgan drops in 13.60 ppg on average to tie for 17th. Additionally, Morgan nearly averages a double-double in ACC games only, pulling down 7.60 rebounds per game to rank ninth in the league in rebounding

In all games, Georgia Tech boasts two players in the top 20 of scoring - Kara Dunn (8th) and Tonie Morgan (13th). Two Jackets (Morgan, Blackshear) rank in the top 15 in rebounding, and two Jackets (Dunn and Morgan) appear in the top 10 in field goal percentage. Rusne Augustinaite is fourth in three-point field goals made.

Morgan is one of only two players in the ACC to rank in the top 15 of both rebounding and assists (Hannah Hidalgo being the other). -- All Games --

Tonie Morgan - rebounding (8th), assists (5th) Hannah Hidalgo - rebounding (12th), assists (3rd)

--ACC Games Only --Tonie Morgan - rebounding (9th), assists (t-10th) Hannah Hidalgo - rebounding (7th), assists (t-6th)

DOUBLE-DOUBLE TRAIN

With her double-double at Pitt on Jan. 7, Tonie Morgan now owns four this season, matching her season total from a year ago. Currently, Morgan owns eight career double-doubles (two coming on points and assists).

The last player to record more than four double-doubles in a season was Lorela Cubaj in 2021-22. The last guard to produce four or more double-doubles dates back to Aaliyah Whiteside (G/F) who recorded five in 2015-16. Whiteside finished with 10 total career double-doubles from 2012-16.

FINDING A WAY

In Tech's ACC home-opener against Virginia, the Yellow Jackets just found a way. Only two Yellow Jackets finished in double-figures - Kara Dunn (24) and Tonie Morgan (18). But at halftime, Morgan was 1-for-8 from the field and 2-for-12 entering the fourth quarter. She had her most productive offensive quarter in the final period, converting 2-of-2 attempts. But the sophomore finished with 18 points for her 13th game in double-figures at the free throw line, converting 10-of-15 attempts, both career-highs.

To date, Dunn has posted 10-straight games scoring in double-figures and has scored 20 or more points in five of the last eight outings. She owns six games this season scoring 20 or more points

DUNN'S GAME

After missing nearly the entire first four games of the season due to injury (she played the first minute against Coastal Carolina),

ACC PRESEASON PREDICTIONS

2023-24 Predicted Order of Finish **Blue Bibbon Panel**

- 1.Virginia Tech
- 2. Notre Dame 3. North Carolina
- 4. Louisville
- 5. Florida State 6. Miami
- 7. Duke
- 8. NC State
- 9. Syracuse
- 10. Virginia

11. Clemson

12. Georgia Tech

- 13. Boston College 14. Wake Forest
- 15. Pitt

Blue Ribbon Panel Preseason Player of the Year Elizabeth Kitley - Virginia Tech, Sr., C

2023-24 Blue Ribbon Panel Preseason All-ACC Team

Elizabeth Kitley - Sr., C, Virginia Tech Ta'Niya Latson - So., G, Florida State Georgia Amoore - Sr., G, Virginia Tech Olivia Miles - Jr., G, Notre Dame Deja Kelly - Sr., G, North Carolina Sonia Citron - Jr., G, Notre Dame Dyaisha Fair - Gr., G, Syracuse Alyssa Utsby - Sr., G/F, North Carolina Makayla Timpson - Jr., F, Florida State Olivia Cochran - Sr., F, Louisville

2023-24 Blue Ribbon Panel Newcomer Watch List

Hannah Hidalgo - Fr., G, Notre Dame Kiki Jefferson - Gr., G, Louisville Jayda Curry - Jr., G, Louisville Lexi Donarski - Gr., G. North Carolina Jadyn Donovan - Fr., G/F, Duke

25 POLLS ΔSS

AS	SOCIATED PRESS	US	A TODAY COACHES
(Já	an. 15)	(Ja	an. 16)
1	South Carolina	1	South Carolina
	lowa	2	
	Colorado		Colorado
	NC State		USC
	UCLA	5	NC State
-	Southern Cal		UCLA
	Kansas State	7	
-	Stanford	-	Stanford
	UConn		LSU
	LSU		UConn
	Texas		Texas
	Baylor		Louisville
	Louisville		Baylor
	Virginia Tech		Virginia Tech
	Florida State		Ohio State
	Indiana		Indiana
	Gonzaga		Gonzaga
	Ohio State		Florida State
	Notre Dame		Notre Dame
	Utah		Utah
	Creighton		Creighton
	Marquette		Marquette
	North Carolina		UNLV
	Iowa State		North Carolina
25	UNLV		Syracuse
Bold = 2023-24 Opponent			

WINS AGAINST RANKED FOES

Jan. 6, 1987	#13 Maryland	Н	81-80 (OT)
Jan. 21, 1989	#13 Virginia	Н	105-80
Jan. 2, 1990	#6 NC State	Н	79-78
Jan. 18, 1990	#15 Maryland	Н	70-68
Jan. 17, 1992	#16 NC State	Н	83-72
Feb. 4, 1992	at #18 Clemson	А	59-57
March 7, 1992	vs. #4 Maryland	Ν	68-67
March 8, 1992	vs. #18 Clemson	Ν	74-73
Jan. 15, 1993	#15 North Carolina	Н	73-63
Jan. 25, 1996	#18 Clemson	Н	55-38
Feb. 25, 1996	at #17 Clemson	А	72-62
Jan. 5, 1997	#7 NC State	Н	73-72
Feb. 13, 1997	#9 Virginia	Н	72-60
Dec. 6, 1997	#9 Virginia	Н	84-65
Dec. 5, 1998	at #17/14 NC State	А	74-73
Jan. 24, 1999	#7/6 North Carolina	Н	91-84
Jan. 13, 2000	#15/12 North Carolina	H	55-44
Feb. 24, 2000	at #14/t11 NC State	A	69-52
March 4, 2000	vs. #15/14 NC State	N	71-62
Jan. 7, 2001	#25 Virginia	H	70-65
Feb. 8, 2001	at #24 Virginia	A	87-70
Jan. 17, 2002	at #17/15 North Carolina	A	81-62
Dec. 27, 2002	vs. #24/22 Georgia	Ň	55-49
Dec. 3, 2004	#6/6 Georgia	H	55-49
Feb. 1, 2007	#4/4 Maryland	Н	77-72
Dec. 3, 2008	#21/24 Michigan St.	Н	70-57
Jan. 22, 2009	#2/3 North Carolina	H	66-62
March 1, 2009	#22/19 Virginia	H	74-66
Dec. 5, 2010	#21/22 Georgia	Н	69-53
Jan. 6, 2011	#8/8 North Carolina	Н	71-70
Feb. 24, 2011	at #13/16 North Carolina	A	64-57
March 4, 2011	vs. #13/15 Maryland	Ň	70-64
Feb. 12, 2012	at #23/RV North Carolina	A	56-64
March 20, 2012	vs. #17/16 Georgetown	N	76-64
Feb. 6, 2014	#13/11 North Carolina	H	94-91
Feb. 26, 2015	#16/17 Duke	Н	71-62
Jan. 15, 2017	#24 Syracuse	H	75-66
Nov. 18, 2018	#14 Georgia	H	63-53
	#12/12 Syracuse	H	65-55
Jan. 20, 2019 Jan. 2, 2020	#23/RV Miami	H	61-54
Jan. 9, 2020	#11/11 Florida State	A	67-52
	#4/4 NC State	A	
Feb. 16, 2020	#4/4 NC State #17/18 Florida State	H	65-61
Feb. 23, 2020		N	65-62
March 23, 2021	#17/20 West Virginia #20/10 Coorgin	A	73-56
Dec. 5, 2021	#20/19 Georgia #2/2 UCopp	A H	55-54
Dec. 9, 2021	#3/2 UConn #20 North Carolina	H	57-44
Jan. 23, 2022	#20 North Carolina #15/13 NC State	H	55-38 68-62
Feb. 2, 2023	#10/10 NO Oldle	п	00-02

sophomore Kara Dunn has returned with purpose. With her consistent game, Dunn now leads Georgia Tech in scoring, averaging 16.4 points per game. She has led the Jackets in scoring eight times this season, most recently at Duke.

She ranks eighth in the ACC overall in scoring and owns the individual scoring high in the ACC with 39 points against Georgia State.

REBOUNDING GAME

Averaging 40.1 rebounds per game, Georgia Tech has out-rebounded 11 of its 17 opponents entering Thursday's game. Tech's largest rebounding advantage was against cross-town rival, Georgia State, which it out-rebounded, 56-29. It's rebounding low total was 34 boards against Kennesaw State.

Tech has out-rebounded four of its last seven opponents, including its last ACC home game against Clemson. Tonie Morgan has led the Jackets in rebounding a team-high eight times this season, followed by Kayla Blackshear five times.

In the ACC, Georgia Tech ranks eighth in rebounding offense and two players - Tonie Morgan and Kayla Blackshear - rank individually in the top 15 in rebounding in the ACC.

LIKE MOTHER, LIKE DAUGHTER

The Dunn family likes playing at Georgia. In Tech's win at Georgia on Dec. 16, sophomore Kara Dunn posted 21 points to mark her third game this season with 20 points or more. and her fourth-straight game in double-figures.

Her mother, Stephanie Dunn, formerly Wheeler, was a fouryear letterwinner at Georgia (1992-95). Wearing No. 24, she was a member of the 1995 team that reached the Final Four under coach Andy Landers. She finished her career having played in 88 games.

FLIRTING WITH A TRIPLE DOUBLE

Tonie Morgan has flirted with a triple-double multiple times in her career, most recently with 15 points, 12 rebounds and eight assists at Pitt on Jan. 7. This season, Morgan has flirted with a triple-double:

*at Pitt (1/7/24) - 15 points, 12 rebounds, 8 assists; *at Georgia (12/16/23) - 12 rebounds, 11 points, 8 assists; *Georgia State (12/10/23) - 10 points, 9 rebounds, 7 assists; *Coastal Carolina (11/6/23) - 20 points, 7 rebounds, 7 assists.

The last Yellow Jacket to record a triple-double dates back to Milli Martinez against Morris Brown on Feb. 23, 2002. She posted 12 points, 10 rebounds and 10 assists in the game.

DUNN'S OFFENSIVE EXPLOSION

Against Georgia State, sophomore Kara Dunn went off for a career-high 39 points in the win, marking the highest ACC individual scoring total this season. Dunn was 14-for-18 from the field, including 4-of-5 from three-point range and 7-of-9 from the free throw line, to earn ACC Player of the Week honors.

In the win, Dunn set career-highs in points, field goals, three-pointers, free throws, and free throw attempts.

Her 39 points marked the fourth-highest individual scoring total in Georgia Tech women's basketball program history and the most by a Yellow Jacket since 1999 when Niesha Butler dropped 40 points against Florida State (Jan. 2, 1999). Dunn was four points away from matching the program record of 43 points set by Marielle Walker in 1987.

GOING FOR THREE

CAREER DOUBLE-DOUBLES

KAYLA BLACKSHEAR - 4

- 12 pts, 10 rebs vs. Clemson 1/11/24 10 pts. 11 rebs vs. Georgia State - 12/10/23
- 18 pts 11 rebs vs Miami 1/12/23
- 16 pts. 13 rebs at Wake Forest 1/8/23

TONIE MORGAN - 8

15 pts, 12 rebs at Pitt - 1/7/24 18 pts, 12 rebs vs. Virginia - 1/4/24 11 pts, 12 rebs at Georgia - 12/16/23 13 pts, 12 rebs vs. New Mexico - 11/24/23 17 pts, 10 assts vs. NC State - 2/2/23 13 pts, 12 assts vs. Clemson - 1/26/23 16 pts, 15 rebs vs. Syracuse - 1/19/23 11 pts, 10 rebs vs. Furman - 12/21/22

INÉS NOGUERO - 1

10 pts, 12 rebs vs. Mercer - 12/5/23

D'ASIA THOMAS-HARRIS - 1

12 pts, 13 rebs at Rice - 11/16/23

LARGE	ST HOME	CF	RO	WD	5

1. 11/21/10	#1/1 UConn	L, 71-51	7,325
2. 2/8/95	#11/11 UNC	L, 84-62	6,621
3. 12/5/08	Georgia	W, 57-42	6,212
4. 2/7/99	#9/11 Duke	L, 74-73	6,058
5. 11/11/12	#20/16 Tenn.	L, 54-71	5,517
6. 11/6/23	Coastal Carolina	W, 83-53	4,963
7. 12/9/21	#3/2 UConn	W, 57-44	4,587
8. 1/23/93	#10 Virginia	L, 107-81	4,158
9. 2/21/93	Wake Forest	W, 85-72	4,136
10. 2/16/03	Virginia	L, 56-54	4,044
11. 1/26/02	Clemson	W, 83-78	3,965
12. 12/13/09	MVSU	W, 89-41	3,864
13. 1/20/96	#7/7 Virginia	L, 79-58	3,849
14. 1/8/04	#1/2 Duke	L, 45-77	3,833
15. 2/11/96	Wake Forest	W, 75-65	3,827
16. 2/18/99	#17/17 Virginia	L, 73-86	3,812
17. 1/13/03	#1/1 Duke	L, 59-79	3,592
18. 1/9/00	#14/10 Duke	L, 45-64	3,512
19. 2/27/94	Duke	W, 64-56	3,385
20. 2/10/08	#3/3 UNC	L, 61-75	3,257
*McCamish Pav	ilion record		

Georgia Tech as a team saw impressive contribution from three-point distance against Georgia State, hitting a season-high 10 three-pointers. Tech reached its season-high with five different Jackets connecting from long distance, paced by four three-pointers from Kara Dunn.

The 10 three-pointers marked the most since Tech hit 11 against Furman two seasons ago on Dec. 12, 2021.

In the Nell Fortner era at Georgia Tech, Tech teams have hit 10 or more three-pointers in a game six times: 2023-24 (once), 2021-22 (once), 2020-21 (twice), 2019-20 (twice) with a high of 12 hit twice her first season against ETSU and at Georgia.

LENDING A HAND

Georgia Tech ranks third in the ACC in assists on the season, averaging 16.29 per game. The Yellow Jackets dished out a season-high of 26 assists against Georgia State. The Jackets have dished out 20 or more assists in a game five times this season. Notre Dame leads the ACC in assists with a 17.73 average.

Tonie Morgan leads the Yellow Jackets in assists with 85 on the year, good enough to rank fifth in the ACC in assists per dame.

NOGUERO'S DOUBLE TROUBLE

Sophomore Inés Noquero recorded her first collegiate double-double against Mercer, posting 10 points and a



2022-23 Postseason Awards

Player of the Year: Elizabeth Kitley, Jr., C, Virginia Tech Defensive Player of the Year: Celeste Taylor, Sr., G, Duke Rookie of the Year: Ta'Niya Latson, G, Florida State Coach of the Year: Niele Ivey, Notre Dame Sixth Player of the Year: Saniya Rivers, So., G, NC State Most Improved Player: Makayla Timpson, So., F, Florida State

All-ACC First Team

Elizabeth Kitley, Sr., C, Virginia Tech Olivia Miles, So., G, Notre Dame Ta'Niya Latson, Fr., G, Florida State Hailey Van Lith, Jr., G, Louisville Georgia Amoore, Jr., G, Virginia Tech Dyaisha Fair, Sr., G, Syracuse Deja Kelly, Jr., G, North Carolina Celeste Taylor, Sr., G, Duke Sonia Citron, So., G, Notre Dame Alyssa Utsby, Jr., G, North Carolina

All-ACC Second Team

Makayla Timpson, So., F, Florida State Jewel Spear, Jr., G, Wake Forest Diamond Johnson, So., G, NC State Haley Cavinder, Sr., G, Miami Destiny Harden, Gr., F, Miami Amari Robinson, Sr., F, Clemson Camryn Taylor, Jr., G, Virginia Maddy Westbeld, Jr., F, Notre Dame Kennedy Todd-Williams, Jr., G, North Carolina Taylor Soule, Gr., F, Virginia Tech

All-Defensive Team

Celeste Taylor, Sr., G, Duke Mykasa Robinson, Gr., G, Louisville Elizabeth Kitley, Sr., C, Virginia Tech Makayla Timpson, So., F, Florida State Dyaisha Fair, Sr., G, Syracuse

All-Freshman Team

Ta'Niya Latson, G, Florida State Taina Mair, G, Boston College Tonie Morgan, G, Georgia Tech Ruby Whitehorn, G, Clemson KK Bransford, G, Notre Dame career-high 12 rebounds. Noguero led the Jackets on the glass for her first time with her 12 defensive rebounds. She finished the game with six assists and a steal.

Noguero flirted with a double-double against New Mexico in the Cancun Challenge, finishing with 13 points and nine rebounds. She currently ranks fifth on the team in scoring, averaging 7.1 points and is third in rebounding at 5.3 rebounds per game.

SEEING DOUBLE

Three times this season, two Yellow Jackets finished with 20 points or more in a game, most recently at No. 22 Florida State. Kara Dunn led the Jackets offensively with 24 points, while Kayla Blackshear added a close 22 points right behind.

Prior to the ACC-opener, Tech tallied two players with 20 or more points at Nebraska. Kara Dunn led the way with 22 points, while Tonie Morgan added 20 points to the scoreboard.

In the season-opener, Morgan and Kayla Blackshear both recorded 20-plus points. Dunn finished with 22 points, hitting nine field goals, including three triples. It marked her third game with 20-plus points in her collegiate campaign - and first this season.

AUGUSTINAITE FOR 30

Freshman Rusne Augustinaite dropped a career-high 30 points in the ACC/SEC Challenge against Florida. Augustinaite went 10for-20 from the field, including a 6-for-10 showing from three-point range.

Augustinaite became the first Yellow Jacket to score 30 points in a game since Lotta-Maj Lahtinen had 30 against NC State on Dec. 31, 2020. She is the first freshman to score 30-plus points since Elizabeth Balogun did so twice in 2018-19. Balogun scored 30 points versus Seton Hall (12/20/18) before dropping 35 at North Carolina (1/31/19).

BLACKSHEAR COMING OUT STRONG

After averaging 7.5 points per game last season (2022-23), Kayla Blackshear has come out to start the 2023-24 season with a strong offensive game. She is currently third on the team in scoring, averaging 12.4 points per game, having scored in double-figures in 11 games and leading the Jackets in scoring in six outings.

TONIE, TONIE, TONIE

Alongside Kayla Blackshear, Tonie Morgan has dropped double-figure scoring totals in 15 games on the season. Currently averaging 14.2 points per game, Morgan is second on the team in scoring and is 13th in the ACC overall.

Morgan is currently leads the team in rebounding, averaging 7.4 rebounds per game, which places her for eighth in rebounding in the ACC. In defensive rebounds, Morgan is sixth in the ACC. Morgan is the only true guard ranked in the top 10 in the ACC in rebounding. Alyssa Ustby (UNC) is listed as a G/F and ranks third.

Morgan also leads Georgia Tech in assists with 85 on the season for a 5.00 assists per game average. She ranks fifth in the ACC in assists (Georgia Amoore, VT, leads the league in assists with 119 for an 7.44 average).

CANCUN CHALLENGE

Georgia Tech spent the Thanksgiving holiday in Cancun, Mexico, making a return trip to the Cancun Challenge. The Yellow Jackets made their third appearance in the holiday tournament, having taken part in 2015-16 and 2018-19. Tech is 4-2 when competing in the tournament, having posted a 1-1 record this year.

This season, Tech dropped its opening game to Creighton, but rebounded with a win over New Mexico. Previously, Tech faced Northern Iowa and High Point in 2015-16, splitting the games, and swept George Washington and Idaho State in 2018-19. Tonie Morgan was named to the All-Tournament Team after scoring in double-figures in both games and recording a double-double against New Mexico.

MORE FOR THE MONEY

Georgia Tech has recorded 13 games this season with at least three players finishing in double-figure scoring numbers. The Jackets got the season rolling with three or more players in double-figures in the first four games of the season. Tech broke the streak against Creighton in the Cancun Challenge, being held to two players in double-figures. The only other times Tech was held to two players in double-figures was against Florida in the ACC/SEC Challenge, Virginia and at Duke with two players.

Kayla Blackshear has led Tech offensively in six outings, while Tonie Morgan led the way against Furman and has scored in double-figures in 15 outings. Also contributing double-figures in her first four games was freshman Rusne Augustinaite, putting on a strong showing to start her collegiate career.

HOMETOWN SHOWDOWN

D'Asia Thomas-Harris had quite the showing at Rice, playing in front of her hometown crowd as the freshman grew up not 30 minutes from Houston. Thomas-Harris recorded her first career double-double behind 12 points and 13 points, setting a personal-best this season in rebounding. She came up clutch in the second half, leading the Jackets with eight rebounds in the final two periods. She was the first Yellow Jacket to post a double-double this season.

Thomas-Harris continued her success against Kennesaw State, recording her second-straight double-figure scoring outing with a season-high 15 points.

COMEBACK WIN

Tech trailed by as many as 17 points in the third quarter at Rice, but stormed back in the final 12 minutes to come away with a

ACC WEEKLY HONORS

2023-24 ACC Player and Freshman of the Week

Week 1 -Nov. 13 Player: Saniya Rivers, Jr., G, NC State Freshman: Hannah Hidalgo, Fr., G, Notre Dame

Week 2- Nov. 20 Player: Hannah Hidalgo, Fr., G, Notre Dame Freshman: Hannah Hidalgo, Fr., G, Notre Dame

Week 3- Nov. 27 Player: Elizabeth Kitley, Gr., C, Virginia Tech Freshman: Hannah Hidalgo, Fr., G, Notre Dame

Week 4 - Dec. 4 Player: Liatu King, Sr., F, Pitt Freshman: Alyssa Latham, Fr., F, Syracuse

Week 5- Dec. 11 Player: Kara Dunn, So., G, Georgia Tech Freshman: Zoe Brooks, Fr., G, NC State

Week 6- Dec. 18 Player: Amari Robinson, Gr., F, Clemson Freshman: Hannah Hidalgo, Fr., G, Notre Dame

Week 7- Dec. 26 Player: Hannah Hidalgo, Fr., G, Notre Dame Freshman: Hannah Hidalgo, Fr., G, Notre Dame

Week 8 - Jan. 2 Player: Ta'Niya Latson, So., G, Florida State Freshman: Hannah Hidalgo, Fr., G, Notre Dame

Week 9 - Jan. 8 Player: Elizabeth Kitley, Gr., C, Virginia Tech Freshman: Hannah Hidalgo, Fr., G, Notre Dame

Week 10 - Jan. 15 Player: Sara Bejedi, Gr., G, Florida State Freshman: Hannah Hidalgo, Fr., G, Notre Dame

Week 11 - Jan. 22 Player: Freshman:

Week 12- Jan. 29 Player: Freshman:

Week 13 - Feb. 5 Player: Freshman:

Week 14 - Feb. 12 Player: Freshman:

Week 15 - Feb. 19 Player: Freshman:

Week 16 - Feb. 26 Player: Freshman:

Week 17 - March 4 Player: Freshman: 78-75 victory over the Owls. The Jackets dominated the second half, 47-30, and shot 51.7 percent paced by Kayla Blackshear and Tonie Morgan with 12 and 10 points, respectively, in the final two periods. In the second half, Tech converted 12-of-17 free throw attempts, while Rice went to the line for the first and only time in the second half with 1:10 remaining in the game, hitting both attempts. After not hitting a three-pointer in the first half, Tech was 5-for-6 from long distance in the second half, including a perfect 3-for-3 in the fourth quarter. In the win, five Yellow Jackets finished in double-figure scoring totals, while D'Asia Thomas-Harris recorded the first double-double of the season.

CAREER NIGHTS

In Tech's season-opener against Coastal Carolina, Kayla Blackshear and Tonie Morgan combined to score 44 points, both recording career-highs in scoring.

Blackshear logged a game-high 24 points, while Morgan chipped in 20. Blackshear saw her 24 come from nine field goals and 6-of-7 free throws. Morgan tallied her 20 points on eight field goals, including a three-pointer, and three free throws. The sophomore also led the Jackets in rebounding (7) and assists (7) on the day.

GAME READY

Against Coastal Carolina, Tech's six newcomers all saw game action, giving them floor experience heading into the season. Leading the way off the bench was freshman Rusne Augustinaite who hit a game-high four three-pointers to finish with 14 points.

D'Asia Thomas-Harris also saw valuable playing time, logging seven minutes and producing solid numbers. Thomas-Harris finished with eight points, six coming in the final quarter in which she played three minutes, pulled down five rebounds and recorded a steal.

Fifth-year transfer Sydney Johnson saw nearly 15 minutes of game action and dished out five assists and two rebounds. Freshman Ariadna Termis came off the bench for eight minutes of action and posted one rebound and an assist.

STRONG FROM THE FLOOR

Tech topped its season-best shooting percentage from last season in just its season-opener, shooting 51.6 percent (33-64) from the field against Coastal Carolina. Last season, Tech's best shooting percentage was 50.8 percent (31-61) against Clemson (1/26/23).

Against the Chanticleers, four Yellow Jackets finished in double-figure scoring numbers led by 20-plus point performances from Kayla Blackshear (24) and Tonie Morgan (20).

The Jackets recorded its second-straight game shooting 50 percent or higher against Furman, connecting on 52.1 percent from the field. The third outing shooting over 50.0 percent came against Kennesaw State when Tech shot a season-high 58.0 percent from the field.

2024 SIGNING CLASS

On National Signing Day, head coach Nell Fortner announced the addition of four Atlanta locals to the 2024-25 roster. All four were named to the Atlanta Tipoff Club Girls High School Preseason Watch List. The signing class has been ranked No. 19 by ESPN. The signing class included:

Danie Carnegie (5-9, G, Conyers, Ga.) - A four-star recruit by ESPN HoopGurlz, Carnegie is the third-highest ranked recruit in Georgia. She has earned multiple state and regional accolades, including first team 6A all-State by the AJC.

Gabbie Grooms (5-9, G, Sharpsburg, Ga.) -The 2023 AJC 2A Player of the Year, Grooms was tabbed Class A Private All-State second team honors in 2022. She has scored over 1,000-career points at Landmark Christian. Her mother, Lady Hardmon, played basketball at Georgia (1989-92) before going on to play eight seasons in the WNBA.

Tianna Thompson (5-10, G, Mableton, Ga.) - Thompson helped lead The Galloway School to a 2023 state runner-up finish, and has earned AJC Class A Private All-State first- and second-team honors in 2022 and 2021. She has scored over 1,000-career points and is a four-star recruit by Prospects Nation, and is the top-ranked recruit in Georgia. Her father, Rich, ran track and field at Georgia Tech (1988-91) and was inducted into the GT Sports Hall of Fame in 2001.

Chazadi "Chit Chat" Wright (5-4, G, Decatur, Ga.) - A two-time all-State honoree by the AJC, Wright earned first-team 3A all-State in 2023 and first-team Class A Private all-State in 2022. She has also earned Region 7 Class 3A Region Player of the Year honors and has amassed over 1,000-career points at Wesleyan.

50 SEASONS

The 2023-24 season marks the 50th season of Georgia Tech women's basketball. Tech's first varsity female sports team, women's basketball started in 1974-75 and has amassed 770 wins since. In 50 seasons, Georgia Tech has made 11 NCAA Tournament appearances, eight WNIT appearances, and seven GAIAW State Tournaments. The Yellow Jackets made their first postseason appearance in school history in 1992 and won the NWIT in Amarillo, Texas. The win also marked the first NWIT title for an ACC school.

Tech made its first NCAA Tournament appearance in 1992-93. The Jackets didn't return for 10 years, making its next trip in 2003, but then participated in every Big Dance from 2007-2012. In 2012, Tech made its first-ever run to the Sweet 16. The Jackets would return to the Sweet 16 in 2021 with Nell Fortner at the helm.

MORGAN'S INAUGURAL SEASON

Tonie Morgan put together quite the freshman season last year, leading Georgia Tech in assists with 114 and finishing second on the team in scoring, averaging 9.8 points per game. She returns as the team's leading scorer. After an impressive freshman season, Morgan earned ACC All-Freshman Team honors and collected two ACC Rookie of the Week honors.

JACKETS BY THE NUMBERS

GAMES LEADING GT IN:

Scoring (includes ties):	
Dunn	8
Blackshear	6
Augustinaite	2
Morgan	

Rebounding (includes ties):

Morgan	8
Blackshear	5
Noguero	2
Augustinaite	1
Thomas-Harris	

Assists (includes ties):

Morgan	13
Dunn	3
Noguero	3
Blackshear	2
Johnson	1

Games in Double Figure Scoring:

Morgan	15
Augustinaite	
Blackshear	
Dunn	11
Noguero	5
Thomas-Harris	3
Termis	1

Games with 20+ points:

Dunn	6
Blackshear	3
Morgan	2
Augustinate	1

Games with 5+ assists:

Morgan	10
Johnson	2
Augustinaite	1
Dunn	
Noguero	1

Games with 3+ steals:

Morgan	4
Blackshear	1
Carter	1
Dunn	1
Noguero	1

In the ACC, Morgan was one of only four freshmen to own a double-double last season, and was one of only three to own multiple double-doubles. Additionally, she was one of only four players overall in the league to own a double-double on points and assists. Morgan flirted with a triple-double on multiple occassions last season.

Finishing with 114 assists, Morgan ranks fourth in the Georgia Tech record book in the freshman class. Nina Bärlin ranks third with 117 assists as a freshman in 1999-00. Carmen Davis holds the freshman record at GT with 173 assists during the 1989-90 season.

BLACKSHEAR ON THE BOARDS

Kayla Blackshear led Georgia Tech in rebounding last season, pulling down 6.4 rebounds per game on average. The junior finished the season with five games securing double-figure rebounding totals. Blackshear was one of three Yellow Jackets last season to record a game with double-figure rebounds, joined by teammate Tonie Morgan who recorded three. Morgan, the team's second leading rebounder last season, recorded the team's season-high, having pulled down 15 rebounds against Syracuse.

WHAT'S DUNN DONE

Kara Dunn also put together a strong freshman season last year, finishing with nine games in double-figure scoring, including four with 15-plus points. She set a career-high in scoring with 21 points against Wake Forest in her second-straight game with 20-plus points. She was one of only three Yellow Jackets to score 20 or more points.

Dunn finished the season averaging 7.6 points per game, shot 42.9 percent from the floor and 73.5 percent from the free throw line. She returns as the team's second leading scorer behind Tonie Morgan. Dunn appeared in 28 games and earned the start in 14.

ACC/SEC CHALLENGE

The 2023-24 season will mark the start of the ACC/SEC Challenge. In the inaugural matchups, Georgia Tech drew Florida and will host the Gators on Nov. 29 at 5 p.m. in McCamish Pavilion. Despite their relatively close proximity, the ACC/SEC Challenge matchup between Georgia Tech and Florida will be only the second meeting in series history and the first in 37 years. In the only previous matchup, the Yellow Jackets downed the Gators, 82-72, on Dec. 5, 1986 in Atlanta.

HITTING THE PORTAL

Georgia Tech hit the transfer portal over the summer and welcomed two transfers to The Flats for their fifth seasons of eligibility. Joining the 2023-24 roster are Sydney Johnson (Powder Springs, Ga.) and Caitlyn Wilson (Cordova, Tenn.).

Johnson played four seasons at Boston University becoming the first Terrier in program history to be named first team all-Patriot League multiple times. Johnson finished her career at BU ranked 11th in program history with 1,255 career points, eighth with 330 career assists, ninth with 483 career field goals made and ninth with a 12.0 points per game average. In four seasons, she started 97 of her 105 career games played, was twice tabbed all-Patriot League first team (2022, 2023) and once to second team (2021). In 2023, Johnson was named to the all-Patriot League defensive team and tournament team after leading the Terriers with 107 assists and 55 steals, while ranking second with 12.8 ppg her final season. She was first named to the all-Patriot League tournament team in 2022.

Wilson played three seasons at Cincinnati, appearing in 77 games for the Bearcats and starting 42. She averaged 7.8 points and 1.8 rebounds, while shooting 32.6 percent from the field and 32.9 percent from three-point distance. Wilson hit at least 50 three-pointers each season to finish sixth in the Cincinnati record book in three-pointers made with 163. Wilson played her freshman season at Chipola Junior College in Marianna, Fla. She started 18-of-27 games and averaged 13.6 points, 3.4 made three-pointers, 3.2 rebounds and 2.0 steals per game to earn all-Panhandle Conference First Team honors.

GOING DANCING

Under the direction of head coach Nell Fortner, Georgia Tech made back-to-back NCAA Tournament appearances in 2021 and 2022, marking the first time Tech has made consecutive appearances since six-straight from 2007-12.

Tech reached the Sweet 16 for just the second time in program history in 2021. Tech's appearance in 2022 marked the 11th in the Big Dance.

HOME SWEET HOME

All time, the Yellow Jackets are 417-230 (.620) when playing at home. The Jackets have won the last 10-consecutive home openers dating back to the 2012-13 season (including this season). Last season, Tech defeated Georgia State in its home opener, 60-42. Under the direction of Fortner, the Jackets are 5-0 in home openers dating back to her first season in 2019-20.

RECORD WHEN...

चि

At home	
On road	3
Neutral 1-1	
Against ranked teams0-1	
In games decided by 3 pts or less 2-0)
In games decided by 4-5 pts0-C	
In games decided by 6-10 pts2-2)
In games decided by 11-20 pts 3-2)
In games decided by 21+ pts5-1	
Leading at half11-2	
Tied at half0-C)
Trailing at half1-3	3
Leading with 10:00 remaining 10-0	
Trailing with 10:00 remaining1-5	;
Leading with 5:00 remaining10-0)
Trailing with 5:00 remaining1-5	
GT shoots 40% or better9-2)
GT shoots less than 40%	3
GT shoots same/better than opp9-0)
Opp. shoots 40% or better	ļ
Opp. shoots less than 40%9-2)
GT out-rebounds opp 10-1	
Opp. out-rebounds GT2-4	1
Teams tied in rebounding0-C)
GT shoots 70% or better on FT's9-0	
GT has more/same FT attempts	
Opp. has more FT attempts4-2)
GT shoots 30% or better on 3pt7-4	
GT shoots less than 30% on 3pt5-1	
Opp. shoots 30% or better on 3pt 4-4	
Opp. shoots less than 30% on 3pt8-1	
Opp. shoots less than 30% on 3pt8-1 GT has more/same TO than opp3-4 GT scores 90+ pts2-0	1
GT has more/same TO than opp3-4	1)
GT has more/same TO than opp3-4 GT scores 90+ pts2-0	1)
GT has more/same TO than opp3-4 GT scores 90+ pts2-0 GT scores 80-89 pts2-1	1)
GT has more/same T0 than opp	1))
GT has more/same T0 than opp	1))
GT has more/same T0 than opp	
GT has more/same T0 than opp	
GT has more/same T0 than opp	
GT has more/same T0 than opp	
GT has more/same T0 than opp	
GT has more/same T0 than opp	
GT has more/same T0 than opp	1)
GT has more/same T0 than opp	1)
GT has more/same T0 than opp	1)
GT has more/same T0 than opp. 3-4 GT scores 90+ pts. 2-0 GT scores 80-89 pts. 2-1 GT scores 70-79 pts. 4-1 GT scores 60-69 pts. 4-0 GT scores 50-59 pts. 0-1 GT scores 80-89 pts. 0-2 Opp. scores 90+ pts. 0-1 Opp. scores 80-89 pts. 0-2 Opp. scores 60-69 pts. 0-1 Opp. scores 60-69 pts. 0-2 Opp. scores 60-69 pts. 0-2 Opp. scores 60-69 pts. 0-2 Opp. scores 60-69 pts. 0-1 Opp. scores 60-59 pts. 6-1 Opp. scores 10-59 pts. 1-0 On Mondays. 1-0 On Wednesdays. 1-1 On Turesdays. 1-1 On Thursdays. 1-1	1
GT has more/same T0 than opp. 3-4 GT scores 90+ pts. 2-0 GT scores 80-89 pts. 2-1 GT scores 70-79 pts. 4-1 GT scores 60-69 pts. 4-0 GT scores 50-59 pts. 0-1 GT scores 80-89 pts. 0-2 Opp. scores 90+ pts. 0-1 Opp. scores 90+ pts. 0-2 Opp. scores 80-89 pts. 0-2 Opp. scores 60-69 pts. 0-1 Opp. scores 60-69 pts. 0-2 Opp. scores 60-69 pts. 0-1 Opp. scores 60-69 pts. 0-2 Opp. scores 50-59 pts. 6-1 Opp. scores 10-59 pts. 1-0 On Mondays. 1-0 On Wednesdays. 1-1 On Fridays. 3-1 On Fridays. 1-1	1
GT has more/same T0 than opp. 3-4 GT scores 90+ pts. 2-0 GT scores 80-89 pts. 2-1 GT scores 70-79 pts. 4-1 GT scores 60-69 pts. 4-0 GT scores 50-59 pts. 0-1 GT scores 90+ pts. 0-2 Opp. scores 90+ pts. 0-1 Opp. scores 80-89 pts. 0-2 Opp. scores 60-69 pts. 0-1 Opp. scores 60-79 pts. 0-2 Opp. scores 60-69 pts. 0-1 Opp. scores 60-69 pts. 0-2 Opp. scores 50-59 pts. 6-1 Opp. scores 10-59 pts. 1-0 On Mondays. 1-0 On Tuesdays. 1-1 On Thursdays. 1-1 On Fridays. 1-1 On Saturdays. 1-1 On Saturdays. 2-1	1
GT has more/same T0 than opp. 3-4 GT scores 90+ pts. 2-0 GT scores 80-89 pts. 2-1 GT scores 70-79 pts. 4-1 GT scores 60-69 pts. 4-0 GT scores 50-59 pts. 0-1 GT scores 90+ pts. 0-2 Opp. scores 90+ pts. 0-1 Opp. scores 90+ pts. 0-1 Opp. scores 80-89 pts. 0-2 Opp. scores 60-69 pts. 0-1 Opp. scores 60-69 pts. 0-2 Opp. scores 60-69 pts. 0-1 Opp. scores 50-59 pts. 6-1 Opp. scores 10-59 pts. 1-0 On Mondays. 1-0 On Wednesdays. 1-1 On Thursdays. 1-1 On Fridays. 1-1 On Saturdays. 2-1 On Sundays. 3-1	
GT has more/same T0 than opp. 3-4 GT scores 90+ pts. 2-0 GT scores 80-89 pts. 2-1 GT scores 70-79 pts. 4-1 GT scores 60-69 pts. 4-0 GT scores 50-59 pts. 0-1 GT scores 90+ pts. 0-2 Opp. scores 90+ pts. 0-1 Opp. scores 90+ pts. 0-2 Opp. scores 70-79 pts. 0-2 Opp. scores 70-79 pts. 0-2 Opp. scores 60-69 pts. 0-1 Opp. scores 60-69 pts. 3-1 Opp. scores 10-59 pts. 1-0 Opp. scores 10-59 pts. 1-0 Opp. scores 10-59 pts. 1-0 On Mondays. 1-0 On Wednesdays. 1-1 On Kirdays. 3-1 On Sturdays. 3-1 In November. 5-2	
GT has more/same T0 than opp. 3-4 GT scores 90+ pts. 2-0 GT scores 80-89 pts. 2-1 GT scores 70-79 pts. 4-1 GT scores 60-69 pts. 4-0 GT scores 50-59 pts. 0-1 GT scores 90+ pts. 0-2 Opp. scores 90+ pts. 0-2 Opp. scores 80-89 pts. 0-2 Opp. scores 70-79 pts. 0-2 Opp. scores 70-79 pts. 0-2 Opp. scores 60-69 pts. 0-1 Opp. scores 60-69 pts. 0-1 Opp. scores 60-59 pts. 6-1 Opp. scores 10-59 pts. 1-0 On Scores 10-59 pts. 1-1 On Mondays. 1-0 On Wednesdays. 1-1 On Fridays. 1-1 On Sundays. 3-1 In November. 5-2 In December. 4-2	
GT has more/same T0 than opp. 3-4 GT scores 90+ pts. 2-0 GT scores 80-89 pts. 2-1 GT scores 70-79 pts. 4-1 GT scores 60-69 pts. 4-0 GT scores 50-59 pts. 0-1 GT scores 90+ pts. 0-2 Opp. scores 90+ pts. 0-2 Opp. scores 80-89 pts. 0-2 Opp. scores 70-79 pts. 0-2 Opp. scores 70-79 pts. 0-2 Opp. scores 60-69 pts. 0-1 Opp. scores 60-69 pts. 0-1 Opp. scores 50-59 pts. 0-1 Opp. scores 10-59 pts. 1-0 On Mondays. 1-0 On Tuesdays. 1-1 On Wednesdays. 1-1 On Sundays. 1-1 On Sundays. 3-1 In November 5-2 In December. 4-2 In January 3-1	
GT has more/same T0 than opp. 3-4 GT scores 90+ pts. 2-0 GT scores 80-89 pts. 2-1 GT scores 70-79 pts. 4-1 GT scores 60-69 pts. 4-0 GT scores 50-59 pts. 0-1 GT scores 90+ pts. 0-2 Opp. scores 90+ pts. 0-2 Opp. scores 80-89 pts. 0-2 Opp. scores 70-79 pts. 0-2 Opp. scores 70-79 pts. 0-2 Opp. scores 60-69 pts. 0-3 Opp. scores 10-59 pts. 0-6 Opp. scores 10-59 pts. 0-7 Opp. scores 10-59 pts. 0-7 Opp. scores 10-59 pts. 1-0 On Mondays. 1-0 On Wednesdays. 1-1 On Sundays. 1-1 On Sundays. 3-1 In November 5-2 In December. 4-2 In January 3-1 In February 0-0	
GT has more/same T0 than opp. 3-4 GT scores 90+ pts. 2-0 GT scores 80-89 pts. 2-1 GT scores 70-79 pts. 4-1 GT scores 60-69 pts. 4-0 GT scores 50-59 pts. 0-1 GT scores 90+ pts. 0-2 Opp. scores 90+ pts. 0-2 Opp. scores 90+ pts. 0-2 Opp. scores 80-89 pts. 0-2 Opp. scores 60-69 pts. 3-1 Opp. scores 60-69 pts. 3-1 Opp. scores 60-69 pts. 3-1 Opp. scores 10-59 pts. 1-6 Opp. scores 10-59 pts. 1-7 On ps. scores 10-59 pts. 1-10 On Mondays. 1-6 On Wednesdays. 1-7 On Sturdays. 3-1 On Sundays. 3-1 In November. 5-2 In December. 4-2 In Anuary. 3-1 In February. 0-0 In March. 0-0	
GT has more/same T0 than opp. 3-4 GT scores 90+ pts. 2-0 GT scores 80-89 pts. 2-1 GT scores 70-79 pts. 4-1 GT scores 60-69 pts. 4-0 GT scores 50-59 pts. 0-1 GT scores 90+ pts. 0-2 Opp. scores 90+ pts. 0-2 Opp. scores 90+ pts. 0-2 Opp. scores 80-89 pts. 0-2 Opp. scores 60-69 pts. 3-1 Opp. scores 60-69 pts. 3-1 Opp. scores 60-69 pts. 3-1 Opp. scores 10-59 pts. 6-1 Opp. scores 10-59 pts. 1-0 Opp. scores 10-59 pts. 1-10 On Mondays. 1-0 On Tuesdays. 1-10 On Wednesdays. 1-10 On Sturdays. 3-1 In November. 5-2 In December. 4-2 In January. 3-1 In February. 0-0 In March. 0-0 In Overtime. 0-0	
GT has more/same T0 than opp. 3-4 GT scores 90+ pts. 2-0 GT scores 80-89 pts. 2-1 GT scores 70-79 pts. 4-1 GT scores 60-69 pts. 4-1 GT scores 50-59 pts. 0-1 GT scores 90+ pts. 0-2 Opp. scores 90+ pts. 0-2 Opp. scores 90+ pts. 0-2 Opp. scores 80-89 pts. 0-2 Opp. scores 60-69 pts. 3-1 Opp. scores 60-69 pts. 3-1 Opp. scores 60-69 pts. 3-1 Opp. scores 10-59 pts. 6-1 Opp. scores 10-59 pts. 1-0 On Mondays. 1-0 On Tuesdays. 1-1 On Nuclasys. 3-1 On Fridays. 1-1 On Sturdays. 3-1 In November. 5-2 In December. 4-2 In January. 3-1 In February. 0-0 In March. 0-0 In Gold Uniforms 3-1	
GT has more/same T0 than opp. 3-4 GT scores 90+ pts. 2-0 GT scores 80-89 pts. 2-1 GT scores 70-79 pts. 4-1 GT scores 60-69 pts. 4-1 GT scores 50-59 pts. 0-1 GT scores 90+ pts. 0-2 Opp. scores 90+ pts. 0-1 Opp. scores 90+ pts. 0-2 Opp. scores 80-89 pts. 0-2 Opp. scores 60-69 pts. 3-1 Opp. scores 60-69 pts. 3-1 Opp. scores 60-69 pts. 3-1 Opp. scores 10-59 pts. 1-1 Op. scores 10-59 pts. 1-2 On Mondays. 1-2 On Tuesdays. 1-3 On Tuesdays. 1-4 On Saturdays. 3-1 On Sundays. 3-1 In November 5-2 In January. 3-1 In February. 0-2 In Overtime. 0-0 In Gold Uniforms 3-1 In Grey Uniforms 0-1	
GT has more/same T0 than opp. 3-4 GT scores 90+ pts. 2-0 GT scores 80-89 pts. 2-1 GT scores 70-79 pts. 4-1 GT scores 60-69 pts. 4-1 GT scores 50-59 pts. 0-1 GT scores 90+ pts. 0-2 Opp. scores 90+ pts. 0-2 Opp. scores 90+ pts. 0-2 Opp. scores 80-89 pts. 0-2 Opp. scores 60-69 pts. 3-1 Opp. scores 60-69 pts. 3-1 Opp. scores 60-69 pts. 3-1 Opp. scores 10-59 pts. 6-1 Opp. scores 10-59 pts. 1-0 Opp. scores 10-59 pts. 1-10 On Mondays. 1-0 On Tuesdays. 1-10 On Wednesdays. 1-10 On Sturdays. 3-1 In November. 5-2 In December. 4-2 In January. 3-1 In February. 0-0 In March. 0-0 In Gold Uniforms 3-1	

THE LAST TIME...

ine last lime (leam)	
Tech scored 100 points in a game:	
Tech scored 100 points in an ACC game:	
A Tech opponent scored 100 points:	
Tech scored 60-69 points in a half:	
Tech scored 70+ points in a half:	
Tech won an overtime game:	vs. Clemson (92-84), Feb. 13, 202
Tech lost an overtime game:	vs. Pitt (85-79, 2 OT), Feb. 12, 202
Tech played a double overtime game:	vs. Pitt (85-79), Feb. 12, 202
Tech played a triple overtime game:	vs. Michigan (89-79), April 1, 201
Tech shot 70 percent for a half:	
Tech shot 80 percent for a half:	
Tech shot 60 percent from the field in a game:	
Tech shot 90 percent from the free throw line in a game (min. 10 att.):	
Tech shot 100 percent from the free throw line in a game (min. 10 att.):	
Tech shot less than 40 percent from the field in a game:	34.7 (17-49) at Duke, Jan. 14, 202
Tech shot less than 30 percent from the field in a half:	
Tech shot less than 50 percent from the free throw line in a game:	
Opponent shot less than 50 percent from the free throw line in a game:	47.4 (9-19) at Florida State, Dec. 29, 202
Tech did not make a 3-point field goal:	
Tech held an opponent under 30 percent shooting:	
An opponent shot 60 percent:	62.3 (33-53) vs Notre Dame, Jan. 7, 201
Tech attempted 50 free throws:	51 (made 34) vs. Alabama State, Nov. 24, 201
Tech made 40 free throws:	Neve
Tech defeated a top-10 opponent:	No. 3/2 vs. UConn, 57-44, Dec. 9, 202
Tech defeated a top-25 opponent:	No. 15/13 vs. NC State, 68-62, Feb. 2, 2023
Tech defeated a top-25 opponent on the road:	No. 20/19 at Georgia, 55-54, Dec. 5, 202

The Last Time (Player)

	Niesha Butler (40) vs. Florida State, Jan. 2, 1999
A player scored 35-39 points:	Kara Dunn (39) vs. Georgia State, Dec. 10, 2023
A player scored 30-34 points:	Rusne Augustinaite (30) vs Florida, Nov. 29, 2023
	Kara Dunn (24) & Kayla Blackshear (22) at Florida State, Dec. 29, 2023
Three players scored 20+/same game:	. Alex Montgomery (26), Janie Mitchell (20) and Iasia Hemingway (20) vs. Maryland, Jan. 20, 2008
	Never
A player had back-to-back 30+ point games:	
A player had 20+ rebounds:	Lorela Cubai (20) at Purdue, Dec. 1, 2021
A player had 15-19 rebounds:	
Two players had a double-double	E. Dixon (22 pts, 17 rebs) and L. Cubaj (13 pts, 11 rebs) vs. Duke, Jan. 10, 2019
Two players had double-figure rebounds in the same g	game:
	e game:
	Zaire O'Neil (11), NC State, Feb. 12, 2015
	Dawnn Maye (23 pts, 10 steals) vs. Marquette, Nov. 18, 2012
A player had a double-double in consecutive	games:Tonie Morgan - vs. Virginia, Jan. 4, 2024 (18 pts, 12 assts)
	at Pitt, Jan. 7, 2024 (15 pts, 12 assts)
	game:
	Nina Bärlin (11) vs. E. Washington, Nov. 24, 2001, (14) vs. Arkansas St., Dec. 1, 2001, (11) vs.
	Is, and assists for a game:
Morgan, 19 pts, 9 reb, 7 ast vs. Furman, Nov.	
	Kayla Blackshear at Florida State, Dec. 29, 2023
A player had five blocked shots in a came:	

I	A player played every minute of a game:	
	A player had five blocked shots in a game:	Lorela Cubaj (5) at Clemson, Jan. 7, 2021
	A player had five blocked shots in back-to-back games:	Zaire O'Neil (5) vs. Syracuse, Feb. 8, 2015 (6) vs. NC State, Feb. 12, 2015
	A player had 10+ steals in a game:	



STARTING LINEUPS

Game		C/F	F/G	G/F	G	G
N6	COASTAL CAROLINA	Wone Arana	z Blackshear	Dunn	Morgan	Noguero
N11	FURMAN	Wone Arana	z Blackshear	Augustinaite	Morgan	Noguero
N16	at Rice	Wone Arana	z Blackshear	Augustinaite	Morgan	Noguero
N19	KENNESAW STATE	Wone Arana	z Blackshear	Augustinaite	Morgan	Noguero
N23	vs. Creighton	Wone Arana	z Blackshear	Augustinaite	Morgan	Noguero
N24	vs. New Mexico	Wone Arana	z Blackshear	Augustinaite	Morgan	Noguero
N29	FLORIDA	Wone Arana	z Blackshear	Dunn	Morgan	Noguero
D2	at Nebraska	Wone Arana	z Blackshear	Augustinaite	Morgan	Noguero
D5	MERCER	Wone Arana	z Blackshear	Augustinaite	Morgan	Noguero
D10	GEORGIA STATE	Dunn	Blackshear	Augustinaite	Morgan	Noguero
D16	at Georgia	Dunn	Blackshear	Augustinaite	Morgan	Noguero
D20	USC UPSTATE	Dunn	Blackshear	Augustinaite	Morgan	Noguero
D29	at Florida State	Wone Arana	z Blackshear	Augustinaite	Morgan	Dunn
J4	VIRGINIA	Dunn	Blackshear	Augustinaite	Morgan	Noguero
J7	at Pitt	Dunn	Blackshear	Augustinaite	Morgan	Noguero
J11	CLEMSON	Dunn	Blackshear	Augustinaite	Morgan	Noguero
J14	at Duke	Dunn	Blackshear	Augustinaite	Morgan	Noguero

SPECIALTY STATS (GT/Opp)

Game		Paint	Off TO	2ndCh	FBreak	Bench
N6	COASTAL CAROLINA	38/30	19/7	11/12	15/7	27/10
N11	FURMAN	50/26	15/6	15/8	20/6	33/18
N16	at Rice	32/30	21/29	20/17	10/7	16/27
N19	KENNESAW STATE	36/8	24/13	5/5	12/9	27/23
N23	vs. Creighton	28/16	10/9	11/14	2/8	12/6
N24	vs. New Mexico	30/32	12/7	13/3	2/15	13/6
N29	FLORIDA	24/38	9/17	12/14	6/17	30/19
D2	at Nebraska	38/24	4/12	4/0	1/7	25/23
D5	MERCER	40/30	15/7	13/9	12/4	22/12
D10	GEORGIA STATE	30/24	14/5	28/16	7/4	21/19
D16	at Georgia	32/24	16/7	10/4	9/8	5/11
D20	USC UPSTATE	42/26	24/4	19/3	17/11	28/29
D29	at Florida State	44/54	12/13	11/8	6/4	6/10
J4	VIRGINIA	24/34	12/12	15/17	6/14	5/11
J7	at Pitt	24/22	12/13	8/8	4/8	0/18
J11	CLEMSON	38/34	19/10	4/9	11/6	2/2
J14	at Duke	12/26	8/11	5/14	5/5	12/40

INDIVIDUAL MISC. STATS

Career 20-Point Games

Sydney Johnson: 15

at Bucknell	2/18/23	. 22
Loyola Maryland	2/4/23	. 20
Lehigh	1/28/23	. 22
at Loyola Maryland	1/21/23	. 21
St. Francis Brooklyn	11/23/22	. 20
Bucknell	2/26/22	. 21
Colgate	2/19/22	. 21
at Bucknell	2/2/22	. 23
Lafayette	1/26/22	. 24
-	1/22/22	
at Navy	1/15/22	. 20
at Harvard	11/27/21	. 20
Boston College	11/17/21	. 26
•	3/11/21	
Marist	11/08/19	. 21

Caitlyn Wilson: 4

at Tulsa	2/27/21	
at Memphis	2/10/21	
at Tulane	2/7/21	
Temple	2/3/21	23

Career 20-Point Games

Kara Dunn: 8

at Pitt	.1/7/24	26
	.1/4/24	
at Florida State	.12/29/23	24
at Georgia	.12/16/23	21
Georgia State	.12/10/23	39
at Nebraska	.12/2/23	22
Wake Forest	.2/16/23	21
Pittsburgh	.2/12/23	20

Kayla Blackshear: 3

at Florida State	
at Rice	
Coastal Carolina	

Tonie Morgan: 2

at Nebraska	12/2/23	20
Coastal Carolina	11/6/23	

Rusne Augustinaite: 1

POINTS-REBOUNDS-ASSISTS

Opponent Date Score W/L WILSON CLARK MORGAN ARANAZ BEDIAKO BLACKS. CARTER COASTAL CAROLINA 11/6 83-53 W 0-1-0 0-0-0 20-7-7 3-0-3 0-0-1 24-6-2 4-1-0 FURMAN 11/16 78-75 W DNP DNP 19-9-7 4-3-1 2-2-0 14-6-2 7-4-3 at Rice 11/16 78-75 W DNP DNP 13-4-5 0-2-1 DNP 14-7-2 DNP kENNESAW STATE 11/19 77-38 W 3-1-0 DNP 13-2-3 5-4-2 DNP 14-7-2 DNP vs. Creighton 11/24 66-55 W DNP DNP 13-12-3 5-4-2 DNP 14-6-3 DNP at Netwarka 12/2 80-72 L DNP DNP 10-9-7 DNP 2-2-0 10-11-3 12-0 at Netraska 12/2 80-70 W 0-0-0 DNP	TERMIS 1-1-1 8-3-0 0-0-0 4-0-0 DNP 0-3-0 0-1-0 3-0-0 7-4-3 0-0-0 DNP 4-2-1
FURMAN 11/11 91-56 W 0-0-0 DNP 19-9-7 4-3-1 2-2-0 14-6-2 7-4-3 at Rice 11/16 78-75 W DNP DNP DNP 13-4-5 0-2-1 DNP 21-9-1 0-0-0 KENNESAW STATE 11/19 77-38 W 3-1-0 DNP 15-2-6 2-4-2 0-1-0 16-7-1 3-2-2 vs. Creighton 11/23 57-46 L DNP DNP 13-12-3 5-4-2 DNP 14-6-3 DNP vs. Creighton 11/24 66-55 W DNP DNP 13-12-3 5-4-2 DNP 14-6-3 DNP at Nebraska 12/2 80-72 L DNP DNP 20-5-6 4-1-3 DNP 6-7-1 DNP MERCER 12/5 73-60 W DNP DNP 11-12-8 2-2-0 10-11-13 1-2-0 at Georgia 12/16 64-53 W DNP DNP 1	8-3-0 0-0-0 4-0-0 DNP 0-3-0 0-1-0 3-0-0 7-4-3 0-0-0 DNP 4-2-1
at Rice 11/16 78-75 W DNP DNP 13-4-5 0-2-1 DNP 21-9-1 0-0-0 KENNESAW STATE 11/19 77-38 W 3-1-0 DNP 15-2-6 2-4-2 0-1-0 16-7-1 3-2-2 vs. Creighton 11/23 57-46 L DNP DNP 12-9-3 0-5-2 DNP 14-7-2 DNP vs. New Mexico 11/24 66-55 W DNP DNP 13-12-3 5-4-2 DNP 14-6-3 DNP FLORIDA 11/29 68-58 L DNP DNP 13-7-4 2-1-2 0-3-0 8-10-0 DNP at Nebraska 12/2 80-72 L DNP DNP 20-5-6 4-1-3 DNP 6-7-1 DNP MERCER 12/5 73-60 W DNP DNP 10-9-7 DNP 2-2-0 10-11-3 1-2-0 at Georgia 12/16 64-53 W DNP DNP 11-12-8 2-2-1 DNP 11-6-0 DNP USC UPSTATE 12/20	0-0-0 4-0-0 DNP 0-3-0 0-1-0 3-0-0 7-4-3 0-0-0 DNP 4-2-1
KENNESAW STATE 11/19 77-38 W 3-1-0 DNP 15-2-6 2-4-2 0-1-0 16-7-1 3-2-2 vs. Creighton 11/23 57-46 L DNP DNP 12-9-3 0-5-2 DNP 14-7-2 DNP vs. New Mexico 11/24 66-55 W DNP DNP 13-12-3 5-4-2 DNP 14-6-3 DNP FLORIDA 11/29 68-58 L DNP DNP 18-7-4 2-1-2 0-3-0 8-10-0 DNP at Nebraska 12/2 80-72 L DNP DNP 20-5-6 4-1-3 DNP 6-7-1 DNP MERCER 12/5 73-60 W DNP DNP 10-9-7 DNP 2-2-0 10-11-3 1-2-0 at Georgia 12/16 64-53 W DNP DNP 11-12-8 2-2-1 DNP 11-6-0 DNP USC UPSTATE 12/20 81-50 W 3-0 0<-0-0	4-0-0 DNP 0-3-0 0-1-0 3-0-0 7-4-3 0-0-0 DNP 4-2-1
vs. Creighton 11/23 57-46 L DNP DNP 12-9-3 0-5-2 DNP 14-7-2 DNP vs. New Mexico 11/24 66-55 W DNP DNP 13-12-3 5-4-2 DNP 14-6-3 DNP FLORIDA 11/29 68-58 L DNP DNP 18-7-4 2-1-2 0-3-0 8-10-0 DNP at Nebraska 12/2 80-72 L DNP DNP 20-5-6 4-1-3 DNP 6-7-1 DNP MERCER 12/5 73-60 W DNP DNP 94-6 6-2-0 0-0-0 14-4-1 0-0-0 Georgia 12/16 64-53 W DNP DNP 11-12-8 2-2-1 DNP 11-6-0 DNP USC UPSTATE 12/20 81-50 W 3-0-0 0-0-0 13-8-4 8-3-1 4-3-0 6-4-2 2-2-0 VIRGINIA 1/4 63-60 W DNP DNP 13-6-2	DNP 0-3-0 0-1-0 3-0-0 7-4-3 0-0-0 DNP 4-2-1
vs. New Mexico 11/24 66-55 W DNP DNP 13-12-3 5-4-2 DNP 14-6-3 DNP FLORIDA 11/29 68-58 L DNP DNP 18-7-4 2-1-2 0-3-0 8-10-0 DNP at Nebraska 12/2 80-72 L DNP DNP 20-5-6 4-1-3 DNP 6-7-1 DNP MERCER 12/5 73-60 W DNP DNP 9-4-6 6-2-0 0-0-0 14-4-1 0-0-0 GEORGIA STATE 12/10 94-70 W 0-0-0 DNP 10-9-7 DNP 2-2-0 10-11-3 1-2-0 at Georgia 12/16 64-53 W DNP DNP 11-12-8 2-2-1 DNP 11-6-0 DNP USC UPSTATE 12/20 81-50 W 3-0-0 0-0-0 13-8-4 8-3-1 4-3-0 6-4-2 4-3-0 at Florida State 12/29 95-80 L DNP DNP	0-3-0 0-1-0 3-0-0 7-4-3 0-0-0 DNP 4-2-1
FLORIDA 11/29 68-58 L DNP DNP 18-7-4 2-1-2 0-3-0 8-10-0 DNP at Nebraska 12/2 80-72 L DNP DNP 20-5-6 4-1-3 DNP 6-7-1 DNP MERCER 12/5 73-60 W DNP DNP 9-4-6 6-2-0 0-0-0 14-4-1 0-0-0 GEORGIA STATE 12/10 94-70 W 0-0-0 DNP 10-9-7 DNP 2-2-0 10-11-3 1-2-0 at Georgia 12/16 64-53 W DNP DNP 11-12-8 2-2-1 DNP 11-6-0 DNP USC UPSTATE 12/20 81-50 W 3-0-0 0-0-0 13-8-4 8-3-1 4-3-0 6-4-2 4-3-0 at Florida State 12/29 95-80 L DNP DNP 13-6-2 0-3-1 DNP 22-6-4 2-2-0 VIRGINIA 1/4 63-60 W DNP DNP 18-12-1 0-1-0 DNP 4-7-1 0-1-0 at Pitt 1/7	0-1-0 3-0-0 7-4-3 0-0-0 DNP 4-2-1
at Nebraska 12/2 80-72 L DNP DNP 20-5-6 4-1-3 DNP 6-7-1 DNP MERCER 12/5 73-60 W DNP DNP 94-6 6-2-0 0-0-0 14-4-1 0-0-0 GEORGIA STATE 12/10 94-70 W 0-0-0 DNP 10-9-7 DNP 2-2-0 10-11-3 1-2-0 at Georgia 12/16 64-53 W DNP DNP 11-12-8 2-2-1 DNP 11-6-0 DNP USC UPSTATE 12/20 81-50 W 3-0-0 0-0-0 13-8-4 8-3-1 4-3-0 6-4-2 4-3-0 at Florida State 12/29 95-80 L DNP DNP 13-6-2 0-3-1 DNP 22-6-4 2-2-0 VIRGINIA 1/4 63-60 W DNP DNP 18-12-1 0-1-0 DNP 6-6-2 DNP at Pitt 1/7 68-58 W DNP DNP 15-12-8 0-1-0 DNP 12-10-1 0-2-0 at Duke 1/14	3-0-0 7-4-3 0-0-0 DNP 4-2-1
MERCER 12/5 73-60 W DNP DNP 9-4-6 6-2-0 0-0-0 14-4-1 0-0-0 GEORGIA STATE 12/10 94-70 W 0-0-0 DNP 10-9-7 DNP 2-2-0 10-11-3 1-2-0 at Georgia 12/16 64-53 W DNP DNP 11-12-8 2-2-1 DNP 11-6-0 DNP USC UPSTATE 12/20 81-50 W 3-0-0 0-0-0 13-8-4 8-3-1 4-3-0 6-4-2 4-3-0 at Florida State 12/29 95-80 L DNP DNP 13-6-2 0-3-1 DNP 22-6-4 2-2-0 VIRGINIA 1/4 63-60 W DNP DNP 18-12-1 0-1-0 DNP 6-6-2 DNP at Pitt 1/7 68-58 W DNP DNP 15-12-8 0-1-0 DNP 12-10-1 0-2-0 at Duke 1/11 70-62 W DNP DNP 16-6-	7-4-3 0-0-0 DNP 4-2-1
GEORGIA STATE 12/10 94-70 W 0-0-0 DNP 10-9-7 DNP 2-2-0 10-11-3 1-2-0 at Georgia 12/16 64-53 W DNP DNP DNP 11-12-8 2-2-1 DNP 11-6-0 DNP USC UPSTATE 12/20 81-50 W 3-0-0 0-0-0 13-8-4 8-3-1 4-3-0 6-4-2 4-3-0 at Florida State 12/29 95-80 L DNP DNP 13-6-2 0-3-1 DNP 22-6-4 2-2-0 VIRGINIA 1/4 63-60 W DNP DNP 18-12-1 0-1-0 DNP 6-6-2 DNP at Pitt 1/7 68-58 W DNP DNP 15-12-8 0-1-0 DNP 4-7-1 0-1-0 CLEMSON 1/11 70-62 W DNP DNP 16-6-7 2-1-0 DNP 12-10-1 0-2-0 at Duke 1/14 84-46 L DNP NGUERO	0-0-0 DNP 4-2-1
at Georgia 12/16 64-53 W DNP DNP 11-12-8 2-2-1 DNP 11-6-0 DNP USC UPSTATE 12/20 81-50 W 3-0-0 0-0-0 13-8-4 8-3-1 4-3-0 6-4-2 4-3-0 at Florida State 12/29 95-80 L DNP DNP DNP 13-6-2 0-3-1 DNP 22-6-4 2-2-0 VIRGINIA 1/4 63-60 W DNP DNP 18-12-1 0-1-0 DNP 6-6-2 DNP at Pitt 1/7 68-58 W DNP DNP 15-12-8 0-1-0 DNP 4-7-1 0-1-0 CLEMSON 1/11 70-62 W DNP DNP 16-6-7 2-1-0 DNP 12-10-1 0-2-0 at Duke 1/14 84-46 L DNP DNP 6-2-1 0-0-0 0-0-0 9-3-3 0-0-0 Opponent Date Score W/L JOHNSON NOGUERO AUGUST. DUNN THOMAS-HARRIS COASTAL CAROLINA 11/6 8	DNP 4-2-1
USC UPSTATE 12/20 81-50 W 3-0-0 0-0-0 13-8-4 8-3-1 4-3-0 6-4-2 4-3-0 at Florida State 12/29 95-80 L DNP DNP DNP 13-6-2 0-3-1 DNP 22-6-4 2-2-0 VIRGINIA 1/4 63-60 W DNP DNP 13-6-2 0-3-1 DNP 22-6-4 2-2-0 VIRGINIA 1/4 63-60 W DNP DNP 18-12-1 0-1-0 DNP 6-6-2 DNP at Pitt 1/7 68-58 W DNP DNP 15-12-8 0-1-0 DNP 4-7-1 0-1-0 CLEMSON 1/11 70-62 W DNP DNP 16-6-7 2-1-0 DNP 12-10-1 0-2-0 at Duke 1/14 84-46 L DNP DNP 6-2-1 0-0-0 0-0-0 9-3-3 0-0-0 Opponent Date Score W/L JOHNSON NOGUERO AUGUST. DUNN THOMAS-HARRIS COASTAL CAROLINA 11/6 78-5	4-2-1
at Florida State 12/29 95-80 L DNP DNP 13-6-2 0-3-1 DNP 22-6-4 2-2-0 VIRGINIA 1/4 63-60 W DNP DNP DNP 18-12-1 0-1-0 DNP 6-6-2 DNP at Pitt 1/7 68-58 W DNP DNP 15-12-8 0-1-0 DNP 4-7-1 0-1-0 CLEMSON 1/11 70-62 W DNP DNP 16-6-7 2-1-0 DNP 12-10-1 0-2-0 at Duke 1/14 84-46 L DNP DNP 6-2-1 0-0-0 0-0-0 9-3-3 0-0-0 Opponent Date Score W/L JOHNSON NOGUERO AUGUST. DUNN THOMAS-HARRIS COASTAL CAROLINA 11/6 83-53 W 0-2-5 10-1-4 14-5-1 2-1-0 8-5-0 FURMAN 11/11 91-56 W 8-2-1 7-4-3 14-5-2 DNP 8-7-3 at Rice 11/16 78-75 W 4-3-2 16-7-2 12-1-1<	
VIRGINIA 1/4 63-60 W DNP DNP 18-12-1 0-1-0 DNP 6-6-2 DNP at Pitt 1/7 68-58 W DNP DNP DNP 15-12-8 0-1-0 DNP 4-7-1 0-1-0 CLEMSON 1/11 70-62 W DNP DNP DNP 16-6-7 2-1-0 DNP 12-10-1 0-2-0 at Duke 1/14 84-46 L DNP DNP 6-2-1 0-0-0 0-0-0 9-3-3 0-0-0 Opponent Date Score W/L JOHNSON NOGUERO AUGUST. DUNN THOMAS-HARRIS COASTAL CAROLINA 11/6 83-53 W 0-2-5 10-1-4 14-5-1 2-1-0 8-5-0 FURMAN 11/11 91-56 W 8-2-1 7-4-3 14-5-2 DNP 8-7-3 at Rice 11/16 78-75 W 4-3-2 16-7-2 12-1-1 DNP 12-13-0 KENNESAW STATE 11/19 77-38 W 2-2-2 3-4-2 14-4-3 DNP </td <td></td>	
at Pitt 1/7 68-58 W DNP DNP 15-12-8 0-1-0 DNP 4-7-1 0-1-0 CLEMSON 1/11 70-62 W DNP DNP DNP 16-6-7 2-1-0 DNP 12-10-1 0-2-0 at Duke 1/14 84-46 L DNP DNP 62-1 0-0-0 0-0-0 9-3-3 0-0-0 Opponent Date Score W/L JOHNSON NOGUERO AUGUST. DUNN THOMAS-HARRIS COASTAL CAROLINA 11/6 83-53 W 0-2-5 10-1-4 14-5-1 2-1-0 8-5-0 FURMAN 11/11 91-56 W 8-2-1 7-4-3 14-5-2 DNP 8-7-3 at Rice 11/16 78-75 W 4-3-2 16-7-2 12-1-1 DNP 12-13-0 KENNESAW STATE 11/19 77-38 W 2-2-2 3-4-2 14-4-3 DNP 15-5-0	0-3-2
CLEMSON at Duke 1/11 1/14 70-62 84-46 W L DNP DNP DNP DNP 16-6-7 6-2-1 2-1-0 0-0-0 DNP D-0-0 12-10-1 9-3-3 0-2-0 0-0-0 Opponent Date Score W/L JOHNSON NOGUERO AUGUST. DUNN THOMAS-HARRIS COASTAL CAROLINA 11/6 83-53 W 0-2-5 10-1-4 14-5-1 2-1-0 8-5-0 FURMAN 11/11 91-56 W 8-2-1 7-4-3 14-5-2 DNP 8-7-3 at Rice 11/16 78-75 W 4-3-2 16-7-2 12-1-1 DNP 12-13-0 KENNESAW STATE 11/19 77-38 W 2-2-2 3-4-2 14-4-3 DNP 15-5-0	DNP
at Duke 1/14 84-46 L DNP DNP 6-2-1 0-0-0 0-0-0 9-3-3 0-0-0 Opponent Date Score W/L JOHNSON NOGUERO AUGUST. DUNN THOMAS-HARRIS COASTAL CAROLINA 11/6 83-53 W 0-2-5 10-1-4 14-5-1 2-1-0 8-5-0 FURMAN 11/11 91-56 W 8-2-1 7-4-3 14-5-2 DNP 8-7-3 at Rice 11/16 78-75 W 4-3-2 16-7-2 12-1-1 DNP 12-13-0 KENNESAW STATE 11/19 77-38 W 2-2-2 3-4-2 14-4-3 DNP 15-5-0	0-1-0
2122232532OpponentDateScoreW/LJOHNSONNOGUEROAUGUST.DUNNTHOMAS-HARRISCOASTAL CAROLINA11/683-53W0-2-510-1-414-5-12-1-08-5-0FURMAN11/1191-56W8-2-17-4-314-5-2DNP8-7-3at Rice11/1678-75W4-3-216-7-212-1-1DNP12-13-0KENNESAW STATE11/1977-38W2-2-23-4-214-4-3DNP15-5-0	0-1-0
Opponent Date Score W/L JOHNSON NOGUERO AUGUST. DUNN THOMAS-HARRIS COASTAL CAROLINA 11/6 83-53 W 0-2-5 10-1-4 14-5-1 2-1-0 8-5-0 FURMAN 11/11 91-56 W 8-2-1 7-4-3 14-5-2 DNP 8-7-3 at Rice 11/16 78-75 W 4-3-2 16-7-2 12-1-1 DNP 12-13-0 KENNESAW STATE 11/19 77-38 W 2-2-2 3-4-2 14-4-3 DNP 15-5-0	12-4-0
Opponent Date Score W/L JOHNSON NOGUERO AUGUST. DUNN THOMAS-HARRIS COASTAL CAROLINA 11/6 83-53 W 0-2-5 10-1-4 14-5-1 2-1-0 8-5-0 FURMAN 11/11 91-56 W 8-2-1 7-4-3 14-5-2 DNP 8-7-3 at Rice 11/16 78-75 W 4-3-2 16-7-2 12-1-1 DNP 12-13-0 KENNESAW STATE 11/19 77-38 W 2-2-2 3-4-2 14-4-3 DNP 15-5-0	
COASTAL CAROLINA11/683-53W0-2-510-1-414-5-12-1-08-5-0FURMAN11/1191-56W8-2-17-4-314-5-2DNP8-7-3at Rice11/1678-75W4-3-216-7-212-1-1DNP12-13-0KENNESAW STATE11/1977-38W2-2-23-4-214-4-3DNP15-5-0	
FURMAN11/1191-56W8-2-17-4-314-5-2DNP8-7-3at Rice11/1678-75W4-3-216-7-212-1-1DNP12-13-0KENNESAW STATE11/1977-38W2-2-23-4-214-4-3DNP15-5-0	
at Rice11/1678-75W4-3-216-7-212-1-1DNP12-13-0KENNESAW STATE11/1977-38W2-2-23-4-214-4-3DNP15-5-0	
KENNESAW STATE 11/19 77-38 W 2-2-2 3-4-2 14-4-3 DNP 15-5-0	
ve Croighton 11/22 57 /6 1 201 620 221 210 220	
······································	
vs. New Mexico 11/24 66-55 W 3-2-2 13-9-1 8-7-1 10-1-1 0-0-0	
FLORIDA 11/29 68-58 L 0-0-2 0-4-4 30-4-2 0-1-0 0-4-0	
at Nebraska 12/2 80-72 L 0-6-1 11-4-1 6-5-0 22-5-0 DNP	
MERCER 12/5 73-60 W 2-1-0 10-12-6 12-4-2 11-1-0 2-1-0	
GEORGIA STATE 12/10 94-70 W 3-4-4 5-7-3 9-5-5 39-5-4 15-4-0	
at Georgia 12/16 64-53 W 3-2-4 0-3-2 16-6-1 21-8-1 0-0-0	
USC UPSTATE 12/20 81-50 W 0-0-1 10-3-3 14-3-2 10-4-5 5-3-2	
at Florida State 12/29 95-80 L 4-2-1 DNP 15-7-3 24-4-4 0-3-0	
VIRGINIA 1/4 63-60 W 3-0-1 2-5-3 8-4-2 24-6-1 2-4-0	
at Pitt 1/7 68-68 W 0-0-0 9-6-2 14-3-1 26-6-1 0-1-0	
CLEMSON 1/11 70-62 W 0-3-7 7-3-2 14-4-3 19-4-0 DNP	
at Duke 1/14 84-46 L 0-0-1 5-5-2 0-3-1 14-0-4 DNP	



REBOUNDING GAME (GT/Opp)									
Date	Opponent	Dec.	Result	Total	Margin	Offensive	Defensive	High Rebounder	
N6	COASTAL CAROL.	W	83-53	37	-5	6	31	7 - Morgan	
N11	FURMAN	W	91-56	47	+13	13	34	9 - Morgan	
N16	at Rice	W	78-75	41	+7	16	25	13 - Thomas-Harris	
N19	KENNESAW STATE	W	77-38	34	+6	9	25	7 - Blackshear	
N23	vs. Creighton	L	57-46	37	-5	9	28	9 - Morgan	
N24	vs. New Mexico	W	66-55	47	+15	11	36	12 - Morgan	
N29	FLORIDA	L	68-58	39	-5	12	27	10 - Blackshear	
D2	at Nebraska	L	80-72	39	+10	10	29	7 - Blackshear	
D5	MERCER	W	73-60	38	+6	10	28	12 - Noguero	
D10	GEORGIA STATE	W	94-70	56	+27	23	33	11 - Blackshear	
D16	at Georgia	W	64-53	48	+3	15	33	12- Morgan	
D20	USC UPSTATE	W	81-50	42	+13	13	29	8 - Morgan	
D29	at Florida State	L	95-80	39	-2	12	27	7 - Augustinaite	
J4	VIRGINIA	W	63-60	42	-4	15	27	12 - Morgan	
J7	at Pitt	W	68-58	39	+1	10	29	12 - Morgan	
J11	CLEMSON	W	70-62	36	+3	7	29	10 - Blackshear	
J14	at Duke	L	84-46	21	-21	4	17	5 - Noguero	

Most First Ha	lf Points			Most Turnove	ers		
Georgia Tech	50	vs. Georgia State (12/10/23)	W, 94-70	Georgia Tech	17	2x, last at Duke (1/14/24)	L, 84-46
Opponents	45	at Rice (11/16/23)	W, 78-75	Opponents	23	2x, last vs. USC Upstate (12/20/	23) W, 81-50
Fewest First H	lalf Point	S		Fewest Turno	vers		
Georgia Tech	24	2x, last at Duke (1/14/24)	L, 84-46	Georgia Tech	7	2x, last at No. 22 FSU (12/29)	L, 95-80
Opponents	19	vs. Furman (11/11)	W, 91-56	Opponents	9	vs. Georgia State (12/10/23)	W, 94-70
Largest Halfti	me Lead			Most Steals			
Georgia Tech	24	vs. USC Upstate (12/20/23)	W, 81-50	Georgia Tech	12	vs. USC Upstate (12/20/23)	W, 81-50
Opponents	13	at Rice (11/16/23)	W, 78-75	Opponents	12	vs. Virginia (1/4/24)	W, 63-60
Most Second	Half Poin	ts		Fewest Steals	S		
Georgia Tech	55	vs. Furman (11/11)	W, 91-56	Georgia Tech	2	3x, last at No. 22 FSU (12/29)	L, 95-80
Opponents	58	at Nebraska (12/2)	L, 80-72	Opponents	1	vs. Mercer (12/5/23)	W, 73-60
Fewest Secon	d Half Po	ints		Most Blocks			
Georgia Tech	22	2x, last at Duke (1/14/24)	L, 84-46	Georgia Tech	5	2x, last vs. Creighton (11/23)	L, 57-46
Opponents	13	vs. Kennesaw State (11/19)	W, 77-38	Opponents	12	at Pitt (1/7/24)	W, 68-58
Largest Marg	in of Victo	ory		Fewest Block	S		
Georgia Tech	39	vs. Kennesaw State (11/19)	W, 77-38	Georgia Tech	0	4x, last at Georgia (12/16)	W, 64-53
Opponents	38	at Duke (1/14/24)	L, 84-46	Opponents	0	vs. Kennesaw State (11/19)	W, 77-38
				Most Assists			
				Georgia Tech	26	vs. Georgia State (12/10/23)	W, 94-70
				Opponents	23	at Nebraska (12/2)	L, 80-72
						. ,	-

TEAM MISC. STATS



2023-24 RESULTS

RECORD: 12-5 Overall (Home: 8-1; Away: 3-3; Neutral: 1-1; ACC: 3-2)

Date	Opponent	Dec.	Result	Margin	Rec.	High Scorer	High Rebounder	High Assists Att	endance
N6	COASTAL CAROL.	W	83-53	+30	1-0	Blackshear (24)	Morgan (7)	Morgan (7)	4,963
N11	FURMAN	W	91-56	+35	2-0	Morgan (19)	Morgan (9)	Morgan (7)	1,538
N16	at Rice	W	78-75	+3	3-0	Blackshear (21)	Thomas-Harris (13)	Morgan (5)	1,088
N19	KENNESAW STATE	W	77-38	+39	4-0	Blackshear (16)	Blackshear (7)	Morgan (6)	1,957
N23	vs. Creighton	L	57-46	-11	4-1	Blackshear (14)	Morgan (9)	Morgan (3)	137
N24	vs. New Mexico	W	66-55	+11	5-1	Blackshear (14)	Morgan (12)	Blackshear, Morgan (3)	150
N29	FLORIDA	L	68-58	-10	5-2	Augustinaite (30)	Blackshear (10)	Morgan, Noguero (4)	1,387
D2	at Nebraska	L	80-72	-8	5-3	Dunn (22)	Blackshear (7)	Morgan (6)	4,578
D5	MERCER	W	73-60	+13	6-3	Blackshear (14)	Noguero (12)	Morgan, Noguero (6)	1,353
D10	GEORGIA STATE	W	94-70	+24	7-3	Dunn (39)	Blackshear (11)	Morgan (7)	1,727
D16	at Georgia	W	64-53	+11	8-3	Dunn (21)	Morgan (12)	Morgan (8)	3,744
D20	USC UPSTATE	W	81-50	+31	9-3	Augustinaite (14)	Morgan (8)	Dunn (5)	1,244
D29	at Florida State	L	95-80	-15	9-4	Dunn (24)	Augustinaite (7)	Blackshear, Dunn (4)	1,613
<u>J</u> 4	VIRGINIA	W	63-60	+3	10-4	Dunn (24)	Morgan (12)	Noguero (3)	1,237
<u>J</u> 7	at Pitt	W	68-58	+10	11-4	Dunn (26)	Morgan (12)	Morgan (8)	1,653
<u>J11</u>	CLEMSON	W	70-62	+8	12-4	Dunn (19)	Blackshear (10)	Johnson, Dunn (7)	1,319
<u>J</u> 14	at Duke	L	84-46	-38	12-5	Dunn (14)	Noguero (5)	Dunn (4)	2,362



2023-24 GEORGIA TECH STATISTICS



2023-24 Georgia Tech Women's Basketball **Combined Team Statistics** All games

Page 1/1 as of Jan 14, 2024

Game Records					Score by Periods						
Record	Overall	Home	Away	Neutral	Team	1st	2nd	3rd	4th	ОТ	тот
ALL GAMES	12-5	8-1	3-3	1-1	Georgia Tech	298	284	335	293	0	1210
CONFERENCE	3-2	2-0	1-2	0-0						0	
NON-CONFERENCE	9-3	6-1	2-1	1-1	Opponents	238	228	331	277	0	1074

lea	m Box Score				1		1															
No	Player				Tota		3-Poi	nt	F-Thre	ow		Rebo	ounds	5								
140.	riayei	GP-GS	MIN	AVG	FG-FGA	FG%	3FG-3FGA	3FG%	FT-FTA	FT%	OFF	DEF	тот	AVG	PF	DQ	Α	то	BLK	STL	PTS	AVG
25	DUNN, Kara	14-10	382:24	27.3	86-176	.489	18-53	.340	40-53	.755	25	22	47	3.4	28	0	21	29	4	14	230	16.4
5	MORGAN, Tonie	17-17	492:12	29.0	91-196	.464	9-25	.360	50-81	.617	25	101	126	7.4	35	0	85	66	4	24	241	14.2
13	BLACKSHEAR, Kayla	17-17	544:11	32.0	84-177	.475	2-6	.333	41-62	.661	52	63	115	6.8	39	1	29	26	8	21	211	12.4
23	AUGUSTINAITE, Rusne	17-15	521:11	30.7	73-199	.367	41-112	.366	15-23	.652	5	68	73	4.3	23	0	31	27	3	5	202	11.9
22	NOGUERO, Ines	16-16	465:50	29.1	43-107	.402	17-60	.283	11-13	.846	10	75	85	5.3	37	0	39	24	2	20	114	7.1
32	THOMAS-HARRIS, D'Asia	14-0	129:08	9.2	24-42	.571	0-1	.000	21-31	.677	15	37	52	3.7	11	0	5	13	4	6	69	4.9
20	TERMIS, Ariadna	14-0	137:29	9.8	16-28	.571	4-7	.571	3-4	.750	6	17	23	1.6	9	0	7	9	0	2	39	2.8
11	WONE ARANAZ, Aixa	16-10	280:55	17.6	17-42	.405	1-3	.333	0-0	.000	16	20	36	2.3	30	0	19	9	0	5	35	2.2
21	JOHNSON, Sydney	17-0	272:17	16.0	12-56	.214	6-28	.214	4-6	.667	5	24	29	1.7	19	0	35	12	3	7	34	2.0
15	CARTER, Avyonce	11-0	104:48	9.5	8-27	.296	2-11	.182	3-4	.750	3	14	17	1.5	10	0	5	3	0	6	21	1.9
1	WILSON, Caitlyn	5-0	17:35	3.5	2-9	.222	2-9	.222	0-0	.000	0	2	2	0.4	1	0	0	1	1	1	6	1.2
12	BEDIAKO, Jada	8-0	48:51	6.1	3-5	.600	0-0	.000	2-4	.500	3	8	11	1.4	8	0	1	3	2	1	8	1.0
4	CLARK, Anisa	2-0	03:11	1.6	0-1	.000	0-1	.000	0-0	.000	0	0	0	0.0	0	0	0	0	0	0	0	0.0
Теа	m										30	36	66					4				
Tot	al	17	3400		459-1065	.431	102-316	.323	190-281	.676	195	487	682	40.1	250	1	277	226	31	112	1210	71.2
Op	ponents	17	3400		408-1065	.383	105-327	.321	153-230	.665	178	442	620	36.5	263	5	225	247	66	112	1074	63.2

Team Statistics

Team Results

i cum otatistics			I culli Results				
	GATECH	OPP	Date	Opponent		Score	Att.
Scoring	1210	1074	11/06/2023	Coastal Carolina	W	83-53	4963
Points per game	71.2	63.2	11/11/2023	Furman	W	91-56	1538
Scoring margin	+8.0	-	11/16/2023	at Rice	w	78-75	1088
Field goals-att	459-1065	408-1065	11/19/2023	Kennesaw St.	W	77-38	1957
Field goal pct	.431	.383	11/23/2023	vs Creighton	L	46-57	137
3 point fg-att	102-316	105-327	11/24/2023	vs New Mexico	W	66-55	150
3-point FG pct	.323	.321	11/29/2023	Florida	L	58-68	1387
3-pt FG made per game	6.0	6.2	12/02/2023	at Nebraska	L	72-80	4578
Free throws-att	190-281	153-230	12/05/2023	Mercer	W	73-60	1353
Free throw pct	.676	.665	12/10/2023	Georgia St.	W	94-70	1727
F-Throws made per game	11.2	9.0	12/16/2023	at Georgia	W	64-53	3744
Rebounds	682	620	12/20/2023	USC Upstate	W	81-50	1244
Rebounds per game	40.1	36.5	12/29/2023	at Florida St.	L	80-95	1613
Rebounding margin	+3.6	-	01/04/2024	Virginia	W	63-60	1237
Assists	277	225	01/07/2024	at Pittsburgh	W	68-58	1653
Assists per game	16.3	13.2	01/11/2024	Clemson	W	70-62	1319
Turnovers	226	247	01/14/2024	at Duke	L	46-84	2362
Turnovers per game	13.3	14.5					
Turnover margin	+1.2	-					
Assist/turnover ratio	1.2	0.9					
Steals	112	112					
Steals per game	6.6	6.6					
Blocks	31	66					
Blocks per game	1.8	3.9					
Winning streak	0	-					
Home win streak	5	-					
Attendance	16725	15038					
Home games-Avg/Game	9-1858	6-2506					
Neutral site-Avg/Game	-	2-144					

2023-24 GEORGIA TECH CONFERENCE STATISTICS



(Gii

2023-24 Georgia Tech Women's Basketball Combined Team Statistics In Conference games

Page 1/1 as of Jan 14, 2024

Game Records					Score by Periods						
Record	Overall	Home	Away	Neutral	Team	1st	2nd	3rd	4th	ОТ	тот
ALL GAMES	3-2	2-0	1-2	0-0	Georgia Tech	84	76	86	81	0	327
CONFERENCE	3-2	2-0	1-2	0-0	Georgia Tech					0	
NON-CONFERENCE	0-0	0-0	0-0	0-0	Opponents	73	77	117	92	0	359

Теа	m Box Score																					
No	Player				Tota	I	3-Poir	nt	F-Th	row		Rebo	ounds	5								
NO.	Player	GP-GS	MIN	AVG	FG-FGA	FG%	3FG-3FGA	3FG%	FT-FTA	FT%	OFF	DEF	тот	AVG	PF	DQ	Α	то	BLK	STL	PTS	AVG
25	DUNN, Kara	5-5	167:51	33.6	39-74	.527	7-20	.350	22-26	.846	10	10	20	4.0	11	0	10	15	1	8	107	21.4
5	MORGAN, Tonie	5-5	138:03	27.6	20-49	.408	3-3	1.000	25-35	.714	7	31	38	7.6	10	0	19	17	1	5	68	13.6
13	BLACKSHEAR, Kayla	5-5	171:43	34.3	24-54	.444	2-3	.667	3-9	.333	14	18	32	6.4	15	0	11	5	4	5	53	10.6
23	AUGUSTINAITE, Rusne	5-5	159:26	31.9	17-64	.266	11-38	.289	6-11	.545	1	20	21	4.2	9	0	10	11	1	2	51	10.2
22	NOGUERO, Ines	4-4	126:32	31.6	9-20	.450	5-11	.455	0-0	.000	1	18	19	4.8	9	0	9	9	0	5	23	5.8
20	TERMIS, Ariadna	4-0	39:23	9.8	5-11	.455	2-4	.500	0-0	.000	3	6	9	2.3	0	0	2	2	0	0	12	3.0
21	JOHNSON, Sydney	5-0	85:54	17.2	3-15	.200	1-8	.125	0-2	.000	2	3	5	1.0	5	0	10	3	0	4	7	1.4
32	THOMAS-HARRIS, D'Asia	3-0	19:24	6.5	1-3	.333	0-0	.000	0-2	.000	2	6	8	2.7	1	0	0	0	0	0	2	0.7
15	CARTER, Avyonce	4-0	19:38	4.9	1-8	.125	0-0	.000	0-0	.000	1	4	5	1.3	1	0	0	1	0	1	2	0.5
11	WONE ARANAZ, Aixa	5-1	68:10	13.6	1-7	.143	0-1	.000	0-0	.000	3	3	6	1.2	6	0	1	1	0	0	2	0.4
12	BEDIAKO, Jada	1-0	03:57	4.0	0-0	.000	0-0	.000	0-0	.000	0	0	0	0.0	0	0	0	0	0	0	0	0.0
Теа	am										4	10	14					1				
Tot	tal	5	1000		120-305	.393	31-88	.352	56-85	.659	48	129	177	35.4	67	0	72	65	7	30	327	65.4
Ор	ponents	5	1000		138-324	.426	38-108	.352	45-60	.750	55	145	200	40.0	77	1	80	70	35	37	359	71.8

Team Statistics

GATECH OPP 327 359 Scoring Points per game 65.4 71.8 Scoring margin -6.4 138-324 Field goals-att 120-305 Field goal pct .393 .426 38-108 3 point fg-att 31-88 3-point FG pct .352 .352 3-pt FG made per game 6.2 7.6 Free throws-att 56-85 45-60 Free throw pct .659 .750 F-Throws made per game 11.2 9.0 Rebounds 177 200 40.0 Rebounds per game 35.4 Rebounding margin -4.6 Assists 72 80 14.4 16.0 Assists per game 65 70 Turnovers 13.0 14.0 Turnovers per game Turnover margin +1.0 Assist/turnover ratio 1.1 1.1 Steals 30 37 Steals per game 6.0 7.4 35 Blocks 7 Blocks per game 1.4 7.0 Winning streak 0 . Home win streak 2 5628 2556 Attendance Home games-Avg/Game 2-1278 3-1876 Neutral site-Avg/Game 0-0

Team Results

	Date	Opponent		Score	Att.
	12/29/2023	at Florida St.	L	80-95	1613
	01/04/2024	Virginia	W	63-60	1237
	01/07/2024	at Pittsburgh	W	68-58	1653
1	01/11/2024	Clemson	W	70-62	1319
	01/14/2024	at Duke	L	46-84	2362





HEAD COACH NELL FORTNER

5th Season • Texas '82

Nell Fortner was named the sixth head coach of Georgia Tech women's basketball on April 9, 2019. One of the most successful coaches in women's basketball history, Fortner has compiled a 388-240 (.615) record as a head coach at the collegiate, professional and international levels. She has led teams to Big Ten (Purdue – 1997) and Southeastern Conference (Auburn – 2009) championships and, perhaps most notably, coached the United States national team to three international titles from 1997-2000, including the gold medal at the 2000 Summer Olympics in Sydney, Australia. Fortner is the winningest coach in the history of the USA women's basketball national team, having compiled a 101-14 (.878) record. In addition to the 2000 Olympics championship, she also led the team to the gold medal at the 1998 World Championship in Berlin, Germany and the 1998 William Jones Cup in Taipei, Taiwan. At the collegiate level, Fortner has 13 seasons of experience as a head coach – one at Purdue (1996-97), eight at Auburn (2004-12) and four at Georgia Tech (2019-22) – and has compiled a 245-170 (.585) overall record in the college ranks.

Overall with Indiana Fever

THE FORTNER FILE

PERSON	AL			
Education	Texas, 1982 (I	-	cuation); Master's of Education;)
COACHING 1983-86 1986-87 1987-90 1990-95 1995-96 1996-97 1997-2000 2000-03 2004-12 2019-Present	EXPERIENCE Head Coach, I Graduate Assis Assistant Coac Assistant Coac Head Coach, I Head Coach, I Head Coach, I Head Coach, I Head Coach, I	stant, Steph ch, Stephen ch, Louisian ch, U.S. Nati Purdue J.S. Nationa General Mar Auburn	en F. Austin F. Austin a Tech onal Team I Team lager, Indiana Fever	
COLLEG	E COACHIN	G RECO	ORD	
SEASON 1987-88 1988-89 1989-90 1990-91 1991-92 1992-93 1993-94 1994-95 1996-97 2004-05 2005-06 2006-07 2007-08 2008-09 2009-10 2011 10	SCHOOL Stephen F. Austin Stephen F. Austin Stephen F. Austin Louisiana Tech Louisiana Tech Louisiana Tech Louisiana Tech Purdue Auburn Auburn Auburn Auburn Auburn Auburn Auburn Auburn Auburn Auburn Auburn	RECORD 29-5 30-4 28-3 18-12 20-10 26-6 31-4 28-5 17-11 16-13 14-15 21-13 20-12 30-4 15-16 16-16 16-16	ACC FINISI -	H POSTSEASON NCAA Tourn. 2nd rd. NCAA Tourn. 2nd rd. NCAA Tourn. 2nd rd. NCAA Tourn. 1st rd. NCAA Tourn. 1st rd. NCAA Tourn. Runners-Up NCAA Tourn. Runners-Up NCAA Tourn. Sweet 16 NCAA Tourn. 2nd rd. WNIT Quarterfinals NCAA Tournament NCAA Tourn. 2nd rd. WNIT 2nd rd.
2011-12 2019-20 2020-21 2021-22 2022-23 2023-24 Bold = Head	Auburn Georgia Tech Georgia Tech Georgia Tech Georgia Tech Georgia Tech Coach	13-17 20-11 17-9 21-11 13-17 12-5	 7th 3rd 6th 14th	Canceled due to Covid NCAA Tourn. NCAA Tourn.
	H (13 SEASONS) COACH (8 SEASO SEASONS Stephen F. Austin (Louisiana Tech (5 s	3 seasons)	245-170 (.585) 210-49 (.811) 455-219 (.674) 87-12 (.879) 123-37 (.769)	

17-11 (.607) 145-106 (.578)

83-53 (.597)

Purdue (1 season)

Auburn (8 seasons) Georgia Tech (4 seasons)

FORTNER PROFESSIONAL COACHING

PROFESSIONAL COACHING EXPERIENCE

SEASON	RECORD	
1997-2000	USA Basketball	101-14
2001	Indiana Fever	10-22
2002	16-16	
2003	Indiana Fever	16-18
Overall with U.S.	101-14 (.878)	

USA WOMEN'S BASKETBALL TOURNAMENT MEDALS

42-56 (.429)

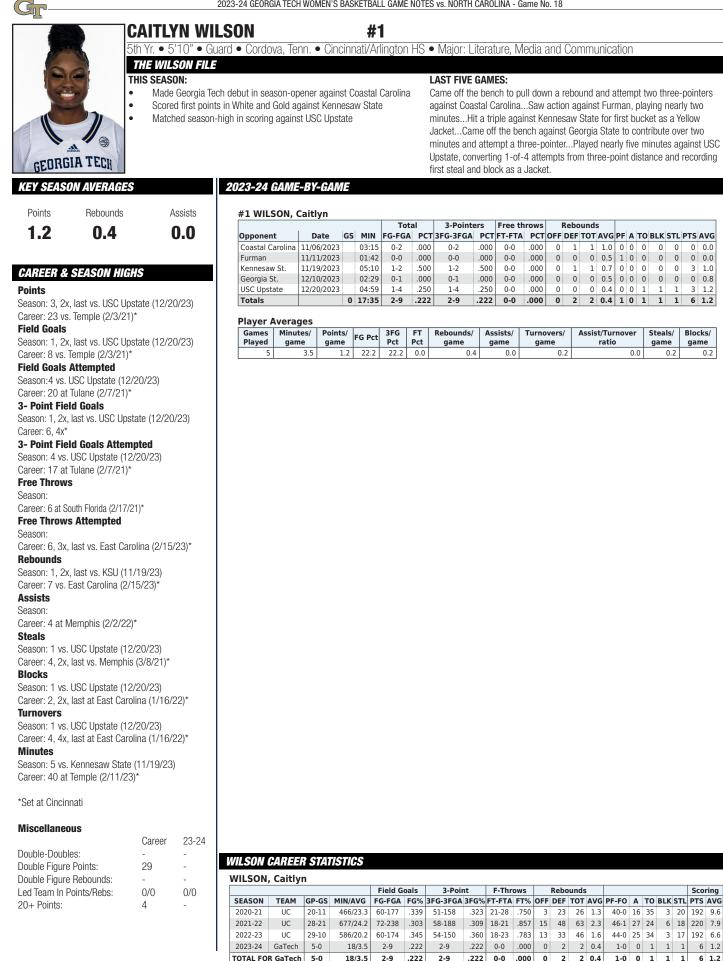
Tournament	Record	Place
2000 Olympic Games	8-0	Gold
1999 Pan American Games	4-3	Bronze
1998 FIBA World Championship	9-0	Gold
1998 R. William Jones Cup	5-0	Gold

FORTNER HEAD COACHING EXPERIENCE

1996-97	Purdue (17-11, 12-4 Big Ten - Big Ten regular-season champion, NCAA
	Tournament)
1997-2000	U.S. National Team (101-14)
2001	Indiana Fever (10-22)
2002	Indiana Fever (16-16)
2003	Indiana Fever (16-18)
2004-05	Auburn (16-13, 6-8 SEC)
2005-06	Auburn (14-15, 4-10 SEC)
2006-07	Auburn (21-13, 6-8 SEC)
2007-08	Auburn (20-12, 7-7 SEC - NCAA Tournament)
2008-09	Auburn (30-4, 12-2 SEC - SEC regular-season champion, NCAA
	Tournament)
2009-10	Auburn (15-16, 5-11 SEC)
2010-11	Auburn (16-16, 8-8 SEC - WNIT)
2011-12	Auburn (13-17, 5-11 SEC - WNIT)
2019-20	Georgia Tech (20-11, 10-8 ACC)
2020-21	Georgia Tech (17-9, 12-6 ACC - NCAA Tournament)
2021-22	Georgia Tech (21-11, 11-7 ACC - NCAA Tournament)
2022-23	Georgia Tech (13-17, 4-14 ACC)
2023-24	Georgia Tech (12-5)

Overall at Purdue	17-11 (.607)
Overall with U.S. national team	101-14 (.878)
Overall with Indiana Fever	42-56 (429)
Overall at Auburn	145-106 (.578)
Overall as a college head coach	245-170 (.585)
Overall as a head coach	388-240 (.615)

2023-24 GEORGIA TECH WOMEN'S BASKETBALL GAME NOTES vs. NORTH CAROLINA - Game No. 18




82-42 1746/21.3 194-598 .324 165-505 .327 57-72 .792 31 106 137 1.7 131-1 68 94 13 56 610 7.4

TOTAL

#4





enior •	5'7" •	Guard •	McDonough,	Ga. •	Union Grove	• Major:	Psychology

THE CLARK FILE

Took the floor in the season-opener against Coastal Carolina Came off the bench against USC Upstate

LAST FIVE GAMES:

Saw game action against Coastal Carolina, logging 1:24 of playing time...Played nearly two minutes against USC Upstate and attempted a three-pointer.

2023-24 GAME-BY-GAME KEY SEASON AVERAGES Points Rebounds Assists #4 CLARK, Anisa Total 3-Pointers Free throws Rebounds 0.0 0.0 0.0 GS MIN FG-FGA PCT 3FG-3FGA PCT FT-FTA PCT OFF DEF TOT AVG PF A TO BLK STL PTS AVG Opponent Date Coastal Carolina 11/06/2023 01:24 0-0 .000 0-0 .000 0-0 .000 0 0 0 0.0 0 0 0 0 0 0 0.0 USC Upstate 12/20/2023 01:47 0-1 .000 0-1 .000 0-0 .000 0 0 0 0.0 0 0 0 0 0 0 0.0 Totals 0 03:11 0-1 .000 0-1 .000 0-0 .000 0 0 0 0.0 0 0 0 0 0 0 0.0 **CAREER & SEASON HIGHS Points Player Averages** Minutes/ Season: Games Points/ FG 3FG FT Rebounds/ Assists/ Turnovers/ Assist/Turnover Steals/ Blocks/ game Played game game Pct Pct Pct game game ratio game game Career: 3 at Wake Forest (1/21/21) 2 1.6 0.0 0.0 0.0 0.0 0.0 0.0 0.0 0.0 0.0 0.0 **Field Goals** Season: Career: 1 at Wake Forest (1/21/21) **Field Goals Attempted** Season: 1 vs. USC Upstate (12/20/23) Career: 2 vs. Boston U. (12/21/21) **3- Point Field Goals** Season: Career: 2 vs. Boston U. (12/21/21) **3- Point Field Goals Attempted** Season: 1 vs. USC Upstate (12/20/23) Career: 2 vs. Boston U. (12/21/21) **Free Throws** Season: Career: **Free Throws Attempted** Season: Career: Rebounds Season: Career: Assists Season: Career: **Steals** Season: Career: Blocks Season: Career: Turnovers Season: Career: Minutes Season: 1, 2x, last vs. USC Upstate (12/20/23) Career: 1, 3x, last vs. USC Upstate (12/20/23) Miscellaneous Career 23-24

Double-Doubles:	-	-	
Double Figure Points:	-	-	GLA
Double Figure Rebounds:	-	-	GLA
Led Team In Points/Rebs:	-	-	CLA

20+ Points:

RK CAREER STATISTICS

CLARK, Anisa **Field Goals** 3-Point F-Throws Rebounds Scoring SEASON TEAM GP-GS MIN/AVG G-FGA FG% 3FG-3FGA 3FG% FT-FTA FT% OFF DEF TOT AVG PF-FO A TO BLK STL PTS AVG 2020-21 GaTech 3-0 4/1.2 1-1 1.000 1-1 1.000 0-0 .000 0 0 0 0.0 1-0 0 0 0 0 3 1.0 2021-22 GaTech 3-0 4/1.4 0-3 .000 0-3 .000 0-0 .000 0 0 0.0 0-0 0 0 0 0 0 0.0 2022-23 GaTech 2-0 000 000 0-0 000 0 0.0 0 0 0 2/1 1 0-2 0-1 0 0 0-0 0 0 0 0 2023-24 GaTech 2-0 3/1.6 0-1 .000 0-1 .000 0-0 .000 0 0 0 0.0 0-0 0 0 0 0 0.0 TOTAL 10-0 13/1.3 1-7 .143 1-6 .167 0-0 .000 0 0 0 0.0 1-0 0 0 0 0 3 0.3

2023-24 GEORGIA TECH WOMEN'S BASKETBALL GAME NOTES vs. NORTH CAROLINA - Game No. 18

	TONIE	MOD			#E										
		MOR(re • 5'9" •	GAN ● Guard ● Tallal	hassee, Fla. •	#5 Florida Stat	e Unive	rsity Sch	ools • Ma	ajor: Bu	siness	Admi	nistrati	on		
	THE MO	RGAN FILI							,		400 C C C				
	Playe caree	s 15 games d 27 minute er-high offen	scoring in double es in season-open sively with 20 poi	ner against Coast ints	al Carolina, so	coring	Chipped in Notched to points and	E GAMES: n 13 points hird double d team-high	-double 12 rebo	of the sounds	eason Notche	in win a ed seco	igainst \ nd straig	/irginia v ght doub	vith 18 le-doubl
	Led T	ech in rebou	high at Nebraska v unding in eight ga sts in 13 outings, a	imes	niah 5,3 per a		assistsE	5 points ar Dished out s five field go	seven as	sists in	win ag	ainst Cl	emson a	and finis	hed with
GEORGIA TECH				averaging team i	ligh 0.0 por g			digits for jus							
EY SEASON AVERAGE	:S		2023-24 GA	ME-BY-GAM	Ξ										
Points Rebounds		Assists	#5 MORG	AN, Tonie		Total	3-Point	ers Free	throws	Reb	ounds				
14.2 7.4		5.0	Opponent Coastal Carol	Date 69	5 MIN FG-F	GA PCT	3FG-3FGA 1-4				тот	AVG PF 7.0 4	A TO I	BLK STL 0 3	PTS AVG
	0110		Furman at Rice	11/11/2023 * 11/16/2023 *	23:59 9-1 26:14 5-1		0-2 1-1	.000 1-1 1.000 2-4	1.000 .500	1 8 1 3		8.0 0 6.7 3	7 1 5 5	1 1 0 0	19 19.5 13 17.3
AREER & SEASON HI oints	5HS		Kennesaw St. vs Creighton	11/23/2023 *	26:56 5- 33:36 4-1	.235	1-1 1-5	1.000 4-8 .200 3-4	.500 .750	0 2 2 7	9	5.5 4 6.2 1	6 1 3 7	0 1 2 1	15 16.8 12 15.8
eason: 20, 2x, last at Nebra	aska (12/2/2	3)	vs New Mexic Florida	to 11/24/2023 * 11/29/2023 *	35:05 5-1 32:36 9-1	.500	0-2 0-0	.000 3-3 .000 0-3	1.000 .000	4 8 2 5	5 7	7.1 1	3 3 4 5	0 1 0 0	13 15.3 18 15.7
areer: 20, 2x, last at Nebra i eld Goals	ska (12/2/23	3)	at Nebraska Mercer	12/02/2023 * 12/05/2023 *	33:06 9-1 32:34 4-	8 .500	1-2 0-1	.500 1-2 .000 1-4	.500 .250	1 4 0 4	4	6.9 2 6.6 2	6 5 6 3	0 1 0 5	20 16.3 9 15.4
eason: 9, 3x, last at Nebras	ka (12/2/23))	Georgia St. at Georgia	12/10/2023 * 12/16/2023 *	23:30 3- 36:24 4-1	.308	1-1 0-2	1.000 3-5 .000 3-3	.600 1.000	2 7 2 10	12	6.8 0 7.3 2	7 3 8 7	0 2 0 1	10 14. 11 14.
areer: 9, 3x, last at Nebrasl eld Goals Attempted	ka (12/2/23)		USC Upstate at Florida St.	12/20/2023 * 12/29/2023 *	22:53 6- 24:53 4-	-	0-1 1-1	.000 1-4 1.000 4-8	.250 .500	2 6 0 6		7.3 2 7.2 3	4 4 2 2	0 3 0 1	13 14. 13 14.
eason: 18 vs. Florida (11/2			Virginia at Pittsburgh	01/04/2024 *		.286	0-0 1-1	.000 10-15 1.000 4-4		5 7 2 10	12	7.6 1	1 3 8 6	1 1 0 3	18 14. 15 14.
areer: 18 vs. Florida (11/29 - Point Field Goals	9/23)		Clemson at Duke	01/11/2024 * 01/14/2024 *	28:51 5-1	.417	1-1 0-0	1.000 5-5 .000 2-3	1.000	0 6	6 6	7.8 2 7.4 3	7 2	0 0 0 0	16 14. 6 14.
eason: 1, 9x, last vs. Clemso	on (1/11/24)		Totals		7 492:12 91-1		9-25	.360 50-8				7.4 35			241 14.2
areer: 2 at Miami (2/5/23)	mated		Player Av			-									
 Point Field Goals Atte eason: 5 vs. Creighton (11/ 			Played	Minutes/ Points game game	PG PCT PC	t FIPC	game	gamo	e g	novers/ Jame		ist/Turn ratio		Steals/ game	Blocks/ game
areer: 5 vs. Creighton (11/2	23/23)		17	29.0 14	.2 46.4 36	5.0 61.7		7.4	5.0	3.9)		1.3	1.4	0.2
ree Throws eason: 10 vs. Virginia (1/4/	24)														
areer: 10 vs. Virginia (1/4/2	,														
ree Throws Attempted eason: 15 vs. Virginia (1/4/	24)														
areer: 15 vs. Virginia (1/4/2															
ebounds eason: 12, 4x, last at Pitt (1	/7/24)														
areer: 15 vs. Syracuse (1/1															
ssists eason: 8, 2x, last at Pitt (1/	7/24)														
areer: 12 vs. Clemson (1/3															
teals eason: 5 vs. Mercer (12/5/:	23)														
areer: 5 vs. Mercer (12/5/2	,														
locks eason: 2 vs. Creighton (11/	03/03)														
areer: 2 vs. Creighton (11/2															
urnovers eason: 7, 2x, last at Georgi	a (12/16/23)														
areer: 7, 3x, last at Georgia linutes															
eason: 36 at Georgia (12/1 areer: 40 vs. Clemson (1/3															
liscellaneous	Career	23-24													
ouble-Doubles:	8	4 15													
ouble Figure Points: ouble Figure Rebounds:	31 7	15 4													
ed Team In Points/Rebs:	5/20	1/8	MORGAN CA	AREER STATIS	STICS										
0+ Points:	2	2	MORGAN, T												
				M GP-GS MIN/AV	Field Goa		3-Point 3FGA 3FG%	F-Throw		Reboun		DE EO	A TO	BLK STI	Scorin
			JEASON TEAN	- GF-GS MIN/AV	U FU-FUA P	J /0 5FG-	JE GA SEG%	I AIT-FIA	1 70 UFF	DEF 10	AVG	FT-FU	A 10	DEK SI	FIS A
			2022-23 GaTec 2023-24 GaTec			409 8- 464 9-				129 16 101 12	1	65-0 35-0	114 99 85 66	1 1	293 9 241 14



AIXA WONE ARANAZ #11 5th Yr. • 6'3" • Forward • Pamplona, Spain • Ohio State/IES Joaquim Blume • Major: Psychology THE WONE ARANAZ FILE THIS SEASON: LAST FIVE GAMES:

- Earned the start in the season-opener against Coastal Carolina, playing 19 minutes
- Played 14 minutes in start against Furman, scoring first points of the season
- Hit first three-pointer at Georgia Tech in Cancun Challenge

Scored season-high five points and four rebounds against New Mexico, along with two assists, hitting her first three-pointer at GT...Added four points at Nebraska, hitting a pair of field goals, and dishing out three assists and a steal... Scored season-high six points against Mercer, connecting on a trio of field goals...Added season-high eight points against USC Upstate...Pulled down an offensive board and converted in win against Clemson.

EORGIA TECH KEY SEASON AVERAGES

CAREER & SEASON HIGHS

Season: 8 vs. USC Upstate (12/20/23) Career: 12 vs. Ohio (11/17/19)*

Season: 4 vs. USC Upstate (12/20/23) Career: 5, 2x, last at Wake Forest (1/8/23)

Season: 1 vs. New Mexico (11/24/23)

Career: 1, 3x, last vs. New Mexico (11/24/23) **3- Point Field Goals Attempted** Season: 1, 3x, last at Florida State (12/29/23) Career: 2, 4x, last vs. Georgia (11/29/20)

Field Goals Attempted Season: 7 vs. USC Upstate (12/20/23) Career: 10 vs. USF (11/25/22) **3- Point Field Goals**

Points Assists Rebounds 2.2 2.3

1.2

#11 WONE ARANAZ, Aixa

2023-24 GAME-BY-GAME

				Tot	al	3-Point	ers	Free th	rows		Rebo	unds	5							
Opponent	Date	GS	MIN	FG-FGA	PCT	3FG-3FGA	PCT	FT-FTA	PCT	OFF	DEF	тот	AVG	PF	Α	то	BLK	STL	PTS	AVG
Coastal Carolina	11/06/2023	*	19:44	0-2	.000	0-1	.000	0-0	.000	0	3	3	3.0	3	3	0	0	0	0	0.0
Furman	11/11/2023	*	14:13	2-2	1.000	0-0	.000	0-0	.000	0	3	3	3.0	2	1	0	0	0	4	2.0
at Rice	11/16/2023	*	12:34	0-4	.000	0-0	.000	0-0	.000	1	1	2	2.7	2	1	1	0	1	0	1.3
Kennesaw St.	11/19/2023	*	19:56	1-2	.500	0-0	.000	0-0	.000	2	2	4	3.0	2	2	0	0	0	2	1.5
vs Creighton	11/23/2023	*	23:40	0-2	.000	0-0	.000	0-0	.000	2	3	5	3.4	1	2	1	0	2	0	1.2
vs New Mexico	11/24/2023	*	27:36	2-3	.667	1-1	1.000	0-0	.000	1	3	4	3.5	3	2	2	0	0	5	1.8
Florida	11/29/2023	*	20:34	1-3	.333	0-0	.000	0-0	.000	1	0	1	3.1	3	2	1	0	0	2	1.9
at Nebraska	12/02/2023	*	19:27	2-2	1.000	0-0	.000	0-0	.000	1	0	1	2.9	4	3	1	0	1	4	2.1
Mercer	12/05/2023	*	23:54	3-4	.750	0-0	.000	0-0	.000	1	1	2	2.8	1	0	2	0	0	6	2.6
at Georgia	12/16/2023		16:21	1-4	.250	0-0	.000	0-0	.000	1	1	2	2.7	3	1	0	0	0	2	2.5
USC Upstate	12/20/2023		14:47	4-7	.571	0-0	.000	0-0	.000	3	0	3	2.7	0	1	0	0	1	8	3.0
at Florida St.	12/29/2023	*	15:56	0-3	.000	0-1	.000	0-0	.000	2	1	3	2.8	3	1	1	0	0	0	2.8
Virginia	01/04/2024		08:30	0-0	.000	0-0	.000	0-0	.000	0	1	1	2.6	1	0	0	0	0	0	2.5
at Pittsburgh	01/07/2024		17:06	0-2	.000	0-0	.000	0-0	.000	0	1	1	2.5	0	0	0	0	0	0	2.4
Clemson	01/11/2024		20:46	1-2	.500	0-0	.000	0-0	.000	1	0	1	2.4	1	0	0	0	0	2	2.3
at Duke	01/14/2024		05:52	0-0	.000	0-0	.000	0-0	.000	0	0	0	2.3	1	0	0	0	0	0	2.2
Totals		10	280:55	17-42	.405	1-3	.333	0-0	.000	16	20	36	2.3	30	19	9	0	5	35	2.2

Player Averages

Games Played	Minutes/ game	Points/ game	FG Pct	3FG Pct	FT Pct	Rebounds/ game	Assists/ game	Turnovers/ game	Assist/Turnover ratio	Steals/ game	Blocks/ game
16	17.6	2.2	40.5	33.3	0.0	2.3	1.2	0.6	2.1	0.3	0.0



Points

Field Goals

Career: 3 vs. Georgia (11/29/20)

Free Throws Attempted

Season:

Career: 4, 2x, last vs. Georgia (11/29/20) Rebounds

Season: 5 vs. Creighton (11/23/23) Career: 9 at Notre Dame (2/23/23)

Assists

Season: 3, 2x, last at Nebraska (12/2/23) Career: 3. 6x. last at Nebraska (12/2/23)

Steals

Season: 2 vs. Creighton (11/23/23) Career: 2, 4x, last vs. Creighton (11/23/23)

Blocks Season:

Career: 2 vs. Florida State (1/1/23)

Turnovers

Season: 2, 2x, last vs. Mercer (12/5/23) Career: 4 at Sacramento St. (12/17/19)*

Minutes

Season: 27 vs. New Mexico (11/24/23) Career: 34 vs. USF (11/25/22)

Miscellaneous

MISCENdIEUUS		
	Career	23-24
Double-Doubles:	-	-
Double Figure Points:	2	-
Double Figure Rebounds:	-	-
Led Team In Points/Rebs:	0/1	-
20+ Points:	-	-

*Career high at Ohio State

WONE ARANAZ CAREER STATISTICS

WONE ARANAZ, Aixa

Field Goals 3-Point F-Throws Rebounds 5															Scoring					
				Field G	oals	3-Poii	nt	F-Thr	ows		Rebo	unds							Sco	ring
SEASON	TEAM	GP-GS	MIN/AVG	FG-FGA	FG%	3FG-3FGA	3FG%	FT-FTA	FT%	OFF	DEF	тот	AVG	PF-FO	Α	то	BLK	STL	PTS	AVO
2019-20	OSU	28-5	255/9.1	17-50	.340	2-16	.125	7-11	.636	15	22	37	1.3	33-1	17	26	1	8	43	1.5
2020-21	GaTech	8-4	150/18.7	8-27	.296	0-2	.000	4-5	.800	9	12	21	2.6	12-0	13	4	1	2	20	2.5
2021-22	GaTech	28-0	190/6.8	9-22	.409	0-1	.000	5-8	.625	13	10	23	0.8	26-0	9	17	3	2	23	0.8
2022-23	GaTech	28-22	545/19.5	38-102	.373	0-2	.000	1-3	.333	33	41	74	2.6	59-0	22	29	6	11	77	2.8
2023-24	GaTech	16-10	281/17.6	17-42	.405	1-3	.333	0-0	.000	16	20	36	2.3	30-0	19	9	0	5	35	2.2
TOTAL FO	R GaTech	80-36	1166/14.6	72-193	.373	1-8	.125	10-16	.625	71	83	154	1.9	127-0	63	59	10	20	155	1.9
тот	AL	108-41	1421/13.2	89-243	.366	3-24	.125	17-27	.630	86	105	191	1.8	160-1	80	85	11	28	198	1.8

2023-24 GEORGIA TECH WOMEN'S BASKETBALL GAME NOTES vs. NORTH CAROLINA - Game No. 18



49/6.1

3-5

.600

0-0

.000 2-4 .500 3

8-0

TOTAL

8 1.0

2 1

8-0 1 3

8 11 1.4



																		C
	K	AYLA BLA	CKSHE	AR			#13											
10		$ior \bullet 6'1" \bullet Fc$			a • Alah	-		and P	ren • M	aior [,] Bus	siness	Adminis	stration					
16		HE BLACKSHE		100,110	1 / 11010		to riigilit		100 101	ajor: Da	0000		Judion					
12		S SEASON:							LAST FIV	E GAME	S:							
	•		es scoring in do						Added six									
	•		ames with 20-						Logged 2									
		Scored career- Led team offer				rolina			finished v in ACC wi									
		Led Jackets in	,		3011				at PittP		0							
adide	as •	Logged first do	ouble-double of	the seas					rebounds									
GZORGU		Recorded seco	ond double-dou			ů	inst Clem	son										
KEY SEAS	ON AVERAGES		2023-24	i gami	E-BY-GA	ME												
Points	Rebounds	Steals	#13 BL	АСКЅН	EAR, Kay	/la												
12.4	6.8	1.2	Opponer	nt	Date	S MIN	Tota FG-FGA		3-Pointer FG-3FGA	rs Free PCT FT-F1	throws		ounds TOT AVC	F A	то в	LK STL	PTS AV	VG
			Coastal C Furman			* 34:32 * 26:49		.750 .444	0-1 0-0	.000 6-7 .000 6-7						1 2 0 1	24 24 14 19	
CARFFR &	SEASON HIGHS	-	at Rice	1	1/16/2023	* 39:07	9-17	.529	0-1	.000 3-7	.429	5 4	9 7.0	2 1	L 2	0 3	21 19	9.7
Points			Kennesa vs Creigh		-,,	* 26:57 * 31:14		.667 .714		.000 4-4 .000 4-5						1 2 0 2	16 18 14 17	
	s. Coastal Carolina (11/6/23)	vs New M Florida		1/24/2023 1/29/2023	* 33:00 * 40:00		.444		.000 6-6 .000 2-4	1.000		1 1			0 0 0 1	14 17 8 15	
	s. Coastal Carolina (1		at Nebra	ka 1	2/02/2023	* 32:52	3-9	.333	0-0	.000 0-2	.000	1 6	7 7.3	2 1	L 2	0 0	6 14	4.6
ield Goals			Mercer Georgia			* 26:34 * 31:52		.583		.000 0-0 .000 4-4						0 1 1 1	14 14 10 14	
	t Florida State (12/2		at Georg	a 1	2/16/2023	* 31:04	4-12	.333	0-0	.000 3-4	.750	3 3	6 7.2	3 () 1	0 1	11 13	3.8
	orida State (12/29/23 Attempted	3)	USC Upst at Florida		2/20/2023 2/29/2023	* 18:27 * 40:00	1	.750 .556		.000 0-3 .000 2-4						1 2 1 0	6 13 22 13	
	it Florida State (12/2	29/23)	Virginia	0	1/04/2024	* 34:22	2-9	.222	1-1 1	.000 1-4	.250	4 2	6 6.8	4 2	2 1	0 1	6 13	3.3
	Florida State (12/2		at Pittsbu Clemson	0	1/11/2024	* 35:46	6-10	.600	0-0	.000 0-1	.000	3 7	10 7.0	3 1	L 1	1 1 1 2		2.6
- Point Fie			at Duke Totals	0	1/14/2024	* 36:03		.500		.500 0-0 .333 41-6			3 6.8			1 1	9 12 211 12	
	k, last at Duke (1/14					./ J44.11	04-1/7	.475	2-0	.555 41-0	2 .001	JZ 0J	115 0.0	JJ 23	20	0 21	211 12	
	, last at Duke (1/14/ Id Goals Attempt	,	Player Games	Averag Minute		e/	3FG _		Rebounds	/ Assist	c/ Tu	rnovers/	Acciet	/Turnov	or S	teals/	Blocks	c/
	Duke (1/14/24)		Played	gam	e gam	e ^{FG PCI}	Pct	T Pct	game	gam	e	game	r	atio		game	game	e
	Duke (1/14/24)		17	3	2.0 1	2.4 47.5	33.3	66.1	6	.8	1.7	1.5	5		1.1	1.2	0).5
Free Throw		- (11/04/00)																
	k, last vs. New Mexic , last vs. New Mexic	, ,																
	s Attempted	0 (11/24/23)																
	k, last at Rice (11/16/	/23)																
Career: 8 at V	Wake Forest (1/8/23	3)																
Rebounds																		
	0 . 0 (10	(10(00)																
	s. Georgia State (12)																	
Career: 13 at	s. Georgia State (12 Wake Forest (1/8/2																	
Career: 13 at \ssists		:3)																
Career: 13 at Assists Geason:4 at F	Wake Forest (1/8/2	/23)																
Career: 13 at Assists Geason:4 at F Career: 4, 3x, Steals	: Wake Forest (1/8/2 Florida State (12/29/ , last at Florida State	/23)																
Career: 13 at Assists Geason:4 at F Career: 4, 3x, Steals Geason: 3 at 1	: Wake Forest (1/8/2 Florida State (12/29/ , last at Florida State Rice (11/16/23)	/23)																
Career: 13 at Assists Geason:4 at F Career: 4, 3x, Gteals Geason: 3 at 1 Career: 5 vs.	: Wake Forest (1/8/2 Florida State (12/29/ , last at Florida State	/23)																
Career: 13 at Assists Deason:4 at F Career: 4, 3x, Steals Deason: 3 at Deareer: 5 vs. Blocks	: Wake Forest (1/8/2 Florida State (12/29/ , last at Florida State Rice (11/16/23)	(23) (23) (12/29/23)																
Career: 13 at Assists Geason:4 at F Career: 4, 3x, Steals Geason: 3 at I Career: 5 vs. Blocks Geason: 1, 8x Career: 1, 17	: Wake Forest (1/8/2 Florida State (12/29/ , last at Florida State Rice (11/16/23) Clemson (1/30/23)	(12/29/23) (12/29/23) (24)																
Career: 13 at Assists Geason:4 at F Career: 4, 3x, Steals Geason: 3 at 1 Career: 5 vs. Blocks Geason: 1, 8x Career: 1, 17 Furnovers	: Wake Forest (1/8/2 Florida State (12/29/ , last at Florida State Rice (11/16/23) Clemson (1/30/23) k, last at Duke (1/14 x, last at Duke (1/14	(12/29/23) (12/29/23) (24)																
career: 13 at Assists deason:4 at F career: 4, 3x, teals deason: 3 at l career: 5 vs. Blocks deason: 1, 8x career: 1, 17 furnovers deason: 4 vs.	: Wake Forest (1/8/2 Florida State (12/29/ , last at Florida State Rice (11/16/23) Clemson (1/30/23) k, last at Duke (1/14 x, last at Duke (1/14 . Florida (11/29/23)	(12/29/23) (12/29/23) (24)																
career: 13 at Assists deason: 4 at F career: 4, 3x, teals deason: 3 at l career: 5 vs. Blocks deason: 1, 8x career: 1, 17 furnovers deason: 4 vs. career: 4 vs.	: Wake Forest (1/8/2 Florida State (12/29/ , last at Florida State Rice (11/16/23) Clemson (1/30/23) k, last at Duke (1/14 x, last at Duke (1/14	(12/29/23) (12/29/23) (24)																
Career: 13 at Assists Geason: 4 at F Career: 4, 3x, Steals Geason: 3 at 1 Career: 5 vs. Blocks Geason: 1, 8x Gareer: 1, 17 Curnovers Geason: 4 vs. Career: 4 vs. Alinutes Geason: 40, 2	: Wake Forest (1/8/2 Florida State (12/29/ , last at Florida State Rice (11/16/23) Clemson (1/30/23) k, last at Duke (1/14 x, last at Duke (1/14 . Florida (11/29/23) Florida (11/29/23) 2x, last at Florida Sta	(23) (12/29/23) (12/29/23) (12/29/23) (12/29/23)																
career: 13 at Assists eeason: 4 at F career: 4, 3x, teals eeason: 3 at 1 career: 5 vs. Blocks eeason: 1, 8x career: 1, 17 turnovers eeason: 4 vs. career: 4 vs. Ainutes eeason: 40, 2	: Wake Forest (1/8/2 Florida State (12/29/ , last at Florida State Rice (11/16/23) Clemson (1/30/23) k, last at Duke (1/14 x, last at Duke (1/14 . Florida (11/29/23) Florida (11/29/23)	(23) (12/29/23) (12/29/23) (12/29/23) (12/29/23)																
areer: 13 at assists eason: 4 at F areer: 4, 3x, teals eason: 3 at 1 areer: 5 vs. clocks eason: 1, 8x areer: 1, 17 urnovers eason: 4 vs. areer: 4 vs. Ainutes eason: 40, 2 areer: 43 vs	Wake Forest (1/8/2 Florida State (12/29/ , last at Florida State Rice (11/16/23) Clemson (1/30/23) k, last at Duke (1/14 x, last at Duke (1/14 . Florida (11/29/23) Florida (11/29/23) Florida (11/29/23) 2x, last at Florida Sta s. Pitt (2/12/23)	(23) (12/29/23) (12/29/23) (12/29/23) (12/29/23)																
career: 13 at Assists ieason: 4 at F career: 4, 3x, iteals ieason: 3 at 1 career: 5 vs. Blocks ieason: 1, 8x career: 1, 17 furnovers ieason: 4 vs. areer: 4 vs. Alinutes ieason: 40, 2 career: 43 vs Aiscellanee	Wake Forest (1/8/2 Florida State (12/29/ , last at Florida State Rice (11/16/23) Clemson (1/30/23) K, last at Duke (1/14 X, last at Duke (1/14 Florida (11/29/23) Florida (11/29/23) Ex, last at Florida Sta S. Pitt (2/12/23)	 (23) (12/29/23) (24) (4/24) (12/29/23) (24) (24)<td></td><td></td><td></td><td></td><td></td><td></td><td></td><td></td><td></td><td></td><td></td><td></td><td></td><td></td><td></td><td></td>																
career: 13 at Assists ieason:4 at F career: 4, 3x, iteals ieason: 3 at l career: 5 vs. Blocks ieason: 1, 8x career: 1, 17 furnovers ieason: 4 vs. career: 4 vs. Ainutes ieason: 40, 2 career: 43 vs Aiscellaned bouble-Doub	Wake Forest (1/8/2 Florida State (12/29/ , last at Florida State Rice (11/16/23) Clemson (1/30/23) K, last at Duke (1/14 X, last at Duke (1/14 Florida (11/29/23) Florida (11/29/23) Florida (11/29/23) 2x, last at Florida Sta S. Pitt (2/12/23) DUS	 (23) (12/29/23) (12/29/23) (24) (12/29/23) 																
career: 13 at Assists ieason:4 at F career: 4, 3x, iteals ieason: 3 at l career: 5 vs. career: 5 vs. career: 1, 17 iurnovers ieason: 4 vs. career: 4 vs. career: 4 vs. career: 43 vs Aiscellaned bouble-Doub bouble Figure	Wake Forest (1/8/2 Florida State (12/29/ , last at Florida State Rice (11/16/23) Clemson (1/30/23) K, last at Duke (1/14 X, last at Duke (1/14 Florida (11/29/23) Florida (11/29/23) Florida (11/29/23) Ex, last at Florida Sta S. Pitt (2/12/23) DUS les: e Points:	 (23) (12/29/23) (12/29/23) (24) (12/29/23) (24) (12/29/23) (2areer 23-24) (23-24) (23-																
career: 13 at Assists ieason: 4 at F career: 4, 3x, iteals ieason: 3 at f career: 5 vs. Hocks ieason: 1, 8x career: 1, 17 iurnovers ieason: 4 vs. career: 4 vs. Ainutes ieason: 40, 2 career: 43 vs Aiscellaneo Double-Doub Double Figure	Wake Forest (1/8/2 Florida State (12/29/ , last at Florida State Rice (11/16/23) Clemson (1/30/23) K, last at Duke (1/14 X, last at Duke (1/14 Florida (11/29/23) Florida (11/29/23) Florida (11/29/23) 2x, last at Florida Sta s. Pitt (2/12/23) OUS les: e Points: e Rebounds:	 (23) (12/29/23) (12/29/23) (24) (12/29/23) (24) (12/29/23) (24) <	BLACKS	HEAR	GAREER	STATIS	TICS											
Career: 13 at Assists Geason: 4 at F Career: 4, 3x, Steals Geason: 3 at I Career: 5 vs. Hocks Geason: 1, 8x Career: 1, 17 Turnovers Geason: 4 vs. Career: 4 vs. Alinutes Geason: 40, 2 Career: 43 vs Aliscellaneo Double-Doub Double Figure Couble Figure Couble Figure Couble Figure	Wake Forest (1/8/2 Florida State (12/29/ , last at Florida State Rice (11/16/23) Clemson (1/30/23) K, last at Duke (1/14 X, last at Duke (1/14 Florida (11/29/23) Florida (11/29/23) Florida (11/29/23) Sx, last at Florida Sta S. Pitt (2/12/23) DUS Hes: e Points: e Rebounds: Points/Rebs:	 (23) (12/29/23) (12/29/23) (24) (12/29/23) (24) (12/29/23) (2areer 23-24) (23-24) (23-				STATIS	TIGS											
Career: 13 at Assists Geason: 4 at F Career: 4, 3x, Steals Geason: 3 at I Career: 5 vs. Slocks Geason: 1, 8x Career: 1, 17 Furnovers Geason: 4 vs. Career: 4 vs. Minces Geason: 40, 2 Career: 43 vs Miscellanee Double Figure Double Figure Couble Figure Couble Figure	Wake Forest (1/8/2 Florida State (12/29/ , last at Florida State Rice (11/16/23) Clemson (1/30/23) K, last at Duke (1/14 X, last at Duke (1/14 Florida (11/29/23) Florida (11/29/23) Florida (11/29/23) Sx, last at Florida Sta S. Pitt (2/12/23) DUS Hes: e Points: e Rebounds: Points/Rebs:	 (23) (12/29/23) (12/29/23) (24) (/24) (12/29/23) (24) (12/29/23) (24) (12/29/23) (24) (12/29/23) (12/29/23)<!--</td--><td>BLACK</td><td>SHEAR,</td><td>Kayla</td><td></td><td>Field Go</td><td></td><td>3-Point</td><td></td><td>Fhrows</td><td>_</td><td>bounds</td><td></td><td></td><td></td><td></td><td></td>	BLACK	SHEAR,	Kayla		Field Go		3-Point		Fhrows	_	bounds					
Career: 13 at Assists Season: 4 at F Career: 4, 3x, Steals Season: 3 at I Career: 5 vs. Blocks Season: 1, 8x Career: 1, 17 Furnovers Season: 4 vs. Career: 4 vs. Vinutes Season: 40, 2	Wake Forest (1/8/2 Florida State (12/29/ , last at Florida State Rice (11/16/23) Clemson (1/30/23) K, last at Duke (1/14 X, last at Duke (1/14 Florida (11/29/23) Florida (11/29/23) Florida (11/29/23) Sx, last at Florida Sta S. Pitt (2/12/23) DUS Hes: e Points: e Rebounds: Points/Rebs:	 (23) (12/29/23) (12/29/23) (24) (/24) (12/29/23) (24) (12/29/23) (24) (12/29/23) (24) (12/29/23) (12/29/23)<!--</td--><td>BLACK</td><td>SHEAR, team</td><td>Kayla GP-GS</td><td>MIN/AVG</td><td>Field Go FG-FGA</td><td>FG% 3</td><td>FG-3FGA 3</td><td>FG% FT-F</td><td>TA FT%</td><td>% OFF D</td><td>EF TOT A</td><td></td><td></td><td></td><td>K STL PT</td><td></td>	BLACK	SHEAR, team	Kayla GP-GS	MIN/AVG	Field Go FG-FGA	FG% 3	FG-3FGA 3	FG% FT-F	TA FT%	% OFF D	EF TOT A				K STL PT	
Career: 13 at Assists Season: 4 at F Career: 4, 3x, Steals Season: 3 at I Career: 5 vs. Blocks Season: 1, 8x Career: 1, 17 Furnovers Season: 4 vs. Career: 4 vs. Wincellanee Career: 43 vs Wiscellanee Double Figure Double Figure Led Team In F	Wake Forest (1/8/2 Florida State (12/29/ , last at Florida State Rice (11/16/23) Clemson (1/30/23) K, last at Duke (1/14 X, last at Duke (1/14 Florida (11/29/23) Florida (11/29/23) Florida (11/29/23) Sx, last at Florida Sta S. Pitt (2/12/23) DUS Hes: e Points: e Rebounds: Points/Rebs:	 (23) (12/29/23) (12/29/23) (24) (/24) (12/29/23) (24) (12/29/23) (24) (12/29/23) (24) (12/29/23) (12/29/23)<!--</td--><td>BLACK</td><td>SHEAR, TEAM Bama</td><td>GP-GS 3-0</td><td></td><td>Field Go FG-FGA 4-6</td><td></td><td>FG-3FGA 3 0-0</td><td></td><td>TA FT9 3 .87</td><td>6 OFF D</td><td></td><td>3.0 5</td><td></td><td>2 (</td><td>K STL PT</td><td>TS AV 15 5</td>	BLACK	SHEAR, TEAM Bama	GP-GS 3-0		Field Go FG-FGA 4-6		FG-3FGA 3 0-0		TA FT 9 3 .87	6 OFF D		3.0 5		2 (K STL PT	TS AV 15 5
Career: 13 at Assists Season: 4 at F Career: 4, 3x, Steals Season: 3 at I Career: 5 vs. Blocks Season: 1, 8x Career: 1, 17 Furnovers Season: 4 vs. Career: 4 vs. Winutes Season: 40, 2 Career: 43 vs Miscellaned Double Figure Double Figure Led Team In F	Wake Forest (1/8/2 Florida State (12/29/ , last at Florida State Rice (11/16/23) Clemson (1/30/23) K, last at Duke (1/14 X, last at Duke (1/14 Florida (11/29/23) Florida (11/29/23) Florida (11/29/23) Sx, last at Florida Sta S. Pitt (2/12/23) DUS Hes: e Points: e Rebounds: Points/Rebs:	 (23) (12/29/23) (12/29/23) (24) (/24) (12/29/23) (24) (12/29/23) (24) (12/29/23) (24) (12/29/23) (12/29/23)<!--</td--><td>BLACK SEASON 2021-22 2022-23 2023-24</td><td>TEAM Bama GaTech GaTech</td><td>GP-GS 3-0 30-22 17-17</td><td>MIN/AVG 31/10.2 809/27.0 544/32.0</td><td>Field Go FG-FGA 4-6 84-208 84-177</td><td>FG% 3 .667 .404 .475</td><td>FG-3FGA 3 0-0 0-5 2-6</td><td>FG% FT-F .000 7-1 .000 56- .333 41-0</td><td>TA FT% 3 .87 72 .77 52 .66</td><td>OFF D 5 4 8 97 1 52</td><td>EF TOT A 5 9 3 96 193 0 63 115 0</td><td>3.0 5 6.4 57 6.8 39</td><td>i-0 0 '-0 33 I-1 29</td><td>2 (40 8 26 8</td><td>STL PT 2 1 3 26 22 3 21 21</td><td>FS AV 15 5 24 7 11 12</td>	BLACK SEASON 2021-22 2022-23 2023-24	TEAM Bama GaTech GaTech	GP-GS 3-0 30-22 17-17	MIN/AVG 31/10.2 809/27.0 544/32.0	Field Go FG-FGA 4-6 84-208 84-177	FG% 3 .667 .404 .475	FG-3FGA 3 0-0 0-5 2-6	FG% FT-F .000 7-1 .000 56- .333 41-0	TA FT% 3 .87 72 .77 52 .66	OFF D 5 4 8 97 1 52	EF TOT A 5 9 3 96 193 0 63 115 0	3.0 5 6.4 57 6.8 39	i-0 0 '-0 33 I-1 29	2 (40 8 26 8	STL PT 2 1 3 26 22 3 21 21	FS AV 15 5 24 7 11 12
Career: 13 at Assists Geason: 4 at F Career: 4, 3x, Steals Geason: 3 at I Career: 5 vs. Slocks Geason: 1, 8x Career: 1, 17 Furnovers Geason: 4 vs. Career: 4 vs. Minces Geason: 40, 2 Career: 43 vs Miscellanee Double Figure Double Figure Couble Figure Couble Figure	Wake Forest (1/8/2 Florida State (12/29/ , last at Florida State Rice (11/16/23) Clemson (1/30/23) K, last at Duke (1/14 X, last at Duke (1/14 Florida (11/29/23) Florida (11/29/23) Florida (11/29/23) Sx, last at Florida Sta S. Pitt (2/12/23) DUS Hes: e Points: e Rebounds: Points/Rebs:	 (23) (12/29/23) (12/29/23) (24) (/24) (12/29/23) (24) (12/29/23) (24) (12/29/23) (24) (12/29/23) (12/29/23)<!--</td--><td>BLACK: SEASON 2021-22 2022-23 2023-24 TOTAL F</td><td>TEAM Bama GaTech GaTech</td><td>GP-GS 3-0 30-22 17-17 47-39</td><td>MIN/AVG 31/10.2 809/27.0 544/32.0</td><td>Field Go FG-FGA 4-6 84-208 84-177 168-385</td><td>FG% 3 .667 .404 .475 .436</td><td>FG-3FGA 3 0-0 0 0-5 2 2-6 2 2-11 .</td><td>FG% FT-F .000 7-1 .000 56-1 .333 41-1 .182 97-1</td><td>TA FT9 3 .87 72 .77 52 .66 34 .72</td><td>OFF D 5 4 8 97 1 52 4 149 1</td><td>EF TOT A 5 9 3 96 193 0</td><td>3.0 5 5.4 57 5.8 39 5.6 96</td><td>i-0 0 -0 33 -1 29 -1 62</td><td>2 (0 40 (8 26 (8 66 (16</td><td>STL PT 2 1 3 26 22 3 21 21 5 47 43</td><td>TS A\ 15 5 24 7 11 12 35 9</td>	BLACK: SEASON 2021-22 2022-23 2023-24 TOTAL F	TEAM Bama GaTech GaTech	GP-GS 3-0 30-22 17-17 47-39	MIN/AVG 31/10.2 809/27.0 544/32.0	Field Go FG-FGA 4-6 84-208 84-177 168-385	FG% 3 .667 .404 .475 .436	FG-3FGA 3 0-0 0 0-5 2 2-6 2 2-11 .	FG% FT-F .000 7-1 .000 56-1 .333 41-1 .182 97-1	TA FT9 3 .87 72 .77 52 .66 34 .72	OFF D 5 4 8 97 1 52 4 149 1	EF TOT A 5 9 3 96 193 0	3.0 5 5.4 57 5.8 39 5.6 96	i-0 0 -0 33 -1 29 -1 62	2 (0 40 (8 26 (8 66 (16	STL PT 2 1 3 26 22 3 21 21 5 47 43	TS A\ 15 5 24 7 11 12 35 9

AVYONCE CARTER

#15 Senior • 5'10" • Guard • Norcross, Ga. • Wesleyan • Major: Business Administration



KEY SEASON AVERAGES

CAREER & SEASON HIGHS

Season: 7 vs. Furman (11/11/23) Career: 14 vs. Furman (12/12/21)

Season: 3 vs. Furman (11/11/23) Career: 5 at Wake Forest (2/27/22) **Field Goals Attempted** Season: 7 vs. Furman (11/11/23) Career: 12 vs. Furman (12/12/21)

Rebounds

1.5

Points

1.9

Points

Field Goals

THE CARTER FILE

THIS SEASON:

- Came off the bench to play 15 minutes in season-opener, adding four points to the scoreboard on two field goals
- Played season-high 22 minutes in win against Furman, contributing solid stat line

LAST FIVE GAMES:

Finished with seven points on three field goals, four reobunds, three assists and career-high three steals against Furman...Saw four minutes of playing time in comeback win at Rice...Hit a three-pointer and secured two rebounds in win over Kennesaw State...Hit two free throws and a field goal to add four points in win against USC Upstate...Hit a field goal at No. 22 Florida State and pulled down two rebounds...Pulled down two rebounds in win against Clemson.

2023-24 GAME-BY-GAME

Steals

0.5

#15 CARTER, Avyonce

				Tot	al	3-Point	ers	Free th	hrows	F	۹ebo	unds								
Opponent	Date	GS	MIN	FG-FGA	PCT	3FG-3FGA	PCT	FT-FTA	PCT	OFF	DEF	тот	AVG	PF	A 1	о в	LK	STL I	PTS	AVG
Coastal Carolina	11/06/2023		15:10	2-4	.500	0-2	.000	0-0	.000	0	1	1	1.0	3	0	0	0	1	4	4.0
Furman	11/11/2023		22:07	3-7	.429	1-3	.333	0-0	.000	1	3	4	2.5	1	3	1	0	3	7	5.5
at Rice	11/16/2023		04:05	0-0	.000	0-0	.000	0-0	.000	0	0	0	1.7	1	0	0	0	0	0	3.7
Kennesaw St.	11/19/2023		12:13	1-1	1.000	1-1	1.000	0-0	.000	0	2	2	1.8	0	2	0	0	0	3	3.5
Mercer	12/05/2023		03:48	0-0	.000	0-0	.000	0-0	.000	0	0	0	1.4	0	0	0	0	1	0	2.8
Georgia St.	12/10/2023		13:16	0-3	.000	0-3	.000	1-2	.500	1	1	2	1.5	3	0	0	0	0	1	2.5
USC Upstate	12/20/2023		14:31	1-4	.250	0-2	.000	2-2	1.000	0	3	3	1.7	1	0	1	0	0	4	2.7
at Florida St.	12/29/2023		13:08	1-5	.200	0-0	.000	0-0	.000	1	1	2	1.8	0	0	0	0	0	2	2.6
at Pittsburgh	01/07/2024		00:33	0-1	.000	0-0	.000	0-0	.000	0	1	1	1.7	0	0	0	0	0	0	2.3
Clemson	01/11/2024		02:46	0-1	.000	0-0	.000	0-0	.000	0	2	2	1.7	0	0	1	0	0	0	2.1
at Duke	01/14/2024		03:10	0-1	.000	0-0	.000	0-0	.000	0	0	0	1.5	1	0	0	0	1	0	1.9
Totals		0	104:48	8-27	.296	2-11	.182	3-4	.750	3	14	17	1.5	10	5	3	0	6	21	1.9

Player Averages

Games Played	Minutes/ game	Points/ game	FG Pct	3FG Pct	FT Pct	Rebounds/ game	Assists/ game	Turnovers/ game	Assist/Turnover ratio	Steals/ game	Blocks/ game
11	9.5	1.9	29.6	18.2	75.0	1.5	0.5	0.3	1.7	0.5	0.0

Career: 6, 2x, last at North Carolina (1/22/23) **Free Throws**

3- Point Field Goals

Season: 2 vs. USC Upstate (12/20/23) Career: 6 vs. Furman (12/12/21)

Season: 1, 2x, last vs. KSU (11/19/23) Career: 2, 4x, last at Notre Dame (2/23/23) **3- Point Field Goals Attempted** Season: 3, 2x, last vs. Georgia State (12/10/23)

Free Throws Attempted

Season: 2, 2x, last vs. USC Upstate (12/20/23) Career: 9 vs. Furman (12/12/21)

Rebounds

Season: 4 vs. Furman (11/11/23) Career: 6, 3x, last at Pitt (1/11/22)

Assists

Season: 3 vs. Furman (11/11/23) Career: 3, 2x, last vs. Furman (11/11/23)

Steals

Season: 3 vs. Furman (11/11/23) Career: 3 vs. Furman (11/11/23)

Blocks

Season: Career: 1, 4x, last at Notre Dame (2/23/23)

Turnovers

Season: 1, 3x, last vs. Clemson (1/11/24) Career: 3, 4x, last vs. Wake Forest (3/3/22) Minutes

Season: 22 vs. Furman (11/11/23) Career: 26 at North Carolina (1/22/23)

Miscellaneous

	Career	23-24
Double-Doubles:	-	-
Double Figure Points:	2	-
Double Figure Rebounds:	-	-
Led Team In Points/Rebs:	0/1	-
20+ Points:	-	-

CARTER CAREER STATISTICS

CARTER, Avyonce

				Field G	ioals	3-Poir	nt	F-Thr	ows		Rebo	ounds	;						Scol	ring
SEASON	TEAM	GP-GS	MIN/AVG	FG-FGA	FG%	3FG-3FGA	3FG%	FT-FTA	FT%	OFF	DEF	тот	AVG	PF-FO	Α	то	BLK	STL	PTS	AVG
2020-21	GaTech	15-0	101/6.7	9-33	.273	2-20	.100	9-13	.692	5	11	16	1.1	11-0	2	9	0	4	29	1.9
2021-22	GaTech	30-0	335/11.2	33-99	.333	1-24	.042	31-53	.585	29	40	69	2.3	25-0	11	23	1	13	98	3.3
2022-23	GaTech	26-0	311/11.9	27-77	.351	13-42	.310	18-23	.783	17	25	42	1.6	32-0	9	14	3	14	85	3.3
2023-24	GaTech	11-0	105/9.5	8-27	.296	2-11	.182	3-4	.750	3	14	17	1.5	10-0	5	3	0	6	21	1.9
тот	AL	82-0	851/10.4	77-236	.326	18-97	.186	61-93	.656	54	90	144	1.8	78-0	27	49	4	37	233	2.8



			ERMIS			20			_											
			Center • Z	aragoza	, Spain	 IES Joa 	iquim E	lume	Barcelon	a • N	lajor: (Chemi	cal a	ind B	iom	oleci	ular E	ngine	ering	
30	THE TER THIS SEAS								LAST FIVE	CAN	FC.									
			debut agains	t Coastal	Carolina				Played 12			nst New	v Mex	ico in	the (Canci	ın Ch	allenge	e. secu	rinc
			giate points,				hanticlee		three reboi		0							0	·	
		0 1	its off the ber	0		an			three point											
		0	e three-pointe				haat 10		goals and a						•					
adidas	 Played points 		igh 25 minut	es al Dur	e, sconi	ig personal-	Dest 12		and three a USC Upsta											
GEORGIA TECH	pointe								three-point				0				·	01	oona	000
EY SEASON AVERAGE	S		2023-24	4 GAME	-BY-G	AME														
Points Rebounds	Д	Assists	#20 TE	RMIS, A	Ariadna															
2.8 1.6		0.5	Oppone	nt	Date	GS MIN	Tot FG-FGA		3-Pointe 3FG-3FGA		Free th			bound EF TO		F F	ТОВ	LK STI	PTS A	VG
			Coastal (Furman	Carolina 1			0-0	.000 1.000	0-0 0-0	.000	1-2 0-0	.500			1.0 2.0	3 1		0 0	1 8	
AREER & SEASON HIC	ene		at Rice		1/11/2023 1/16/2023			.000	0-0	.000. .000	0-0	.000	0		1.3			0 0	0	3.0
bints			Kennesa vs New N		1/19/2023 1/24/2023		2-3 0-2	.667 .000	0-0 0-0	.000	0-0 0-0	.000	0		1.0	1		0 1		3.3 2.6
ason: 12 at Duke (1/14/24	1)		Florida	1	1/29/2023	3 03:10	0-0	.000	0-0	.000	0-0	.000	0	1 1	1.3	0 0	0 (0 0	0	2.2
reer: 12 at Duke (1/14/24)	/		at Nebra Mercer		2/02/2023		1-1 2-3	1.000 .667		1.000	0-0 2-2	.000	0		1.1			0 0		2.3 2.9
eld Goals	·		Georgia	St. 1	2/10/2023	3 03:59	0-0	.000	0-0	.000	0-0	.000	0	0 0	1.3	1 () 1	0 0	0	2.6
ason: 5 at Duke (1/14/24)			USC Ups at Florida		2/20/2023		2-4 0-1	.500 .000	0-1 0-1	.000	0-0 0-0	.000	0	2 2 3 3	1.4			0 1		2.7 2.5
reer: 5 at Duke (1/14/24)			at Pittsb	urgh 0	1/07/2024	4 02:31	0-1	.000	0-0	.000	0-0	.000	0	1 1	1.5	0 0	0 (0 0	0	2.3
eld Goals Attempted ason: 9 at Duke (1/14/24)			Clemson at Duke		1/11/2024 1/14/2024		0-0	.000 .556	0-0 2-3	.000	0-0 0-0	.000			1.5	00		0 0	0	2.1 2.8
reer: 9 at Duke (1/14/24)			Totals		,_,_,_02	0 137:29		.550	4-7	.571	3-4	.750		.7 23					39 2	
Point Field Goals			Plaver	Averag	es															
ason: 2 at Duke (1/14/24)			Games	Minute	es/ Poir		3FG F	T Pct	Rebounds/	Assi		Turnove		Assis		nove		teals/	Block	
reer: 2 at Duke (1/14/24) Point Field Goals Atter	mnted		Played 14	game	9 .8	2.8 57.1	PCt	75.0	game 1.6	gar 5	me 0.5	game	e 0.6		ratio).8	Jame 0.1	gam	0.0
ason: 3 at Duke (1/14/24)					5.0	2.0 57.1	57.1	/ 5.0	1.0	<u></u>	0.5		0.0					0.1	<u> </u>	5.0
reer: 3 at Duke (1/14/24)																				
()																				
ee Inrows																				
ason: 2 vs. Mercer (12/5/2	,																			
eason: 2 vs. Mercer (12/5/2 areer: 2 vs. Mercer (12/5/2	,																			
ason: 2 vs. Mercer (12/5/2 areer: 2 vs. Mercer (12/5/2 ee Throws Attempted	3)																			
ason: 2 vs. Mercer (12/5/2 areer: 2 vs. Mercer (12/5/2 ree Throws Attempted ason: 2, 2x, last vs. Merce	3) r (12/5/23)																			
ason: 2 vs. Mercer (12/5/2 areer: 2 vs. Mercer (12/5/2 ee Throws Attempted ason: 2, 2x, last vs. Mercel areer: 2, 2x, last vs. Mercer	3) r (12/5/23)																			
ason: 2 vs. Mercer (12/5/2 areer: 2 vs. Mercer (12/5/2 ee Throws Attempted ason: 2, 2x, last vs. Mercer areer: 2, 2x, last vs. Mercer ebounds ason: 4, 2x, last at Duke (1	3) r (12/5/23) r (12/5/23) 1/14/24)																			
ason: 2 vs. Mercer (12/5/2 areer: 2 vs. Mercer (12/5/2 ee Throws Attempted ason: 2, 2x, last vs. Mercer areer: 2, 2x, last vs. Mercer ebounds ason: 4, 2x, last at Duke (1, areer: 4, 2x, last at Duke (1,	3) r (12/5/23) r (12/5/23) 1/14/24)																			
ason: 2 vs. Mercer (12/5/2 areer: 2 vs. Mercer (12/5/2 ee Throws Attempted ason: 2, 2x, last vs. Mercer areer: 2, 2x, last vs. Mercer ebounds ason: 4, 2x, last at Duke (1, asists	3) r (12/5/23) r (12/5/23) 1/14/24) /14/24)																			
ason: 2 vs. Mercer (12/5/2 reer: 2 vs. Mercer (12/5/2 ee Throws Attempted ason: 2, 2x, last vs. Mercer reer: 2, 2x, last vs. Mercer ebounds ason: 4, 2x, last at Duke (1, reer: 4, 2x, last at Duke (1, sists ason: 3 vs. Mercer (12/5/2	3) r (12/5/23) r (12/5/23) l/14/24) /14/24) 23)																			
ason: 2 vs. Mercer (12/5/2 ee Throws Attempted ason: 2, 2x, last vs. Mercer ason: 2, 2x, last vs. Mercer ebounds ason: 4, 2x, last at Duke (1, asists ason: 3 vs. Mercer (12/5/2 areer: 3 vs. Mercer (12/5/2)	3) r (12/5/23) r (12/5/23) l/14/24) /14/24) 23)																			
ason: 2 vs. Mercer (12/5/2 areer: 2 vs. Mercer (12/5/2 ee Throws Attempted ason: 2, 2x, last vs. Mercer ebounds ason: 4, 2x, last at Duke (1 areer: 4, 2x, last at Duke (1 asists ason: 3 vs. Mercer (12/5/2 areer: 3 vs. Mercer (12/5/2 eals ason: 1, 2x, last vs. USC U	3) r (12/5/23) · (12/5/23) /14/24) /14/24) 23) 3) pstate (12/20	,																		
ason: 2 vs. Mercer (12/5/2 areer: 2 vs. Mercer (12/5/2 ee Throws Attempted ason: 2, 2x, last vs. Mercer ebounds ason: 4, 2x, last at Duke (1 areer: 4, 2x, last at Duke (1 asists ason: 3 vs. Mercer (12/5/2 areer: 3 vs. Mercer (12/5/2 eals ason: 1, 2x, last vs. USC Upreer: 1, 2x, last vs. Upreer: 1, 2x, last vs. USC Upreer: 1, 2x, last vs	3) r (12/5/23) · (12/5/23) /14/24) /14/24) 23) 3) pstate (12/20	,																		
ason: 2 vs. Mercer (12/5/2 areer: 2 vs. Mercer (12/5/2 ee Throws Attempted ason: 2, 2x, last vs. Mercer ebounds ason: 4, 2x, last at Duke (1 areer: 4, 2x, last at Duke (1 asists ason: 3 vs. Mercer (12/5/2 areer: 3 vs. Mercer (12/5/2 eals ason: 1, 2x, last vs. USC Up areer: 1, 2x, last vs. USC Up ocks	3) r (12/5/23) · (12/5/23) /14/24) /14/24) 23) 3) pstate (12/20	,																		
ason: 2 vs. Mercer (12/5/2 ee Throws Attempted ason: 2, 2x, last vs. Mercer reer: 2, 2x, last vs. Mercer ebounds ason: 4, 2x, last at Duke (1 ason: 4, 2x, last at Duke (1 ason: 3 vs. Mercer (12/5/2 reer: 3 vs. Mercer (12/5/2 reer: 3 vs. Mercer (12/5/2 reeals ason: 1, 2x, last vs. USC Up ocks ason:	3) r (12/5/23) · (12/5/23) /14/24) /14/24) 23) 3) pstate (12/20	,																		
eason: 2 vs. Mercer (12/5/2 areer: 2 vs. Mercer (12/5/2 the Throws Attempted eason: 2, 2x, last vs. Mercer ebounds eason: 4, 2x, last at Duke (1 areer: 4, 2x, last at Duke (1 areer: 4, 2x, last at Duke (1 areer: 3 vs. Mercer (12/5/2 areer: 3 vs. Mercer (12/5/2 areer: 3 vs. Mercer (12/5/2 areer: 1, 2x, last vs. USC Up locks eason: areer:	3) r (12/5/23) · (12/5/23) /14/24) /14/24) 23) 3) pstate (12/20	,																		
ason: 2 vs. Mercer (12/5/2 ee Throws Attempted ason: 2, 2x, last vs. Mercer reer: 2, 2x, last vs. Mercer ebounds ason: 4, 2x, last at Duke (1 reer: 4, 2x, last at Duke (1, asists ason: 3 vs. Mercer (12/5/2 reer: 3 vs. Mercer (12/5/2 eals ason: 1, 2x, last vs. USC Up ocks ason: irreer: irnovers	3) r (12/5/23) r (12/5/23) 1/14/24) /14/24) 23) 3) pstate (12/20) state (12/20)	,																		
ree Throws pason: 2 vs. Mercer (12/5/2 parcer: 2 vs. Mercer (12/5/2 parcer: 2 vs. Mercer (12/5/2 pason: 2, 2x, last vs. Mercer pason: 2, 2x, last vs. Mercer pason: 4, 2x, last at Duke (1) pason: 4, 2x, last at Duke (1) parcer: 4, 2x, last at Duke (1) parcer: 3 vs. Mercer (12/5/2) parcer: 3 vs. Mercer (12/5/2) pason: 1, 2x, last vs. USC Up packs pason: 1, 2x, last vs. USC Up packs pason: 2, 3x, last at Duke (1) parcer: 2, 3x, last at Duke (1)	3) r (12/5/23) r (12/5/23) 1/14/24) /14/24) 23) 3) pstate (12/20 1/14/24)	,																		
eason: 2 vs. Mercer (12/5/2 areer: 2 vs. Mercer (12/5/2 ree Throws Attempted eason: 2, 2x, last vs. Mercer ebounds eason: 4, 2x, last at Duke (1, areer: 4, 2x, last at Duke (1, ssists eason: 3 vs. Mercer (12/5/2 areer: 3 vs. Mercer (12/5/2 areer: 3 vs. Mercer (12/5/2 reals eason: 1, 2x, last vs. USC Up ocks eason: areer: urnovers eason: 2, 3x, last at Duke (1, areer: 2, 3x, last at Duke (1, inutes	3) r (12/5/23) (12/5/23) (14/24) (14/24) 23) 3) pstate (12/20) (/14/24) (/14/24)	,																		
ason: 2 vs. Mercer (12/5/2 reer: 2 vs. Mercer (12/5/2 ee Throws Attempted ason: 2, 2x, last vs. Mercer reer: 2, 2x, last vs. Mercer ebounds ason: 4, 2x, last at Duke (1, rsists ason: 3 vs. Mercer (12/5/2 reer: 3 vs. Mercer (12/5/2 eals ason: 1, 2x, last vs. USC Up ocks ason: rreer: rnovers ason: 2, 3x, last at Duke (1, rreer: 2, 3x, last at Duke (1, inutes ason: 25 at Duke (1/14/24	3) r (12/5/23) (12/5/23) (14/24) (14/24) 23) 3) pstate (12/20 (12/20) (/14/24) (14/24) ()	,																		
ason: 2 vs. Mercer (12/5/2 reer: 2 vs. Mercer (12/5/2 ee Throws Attempted ason: 2, 2x, last vs. Mercer reer: 2, 2x, last vs. Mercer bounds ason: 4, 2x, last at Duke (1, reer: 4, 2x, last at Duke (1, sists ason: 3 vs. Mercer (12/5/2 reer: 3 vs. Mercer (12/5/2 reer: 3 vs. Mercer (12/5/2 eals ason: 1, 2x, last vs. USC Up pocks ason: reer: rnovers ason: 2, 3x, last at Duke (1, reer: 2, 3x, last at Duke (1, inutes ason: 25 at Duke (1/14/24)	3) r (12/5/23) (12/5/23) (14/24) (14/24) 23) 3) pstate (12/20 (12/20) (/14/24) (14/24) ()	,																		
ason: 2 vs. Mercer (12/5/2 reer: 2 vs. Mercer (12/5/2 ee Throws Attempted ason: 2, 2x, last vs. Mercer reer: 2, 2x, last vs. Mercer ebounds ason: 4, 2x, last at Duke (1, reer: 4, 2x, last at Duke (1, reer: 3 vs. Mercer (12/5/2 reer: 3 vs. Mercer (12/5/2 reer: 3 vs. Mercer (12/5/2 eals ason: 1, 2x, last vs. USC Up ocks ason: reer: rnovers ason: 2, 3x, last at Duke (1, reer: 2, 3x, last at Duke (1, inutes ason: 25 at Duke (1/14/24)	3) r (12/5/23) (12/5/23) (14/24) (14/24) 23) 3) pstate (12/20 (12/20) (/14/24) (14/24) ()	,																		
ason: 2 vs. Mercer (12/5/2 reer: 2 vs. Mercer (12/5/2 ee Throws Attempted ason: 2, 2x, last vs. Mercer reer: 2, 2x, last vs. Mercer shounds ason: 4, 2x, last at Duke (1, reer: 4, 2x, last at Duke (1, reer: 4, 2x, last at Duke (1, reer: 3 vs. Mercer (12/5/2; reer: 3 vs. Mercer (12/5/2; eals ason: 1, 2x, last vs. USC U; ocks ason: reer: rrovers ason: 2, 3x, last at Duke (1, inutes ason: 25 at Duke (1/14/24; iscellaneous vuble-Doubles:	3) r (12/5/23) (12/5/23) (/14/24) (14/24) 23) 3) pstate (12/20 (/14/24) (/14/24) (/14/24) ())/23)																		
ason: 2 vs. Mercer (12/5/2 ee Throws Attempted ason: 2, 2x, last vs. Mercer reer: 2, 2x, last vs. Mercer ebounds ason: 4, 2x, last at Duke (1, sisits ason: 3 vs. Mercer (12/5/2 reer: 3 vs. Mercer (12/5/2 reer: 3 vs. Mercer (12/5/2 reer: 3 vs. Mercer (12/5/2 reer: 1, 2x, last vs. USC Up ocks ason: 1, 2x, last vs. USC Up ocks ason: ason: 2, 3x, last at Duke (1, inutes ason: 25 at Duke (1/14/24) iscellaneous puble-Doubles: puble Figure Points:	3) r (12/5/23) (12/5/23) (/14/24) (14/24) 23) 3) pstate (12/20 (/14/24) (/14/24) (/14/24) ())/23)																		
ason: 2 vs. Mercer (12/5/2 reer: 2 vs. Mercer (12/5/2 ee Throws Attempted ason: 2, 2x, last vs. Mercer reer: 2, 2x, last vs. Mercer ebounds ason: 4, 2x, last at Duke (1, reer: 4, 2x, last at Duke (1, reer: 3 vs. Mercer (12/5/2 reer: 3 vs. Mercer (12/5/2 eals ason: 1, 2x, last vs. USC Up ocks ason: reer: rnovers ason: 2, 3x, last at Duke (1, inutes ason: 25 at Duke (1/14/24) iscellaneous buble-Doubles: buble Figure Points: buble Figure Rebounds:	3) r (12/5/23) (12/5/23) (/14/24) (14/24) 23) 3) pstate (12/20 (/14/24) (/14/24) (/14/24) () career -	23-24 - 1 -		CAREE	ER STA	1151105														
ason: 2 vs. Mercer (12/5/2 reer: 2 vs. Mercer (12/5/2 ee Throws Attempted ason: 2, 2x, last vs. Mercer reer: 2, 2x, last vs. Mercer ebounds ason: 4, 2x, last at Duke (1, reer: 4, 2x, last at Duke (1, reer: 4, 2x, last at Duke (1, reer: 3 vs. Mercer (12/5/2 reer: 3 vs. Mercer (12/5/2 reer: 3 vs. Mercer (12/5/2 eals ason: 1, 2x, last vs. USC Up ocks ason: reer: rnovers ason: 2, 3x, last at Duke (1, reer: 2, 3x, last at Duke (1, inutes ason: 25 at Duke (1/14/24) iscellaneous uble-Doubles: uble Figure Points:	3) r (12/5/23) (12/5/23) (/14/24) (14/24) 23) 3) pstate (12/20 (/14/24) (/14/24) (/14/24) () career -	23-24 -	TERMIS			ΤΙSTICS														
ason: 2 vs. Mercer (12/5/2 reer: 2 vs. Mercer (12/5/2 ee Throws Attempted ason: 2, 2x, last vs. Mercer bounds ason: 4, 2x, last at Duke (1, sists ason: 3 vs. Mercer (12/5/2 reer: 3 vs. Mercer (12/5/2 reer: 3 vs. Mercer (12/5/2 reals ason: 1, 2x, last vs. USC Up reer: 1, 2x, last vs. USC Up reer: 2, 3x, last vs. USC Up reer: 2, 3x, last at Duke (1, nutes ason: 2, 3x, last at Duke (1, nutes ason: 25 at Duke (1/14/24) scellaneous uble-Doubles: uble Figure Points: uble Figure Rebounds: d Team In Points/Rebs:	3) r (12/5/23) (12/5/23) (/14/24) (14/24) 23) 3) pstate (12/20 (/14/24) (/14/24) (/14/24) () career -	23-24 - 1 -	TERMIS				eld Goal	is	3-Point	F.	-Throw	15	Rebd	ounds					S	scori
ason: 2 vs. Mercer (12/5/2 reer: 2 vs. Mercer (12/5/2 ee Throws Attempted ason: 2, 2x, last vs. Mercer reer: 2, 2x, last vs. Mercer rebounds ason: 4, 2x, last at Duke (1, reer: 4, 2x, last at Duke (1, reer: 3 vs. Mercer (12/5/2 reer: 3 vs. Mercer (12/5/2 reer: 3 vs. Mercer (12/5/2 eals ason: 1, 2x, last vs. USC Up reer: 1, 2x, last vs. USC Up reer: 1, 2x, last vs. USC Up reer: 2, 3x, last at Duke (1, reer: 2, 3x, last at Duke (1, reer: 2, 3x, last at Duke (1, inutes ason: 25 at Duke (1/14/24) iscellaneous uble-Doubles: uble Figure Points: uble Figure Rebounds: d Team In Points/Rebs:	3) r (12/5/23) (12/5/23) (/14/24) (14/24) 23) 3) pstate (12/20 (/14/24) (/14/24) (/14/24) () career -	23-24 - 1 -	TERMIS	, Ariad	na GP-GS N		FGA FG	% 3FC	G-3FGA 3FG	G% FT-	FTA F	T% OFI	F DEF		AVG		D A T 5 7		STL P	

2023-24 GEORGIA TECH WOMEN'S BASKETBALL GAME NOTES vs. NORTH CAROLINA - Game No. 18

SYDNEY JOHNSON

#21

5th Yr. • 5'9" • Guard • Powder Springs, Ga. • Boston University/The Lovett School • Major: Literature, Media and Communication

THE JOHNSON FILE THIS SEASON:

- Made debut as a Yellow Jacket against Coastal Carolina
- Scored first points at Georgia Tech in win against Furman
- Played season-high 23 minutes against Furman
- Pulled down season-high six rebounds at Nebraska
 - Dished out season-high seven assists against Clemson

CORGIA TECH **KEY SEASON AVERAGES**

Points Rebounds Assists 2.1 2.0 1.7

.

2023-24 GAME-BY-GAME #21 JOHNSON, Sydney

CAREER & SEASON HIGHS

Points

Season: 8 vs. Furman (11/11/23) Career: 26 vs. Boston College (11/17/21)* **Field Goals**

Season: 3 vs. Furman (11/11/23)

Career: 11 at Lehigh (1/22/22)*

Field Goals Attempted

Season: 10 vs. Furman (11/11/23) Career: 25 at Lehigh (1/22/22)*

3- Point Field Goals

Season: 2 vs. Furman (11/11/23) Career: 5 vs. American (3/11/21)*

3- Point Field Goals Attempted

Season: 5 vs. Furman (11/11/23) Career: 9 vs. Lafayette (1/26/22)*

Free Throws

Season: 2, 2x, last vs. Mercer (12/5/23) Career: 9 vs. Boston College (11/17/21)*

Free Throws Attempted

Season: 2, 3x, last at Duke (1/14/24) Career: 10, 2x, last at Loyola Md. (1/5/22)*

Rebounds

Season: 6 at Nebraska (12/2/23) Career: 8, 2x, last at Rhode Island (3/17/23)*

Assists

Season: 7 vs. Clemson (1/11/24) Career: 9 vs. Lafayette (3/7/21)*

Steals

Season: 1, 7x, last at Duke (1/14/24) Career: 5, 4x *

Blocks

Season: 1, 3x, last vs. Georgia State (12/10/23) Career: 2 at Navy (12/30/22)*

Turnovers

Season: 3 vs. Coastal Carolina (11/6/23) Career: 8 at Miami (Fla.) (11/13/22)*

Minutes

Season: 23, 2x, last at Duke (1/14/24) Career: 43 vs. Holy Cross (1/25/20)*

*Set at Boston University

Miscellaneous

	Career	23-24
Double-Doubles:	-	-
Double Figure Points:	67	-
Double Figure Rebounds:	-	-
Led Team In Points/Rebs:	-	-
20+ Points:	15	-

				Tota	al	3-Point	ers	Free t	hrows	I	Rebo	und	5							
Opponent	Date	GS	MIN	FG-FGA	РСТ	3FG-3FGA	РСТ	FT-FTA	PCT	OFF	DEF	тот	AVG	PF	Α	то	BLK	STL	PTS	AVG
Coastal Carolina	11/06/2023		14:43	0-1	.000	0-0	.000	0-0	.000	0	2	2	2.0	3	5	3	0	0	0	0.0
Furman	11/11/2023		23:00	3-10	.300	2-5	.400	0-0	.000	1	1	2	2.0	1	1	2	0	0	8	4.0
at Rice	11/16/2023		18:57	1-4	.250	0-2	.000	2-2	1.000	1	2	3	2.3	2	2	1	0	1	4	4.0
Kennesaw St.	11/19/2023		20:09	1-5	.200	0-1	.000	0-0	.000	0	2	2	2.3	0	2	1	1	0	2	3.5
vs Creighton	11/23/2023		10:34	1-2	.500	0-0	.000	0-0	.000	0	0	0	1.8	0	1	0	1	0	2	3.2
vs New Mexico	11/24/2023		10:37	1-2	.500	1-2	.500	0-0	.000	0	2	2	1.8	1	2	0	0	1	3	3.2
Florida	11/29/2023		13:21	0-2	.000	0-2	.000	0-0	.000	0	0	0	1.6	0	2	1	0	0	0	2.7
at Nebraska	12/02/2023		17:59	0-3	.000	0-2	.000	0-0	.000	1	5	6	2.1	1	1	0	0	0	0	2.4
Mercer	12/05/2023		07:26	0-1	.000	0-0	.000	2-2	1.000	0	1	1	2.0	0	0	0	0	0	2	2.3
Georgia St.	12/10/2023		16:30	1-6	.167	1-3	.333	0-0	.000	0	4	4	2.2	3	4	1	1	0	3	2.4
at Georgia	12/16/2023		16:24	1-3	.333	1-2	.500	0-0	.000	0	2	2	2.2	2	4	0	0	0	3	2.5
USC Upstate	12/20/2023		16:43	0-2	.000	0-1	.000	0-0	.000	0	0	0	2.0	1	1	0	0	1	0	2.3
at Florida St.	12/29/2023		21:17	2-7	.286	0-2	.000	0-0	.000	1	1	2	2.0	2	1	1	0	1	4	2.4
Virginia	01/04/2024		13:09	1-5	.200	1-4	.250	0-0	.000	0	0	0	1.9	1	1	0	0	0	3	2.4
at Pittsburgh	01/07/2024		07:38	0-0	.000	0-0	.000	0-0	.000	0	0	0	1.7	1	0	0	0	1	0	2.3
Clemson	01/11/2024		20:30	0-1	.000	0-1	.000	0-0	.000	1	2	3	1.8	1	7	0	0	1	0	2.1
at Duke	01/14/2024		23:20	0-2	.000	0-1	.000	0-2	.000	0	0	0	1.7	0	1	2	0	1	0	2.0
Totals		0	272:17	12-56	.214	6-28	.214	4-6	.667	5	24	29	1.7	19	35	12	3	7	34	2.0

Player Averages

Games Played	Minutes/ game	Points/ game	FG Pct	3FG Pct	FT Pct	Rebounds/ game	Assists/ game	Turnovers/ game	Assist/Turnover ratio	Steals/ game	Blocks/ game
17	16.0	2.0	21.4	21.4	66.7	1.7	2.1	0.7	2.9	0.4	0.2

JOHNSON CAREER STATISTICS

JOHNSON, Sydney

				Field Go	als	3-Poir	nt	F-Thro	ws		Rebo	unds							Sco	ring
SEASON	TEAM	GP-GS	MIN/AVG	FG-FGA	FG%	3FG-3FGA	3FG%	FT-FTA	FT%	OFF	DEF	тот	AVG	PF-FO	Α	то	BLK	STL	PTS	AVG
2019-20	BU	30-25	902/30.1	87-250	.348	17-68	.250	36-65	.554	19	76	95	3.2	66-2	72	74	1	42	227	7.6
2020-21	BU	15-14	451/30.0	73-167	.437	16-46	.348	17-25	.680	7	41	48	3.2	29-1	55	32	1	27	179	11.9
2021-22	BU	28-27	954/34.1	170-406	.419	32-110	.291	68-91	.747	16	53	69	2.5	62-2	96	62	8	50	440	15.7
2022-23	BU	32-31	969/30.3	153-370	.414	43-107	.402	60-80	.750	17	72	89	2.8	46-0	107	71	7	55	409	12.8
2023-24	GaTech	17-0	272/16.0	12-56	.214	6-28	.214	4-6	.667	5	24	29	1.7	19-0	35	12	3	7	34	2.0
TOTAL FO	R GaTech	17-0	272/16.0	12-56	.214	6-28	.214	4-6	.667	5	24	29	1.7	19-0	35	12	3	7	34	2.0
тот	AL	122-97	3548/29.1	495-1249	.396	114-359	.318	185-267	.693	64	266	330	2.7	222-5	365	251	20	181	1289	10.6

LAST FIVE GAMES:

Added three points off the bench in win against Georgia State...Hit a threepointer and dished out four assists in the win at Georgia...Contributed four points at No. 22 Florida State, hitting a pair of field goals, and finished with two rebounds, one steal and an assist ... Provided valuable minutes against Virginia off the bench and hit a three-pointer to help Tech to victory...Came off the bench to provide a valuable 20 minutes in win against Clemson and dished out a season-high seven assists.



INÉS NOGUERO

#22

Sophomore • 5'9" • Guard • Gijón, Spain • IES Joaquim Blume • Major: Neuroscience

THE NOGUERO FILE

- THIS SEASON:Owns six games with double-figure scoring
- Recorded career-high six assists against Mercer
- Matched career-high in scoring with 16 points at Rice
- Recorded first career double-double against Mercer with career-high 12 rebounds and 10 points

2023-24 GAME-BY-GAME

Led Jackets in rebounding against the Bears...Added seven rebounds, five points and three assists in win against Georgia State...Tallied 10 points in win against USC Upstate, hitting pair of three-pointers...Returned to action against Virginia, helping Jackets collect first ACC win...Hit clutch three-pointer down the stretch at Pitt to finish with nine points, six rebounds and two assists...Tallied seven points, three rebounds and two assists in win against Clemson...Led Tech in rebounding at Duke with five.

KEY SEASON AVERAGES

ReboundsAssists5.32.4

#22 NOGUERO, Ines

CAREER & SEASON HIC	

Points

Points

7.1

Season: 16 at Rice (11/16/23) Career: 16, 2x, last at Rice (11/16/23) **Field Goals**

Season: 6 vs. New Mexico (11/24/23) Career: 6, 2x, last vs. New Mexico (11/24/23)

Field Goals Attempted

Season: 14 vs. New Mexico (11/24/23) Career: 14 vs. New Mexico (11/24/23) **3- Point Field Goals**

3- POINT FIELD GOALS

Season: 3 at Pitt (1/7/24) Career: 4 vs. Florida State (1/1/23)

3- Point Field Goals Attempted

Season: 9 vs. New Mexico (11/24/23) Career: 9 vs. New Mexico (11/24/23) **Free Throws**

Season: 6 at Rice (11/16/23) Career: 6 at Rice (11/16/23)

Free Throws Attempted

Season: 7 at Rice (11/16/23) Career:7 at Rice (11/16/23)

Rebounds

Season: 12 vs. Mercer (12/5/23) Career: 12 vs. Mercer (12/5/23)

Assists

Season: 6 vs. Mercer (12/5/23) Career: 6 vs. Mercer (12/5/23)

Steals

Season: 5 at Rice (11/16/23) Career: 5 at Rice (11/16/23)

Dicele

Blocks Season: 1, 2x, last vs. Furman (11/11/23) Career: 1, 5x, last vs. Furman (11/11/23)

Turnovers

Season: 3, 5x, last at Duke (1/14/24) Career: 3, 6x, last at Duke (1/14/24)

Minutes

Season: 38 at Rice (11/16/23) Career: 38 at Rice (11/16/23)

Miscellaneous

	Career	23-24
Double-Doubles:	1	1
Double Figure Points:	8	6
Double Figure Rebounds:	1	1
Led Team In Points/Rebs:	1/2	0/2
20+ Points:	-	-

				Tota	al	3-Point	ers	Free t	hrows	F	Rebo	und	5							
Opponent	Date	GS	MIN	FG-FGA	PCT	3FG-3FGA	PCT	FT-FTA	PCT	OFF	DEF	тот	AVG	PF	Α	то	BLK	STL	PTS	AVG
Coastal Carolina	11/06/2023	*	30:30	4-11	.364	2-8	.250	0-0	.000	0	1	1	1.0	4	4	3	1	1	10	10.0
Furman	11/11/2023	*	24:53	3-6	.500	1-3	.333	0-0	.000	2	2	4	2.5	3	3	1	1	2	7	8.5
at Rice	11/16/2023	*	38:21	4-10	.400	2-5	.400	6-7	.857	2	5	7	4.0	3	1	1	0	5	16	11.0
Kennesaw St.	11/19/2023	*	23:05	1-7	.143	0-4	.000	1-2	.500	0	4	4	4.0	3	2	0	0	1	3	9.0
vs Creighton	11/23/2023	*	29:28	3-6	.500	0-1	.000	0-0	.000	1	7	8	4.8	2	0	3	0	1	6	8.4
vs New Mexico	11/24/2023	*	35:35	6-14	.429	1-9	.111	0-0	.000	1	8	9	5.5	2	1	3	0	0	13	9.2
Florida	11/29/2023	*	25:58	0-6	.000	0-4	.000	0-0	.000	1	3	4	5.3	1	4	1	0	2	0	7.9
at Nebraska	12/02/2023	*	23:11	3-6	.500	1-4	.250	4-4	1.000	1	3	4	5.1	4	1	1	0	0	11	8.3
Mercer	12/05/2023	*	27:44	4-7	.571	2-3	.667	0-0	.000	0	12	12	5.9	0	6	0	0	1	10	8.4
Georgia St.	12/10/2023	*	30:16	2-4	.500	1-3	.333	0-0	.000	0	7	7	6.0	2	3	2	0	0	5	8.1
at Georgia	12/16/2023	*	26:45	0-3	.000	0-2	.000	0-0	.000	1	2	3	5.7	3	2	0	0	1	0	7.4
USC Upstate	12/20/2023	*	23:32	4-7	.571	2-3	.667	0-0	.000	0	3	3	5.5	1	3	0	0	1	10	7.6
Virginia	01/04/2024	*	32:17	1-4	.250	0-2	.000	0-0	.000	1	4	5	5.5	4	3	3	0	1	2	7.2
at Pittsburgh	01/07/2024	*	34:45	3-4	.750	3-3	1.000	0-0	.000	0	6	6	5.5	1	2	1	0	1	9	7.3
Clemson	01/11/2024	*	32:48	3-7	.429	1-4	.250	0-0	.000	0	3	3	5.3	3	2	2	0	2	7	7.3
at Duke	01/14/2024	*	26:42	2-5	.400	1-2	.500	0-0	.000	0	5	5	5.3	1	2	3	0	1	5	7.1
Totals		16	465:50	43-107	.402	17-60	.283	11-13	.846	10	75	85	5.3	37	39	24	2	20	114	7.1

LAST FIVE GAMES:

Player Averages

Games Played	Minutes/ game	Points/ game	FG Pct	3FG Pct	FT Pct	Rebounds/ game	Assists/ game	Turnovers/ game	Assist/Turnover ratio	Steals/ game	Blocks/ game
16	29.1	7.1	40.2	28.3	84.6	5.3	2.4	1.5	1.6	1.3	0.1

NOGUERO CAREER STATISTICS

NOGUE	RO, Ine	es																		
				Field G	oals	3-Poir	nt	F-Thr	ows		Rebo	ounds	5						Sco	ring
SEASON	TEAM	GP-GS	MIN/AVG	FG-FGA	FG%	3FG-3FGA	3FG%	FT-FTA	FT%	OFF	DEF	тот	AVG	PF-FO	Α	то	BLK	STL	PTS	AVG
2022-23	GaTech	19-6	209/11.0	26-79	.329	13-44	.295	3-4	.750	11	18	29	1.5	15-0	14	16	3	14	68	3.6
2023-24	GaTech	16-16	466/29.1	43-107	.402	17-60	.283	11-13	.846	10	75	85	5.3	37-0	39	24	2	20	114	7.1
тот	AL	35-22	675/19.3	69-186	.371	30-104	.288	14-17	.824	21	93	114	3.3	52-0	53	40	5	34	182	5.2

2023-24 GEORGIA TECH WOMEN'S BASKETBALL GAME NOTES vs. NORTH CAROLINA - Game No. 18



#23

Freshman • 6'0" • Guard • Siauliai, Lithuania • Montverde Academy (Fla.) • Major: Business Administration

THE AUGUSTINAITE FILE

- THIS SEASON:
 - Owns 11 games scoring in double-figures Scored career-high 30 points against Florida
 - Made collegiate debut against Coastal Carolina, scoring 14 points
 - Has led Tech, or matched team-high, from three-point range in 12 games, hitting career-high six against Florida
 - Earned first collegiate start against Furman

LAST FIVE GAMES:

Added 15 points at No. 22 Florida State, hitting team-high four three-pointers and matched season-best with seven rebounds...Contributed eight points in first ACC win against Virginia...Recorded 10th game in double-figures with 14 points at Pitt, hitting a trio of three-pointers in the win...Dropped 14 points in win against Clemson, hitting a trio of three-pointers, while adding four rebounds and three assists...Held scoreless for first time this season at Duke.

KEY SEASON AVERAGES

CAREER & SEASON HIGHS

Season: 30 vs. Florida (11/29/23) Career: 30 vs. Florida (11/29/23)

Season: 10 vs. Florida (11/29/23) Career: 10 vs. Florida (11/29/23) **Field Goals Attempted** Season: 20 vs. Florida (11/29/23) Career: 20 vs. Florida (11/29/23) **3- Point Field Goals** Season: 6 vs. Florida (11/29/23) Career: 6 vs. Florida (11/29/23) **3- Point Field Goals Attempted** Season: 11 at Pitt (1/7/24)

Career: 11 at Pitt (1/7/24) **Free Throws**

Rebounds

Assists

Steals

Blocks

Turnovers

Minutes

Miscellaneous

Double-Doubles: **Double Figure Points:**

20+ Points:

Double Figure Rebounds: Led Team In Points/Rebs:

Season: 4 vs. Florida (11/29/23) Career: 4 vs. Florida (11/29/23) **Free Throws Attempted** Season:5 vs. Florida (11/29/23) Career: 5 vs. Florida (11/29/23)

Season: 7, 2x, last at Florida State (12/29/23) Career: 7, 2x, last at Florida State (12/29/23)

Season: 5 vs. Georgia State (12/10/23) Career: 5 vs. Georgia State (12/10/23)

Season: 1, 4x, last vs. Clemson (1/11/24) Career: 1, 4x, last vs. Clemson (1/11/24)

Season: 4, 3x, last vs. Virginia (1/4/24) Career: 4, 3x, last vs. Virginia (1/4/24)

Career

11

2/1

1

Season: 37 vs. Florida (11/29/23) Career: 37 vs. Florida (11/29/23)

Season: 2 vs. Mercer (12/5/23) Career: 2 vs. Mercer (12/5/23)

NIDGUN

Points

Field Goals

Points 11.9	Rebounds 4.3	Assists
11.9	4.3	1.0

.

2023-24 GAME-BY-GAME #23 AUGUSTINAITE, Rusne

				Tota	al	3-Point	ers	Free t	nrows	1	Rebo	und	5							
Opponent	Date	GS	MIN	FG-FGA	PCT	3FG-3FGA	PCT	FT-FTA	PCT	OFF	DEF	тот	AVG	PF	Α	то	BLK	STL	PTS	AVG
Coastal Carolina	11/06/2023		32:14	5-9	.556	4-6	.667	0-0	.000	0	5	5	5.0	0	1	1	0	0	14	14.0
Furman	11/11/2023	*	24:19	5-12	.417	3-5	.600	1-1	1.000	1	4	5	5.0	0	2	2	0	0	14	14.0
at Rice	11/16/2023	*	34:18	5-8	.625	2-2	1.000	0-0	.000	0	1	1	3.7	2	1	4	0	0	12	13.3
Kennesaw St.	11/19/2023	*	32:27	6-7	.857	2-2	1.000	0-0	.000	0	4	4	3.8	0	3	0	0	0	14	13.5
vs Creighton	11/23/2023	*	27:54	1-10	.100	0-3	.000	0-0	.000	0	3	3	3.6	1	1	0	0	1	2	11.2
vs New Mexico	11/24/2023	*	21:47	4-10	.400	0-4	.000	0-1	.000	0	7	7	4.2	2	1	3	0	0	8	10.7
Florida	11/29/2023		37:28	10-20	.500	6-10	.600	4-5	.800	0	4	4	4.1	3	2	0	0	1	30	13.4
at Nebraska	12/02/2023	*	32:11	2-9	.222	2-9	.222	0-0	.000	1	4	5	4.3	1	0	0	0	0	6	12.5
Mercer	12/05/2023	*	29:09	4-13	.308	2-9	.222	2-2	1.000	0	4	4	4.2	0	2	0	2	0	12	12.4
Georgia St.	12/10/2023	*	28:40	3-11	.273	3-9	.333	0-0	.000	2	3	5	4.3	3	5	2	0	0	9	12.1
at Georgia	12/16/2023	*	33:29	6-15	.400	2-8	.250	2-3	.667	0	6	6	4.5	1	1	4	0	0	16	12.5
USC Upstate	12/20/2023	*	27:49	5-11	.455	4-7	.571	0-0	.000	0	3	3	4.3	1	2	0	0	1	14	12.6
at Florida St.	12/29/2023	*	36:43	5-14	.357	4-8	.500	1-3	.333	0	7	7	4.5	1	3	1	0	0	15	12.8
Virginia	01/04/2024	*	30:30	2-9	.222	1-6	.167	3-4	.750	1	3	4	4.5	4	2	4	1	1	8	12.4
at Pittsburgh	01/07/2024	*	34:51	5-15	.333	3-11	.273	1-2	.500	0	3	3	4.4	2	1	3	0	0	14	12.5
Clemson	01/11/2024	*	33:00	5-16	.313	3-9	.333	1-2	.500	0	4	4	4.4	1	3	2	0	1	14	12.6
at Duke	01/14/2024	*	24:22	0-10	.000	0-4	.000	0-0	.000	0	3	3	4.3	1	1	1	0	0	0	11.9
Totals		15	521:11	73-199	.367	41-112	.366	15-23	.652	5	68	73	4.3	23	31	27	3	5	202	11.9

Game Playe		Minutes/ game	Points/ game	FG Pct	3FG Pct	FT Pct	Rebounds/ game	Assists/ game	Turnovers/ game	Assist/Turnover ratio	Steals/ game	Blocks/ game
	17	30.7	11.9	36.7	36.6	65.2	4.3	1.8	1.6	1.1	0.3	0.2

23-24		
-		
11		
-		
2/1	AUGUSTINAITE CAREER STA	TISTICS
1	Acado mane caneen cha	101100
	AUGUSTINAITE, Rusne	
		Field Goals

					oals	3-Poir	nt	F-Thr	ows	1	Rebo	unds	5						Sco	ring
SEASON	TEAM	GP-GS	MIN/AVG	FG-FGA	FG%	3FG-3FGA	3FG%	FT-FTA	FT%	OFF	DEF	тот	AVG	PF-FO	Α	то	BLK	STL	PTS	AVG
2023-24	GaTech	17-15	521/30.7	73-199	.367	41-112	.366	15-23	.652	5	68	73	4.3	23-0	31	27	3	5	202	11.9
TO	TAL	17-15	521/30.7	73-199	.367	41-112	.366	15-23	.652	5	68	73	4.3	23-0	31	27	3	5	202	11.9

Player Averages

17 30.7 11.9 36.7 36.6 65	.2 4.3	1.8	1.6	1.1	0.3	0.2



	KARA			#25										
			• Guard • Dalla	as, Ga. • Mo	unt Para	an Chris [.]	tian Sch	nool • M	ajor: Busine	ess Admir	nistratio	n		
	THE DUN								41450					
	• ACC F		Week - Dec. 10					ST FIVE G	Cond-straight	aamo with	21 noin	te in win	againet V	irainia hittin
		,	scoring in double-f	iqures					als and matc	0			0	0 /
			th 20 or more poir						ls against the					
			n the season-open		only a mi	inute	Tec	h offensiv	ely with third	-straight 20	D-plus po	oint gam	eTallied	19 points in
			nplete games due t	, ,					son, 11 comi					
adidas			me in double-figur			Mexico			gainst the Tig					e on four fiel
COOLD TEON		a career-nig	gh 39 points agains	-			goa	us and iou	ir free throws	, while also	owning	Tour ass	ists.	
EY SEASON AVERAGE	S		2023-24 GAI	ME-BY-GAM	E									
Points Rebounds	S	Steals		V										
16.4 3.4	1	1.0	#25 DUNN,	Kara		Total	3-1	Pointers	Free throws	Rebou	nds			
			Opponent	Date GS		FG-FGA	PCT 3FG-	3FGA PCT	FT-FTA PC	T OFF DEF T	OT AVG			
AREER & SEASON HIG	GHS		Coastal Carolina vs Creighton	11/06/2023 * 11/23/2023	01:12 35:13		500 0- 308 0-	-0 .000 -5 .000			1 1.0 1 1.0		0 0 0 3 2 2	2 2.0 8 5.0
oints			vs New Mexico	11/24/2023	23:34		364 2-				1 1.0	1 1	0 0 0	10 6.7
eason: 39 vs. Georgia State	(12/10/23)		Florida at Nebraska	11/29/2023 * 12/02/2023	10:36 30:19			-2 .000 -8 .375			1 1.0 5 1.8		2 0 0 4 0 0	0 5.0 22 8.4
areer: 39 vs. Georgia State	(12/10/23)		Mercer	12/02/2023	25:05			-2 .000			1 1.7		0 0 1	11 8.8
eld Goals			Georgia St. at Georgia	12/10/2023 * 12/16/2023 *	33:13 35:34			-5 .800 -3 .333			5 2.1 8 2.9		1 1 1 1 0 2	39 13.1 21 14.1
ason: 14 vs. Georgia State			USC Upstate	12/16/2023 * 12/20/2023 *	35:34 19:47			-3 .333 -3 .333			8 2.9 4 3.0		1 0 2 3 0 0	21 14.1 10 13.7
areer: 14 vs. Georgia State eld Goals Attempted	(12/10/23)		at Florida St.	12/29/2023 *	33:38			-5 .400			4 3.1		2 1 0	24 14.7
eid Goals Attempted eason: 19 at Nebraska (12/	2/23)		Virginia at Pittsburgh	01/04/2024 * 01/07/2024 *	38:23 38:38			-5 .200 -4 .500			6 3.4 6 3.6		5 0 5 2 0 2	24 15.5 26 16.4
areer: 19 at Nebraska (12/2			Clemson	01/11/2024 *	23:15	8-14 .	571 0-	-2 .000	3-3 1.000	2 2	4 3.6	3 0	3 0 1	19 16.6
· Point Field Goals	/		at Duke Totals	01/14/2024 *	33:57 382:24	4-10 .4		-4 .500 -53 .340		0 0 0 5 25 22	0 3.4	1 4 28 21 2		14 16.4 230 16.4
ason: 4 vs. Georgia State ((12/10/23)		. otais			00 270 1			1000 100	1 -0				
areer: 4 vs. Georgia State (*			Player Avera											
Point Field Goals Atte	-			utes/ Points/ me game	FG Pct	3FG Pct FT		oounds/ Jame	Assists/ Tu game	rnovers/ game		'urnover tio	Steals/ game	Blocks/ game
eason: 8 at Nebraska (12/2	,		14	27.3 16.4	48.9	34.0 7	5.5	3.4	1.5	2.1		0.7	1.0	0.3
areer: 8 at Nebraska (12/2/ r ee Throws	23)													
eason: 7, 2x, last vs. Virginia	a (1///2/)													
areer: 7, 2x, last vs. Virginia														
ree Throws Attempted														
eason: 10 vs. Virginia (1/4/2	24)													
areer: 10 vs. Virginia (1/4/2	.4)													
ebounds														
eason: 8 at Georgia (12/16/	,													
areer: 8 at Georgia (12/16/	23)													
ssists eason: 5 vs. USC Upstate (1	0/00/00													
areer: 5 vs. USC Upstate (1)	,													
teals	21201201													
eason: 5 vs. Virginia (1/4/24	4)													
areer: 5 vs. Virginia (1/4/24	,													
locks														
eason: 2 vs. Creighton (11/	/													
areer: 2 vs. Creighton (11/2	23/23)													
Irnovers	4)													
ason: 5 vs. Virginia (1/4/24 areer: 5 vs. Virginia (1/4/24	,													
inutes	7													
ason: 38, 2x, last at Pitt (1	/7/24)													
areer: 39 vs. Wake Forest (2														
iscellaneous	6	00.01												
while Devibles	Career	23-24												
ouble-Doubles:	-	- 11												
ouble Figure Points: ouble Figure Rebounds:	20	11												
d Team In Points/Rebs:	- 10/0	- 7/0		D CTATICT	20					_				
)+ Points:	8	6	DUNN CAREE	n 51/11511	5									
			DUNN, Kara											
					Fie	eld Goals		oint	F-Throws	Rebou				Scoring
			SEACON TEAM	CD.CC MINU	VGEC	ECA FOR	250 254	CA DECOV	CT_ETA ETO	OFE DEF T	OTIANC		TOPIN	
			SEASON TEAM			FGA FG%			FT-FTA FT% 36-49 .735					
			SEASONTEAM2022-23GaTech2023-24GaTech	h 28-14 606/2	1.7 82-3	191 .429	14-56	.250	FT-FTA FT% 36-49 .735 40-53 .755	53 40	OT AVG 93 3.3 47 3.4	PF-FO A 53-0 39 28-0 21	9 40 8	22 214 7 14 230 16



#32

Freshman • 6'2" • Guard/Forward • Katy, Texas • Houston Christian • Major: Pyschology

THE THOMAS-HARRIS FILE

- THIS SEASON:Made collegiate debut against Coastal Carolina
 - Dropped in eight points and five rebounds in first collegiate game
 - Recorded first collegiate double-double at Rice, leading Tech on the
 - glass and hitting eight free throws
 - Owns three games scoring in double-figures, having added 15 points against Kennesaw State and 15 against Georgia State

LAST FIVE GAMES:

Had career night at Rice, recording first collegiate double-double behind 12 points and 13 rebounds...Went perfect 8-for-8 from the free throw line in the comeback win against the Owls...Dropped 15 points for season-best in win over Kennesaw State, hitting personal-high five field goals for second consecutive game in double-figures...Also had two blocks and two steals...Matched career-high in scoring with 15 points in win against Georgia State on 6-of-9 shooting.

REORGIA TEPH

CAREER & SEASON HIGHS

Points

Season: Career:

Field Goals

4.9	3.7	0.4
Points	Rebounds	Steals

Season: 15, 2x, last vs. Georgia State (12/10/23) Career: 15, 2x, last vs. Georgia State (12/10/23)

Season: 6 vs. Georgia State (12/10/23) Career: 6 vs. Georgia State (12/10/23)

Season: 9 vs. Georgia State (12/10/23) Career: 9 vs. Georgia State (12/10/23)

3- Point Field Goals Attempted Season: 1 vs. Furman (11/11/23)

Field Goals Attempted

3- Point Field Goals

#32 THOMAS-HARRIS, D'Asia

2023-24 GAME-BY-GAME

				Tot	al	3-Point	ers	Free th	nrows		Rebo	unds	5							
Opponent	Date	GS	MIN	FG-FGA	PCT	3FG-3FGA	PCT	FT-FTA	PCT	OFF	DEF	тот	AVG	PF	Α	то	BLK	STL	PTS	AVG
Coastal Carolina	11/06/2023		07:08	4-5	.800	0-0	.000	0-0	.000	2	3	5	5.0	2	0	2	0	1	8	8.0
Furman	11/11/2023		13:39	4-6	.667	0-1	.000	0-0	.000	1	6	7	6.0	2	3	1	0	1	8	8.0
at Rice	11/16/2023		22:48	2-5	.400	0-0	.000	8-8	1.000	5	8	13	8.3	2	0	3	0	0	12	9.3
Kennesaw St.	11/19/2023		13:18	5-7	.714	0-0	.000	5-8	.625	3	2	5	7.5	0	0	2	2	2	15	10.8
vs Creighton	11/23/2023		08:21	1-2	.500	0-0	.000	0-2	.000	0	2	2	6.4	1	0	0	0	0	2	9.0
vs New Mexico	11/24/2023		00:22	0-0	.000	0-0	.000	0-0	.000	0	0	0	5.3	1	0	1	0	0	0	7.5
Florida	11/29/2023		06:22	0-0	.000	0-0	.000	0-0	.000	0	4	4	5.1	0	0	0	1	0	0	6.4
Mercer	12/05/2023		04:52	0-1	.000	0-0	.000	2-2	1.000	0	1	1	4.6	1	0	1	0	0	2	5.9
Georgia St.	12/10/2023		13:46	6-9	.667	0-0	.000	3-5	.600	1	3	4	4.6	0	0	0	1	1	15	6.9
at Georgia	12/16/2023		04:00	0-1	.000	0-0	.000	0-0	.000	0	0	0	4.1	0	0	0	0	0	0	6.2
USC Upstate	12/20/2023		15:08	1-3	.333	0-0	.000	3-4	.750	1	2	3	4.0	1	2	3	0	1	5	6.1
at Florida St.	12/29/2023		05:48	0-1	.000	0-0	.000	0-2	.000	2	1	3	3.9	0	0	0	0	0	0	5.6
Virginia	01/04/2024		10:08	1-1	1.000	0-0	.000	0-0	.000	0	4	4	3.9	1	0	0	0	0	2	5.3
at Pittsburgh	01/07/2024		03:28	0-1	.000	0-0	.000	0-0	.000	0	1	1	3.7	0	0	0	0	0	0	4.9
Totals		0	129:08	24-42	.571	0-1	.000	21-31	.677	15	37	52	3.7	11	5	13	4	6	69	4.9

Player Averages

Games Played	Minutes/ game	Points/ game	FG Pct	3FG Pct	FT Pct	Rebounds/ game	Assists/ game	Turnovers/ game	Assist/Turnover ratio	Steals/ game	Blocks/ game
14	9.2	4.9	57.1	0.0	67.7	3.7	0.4	0.9	0.4	0.4	0.3

Career: 1 vs. Furman (11/11/23) **Free Throws**

Season: 8 at Rice (11/16/23) Career: 8 at Rice (11/16/23)

Free Throws Attempted

Season: 8, 2x, last vs. KSU (11/19/23) Career: 8, 2x, last vs. Kennesaw State (11/19/23)

Rebounds

Season: 13 at Rice (11/16/23) Career: 13 at Rice (11/16/23)

Assists

Season: 3 vs. Furman (11/11/23) Career: 3 vs. Furman (11/11/23)

Steals

Season: 2 vs. Kennesaw State (11/19/23) Career: 2 vs. Kennesaw State (11/19/23)

Blocks

Season: 2 vs. Kennesaw State (11/19/23) Career: 2 vs. Kennesaw State (11/19/23)

Turnovers

Season: 3, 2x, last vs. USC Upstate (12/20/23) Career: 3, 2x, last vs. USC Upstate (12/20/23) **Minutes**

Season: 22 at Rice (11/16/23) Career: 22 at Rice (11/16/23)

Miscellaneous

	Career	23-24
Double-Doubles:	1	1
Double Figure Points:	3	3
Double Figure Rebounds:	1	1
Led Team In Points/Rebs:	0/1	0/1
20+ Points:	-	-

THOMAS-HARRIS CAREER STATISTICS

THOMAS-HARRIS, D'asia

				Field Goals		3-Point		F-Throws		Rebounds								Scoring		
SEASON	TEAM	GP-GS	MIN/AVG	FG-FGA	FG%	3FG-3FGA	3FG%	FT-FTA	FT%	OFF	DEF	тот	AVG	PF-FO	A	то	BLK	STL	PTS	AVG
2023-24	GaTech	14-0	129/9.2	24-42	.571	0-1	.000	21-31	.677	15	37	52	3.7	11-0	5	13	4	6	69	4.9
TOTAL		14-0	129/9.2	24-42	.571	0-1	.000	21-31	.677	15	37	52	3.7	11-0	5	13	4	6	69	4.9

TV/RADIO ROSTER



#1 Caitlyn Wilson G • 5-10 • Grad. Cordova, Tenn. (Cincinnati/Arlington HS)



#4 Anisa Clark (a-knee-suh) G • 5-7 • Sr. McDonough, Ga. (Union Grove)



#5 Tonie Morgan G • 5-9 • So. Tallahassee, Fla. (Florida State University Schools)



#11 Aixa Wone Aranaz (eve-sha wone ah-duh-nas) F • 6-3 • 5th Yr. Pamplona, Spain (Ohio State)



#12 Jada Bediako (bead-e-AH-co) F/C • 6-3 • Fr. Brampton, Ontario (Southwest Academy)



#13 Kayla Blackshear F • 6-1 • Jr. Orlando, Fla. (Alabama/Lake Highland Prep)



#15 Avyonce Carter (ah-vee-on-ce) G • 5-10 • Jr. Norcross, Ga. (Wesleyan)



#20 Ariadna Termis (are-e-AH-na) C • 6-6 • Fr. Zaragova, Spain (IES Joaquim Blume)



#21 Sydney Johnson G • 5-9 •5th Yr. Powder Springs, Ga. (Boston University/The Lovett School)



#22 Inés Noguero (e-nez no-RAY-doh) G • 5-9 • So. Gijón, Spain (Joaquim Blume)




#23 Rusne Augustinaite (O-goose-TI-nigh-te) G • 6-0 • Fr. Siauliai, Lithuania (Montverde Aca. (Fla.))



Caleb Currier



Assistant Coach/Director of Recruiting Operations 2nd Season



Lauren James Graduate Manager 2nd Season



1st Season

Shannon Jackson Player Development Coach 3rd Season



Rachel Stewart Athletic Trainer 7th Season



#32 D'Asia Thomas-Harris FG/ • 6-2 • Fr. Katy, Texas (Houston Christian)



Nell Fortner Head Coach 5th Season



Blanche Alverson Associate Head Coach 5th Season



LaSondra Barrett Assistant Coach 2nd Season





Michael Scruggs Assistant Coach





Ashlee Villarreal Director of Operations 5th Season



Becca Bornhorst Director of External Operations/NII 2nd Season



Greg Callan Director of Scouting and Video Operations 2nd Season

Jayda Hill

Creative Director

1st Season