
GEORGIA TECH SON • 4 NATIONAL CHAMPIONSHIPS • 15 CONFERENCE CHAMPIONSHIPS • 45 BOWL APPEARANCES •

131ST SEASON ● 4 NATIONAL CHAMPIONSHIPS ● 15 CONFERENCE CHAMPIONSHIPS ● 45 BOWL APPEARANCES ● 25 BOWL VICTORIES

GEORGIA TECH (4-4, 3-2 ACC) AT VIRGINIA (2-6, 1-3 ACC)

SATURDAY, NOVEMBER 4, 2023 • 2 P.M. ET • CHARLOTTESVILLE, VA. • SCOTT STADIUM

MATCHUP AT A GLANCE



TOP STORYLINES

 Georgia Tech opens its a two-game road stint — its final road games of the 2023 season — on Saturday at Virginia.

• For the second time in three games, the Yellow Jackets (4-4, 3-2 ACC) are riding the momentum of a thrilling win over the 17th-ranked team in the nation, having come back from four different double-digit deficits in last Saturday's 46-42 triumph over No. 17 North Carolina.

 Tech is looking to snap its season-long streak of alternating losses and wins. The Jackets have not won consecutive games since claiming back-to-back victories over No. 24 Pitt (26-21) and Duke (23-20 in OT) on Oct. 1 and 8 of last season.

 To get its first consecutive wins of the season, Georgia Tech will have to defeat one of the ACC's hottest teams in a venue where the Jackets have historically had little success. Despite its 2-6 overall record, UVA has defeated then No. 10 UNC, 31-27, and dropped a 26-23 overtime decision to Miami (Fla.) in its last two games, both on the road.

• Virginia's Scott Stadium has been a house of horrors for Tech over the years, as the Yellow Jackets are just 4-14-1 all-time in Charlottesville. The Jackets have lost four-straight at UVA, with its last win coming in 2013, and are just 2-13 at Scott Stadium since their historic 41-38 triumph over the top-ranked Cavaliers in 1990.

• Highlighting a plethora of honors following his performance in last Saturday's win over UNC, Georgia Tech quarterback **Haynes King** is the reigning Davey O'Brien National Quarterback of the Week. King totaled 377 yards of offense (287 passing, 90 rushing) and threw four touchdown passes in the victory over the Tar Heels.

SERIES HISTORY	
Series Record (Streak):	Virginia leads 22-21-1 (UVA, W3) Georgia Tech leads 17-8
at Georgia Tech:	Georgia Tech leads 17-8
at Virginia:	Virginia leads 14-4-1
Neutral Sites:	N/A
Last Meeting:Virginia 16, G	eorgia Tech 9 (Oct. 20, 2022 - Atlanta, Ga.)



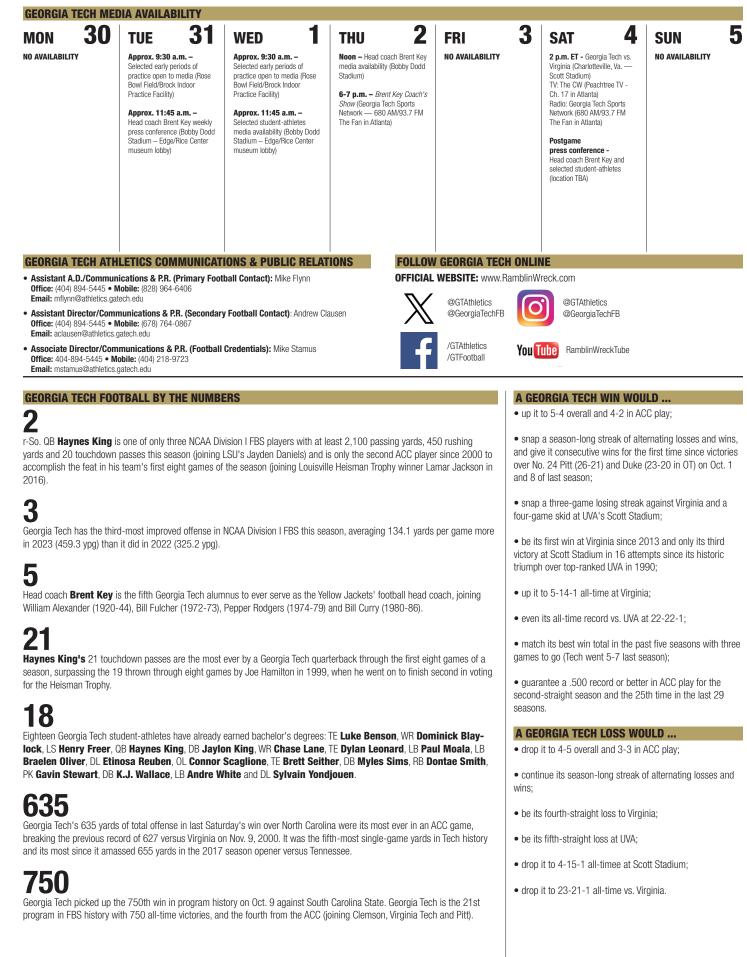
Average heights and weights of players listed on both teams' depth charts:

Georgia Tech	Virginia
6-5, 303 Offensive Line	6-4, 308
6-5, 235 Tight Ends	6-5, 248
6-0, 196Offensive Backs (QB and F	RB) 5-10, 197
6-0, 189 Receivers	6-1, 202
6-4, 279 Defensive Line	6-3, 276
6-2, 222 Linebackers	6-2, 230
6-1 187 Defensive Backs	6-0 191

TOP PER PASSING			at a Att.			TD
Georgia Tech Haynes King	1	56	253	10	2,122	21
<u>Virginia</u> Tony Muskett Anthony Colandrea		92 63	145 102	4 6	1,020 923	6 5
RUSHING	A	TT.	YDS	.	AVG.	TD
Georgia Tech Jamal Haynes Haynes King Virginia		98 59	545 462		5.6 6.7	5 3
Perris Jones	(64	360)	5.6	2
RECEIVING Georgia Tech Eric Singleton, Jr. Malik Rutherford Virginia	NC 28 34	3	YDS. 472 416		AVG. 16.9 12.2	TD 5 3
Malik Washington	68	-	935		13.8	6
TACKLES Georgia Tech	UT	AT		TT	TFL	SACK
Clayton Powell-Lee LaMiles Brooks	19 22	27 19		46 41	0.5	_
<u>Virginia</u> Jonas Sanker	50	19) (69	2.0	_

2023	GEORGIA TECH SCHED	ULE/RESU	ILTS
Overa			
Home	: 2-3 Away: 2-1 Neutra	al: 0-0 Str	eak: W1
Date	Opponent	Time/Result	TV
Sept. 1	rv/- LOUISVILLE*^ (Fri.)	L, 39-34	ESPN
Sept. 9	SOUTH CAROLINA STATE	W, 48-13	ACCNX
Sept. 16	at No. 17/19 Ole Miss	L, 48-23	SECN
Sept. 23	at -/rv Wake Forest*	W, 30-16	CW
Sept. 30	BOWLING GREEN	L, 38-27	ACCN
Oct. 7	at No. 17 Miami (Fla.)*	W, 23-20	ACCN
Oct. 21	BOSTON COLLEGE*	L, 38-23	ACCN
Oct. 28	No. 17 NORTH CAROLINA*	W, 46-42	ACCN
Nov. 4	at Virginia*	2 p.m.	CW
Nov. 11	at Clemson*		ТВА
		TBA	
Nov. 18	SYRACUSE*	TBA	TBA
Nov. 25	No. 1 GEORGIA	TBA	TBA
All times * ACC ga	Eastern; Home games in BOLD (The second s	CAPS	
	Kickoff Game (Mercedes-Benz Sta	dium)	
	r past games = AP/Coaches rank r current/future games = current	•	
	6	AF/CUACHES I	diiks
TV: The			
	-by-Play		
	yst		
	line Reporter	Τ	reavor Scales
	nta: Peachtree TV - Ch. 17		
	Georgia Tech Sports Network		
• Play-	-by-Play		Andy Demetra
• Analy	yst		Joe Hamilton
• Side	line Reporter	Chris	s Mooneyham
• In Atlar	nta: 680 AM/93.7 FM The Fan		
 Across 	Georgia: Visit RamblinWreck.com	ı for station af	filiate list
 Satellit 	e: SiriusXM 984 (app only); 119 c	or 204 (UVA bi	roadcast)
 Mobile 	Apps: GT Yellow Jackets, 680 The	e Fan, SiriusX	M, Tuneln
Online:	RamblinWreck.com, 680TheFan	.com	
	GIA TECH'S LAST GAME		
	17 North Carolina		'
	n Atlanta, Ga		
	ffense		
	ushing assing		
	urnovers		
	efense		
	ushing assing		
	akeaways		
	g Leader		
	aynes King2 ing Leaders	3-30-1, 28	7 yds., 4 TD
	alik Rutherford	6 rec., 8	3 yds., 2 TD
Er	ric Singleton, Jr		
	g Leaders	carrico 17	
	ontae Smith22 aynes King		
Ja	amal Haynes1		
	ive Leaders		
	aMiles Brooks		9 IKL

2023 GEORGIA TECH FOOTBALL GAME NOTES



GEORGIA TECH HEAD COACH BRENT KEY

Brent Key, a Georgia Tech alumnus and football letterwinner, was officially named the 21st head coach in Tech football history by Institute President Dr. Ángel Cabreraand director of athletics J Batt on Nov. 29, 2022.

Key takes the reins of the program after leading the Yellow Jackets to a 4-4 record over the final eight games of the 2022 season as interim head coach. The four wins included two road victories over nationally ranked opponents - a 26-21 win at No. 24 Pitt in his first game at the helm on Oct. 1 and a 21-17 triumph at No. 11 North Carolina on Nov. 19. The Jackets overcame a plethora of injuries including to its top two quarterbacks - to finish 5-7 overall and 4-4 in Atlantic Coast Conference play after a 1-3 (0-1 ACC) start. The overall and conference win totals were Tech's highest since 2018, as was its fourth-place finish in the ACC Coastal Division standings (the Jackets defeated all three teams that finished ahead of them in the division standings - North Carolina, Pitt and Duke)

A 2001 Georgia Tech graduate (management), Key is the fifth Tech alumnus to serve as the Yellow Jackets' head coach, joining William Alexander (1912 graduate; head coach from 1920-44), Bill Fulcher (1956; 1972-73), Pepper Rodgers (1955; 1974-79) and Bill Curry (1965; 1980-86). Key played offensive line for the Jackets from 1997-2000.

Prior to being named Georgia Tech's interim head coach on Sept. 26 of last season, Key was in his fourth season as the Yellow Jackets' assistant head coach, run game coordinator and offensive line coach. In his four seasons at his alma mater, Georgia Tech's run game produced an all-American, three all-Atlantic Coast Conference honorees and finished in the top half of the ACC in rushing offense twice. Key has also mentored a pair of all-ACC offensive linemen.

Despite battling a rash of injuries across the offensive front throughout the season, 2021 marked the second-straight season that Tech's rushing offense ranked in the top half of the ACC under Key's watch, with tackle Devin Cochran earning honorable-mention all-ACC recognition before going on to sign with the National Football League's Cincinnati Bengals.

In 2020, the Jackets ranked fourth in the ACC in fewest sacks allowed (2.3 per game) and fifth in the league in rushing (190.8 yards per game), all with a true freshman (Jordan Williams) starting 9-of-10 games at right tackle.

Despite a multitude of injuries, the Jackets' offensive line improved throughout the 2019 season, as it went through the monumental transition from an option-based scheme to a pro-style, spread attack. During a one late-season three-game stretch, Tech faced teams that ranked first (Pitt), fourth (Miami) and eighth (Virginia) nationally in sacks. Tech's offensive front allowed just five total sacks in those three games, including none against eventual ACC Coastal Division champion Virginia. In all, the Jackets didn't surrender a sack in two of its final four contests.

Key came back to his alma mater after three seasons as offensive line coach at Alabama (2016-18), where he helped lead the Crimson Tide to two Southeastern Conference championships, three College Football Playoff championship games and the 2017 national title.

In each of his three seasons at Alabama, Key's offensive lines were finalists for the Joe Moore Award, which is presented annually to the nation's top offensive front, and was the only group in the nation to receive the honor all three seasons. He also coached four All-Americans (including two unanimous picks - tackle Cam Robinson in 2016 and tackle Jonah Williams in 2018) and nine all-SEC selections (including seven first-teamers) during his time with the Tide. In addition to being unanimous All-Americans, Robinson won the 2016 Outland Trophy as the nation's best interior lineman and Williams was a finalist for the award in '18. They also won the Jacobs Blocking Trophy (SEC's top offensive lineman) in '16 and '18, respectively.

Seven linemen that Key coached in his three seasons at Alabama went on to be selected in the National Football League Draft — Jedrick Wills (No. 10 overall, Cleveland Browns, 2020), Williams (No. 11 overall, Cincinnati Bengals, 2019), Alex Leatherwood (No. 17 overall, Las Vegas Raiders, 2021), Robinson (No. 34 overall, Jacksonville Jaguars, 2017), Ross Pierschbacher (fifth round, Washington Redskins, 2019), Bradley Bozeman (sixth round, Baltimore Ravens, 2018) and Deonte Brown (sixth round, Carolina Panthers, 2021).

Key was also lauded for his work on the recruiting trail at Alabama. He was tabbed as the nation's No. 2 recruiter by 247Sports for his work in landing the Crimson Tide's 2019 class and the No. 1 recruiter in the nation for his efforts with the 2020 class.

Prior to his three-year stint at Alabama, Key spent 11 seasons at UCF (2005-15). He started at UCF as a graduate assistant and worked his way up to assistant head coach (2012-15) and offensive coordinator (2014-15). He also coached tight ends for three seasons (2006-08), offensive line for six seasons (2009-14), running backs for one season (2015), was special teams coordinator for one season (2008) and recruiting coordinator for six seasons (2007, 2010-14) with the Knights. In 2012, 2013 and 2014, Key was nominated for the Broyles Award, given to the top assistant coach in college football.

During Key's 11 seasons at UCF, the Knights won four conference championships (2007, 2010, 2013 and 2014), highlighted by a 12-1 campaign in 2013, which culminated with a 52-42 win over No. 6 Baylor. The Knights beat two top-10 teams in '13 (Baylor and No. 8 Louisville) and Key's offensive front, which did not allow a sack against Penn State, Louisville, UConn or Baylor, helped pave the way for UCF to average 441.5 yards and 34.6 points per game, both among the highest marks in program history. His offensive line also provided protection for American Athletic Conference Offensive Player of the Year Blake Bortles.

In his six seasons as UCF's offensive line coach, eight different linemen earned all-conference recognition a total of 16 times and four went on to play in the NFL, including 2011 third-round draft pick Jah Reid. He also coached an NFL draft pick at tight end in Mike Merritt (2008).

During his time at UCF, Key coached under his head coach as a student-athlete at Georgia Tech, George O'Leary.

Key got his start in coaching as a graduate assistant at Georgia Tech in 2001-02 and served as tight ends and running backs coach at Western Carolina in 2004.

Key was a four-year starter in his four seasons as a studentathlete at Georgia Tech (1997-2000). While making 44-straight starts at right guard, Key was a part of a senior class that led Georgia Tech to four-straight bowl appearances for the first time since 1953-56. As a sophomore in 1998, he helped lead Tech to a 10-2 record and a share of the ACC championship. During his junior campaign in 1999, the Jackets ranked No. 1 nationally in total offense (509.0 ypg). He was voted a team captain and all-ACC as a senior in 2000. In all, he was a key cog in an offensive front that helped the Yellow Jackets lead the ACC in rushing three times.

A Clay, Ala. native, Key, 45, was an all-state performer at Hewitt-Trussville H.S. He and his wife, Danielle, have a daughter, Harper.

THE BRENT KEY FILE	GEORGIA TECH ALUMNI TO
Personal	TECH FOOTBALL'S HEAD (
Hometown: Clay, Ala.	William Alexander
Education: Georgia Tech, 2001	Graduated from Georgia Tech: 19
Family: Wife: Danielle; Child: Harper	Seasons as head coach: 1920-44 Record as head coach: 134-95-1
Coaching Experience	Bill Fulcher
2001-02 – Georgia Tech (Graduate Assistant)	Graduated from Georgia Tech: 19
2004 – Western Carolina (Tight Ends/Running Backs)	Seasons as head coach: 1972-73
2005 – UCF (Graduate Assistant)	Record as head coach: 12-10-1
2006 – UCF (Tight Ends)	Pepper Rodgers
2007 – UCF (Tight Ends/Recruiting Coordinator)	Graduated from Georgia Tech: 19
2008 – UCF (Tight Ends/Special Teams Coordinator)	Seasons as head coach: 1974-79
2009 – UCF (Offensive Line)	Record as head coach: 34-31-2
2010-11 – UCF (Offensive Line/Recruiting Coordinator)	Bill Curry
2012-13 – UCF – (Asst. Head Coach/OL/Recruiting Coord.)	Graduated from Georgia Tech: 19
2014 – UCF (Asst. Head Coach/OC/OL/Recruiting Coord.)	Seasons as head coach: 1980-86
2015 – UCF (Asst. Head Coach/OL/Running Backs	Record as head coach: 31-43-4
2016-18 – Alabama (Offensive Line)	Brent Key
2019-22 – Georgia Tech (Asst. HC/Run Game Coord./OL)	Graduated from Georgia Tech: 20
2022 – Georgia Tech (Interim Head Coach)	Seasons as head coach: 2022 (in
2023- – Georgia Tech (Head Coach)	Record as head coach: 8-8 (.500

TO SERVE AS COACH

912 44 (25 seasons) 15 (.580)

956 73 (Two seasons) (.543)

955 79 (Six seasons) (.522)

965 36 (Seven seasons) (.423)

001 interim); 2023 (permanent) 0)

NOTING LAST WEEK'S WIN OVER NO. 17 UNC

• Georgia Tech erased an 11-point deficit with 22 points in the final 13 minutes of its 46-42 win over 17th-ranked North Carolina at Bobby Dodd Stadium at Hyundai Field.

• Tech outscored UNC, 22-7, in the fourth quarter, scoring touchdowns on its first three possessions of the period before picking up a pair of first downs on the final series to seal the victory.

• Georgia Tech amassed 635 yards of total offense in the victory, its most ever in an Atlantic Coast Conference game, its fifth-most ever and its most since it had 655 yards in the 2017 season opener versus Tennessee (a 42-41, double-overtime loss in the Chick-fil-A Kickoff Game at Mercedes-Benz Stadium).

• The Yellow Jackets racked up 265 yards of offense in the fourth quarter alone, including a whopping 246 yards on the ground.

• Tech's 348 rushing yards for the game were its most since it had 377 yards on the ground in a 56-33 win over Duke on Nov. 28, 2020.

• Georgia Tech's 46 points were its fifth-most ever against a nationally ranked opponent and its most since its 49-34 victory over No. 7 Mississippi State in the 2014 Orange Bowl.

• The Jackets' fourth-quarter touchdown drives covered 88, 75 and 79 yards.

• r-So. QB **Haynes King** accounted for 377 yards of total offense himself (287 passing, 90 rushing) and threw for four touchdowns (42, 35, 14 and 5 yards).

• r-So. WR **Malik Rutherford** and r-Jr. TE **Brett Seither** had two touchdown receptions apiece, capped by Seither's 5-yard game-winner with 4:28 to go in the ballgame.

• Georgia Tech moved to 4-0 under head coach **Brent Key** against nationally ranked ACC opponents:

- W, 26-21 at No. 24 Pitt Oct. 1, 2022
- W, 21-17 at No. 13/11 North Carolina Nov. 19, 2022
- W, 23-20 at No. 17 Miami (Fla.) Oct. 7, 2023
- W, 46-42 vs. No. 17 North Carolina Oct. 28, 2023

• Tech defeated a nationally ranked team at home for the first time since a 45-22 win over No. 21/20 North Carolina on Sept. 25, 2021 at Mercedes-Benz Stadium.

• The Yellow Jackets defeated a nationally ranked team at Bobby Dodd Stadium at Hyundai Field for the first time since a 28-22 win over No. 17 Virginia Tech on Nov. 11, 2017.

• The teams' 1,212 combined yards of total offense were the most ever in a Georgia Tech game (prev.: 1,206 at Virginia – Oct. 23, 2021).

• King's .767 (23-of-30) completion percentage was the second-highest in school history (min. 30 attempts), behind only George Godsey's .784 completion percentage (29-of-37) against Virginia on Nov. 9, 2000.

• King threw four touchdown passes for the third time this season, tying Joe Hamilton's school record for most games with at least four touchdown passes in a season (Hamilton accomplished the feat in 1999, when he finished second in voting for the Heisman Trophy).

• r-Sr. RB **Dontae Smith's** 178 rushing yards were the most by a Yellow Jacket since QB Tobias Oliver's 215 rushing yards at Virginia Tech and the most by a Tech running back since KirVonte Benson's 196 at Pitt on Sept. 23, 2017.

GEORGIA TECH-VIRGINIA SERIES HISTORY

• Georgia Tech and Virginia are squaring off for the 45th time in a series that dates back to 1965.

• Virginia holds a narrow 22-21-1 edge in the all-time series.

• The home team has dominated the series, as Georgia Tech is 17-8 against Virginia at home but just 4-14-1 at UVA.

• Virginia's Scott Stadium has been a house of horrors for the Yellow Jackets, who have lost four-straight in Charlottesville and are just 2-13 at UVA since its historic 41-38 win over the top-ranked Cavaliers en route to the 1990 national championship.

• Virginia has won the last three meetings in the series overall — 33-28 at UVA in 2019, 48-40 at UVA in 2021 and 16-9 at GT last season.

• Each of the last five games and six of the last seven meetings between Tech and Virginia have been decided by eight points or less.

• The Yellow Jackets and Cavaliers met for 38-straight seasons from 1982, the year prior to Georgia Tech becoming a full-fledged member of the ACC, until 2019. Tech and UVA did not play each other in 2020 due to the ACC's reconfigured schedule caused by the Covid-19 pandemic, but have played every season since, making this the 41st time in 42 seasons that the Jackets and Hoos have squared off on the gridiron.

GEORGIA TECH-VIRGINIA SERIES RESULTS

	RA	NK		GT R	ESULT
DATE	GT	UVA	H/A	W/L/T	SCORE
11/13/1965	-	-	Н	W	42-19
11/5/1966	5	-	Н	W	14-13
10/5/1974	-	-	Н	W	28-24
10/2/1976	-	-	Н	W	35-14
11/6/1982	-	-	Н	W	38-32
11/3/1983 (TH)	-	-	Н	W	31-27
10/13/1984	20	-	A	Т	20-20
9/21/1985	-	-	Н	L	13-24
9/20/1986	-	-	A	W	28-14
11/7/1987	-	-	Н	L	14-23
9/17/1988	-	-	A	L	16-17
9/16/1989	-	-	Н	L	10-17
11/3/1990	16/14	1/1	A	W	41-38
9/19/1991 (TH)	17/19	_	H	W	24-21
9/19/1992	22/20	20/19	A	L	24-55
9/16/1993 (TH)	_	25/23	Н	L	14-35
10/15/1994	-	_	Н	L	7-24
9/16/1995	-	16/17	A	L	14-41
10/5/1996	-	12/11	H	W	13-7
11/8/1997	-	-	A		31-35
10/17/1998	25/25	7/6	H	W	41-38
11/6/1999	7/7	-	A		38-45
11/9/2000 (TH)	24/-	-	H	W	35-0
11/10/2001	20/17	-	A		38-39
10/26/2002	-	-	Н	W	23-15
11/22/2003	-	-	A		17-29
11/20/2004	-	18/18	H	L	10-30
11/12/2005	24/24	-	A		17-27
9/21/2006 (TH)	_	-	Н	W	24-7
9/22/2007	-	-	A	L	23-28
10/25/2008	21/21	-	Н	L	17-24
10/24/2009	11/13	-	A	W	34-9
10/9/2010	_	-	Н	W	33-21
10/15/2011	12/12	-	A	L	21-24
9/15/2012	rv/rv	-/rv	Н	W	56-20
10/26/2013	_	-	A	W	35-25
11/1/2014	-	-	Н	W	35-10
10/31/2015	-	-	A	L	21-27
11/19/2016	-	-	H	W	31-17
11/4/2017	-	-	A	L	36-40
11/17/2018	-	-	H	Wot	30-27
11/9/2019	-	-	A	L	28-33
10/23/2021	-	-	A	L	40-48
10/20/2022	-	-	Н		9-16

• Georgia Tech has a special connection to Charlottesville, as athletics director **J Batt** was raised in UVA's hometown and attended Charlottesville H.S., where he was a standout soccer player before going on to win the 2001 national championship as a goalkeeper at North Carolina.

			IRGINIA • S.	- ,	
GEORGI	A TECH /				
-	ALL	H	Α	N	BOWL
Top 25	96-184-6	51-83-4	28-92-2	17-13	16-8
vs. ACC	32-47	19-21	12-25	1-2	0-0
vs. No. 1	2-12-1	1-4-1	1-8	0-0	0-0
vs. No. 2	0-10-1	0-5-1	0-4	0-1	0-0
vs. No. 3	1-11	0-6	1-5	0-0	0-0
vs. No. 4	3-12	2-8	1-4	0-0	0-0
vs. No. 5	3-13	1-8	2-6	0-0	0-0
vs. No. 6	5-7	3-4	1-4	1-0	1-0
vs. No. 7	3-13	2-5	0-6	1-2	1-1
vs. No. 8	5-10	3-4	1-6	1-0	1-0
vs. No. 9	7-11	4-3	1-6	1-1	1-1
vs. No. 10	4-10	0-4	1-5	3-1	3-1
vs. No. 11	4-7	1-2	1-4	2-1	2-1
vs. No. 12	5-6	2-2	2-4	1-0	1-0
vs. No. 13	7-8	2-2	3-3	1-2	1-1
vs. No. 14	2-12	1-7	1-5	0-0	0-0
vs. No. 15	4-6-2	3-5-1	0-1-1	1-0	1-0
vs. No. 16	5-5-2	4-0-1	1-4-1	0-1	0-0
vs. No. 17	11-6	7-2	2-2	2-2	2-2
vs. No. 18	7-7	4-3	3-4	0-0	0-0
vs. No. 19	7-3	2-1	3-2	2-0	2-0
vs. No. 20	4-8	3-5	1-3	0-0	0-0
vs. No. 21	2-1	2-1	0-0	0-0	0-0
vs. No. 22	2-4	2-2	0-2	0-0	0-0
vs. No. 23	3-1	1-0	2-0	0-1	0-1
vs. No. 24	1-0	0-0	1-0	0-0	0-0
vs. No. 25	2-4*	1-2	0-1	1-1	0-0

One win vacated due to NCAA sanctions

TECH NOTES vs. RANKED OPPONENTS

• Georgia Tech is 4-2 against ranked opponents under head coach **Brent Key**, including an ultra-impressive 4-0 record against ranked Atlantic Coast Conference competition, with three of the four wins coming on the road (26-21 at No. 24 Pitt - Oct. 1, 2022; 21-17 at No. 13/11 North Carolina - Nov. 19, 2022; 23-20 at No. 17 Miami (Fla.) - Oct. 7, 2023; 46-42 vs. No. 17 North Carolina - Oct. 28, 2023).

• Tech is 2-1 against ranked teams this season after going 2-3 against ranked opponents in 2022, which marks the first time since 2008 and 2009 that the Yellow Jackets have beaten multiple ranked teams in consecutive seasons.

Key became the second coach in Georgia Tech history to ever defeat a ranked opponent in his first game as the Yellow Jackets' head coach when the Yellow Jackets knocked off No. 24 Pitt, 26-21, on Oct. 1 of last season. Tech head coaches were previously 1-4 when facing nationally ranked teams in their GT debuts (Bill Fulcher – L, 34-3 vs. No. 15 Tennessee – 1972; Pepper Rodgers – L, 31-7 vs. No. 2 Notre Dame – 1974; Bill Curry – L, 26-3 vs. No. 2 Alabama – 1980; Mac McWhorter – W, 24-14 vs. No. 11 Stanford – 2001 Seattle Bowl; Geoff Collins – L, 52-14 vs. No. 1

• Tech has played the No. 17-ranked team in the Associated Press poll three times this season (Sept. 16 at No. 17 Ole Miss, Oct. 7 at No. 17 Miami (Fla.) and Oct. 28 vs. No. 17 North Carolina), which marks only the second time in program history that the Yellow Jackets have played three teams in a season with the same AP ranking. In 1959, the Jackets played three teams that were ranked No. 6 in the AP poll — SMU (W, 16-12 on Sept. 26), Clemson (W, 16-6 on Oct. 3) and Georgia (L, 21-14 on Nov. 28).

2023 GEORGIA TECH FOOTBALL GAME NOTES GAME 9 AT VIRGINIA • SATURDAY, NOVEMBER 4

	SOCIATED PRESS	TOP 25	POLL (W	/EEK 10)
ear	n (1st-place votes)	Record	Points	Trend
	Georgia (48)	8-0	1553	-
	Michigan (9)	8-0	1494	-
3.	Ohio State (3)	8-0	1446	-
1.	Florida State (3)	8-0	1421	-
ō.	Washington	8-0	1327	-
ò.	Oregon	7-1	1235	+2
7.	Texas	7-1	1189	-
3.	Alabama	7-1	1114	+1
).	Penn State	7-1	1044	+1
10.	Oklahoma	7-1	1010	-4
11.	Ole Miss	7-1	990	+1
12.	Notre Dame	7-2	847	+2
13.	LSU	6-2	816	+2
14.	Missouri	7-1	714	+2
15.	Lousiville	7-1	666	+3
16.	Oregon State	6-2	557	-5
17.	Air Force	8-0	526	+2
18.	Utah	6-2	510	-5
19.	Tennessee	6-2	473	+2
20.	UCLA	6-2	331	+3
21.	Tulane	7-1	303	+1
22.	Kansas	6-2	250	-
23.	James Madison	8-0	192	+2
24.	USC	7-2	139	-
<u>4</u> .		0.0	440	NR
25. Othe 47, F	Kansas State rs receiving votes: Oklah resno St. 16, <i>Miami 11</i> , CA COACHES TOP	Arizona 6, To	oledo 3, Rut <u>i</u>	<i>ina 54</i> , Libert gers 2
25. Othe 47, F AF(rs receiving votes: Oklah Fresno St. 16, <i>Miami 11</i> ,	oma St. 77, Arizona 6, To	<i>North Caroli</i> bledo 3, Rute	<i>ina 54</i> , Libert gers 2
25. Othe 47, F AF(Tear	rs receiving votes: Oklah Fresno St. 16, <i>Miami 11</i> , CA COACHES TOP	oma St. 77, Arizona 6, To 25 POLI	<i>North Caroli</i> bledo 3, Rute L (WEEK	<i>ina 54</i> , Liberi gers 2 10)
25. Othe 47, F AF(Fea)	rs receiving votes: Oklah Fresno St. 16, <i>Miami 11</i> , CA COACHES TOP n (1st-place votes)	oma St. 77, Arizona 6, To 25 POLI Record	<i>North Caroli</i> oledo 3, Rut <u>g</u> L (WEEK Points	<i>ina 54</i> , Liberi gers 2 10)
25. Dthe 47, F AF(fea 1. 2.	rs receiving votes: Oklah Fresno St. 16, <i>Miami 11</i> , CA COACHES TOP n (1st-place votes) <i>Georgia (58)</i>	oma St. 77, Arizona 6, To 25 POLI Record <i>8-0</i>	North Caroli bledo 3, Rute L (WEEK Points 1590	<i>ina 54</i> , Liberi gers 2 10)
25. Othe 47, F AF(Teau 1. 2. 3.	rs receiving votes: Oklah Fresno St. 16, <i>Miami 11</i> , CA COACHES TOP n (1st-place votes) <i>Georgia (58)</i> Michigan (3)	oma St. 77, Arizona 6, To 25 POLI Record <i>8-0</i> 8-0	North Caroli bledo 3, Rute L (WEEK Points 1590 1520	<i>ina 54</i> , Liberi gers 2 10)
25. Othe 47, F AF(<i>Tean</i> <i>1.</i> 2. 3.	rs receiving votes: Oklah Fresno St. 16, <i>Miarni 11</i> , CA COACHES TOP n (1st-place votes) <i>Georgia (58)</i> Michigan (3) Ohio State (3)	oma St. 77, Arizona 6, To 25 POLI Record <i>8-0</i> 8-0 8-0 8-0	North Caroli bledo 3, Rute L (WEEK Points 1590 1520 1454	<i>ina 54</i> , Liberi gers 2 10)
25. Othe 47, F AF(7ean 7. 2. 3. 4.	rs receiving votes: Oklah Fresno St. 16, <i>Miarni 11</i> , CA COACHES TOP n (1st-place votes) <i>Georgia (58)</i> Michigan (3) Ohio State (3) Florida State	oma St. 77, Arizona 6, To 25 POLI Record <i>8-0</i> 8-0 8-0 8-0 8-0	North Caroli Diedo 3, Rute L (WEEK Points 1590 1520 1454 1439	<i>ina 54</i> , Liberi gers 2 10)
25. Othe 47, F AF(7. 2. 3. 4. 5.	rs receiving votes: Oklah Fresno St. 16, <i>Miami 11</i> , CA COACHES TOP n (1st-place votes) <i>Georgia (58)</i> Michigan (3) Ohio State (3) Florida State Washington	oma St. 77, Arizona 6, Tr 25 POLL Record <i>8-0</i> <i>8-0</i> <i>8-0</i> <i>8-0</i> <i>8-0</i> <i>8-0</i> <i>8-0</i>	North Caroli oledo 3, Ruty L (WEEK Points 1590 1520 1454 1439 1344	na 54, Liberi gers 2 10) Trend - - - -
25. Othe 47, F AF(7. 2. 3. 4. 5. 5. 7.	rs receiving votes: Oklah iresno St. 16, <i>Miami 11</i> , CA COACHES TOP n (1st-place votes) <i>Georgia (58)</i> Michigan (3) Ohio State (3) Florida State Washington Texas	oma St. 77, Arizona 6, Tr 25 POLL Record <i>8-0</i> <i>8-0</i> <i>8-0</i> <i>8-0</i> <i>8-0</i> <i>8-0</i> <i>8-0</i> <i>8-0</i> <i>8-0</i>	North Caroli oledo 3, Ruty L (WEEK Points 1590 1520 1454 1439 1344 1212	na 54, Liberi gers 2 10) Trend - - - - +1
25. Dthe 47, F AF(7. 3. 4. 5. 5. 7. 3.	rs receiving votes: Oklah iresno St. 16, <i>Miami 11</i> , CA COACHES TOP n (1st-place votes) <i>Georgia (58)</i> Michigan (3) Ohio State (3) Florida State Washington Texas Oregon	oma St. 77, Arizona 6, Tr 25 POLL Record <i>8-0</i> <i>8-0</i> <i>8-0</i> <i>8-0</i> <i>8-0</i> <i>8-0</i> <i>8-0</i> <i>8-0</i> <i>8-0</i> <i>8-0</i> <i>8-0</i> <i>8-0</i> <i>8-0</i>	North Caroli oledo 3, Ruty L (WEEK Points 1590 1520 1454 1439 1344 1212 1211	na 54, Liberi gers 2 10) Trend - - - - +1 +2
25. Othe 47, F 47, F 7 6 7. 3. 4. 5. 5. 5. 5. 7. 3. 9.	rs receiving votes: Oklah irresno St. 16, <i>Miami 11</i> , CA COACHES TOP n (1st-place votes) <i>Georgia (58)</i> Michigan (3) Ohio State (3) Florida State Washington Texas Oregon Alabama	oma St. 77, Arizona 6, Tr 25 POLL Record <i>8-0</i> <i>8-0</i> <i>8-0</i> <i>8-0</i> <i>8-0</i> <i>8-0</i> <i>8-0</i> <i>8-0</i> <i>8-0</i> <i>8-0</i> <i>8-0</i> <i>7-1</i> <i>7-1</i>	North Caroli oledo 3, Ruty L (WEEK Points 1590 1520 1454 1439 1344 1212 1211 1187	na 54, Liber gers 2 10) Trend - - - - +1 +2 -
25. Othe 47, F 47, F 7 6 7. 7. 3. 4. 5. 5. 4. 5. 5. 7. 3. 9. 10.	rs receiving votes: Oklah Fresno St. 16, <i>Miami 11</i> , CA COACHES TOP n (1st-place votes) <i>Georgia (58)</i> Michigan (3) Ohio State (3) Florida State Washington Texas Oregon Alabama Penn State	oma St. 77, Arizona 6, Tr 25 POLL Record <i>8-0</i> <i>8-0</i> <i>8-0</i> <i>8-0</i> <i>8-0</i> <i>8-0</i> <i>8-0</i> <i>8-0</i> <i>8-0</i> <i>8-0</i> <i>8-0</i> <i>8-0</i> <i>8-0</i> <i>8-0</i> <i>8-0</i> <i>8-0</i> <i>8-0</i> <i>8-0</i> <i>8-0</i> <i>8-0</i> <i>8-0</i> <i>8-0</i> <i>8-0</i> <i>8-0</i> <i>8-0</i> <i>8-0</i> <i>8-0</i> <i>8-0</i> <i>8-0</i> <i>8-0</i> <i>8-0</i> <i>8-0</i> <i>8-0</i> <i>8-0</i> <i>8-0</i> <i>8-0</i> <i>8-0</i> <i>8-0</i> <i>8-0</i> <i>8-0</i> <i>8-0</i> <i>8-0</i> <i>8-0</i> <i>8-0</i> <i>8-0</i> <i>8-0</i> <i>8-0</i> <i>8-0</i> <i>8-0</i> <i>8-0</i> <i>8-0</i> <i>8-0</i> <i>8-0</i> <i>8-0</i> <i>8-0</i> <i>8-0</i> <i>8-0</i> <i>8-0</i> <i>8-0</i> <i>8-0</i> <i>8-0</i> <i>8-0</i> <i>8-0</i> <i>8-0</i> <i>8-0</i> <i>8-0</i> <i>8-0</i> <i>8-0</i> <i>8-0</i> <i>8-0</i> <i>8-0</i> <i>8-0</i> <i>8-0</i> <i>8-0</i> <i>8-0</i> <i>8-0</i> <i>8-0</i> <i>8-1</i> <i>7-1</i> <i>7-1</i> <i>7-1</i> <i>7-1</i> <i>7-1</i> <i>7-1</i> <i>7-1</i>	North Caroli oledo 3, Rute Points 1590 1520 1454 1439 1344 1212 1211 1187 1072	na 54, Liber gers 2 10) Trend - - - - +1 +2 - +1 +1
25. Othe 47, F 47, F 7. 7. 3. 4. 5. 5. 7. 3. 7. 7. 3. 7. 10. 11.	rs receiving votes: Oklah Fresno St. 16, <i>Miami 11</i> , CA COACHES TOP n (1st-place votes) <i>Georgia (58)</i> Michigan (3) Ohio State (3) Florida State Washington Texas Oregon Alabama Penn State <i>Ole Miss</i>	oma St. 77, Arizona 6, Tr 25 POLL Record <i>8-0</i> <i>8-0</i> <i>8-0</i> <i>8-0</i> <i>8-0</i> <i>8-0</i> <i>8-0</i> <i>8-0</i> <i>8-0</i> <i>8-0</i> <i>8-0</i> <i>8-0</i> <i>8-0</i> <i>8-0</i> <i>8-0</i> <i>8-0</i> <i>8-0</i> <i>8-0</i> <i>8-0</i> <i>8-0</i> <i>8-0</i> <i>8-0</i> <i>8-0</i> <i>8-0</i> <i>8-0</i> <i>8-0</i> <i>8-0</i> <i>8-0</i> <i>8-0</i> <i>8-0</i> <i>8-0</i> <i>8-0</i> <i>8-0</i> <i>8-0</i> <i>8-0</i> <i>8-0</i> <i>8-0</i> <i>8-0</i> <i>8-0</i> <i>8-0</i> <i>8-0</i> <i>8-0</i> <i>8-0</i> <i>8-0</i> <i>8-0</i> <i>8-0</i> <i>8-0</i> <i>8-0</i> <i>8-0</i> <i>8-0</i> <i>8-0</i> <i>8-0</i> <i>8-0</i> <i>8-0</i> <i>8-0</i> <i>8-0</i> <i>8-0</i> <i>8-0</i> <i>8-0</i> <i>8-0</i> <i>8-0</i> <i>8-0</i> <i>8-0</i> <i>8-0</i> <i>8-0</i> <i>8-0</i> <i>8-0</i> <i>8-0</i> <i>8-0</i> <i>8-0</i> <i>8-0</i> <i>8-0</i> <i>8-0</i> <i>8-0</i> <i>8-0</i> <i>8-0</i> <i>8-0</i> <i>8-1</i> <i>7-1</i> <i>7-1</i> <i>7-1</i> <i>7-1</i> <i>7-1</i> <i>7-1</i> <i>7-1</i> <i>7-1</i> <i>7-1</i> <i>7-1</i> <i>7-1</i>	North Caroli oledo 3, Rute Points 1590 1520 1454 1439 1344 1212 1211 1187 1072 1021	na 54, Liber gers 2 10) Trend - - - - +1 +2 - +1 +1 +1 +1
25. Othe 47, F AF(7. 3. 4. 5. 7. 3. 3. 7. 3. 7. 10. 11. 12.	rs receiving votes: Oklah Fresno St. 16, <i>Miami 11</i> , CA COACHES TOP n (1st-place votes) <i>Georgia (58)</i> Michigan (3) Ohio State (3) Florida State Washington Texas Oregon Alabama Penn State <i>Ole Miss</i> Oklahoma	oma St. 77, Arizona 6, To 25 POLI Record 8-0 8-0 8-0 8-0 8-0 8-0 7-1 7-1 7-1 7-1 7-1 7-1	North Caroli oledo 3, Rute Points 1590 1520 1454 1439 1344 1212 1211 1187 1072 1021 948	na 54, Liber gers 2 10) Trend - - - +1 +2 - +1 +1 +1 +1 -5
25. Othe 47, F 47, F 7 6. 7. 3. 4. 5. 5. 5. 7. 3. 7. 3. 10. 11. 12. 13.	rs receiving votes: Oklah Fresno St. 16, <i>Miami 11</i> , CA COACHES TOP n (1st-place votes) <i>Georgia (58)</i> Michigan (3) Ohio State (3) Florida State Washington Texas Oregon Alabama Penn State <i>Ole Miss</i> Oklahoma Notre Dame	oma St. 77, Arizona 6, To 25 POLL Record 8-0 8-0 8-0 8-0 8-0 8-0 8-0 7-1 7-1 7-1 7-1 7-1 7-1 7-1 7-1 7-2	North Caroli oledo 3, Ruty Points 1590 1520 1454 1439 1344 1212 1211 1187 1072 1021 948 847	na 54, Liber gers 2 10) Trend - - - +1 +2 - +1 +1 -5 +2
25. Othe 47, F 47, F 7. 2. 3. 4. 5. 5. 5. 5. 5. 6. 7. 8. 9. 11. 12. 13. 11. 12. 13. 14.	rs receiving votes: Oklah Fresno St. 16, <i>Miami 11</i> , CA COACHES TOP n (1st-place votes) <i>Georgia (58)</i> Michigan (3) Ohio State (3) Florida State Washington Texas Oregon Alabama Penn State <i>Ole Miss</i> Oklahoma Notre Dame LSU	oma St. 77, Arizona 6, To 25 POLL Record 8-0 8-0 8-0 8-0 8-0 8-0 8-0 8-0 7-1 7-1 7-1 7-1 7-1 7-1 7-1 7-1 7-2 6-2	North Caroli Diedo 3, Ruty Points 1590 1520 1454 1439 1344 1212 1211 1187 1072 1021 948 847 809	na 54, Liber gers 2 10) Trend - - - +1 +2 - +1 +1 -5 +2 +2 +2
25. Othe 47, F AF (7. 3. 4. 5. 5. 5. 7. 3. 7. 3. 9. 11. 12. 13. 14. 15.	rs receiving votes: Oklah Fresno St. 16, <i>Miami 11</i> , CA COACHES TOP n (1st-place votes) <i>Georgia (58)</i> Michigan (3) Ohio State (3) Florida State Washington Texas Oregon Alabama Penn State <i>Ole Miss</i> Oklahoma Notre Dame LSU Missouri	oma St. 77, Arizona 6, To 25 POLL Record 8-0 8-0 8-0 8-0 8-0 8-0 8-0 8-0 7-1 7-1 7-1 7-1 7-1 7-1 7-1 7-1 7-2 6-2 7-1	North Caroli Diedo 3, Ruty Points 1590 1520 1454 1439 1344 1212 1211 1187 1072 1021 948 847 809 741	na 54, Liber gers 2 10) Trend - - - +1 +2 - +1 +1 -5 +2 +2 +2 +2 +2
25. Othe 47, f AF(7. 3. 4. 5. 5. 5. 7. 3. 10. 11. 12. 13. 14. 15. 10. 11. 15. 16.	rs receiving votes: Oklah resno St. 16, <i>Miami 11</i> , CA COACHES TOP n (1st-place votes) <i>Georgia (58)</i> Michigan (3) Ohio State (3) Florida State Washington Texas Oregon Alabama Penn State <i>Ole Miss</i> Oklahoma Notre Dame LSU Missouri <i>Lousiville</i>	oma St. 77, Arizona 6, Tr 25 POLL Record <i>8-0</i> <i>8-0</i> <i>8-0</i> <i>8-0</i> <i>8-0</i> <i>8-0</i> <i>8-0</i> <i>8-0</i> <i>8-0</i> <i>8-0</i> <i>8-0</i> <i>8-0</i> <i>8-0</i> <i>8-0</i> <i>8-0</i> <i>8-0</i> <i>8-0</i> <i>8-0</i> <i>8-0</i> <i>8-0</i> <i>8-0</i> <i>8-0</i> <i>8-0</i> <i>8-0</i> <i>8-0</i> <i>8-0</i> <i>8-0</i> <i>8-0</i> <i>8-0</i> <i>8-0</i> <i>8-0</i> <i>8-0</i> <i>8-0</i> <i>8-0</i> <i>8-0</i> <i>8-0</i> <i>8-0</i> <i>8-0</i> <i>8-0</i> <i>8-0</i> <i>8-0</i> <i>8-0</i> <i>8-0</i> <i>8-0</i> <i>8-0</i> <i>8-0</i> <i>8-0</i> <i>8-0</i> <i>8-0</i> <i>8-0</i> <i>8-0</i> <i>8-0</i> <i>8-0</i> <i>8-0</i> <i>8-0</i> <i>8-0</i> <i>8-0</i> <i>8-0</i> <i>8-0</i> <i>8-0</i> <i>8-0</i> <i>8-0</i> <i>8-0</i> <i>8-0</i> <i>8-0</i> <i>8-0</i> <i>8-0</i> <i>8-0</i> <i>8-0</i> <i>8-0</i> <i>8-0</i> <i>8-0</i> <i>8-0</i> <i>8-0</i> <i>8-0</i> <i>8-0</i> <i>8-0</i> <i>8-1</i> <i>7-1</i> <i>7-1</i> <i>7-1</i> <i>7-1</i> <i>7-1</i> <i>7-1</i> <i>7-1</i> <i>7-2</i> <i>6-2</i> <i>7-1</i> <i>7-2</i> <i>6-2</i> <i>7-1</i> <i>7-1</i> <i>7-2</i> <i>6-2</i> <i>7-1</i> <i>7-1</i> <i>7-1</i> <i>7-2</i> <i>6-2</i> <i>7-1</i> <i>7-1</i> <i>7-1</i> <i>7-2</i> <i>8-2</i> <i>7-1</i> <i>7-1</i> <i>7-1</i> <i>7-2</i> <i>8-2</i> <i>7-1</i> <i>7-1</i> <i>7-2</i> <i>8-2</i> <i>7-1</i> <i>7-1</i> <i>7-2</i> <i>8-2</i> <i>7-1</i> <i>7-1</i> <i>7-2</i> <i>8-2</i> <i>7-1</i> <i>7-1</i> <i>7-2</i> <i>8-2</i> <i>7-1</i> <i>7-1</i> <i>7-2</i> <i>8-2</i> <i>7-1</i> <i>7-1</i> <i>7-2</i> <i>8-2</i> <i>7-1</i>	North Caroli Diedo 3, Ruty Points 1590 1520 1454 1439 1344 1212 1211 1187 1072 1021 948 847 809 741 701	na 54, Liber gers 2 10) Trend - - - - +1 +1 +2 - +1 +1 +1 -5 +2 +2 +2 +2 +2 +3
25. Othe 47, f AF(7. 2. 3. 4. 5. 5. 6. 7. 7. 8. 9. 11. 12. 13. 14. 13. 14. 15. 13. 14. 17. 13.	rs receiving votes: Oklah rresno St. 16, <i>Miami 11</i> , CA COACHES TOP n (1st-place votes) <i>Georgia (58)</i> Michigan (3) Ohio State (3) Florida State Washington Texas Oregon Alabama Penn State <i>Ole Miss</i> Oklahoma Notre Dame LSU Missouri <i>Lousiville</i> Tennessee	oma St. 77, Arizona 6, Tr 25 POLL Record 8-0 8-0 8-0 8-0 8-0 8-0 8-0 8-0 7-1 7-1 7-1 7-1 7-1 7-1 7-1 7-2 6-2 7-1 7-1 6-2	North Caroli Diedo 3, Ruty Points 1590 1520 1454 1439 1344 1212 1211 1187 1072 1021 948 847 809 741 701 553	na 54, Liber gers 2 10) Trend - - - - +1 +1 +2 - +1 +1 +2 - +2 +2 +2 +2 +2 +3 +4
25. 25. 25. 247, F 47, F 47, F 7. 3. 4. 5. 5. 7. 3. 10. 11. 12. 13. 14. 15. 14. 15. 14. 15. 14. 15. 14. 15. 14. 15. 11. 15. 11. 15. 11. 15. 11. 15. 11. 15. 11. 15. 11. 15. 11. 15. 15	rs receiving votes: Oklah rresno St. 16, <i>Miami 11</i> , CA COACHES TOP n (1st-place votes) <i>Georgia (58)</i> Michigan (3) Ohio State (3) Florida State Washington Texas Oregon Alabama Penn State <i>Ole Miss</i> Oklahoma Notre Dame LSU Missouri <i>Lousiville</i> Tennessee Air Force	oma St. 77, Arizona 6, Tr 25 POLL Record 8-0 8-0 8-0 8-0 8-0 8-0 8-0 8-0 7-1 7-1 7-1 7-1 7-1 7-1 7-1 7-1 7-1 7-1	North Caroli Diedo 3, Rute Points 1590 1520 1454 1439 1344 1212 1211 1187 1072 1021 948 847 809 741 701 553 523	na 54, Liber gers 2 10) Trend - - - +1 +1 +2 - +1 +1 +2 - +2 +2 +2 +3 +4 +2
25. Othe 47, F 47, F 7. 2. 3. 4. 5. 5. 5. 7. 3. 7. 3. 4. 7. 3. 7. 11. 12. 13. 11. 12. 13. 14. 15. 11. 12. 13. 11. 12. 13. 11. 12. 13. 11. 12. 13. 11. 12. 13. 14. 15. 11. 12. 13. 14. 15. 15. 11. 12. 11. 12. 13. 14. 15. 15. 11. 12. 11. 12. 13. 14. 15. 15. 15. 11. 12. 11. 12. 13. 14. 15. 15. 15. 15. 17. 17. 17. 17. 17. 17. 17. 17. 17. 17	rs receiving votes: Oklah rresno St. 16, <i>Miami 11</i> , CA COACHES TOP n (1st-place votes) <i>Georgia (58)</i> Michigan (3) Ohio State (3) Florida State Washington Texas Oregon Alabama Penn State <i>Ole Miss</i> Oklahoma Notre Dame LSU Missouri <i>Lousiville</i> Tennessee Air Force Utah	oma St. 77, Arizona 6, Tr 25 POLL Record 8-0 8-0 8-0 8-0 8-0 8-0 8-0 8-0 7-1 7-1 7-1 7-1 7-1 7-1 7-1 7-1 7-1 7-1	North Caroli Diedo 3, Ruty Points 1590 1520 1454 1439 1344 1212 1211 1187 1072 1021 948 847 809 741 701 553 523 509	na 54, Liber gers 2 10) Trend - - - +1 +1 +2 - +1 +1 +2 - +2 +2 +2 +3 +4 +2 -5
25. Othe 47, F 47, F AF(1. 2. 3. 4. 5. 5. 5. 7. 10. 11. 12. 13. 14. 15. 14. 15. 14. 15. 14. 15. 14. 15. 14. 15. 11. 12. 13. 14. 15. 11. 12. 13. 14. 15. 14. 15. 14. 15. 15. 16. 17. 12. 13. 14. 15. 15. 16. 17. 12. 13. 14. 15. 16. 17. 17. 12. 13. 14. 15. 16. 17. 17. 12. 13. 14. 15. 16. 17. 17. 12. 13. 14. 15. 16. 17. 17. 17. 17. 17. 17. 17. 17	rs receiving votes: Oklah rresno St. 16, <i>Miami 11</i> , CA COACHES TOP n (1st-place votes) <i>Georgia (58)</i> Michigan (3) Ohio State (3) Florida State Washington Texas Oregon Alabama Penn State <i>Ole Miss</i> Oklahoma Notre Dame LSU Missouri <i>Lousiville</i> Tennessee Air Force Utah Oregon State	oma St. 77, Arizona 6, Tr 25 POLL Record 8-0 8-0 8-0 8-0 8-0 8-0 8-0 7-1 7-1 7-1 7-1 7-1 7-1 7-1 7-1 7-1 7-1	North Caroli oledo 3, Rute Points 1590 1520 1454 1439 1344 1212 1211 1187 1072 1021 948 847 809 741 701 553 523 509 465	na 54, Liber gers 2 10) Trend - - - +1 +2 - +1 +1 +2 - +2 +2 +2 +2 +2 +3 +4 +2 -5 -7
25. Othe 47, F 47, F 7. 2. 3. 4. 5. 6. 7. 8. 9. 10. 11. 12. 13. 14. 15. 16. 17. 18. 19. 20. 21.	rs receiving votes: Oklah rresno St. 16, <i>Miami 11</i> , CA COACHES TOP n (1st-place votes) <i>Georgia (58)</i> Michigan (3) Ohio State (3) Florida State Washington Texas Oregon Alabama Penn State <i>Ole Miss</i> Oklahoma Notre Dame LSU Missouri <i>Lousiville</i> Tennessee Air Force Utah Oregon State UCLA	oma St. 77, Arizona 6, Tr 25 POLL Record <i>8-0</i> <i>8-0</i> <i>8-0</i> <i>8-0</i> <i>8-0</i> <i>8-0</i> <i>8-0</i> <i>8-0</i> <i>8-0</i> <i>8-0</i> <i>8-0</i> <i>8-0</i> <i>7-1</i> <i>7-1</i> <i>7-1</i> <i>7-1</i> <i>7-1</i> <i>7-1</i> <i>7-1</i> <i>7-1</i> <i>7-1</i> <i>7-1</i> <i>7-1</i> <i>7-1</i> <i>7-1</i> <i>7-1</i> <i>7-1</i> <i>7-1</i> <i>7-1</i> <i>7-1</i> <i>7-1</i> <i>7-1</i> <i>7-1</i> <i>7-1</i> <i>7-1</i> <i>7-1</i> <i>7-1</i> <i>7-1</i> <i>7-1</i> <i>7-1</i> <i>7-1</i> <i>7-1</i> <i>7-1</i> <i>7-1</i> <i>7-1</i> <i>7-1</i> <i>7-1</i> <i>7-1</i> <i>7-1</i> <i>7-1</i> <i>7-1</i> <i>7-1</i> <i>7-1</i> <i>7-1</i> <i>7-1</i> <i>7-1</i> <i>7-1</i> <i>7-1</i> <i>7-1</i> <i>7-1</i> <i>7-1</i> <i>7-1</i> <i>7-1</i> <i>7-1</i> <i>7-1</i> <i>7-1</i> <i>7-1</i> <i>7-1</i> <i>7-1</i> <i>7-1</i> <i>7-1</i> <i>7-1</i> <i>7-1</i> <i>7-1</i> <i>7-1</i> <i>7-1</i> <i>7-1</i> <i>7-1</i> <i>7-1</i> <i>7-1</i> <i>7-1</i> <i>7-1</i> <i>7-1</i> <i>7-1</i> <i>7-1</i> <i>7-1</i> <i>7-1</i> <i>7-1</i> <i>7-1</i> <i>7-1</i> <i>7-1</i> <i>7-1</i> <i>7-1</i> <i>7-1</i> <i>7-1</i> <i>7-1</i> <i>7-1</i> <i>7-1</i> <i>7-1</i> <i>7-1</i> <i>7-1</i> <i>7-1</i> <i>7-1</i> <i>7-1</i> <i>7-1</i> <i>7-1</i> <i>7-1</i> <i>7-1</i> <i>7-1</i> <i>7-1</i> <i>7-1</i> <i>7-1</i> <i>7-1</i> <i>7-1</i> <i>7-1</i> <i>7-1</i> <i>7-1</i> <i>7-1</i> <i>7-1</i> <i>7-1</i> <i>7-1</i> <i>7-1</i> <i>7-1</i> <i>7-1</i> <i>7-1</i> <i>7-1</i> <i>7-1</i> <i>7-1</i> <i>7-1</i> <i>7-1</i> <i>7-1</i> <i>7-1</i> <i>7-1</i> <i>7-1</i> <i>7-1</i> <i>7-1</i> <i>7-1</i> <i>7-1</i> <i>7-1</i> <i>7-1</i> <i>7-1</i> <i>6-2</i> <i>8-0</i> <i>6-2</i> <i>6-2</i> <i>6-2</i> <i>6-2</i>	North Caroli oledo 3, Rute Points 1590 1520 1454 1439 1344 1212 1211 1187 1072 1021 948 847 809 741 701 553 523 509 465 309	na 54, Liber gers 2 10) Trend - - - +1 +2 - +1 +1 +2 - +2 +2 +2 +2 +2 +3 +4 +2 -5 -7 +4
25. Othe 47, f AF(7. 3. 4. 5. 6. 7. 8. 9. <i>10.</i> 11. 12. 13. 14. <i>15.</i> 14. 15. 16. 17. 18. 19. 20. 21. 22.	rs receiving votes: Oklah rresno St. 16, <i>Miami 11</i> , CA COACHES TOP n (1st-place votes) <i>Georgia (58)</i> Michigan (3) Ohio State (3) Florida State Washington Texas Oregon Alabama Penn State <i>Ole Miss</i> Oklahoma Notre Dame LSU Missouri <i>Lousiville</i> Tennessee Air Force Utah Oregon State UCLA Tulane	oma St. 77, Arizona 6, Tr 25 POLL Record 8-0 8-0 8-0 8-0 8-0 8-0 8-0 8-0 7-1 7-1 7-1 7-1 7-1 7-1 7-1 7-1 7-2 6-2 7-1 7-1 6-2 8-0 6-2 6-2 6-2 6-2 6-2 7-1	North Caroli oledo 3, Rute Points 1590 1520 1454 1439 1344 1212 1211 1187 1072 1021 948 847 809 741 701 553 523 509 465 309 304	na 54, Liber gers 2 10) Trend - - - +1 +1 +2 - +1 +1 +2 - +2 +2 +2 +2 +2 +2 +2 +2 +2 +3 +4 +2 -5 -7 +4 +2
25. Othe 47, F AF(rs receiving votes: Oklah rresno St. 16, <i>Miami 11</i> , CA COACHES TOP n (1st-place votes) <i>Georgia (58)</i> Michigan (3) Ohio State (3) Florida State Washington Texas Oregon Alabama Penn State <i>Ole Miss</i> Oklahoma Notre Dame LSU Missouri <i>Lousiville</i> Tennessee Air Force Utah Oregon State UCLA Tulane USC	oma St. 77, Arizona 6, To 25 POLL Record 8-0 8-0 8-0 8-0 8-0 8-0 8-0 8-0 7-1 7-1 7-1 7-1 7-1 7-1 7-1 7-1 7-2 6-2 7-1 7-1 6-2 8-0 6-2 6-2 6-2 6-2 6-2 7-1 7-2	North Caroli oledo 3, Rute Points 1590 1520 1454 1439 1344 1212 1211 1187 1072 1021 948 847 809 741 701 553 523 509 465 309 304 239	na 54, Liber gers 2 10) Trend - - - +1 +1 +2 - +1 +1 +2 - +2 +2 +2 +2 +2 +2 +2 +2 +2 +2

Others receiving votes: Others receiving votes: Kansa State 85,
Oklahoma State 62, Fresno state 51, Miami (Fla.) 35, Duke 33,
lowa 20, Arizona 18, Liberty 15, SMU 6, Florida 3, Kentucky 1,
Toledo 1, UNLV 1
Georgia Tech opponents in italics

2023 ACC STAN	DINGS			
	A	CC	0v	erall
Florida State	6-0	1.000	8-0	1.000
Louisville	4-1	.800	7-1	.875
Virginia Tech	3-1	.750	4-4	.500
Georgia Tech	3-2	.600	4-4	.500
North Carolina	3-2	.600	6-2	.750
Miami (Fla.)	2-2	.500	6-2	.750
Boston College	2-2	.500	5-3	.625
Duke	2-2	.500	5-3	.625
NC State	2-2	.500	5-3	.625
Clemson	2-4	.333	4-4	.500
Pitt	1-3	.250	2-6	.250
Virginia	1-3	.250	2-6	.250
Wake Forest	1-4	.200	4-4	.500
Syracuse	0-4	.000	4-4	.500

2023	HONORS	AND	AW/	ARDS
IN-SEASON				
lacon Witton Col	logisto Man	of the	Voar	Comifin

nalist on Witten Collegiate Man of the Year Semifir (Leadership - one of 20 semifinalists nationwide) Sr. TE Dylan Leonard

Walter Camp National Offensive Player of the Week r-So. QB Haynes King (Oct. 28 vs. North Carolina)

Davey O'Brien National Quarterback of the Week r-So. QB Haynes King (Oct. 28 vs. North Carolina)

Davey O'Brien Award Great 8 (Top eight QBs of the Week) r-So. QB Haynes King (Oct. 28 vs. North Carolina)

Manning Award Star (Top eight QBs of the Week) r-So. QB Haynes King (Oct. 28 vs. North Carolina)

Earl Campbell Tyler Rose Award Player of the Week

(Player of the Week that plays in, or is from, the state of Texas) r-So. QB Haynes King (Oct. 28 vs. North Carolina)

ACC Quarterback of the Week r-So. QB Haynes King (Oct. 28 vs. North Carolina)

Jr. C Weston Franklin (Oct. 28 vs. North Carolina)

ACC Offensive Lineman of the Week

ACC Defensive Lineman of the Week Jr. DL Kyle Kennard (Sept. 9 vs. South Carolina State)

ACC co-Defensive Back of the Week r-Sr. DB Jaylon King (Sept. 23 at Wake Forest)

PRESEASON Chuck Bednarik Award (Defensive Player) Jr. DB LaMiles Brooks

Doak Walker Award Watch List (Running Back) r-Sr. RB Dontae Smith

Comeback Player of the Year Watch List r-Sr. DB Jaylon King

Wuerffel Trophy Watch List (Community Service) Jr. DB LaMiles Brooks

AFCA Good Works Team Nominee (Community Service) Jr. DB LaMiles Brooks

Campbell Trophy Nominee (Academics) Jr. PK Gavin Stewart

Senior Bowl Watch List

Jr. DB LaMiles Brooks Sr. TE Dylan Leonard r-Jr. DB Kenyatta Watson II Jr. OL Jordan Williams Sr. DL Sylvain Yondjouen

Gr

• Through eight games this season, Georgia Tech's offense is ranked in the top 40 in NCAA Division I FBS in eight statistical categories.

OFFENSIVE STATISTICAL RANKINGS - 2023

Category	No.	National	ACC
Sacks Allowed	0.88/gm	8th	1st
Total Offense	459.2 ypg	18th	2nd
3rd-Down Conversion Pct.	.466	20th	2nd
Rushing Offense	191.5	21st	5th
Passing Yards/Completion	13.47	30th	3rd
First Downs	182	32nd	4th
Passing Offense	267.8 ypg	40th	4th
Passing Efficiency	148.55	40th	5th

• Georgia Tech has the third-most improved offense in NCAA Division I FBS this season, averaging 134.1 yards/ game more than it did in 2022.

MOST IMPROVED OFFENSES, FBS 2022 2023

Team	Total Offense	Total Offense	Difference
1. New Mexico	228.1	396.9	+168.8
2. Texas State	325.2	483.0	+157.8
3. Georgia Tech	325.2	459.3	+134.1
4. Colorado	281.3	408.6	+127.3
5. Colorado State	285.8	405.5	+119.7
6. Boston College	310.3	420.1	+109.8
7. LSU	453.0	552.9	+99.9
8. Liberty	389.2	488.4	+99.2
9. Utah State	354.5	451.1	+96.6
10. New Mexico Stat	e 330.9	426.9	+93.8
-			

Research courtesty of the University New Mexico

 Georgia Tech has scored at least 23 points in every game this season, marking the first time that it has scored at least 23 points in any eight-game stretch since it scored 23 or more in all 14 games of the 2014 season.

• Tech has also had at least 380 yards of total offense in seven of its first eight games this season (488 vs. Louisville, 578 vs. South Carolina State, 474 at Ole Miss, 380 at Wake Forest, 417 vs. Bowling Green, 452 vs. Boston College, 635 vs. North Carolina), marking the first time since 2013 and only the second time since 2000 that they have had at least 380 yards of offense in seven of their eight games of a campaign.

• The Yellow Jackets have amassed at least 470 yards of total offense four times this season. In four seasons from 2019-22, Tech had a total of just two games with at least 470 yards of offense — Nov. 28, 2020 vs. Duke (523) and Oct. 27, 2021 at Virginia (570).

• Last Saturday, Georgia Tech amassed 635 yards of total offense in its 46-42 win over No. 17 North Carolina. The 635 yards were its most ever in an ACC game, the third-most against an NCAA Division I FBS opponent and the fifth-most overall in program history.

MOST YARDS OF TOTAL OFFENSE IN A GAME (GT HISTORY)

	Total Yds.	Opponent	Year	Result
1.	768	Kansas	2011	W, 66-24
2.	712	Presbyterian	2012	W, 59-3
3.	662	Western Carolina	2011	W, 63-21
4.	655	Tennessee	2017	L, 42-41 (20T)
5.	635	North Carolina	2023	W, 46-42
6.	627	Virginia	2000	W, 35-0
7.	623	The Citadel	1984	W, 48-3
8.	612	Pittsburgh	2014	W, 56-28
9.	611	North Carolina	2014	L, 48-43
10.	610	Maryland	1993	W, 38-0
11.	605	Duke	2016	W, 38-35
12.	600	VMI	1975	W, 38-10

 Georgia Tech's 46 points last Saturday against No. 17 North Carolina were the fifth-most that the Yellow Jackets have ever scored against a nationally ranked opponent and their most against a ranked team since since their 49-34 win over No. 7 Mississippi State in the 2014 Orange Bowl.

• Tech's 48 points against S.C. State (Sept. 9) were its most in a game since a 56-33 win over Duke on Nov. 28, 2020.

• The Yellow Jackets scored 28 of their 34 points against Louisville during an 11:08 span of the second quarter.

• The Jackets' 28 second-quarter points against Louisville were:

- the most Georgia Tech has scored in any quarter since it scored a school-record 34 in the first quarter of its 69-6 win over Alcorn State on Sept. 2, 2015;
- the most they have scored in any quarter against an FBS opponent since they scored 28 in the first quarter of a 56-28 win over Pitt on Oct. 25, 2014.
- tied for the fifth-most in a single quarter in program history;
- tied for the third-most in a single quarter against an FBS opponent in program history.

• Tech's four touchdowns in the second quarter against Louisville:

- are tied for the second-most in a single quarter in program history (5 vs. Alcorn State 2015);
- are tied for the most in a single quarter against an FBS opponent;
- marked only the 15th time in program history that the Jackets scored as many as four touchdowns in a quarter.

• Georgia Tech scored 14 points in its first six offensive plays against Bowling Green (Sept. 30), which marked the fewest plays that the Yellow Jackets needed to score its first 14 points of a game since it scored 14 points in its first five offensive plays against Georgia Southern in a 35-24 win on Oct. 15, 2016.

• Georgia Tech also scored on its first play from scrimmage against Bowling Green (a 53-yard touchdown pass from **Haynes King** to **Eric Singleton Jr**.), which marked the first time that the Yellow Jackets scored on their first offensive play of a game since an 81-yard pass from Justin Thomas to Marcus Marshall in a 38-7 win over Vanderbilt on Sept. 17, 2016.

• The opening touchdown against BG also marked Tech's first one-play touchdown drive since an 86-yard touchdown pass from Tobias Oliver to Qua Searcy in the second quarter of a 38-28 win at North Carolina on Nov. 3, 2018

• Georgia Tech has compiled its fourth-, seventh- and eighth- and ninth-highest single-game passing totals since 2002 this season.

MOST PASSING YARDS IN A GAME (SINCE 2002)

	Passing Yds.	Opponent	Year	Result
1.	365	Western Carolina	2011	W, 63-21
2.	359	Pitt	2021	L, 52-21
3.	353	North Carolina	2005	W, 27-21
4.	348	Bowling Green	2023	L, 38-27
5.	326	vs. West Virginia	2006	L, 38-35
6.	314	at UCF	2022	L, 27-10
7.	313	Louisville	2023	L, 39-34
8.	310	S.C. State	2023	W, 48-13
9.	307	at Ole Miss	2023	L, 48-23

• With three-straight 300-yard passing games to open the season, Tech threw for at least 300 yards for the first time in any three-game stretch since Oct. 28-Nov. 18, 2000 (454 at Clemson, 323 vs. Virginia, 354 at Maryland).

• The Yellow Jackets' 28 pass completions at Ole Miss (Sept. 16) were tied for the fifth-most in a game in school histroy and were the most since it completed 30 passes agains Maryland on Oct. 17, 2002.

• The Jackets' 28 completions at Ole Miss were the fourthmost in school history in a game that they did not throw an interception (also the most since 2002 at Maryland).

• Georgia Tech completed 19, 23, 24, 28 and 23 passes in a game this season, which all rank among its 20-highest completion totals since 2002.

MOST COMPLETIONS IN A GAME (SINCE 2002)

	Completions	Opponent	Year	Result
1.	28	at Ole Miss	2023	L, 48-23
2.	27	at Virginia	2021	L, 48-40
	27	at Duke	2003	L, 41-17
4.	25	North Carolina	2005	W, 27-21
5.	24	S.C. State	2022	W, 48-13
	24	Miami (Fla.)	2022	L, 35-14
	24	Pitt	2020	L, 52-21
	24	NC State	2003	W, 29-21
9.	23	North Carolina	2023	W, 46-42
	23	Bowling Green	2023	L, 38-27
	23	Duke	2022	W, 23-20
	23	Clemson	2022	L, 41-10
	23	at Florida State	2020	W, 16-13
14.	21	at UCF	2022	L, 27-10
	21	at Miami (Fla.)	2021	L, 33-30
16.	20	at Georgia	2022	L, 37-14
	20	at Clemson	2021	L, 14-8
18.	19	Louisville	2023	L, 39-34
	19	at Virginia Tech	2022	W, 28-27
	19	Pitt	2020	L, 34-20

• Twenty-two of Georgia Tech's 33 touchdowns this season have been scored by players in their first season as Yellow Jackets — WR Eric Singleton Jr. (5 - true freshman), RB Trey Cooley (4 - transfer from Louisville), TE Brett Seither (4 - transfer from Georgia), QB Haynes King (3 transfer from Texas A&M), WR Abdul Janneh (2 - transfer from Duquesne), WR Christian Leary (2 - transfer from Alabama), WR Dominick Blaylock (1 - transfer from Georgia) and WR Chase Lane (1 - transfer from Texas A&M).

• Despite the success throwing the ball, a dominant ground game remains imperative for the Jackets' success, as Tech has run for at least 200 yards in nine of its last 18 wins.

• This season, Georgia Tech has put up two of its three highest rushing totals since the departure of head coach Paul Johnson and his patented spread option offense following the 2018 campaign.

• Georgia Tech's 348 rushing yards last Saturday against No. 17 North Carolina were its most since it had 377 yards on the ground against Duke on Nov. 28, 2020.

MOST RUSHING YARDS IN A GAME (SINCE 2019)

			. (00	,
	Rushing Yds.	Opponent	Year	Result
1.	377	Duke	2020	W, 56-33
2.	348	North Carolina	2023	W, 46-42
3.	310	S.C. State	2023	W, 48-13
4.	275	at Syracuse	2020	L, 37-20
5.	271	Northern Illinois	2021	L, 22-21

• Tech had a whopping 246 rushing yards in the fourth quarter of last Saturday's win over No. 17 UNC. The 246 rushing yards in the final period alone were more than the Yellow Jackets recorded in five of their previous seven full games this season (they only had more total rushing yards against South Carolina State (268 - Sept. 9) and Boston College (248 - Oct. 21)).

• After ranking 121st nationally in third-down conversion percentage last season (.306), Tech ranks 20th nationally with a .466 third-down conversion percentage this season (48-for-103).

• Georgia Tech's 11 third-down conversions (11-of-20) at Ole Miss (Sept. 16) are tied for the 16th-most in school history and were the Yellow Jackets' most in a game since they had 13 (13-of-18) against Tennessee on Sept. 4, 2017.

• Buoyed by two of its 11 third-down conversions, Georgia Tech put together a 17-play 90-yard drive in the second quarter against Ole Miss, which resulted in a 22-yard field goal. The possession was Tech's longest scoring drive in terms of plays since a 17-play, 74-yard drive that resulted in a 21-yard field goal in a 33-7 win over North Carolina on Sept. 30, 2017.

• Georgia Tech has not allowed a sack in two-straight games, four times this season (Sept. 9 vs. S.C. State, Sept. 23 at Wake Forest and Oct. 21 vs. Boston College and last Saturday against No. 17 North Carolina) and six times in its last 19 games (including last season vs. Western Carolina on Sept. 10 and at No. 13 North Carolina on Nov. 19). Prior to holding six of its last 19 opponents without a sack, the Yellow Jackets had surrended at least one sack in 19-straight games, dating back to 2020.

• Making the feat of holding Wake Forest without a sack even more impressive is the fact that the Demon Deacons entered the game leading the nation in sacks with 16 through three games.

• The most consistent mark of Georgia Tech's success on offense has been its ability to take care of the football. Since the beginning of 2020, Georgia Tech has had an average of just 1.1 turnovers per game in wins but has averaged 1.9 turnovers per game in losses.

 This season, the Yellow Jackets are plus-seven in turnover margin in their four wins and minus-six in their four defeats.

• Georgia Tech's offense is guided by first-year offensive coordinator **Buster Faulker**, who came to Tech after winning two national championships in three seasons as a quality control assistant at Georgia.

 Faulker boasts 18 years of experience on college football staffs, including 11 seasons as an offensive coordinator at Valdosta State (2008), Murray State (2010), Middle Tennessee (2011-15), Arkansas State (2016-18) and Southern Miss (2019).

QUARTERBACKS

• r-So. **Haynes King**, a graduate transfer from Texas A&M, has been one of the nation's top quarterbacks this season.

• Through eight games at Georgia Tech, King has completed 156-of-253 passes for 2,122 yards (265.3 ypg) and 21 touchdowns.

Total

HAYNES KING — GAME-BY-GAME

							IULAI
2023	Rush	Yds.	TD	C-A-I.	Yds.	TD	Off.
Louisville	10	53	0	19-32-1	313	3	366
S.C. State	1	0	0	21-29-0	290	4	290
Ole Miss	13	51	1	28-41-0	307	2	358
Wake Forest	6	53	0	16-27-1	222	2	275
Bowling Green	10	28	0	23-37-2	348	4	376
Miami (Fla.)	10	46	1	12-25-2	151	1	197
Boston College	e 10	150	1	14-32-3	204	1	354
North Carolina	8	90	0	23-30-1	287	4	377
Total	69	462	3	156-253-10	2,122	21	2,584
GT Career	69	462	3	156-253-10	2,122	21	2,584
NCAA Caree	r 110	612	4	284-479-19	3,701	31	4,313

• King ranks among the top 40 nationally and top four in the ACC in 10 statistical categories.

HAYNES KING STATISTICAL RANKINGS - 2023

Category	No.	National	ACC
Passing TDs	21	5th	1st
Points Responsible For/Gm	18.2	7th	1st
Points Responsible For	146	7th	1st
Total Offense	323.0	7th	2nd
Passing Yards/Completion	13.6	24th	3rd
Passing Yards	2,122	28th	2nd
Passing Yards/Game	265.2	33rd	3rd
Passing Efficiency	151.6	33rd	4th
Yards per Pass Attempt	8.39	34th	4th

• King is one of only two NCAA Division I FBS players with at least 2,100 passing yards, 450 rushing yards and 20 touchdown passes this season.

2,100 PASS	YDS, 4	50 RUSH Y	'DS, 20 TD	PASSES —
NCAA DIVISIO	N I FBS,	2023		
	_			

Player	Team	Pass Yds.	Rush Yds.	TD Passes
Jayden Daniels	LSU	2,573	521	25
Haynes King	GT	2,122	462	21

• King is also just the second ACC player since 2000 with 2,100 passing yards, 450 rushing yards and 20 touchdown passes through his team's first eight games of a season, joining Louisville's Lamar Jackson, who did it en route to winning the Heisman Trophy in 2016.

2,100 PASS YDS, 450 RUSH YDS, 20 TD PASSES — FIRST EIGHT GAMES OF A SEASON — ACC, SINCE 2000					
Player	Player Team Year				
Haynes King	Georgia Tech	2023			
Lamar Jackson	Louisville	2016			

• King's 21 touchdown passes are the most-ever by a Yellow Jacket through the first eight games of a season, topping the 19 thrown through eight games by Joe Hamilton in 1999, when he went on to finish second in voting for the Heisman Trophy.

• King's 21 touchdown passes over the last eight games are the most by a Yellow Jacket in any eight-game span since Hamilton combined to throw 22 TDs against Maryland (3), North Carolina (2), Duke (1), NC State (3), Virginia (2), Clemson (5), Wake Forest (1) and Georgia (5) from Sept. 30-Nov. 27, 1999.

• With at least four games still to play, King's 21 touchdown passes already rank third in Georgia Tech single-season history and are the most by a Yellow Jacket since George Godsey in 2000 (23).

SINGLE-SEASON TOUCHDOWN PASSES — GT HISTORY						
	TD Passes	Player	Year			
1.	29	Joe Hamilton	1999			
2. 3.	23	George Godsey	2000			
	21	Haynes King	2023			
4. 5.	20	Reggie Ball	2006			
5.	18	Justin Thomas	2014			
	18	George Godsey	2001			
7.	17	Joe Hamilton	1998			
8.	16	Reggie Ball	2004			
	16	Eddie McAshan	1972			
10.	15	Shawn Jones	1992			
	15	Frank Broyles	1944			

• With 287 passing yards against No. 17 North Carolina last Saturday, King moved into 13th in Georgia Tech single-season history with 2,122 passing yards.

• King is one of only nine players in Tech history to throw for 2,000 yards in a season.

SINGLE-SEASON PASSING YARDS — GT HISTORY

	Passing Yards	Player	Year
1.	3,085	George Godsey	2001
2.	3,060	Joe Hamilton	1999
2. 3. 4. 5. 6. 7.	2,906	George Godsey	2000
4.	2,397	Shawn Jones	1992
5.	2,314	Joe Hamilton	1997
6.	2,288	Shawn Jones	1991
7.	2,424	A.J. Suggs	2002
8. 9.	2,166	Joe Hamilton	1998
9.	2,165	Reggie Ball	2005
10.	2,147	Reggie Ball	2004
11.	2,136	Taylor Bennett	2007
12.	2,128	Tommy Luginbill	1994
13.	2,122	Haynes King	2023
14.	2,051	Mike Kelley	1979
15.	2,008	Shawn Jones	1990
16.	1,996	Reggie Ball	2003
17.	1,881	Jeff Sims	2020
18.	1,846	John Dewberry	1984
19.	1,839	Jim Bob Taylor	1982
20.	1,820	Reggie Ball	2006

• King's 2,122 passing yards are the most through the first eight games of a season in Georgia Tech history, 6 yards more than Hamilton's 2,116 yards through eight games in '99.

• With 377 yards of total offense last Saturday against No. 17 North Carolina, King moved into the ninth in Georgia Tech single-season history with 2,584 yards of total offense.

SINGLE-SEASON TOTAL OFFENSE — GT HISTORY

	Total Yards	Player	Year
1.	3,794	Joe Hamilton	1999
	(734 rush, 3,06	0 pass)	
2.	3,094	George Godsey	2000
	(11 rush, 3,083	pass)	
3.	3,040	George Godsey	2001
	(-45 rush, 3,085	5 pass)	
4.	2,805	Justin Thomas	2014
	(1,086 rush, 1,7	719 pass)	
5.	2,792	Joe Hamilton	1997
	(478 rush, 2,31-	4 pass)	
6.	2,738	Joshua Nesbitt	2009
	(1,037 rush, 1,7	701 pass)	
7.	2,649	Shawn Jones	1991
	(361 rush, 2,28	8 pass)	
8.	2,638		2011
	(987 rush, 1,65.	2 pass)	
9.	2,584	Haynes King	2023
	(462 rush, 2,1	22 pass)	
10.	2,546	Reggie Ball	2005
	(381 rush, 2,16	5 pass)	

 King also looms just outside the top 10 in Georgia Tech single-season history in pass completions (needs 17 to crack the top 10) and pass attempts (needs 74 for top-10 status).

• Just eight games into his Tech career, King is also just one touchdown pass shy of entering Georgia Tech's top 10 for career TD passes and just 6 yards away from cracking Tech's top 20 for career passing yards.

• Three times this season (Sept. 9 vs. South Carolina State, Sept. 30 vs. Bowling Green, last Saturday vs. North Carolina), King has thrown four touchdown passes in a game, which is tied for the third-most in Georgia Tech single-game history.

• King is tied for the most games with at least four touchdown passes in a season in Georgia Tech history (Joe Hamilton also had three games with at least four TD passes in 1999).

MOST SINGLE-GAME TOUCHDOWN PASSES — GT HISTORY

TD Passes	Player	Opponent	Date
5 5	Eddie McAshan	Rice	9/30/72
5	Joe Hamilton	Clemson	11/13/99
4 4	Eddie Prokop	Tulane	11/13/43
4	Frank Broyles	Tulane	11/11/44
4	Darrell Crawford	Auburn	10/20/51
4 4	Shawn Jones	Maryland	10/7/89
4	Shawn Jones	Georgia	12/1/90
4	Tom Luginbill	Western Carolina	9/10/94
4	Joe Hamilton	Florida State	9/11/99
4	Joe Hamilton	Georgia	11/27/99
4	George Godsey	Wake Forest	10/14/09
4	Reggie Ball	Clemson	9/11/04
4	Reggie Ball	NC State	11/4/06
4	Vad Lee	Duke	9/14/13
4 4	Justin Thomas	Georgia Southern	9/13/14
	Jordan Yates	Kennesaw State	9/11/21
4	Haynes King	S. Carolina St.	9/9/23
4	Haynes King	Bowling Green	9/30/23
4	Haynes King	North Carolina	10/28/23
3	38 times, most	recently:	
	Haynes King	Louisville	9/1/23

• King's 348 passing yards vs. Bowling Green (Sept. 30) were the 10th-most in Georgia Tech single-game history.

MOST SINGLE-GAME PASSING YARDS — GT HISTORY

Pass Yards	Player	Opponent	Date
486	George Godsey	Virginia	11/10/01
454	George Godsey	Clemson	10/28/00
416	Darrell Gast	Duke	10/31/87
387	Joe Hamilton	Florida State	9/11/99
387	Joe Hamilton	Maryland	9/30/99
371	Eddie McAshan	Rice	9/30/72
361	Michael Kelley	Navy	11/17/79
359	Jeff Sims	Pitt	10/2/21
354	George Godsey	Maryland	11/18/00
348	Haynes King	Bowling Green	9/30/23

• King has thrown for at least 300 yards three times this season (313 vs Louisville - Sept. 1; 307 at Ole Miss - Sept 16; 348 vs. Bowling Green - Sept. 30). His three 300-yard passing games are already the third-most in Georgia Tech single-season and career history.

MOST SINGLE-SEASON 300-YARD PASSING GAMES — GT HISTORY

	300-yd Games	Player	Year
1.	6	Joe Hamilton	1999
2.	4	George Godsey	2000
3.	3	Haynes King	2023
4.	2	Jeff Sims	2021
	2	George Godsey	2001

MOST CAREER 300-YARD PASSING GAMES — GT HISTORY

	300-yd Games	Player	Years
1.	7	Joe Hamilton	1996-99
2.	6	George Godsey	1998-01
3.	3	Haynes King	2023
	3	Jeff Sims	2020-22
5.	2	Taylor Bennett	2005-07
	2	Tom Luginbill	1994
	2	Michael Kelley	1978-81

• In all, King owns three of the 31 300-yard passing performances in Georgia Tech history.

• Last Saturday against No. 17 North Carolina, King completed 23-of-30 passes (.767), which was the second-best single-game completion percentage in school history (min. 30 attempts).

COMPLETION PERCENTAGE — GT HISTORY (MIN. 30 ATT.)							
Comp.%	Player	Opponent	Date				
.784 (29-37)	George Godsey	Virginia	11/9/00				
.767 (23-30)	Haynes King	North Carolina	10/28/23				
.733 (22-30)	Joe Hamilton	Clemson	11/13/99				
.733 (22-30)	Joe Hamilton	Duke	11/15/97				

• King is only the second Georgia Tech passer since 2000 to complete at least 72% of his passes in a game multiple times (min. 20 attempts).

TOP SINGLE-GAME COMPLETION PERCENTAGES — SINCE 2000 (MIN. 20 ATT.)

Comp.%	Player	Opponent	Date
.784 (29-37)	George Godsey	Virginia	11/9/00
.767 (23-30)	Haynes King	North Carolina	10/28/23
.762 (16-21)	George Godsey	Wake Forest	10/14/00
.741 (20-27)	George Godsey	at Wake Forest	11/17/01
.739 (17-23)	Jordan Yates	Kennesaw State	9/11/21
.731 (19-26)	George Godsey	at Maryland	11/18/00
.727 (24-33)	Jeff Sims	Pitt	10/2/21
.724 (21-29)	Haynes King	S.C. State	9/9/23

• On Sept. 16 at No. 17/19 Ole Miss, King completed 28of-42 passes for 307 yards and two touchdowns, while also running 14 times for 42 yards and a score (good for 349 yards of total offense and three total touchdowns).

• King's 28 completions at Ole Miss are tied for the fourthmost in Georgia Tech single-game history and tied for the third-most without an interception in the school's all-time annals. Both are the most since A.J. Suggs also completed 28 passes without an INT vs. Maryland on Oct. 27, 2002).

MOST SINGLE-GAME COMPLETIONS — GT HISTORY

Completions	Player	Opponent	Date				
39	George Godsey	Virginia	11/10/01				
35*	George Godsey	Clemson	10/28/00				
29*	George Godsey	Virginia	11/9/00				
28*	Haynes King	Ole Miss	9/16/23				
28*	A.J. Suggs	Maryland	10/17/02				
* Without an INT							

• King made a record-breaking debut in the White and Gold, throwing for 313 yards and three touchdowns on 19-of-32 passing in the season opener against Louisville (Sept. 1).

• King's 313 passing yards against Louisville were the most ever in a Georgia Tech debut and marked the first 300-yard passing performance by a player in his GT debut.

• King's three touchdown passes against Louisville were tied for 17th in Georgia Tech single-game history (now t-20th).

• King also ran for a team-high 53 yards on 10 carries against Louisville, giving him 366 yards of total offense.

• In his Bobby Dodd Stadium at Hyundai Field debut against South Carolina State (Sept. 9), King completed 21-of-29 passes for 290 yards and four touchdowns.

• King ran for career-high 150 yards vs. Boston College (Oct. 21). His 150 rushing yards were the most by a Yellow Jacket since Hassan Hall ran for 157 yards at No. 24 Pitt on Oct. 1 of last season and the most by a Tech quarterback since Tobias Oliver ran for 215 yards at Virginia Tech on Oct. 25, 2018. • King's 71-yard touchdown run against BC was the Georgia Tech's longest play of the season, the longest run a Yellow Jacket since current Detroit Lions RB Jahmyr Gibbs' 71-yard TD run at Virginia on Oct. 23, 2021 and the longest run by a Tech QB since TaQuon Marshall's 78-yard TD run vs. Virginia on Nov. 4, 2017.

• King threw for 1,579 yards and 10 touchdowns over 10 games (seven starts) at Texas A&M from 2020-22, including 1,220 yards and seven touchdowns in six games (five starts) last season.

• King's top performances as an Aggie included throwing for 253 yards and two touchdowns in a narrow 24-20 loss at No. 1 Alabama and for 279 yards and against Florida last season.

• Georgia Tech has the luxury of having three quarterbacks that have started and won college football games, as King is backed up by r-Fr. **Zach Pyron** and r-Jr. **Zach Gibson**.

• Pyron and Gibson were among the four quarterbacks that saw playing time for the Yellow Jackets during an injury-ravaged 2022 campaign in Tech's QB room.

• Pyron amassed an impressive 692 yards of total offense (565 passing, 127 rushing) and five touchdowns (three passing, two rushing) in just three games as a true freshman last season. He completed 49-of-82 passes, good for a team-best .598 completion percentage.

• In his collegiate debut at Florida State (Oct. 29), Pyron came off the bench to complete 18-of-28 passes for 198 yards without an interception and account for two touch-downs (one passing, one rushing).

 Pyron made his first-career start in his second-career game at Virginia Tech (Nov. 5) and accounted for 319 yards of offense (253 passing, 66 rushing) and two fourth-quarter touchdowns (one passing, one rushing) to lead the Yellow Jackets back from a 27-16 fourth-quarter deficit to a 28-27 win.

• Trailing 27-16 with less than 10 minutes to go at VT, Pyron engineered two-consecutive touchdown drives of 90 and 73 yards to give Georgia Tech a 28-27 lead. He capped the fourth-quarter scoring drives with a 56-yard touchdown pass with 9:02 to go and what proved to be the gamewinning 9-yard touchdown run with 3:30 left on the clock.

• Pyron led Georgia Tech's offense to a season-high 463 yards in the win at VT.

• In recognition of his performance at Virginia Tech, Pyron was named the ACC co-Rookie of the Week, becoming the first Yellow Jacket since 2020 to earn the distinction.

• In his first three full halves of action last season, Pyron led Tech to three of its four-highest single-half yardage totals of the year against FBS competition — 240 in second half vs. Florida State (Oct. 29), 234 in first half vs. Virginia Tech (Nov. 5) and 229 in second half vs. VT (the only other half that cracked Tech's top four against FBS opponents last season was its 231-yard output in the second half at UCF on Sept. 24).

• Gibson appeared in six games and made three starts for the Yellow Jackets last season, throwing for 589 yards and a touchdown.

2023 GEORGIA TECH FOOTBALL GAME NOTES GAME 9 AT VIRGINIA • SATURDAY, NOVEMBER 4

OFFENSE

• Gibson put together his best performance as a Yellow Jacket in Tech's 21-17 win at No. 13/11 North Carolina last season (Nov. 19), when he completed 13-of-18 passes for 174 yards.

 Gibson's .722 completion percentage at UNC was a team high in 2022. He is one of only seven Georgia Tech QBs since 2000 to complete at least 72% of his passes in a game (min. 15 attempts).

TOP SINGLE-GAME COMPLETION PERCENTAGES — GT HISTORY (MIN. 15 ATT. — SINCE 2000)

Comp.%	Player	Opponent	Date
.875 (14-16)	George Godsey	The Citadel	9/1/01
.784 (29-37)	George Godsey	Virginia	11/9/00
.767 (23-30)	Haynes King	North Carolina	10/28/23
.762 (16-21)	George Godsey	Wake Forest	10/14/00
.741 (20-27)	George Godsey	at Wake Forest	11/17/01
.739 (17-23)	Jordan Yates	Kennesaw State	9/11/21
.733 (11-15)	Justin Thomas	Wofford	8/30/14
.733 (11-15)	Tevin Washington	vs. Utah (Sun Bowl)	12/31/11
.731 (19-26)	George Godsey	at Maryland	11/18/00
.727 (24-33)	Jeff Sims	Pitt	10/2/21
.724 (21-29)	Haynes King	S.C. State	9/9/23
.722 (13-18)	Zach Gibson	at North Carolina	11/19/22

RUNNING BACKS

• Georgia Tech has rolled out a platoon of heavy-hitting running backs this season, with as many as four backs getting touches over the first eight games of the campaign.

• Last Saturday against No. 17 North Carolina, Georgia Tech used three running backs to the tune of 267 yards of offense (6.7 yards per touch).

RUNNING BACK CORPS. PRODUCTION - 2023

Opponent	Date	# of RBs	Touches	Yards	YPT			
Louisville	9/1	4	33	178	5.4			
S.C. State	9/9	4	30	267	8.9			
Ole Miss	9/16	3	33	125	3.8			
Wake Forest	9/23	2	29	128	4.4			
Bowling Green	9/30	3	23	71	3.1			
Miami (Fla.)	10/7	2	16	57	3.6			
Boston College	10/21	3	27	145	5.4			
North Carolina	10/28	3	40	267	6.7			

• r-So. **Jamal Haynes**, who made the switch to running back from wide receiver during the offseason, continues to show his versatility as a runner and a pass-catcher, racking up 670 yards from scrimmage through eight games.

• Haynes ranks 10th in the ACC in all-purpose yardage (89.6 ypg).

• With 107 total yards from scrimmage against Louisville (Sept. 1), 115 against S.C. State (Sept. 9), 100 at Ole Miss (Sept. 16) and 108 at Wake Forest (Sept. 23), Haynes became the first Yellow Jacket to compile at least 100 yards from scrimmage in four-straight games since current Detroit Lions RB Jahmyr Gibbs did it in six-consecutive games from Oct. 2-Nov. 13, 2021. No other Yellow Jacket has had consecutive games with 100 yards from scrimmage since the beginning of the 2021 season.

• In only his second game as a running back at Tech, Haynes rushed for 113 yards against S.C. State (Sept. 9). It was the first 100-yard rushing game of his career (prev. high: 51 vs. Louisville, Sept. 1).

• Haynes has a touchdown run in each of the last three games (4 yards at Miami (Fla.) on Oct. 7, 16 yards vs. Boston College on Oct. 21 and 4 yards vs. North Carolina las Saturday). He is the first Georgia Tech RB with a rushing touchdown in three-consecutive games since current San Francisco 49er Jordan Mason ran for touchdowns in each of the first three games of the 2019 season (at Clemson, vs. USF, vs. The Citadel).

JAMAL HAYNES — GAME-BY-GAME

								All-
2023	Rush	Yds.	TD	YPC	Rec.	Yds.	TD	Purp.
Louisville	11	51	0	4.6	4	56	0	107
S.C. State	9	113	1	12.5	2	2	0	146
Ole Miss	19	72	0	3.8	3	28	0	116
Wake Forest	18	95	1	5.3	2	13	0	108
Bowling Green	8	45	0	5.6	1	13	0	58
Miami (Fla.)	7	33	1	4.7	0	0	0	33
Boston College	9 12	56	1	4.7	1	10	0	66
North Carolina	14	80	1	5.7	1	3	0	83
Total	98	545	5	5.6	14	125	0	717
Career	98	545	5	5.6	14	125	0	717

• Jr. **Trey Cooley**, a transfer from Louisville, has also made an instant impact this season, amassing 386 yards from scrimmage (274 rushing, 112 receiving) and four touchdowns (three rushing, one receiving) as a Yellow Jacket.

• With a total of four touchdowns in his first two games of the season (two on Sept. 1 vs. Louisville, two on Sept. 9 vs. South Carolina State), Cooley became the first Yellow Jacket to score four touchdowns in a two-game span since quarterbacks TaQuon Marshall and Tobias Oliver scored four touchdowns apiece over a two-game span in 2018 against Bowling Green (Sept. 29) and Louisville (Oct. 5).

 Cooley is the first Tech running back to score four touchdowns in a two-game span since 2016, when Dedrick Mills scored one against Clemson (Sept. 22) and three against Miami (Oct. 1).

• With his two touchdown runs against Louisville, Cooley became the first Georgia Tech running back with multiple TD runs in a single game against NCAA Division I FBS competiton since current Detroit Lion Jahmyr Gibbs and current Yellow Jacket Dontae Smith ran for two apiece in a 56-33 win over Duke on Nov. 28, 2020.

• Cooley needs just 17 rushing yards to reach the 1,000yard rushing plateau for his collegiate career, which includes two seasons at Louisville (2021-22).

TREY COOLEY — GAME-BY-GAME

								AII-
2023	Rush	Yds.	TD	YPC	Rec.	Yds.	TD	Purp.
Louisville	9	52	2	5.8	0	0	0	52
S.C. State	10	93	1	9.3	2	61	1	146
Ole Miss	13	51	0	3.9	4	5	0	56
Wake Forest	7	12	0	1.7	2	8	0	20
Bowling Green	2	3	0	1.5	1	-5	0	-2
Miami (Fla.)	9	24	0	2.7	0	0	0	24
Boston College	e 12	31	0	2.6	1	37	0	68
North Carolina	2	8	0	4.0	1	6	0	14
Total	64	274	3	4.3	11	112	1	396
GT Career	64	274	3	4.3	11	112	1	396
NCAA Caree	r 209	983	6	5.0	32	351	4	1,334

• After a injury-riddled slow start to his final collegiate campaign, r-Sr. **Dontae Smith** exploded for a career-high 178 rushing yards in last Saturday's win over No. 17 North Carolina.

• 140 of Smith's 178 rushing yards against UNC came in the fourth quarter, highlighted by a 70-yard touchdown run, which was the longest run of his career (prev.: 51 vs. Western Carolina - Sept. 10, 2022).

• Prior to last Saturday's 178-yard breakout vs. UNC, Smith had run for 61 yards on 13 carries through the first seven games of the season and had just one carry over the last five contests.

• Smith's 178 rushing yards against the Tar Heels were the most by a Yellow Jacket since QB Tobias Oliver's 215 rushing yards at Virginia Tech on Oct. 25, 2018 and the most by a Tech running back since Kirvonte Benson's 196 at Pitt on Sept. 23, 2017.

• Smith's 1,398 career rushing yards rank 34th in Georgia Tech history. Last season, he became the 51st player in program history to reach 1,000 yards in his career. He needs just 102 yards to become the 30th Yellow Jacket with 1,500 career rushing yards.

• Smith is averaging 5.8 yards per rush for his career (1,398 yards on 243 carries).

• Smith has scored 13 career touchdowns on just 243 carries (one TD every 18.7 carries).

• As part of a two-headed monster at running back for the Yellow Jackets last season with current Cleveland Brown Hassan Hall, Smith set career highs with 420 yards on 87 carries in 2022.

• With 102 rushing yards and three touchdowns on just 11 carries in Georgia Tech's 35-17 win over Western Carolina last season (Sept. 10), Smith was one of only seven NCAA Division I FBS players (and one of four running backs) to compile at least 100 rushing yards and three touchdowns on 11 carries or less in a game in 2022.

Player	Team	Yds./TD/Att.	Opp.	Date
Anthony Richardson	FLA	106/3/11	Utah	9/3
Dontae Smith	GT	102/3/11	WCU	9/10
C.J. Donaldson	WVU	101/3/9	Towson	9/17
Malik Cunningham	LOU	113/3/9	USF	9/24
Zach Charbonnet	UCLA	104/3/9	Colorado	9/24
Frank Harris	UTSA	124/3/7	Rice	11/19
Calvin Camp	UNCC	111/3/11	La. Tech	11/19

 Against WCU last season, Smith became the first Georgia Tech running back to run for at least 100 yards and three touchdowns in a game since Synjyn Days ran for 171 yards and three scores in a 49-34 win over No. 8 Mississippi State in the 2014 Orange Bowl (three GT QBs have accomplished the feat during that span — Jeff Sims vs. North Carolina, 2022; Tobias Oliver at Virginia Tech, 2018; and TaQuon Marshall vs. Tennessee, 2017).

• True Fr. **Evan Dickens** has carried the ball eight times for 32 yards over the first eight games of his career.

WIDE RECEIVERS

...

• Through eight games this season, seven Georgia Tech wide receivers have combined to make 114 catches for 1,679 yards and 16 touchdowns.

GEORGIA TECH WIDE RECEIVERS - 2023

	Rec.	Yards	TD	Long
Fr. Eric Singleton, Jr.	28	472	5	53
r-So. Malik Rutherford	34	416	3	55
r-Jr. Dominick Blaylock	16	247	1	34
Jr. Christian Leary	19	262	2	44
r-Jr. Chase Lane	7	105	1	48
r-Jr. Abdul Janneh	5	104	2	33
Jr. Avery Boyd	5	73	2	31
TOTALS	114	1,679	16	55

• Georgia Tech entered the season with five wide receivers on its roster that had seen action as Yellow Jackets. The young but talented corps had combined for 33 receptions and 368 receiving yards over 45 career games (two starts) coming into this season.

• The Yellow Jackets also welcomed four transfers at wideout who combined for 137 receptions for 1,846 over 96 career games and 32 starts prior to their arrival on The Flats this season.

GEORGIA TECH WIDE RECEIVERS EXPERIENCE

	Career Games	Career Starts	Career Rec.	Career Rec. Yds
r-Jr. Dominick Blaylock%	38	8	51	795
r-Jr. Chase Lane^	31	18	55	722
r-Jr. Abdul Janneh@	27	12	56	775
Jr. Christian Leary*	26	1	22	272
r-So. Malik Rutherford	23	7	62	703
Jr. Avery Boyd	23	2	5	73
Fr. Eric Singleton, Jr.	7	5	28	472
r-So. Leo Blackburn	7	1	5	81
r-So. James BlackStrain	6	0	0	0
r-Fr. D.J. Moore	2	0	0	0
TOTALS AT GT	88	22	147	1,846
CAREER TOTALS	190	54	284	3,893

⁺ includes 18 games, three catches and 10 yards at Alabama (2021-22) ^ includes 27 games, 48 catches and 617 yards at Texas A&M (2019-22) % includes 31 games, 35 catches and 648 yards at Georgia (2019-22) @ includes 20 games, 51 catches and 671 yards at Duquesne (2020-22) Italics denote players that have not seen action this season due to injury

• A true freshman, **Eric Singleton Jr.** caught a touchdown pass in each of the first five games of his collegiate career (5 yds. vs. Louisville - Sept. 1, 40 yds. vs. S.C. State - Sept. 9, 15 yds. at Ole Miss - Sept. 16, 31 yds. at Wake Forest - Sept. 23, 53 yds. vs. Bowling Green - Sept. 30).

• Singleton became the first Yellow Jacket ever with a touchdown reception in each of the first five games of his career.

• Singleton also became the first Yellow Jacket with a touchdown reception in five-consecutive games since Kelly Campbell caught touchdown passes in six-straight games in 2000 (Sept. 30 vs. North Carolina-Nov. 18 vs. Maryland).

• Singleton's five touchdown receptions are tied for fifth in the ACC and 44th nationally.

• Despite missing Boston College (Oct. 21) due to illness, Singleton's five touchdown receptions remain the secondmost among all true freshmen in NCAA Division I FBS this season (behind NC State's Kevin Concepcion - 6).

• Singleton is just two touchdown receptions shy of the Georgia Tech freshman record of seven, held by Calvin Johnson (2004) and Ahmarean Brown (2019).

• Singleton leads Georgia Tech with 472 receiving yards and 16.9 yards per reception (min. 6 receptions) this season and ranks second on the squad with 28 receptions.

• Pro Football Focus grades Singleton as the No. 9-ranked receiver in the ACC with a 77.8 receiving grade through seven games played. (Grades from 70-79 are considered above average in PFF's grading scale)

• Singleton set new career highs with eight receptions for 117 yards las Saturday against No. 17 North Carolina. All eight catches came in the Yellow Jackets' 24-point second quarter.

• r-So. **Malik Rutherford** leads Georgia Tech with 34 receptions and ranks second on the squad with 416 receiving yards this season.

• Rutherford matched a career high with six receptions, fell just 2 yards shy of a career high with 83 receiving yards and set a new career high with two touchdown catches in last Saturday's win over No. 17 North Carolina.

• Rutherford joined r-Jr. TE Brett Seither, who also had two TD catches against UNC, as the first Yellow Jackets with multiple touchdown receptions in a game since current Washington Commander WR Kyric McGowan had two TD catches at Virginia on Oct. 23, 2021. Jr. Christian Leary joins Rutherford as the only two Yellow Jackets that have caught at least one pass in all eight games this season. Leary ranks fourth on the squad with 262 receiving yards and is third on the team with 19 receptions this season.

• After not catching a pass over the first 17 games of his collegiate career, Jr. **Avery Boyd** broke out over his 18th and 19th games with the first two receptions of his career — a 14-yard touchdown at Ole Miss (Sept. 16) and a career-long 31-yard catch at Wake Forest (Sept. 23).

• Boyd hauled in his second touchdown of the season and his career with a 19-yard TD catch versus Boston College (Oct. 21).

• In all, Boyd has a reception in five of the last six games after not hauling in a pass over the first 17 games of his career.

• After hauling in 10 touchdown receptions over the past three seasons at Duquesne (including nine last season), r-Jr. **Abdul Janneh** has caught a touchdown pass in two of the last four games for Georgia Tech — a 33-yarder at Wake Forest (Sept. 23) and a 16-yarder against Bowling Green (Sept. 30).

TIGHT ENDS

• Georgia Tech's tight ends room is led by Sr. **Dylan Leonard**, who is in his fifth season with the Yellow Jackets.

• Leonard, a former walk-on, has caught 34 passes for 316 yards over 36 games and 26 starts as a Yellow Jacket, including seven catches for 83 yards in eight starts this season (both tops among Georgia Tech TEs in 2023).

 While he has been praised by coaches throughout the season for his play, particularly as a blocker, Leonard has also gotten hot as a pass-catcher in recent weeks with receptions in six of the last eight games.

• Last month, Leonard was named one of 20 semifinalists for the 2023 Jason Witten Collegiate Man of the Year award, which recognizes college football's best leader.

• Leonard missed three games due to injury last season (the first two games of last season, plus a late-season game at Virginia Tech), but made eight starts and caught 11 passes for 90 yards (8.2 avg.) in his nine games of action.

• Leonard caught at least one pass in 5-of-7 games to close the 2022 season.

• r-Jr. **Brett Seither**, who saw action in 27 games at Georgia over the past four seasons (2019-22), has caught four touchdown passes in eight games as a Yellow Jacket.

• Four of Seither's five total receptions this season have been touchdowns. His four TD receptions are tied for fourth nationally among tight ends.

• Seither had his best game as a Yellow Jacket last Saturday against No. 17 North Carolina, hauling in two receptions — both touchdowns — for 40 yards.

• Seither's 35-yard touchdown catch on a fourth-and-two play in the second quarter against UNC was the second-longest reception of the season by a Georgia Tech TE (behind only Sr. **Luke Benson's** 38-yard reception at Wake Forest on Sept. 23).

• Seither's 5-yard touchdown catch on third-and-goal with 4:28 to go in the game proved to be the game-winner in the Yellow Jackets' 46-42 win over the 17th-ranked Tar Heels.

• In his Georgia Tech debut versus Louisville (Sept. 1), Seither caught a 2-yard touchdown pass. His touchdown reception was the first by a Tech tight end since Dylan Deveney caught an 18-yard touchdown pass against Pitt on Dec. 10, 2020.

• Seither hauled in his second touchdown in as many receptions as a Yellow Jacket with an 8-yard TD catch against S.C. State (Sept. 9).

• Seither is the first Georgia Tech tight end with multiple touchdowns in a season since Johh Paul Foschi caught two touchdown passes in 2003. He's the first Tech TE with multiple TD catches in a game since at least 2000.

• Seither's only non-touchdown catch of the season came on a 16-yard reception at Ole Miss (Sept. 16).

• Following the Ole Miss game, Seither went four games without a reception before the two-touchdown day versus UNC.

• In all, Seither's 66 receiving yards rank second among Georgia Tech tight ends this season, while his five receptions are tied with Benson for second among Tech's TEs.

OFFENSIVE LINE

• Through eight games, Georgia Tech's offensive line has surrendered just seven sacks.

• The Yellow Jackets lead in the ACC and rank eighth nationally in fewest sacks allowed (0.88/gm).

• Georgia Tech has not allowed a sack in its last two games (Oct. 21 vs. Boston College, last Saturday vs. No. 17 North Carolina) and has not surrendered any sacks four times in eight games this season (including Sept. 9 vs. S.C. State, Sept. 23 at Wake Forest).

• Dating back to last season, the Yellow Jackets haven't allowed a sack six times in its last 19 games (including last season vs. Western Carolina on Sept. 10 and at No. 19 North Carolina on Nov. 19). Prior to holding six of its last 19 opponents without a sack, the Yellow Jackets had surrended at least one sack in 19-straight games, dating back to 2020.

• The Yellow Jackets' defensive front has stood up to some of the ACC's top pass rushes this season.

- On Sept. 23, Tech held Wake Forest without a sack after the Demon Deacons entered the game leading the nation in sacks with 16 through four games.
- Tech was also stout in the trenches against No. 17 Miami (Fla.) on Oct. 7, allowing just one sack against a Hurricanes defense that ranks second in the ACC with 3.4 sacks per game this season.

• In addition to not allowing a sack last Saturday vs. No. 17 North Carolina, Georgia Tech's offensive front paved the way for the Yellow Jackets to rush for 348 yards, its highest single-game rushing total since they had 377 yards on the ground against Duke on Nov. 28, 2020.

A whopping 246 of Tech's 348 rushing yards against UNC came in the fourth quarter. The 246 rushing yards in the final period alone were more than the Yellow Jackets recorded in five of their previous seven full games this season (they only had more total rushing yards against South Carolina State (268 - Sept. 9) and Boston College (248 - Oct. 21)).

• One of the most experienced overall positions on Georgia Tech's roster, the offensive linemen on the Yellow Jackets' 2023 roster have combined for 206 collegiate games played and 129 starts.

GEORGIA TECH OFFENSIVE LINE START CHART

Career	Career	2023	Consec.
Games	Starts	Starts	Starts
38	35	5	1
± 40	28	7	7
25	20	8	19
19	13	1	_
18	16	8	8
17	8	4	_
8	7	7	7
18	2	_	_
7	—	—	_
11	_	_	_
3	_	_	_
1	_	_	_
142	107		
206	129		
	Games 38 40 25 19 18 17 8 18 7 11 3 1 142	Games Starts 38 35 \$4 0 28 25 20 19 13 18 16 17 8 8 7 18 2 7 11 3 1 1 1 107	Games Starts Starts 38 35 5 40 28 7 25 20 8 19 13 1 18 16 8 17 8 4 8 7 7 18 2 — 7 — — 11 — — 3 — — 1 — — 1 — — 142 107 —

includes 32 games and 21 starts at Princeton (2018-22) ^ includes 14 games and one start at Clemson (2020-21) @ includes seven games at UNC Charlotte (2021-22)

• Through eight games, r-So. LG Joe Fusile is graded as the 12th-best run-blocker (71.0) and the 13th-best passblocker (76.0) in the ACC (min. 500 snaps), according to Pro Football Focus. (Grades from 70-79 are considered above average in PFF's grading scale)

• Among guards in the ACC, Fusile is rated as the fourthbest run-blocker and seventh-best pass blocker (min. 500 snaps).

• Against Louisville (Sept. 1), Fusile earned the best runblocking grade (86.1) in the ACC and ranked 16th nationally among all run-blockers nationally according to PFF.

• Joining Fusile in the PFF rankings is Jr. C Weston Franklin (72.8), who ranks as the 18th-best pass blocker in the ACC (min. 500 snaps).

• Among centers in the ACC, Franklin is the sixth-best pass blocker and run blocker (min. 500 snaps).

• Franklin was named ACC Offensive Lineman of the Week following his performance in last Saturday's 46-42 win over No. 17 North Carolina.

• Against UNC, Franklin anchored a Georgia Tech offensive front that paved the way for the Yellow Jackets to rush for 348 yards - including a whopping 246 in the fourth quarter - and did not allow a sack for the second-straight game and fourth time in eight games this season.

• Two of Georgia Tech's biggest runs in the dominant 246vard final period against UNC - 70-yard touchdown by RB Dontae Smith and a 52-yard gallop by QB Haynes King that set up his 5-yard game-winning touchdown pass to tight end Brett Seither with 4:28 to go in the game ---- featured key blocks up the middle by Franklin.

• Franklin also joined Fusile at the top of PFF's Week 1 grade sheet, earning the third-best run-blocking grade in the ACC (77.9 - good for eighth nationally) for his performance against Louisville.

• Georgia Tech entered the 2023 campaign boasting the 26th-most experienced offensive line corps in the country and the fifth-most experienced unit in the ACC (144 games played).

1.	Florida State	307
2.	Duke	266
3.	SMU	254
4.	Michigan	245
5.	North Texas	231
6.	Louisiana Tech	228
7.	Georgia Southern	225
8.	Pitt	221
9.	Iowa	209
	Texas Tech	209
	Florida Atlantic	209
11.	Kansas State	204
12.	Clemson	201
	Kansas	201
14.	West Virginia	194
	Oklahoma State	194
16.	Houston	192
17.	Northern Illinois	188
	Utah	188
19.	UTSA	185
20.	Kentucky	182
21.	Hawaii	178
22.	Tulane	163
23.	Michigan State	157
24.	Nebraska	156
25.	Fresno State	152
26.	Georgia Tech	144
27.	Wake Forest	136
28.	Florida	129
29.	Texas A&M	123
30.	Baylor	118

includes all career games played, regardless of school

- -

TEAM

• Georgia Tech's defense ranks in the top 40 nationally in all three turnover categories — fumble recoveries, interceptions and total takeaways.

DEFENSIVE STATIS	TICAL RAN	KINGS — 2	023 (FBS)
Category	No.	Nat'l	ACC
Fumbles Recovered	7	15th	1st
Takeaways	15	18th	1st
Interceptions	8	36th	4th

• The Yellow Jackets forced a whopping 10 turnovers during a three-game stretch earlier this season, thanks to five takeaways apiece at Wake Forest (Sept. 23) and Miami (Fla.) (Oct. 7).

• Tech's 10 takeaways in that three-game stretch marked the second time in the past two seasons that it has forced 10 turnovers over a three-game span. The Jackets also forced a total of 10 turnovers last season vs. Virginia (4 -Oct. 20), at Florida State (2 - Oct. 29) and at Virginia Tech (4 - Nov. 5).

• Prior to accomplishing the feat twice in the past two seasons, Georgia Tech had not forced 10 turnovers in a three-game stretch since 2014, when it totaled 11 take-aways at Pitt (6 - Oct. 25), vs. Virginia (2 - Nov. 1) and at NC State (3 - Nov. 8).

• The Yellow Jackets have forced 10 turnovers in three games just eight times since 2000 (2023, 2022, 2014, 2009, 2008 - twice, 2005 and 2002).

• Georgia Tech's five takeaways against Wake Forest and Miami mark only the eighth and ninth times since 2000 that the Yellow Jackets have forced as many as five turnovers in a single game.

• Prior to this season, Tech had not forced as many as five turnovers in a game since it also forced five turnovers in a 56-33 win over Duke in 2020 (Nov. 28) and hadn't done it in a road game since it forced six in a 56-28 win at Pitt in 2014 (Oct. 25).

• The Yellow Jackets have forced as many as five turnovers in a game twice in one season for the first time since 1996 (5 vs. Virginia - Oct. 5 and 5 vs. UCF - Oct. 26).

• As one of the nations leaders in takeaways (t-18th - 15), Georgia Tech is picking up right where it left off last season, when it finished tied for seventh nationally with 24 forced turnovers.

• Becoming one of the nation's best teams in forcing turnovers over the past season-and-a-half is particularly noteworthy for Georgia Tech, which finished 102nd nationally with just 13 takeaways in 12 games just three seasons ago (2020).

• Since the beginning of the 2020 season, Georgia Tech has forced an average of 3.1 turnovers per game in wins but has averaged just 1.0 takeaways per game in losses.

• Tech has finished among the top 25 nationally in fumble recoveries each of the past three seasons — No. 2 nationally with 12 in 2020, tied for 16th with 10 in 2021 and tied for seventh with 13 in 2022.

• Since 2019, no team in the country has had more fumble recoveries than the Yellow Jackets' 50.

MOST FUMBLE RECOVERIES SINCE 2019 (FBS) 1. Georgia Tech

1. J	Georgia lech	50
2.	Notre Dame	49
3.	Wake Forest	45
4.	Louisville	44
	Illinois	44
	Louisville	44

• In its first game under new defensive coordinator **Kevin Sherrer**, Georgia Tech not only forced five turnovers, but held No. 17 Miami to its lowest point total (20) and second-lowest yardage total (453) in its 23-20 win over the Hurricanes on Oct. 7.

• Georgia Tech turned in its best all-around defensive performance of the season against NCAA Division I FBS competiton in its 30-16 win at Wake Forest (Sept. 23).

• The 16 points, 386 total yards, 224 rushing yards and 162 passing yards allowed at Wake were all season lows for Georgia Tech's defense against FBS opponents.

• The 16 points, 386 total yards and 162 passing yards were also season lows for Wake Forest's offense.

• Wake's 16 points were the fewest that it has scored in a game since a 37-13 loss to Clemson in the 2020 season opener.

• Georgia Tech had eight sacks at Wake Forest, which is tied for the fifth-most in school history.

MOST SACKS IN A GAME — GT HISTORY

	Sacks	Opponent	Year	Result
1.	11	Maryland	1993	W, 38-0
	11	Maryland	1990	W, 31-3
3.	9	Notre Dame	2007	W, 33-3
	9	NC State	1985	W, 28-18
5.	8	Wake Forest	2023	W, 30-16
	8	North Carolina	2021	W, 45-22
	8	Duke	2007	W, 41-24
	8	Duke	2000	W, 45-10
	8	NC State	1992	W, 16-13

• The Yellow Jackets' eight sacks are tied for the third-most by an FBS team this season.

MOST SACKS IN A GAME - 2023 (FBS)

	Sacks	Team	Opp.	Date
1.	10	Wake Forest	Old Dominion	Sept. 16
2.	9	North Carolina	South Carolina	Sept. 2
3.	8	Nebraska	Northwestern	Oct. 21
-	8	UTEP	FIU	Oct. 11
	8	Navy	North Texas	0ct. 7
	8	Georgia Tech	Wake Forest	Sept. 23
-	8	Southern Cal	Arizona State	Sept. 23
	8	Nebraska	Colorado	Sept. 9

INDIVIDUAL

• Jr. DL **Kyle Kennard** added to his ledger of standout performances this season with his game-changing fumble recovery in the final minute of Georgia Tech's 23-20 win at No. 17 Miami (Fla.) on Oct. 7.

• Kennard's recovery of r-Sr. LB **Paul Moala's** forced fumble with 26 seconds remaining set up Georgia Tech's game-winning 74-yard touchdown drive.

• The fumble recovery was Kennard's second of the season. He is tied for first in the ACC and seventh nationally with two fumble recoveries this season.

• For the second time this season, Kennard pulled off a rare feat at Wake Forest (Sept. 23) when he recorded 4.0 of Georgia Tech's eight sacks in the Yellow Jackets' 30-16 win.

• Kennard's 4.0 sacks are tied for the third-most in Georgia Tech single-game history and were the most by a Yellow Jacket since Jeremiah Attaochu had four against Georgia on Nov. 30, 2013.

• Kennard's 4.0 sacks versus Wake Forest were just one shy of the Georgia Tech single-game record that is shared by his position coach, current GT defensive line coach **Marco Coleman**.

MOST SINGLE-GAME SACKS — GT HISTORY

	Sacks	Player	Opponent	Date
1)	5.0	Marco Coleman	Maryland	10/9/90
	5.0	Pat Swilling	NC State	9/14/85
3)	4.0	Kyle Kennard	Wake Forest	9/23/23
	4.0	Jeremiah Attaochu	Georgia	11/30/13
5)	3.0	15 tied		
		mr: Keion White	North Carolina	11/19/22

• In addition to the 4.0 sacks, Kennard also matched a career high with eight total tackles (prev.: vs. Louisville - Sept. 1) and forced a fumble in the win over Wake Forest.

• Kennard also pulled off a rare trifecta against South Carolina State (Sept. 9) with an interception, forced fumble and fumble recovery in the Yellow Jackets' 48-13 win.

• Both Kennard's interception in the first quarter and his forced/fumble in the third quarter led directly to Georgia Tech touchdowns.

• The interception, forced fumble and fumble recovery were all career firsts for Kennard, who was playing in his 32nd career game.

• Kennard is only the second Yellow Jacket since 2000 with an interception, forced fumble and fumble recovery in a game, joining Bruce Jordan-Swilling, who pulled off the trifecta at Virginia on Nov. 4, 2017.

• Kennard became the fourth Yellow Jacket in 10 games with an interception and a fumble recovery in the same game (joining Charlie Thomas – Oct. 1, 2022 vs. Pitt, LaMiles Brooks – Oct. 20, 2022 vs. Virginia and Clayton Powell-Lee vs. Virginia Tech – Nov. 5, 2022). However, only two other Yellow Jackets have accomplished the feat since 2000 (Quayshawn Nealy – Oct. 19, 2013 vs. Syracuse and Nov. 8, 2014 vs. NC State and Jordan-Swilling – Nov. 4, 2017 vs. Virginia).

• In recognition of his impressive achievement against S.C. State, Kennard was named ACC Defensive Lineman of the Week for the first time in his career.

• Through eight games, Kennard is tied for sixth in the ACC and 41st nationally with with 5.0 sacks (.62 per game).

• With two forced fumbles this season, Kennard is tied for 21st nationally and third in the ACC (0.29 per game).

• Kennard ranks fourth on the team in tackles (39), leads the team in sacks (5.0) and fumble recoveries (2) and co-leads the squad in forced fumbles (2) and tackles for loss (6.5).

• *Pro Football Focus* ranks Kennard as the No. 10 defensive end and the 33rd-best overall defender in the ACC with a 72.1 overall defensive grade (min. 300 snaps) this season. (*Grades from 70-79 are considered above average level in PFF's grading scale*)

2023 GEORGIA TECH FOOTBALL GAME NOTES GAME 9 AT VIRGINIA • SATURDAY, NOVEMBER 4

DEFENSE
R-Sr. DB Jaylon King was named ACC co-Defensive Back of the Week after intercepting a pass and recovering a fumble in Tech's 30-16 road win at Wake Forest (Sept. 23).

• King was originally credited with two interceptions in the win at Wake, but one of the INTs was officially changed to a fumble recovery nearly two weeks after the game.

• King officially got his second interception of the season with a pickoff that he returned 66 yards to set up a fourthquarter field goal in Georgia Tech's 23-20 win at No. 17 Miami (Oct. 7).

• King's two interceptions (.2/gm) are tied for 10th in the ACC.

• King is tied for 12th in the ACC this season with five passes defended (.75/game) and ranks third on the team with 41 tackles.

• Through eight games this season, PFF ranks So. DB **Clayton Powell-Lee** as the No. 14 overall defender (78.0) in the ACC and No. 19 in the conference in pass coverage (73.3), while r-Jr. DB **K.J. Wallace** ranks 26th in the ACC in pass coverage (71.8) and King is No. 29 (70.7) (min. 400 snaps).(*Grades from 70-79 are considered above average in PFF's grading scale*)

• With 15 stops in his last two games, Powell-Lee has moved to the top of the team leaderboard with 46 tackles on the season.

• A freshman all-American last season, Powell-Lee picked up right where he left off in 2022 with five tackles, an interception and a pass breakup in the season opener versus Louisville (Sept. 1).

• Powell-Lee recovered a fumble and intercepted a pass in the same game when he did both in the fourth quarter of Georgia Tech's 28-27 come-from-behind win at Virginia Tech last season (Nov. 5).

 Like his current teammates Kennard and Powell-Lee, Jr.
 DB LaMiles Brooks has also recorded an interception and fumble recovery in the same game, with Brooks having done so last season against Virginia (Oct. 20). Brooks notched his first-career fumble recovery, then returned the second interception of his career 37 yards for a touchdown, all in the first quarter against UVA.

 At the time, Brooks was the only NCAA Division I FBS player with as many as nine tackles, a fumble recovery and an interception return for a touchdown in a single game in 2022, although the feat was matched two days later by Duke's Brandon Johnson and again later in the season by Memphis' Xavier Cullens. However, Brooks remains one of only five ACC players and 15 FBS players since 2000 to accompish the feat.

• According to *Pro Football Focus*, Brooks was the No. 18-ranked safety nationally and third-ranked safety in the ACC in 2022 with an overall defensive grade of 83.9 (*Grades from 80-89 are considered all-conference level in PFF's grading scale*).

• PFF particularly lauded Brooks for his pass coverage skill, which was graded at 88.5 in 2022, good for 14th nationally and second in the ACC among safeties.

• Brooks has matched a career high with nine tackles three in the last six games — Sept. 16 at No. 17/19 Ole Miss, Sept. 30 vs. Bowling Green and last Saturday vs. No. 17 North Carolina (prev.: vs. Virginia – Oct. 20, 2022). • Wallace leads the team and is tied for 12th in the ACC with six passes defended (.75/gm).

• For the season, Tech's three primary safeties — Powell-Lee (46), King (41) and Brooks (41) — rank first, second and third on the team in tackles.

• r-Sr. DB **Myles Sims** also had a career night at Wake Forest (Sept. 23) with a game- and career-high 10 tackles (prev. six vs. Ole Miss - Sept. 17, 2022).

 Moala, who tore both of his Achilles tendons in the span of 11 months while playing at Notre Dame in 2020 and 2021, and transferred to Tech this year after one season at Idaho, is quietly putting together a big season for the Yellow Jackets.

 Moala co-leads lead in tackles for loss (6.5), ranks second on the team in sacks (2) and is sixth on the squad in total tackles (34 - second-most among GT's linebackers). He also leads the team in QB hurries (3) and has a pair of pass breakups and to go along with the game-changing forced fumble at Miami.

 r-Fr. LB Kyle Efford, who made his first career start two games ago versus Boston College (Oct. 21), has racked up 36 tackles this season, which ranks fifth on the team (most among GT linebackers) despite coming off the bench for the first six games of the campaign.

• *Pro Football Focus* rated Jr. LB **Trenilyas Tatum** as the fourth-best linebacker in the ACC and No. 14 overall defender in the conference for Week 1 with a 79.0 defensive grade after tallying a game-high-tying eight tackles in the season opener versus Louisville (Sept. 1).

• In his first significant action as a Yellow Jacket, Sr. LB **Andre White**, a transfer from Texas A&M, stuffed the stat sheet with four tackles, including 1.5 sacks, and a forced fumble at Wake Forest (Sept. 23).

• Three different Georgia Tech defensive linemen matched or set career highs for tackles at Wake Forest (Sept. 23) — Jr. **Zeek Biggers** (9 - prev.: 6 vs. Ole Miss – Sept. 17, 2022), Kennard (8 - prev.: 8 vs. Louisville - Sept. 1) and Jr. Makius Scott (7 - prev.: 5 at Ole Miss - Sept. 16)..

R-Jr. DL D'Quan Douse turned in one of the best performances of his career at Ole Miss (Sept. 16), setting a career high with eight tackles from his defensive tackle position (prev.: seven at Virginia Tech – Nov. 5, 2022).

• A fifth-year senior from Ruisbroek, Belgium, **Sylvain Yondjoeun** entered this season as one of the oldest players in college football at 25 years of age.

• Born on June 21, 1998, Yondjouen is the fourth-oldest player in the ACC, the third-oldest defensive lineman in the nation (behind USC's Tyrone Taleni - 27 and Baylor's David Marshall - 25) and the 28th-oldest player in NCAA Division I FBS.

OLDEST STUDENT-ATHLETES, ACC FOOTBALL (2023)

	i layel, i usi, sollool	Age	Dirtiluate
1.	Matt Ganyard, PK, Virginia	34	4/18/89
2.	Cam McCormick, TE, Miami (Fla.)	25	4/2/98
3.	Bradley Rozner, WR, NC State	25	4/14/98
4.	Sylvain Yondjouen, DL, Georgia Tech	25	6/21/98

• Yondjouen sustained a season-ending knee injury in Georgia Tech's season opener against Louisville (Sept. 1). He plans to medically redshirt and return to Georgia Tech for a sixth season in 2024.

GEORGIA TECH COACHES ON GAMEDAY ON THE FIELD

Head Coach Brent Key — First full season as head coach (Georgia Tech, 2001)

Defensive Coordinator/Linebackers: Kevin Sherrer — First season (Alabama, 1996)

Special Teams Coordinator: Ricky Brumfield — First season (Utah State, 1999)

Co-Offensive Coordinator/Quarterbacks: Chris Weinke — Second season (Florida State, 2000)

Running Backs/Run Game Coordinator: Norv McKenzie — First season (Vanderbilt, 2005)

Wide Receivers: Josh Crawford — First season (Morehouse, 2007)

Defensive Line: Marco Coleman — Fourth season (Flagler, 2015)

Defensive Backs: Travares Tillman — Second season (Georgia Tech, 2010) Offensive Line:

Geep Wade — Second season (Chattanooga, 2002)

IN THE BOOTH Offensive Coordinator/Tight Ends: Buster Faulkner — First season (Valdosta State, 2005)

Safeties: Andrew Thacker — Fifth season (Furman, 2007)



SPECIAL TEAMS

• A place where Georgia Tech has found a significant advantage this season is in the punt game.

• The Yellow Jackets are averaging 12.0 yards per punt return this season, good for 29th nationally.

• Tech's national punt return ranking continues to rise after the Jackets finished last in the ACC and 121st nationally in punt returns in 2021. Last season, the Yellow Jackets ranked 39th nationally in punt return average (9.33 avg.).

• When punting, the Jackets are limiting opponents to an average of 6.4 yards per return.

• Overall, the Jackets are averaging 40.2 net yards per punt, while their opponents are averaging 35.0 net yards per punt.

• Individually, r-Jr. **Dominick Blaylock** averages 11.0 yards per punt return, which would rank third in the ACC and 17th nationally, but he falls just shy of the NCAA requirement of 1.2 returns per game.

• Jr. **Christian Leary** ranks third in the ACC and 26th nationally in combined kick-return yards with 326 (all on kickoff returns - 21.7-yard average).

• Jr. P **David Shanahan** is averaging 43.9 yards per punt, with eight of his 25 kicks being downed inside the 20 yard line.

• With only 25 punts, Shanahan does not qualify for the official NCAA or ACC statistical rankings, but would rank fourth in the ACC and 33rd nationally in punting if his 43.9-yard average qualified.

• Shanahan boomed his best kick of the year last Saturday against No. 17 North Carolina with a season-long 61-yarder. Kicking from Georgia Tech's own 35-yard line his 61-yard bomb was downed at Tar Heels' 4.

• The 61-yard punt against UNC was the fourth-longest of Shanahan's career, behind only a 71-yarder at Duke and a 65-yarder versus Northern Illinois (in his first-ever American football game) in 2021 and a 65-yarder at Georgia in 2022.

• Georgia Tech did not punt in its 48-13 win over South Carolina State (Sept. 9), which marked the first time that the Yellow Jackets have not punted in a game since a 66-31 win at Louisville on Oct. 5, 2018.

 On kickoffs, Georgia Tech has also forced its opponents into undesirable field position thanks to Jr. PK Gavin Stewart, who has put 33 of his 44 kickoffs into the end zone for touchbacks this season.

• Since becoming Georgia Tech's primary kickoff specialist in 2021, Stewart has forced touchbacks 91 of his 136 kickoffs (.669). Of his other 45 kickoffs, nine have been fair-caught, meaning that just 36 of his 136 kickoffs (.265) have been returned.

• r-Fr. PK **Aidan Birr** made his collegiate debut in the second half of the Yellow Jackets' Sept. 9 game vs. South Carolina State and has remained as the Jackets' primary place kicker.

• Over the first seven games of his career, Birr is 9-for-10 on field-goal attempts (his only miss coming on a block). He is also 19-for-20 on PAT attempts (his only miss coming on an errant snap).

• Birr was a perfect 3-for-3 on field goal attempts in Georgia Tech's 30-16 win at Wake Forest (Sept. 30), connecting from 25, 27 and 48.

• Birr's 48-yard field goal in the second quarter against Wake Forest was the longest by a Yellow Jacket since Wesley Wells' 48-yarder vs. Virginia on Nov. 17, 2018.

• Much like his 48-yarder at Wake Forest, Birr made a crucial 40-yard field goal as time expired in the first half against No. 17 North Carolina last Saturday to pull Tech within four points at halftime (28-24) of its eventual 46-42 victory.

• Birr also took over kickoff duties for the first time in his career last Saturday versus UNC, launching two for a touch-back and a fair catch

• Georgia Tech has lived up to its reputation as one of the most effective kick-blocking units in the nation this season with three blocks (a PAT block by **Jaylon King** vs. South Carolina State on Sept. 9, a field goal block by **Zeek Biggers** at Ole Miss on Sept. 16 and a punt block by **Abdul Janneh** last Saturday vs. North Carolina).

• The Yellow Jackets are tied for No. 3 nationally and lead the ACC and with three blocked kicks this season. They are one of only seven FBS teams that have blocked as many as three kicks in 2023.

MOST BLOCKED KICKS (FBS - 2023)

1.	Illinois	4
	Oklahoma State	4
3.	Georgia Tech	3
	Tennessee	3
	West Virginia	3
	Wyoming	3
	,, ,,	

• Tech has blocked 11 kicks in the last 49 games.

• Prior to blocking 11 kicks in the past 49 games, Georgia Tech had gone 21 games between block kicks.

• Since the beginning of the 2013 season, Georgia Tech has blocked 30 kicks, which is good for third-most by an NCAA Division I FBS team during that span.

MOST BLOCKED KICKS SINCE 2013 (FBS)

Temple	34
Oklahoma State	32
Georgia Tech	30
Indiana	29
North Texas	28
Texas A&M	28
Rutgers	28
Air Force	27
USC	27
BYU	26
Northern Illinois	24

HALL OF FAME SALUTE TO PAUL JOHNSON

Georgia Tech's National Football Foundation On-Campus Hall of Fame Salute to **Paul Johnson** was held in conjunction with last Saturday's game versus North Carolina.

The NFF Hall of Fame On-Campus Salute is one of the College Football Hall of Fame's most time-honored traditions, dating back to the Hall of Fame's inaugural class in 1951. As part of the festivities, Johnson – who has been selected for induction to the College Football Hall of Fame in December – was honored during an in-game, on-field ceremony last Saturday at Bobby Dodd Stadium at Hyundai Field. As part of the ceremony, he was presented with his Hall of Fame plaque.

In his first year of eligibility for enshrinement, Johnson will become Georgia Tech's 20th College Football Hall of Fame inductee and its third in the last 10 years, joining quarterback Joe Hamilton (2014) and wide receiver Calvin Johnson (2018). He is the fourth Georgia Tech head coach to be enshrined (joining John Heisman, William Alexander and Bobby Dodd), but the first since Dodd in 1993.

Utilizing his patented spread option offense, Johnson compiled a career record of 189-99 (.656) in 22 seasons as a head coach, including an 82-60 record in 11 seasons at Georgia Tech (2008-18). His 82 wins are the fourth-most in Tech history, behind only Dodd (165), Alexander (134) and Heisman (102), while only Dodd won more games in his first 11 seasons on The Flats (91). Johnson's .577 winning percentage with the Yellow Jackets ranks fifth in program history, behind only Heisman (.764), Dodd (.713), George O'Leary (.612) and Alexander (.580). Under Johnson, the Yellow Jackets compiled two of the nine 10-win seasons and one of the five 11-win campaigns in Georgia Tech's 130-year football history.

He led the Jackets to nine bowl appearances and three Atlantic Coast Conference Championship Games and was named ACC Coach of the Year three times (2008, 2009 and 2014) during his 11 seasons at Tech. He was selected as National Coach of the Year by CBS Sportsline in 2008, marking the second time in his career that he received National Coach of the Year honors (Bobby Dodd National Coach of the Year – 2004, Navy).

Johnson's 22-year career as a head coach also included ultra-successful stints at Georgia Southern (1997-2001) and the U.S. Naval Academy (2002-07). In five seasons at Georgia Southern, he led the Eagles to a gaudy 62-10 overall record, two NCAA Division I-AA national championships (1999 and 2000) and five-straight Southern Conference titles. In six years at Navy, he led the Midshipmen to five eight-win seasons, five Commander-in-Chief's trophies and five bowl appearances, turning around a program that had won just one game in the two seasons prior to his arrival (1-20).

When he stepped down at Georgia Tech at the end of the 2018 season, his 189 career victories ranked fourth among NCAA Division I FBS head coaches.

MISCELLANEOUS

• Last Saturday, Georgia Tech and No. 17 North Carolina combined for 1,212 yards of total offense in the Yellow Jackets' 46-42 win over the Tar Heels. The teams' 1,212 combined yards of total offense were the most ever combined yards of offense in a Georgia Tech game (prev.: 1,206 at Virginia – Oct. 23, 2021).

• As is often the case, turnover margin has been a strong indicator of whether Georgia Tech wins or loses over the last three-plus seasons. In their 15 wins since the beginning of the 2020 campaign, the Yellow Jackets have won the turnover battle in 11-of-15 games and are plus-27 overall in turnover margin. On the flip side, Tech has lost the turnover battle in 17 of its 27 defeats since the beginning of 2020 and is minus-26 overall in turnover margin in those 27 losses.

• Georgia Tech and Ole Miss combined for zero turnovers in the game on Sept. 16, which marked the first time since the Yellow Jackets played Georgia Southern on Oct. 15, 2016 that neither team commited a turnover in a Tech game.

• Georgia Tech is one of the ACC's least-penalized teams this season, ranking third in the conference in fewest penalties per game (5.50) and fourth in fewest penalty yards per game (46.75).

• On Sept. 16 at Ole Miss, Georgia Tech did not commit a penalty for only the eighth time in school history and the first time since Sept. 3, 2015 vs. Alcorn State.

ZERO PENALTIES IN A GAME (GT HISTORY)

Opponent	Date	
at Ole Miss	Sept. 16, 2023	
Alcorn State	Sept. 3, 2015	_
Syracuse	Oct. 19, 2013	
Navy	Nov. 9, 1968	
TCU	Sept. 21, 1968	_
at Tulane	Oct. 26, 1963	
at Duke	Oct. 29, 1960	
at LSU	Oct. 12, 1957	

• After committing just five penalties through three games (which ranked No. 1 nationally), Georgia Tech was flagged for 14 penalties for 142 yards at Wake Forest, which was the third-most penalties and the most penalty yards in school history (prev.: 140 vs. Florida State - 2000).

• Georgia Tech's win over South Carolina State on Sept. 9 was the 750th win in program history.

• Tech was the 21st program in NCAA Division I FBS history to reach 750 all-time victories and the fourth from the ACC.

ALL-TIME WINS - NCAA DIVISION I FBS

	Wins	Team
1.	997	. Michigan
2.	961	. Ohio State
3.	960	. Alabama
4.	945	. Notre Dame
5.	943	. Texas
6.	941	. Oklahoma
7.	927	. Penn State
8.	917	
9.	876	. Georgia
10.	873	. USC
	873	
12.	840	. LSU
13.	796	. Auburn
14.	792	. Clemson
15.	777	. West Virginia
16.	776	. Texas A&M
17.	770	
18.	768	. Washington
19.	760	. Pittsburgh
20.	755	
21.	753	.Georgia Tech
		•

• Georgia Tech outgained S.C. State 578-291, marking the first time that Tech outgained an opponent by 200 yards since a 41-0 win over Alcorn State on Sept. 1, 2018 (543-146).

• Head coach **Brent Key** is the fifth Georgia Tech alumnus to ever serve as the Yellow Jackets' football head coach, joining William Alexander (1920-44), Bill Fulcher (1972-73), Pepper Rodgers (1974-79) and Bill Curry (1980-86).

• Of the 12 men that have served as Georgia Tech's head coach for more than one game since Bobby Dodd took the reins in 1945, Key is one of only four that won his first two games at the helm of the Jackets, joining Bud Carson (1967), Chan Gailey (2002) and Paul Johnson (2009).

• Key became the second coach in Georgia Tech history to ever defeat a ranked opponent in his first game as the Yellow Jackets' head coach when Tech knocked off No. 24 Pitt, 26-21, on Oct. 1 of last season.

• Tech head coaches were previously 1-4 when facing nationally ranked teams in their GT debuts (Bill Fulcher – L, 34-3 vs. No. 15 Tennessee – 1972; Pepper Rodgers – L, 31-7 vs. No. 2 Notre Dame – 1974; Bill Curry – L, 26-3 vs. No. 2 Alabama – 1980; Mac McWhorter – W, 24-14 vs. No. 11 Stanford – 2001 Seattle Bowl; Geoff Collins – L, 52-14 vs. No. 1 Clemson – 2019).

 Georgia Tech's 2023 full-time coaches and analysts have combined to win 105 championships at high school (state), college (division/conference/national) and NFL (division/conference/Super Bowl) levels as players and coaches.

CHAMPIONSHIPS WON BY GEORGIA TECH STAFF

GRAWFIUNSHIFS WUN DI GEURGIA IEGH STAFF
HC Brent Key17
(9 division, 7 conference, 1 national)
OC/TE Buster Faulkner14
(1 HS state, 4 division, 6 conference, 3 national)
DC/LB Kevin Sherrer
(3 HS state, 5 division, 3 conference, 2 national)
Co-OC/QB Chris Weinke9
(1 division, 4 conference, 2 national, 1 NFL division, 1 NFL conf.)
STC Ricky Brumfield
(2 division, 3 conference)
RB/Run-Game Coord, Norv McKenzie
(2 division, 2 conference) DL Marco Coleman
(1 conference, 1 national, 5 NFL division)
WR Josh Crawford4
(3 HS state, 1 division)
(3 HS state, 1 division) SAF Andrew Thacker
(2 division, 2 conference)
DB Travares Tillman
(2 division, 2 conference, 1 NFL division, 1 NFL conference)
OL Geep Wade2
(1 division, 1 conference)
Sr. Def. Analyst Brian Baker5
(4 conference, 1 national)
Def. Analyst Bill Stewart0
(N/A)
Sr. ST Analyst Carter Blount6
(3 division, 1 conference, 2 national)
Off. Analyst Dylan Dockery2
(2 conference)
Off. Analyst A.J. Erdely
(1 division, 2 conference)
Off. Analyst Edmund Kugbila4
(1 conference, 1 national, 2 NFL division)
TOTAL

 As has become commonplace at Georgia Tech, the Yellow Jackets are once again navigating one of the nation's toughest schedules in 2023.

• Georgia Tech's 11 FBS opponents have a combined record of 57-31 this season. Tech's opponents' .648 winning percentage is tied for the 10th-highest in the nation and second-highest in the ACC.

• Facing a daunting schedule is nothing new for Georgia Tech, as its 2021 schedule was the nation's toughest and last season's ranked sixth, based on opponents' final winning percentage.

 Since the beginning of the 2016 season, Georgia Tech has played games in seven different National Football League stadiums (Mercedes-Benz Stadium - Atlanta, Ford Field -Detroit, TIAA Bank Field - Jacksonville, Hard Rock Stadium
 Miami, Lincoln Financial Field - Philadelphia, Heinz Field
 Pittsburgh and Raymond James Stadium - Tampa Bay), which is tied for the fifth-most NFL stadiums that any college football team has played in during that span.

MOST NFL STADIUMS PLAYED IN BY COLLEGE FOOTBALL TEAMS (SINCE 2016)

11 – Notre Dame – Arizona, Baltimore, Carolina, Chicago, Dallas, Jacksonville, Las Vegas, Los Angeles (Coliseum), Miami, New York, Pittsburgh

9 – Clemson – Arizona, Atlanta, Carolina, Dallas, New Orleans, Pittsburgh, San Francisco, Tampa Bay, Miami

8 – Wisconsin – Carolina, Chicago, Dallas, Green Bay, Indianapolis, Las Vegas, Miami, Tampa Bay

 8 – BYU – Arizona, New England, Las Vegas, New Orleans, San Diego, Tampa Bay, Washington, Los Angeles (Coliseum)
 7 – GEORGIA TECH – Atlanta, Detroit, Jacksonville, Miami, Philadelphia, Pittsburgh, Tampa Bay

7 – Alabama – Atlanta, Dallas, Indianapolis, Miami, New Orleans, San Francisco, Tampa Bay

7 – Georgia – Atlanta, Carolina, Indianapolis, Jacksonville, New Orleans, Miami, Los Angeles (SoFi)

6 – Texas A&M – Carolina, Dallas, Denver, Houston, Jacksonville, Miami

• Eighteen Georgia Tech student-athletes have already earned bachelor's degrees: TE Luke Benson, WR Dominick Blaylock, LS Henry Freer, QB Haynes King, DB Jaylon King, WR Chase Lane, TE Dylan Leonard, LB Paul Moala, LB Braelen Oliver, DL Etinosa Reuben, OL Connor Scaglione, TE Brett Seither, DB Myles Sims, RB Dontae Smith, PK Gavin Stewart, DB K.J. Wallace, LB Andre White and DL Sylvain Yondjouen.

2023 GEORGIA TECH FOOTBALL GAME NOTES

GAME 9 AT VIRGINIA • SATURDAY, NOVEMBER 4

DEPTH CHART

OFFENSE (Multiple)

LEFT TACKLE

78	ETHAN MACKENNY	6-4	292	Fr.
55	Corey Robinson II	6-5	305	r-So.
LEFT GU	ARD JOE FUSILE	6-6	302	r-So.

•••	
57	Paul Tchior-So.
71	Jordan Brown

CENTER

72	WESTON FRANKLIN 6-4311 Jr.	
58	Brandon Best6-4295 r-Fr.	

	60	Gabe Fortson	6-3	299 Fr.	
--	----	--------------	-----	---------	--

RIGHT GUARD

65	CONNOR SCAGLIONE 6-4315 r-Sr.
66	Benjamin Galloway6-4300 Fr.

RIGHT TACKLE

54	JORDAN WILLIAMS	6-6304 Jr.
75	Jakiah Leftwich	6-6311 r-So.
74	Tyler Gibson	6-5294 r-Fr.

TIGHT END

2	DYLAN LEONARD	6-5	240	Sr.
81	Luke Benson	6-4	233	Sr.
80	Brett Seither	6-5	233	r-Jr.
85	Billy Ward	6-5	241	Jr.
82	Jackson Long	6-4	226	r-Fr.
	,			

WIDE RECEIVER (F)

8	MALIK RUTHERFORD 5-9165 r-So.
6	Christian Leary5-10173 Jr.
87	Bailey Stockton 5-9 174 Fr.

WIDE RECEIVER (X)

	18	ABDUL JANNEH	6-3	192	r-Jr.
<u>or</u>	12	DOMINICK BLAYLOCK	6-1	203	r-Jr.
	83	Zion Taylor	.6-0.	197	Fr.

WIDE RECEIVER (Z)

	13	ERIC SINGLETON JR	5-11	173	. Fr.
or	7	CHASE LANE	6-0	193	. r-Jr.
	9	Avery Boyd	.6-2	232	. Jr.

RUNNING BACK

	4	DONTAE SMITH 5-11 198 r-S	r.
or	11	JAMAL HAYNES 5-9 180 r-S	0.
<u>or</u>	0	TREY COOLEY 5-10 197 Jr.	
	26	Evan Dickens5-11184 Fr.	

QUARTERBACK

10	HAYNES KING	6-3	204	r-So .
5	Zach Pyron	6-3	208	r-Fr.
15	Zach Gibson	6-3	197	r-Jr.
16	Brody Rhodes	6-1	194	r-So.

DEFENSE (4-2-5)

END

8	MAKIUS SCOTT	6-4	291	Jr.
97	Eddie Kelly	6-4	278	So.
27	Josh Robinson	6-6	253	Jr.

NOSE

ZEEK BIGGERS	6-6	333	Jr.
Horace Lockett	6-6	341	r-Fr.
Jason Moore	6-2	288	r-So.
	Horace Lockett	Horace Lockett	ZEEK BIGGERS 6-6 333. Horace Lockett 6-6 341 Jason Moore 6-2

TACKLE

99 D'QUAN DOUSE 6-2 290.... r-Jr.

RUSH

or

or

	9	KYLE KENNARD 6-5238 Jr.
<u>or</u>	11	KEVIN HARRIS 6-4245 Jr.

43	8 N	oah	Collins	 	6	-5	.241	J	r.

LINEBACKER (MAC)

13	PAUL MOALA	6-0	229	r-Sr .
44	Kyle Efford	6-2	219	r-Fr.
45	Ashton Heflin	6-0	230	Fr.
3	Andre White	6-3	228	Sr.
35	Jacob Cruz	6-4	232	Fr.

LINEBACKER (MONEY)

7	TRENILYAS TATUM	6-2	214	Jr.
4	Braelen Oliver	6-0	217	r-Sr.
33	Tyson Meiguez	6-2	217	r-So

33	Iyson Meiguez	6-2	217	r-So
51	Nacari Ashley	6-3	210	Fr.

NICKEL

or

or

16 K.J. WALLACE 5-11 ... 186.... r-Jr. 21 Omar Daniels......6-0.....176....r-So.

STRONG SAFETY

1 LAMILES BROOKS 6-2 188.... Jr.

FREE SAFETY

- 14 JAYLON KING...... 6-1 193.... r-Sr.
- 5 CLAYTON POWELL-LEE... 6-2185.... So.

CORNERBACK

- 0 MYLES SIMS...... 6-3 190.... r-Sr.
- 17 Rodney Shelley 5-11 168 So.

CORNERBACK

- 18 AHMARI HARVEY 6-0 180.... r-So.
- 17 Rodney Shelley5-11 168 So.

SPECIALISTS

PLACE KICKER					
93	AIDAN BIRR	. 6-1	198	r-Fr.	
88	Gavin Stewart	5-11.	178	Jr.	

KICKOFFS

88	GAVIN STEWART 5-11178 Jr.
93	Aidan Birr198 r-Fr.

PUNTER

43	DAVID SHANAHAN	6-2	204	Jr.
40	Joshua Taylor	6-3	227	Fr.

LONG SNAPPER

46	HENRY FREER 6-0 205 r-Jr.	
45	Ryan Mannelly6-3222 r-Jr.	

KICKOFF RETURNER

- 6 CHRISTIAN LEARY 5-10 ... 173 Jr.
- 11 JAMAL HAYNES 5-9 180 r-So.
- 26 Evan Dickens......5-11 184 Fr.
- 21 Daylon Gordon......5-9.....188 r-So.

PUNT RETURNER

- 12 DOMINICK BLAYLOCK .. 6-1203.... r-Jr.

PRONUNCIATION GUIDE

<u>Stude</u>	ent-Athletes	
2	KENYATTA Watson II	ken-YOT-tuh
4	BRAELEN Oliver	BRAY-lin
4	DONTAE Smith	DON-tay
5	Zach PYRON	PYE-rin
6	ETINOSA Reuben	eh-tee-OH-sah (silent N)
7	TRENILYAS Tatum	trin-NIL-yus
8	MALIK Rutherford	muh-LEEK
8	MAKIUS Scott	muh-KYE-yus
9	Kyle KENNARD	ken-NARD
10	KENAN Johnson	KEN-nin
13	Paul MOALA	moe-AWL-ah
15	SIRAD Bryant	sih-ROD

65	Connor SCAGLIONE	scag-LEE-own
67	Joe FUSILE	FEW-sill
75	JAKIAH Leftwich	juh-KYE-yuh
80	Brett SEITHER	SYE-ther
93	JAAYMEN ROCHELL	JAY-min roh-SHELL
<u>93</u> 96	SHYMEN ROCHELL SHYMEIK Jones	JAY-min roh-SHELL SHY-meek
96	SHYMEIK Jones	SHY-meek

TRAVARES Tillman truh-VAR-iss Chris WEINKE WENG-kee

65	Connor SCAGLIONE	scag-LEE-c
67	Joe FUSILE	FEW
75	JAKIAH Leftwich	juh-KYE-
80	Brett SEITHER	SYE-t
93	JAAYMEN ROCHELL	JAY-min roh-SHE
96	SHYMEIK Jones	SHY-me
99	D'Quan DOUSE	dov
Coac	hes	

2023 ROSTERS

ALF	PHABETICAL		NU	MERICAL					
NO.	NAME	POS.	NO.	NAME	POS.	HT.	WT.	ELIG.	HOMETOWN/HIGH SCHOOL (PREVIOUS COLLEGE)
57	Cade Adams	DL	0	Trey Cooley	RB	5-10	197	Jr.	Raleigh, N.C./Knightdale H.S. (Louisville)
36	Kace Adams	DB/LS	0	Myles Sims	DB	6-3	190	r-Sr.	Atlanta, Ga./Westlake H.S. (Michigan)
27	Chad Alexander	RB	1	Leo Blackburn	WR	6-5	220	r-So.	Atlanta, Ga./Westlake H.S.
51	Nacari Ashley	LB	1	LaMiles Brooks	DB	6-2	188	Jr.	Jacksonville, Fla./Trinity Christian Academy
81	Luke Benson	TE	2	Dylan Leonard	TE	6-5	240	Sr.	Milton, Ga./Milton H.S.
58	Brandon Best	OL	2	Kenyatta Watson II	DB	6-1	195	r-Jr.	Loganville, Ga./Grayson H.S. (Texas)
88	Zeek Biggers	DL	3	Andre White	LB	6-3	228	Sr.	Harrisburg, Pa./Harrisburg H.S. (Texas A&M)
93	Aidan Birr	PK	4	Braelen Oliver	LB	6-0	217	r-Sr.	Douglasville, Ga./Douglas County H.S. (Minnesota)
1	Leo Blackburn	WR	4	Dontae Smith	RB	5-11	198	r-Sr.	Spring Hill, Tenn./Spring Hill H.S.
25	James BlackStrain	WR	5	Clayton Powell-Lee	DB	6-2	185	So.	Atlanta, Ga./Westlake H.S.
12	Dominick Blaylock	WR	5	Zach Pyron	QB	6-3	208	r-Fr.	Pinson, Ala./Pinson Valley H.S.
9	Avery Boyd LaMiles Brooks	WR DB	6	Christian Leary	WR	5-10	173	Jr.	Orlando, Fla./Edgewater H.S. (Alabama)
22	Colson Brown	QB	6	Etinosa Reuben	DL	6-3	295	r-Jr.	Kansas City, Mo./Park Hill South H.S. (Clemson)
71	Jordan Brown	OL	7	Chase Lane	WR	6-0	193	r-Jr.	Houston, Texas/St. Pius X H.S. (Texas A&M)
28	Justin Brown	DB	7	Trenilyas Tatum	LB	6-2	214	Jr.	Riverdale, Ga./Mount Zion H.S.
15	Sirad Bryant	DB	*7	Bryce Gowdy	WR	6-3	210	—	Deerfield Beach, Fla./Deerfield Beach H.S.
47	A.J. Cheeks	DB	8	Malik Rutherford	WR	5-9	165	r-So.	Miami, Fla./Champagnat Catholic School
77	Elias Cloy	OL	8	Makius Scott	DL	6-4	291	Jr.	Gainesville, Ga./Gainesville H.S. (South Carolina)
54	Jack Collins	LB	9	Avery Boyd	WR	6-2	232	Jr.	Tallahassee, Fla./Godby H.S.
43	Noah Collins	DL	9	Kyle Kennard	DL	6-5	238	Jr.	Atlanta, Ga./Riverwood H.S.
0	Trey Cooley	RB	10	Kenan Johnson	DB	6-1	183	r-Jr.	Minneola, Fla./Lake Minneola H.S.
35	Jacob Cruz	LB	10	Haynes King	QB	6-3	204	r-So.	Longview, Texas/Longview H.S. (Texas A&M)
21	Omar Daniels	DB	11	Kevin Harris	DL	6-4	245	Jr.	Loganville, Ga./Grayson H.S. (Alabama)
24	Trent Davis	WR	11	Jamal Haynes	RB	5-9	180	r-So.	Loganville, Ga./Grayson H.S.
52	Austin Dean	LB	12	Dominick Blaylock	WR	6-1	203	r-Jr.	Marietta, Ga./Walton H.S. (Georgia)
26	Evan Dickens	RB	13	Paul Moala	LB	6-0	229	r-Sr.	Mishawaka, Ind./Penn H.S. (Idaho)
98	Bryston Dixon	DL	13	Eric Singleton, Jr.	WR	5-11	173	Fr.	Douglasville, Ga./Alexander H.S.
99	D'Quan Douse	DL	14	Jaylon King	DB	6-1	193	r-Sr.	La Vergne, Tenn./Ensworth H.S.
29	Nico Dowdell	DB	14	Juju Lewis	WR	6-2	216	r-Fr.	Davie, Fla./Western H.S.
44	Kyle Efford	LB	15	Sirad Bryant	DB	6-2	215	r-So.	Cordele, Ga./Crisp County H.S.
89	Chris Elko	WR	15 16	Zach Gibson Brody Rhodes	QB QB	<u>6-3</u> 6-1	197 194	r-Jr. r-So.	Alpharetta, Ga./Johns Creek H.S. (Akron) Canton, Ga./Creekview H.S.
56	Cosby Ellis	LB	16	K.J. Wallace	DB	5-11	194	r-Jr.	Atlanta, Ga./Lovett School (Notre Dame)
23	Jamie Felix	RB	17	Aidan Semo	QB	6-3	205	r-Fr.	New Windsor, N.Y./Rabun Gap-Nacoochee (Ga.) School
31	Jonorian Foots	LB	17	Rodney Shelley	DB	5-11	168	S0.	Fairburn, Ga./Langston Hughes H.S.
34	Myles Forristall	LB	18	Ahmari Harvey	DB	6-0	180	r-So.	Tallahassee, Fla./Florida State Univ. School (Auburn)
60	Gabe Fortson	OL	18	Abdul Janneh	WR	6-3	192	r-Jr.	Hanover, Pa./New Oxford H.S. (Duguesne)
72	Weston Franklin	OL	20	Ben Guthrie	QB	5-10	165	Fr.	Alpharetta, Ga./Alpharetta H.S.
46	Henry Freer	LS	20	Ben Hollerbach	DB	5-10	174	r-Fr.	Savannah, Ga./Benedictine Military Academy
67	Joe Fusile	OL	21	Omar Daniels	DB	6-0	176	r-So.	Moultrie, Ga./Colquitt County H.S. (Kansas State)
66	Benjamin Galloway	OL	21	Daylon Gordon	RB	5-9	188	r-So.	Eastman, Ga./Dodge County H.S.
23	Khari Gee	DB	22	Colson Brown	QB	6-4	206	Fr.	North Augusta, S.C./North Augusta H.S.
74	Tyler Gibson	OL	22	D.J. Moore	DB	6-1	188	r-Fr.	Loganville, Ga./Archer H.S.
15	Zach Gibson	QB	23	Jamie Felix	RB	5-10	198	S0.	Kingland, Ga./Camden County H.S.
21	Daylon Gordon	RB	23	Khari Gee	DB	6-2	191	r-So.	Atlanta, Ga./Woodward Academy (Notre Dame)
7	Bryce Gowdy		24	Trent Davis	WR	5-11	175	r-So.	Douglas, Ga./Coffee H.S.
20	Ben Guthrie	QB	24	Steven Jones, Jr.	DB	6-1	192	Fr.	Gadsden, Ala./Gadsden City H.S.
11	Kevin Harris	DL	25	James BlackStrain	WR	6-2	186	r-So.	Cocoa, Fla./Holy Trinity Episcopal Academy
18	Ahmari Harvey	DB	25	Taye Seymore	DB	5-11	203	Fr.	Atlanta, Ga./South Atlanta H.S.
11	Jamal Haynes	RB	26	Evan Dickens	RB	5-11	184	Fr.	Roswell, Ga./IMG (Fla.) Academy
45	Ashton Heflin	LB	27	Chad Alexander	RB	5-9	177	Fr.	Lawrenceville, Ga./Archer H.S.
20	Ben Hollerbach	DB	27	Josh Robinson	DL	6-6	253	Jr.	Douglasville, Ga./Douglas County H.S.
18	Abdul Janneh	WR	28	Justin Brown	DB	6-0	186	Fr.	Murfreesboro, Tenn./Blackman H.S.
10	Kenan Johnson	DB	29	Nico Dowdell	DB	6-0	191	Fr.	Loganville, Ga./Loganville H.S.
96	Shymeik Jones	DL	31	Jonorian Foots	LB	5-10	225	Fr.	Swainsboro, Ga./Swainsboro H.S.
24	Steven Jones, Jr.	DB	32	Sylvain Yondjouen	DL	6-4	248	Sr.	Ruisbroek, Belgium/Don Bosco School
97	Eddie Kelly	DL	33	Tyson Meiguez	LB	6-2	217	r-So.	Fairburn, Ga./Creekside H.S.
9	Kyle Kennard Will Kiker	DL	34	Myles Forristall	LB	6-0	221	Fr.	Cartersville, Ga./Cartersville H.S.
<u>39</u> 10	Haynes King	QB	35	Jacob Cruz	LB	6-4	232	Fr.	Kennesaw, Ga./North Cobb Christian School
	haynes king	QD	36	Kace Adams	DB/LS	5-11	194	Fr.	Cartersville, Ga./Cartersville H.S.



2023 ROSTERS

Gr -

NO.		POS.	HT.	WT.	CLASS	HOMETOWN/HIGH SCHOOL (PREVIOUS COLLEGE)	<u>NO.</u>	NAME	POS.
39	Will Kiker	DB	6-1	184	Fr.	Elijay, Ga./Gilmer County H.S.		Jaylon King	DB
39	Englan Williams	RB	5-9	192	r-So.	Roswell, Ga./Blessed Trinity Catholic H.S.	7	Chase Lane	WR
40	Joshua Taylor	P	6-3	227	Fr.	Sharpsburg, Ga./Trinity Christian School		Christian Leary	WR
41	Malcolm Pugh	DL	6-4	217	Fr.	Leroy, Ala./Leroy H.S.		Jakiah Leftwich	OL
42	Logan Weighall	P/PK	6-0	185	Fr.	Wetumpka, Ala./Wetumpka H.S.	2	Dylan Leonard	TE
43	Noah Collins	DL	6-5	241	Jr.	Loganville, Ga./Grayson H.S.	14	Juju Lewis	WR
43	David Shanahan	Р	6-2	204	Jr.	Castleisland, Co. Kerry, Ireland/St. Patrick's Sec. School		Horace Lockett	DL
44	Kyle Efford	LB	6-2	219	r-Fr.	Dacula, Ga./Dacula H.S.	82	Jackson Long	TE
44	Anthony Minella	TE	6-2	235	r-So.	Milton, Ga./Milton H.S.		Ethan Mackenny	OL
45	Ashton Heflin	LB	6-0	230	Fr.	Newnan, Ga./Newnan H.S.		Ryan Mannelly	LS
45	Ryan Mannelly	LS	6-3	222	r-Jr.	Atlanta, Ga./Marist School (Penn)		Tyson Meiguez	LB
46	Henry Freer	LS	6-0	205	r-Jr.	College Park, Ga./Woodward Academy		Anthony Minella	TE
47	A.J. Cheeks	DB	5-10	170	Fr.	Lawrenceville, Ga./Mountain View H.S.		Paul Moala	LB
47	Joshua Ruder	TE	6-5	251	Fr.	Loganville, Ga./Loganville H.S.	22	D.J. Moore	DB
48	Ezra Odinjor	DL	6-3	233	Fr.	Kennesaw, Ga./Allatoona H.S.		Jason Moore	DL
48	Joseph Stoever	LS	6-2	205	Fr.	Savannah, Ga./Benedictine Military Academy		Ezra Odinjor	DL
49	Chuma Okoye	LB	6-0	219	Fr.	Dacula, Ga./Dacula H.S.	49	Chuma Okoye	LB
51	Nacari Ashley	LB	6-3	210	Fr.	Marietta, Ga./Marietta H.S.			LB
52	Austin Dean	LB	6-2	229	Jr.	Tampa, Fla./Berkeley Prep (Rutgers)	<u>4</u> 5	Braelen Oliver	DB
54	Jack Collins	LB	6-1	212	Fr.	Weddington, N.C./Weddington H.S.	41	Clayton Powell-Lee Malcolm Pugh	DB
54	Jordan Williams	OL	6-6	304	Jr.	Gainesville, Ga./Gainesville H.S.		Malcolm Pugh	
55	Corey Robinson II	OL	6-5	305	r-So.	Roswell, Ga./Roswell H.S. (Kansas)	645	Ryan Purves	OL QB
55	Horace Lockett	DL	6-6	341	r-Fr.	Atlanta, Ga./Westlake H.S.	<u>5</u>	Zach Pyron	
56	Cosby Ellis	LB	6-2	234	Fr.	Sharpsburg, Ga./East Coweta H.S.		Etinosa Reuben	DL
57	Cade Adams	DL	6-0	275	Fr.	Dawsonville, Ga./Dawson County H.S.	<u> </u>	Brody Rhodes	QB
57	Paul Tchio	OL	6-5	290	r-So.	Milton, Ga./Milton H.S. (Clemson)	55	Corey Robinson II	OL
58	Brandon Best	OL	6-4	295	r-Fr.	Tucker, Ga./Milton H.S.	27	Josh Robinson	DL
59	Will Scissum	OL	6-2	291	r-Jr.	Marietta, Ga./The Walker School	93	Jaaymen Rochell	DL
60	Gabe Fortson	OL	6-3	299	Fr.	Kennesaw, Ga./North Cobb Christian School	47	Joshua Ruder	TE
64	Ryan Purves	OL	6-3	301	r-Fr.	Marietta, Ga./Walton H.S.	8	Malik Rutherford	WR
65	Connor Scaglione	OL	6-4	315	r-Sr.	Closter, N.J./North Valley Regional H.S. (Princeton)	65	Connor Scaglione	OL
66	Benjamin Galloway	OL	6-4	300	Fr.	Powder Springs, Ga./Hillgrove H.S.	59	Will Scissum	OL
67	Joe Fusile	OL	6-6	302	r-So.	Richmond Hill, Ga./Richmond Hill H.S.	<u> </u>	Makius Scott	DL
71	Jordan Brown	OL	6-5	325	r-So.	Long Beach, Calif./Jireh (N.C.) Prep Acad. (UNC Charlotte)	<u> </u>	Patrick Screws, Jr.	OL
72	Weston Franklin	OL	6-4	311	Jr.	Jesup, Ga./Wayne County H.S.	<u> </u>	Brett Seither	TE
73	Patrick Screws, Jr.	OL	6-5	319	Fr.	Eufaula, Ala./Eufaula H.S.	17	Aidan Semo	QB
74	Tyler Gibson	OL	6-5	294	r-Fr.	Alpharetta, Ga./Johns Creek H.S.	84	Josh Sexton	WR
75	Jakiah Leftwich	OL	6-6	311	r-So.	Atlanta, Ga./Westlake H.S.	25	Taye Seymore	DB
77	Elias Cloy	OL	6-3	278	Fr.	Alpharetta, Ga./Alpharetta H.S.	43	David Shanahan	Р
78	Ethan Mackenny	OL	6-4	292	Fr.	Marietta, Ga./Lassiter H.S.	17	Rodney Shelley	DB
		TE					0	Myles Sims	DB
80	Brett Seither	TE	6-5	233	r-Jr. Sr.	Clearwater, Fla./Clearwater Cent. Catholic H.S. (Georgia)	13	Eric Singleton, Jr.	WR
81	Luke Benson		6-4	233		Chalfont, Pa./Central Bucks West H.S. (Syracuse)	94	Chase Sippola	DL
82	Jackson Long	TE	6-4	226	r-Fr.	Hendersonville, Tenn./Beech H.S. (South Florida)	4	Dontae Smith	RB
83	Zion Taylor	WR	6-0	197	Fr.	Norcross, Ga./Norcross H.S.	88	Gavin Stewart	PK
84	Josh Sexton	WR	5-10	171	r-So.	Cumming, Ga./North Forsyth H.S.		Bailey Stockton	WR
85	Billy Ward	TE	6-5	241	Jr.	Locust Grove, Ga./Locust Grove H.S.		Joseph Stoever	LS
87	Bailey Stockton	WR	5-9	174	Fr.	Bogart, Ga./Prince Avenue Christian School	7	Trenilyas Tatum	LB
88	Zeek Biggers	DL	6-6	333	Jr.	Salisbury, N.C./West Rowan H.S.		Joshua Taylor	Р
88	Gavin Stewart	PK	5-11	178	Jr.	Savannah, Ga./Benedictine Military Academy		Zion Taylor	WR
89	Chris Elko	WR	6-1	185	Fr.	Roswell, Ga./Roswell H.S.		Paul Tchio	OL
92	Ty Thompson	DL	6-0	237	r-Fr.	Acworth, Ga./Allatoona H.S.	92	Ty Thompson	DL
93	Aidan Birr	PK	6-1	198	r-Fr.	Kennedale, Texas/Kennedale H.S.		K.J. Wallace	DB
93	Jaaymen Rochell	DL	6-4	278	r-Fr.	Duluth, Ga./North Gwinnett H.S.		Billy Ward	TE
94	Chase Sippola	DL	5-10	250	r-So.	Carrollton, Ga./Carrollton H.S. (U.S. Coast Guard Acad.)	2	Kenyatta Watson II	DB
95	Jason Moore	DL	6-2	291	r-So.	Hampton, Ga./Dutchtown H.S.		Logan Weighall	P/Pł
96	Shymeik Jones	DL	6-5	283	Fr.	Camden, S.C./Camden H.S.		Andre White	LB
97	Eddie Kelly	DL	6-4	278	So.	Orlando, Fla./West Orange H.S. (South Florida)		Englan Williams	RB
98	Bryston Dixon	DL	6-3	329	Fr.	Leroy, Ala./Leroy H.S.	<u>59</u>	Jordan Williams	OL
99	D'Quan Douse	DL	6-2	290	r-Jr.	Savannah, Ga./Calvary Day School	32		
			-					Sylvain Yondjouen	DL

2023 GEORGIA TECH FOOTBALL GAME NOTES



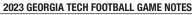
RECORD BREAKDOWN	
Current Streak	
Current Home Streak	
Current Neutral Streak	
Last Win	vs. North Carolina (10/28/23)
Last Home Win 46-42	
Last Home Loss	
Last True Road Win	20 at No. 17 Miami (10/7/23) 20 at No. 17 Miami (10/7/23)
Last Loss Away from Home 48-23 at 1	No. 17/19 Ole Miss (9/16/23)
Last True Road Loss 48-23 at 1	No. 17/19 Ole Miss (9/16/23)
Under	r Kev 2023
Overall	
Playing at home	
Playing on the road	
Playing at a neutral site In bowl games	
In overtime	
More than 7 days to prepare	
In August	N/A N/A
In August In September	
In October	
In November	
In December In January	0-0 0-0
III January	0-0 0-0
Outrushing opponent	
When rushing for 300 yards	
When rushing for 400 yards When rushing for 500 yards	
When rushing for 600 yards	
Outrushed by opponent	
When allowing 300 yards rushing	
Rushing yards the same Outpassing opponent	
When passing for 300 yards	
Outpassed by opponent	
When allowing 300 yards passing	
When allowing 400 yards passing	0-0 0-0
More total offense than opponent	5-2 2-1
When having 400+ total offense	3-3 1-3
When having 500+ total offense	
When having 600+ total offense Less total offense than opponent	
When allowing 400+ total offense	
When allowing 500+ total offense	1-2 1-1
Committing fewer turnovers	5.2 2.0
Committing more turnovers	
Turnovers are even	
< 30:00 of time of possession	4.1 2.0
< 30:00 of time of possession	4-7 1-4
·	
Scoring first	
Opponent scores first	3-4 2-3
Leading after the 1st quarter	3-2 2-1
Trailing after the 1st quarter	
Tied after the 1st quarter	
Leading at halftime Trailing at halftime	
Tied at halftime	
Leading after the 3rd quarter	
Trailing after the 3rd quarter	
Tied after the 3rd quarter	0-0 0-0
Scoring 0-10 points	
Scoring 11-20 points	
Scoring 21-30 points Scoring 31-40 points	
Scoring 41-plus points	
- · · ·	
Opponent scores 0-10 points	
Opponent scores 11-20 points Opponent scores 21-30 points	
Opponent scores 31-40 points	
Opponent scores 41-plus points	

GAMES PLAYED AND STARTS AT GEORGIA TECH GAMES '18 '19 '20 '21 '22 '23 TOT. CONS. NAME M. Sims Don. Smith 49 48 J. King D. Leonard K. Johnson 48 47 11 41 S. Yondjouen J. Williams D. Douse 39 39 B. Ward 32 37 K. Kennard G. Stewart 32 32 20 21 L. Brooks D. Shanahan 4 36 M. Scott J. Robinson 11 10 12 12 31 30 T. Tatum Z. Biggers 20 30 29 9 K. Harris N. Collins 3 W. Franklin 18 T. Meiguez 10 A. Boyd H. Freer M. Rutherford 14 20 2 K. Watson 20 20 C. Powell-Lee 20 C. Robinson II 8 K.J. Wallace 19 L. Benson J. Haynes 19 J. Fusile R. Shelley 14 J. Moore D. Gordon S. Bryant 3 A. Harvey 9 4 K. Gee B. Best 4 K. Efford H. Lockett 4 9 5 T. Cooley O. Daniels 8 E. Kelly H. King C. Leary E. Mackenny P. Moala C. Scaglione B. Seither L. Blackburn Z. Gibson A. Birr D. Blaylock _ A. Janneh E. Reuben T. Seymore E. Singleton, Jr. C. Alexander J. Cruz B. Oliver 4 A. White, Jr E. Dickens J. Felix Z. Pyron C. Lane 4 T. Gibson P. Tchio N. Ashley B. Stockton J. Brown A. Minella W. Scissum E. Williams

STARTS								
NAME	'18	'19	'20	'21	'22	'23	TOT.	CONS.
J. Williams	-	-	9	9	12	5	35	1
D. Leonard	-	-	2	10	8	7	27	6
M. Sims	-	-	2	3	12	7	24	7
D. Douse	-	-	2	-	12	7	21	7
W. Franklin	-	-	-	-	12	8	20	20
M. Scott	-	-	-	-	12	7	19	5
K. Kennard	-	-	3	2	9	4	18	-
L. Brooks	-	-	-	-	10	7	17	4
K.J. Wallace	-	-	-	-	9	7	16	-
J. Fusile	-	-	-	-	8	8	16	8
J. King	-	-	-	3	5	8	16	8
C. Robinson II	-	-	-	-	12	1	13	-
T. Tatum	-	-	-	1	4	6	11	-
J. Leftwich	-	-	-	-	4	4	8	-
K. Johnson	-	-	3	-	-	5	8	-
Z. Biggers	-	-	-	-	-	8	8	8
H. King	-	-	-	-	-	8	8	8
P. Moala	-	-	-	-	-	8	8	8
C. Powell-Lee	-	-	-	-	6	1	7	-
M. Rutherford	-	-	-	-	1	6	7	-
D. Smith	-	-	-	2	4	1	7	-
L. Benson	-	-	-	-	4	3	7	1
J. Haynes	-	-	-	-	-	7	7	7
C. Scaglione	-	-	-	-	-	7	7	7
E. Mackenny	-	-	-	-	-	7	7	7
S. Yondjouen	-	2	2	-	1	1	6	-
D. Blaylock	-	-	-	-	-	5	5	-
K. Harris	-	-	-	-	1	4	5	3
E. Singleton, Jr.	-	-	-	-	-	5	5	1
A. Harvey	-	-	-	-	-	4	4	1
Z. Gibson	-	-	-	-	3	-	3	-
A. Boyd	-	-	-	-	-	2	2	2
K. Efford	-	-	-	-	-	2	2	2
K. Gee	-	-	-	-	2	-	2	-
E. Kelly	-	-	-	-	-	2	2	-
Z. Pyron	-	-	-	-	2	-	2	-
J. Robinson	-	-	-	2	-	-	2	-
L. Blackburn	-	-	-	-	1	-	1	-
J. BlackStrain	-	-	-	-	1	-	1	-
N. Collins	-	-	-	-	1	-	1	-
B. Ward	-	-	1	-	-	-	1	-
B. Seither	-	-	-	-	-	1	1	-
C. Lane	-	-	-	-	-	1	1	-
C. Leary	-	-	-	-	-	1	1	-
0. Daniels	-	-	-	-	-	1	1	1

OTADTO

Gr



GAME 9 AT VIRGINIA • SATURDAY, NOVEMBER 4

CAREER HIGHS AT GEORGIA TECH

CHAD ALEXANDER

Tackles: 1, twice - last at No. 17 Miami (Oct. 7, 2023) Solo Tackles: 1 at No. 17 Miami (Oct. 7, 2023) Fumbles Recovered: 1 at Wake Forest (Sept. 23, 2023)

LUKE BENSON

Receptions: 3 at No. 17 Miami (Oct. 7, 2023) Receiving Yards: 38 at Wake Forest (Sept. 23, 2023)2022) Longest Reception: 38 at Wake Forest (Sept. 23, 2023)

ZEKE BIGGERS

Tackles: 9 at Wake Forest (Sept. 23, 2023) Solo Tackles: 2, twice - last vs. No. 20/17 Ole Miss (Sept. 17, 2022) Tackles for Loss: 1.0 vs. No. 20/17 Ole Miss (Sept. 17, 2022) Sacks: 0.5 at Wake Forest (Sept. 23, 2023) Fumbles Recovered: 1 at Wake Forest (Sept. 23, 2023) Blocked Kicks: 1 vs. Virginia (Oct. 20, 2022) Pass Breakups: 2 at Wake Forest (Sept. 23, 2023)

AIDAN BIRR

Field Goals Made: 3 at Wake Forest (Sept. 23, 2023) Field Goal Attempts: 3 at Wake Forest (Sept. 23, 2023) Longest Field Goal Made: 48 at Wake Forest (Sept. 23, 2023)

LEO BLACKBURN

Receptions: 3 vs. Duke (Oct. 8, 2022) Receiving Yards: 49 vs. Duke (Oct. 8, 2022) Longest Reception: 37 vs. Duke (Oct. 8, 2022) Receiving TDs: 1 vs. Duke (Oct. 8, 2022)

DOMINICK BLAYLOCK

Receptions: 7 vs. Bowling Green (Sept. 30, 2023) Receiving Yards: 131 vs. Bowling Green (Sept. 30, 2023) Receiving TDs: 1, twice - last vs. Bowling Green (Sept. 30, 2023) Longest Reception: 34 at No. 17 Miami (Oct. 7, 2023)

AVERY BOYD

Receptions: 1, 4x - last vs. Boston College (Oct. 21, 2023) Receiving Yards: 31 at Wake Forest (Sept. 23, 2023) Receiving TDs: 1, twice - last vs. Boston College (Oct. 21, 2023) Longest Reception: 31 at Wake Forest (Sept. 23, 2023)

LAMILES BROOKS

 $\label{eq:second} \begin{array}{l} \textbf{Tackles: 9, 3x - last vs. Bowling Green (Sept. 30, 2023)} \\ \textbf{Solo Tackles: 7 vs. Bowling Green (Sept. 30, 2023)} \\ \textbf{Interceptions: 1, 3x - last at No. 13 North Carolina (Nov. 19, 2022)} \\ \textbf{Long. Inteception Return: 37 vs. Virginia (Oct. 20, 2022)} \\ \textbf{Touchdowns: 1 vs. Virginia (Oct. 20, 2022)} \\ \textbf{Pass Breakups: 2, 3x - last at No. 13 North Carolina (Nov. 19, 2022)} \\ \textbf{Fumbles Recovered: vs. Virginia (Oct. 20, 2022)} \\ \end{array}$

SIRAD BRYANT

Tackles: 2 vs. Miami (Nov. 12, 2022) Solo Tackles: 1, 3x - last vs. Miami (Nov. 12, 2022)

NOAH COLLINS

Tackles: 4, 3x - last vs. South Carolina State (Sept. 9, 2023) Solo Tackles: 3 vs. No. 4 Clemson (Sept. 5, 2022) Tackles for Loss: 2.0 vs. No. 20/17 Ole Miss (Sept. 17, 2022) Blocked Kicks: 1 vs. No. 20/17 Ole Miss (Sept. 17, 2022) Fumbles Recovered: 1, twice - last at Virginia Tech (Nov. 5, 2022)

TREY COOLEY

Rush Attempts: 13 at No. 17/19 Ole Miss (Sept. 16, 2023) Rushing Yards: 93 vs. South Carolina State (Sept. 9, 2023) Rushing TDs: 2 vs. Louisville (Sept. 1, 2023) Longest Rush: 23 vs. Louisville (Sept. 1, 2023) Receiving Yards: 61 vs. South Carolina State (Sept. 9, 2023) Receiving TDs: 1 vs. South Carolina State (Sept. 9, 2023) Longest Reception: 55 vs. South Carolina State (Sept. 9, 2023)

OMAR DANIELS

Tackles: 2 vs. Bowling Green (Sept. 30, 2023) Solo Tackles: 2 vs. Bowling Green (Sept. 30, 2023) Pass Breakups: 1 at No. 17/19 Ole Miss (Sept. 16, 2023)

EVAN DICKENS

Rush Attempts: 6 vs. South Carolina State (Sept. 9, 2023) Rushing Yards: 29 vs. South Carolina State (Sept. 9, 2023) Longest Rush: 19 vs. South Carolina State (Sept. 9, 2023) Receiving Yards: 5 at No. 17/19 Ole Miss (Sept. 16, 2023) Longest Reception: 5 at No. 17/19 Ole Miss (Sept. 16, 2023)

D'QUAN DOUSE

 Tackles:
 8 at No. 17/19 Ole Miss (Sept. 16, 2023)

 Tackles for Loss:
 2.5 at Virginia Tech (Nov. 5, 2022)

 Sacks:
 2.5 at Virginia Tech (Nov. 5, 2022)

 Fumbles Forced:
 1, twice - last at No. 13 North Carolina (Nov. 19, 2022)

 Blocked Kicks:
 1, twice - last at Virginia Tech (Nov. 5, 2022)

KYLE EFFORD

Tackles: 7 vs. South Carolina State (Sept. 9, 2023) Solo Tackles: 3 vs. South Carolina State (Sept. 9, 2023)

KHARI GEE

Tackles: 2 vs. Duke (Oct. 8, 2022) Solo Tackles: 1 vs. Duke (Oct. 8, 2022) Tackles for Loss: 0.5, twice - last vs. Duke (Oct. 8, 2022) Sacks: 0.5 vs. Duke (Oct. 8, 2022)

ZACH GIBSON

Pass Attempts: 35 at No. 1 Georgia (Nov. 26, 2022) Pass Completions: 19 at No. 1 Georgia (Nov. 26, 2022) Passing Yards: 191 at No. 1 Georgia (Nov. 26, 2022) Longest Pass: 41 at No. 1 Georgia (Nov. 26, 2022) Rushing Attempts: 12 vs. Virginia (Oct. 20, 2022) Rushing Yards: 9 at No. 13 North Carolina (Nov. 19, 2022) Longest Rush: 13 at No. 1 Georgia (Nov. 26, 2022)

DAYLON GORDON

Blocked Kicks: 1 vs. Virginia (Oct. 20, 2022)

KEVIN HARRIS

Tackles: 4, twice - last vs. Bowling Green (Sept. 30, 2023) Solo Tackles: 3 vs. Bowling Green (Sept. 30, 2023)

AHMARI HARVEY

Tackles: 4, twice - last vs. No. 17 North Carolina (Oct. 28, 2023) Solo Tackles: 4, twice - last vs. No. 17 North Carolina (Oct. 28, 2023) Fumbles Forced: 1 vs. No. 17 North Carolina (Oct. 28, 2023) Fumbles Recovered: 1 vs. Virginia (Oct. 20, 2022) Interceptions: 1, twice - last vs. Boston College (Oct. 21, 2023)

JAMAL HAYNES

Rush Attempts: 19 at No. 17/19 Ole Miss (Sept. 16, 2023) Rushing Yards: 113 vs. South Carolina State (Sept. 9, 2023) Rushing TDs: 1, 3x - at No. 17 Miami (Oct. 7, 2023) Longest Rush: 67 vs. South Carolina State (Sept. 9, 2023) Receptions: 4 vs. Louisville (Sept. 1, 2023) Longest Reception: 46 vs. Louisville (Sept. 1, 2023)

ABDUL JANNEH

Receptions: 2 at Wake Forest (Sept. 23, 2023) Receiving Yards: 47 at Wake Forest (Sept. 23, 2023) Receiving TDs: 1, twice - last vs. Bowling Green (Sept. 30, 2023) Longest Reception: 33, twice - last at Wake Forest (Sept. 23, 2023)

KENAN JOHNSON

 Tackles: 6 at Wake Forest (Sept. 23, 2023)

 Solo Tackles: 4, twice - last at Wake Forest (Sept. 23, 2023)

 Tackles for Loss: 1.0 at No. 1 Clemson (Aug. 29, 2019)

 Fumbles Forced: 1, twice - last vs. Louisville (Sept. 1, 2023)

 Interceptions: 1 at Wake Forest (Sept. 23, 2023)

 Pass Breakups: 1, 3x - last vs. Kennesaw State (Sept. 11, 2021)

EDDIE KELLY

Tackles: 9 vs. South Carolina State (Sept. 9, 2023) Solo Tackles: 2 vs. South Carolina State (Sept. 9, 2023)

KYLE KENNARD

Tackles: 8, twice - last at Wake Forest (Sept. 23, 2023) Solo Tackles: 5 vs. Louisville (Sept. 1, 2023) Tackles for Loss: 4.0 at Wake Forest (Sept. 23, 2023) Sacks: 4.0 at Wake Forest (Sept. 23, 2023) Fumbles Forced: 1, twice - last at Wake Forest (Sept. 23, 2023) Fumbles Recovered: 1 vs. South Carolina State (Sept. 9, 2023) Interceptions: 1 vs. South Carolina State (Sept. 9, 2023)

HAYNES KING

Rushing Attempts: 14 at No. 17/19 Ole Miss (Sept. 16, 2023) Rushing Yards: 150 vs. Boston College (Oct. 21, 2023) Rushing TDs: 1, 3x - last vs. Boston College (Oct. 21, 2023) Longest Rush: 71 vs. Boston College (Oct. 21, 2023) Pass Attempts: 41 at No. 17/19 Ole Miss (Sept. 16, 2023) Passing Yards: 348 vs. Bowling Green (Sept. 30, 2023) Passing TDs: 4, 3x - last vs. No. 17 North Carolina (Oct. 28, 2023) Longest Pass: 55, twice - vs. South Carolina State (Sept. 9, 2023)

JAYLON KING

Tackles: 8, 3x - last at No. 17 Miami (Oct. 7, 2023) Solo Tackles: 6 vs. No. 4 Georgia (Nov. 30, 2019) Tackles for Loss: 1.0, 3x - last at No. 6 Clemson (Sept. 18, 2021) Fumbles Forced: 1 at No. 24 Pitt (Oct. 1, 2022) Fumbles Recovered: 1 at Miami (Nov. 6, 2021) Pass Breakups: 1 vs. No. 4 Georgia (Nov. 30, 2019) Interceptions: 2 at Wake Forest (Sept. 23, 2023)

CHASE LANE

Receptions: 3, twice - last vs. South Carolina State (Sept. 9, 2023) Receiving Yards: 69 vs. Louisville (Sept. 1, 2023) Receiving TDs: 1 vs. Louisville (Sept. 1, 2023) Longest Reception: 48 vs. Louisville (Sept. 1, 2023)

CHRISTIAN LEARY

Receptions: 5 at No. 17/19 Ole Miss (Sept. 16, 2023) Receiving Yards: 64 at No. 17/19 Ole Miss (Sept. 16, 2023) Receiving TDs: 1, twice - last at No. 17 Miami (Oct. 7, 2023) Longest Reception: 44 at No. 17 Miami (Oct. 7, 2023)

DYLAN LEONARD

Receptions: 3, 3x - last at Florida State (Oct. 29, 2022) Receiving Yards: 43 vs. No. 1 Georgia (Nov. 27, 2021) Longest Reception: 40 vs. No. 1 Georgia (Nov. 27, 2021)

HORACE LOCKETT

Tackles: 6 at Wake Forest (Sept. 23, 2023) Tackles for Loss: 0.5 at Wake Forest (Sept. 23, 2023)

PAUL MOALA

Tackles: 7, twice - last vs. Boston College (Oct. 21, 2023) Solo Tackles: 6 vs. Boston College (Oct. 21, 2023) Sacks: 1.0 at Wake Forest (Sept. 23, 2023) Tackles for Loss: 1.0 at Wake Forest (Sept. 23, 2023) Fumbles Forced: 1 at No. 17 Miami (Oct. 7, 2023)

JASON MOORE

 Tackles:
 2, 3x - last at No. 1 Georgia (Nov. 26, 2022)

 Solo Tackles:
 1, 3x - last vs. Miami (Nov. 12, 2022)

 Tackles for Loss:
 1.0, twice - last ANo. 13 North Carolina (Nov. 19, 2022)

 Sacks:
 1.0, twice - last ANo. 13 North Carolina (Nov. 19, 2022)

 Fumbles Forced:
 1 at Florida State (Oct. 29, 2022)

BRAELEN OLIVER

Tackles: 5 vs. South Carolina State (Sept. 9, 2023) Solo Tackles: 3 vs. South Carolina State (Sept. 9, 2023)

CLAYTON POWELL-LEE

Tackles: 14 at Florida State (Oct. 29, 2022) Solo Tackles: 7 at Florida State (Oct. 29, 2022) Tackles for Loss: 1.0 at No. 1 Georgia (Nov. 26, 2022) Fumbles Recovered: 1, 3x - last at No. 1 Georgia (Nov. 26, 2022) Interceptions: 1, twice - last vs. Louisville (Sept. 1, 2023)

ZACH PYRON

Rushing Attempts: 17 at Virginia Tech (Nov. 5, 2022) Rushing Yards: 66, twice - last vs. Miami (Nov. 12, 2022) Longest Rush: 19 vs. Miami (Nov. 12, 2022) Rushing TDs: 1, 3x - last vs. Miami (Nov. 12, 2022) Passing Attempts: 32 at Virginia Tech (Nov. 5, 2022) Passing Completions: 19 at Virginia Tech (Nov. 5, 2022) Longest Pass: 56 at Virginia Tech (Nov. 5, 2022) Passing TDs: 1, 3x - last vs. Miami (Nov. 12, 2022) Passing TDs: 1, 3x - last vs. Miami (Nov. 12, 2022)

ETINOSA REUBEN

Tackles: 1 vs. South Carolina State (Sept. 9, 2023)

JOSH ROBINSON

Tackles: 2, twice - last vs. Louisville (Sept. 1, 2023) Solo Tackles: 2 at Virginia Tech (Nov. 5, 2022) Tackles for Loss: 1.0, twice - vs. No. 20/17 Ole Miss (Sept. 17, 2022)

MALIK RUTHERFORD

Receptions: 6, twice - last vs. Bowling Green (Sept. 30, 2023) Receiving Yards: 85 vs. Louisville (Sept. 1, 2023) Longest Reception: 55 vs. Louisville (Sept. 1, 2023) Receiving TDs: 2 vs. No. 17 North Carolina (Oct. 28, 2023) Rushing Attempt: 1 vs. Virginia (Oct. 20, 2022) Rushing Yards: 4 vs. Virginia (Oct. 20, 2022)

2023 GEORGIA TECH FOOTBALL GAME NOTES GAME 9 AT VIRGINIA • SATURDAY, NOVEMBER 4

CAREER HIGHS AT GEORGIA TECH

MAKIUS SCOTT

Tackles: 7 at Wake Forest (Sept. 23, 2023) Solo Tackles: 3, twice - last at Wake Forest (Sept. 23, 2023) Tackles for Loss: 1.0 at No. 13 North Carolina (Nov. 19, 2022) Fumbles Forced: 1 vs. Boston College (Oct. 21, 2023) Fumbles Recovered: 1 at Virginia Tech (Nov. 5, 2022) Pass Breakups: 1 at Wake Forest (Sept. 23, 2023)

BRETT SEITHER

 Receptions:
 2 vs. No. 17 North Carolina (Oct. 28, 2023)

 Receiving Yards:
 40 vs. No. 17 North Carolina (Oct. 28, 2023)

 Receiving TDs:
 2 vs. No. 17 North Carolina (Oct. 28, 2023)

 Longest Reception:
 35 vs. No. 17 North Carolina (Oct. 28, 2023)

TAYE SEYMORE

Tackles: 1, 3x - last at No. 17 Miami (Oct. 7, 2023) **Solo Tackles:** 1, twice - last at No. 17 Miami (Oct. 7, 2023)

DAVID SHANAHAN

Punts: 10, twice - last vs. Virginia (Oct. 20, 2022) Punting Yards: 430 vs. Virginia (Oct. 20, 2022) Punting Avg.: 52.7 vs. Northern Illinois (Sept. 4, 2021) Longest Punt: 71 at Duke (Oct. 9, 2021)

RODNEY SHELLEY

Tackles: 2 at Virginia Tech (Nov. 5, 2022) Solo Tackles: 2 at Virginia Tech (Nov. 5, 2022)

MYLES SIMS

 Tackles: 10 at Wake Forest (Sept. 23, 2023)

 Solo Tackles: 6 at Wake Forest (Sept. 23, 2023)

 Tackles for Loss: 1.0, 3x - last vs. No. 20/17 Ole Miss (Sept. 17, 2022)

 Pass Breakups: 2, twice - last vs. Virginia Tech (Oct. 30, 2021)

 Fumbles Recovered: 1, twice - last at Miami (Nov. 6, 2021)

 Interceptions: 1 vs. Western Carolina (Sept. 10, 2022)

ERIC SINGLETON, JR.

Receptions: 8 vs. No. 17 North Carolina (Oct. 28, 2023) Receiving Yards: 117 vs. No. 17 North Carolina (Oct. 28, 2023) Receiving TDs: 1, 4x - last at Wake Forest (Sept. 23, 2023) Longest Reception: 53 vs. Bowling Green (Sept. 30, 2023)

DONTAE SMITH

Rush Attempts: 22 vs. No. 17 North Carolina (Oct. 28, 2023) Rushing Yards: 178 vs. No. 17 North Carolina (Oct. 28, 2023) Longest Rush: 70 vs. No. 17 North Carolina (Oct. 28, 2023) Rushing TDs: 3 vs. Western Carolina (Sept. 10, 2022) Receiving Yards: 32, twice - last at No. 13 North Carolina (Nov. 19, 2022) Longest Reception: 24 at No. 13 North Carolina (Nov. 19, 2022) Kick Returns: 3 vs. North Carolina (Oct. 5, 2019) Kick Return Yards: 77 vs. North Carolina (Oct. 5, 2019) Longest Kick Return: 31 vs. North Carolina (Nov. 26, 2022) Passing Attempts: 1 at No. 1 Georgia (Nov. 26, 2022) Passing TDs: 1 at No. 1 Georgia (Nov. 26, 2022) Longest Pass: 24 at No. 13 Georgia (Nov. 26, 2022)

GAVIN STEWART

Field Goals Made: 4 at No. 24 Pitt (Oct. 1, 2022) Field Goals Attempted: 4 at No. 24 Pitt (Oct. 1, 2022) Longest Field Goal Made: 40 at No. 24 Pitt (Oct. 1, 2022) Longest Field Goal Attempted: 60 vs. Northern Illinois (Sept. 4, 2021)

TRENILYUS TATUM

Tackles: 8 vs. Louisville (Sept. 1, 2023) Solo Tackles: 5 vs. Boston College (Nov. 13, 2021) Sacks: 1.0 at Florida State (Oct. 29, 2022) Tackles for Loss: 1.0, twice - last at Florida State (Oct. 29, 2022) Fumbles Forced: 1 vs. Virginia (Oct. 20, 2022)

JOSHUA TAYLOR

Punt Attempts: 1 at No. 17/19 Ole Miss (Sept. 16, 2023) Punt Yards: 40 at No. 17/19 Ole Miss (Sept. 16, 2023) Longest Punt: 40 at No. 17/19 Ole Miss (Sept. 16, 2023)

K.J. WALLACE

 Tackles: 9 at Florida State (Oct. 29, 2022)

 Solo Tackles: 6 at Florida State (Oct. 29, 2022)

 Tackles for Loss: 1.0, 4x - last at Wake Forest (Sept. 23, 2023)

 Sacks: 1., twice - last at Wake Forest (Sept. 23, 2023)

 Fumbles Forced: 1, twice - last at No. 17 Miami (Oct. 7, 2023)

 Interceptions: 1 vs. Duke (Oct. 8, 2022)

BILLY WARD

Tackles: 2 at No. 6 Notre Dame (Nov. 20, 2021) **Solo Tackles:** 1 at No. 6 Notre Dame (Nov. 20, 2021)

KENYATTA WATSON II

Tackles: 5 at Florida State (Oct. 29, 2022) Solo Tackles: 2 at Florida State (Oct. 29, 2022)

ANDRE WHITE, JR.

Tackles: 4 at Wake Forest (Sept. 23, 2023) Sacks: 1.5 at Wake Forest (Sept. 23, 2023) Tackles for Loss: 1.5 at Wake Forest (Sept. 23, 2023) Fumbles Forced: 1 at Wake Forest (Sept. 23, 2023)

SYLVAIN YONDJOUEN

 Tackles:
 4, twice - last at UCF (Sept. 24, 2022)

 Solo Tackles:
 4 at UCF (Sept. 24, 2022)

 Tackles for Loss:
 1.5 at No. 13 North Carolina (Nov. 19, 2022)

 Sacks:
 1.0 at No. 6 Notre Dame (Nov. 20, 2021)

 Forced Fumbles:
 1 at No. 6 Notre Dame (Nov. 20, 2021)

 Pass Breakups:
 1 vs. Duke (Oct. 8, 2022)



GAME 9 AT VIRGINIA	 SATURDAY, NOVEMBE 	R 4
--------------------	---------------------------------------	-----

STARTING LINEUPS, ETC.											
OFFENSIVE STARTERS	QB	RB	WR	WR	WR	TE	LT	LG	C	RG	RT
Louisville	King	Smith	Blaylock	Rutherford	Benson^	Leonard	Robinson II	Fusile	Franklin	Williams	Leftwich
South Carolina State	King	Haynes	Lane	Rutherford	Benson^	Seither	Mackenny	Fusile	Franklin	Scaglione	Williams
Ole Miss	King	Haynes	Blaylock	Rutherford	Singleton Jr.	Leonard	Mackenny	Fusile	Franklin	Scaglione	Williams
Wake Forest	King	Haynes	Boyd	Rutherford	Singleton Jr.	Leonard	Mackenny	Fusile	Franklin	Scaglione	Williams
Bowling Green	King	Haynes	Blaylock	Singleton Jr.	Benson^	Leonard	Mackenny	Fusile	Franklin	Scaglione	Leftwich
Miami (Fla.)	King	Haynes	Blaylock	Rutherford	Singleton, Jr.	Leonard	Mackenny	Fusile	Franklin	Scaglione	Leftwich
Boston College	King	Haynes	Blaylock	Rutherford	Leary	Leonard	Mackenny	Fusile	Franklin	Scaglione	Leftwich
North Carolina	King	Haynes	Boyd	Singleton Jr.	Benson^	Leonard	Mackenny	Fusile	Franklin	Scaglione	Williams
Virginia											
Clemson											
Syracuse											
Georgia											
∧ tight end											

DEFENSIVE STARTERS	DE	DT	DT	DE	LB (MAC)	LB (MONEY)	SS	FS	NIC	CB	CB
Louisville	Yondjouen	Scott	Biggers	Harris	Moala	Tatum	Brooks	King	Wallace	Harvey	Johnson
South Carolina State	Kelly	Douse	Biggers	Kennard	Moala	Tatum	Brooks	King	Wallace	Harvey	Sims
Ole Miss	Kelly	Douse	Biggers	Kennard	Moala	Tatum	Brooks	King	Wallace	Harvey	Sims
Wake Forest	Scott	Douse	Biggers	Kennard	Moala	Tatum	Powell-Lee	King	Wallace	Johnson	Sims
Bowling Green	Scott	Douse	Biggers	Kennard	Moala	Tatum	Brooks	King	Wallace	Johnson	SIms
Miami (Fla.)	Scott	Douse	Biggers	Kennard	Moala	Tatum	Brooks	King	Wallace	Johnson	Sims
Boston College	Scott	Douse	Biggers	Harris	Moala	Efford	Brooks	King	Wallace	Johnson	Sims
North Carolina	Scott	Douse	Biggers	Harris	Moala	Efford	Brooks	King	Daniels	Harvey	Sims
Virginia											
Clemson											
Syracuse											
Georgia											

GAME INFORMATION

	TECH	COIN	GT	GT 1ST	GT 1ST	OPP. 1ST	KICKOFF	GAME	GT	GT	GT
	CAPTAINS	TOSS	KO/REC.	OFF. PLAY	POSSESSION	POSSESSION	TIME	LENGTH	HELMET	JERSEY	PANTS
Louisville	Leonard, Brooks	UL	Rec.	King pass 4 Rutherford	Intercepted	Field Goal	7:37	3:42	Gold	Gold	White
South Carolina State	e Fusile, J. King	GT	KO	King pass -1 Leary	Touchdown	Interception	3:23	3:10	Gold	White	Gold
Ole Miss	Kennard, H. King	OM	KO	Haynes rush 6	Blocked FG	Field Goal	6:39	3:31	White	White	White
	Tatum, Franklin										
Wake Forest	Haynes, Wallace	WF	Rec.	King pass -2 Rutherford	Punt	Field Goal	6:36	3:25	White	White	Gold
	Boyd										
Bowling Green	Biggers, Benson	GT	Rec.	King pass 53 Singleton	TD	Punt	3:33	3:22	Gold	Black	Black
	Rutherford										
Miami (Fla.)	Scott, Harris,	MIA	Rec.	King pass INC	Punt	Downs	8:05	3:44	White	White	Gold
	Franklin, Fusile										
Boston College	Brooks, H. King,	BC	Rec.	King pass 13 Rutherford	l Punt	Punt	12:04	3:20	White	White	White
	J. King, Leonard										
North Carolina	Scott, Franklin	UNC	Rec.	King pass 9 Leonard	Punt	TD	8:06	3:26	White	Gold	White
	Rutherford, J. King										
Virginia	v										
Clemson											

Clemson Syracuse

Georgia

TURNOVERS

GEORGIA TECH TAKEAWAYS

						PTS.
NO.	OPP.	QTR	TURNOVER	DEFENDER(S)	LED TO	OFF
1.	UL	2	Interception	Clayton Powell-Lee	Missed FG	0
2.	SCST	1	Interception	Kyle Kennard	Interception	7
3.	SCST	3	Fumble	Kyle Kennard (F, R)	TD	7
4.	WF	2	Fumble	Chad Alexander (R)	FG	3
5.	WF	2	Interception	Jaylon King	Punt	0
6.	WF	4	Fumble	Andre White (F): Zeek Biggers (R)	FG	3
7.	WF	4	Interception	Kenan Johnson	FG	3
8.	WF	4	Interception	Jaylon King	Downs	0
9.	MIA	2	Interception	LaMiles Brooks	Punt	0
10.	MIA	3	Interception	Ahmari Harvey	FG	7
11.	MIA	4	Interception	Jaylon King	FG	3
12.	MIA	4	Fumble	Paul Moala (F); Kyle Kennard (R)	TD	7
13.	MIA	4	Fumble	KJ Wallace (F); Myles Sims (R)	Game	0
14.	BC	3	Interception	Ahmari Harvey	TD	7
15.	UNC	4	Fumble	Ahmari Harvey (F); K.J. Wallace (R)	Game	0
* Defe	ensive tou	chdown			Points	47

GEORGIA TECH GIVEAWAYS

						PTS.
NO.	OPP.	QTR	TURNOVER	OFFENSIVE PLAYER	LED TO	OFF
1.	UL	1	Interception	Haynes King	FG	3
2.	UL	4	Fumble	Haynes King	TD	7
3.	SCST	2	Fumble	Trey Cooley	Punt	0
4.	SCST	4	Interception	Zach Pyron	Downs	0
5.	WF	2	Interception	Haynes King	Punt	0
6.	BG	2	Fumble	Team	TD	7
7.	BG	3	Interception	Haynes King	TD	7*
8.	BG	4	Interception	Haynes King	TD	7
9.	MIA	2	Interception	Haynes King	INT	0
10.	MIA	4	Interception	Haynes King	FG	3
11.	BC	1	Interception	Haynes King	TD	7*
12.	BC	4	Interception	Haynes King	TD	7
13.	BC	4	Interception	Haynes King	Game	0
14.	UNC	3	Interception	Haynes King	TD	7
* Def	ensive tou	chdown			Points	41

2023 GEORGIA TECH FOOTBALL GAME NOTES GAME 9 AT VIRGINIA • SATURDAY, NOVEMBER 4

DRIVES													
DRIVE CHART											DISPLAYE	D GEORGIA TEC	H/OPPONEN
			FGs	FGs								80+yard	3 and
	Possessions	TDs	Made	Missed	Fum.	Int.	Safety	Punt	Downs	Half	Game	Drives	Out
Louisville	14/13	5/4	0/4	2/0	1/0	1/1	0/0	4/4	1/0	0/0	0/0	0/1	4/5
South Carolina State	12/12	6/2	2/0	1/0	1/1	1/1	0/0	0/6	0/1	1/0	1/0	0/0	1/3
Ole Miss	11/11	3/6	1/2	1/1	0/0	0/0	0/0	2/1	3/1	1/0	1/0	1/1	1/1
Wake Forest	13/12	3/2	3/1	0/0	0/1	1/3	0/0	4/2	2/2	1/1	1/0	1/0	3/2
Bowling Green	11/11	4/4	0/1	0/0	1/0	2/0	0/0	3/3	1/1	0/2	0/1	1/1	3/1
Miami (Fla.)	12/13	3/2	1/2	0/0	0/2	2/3	0/0	6/3	0/1	0/0	0/0	0/0	5/1
Boston College	13/12	3/4	1/1	0/1	0/0	3/0	0/0	5/4	0/0	1/1	0/1	2/1	4/2
North Carolina	13/12	6/6	1/0	0/1	0/1	1/0	0/0	2/4	2/0	1/0	1/0	2/1	1/3
Virginia													-
Clemson													-
Syracuse													-
Georgia													
TOTALS	99/96	33/30	9/11	4/3	3/5	11/8	0/0	26/27	9/5	5/4	4/2	7/5	22/18
GEORGIA TECH	SCORING DR	IVES				OP	PONENT	SCORING	DRIVES				

-	QTR		FG	PLAYERS	PLAY	PL	YDS	TIME
1. UL	2	Х		Seither from King	2-yd pass	9	75	3:31
	2	Х		Trey Cooley	1-yd rush	4	72	1:43
	2	Х		Trey Cooley	23-yd rush	5	75	2:25
	2	Х		Lane from King	48-yd pass	3	65	1:12
	4	Х		Singleton from King	5-yd pass	7	75	1:30
2. SCST	1	Х		Jamal Haynes	4-yd rush	4	15	1:38
	1	Х		Blaylock from King	3-yd pass	7	60	2:28
	2	Х		Singleton from King	40-yd pass	5	62	2:16
	2	Х		Seither from King	8-yd pass	2	75	0:18
	3	Х		Cooley from King	55-yd pass	1	55	0:11
	2 3 3 3		Х	Aidan Birr	30-yd FG	7	55	2:11
		Х		Trey Cooley	15-yd rush	9	74	2:56
	4		Х	Aidan Birr	42-yd FG	8	35	3:42
3. OM	2		Х	Aidan Birr	22-yd FG	17	90	8:26
	3	Х		Haynes King	1-yd rush	9	78	3:47
	4	Х		Singleton from King	15-yd pass	10	68	4:23
	4	Х		Boyd from King	14-yd pass	9	75	2:06
4. WF	1	Х		Singleton from King	31-yd pass	6	75	2:35
	2	Х		Janneh from King	33-yd pass	7	83	3:09
	2		Х	Aidan Birr	25-yd FG	4	2	0:54
	2		Х	Aidan Birr	48-yd FG	5	7	2:21
	4		Х	Aidan Birr	27-yd FG	7	16	3:54
	4	Х		Jamal Haynes	26-yd rush	4	68	0:53
5. BG	1	Х		Singleton from King	53-yd pass	1	53	0:08
	1	Х		Leary from King	11-yd pass	5	71	1:55
	3	Х		Rutherford from King	15-yd pass	8	81	1:58
	4	Х		Janneh from King	16-yd pass	10	65	2:26
6. MIA	3	Х		Haynes King	6-yd rush	8	75	3:18
	3	Х		Jamal Haynes	4-yd rush	4	26	1:26
	4		Х	Aidan Birr	27-yd FG	4	6	2:03
	4	Х		Leary from King	44-yd pass	4	74	0:25
7. BC	1	Х		Jamal Haynes	16-yd rush	10	69	4:56
	2		Х	Aidan Birr	46-yd FG	10	61	4:22
	3	Х		Haynes King	71-yrd rush	3	80	1:18
	3	Х		Boyd from King	19-yd pass	8	89	3:26
8. UNC	2	Х		Rutherford from King	42-yd pass	5	69	1:25
	2	Х		Seither from King	35-yd pass	6	75	2:08
	2	Х		Rutherford from King	14-yd pass	8	86	3:05
	2		Х	Aidan Birr	40-yd FG	8	52	0:45
	4	Х		Jamal Haynes	4-yd rush	9	88	2:50
	4	Х		Dontae Smith	70-yd rush	2	75	0:33
	4	Х		Seither from King	5-yd pass	6	79	2:32

0	0/0		20/21	9/0 0/4	4/2	//3		/ 10
0PP01	IENT	SC	ORIN	NG DRIVES				
00.	QTR			PLAYERS	PLAY	PL	YDS	TIME
1. UL	1		Х	B. Travelstead	33-yd FG	5	12	1:30
	1		Х	B. Travelstead	30-yd FG	10	79	4:26
	2	Х		Coleman from Plummer	9-yd pass	6	75	3:21
	3		Х	B. Travelstead	22-yd FG	13	68	6:34
	3	Х		Thrash from Plummer	6-yd pass	6	65	2:49
	4	Х		Thrash from Plummer	20-yd pass	7	80	2:58
	4	Х		J. Jordan	74-yd rush	1	74	0:12
	4	~	Х	B. Travelstead	38-yd FG	4	8	0:22
2. SCST	2	Х	Λ	K. Fields	1-yd rush		70	2:04
2. 3031	2	x			,	6	75	3:04
3. OM	<u> </u>	Å	Х	A. Washington C. Davis	1-yd rush 47-yd FG	8	50	2:17
5. UIVI	1	Х	^	J. Davis	1-yd rush	0 8	30 34	3:17
	3	x		U. Bentley IV	21-yd rush	5	71	2:19
	3	x		J. Dart	6-yd rush	5	28	1:38
	4	~	Х	C. Davis	45-yd FG	7	48	2:46
	4	Х		Watkins from Dart	68-yd pass	2	68	0:41
	4	Х		Q. Judkins	1-yd rush	2	34	0:41
	4	Х		M. Jones	36-yd rush	2	50	0:44
4. WF	1		Х	M. Dennis	25-yd FG	14	72	6:29
∔. VV⊢	3	Х		D. Claiborne	7-yd rush	12	74	4:34
	4	Х		Grimes from Griffis	16-yd pass	11	75	5:21
5. BG	1	Х		C. Orth	1-yd rush	10	75	5:24
	2		Х	A. Anaya	40-yd FG	11	42	5:29
	2	Х		Hogan from Bazelak	14-yd pass	10	40	4:42
	3	Х		C. Bazelak	1-yd rush	7	75	3:27
	3 3	X X		T. Stewart	6-yd rush	10	86	5:06
6. MIA	2	X	Х	D. Jones	45-yd INT Retu 30-yd FG	12	65	1:22
b. IVIIA	2	Х	X	A. Borregales Williams from Van Dyke	22-yd pass	8	65 50	3:59
	4	X		H. Parrish, Jr.	3-yd rush	o 5	50 75	2:16
	4	~	Х	A. Borregales	39-yd FG	4	-7	1:59
7. BC	1		X	L. Connor	24-yd FG	7	82	2:11
1.00	1	Х	~	A. Jackson	30-yd INT Retu		02	2.11
	2	X		T. Castellanos	12-yd rush	13	74	5:10
	4	Х		K. Robichaux	2-yd rush	6	72	2:38
	4	Х		T. Castellanos	43-yd rush	7	72	3:09
	4	Х		K. Robichaux	3-yd rush	2	60	0:30
8. UNC	1	Х		Nesbit from Maye	14-yd pass	9	75	3:02
	1	Х		O. Hampton	17-yd rush	6	46	2:10
	2	Х		B. Brooks	7-yd rush	6	75	2:08
	2	Х		O. Hampton	3-yd rush	8	75	2:01
	3	Х		D. Maye	14-yd rush	13	85	6:49
	4	Х		Chapman from Maye	35-yd pass	2	38	0:39

TOUCHDOWN DRIVES SUMMARY	GT	OPP
Touchdown plays of 20-plus yards	12	7
Touchdown plays of 50-plus yards	3	1
Touchdown drives of 80-plus yards	6	3
Touchdown drives of 90-plus yards	-	-
Touchdown drives of 20 yards or less	1	-
Touchdown drives of 5:00 or more	-	6
Touchdown drives of 7:00 or more	-	-
Touchdown drives of 3:00 or less	21	16
Touchdown drives of 2:00 or less	15	7
Touchdown drives of 1:00 or less	5	6
Touchdown drives of 5 plays or less	13	7
Touchdown drives of 10 plays or more	2	7
Touchdown drives of 1 play	2	1
	does not include special teams or	defensive touchdowns

Gr

2	5.

GE	DRGIA TECH	BIG PLAYS (20+ YARDS)		* Tou	chdown
NO.	OPPONENT	PLAYER(S)	PLAY	DOWN-DIS	T. YDS.
1.	Louisville	Malik Rutherford from Haynes King	Pass	2-5	55
2.		Chase Lane from Haynes King	Pass	2-6	48*
3.		Jamal Haynes from Haynes King	Pass	1-10	46
4.		Abdul Janneh from Haynes King	Pass	2-9	33
5.		Eric Singleton, Jr. from Haynes King	Pass	2-10	25
6.		Trey Cooley	Rush	1-10	23*
7.	S.C. State	Jamal Haynes	Rush	1-10	67
8.		Trey Cooley from Haynes King	Pass	1-10	55*
9.		Eric Singleton, Jr. from Haynes King	Pass	2-13	40*
10.		Jamal Haynes	KO Return		31
11.		Christian Leary from Haynes King	Pass	3-5	25
12.		Christian Learv	KO Return		24
13.		Chase Lane from Haynes King	Pass	1-10	23
14.		Dominick Blaylock from Haynes King	Pass	1-10	23
15.		Trey Cooley	Rush	1-10	21
16.		Eric Singleton, Jr. from Haynes King	Pass	2-9	20
17.		Dominick Blaylock	Punt Return		20
18.	Ole Miss	Eric Singleton, Jr. from Haynes King	Pass	3-2	51
19.		Dylan Leonard from Haynes King	Pass	2-8	23
20.		Christian Leary from Haynes King	Pass	1-10	23
21.	Wake Forest	Luke Benson from Haynes King	Pass	3-8	38
22.		Havnes King	Bush	2-3	35
23.		Abdul Janneh from Haynes King	Pass	3-5	33*
24.		Avery Boyd from Haynes King	Pass	2-8	31
25.		Eric Singleton, Jr. from Haynes King	Pass	3-6	31*
26.		Jamal Haynes	Rush	2-10	26*
27.		Jamal Haynes	Rush	1-10	24
28.		Christian Leary	KO Return	1 10	22
29.		Kenan Johnson	INT Return		21
30.	Bowling Green	Eric Singleton Jr. from Haynes King	Pass	1-10	53*
31.	botting aroon	Chrisitan Leary	KO Return		43
32.		Malik Rutherford from Havnes King	Pass	1-10	31
33.		Christian Learv	KO Return		25
34.		Malik Rutherford from Haynes King	Pass	1-10	24
35.		Christian Leary	KO Return		23
36.		Dominick Blaylock from Haynes King	Pass	1-10	20
37.	Miami (Fla.)	Javlon King	INT Return		66
38.		Christian Leary from Haynes King	Pass	2-10	44*
39.		Dominick Blaylock from Haynes King	Pass	3-6	34
40.		Malik Rutherford from Haynes King	Pass	2-10	30
41.		LaMiles Brooks	INT Return	2.10	25
42.	Boston College	Havnes King	Bush	1-15	71*
43.	Booton Conogo	Trey Cooley from Haynes King	Pass	3-9	37
44.		Christian Leary from Haynes King	Pass	1-10	29
45.		Christian Leary	KO Return	1 10	28
46.		Christian Leary	KO Return		23
47.		Christian Leary	KO Return		20
48.		Haynes King	Rush	2-4	20
49.	North Carolina	Dontae Smith	Rush	2-5	70*
49. 50.	multi Galullia	Haynes King	Rush	2-5 1-10	52
50. 51.		Eric Singleton Jr from Haynes King	Pass	3-5	52 43
52.		Malik Rutherford from Haynes King	Pass	3-3	43 42*
53.		Brett Seither from Haynes King	Pass	3-2 4-2	42 35*
53. 54.		Jamal Haynes	Pass Rush	4-2 1-10	29
		5	Pass	1-10	29
55.		Eric Singleton Jr from Haynes King	FidSS	1-1U	20

		G PLAYS (20+ YARDS)			chdov
NO.	OPPONENT	PLAYER(S)	PLAY	DOWN-DIST.	YDS
۱.	Louisville	J. Jordan	Rush	1-10	74*
2.		K. Coleman, Jr. from J. Plummer	Pass	2-7	40
3.		C. Bell from J. Plummer	Pass	2-9	33
ŧ.		J. Thrash from J. Plummer	Pass	3-3	23
5.		J. Jordan	K0 Return		23
ò.		J. Thrash from J. Plummer	Pass	4-4	21
		J. Thrash from J. Plummer	Pass	1-10	20*
3.	S.C. State	J. Howell	Bush	1-10	47
).	0.0.010100	R. Bailey from C. Field, Jr.	Pass	3-5	25
0.	Ole Miss	Watkins from Dart	Pass	2-10	68*
0. 1.	OIC IVII33	J. Dart	Rush	1-10	68
1. 2.		J. Dan Wade from Dart	Pass	1-10	43
3.		Wade from Dart	Pass	2-9	40
4.		M. Jones	Rush	1-10	36*
5.		U. Bentley IV	K0 Return		26
6.		Judkins from Dart	Pass	1-10	25
7.		Watkins from Dart	Pass	2-8	23
8.		U. Bentley IV	Rush	2-7	21*
9.		U. Bentley IV	K0 Return		21
0.	Wake Forest	J. Ellison	Rush	2-10	29
1.		M. Griffis	Bush	2-14	27
2.		M. Griffis	Bush	3-10	24
3.		D. Claiborne	K0 Return	0.10	23
4.		K. Williams	KO Return		21
ч. 5.		Morin from Griffis	Pass	2-7	20
<u>6.</u>		J. Ellison	Rush	2-5	20
7.	Bowling Green	Hogan from Bazelak	Pass	1-10	50
8.		D. Jones, Jr.	INT Return		45*
9.		T. Stewart	Rush	1-10	32
0.		Keith from Bazelak	Pass	1-10	28
1.		Strwart from Bazelak	Pass	3-1	27
2.		Hogan from Bazelak	Pass	1-10	23
3.	Miami (Fla.)	Young from Van Dyke	Pass	1-10	57
4.	(,	Restrepo from Van Dyke	Pass	2-7	47
5.		J. Williams	INT Return		44
6.		George from Van Dyke	Pass	1-10	25
7.		B. Smith	KO Return	1 10	24
8.		Williams from Van Dyke	Pass	3-3	22*
0. 9.		B. Smith	KO Return	5-5	22
0.		Restrepo from Van Dyke	Pass	2-12	20
	D 1 0 1				
1.	Boston College	K. Robichaux	Rush	1-10	57
2.		K. Robichaux from Castellanos	Pass	1-10	45
3.		T. Castellanos	Rush	4-1	43*
4.		Bond from Castellanos	Pass	2-7	31
5.		Castellanos	Rush	1-10	30
6.		Franklin from Castellanos	Pass	2-22	30
7.		A. Jackson	INT Return		30*
8.		Takacs from Castellanos	Pass	3-1	27
9.		K. Robichaux	Rush	2-4	24
0.		Bond from Castellanos	Pass	1-10	20
1.	North Carolina	T. Chapman	KO Return		52
1. 2.	NULLI VALUIIIA	Nesbit from Maye	Pass	2-6	52 46
3.		Walker from Maye	Pass	3-17	36
4.		Chapman from Maye	Pass	2-7	35*
5.		Walker from Maye	Pass	1-10	32
6.		Nesbit from Maye	Pass	3-18	29
7.		Hampton from Maye	Pass	1-10	29
8.		Copenhaver from Maye	Pass	1-10	22
		C. Hood	KO Return		21

BIG PLAYS	S FROM	A SCR		AGE S	UMM/	ARY			
RUSH/CATCH	20-29	30-39	40-49	50-59	60-69	70-79	80-89	90-99	тот
Eric Singleton, Jr.	3 (0/3)	1 (0/1)	2 (0/2)	2 (0/2)	-	-	-	-	8
Jamal Haynes	3 (3/0)	-	1 (0/1)	-	1 (1/0)	-	-	-	5
Malik Rutherford	1 (0/1)	2 (0/2)	1 (0/1)	1 (0/1)	-	-	-	-	5
Trey Cooley	2 (1/1)	1 (0/1)	-	1 (0/1)	-	-	-	-	4
Haynes King	1 (1/0)	1 (1/0)	-	1 (1/0)	-	1 (1/0)	-	-	4
Christian Leary	3 (0/3)	-	1 (0/1)	-	-	-	-	-	4
Dominick Blaylock	2 (0/2)	1 (0/1)	-	-	-	-	-	-	3
Abdul Janneh	-	2 (0/2)	-	-	-	-	-	-	2
Chase Lane	1 (0/1)	-	1 (0/1)	-	-	-	-	-	2
Luke Benson	-	1 (0/1)	-	-	-	-	-	-	1
Avery Boyd	-	1 (0/1)	-	-	-	-	-	-	1
Dylan Leonard	1 (0/1)	-	-	-	-	-	-	-	1
Brett Seither	-	1 (0/1)	-	-	-	-	-	-	1
Dontae Smith	-	-	-	-	-	1 (1/0)	-	-	1
Totals	17 (5/12)	11 (1/10)	6 (0/6)	5 (1/4)	1 (1/0)	2 (2/0)	-	-	46
Opponents	24 (3/21)	9 (4/5)	8 (2/6)	3 (1/2)	2 (1/1)	1 (1/0)	-	-	47
PASSING	20-29	30-39	40-49	50-59	60-69	70-79	80-89	90-99	TOT
Haynes King	12	10	6	4	-	-	-	-	32
Totals	12	10	6	4	-	-	-	-	32
Opponents	21	5	6	2	1	-	-	-	31

THE LAST TIME IT HAPPENED ...

TEAM

ILAW	GEORGIA TECH	OPPONENT
Scored 50 Points	Nov. 28, 2020 vs. Duke (56)	Nov. 20, 2021 by No. 6 Notre Dame (55)
Scored 50 Points, ACC Game	Nov. 28, 2020 vs. Duke (56)	Oct. 2, 2021 by Pitt (52)
Scored 35 Points, Half	Oct. 5, 2018 at Louisville (35/2nd)	Nov. 20, 2021 by No. 6 Notre Dame (45/1st)
Scored 28 Points, Quarter	Sept. 1, 2023 vs. Louisville (28/2nd)	Oct. 17, 2020 by No. 1 Clemson (2nd/35)
Scored 0 Points	Sept. 10, 2022 vs. No. 20/17 Ole Miss	Sept. 1, 2018 by Alcorn State
Scored O Points, Half	Oct. 7, 2023 vs. No. 17 Miami (Fla.)	Sept. 1, 2018 by Alcorn State (2nd)
Overcame 10-Point Deficit, Win	Oct. 28, 2023 vs. No. 17 North Carolina (21-7)	Sept. 1, 2023 by Louisville (28-13)
Overcame 10-Point Halftime Deficit, Win	Nov. 19, 2022 vs. No. 13/11 North Carolina (17-7)	Sept. 1, 2023 by Louisville (28-13)
40-Point Margin of Victory	Sept. 29, 2018 vs. Bowling Green (63-17)	Sept. 10, 2022 by No. 20/17 Ole Miss (42-0)
30-39-Point Margin of Victory	Sept. 9, 2023 vs. South Carolina State (48-13)	Sept. 5, 2022 by No. 4 Clemson (41-10)
Scored 30 Points or more, Loss	Nov. 13, 2021 vs. Boston College (30)	Oct. 5, 2018 by Louisville (31)
Scored fewer than 10 Points, Win	Nov. 11, 2006 at North Carolina (7-0)	Dec. 2, 2006 by Wake Forest (9-6)
7 Touchdowns	Nov. 28, 2020 vs. Duke (7)	Nov. 20, 2021 by No. 6 Notre Dame (7)
0 Touchdowns	Sept. 10, 2022 vs. No. 20/17 Ole Miss	Sept. 1, 2018 by Alcorn State
5+ Rushing Touchdowns	Sept. 10, 2022 vs. Western Carolina (5)	Sept. 16, 2023 by No. 17/19 Ole Miss (5)
4+ Passing Touchdowns	Oct. 28, 2023 vs. No. 17 North Carolina (4)	Oct. 23, 2021 by Virginia (4)
Interception Return for TD	Oct. 20, 2022 vs. Virginia; LaMiles Brooks (37 yards)	Oct. 21, 2023 by Boston College; Amari Jackson (30 yards)
	(Brennan Armstrong pass)	(Haynes King pass)
Fumble Return for TD	Nov. 6, 2021 at Miami (Fla.); Jaylon King (40 yds)	Nov. 20, 2021 by No. 6 Notre Dame; Myron Tagovailoa-Amosa (70 yds)
Punt Return for TD	Sept. 10, 2009 vs. Clemson; Jerrard Tarrant (85 yards)	Nov. 5, 2022 by Virginia Tech; Tucker Holloway (90 yards)
Blocked Punt Return for TD	Sept. 27, 1997 vs. Clemson	Sept. 24, 2022 by UCF
	Block: Ajenavi Eziemefe; Rec: Djay Jones	Block: Jarvis Ware; Rec: Quadric Bullard
Kickoff Return for TD	Nov. 13, 2021 vs. Boston College;	Sept. 8, 2018 by USF; Terrence Horne (98 yards)
	Jahmyr Gibbs (98-yard return)	Sept. 8, 2018 by USF; Terrence Horne (97 yards)
2 Non-Offensive TDs	Nov. 8, 2014 at NC State (INT return, fumble return)	Nov. 5, 2022 by Virginia Tech (INT return; Punt return)
4 Field Goals Made	Oct. 1, 2022 at No. 24 Pitt (4)	Oct. 30, 2021 by Virginia Tech (4)
3 Field Goals Missed	Sept. 4, 2021 vs. Northern Illinois (3)	Oct. 19, 2019 by Miami (3)
5 Field Goals Attempted	Dec. 31, 2011 vs. Utah (5)	Nov. 17, 2007 by North Carolina (5)
50-yard Field Goal Made	Dec. 31, 2016 vs. Kentucky (Harrison Butker, 52)	Sept. 23, 2017 by Pittsburgh Alex Kessman (55 yards)
Missed PAT	Oct. 21, 2023 by Boston College	Sept. 23, 2023 by Wake Forest
Missed more than 1 PAT	Nov. 3, 2012 at Maryland (2)	Nov. 5, 1977 by Notre Dame (2)
Made 2-Point Conversion	Oct. 28, 2023 vs. No. 17 UNC (M. Rutherford from H. King)	Sept. 25, 2021 by No. 20 UNC (C. Baker pass from S. Howell)
Failed 2-Point Conversion	Oct. 7, 2023 vs. No. 17 Miami (Fla.)	Sept. 1, 2023 by Louisville (Jack Plummer pass failed)
	(Haynes King kneel)	
Two+ 2-Point Conversions Att.	Nov. 5, 2022 at Virginia Tech (2, 2 failed)	Nov. 11, 2017 by No. 17 Virginia Tech (2, 2 failed)
Defensive Extra Point Scored	Nov. 6, 2021 at Miami (Fla.)	None recorded
	Juanyeh Thomas 100-yard INT return (Tyler Van Dyke pass)	
Recorded Safety	Sept. 18, 2021 at No. 6 Clemson	Nov. 28, 2020 by Duke
	J. Thomas forced Clemson fumble, fell on in own end zone	GT fumbled a punt return into the endzone
Blocked Field Goal	Sept. 16, 2023 at No. 17/19 Ole Miss	Sept. 16, 2023 by No. 17/19 Ole Miss
	Zeek Biggers blocked Caden Davis' attempt	Zxavian Harris blocked Aidan Birr's attempt
Blocked PAT	Nov. 5, 2022 at Virginia Tech (D'Quon Douse)	Oct. 23, 2021 at Virginia (N. Taylor)
Blocked Punt	Oct. 28, 2023 vs. No. 17 North Carolina	Sept. 24, 2022 by UCF
	Abdul Janneh blocked punt of Tom Maginness	Jarvis Ware blocked punt of David Shanahan
Blocked 2 Kicks/Punts	Oct. 20, 2022 vs. Virginia (field goal/punt)	Sept. 5, 2022 by No. 4 Clemson (2 punts)
30+ First Downs	Oct. 25, 2018 at Virginia Tech (35)	Oct. 29, 2022 by Florida State (32)
10 (or fewer) First Downs	Nov. 27, 2021 vs. No. 1 Georgia (9)	Sept. 1, 2018 by Alcorn State (9)
500-599 Yards Total Offense	Sept. 9, 2023 vs. South Carolina State (578)	Oct. 28, 2023 by No. 17 North Carolina (577)
600+ Yards Total Offense	Oct. 28, 2023 vs. No. 17 North Carolina (635)	Oct. 29, 2022 by Florida State (642)
< 200 Yards Total Offense	Nov. 16, 2019 vs. Virginia Tech (134)	Sept. 1, 2018 by Alcorn State (146)
< 100 Yards Total Offense	Nov. 18, 1961 at Alabama (96)	Oct. 9, 2004 by Maryland (82)
300+ Yards Total Offense, Half	Oct. 28, 2023 vs. No. 17 North Carolina (360/1st)	Sept. 16, 2023 by No. 17/19 Ole Miss (341/2nd)
< 50 Yards Total Offense, Half	Oct. 29, 2022 at Florida State (24/1st)	Sept. 9, 2017 by Jacksonville State (45/2nd)
90 Offensive Plays	Sept. 4, 2017 vs. No. 25/24 Tennessee (20T) (96)	Oct. 9, 2021 by Duke (91)
50 (or fewer) Offensive Plays	Nov. 2, 2019 vs. Pitt (50)	Oct. 25, 2018 by Virginia Tech (47)
300-399 Yards Rushing	Oct. 28, 2023 vs. No. 17 North Carolina (348)	Oct. 21, 2023 by Boston College (308)
400+ Yards Rushing	Nov. 3, 2018 at North Carolina (461)	Aug. 29, 2019 by No. 1 Clemson (411)
50 Yards (or less) Rushing	Nov. 27, 2004 at Georgia (24)	Sept. 23, 2017 by Pittsburgh (37)
0 Yards (or less) Rushing	1968 (two times – vs. Notre Dame and Navy)	Nov. 2, 2013 by Pittsburgh (-5)
60+ Rushing Attempts	Oct. 25, 2018 at Virginia Tech (78)	Sept. 10, 2022 by No. 20/17 Ole Miss (62)
30 (or fewer) Rushing Attempts	Oct. 7, 2023 vs. No. 17 Miami (Fla.) (27)	Oct. 23, 2021 by Virginia (30)
25+ Pass Completions	Sept. 16, 2023 at No. 17/19 Ole Miss (28)	Oct. 1, 2022 by No. 24 Pitt (26)
5 (or fewer) Pass Completions	Nov. 24, 2018 at No. 5 Georgia (5)	Sept. 14, 2019 by The Citadel (1)

Gr -----

TEAM

10 (or fewer) Pass Attempts Nov. 17, 2018 vs. Virginia (0T) (8) Sept. 14, 2019 by The Citadel (4) Threw 3 Interceptions Oct. 21, 2023 vs. Boston College (3) Oct. 7, 2023 by No. 17 Miarri (Fla.) (3) 300-399 Yards Passing Nov. 10, 2001 at Uriginia (486) Oct. 27, 2023 by No. 17 North Carolina (310) 400- Yards Passing Nov. 20, 2021 at No. 6 Notre Dame (96) Sept. 9, 2023 by South Carolina (310) 500 (or less) Yards Passing Nov. 20, 2021 at No. 6 Notre Dame (96) Sept. 9, 2023 by South Carolina (310) 54 Fumbles Oct. 13, 2018 vs. Duke (6) Nov. 20, 2021 by Duke (759, 22-d-29) 54 Fumbles Sept. 23, 2017 vs. Pittsburgh (7) Nov. 28, 2020 by Duke (4) 51 urnovers Sept. 26, 2020 vs. Syracuse (5) Sept. 23, 2023 by Wake Forest (5) 50 Urnovers Sept. 16, 2023 at No. 17/19 Ole Miss Sept. 16, 2023 by No. 17/19 Ole Miss 70 Penalties Sept. 23, 2023 at Wake Forest (14) Sept. 30, 2023 by Bowing Green (10) 10 or fewer) Penalty Yards Oct. 14, 2017 vs. No. 11/10 Miarri (6) Nov. 30, 2019 by No. 4 Georgia (0) 100 + Penalty Yards Oct. 20, 2022 vs. Wirginia (10) Oct. 19, 2022 by No. 13/11 North Carolina (2-nd-4) 59 L 10, Oct. 20, 2023 at No. 17/19 Ole Miss (11) Sept. 10, 2023 at No	IEAW		
10 (or fewer) Pass Attempts Nov. 17, 2018 vs. Virginia (0T) (8) Sept. 14, 2019 by The Citadel (4) Threw 3 Interceptions Oct. 21, 2023 vs. Boston College (3) Oct. 7, 2023 by No. 17 Miarri (Fla.) (3) 300-399 Yards Passing Nov. 10, 2001 at Uriginia (486) Oct. 27, 2023 by No. 17 North Carolina (310) 400- Yards Passing Nov. 20, 2021 at No. 6 Notre Dame (96) Sept. 9, 2023 by South Carolina (310) 500 (or less) Yards Passing Nov. 20, 2021 at No. 6 Notre Dame (96) Sept. 9, 2023 by South Carolina (310) 54 Fumbles Oct. 13, 2018 vs. Duke (6) Nov. 20, 2021 by Duke (759, 22-d-29) 54 Fumbles Sept. 23, 2017 vs. Pittsburgh (7) Nov. 28, 2020 by Duke (4) 51 urnovers Sept. 26, 2020 vs. Syracuse (5) Sept. 23, 2023 by Wake Forest (5) 50 Urnovers Sept. 16, 2023 at No. 17/19 Ole Miss Sept. 16, 2023 by No. 17/19 Ole Miss 70 Penalties Sept. 23, 2023 at Wake Forest (14) Sept. 30, 2023 by Bowing Green (10) 10 or fewer) Penalty Yards Oct. 14, 2017 vs. No. 11/10 Miarri (6) Nov. 30, 2019 by No. 4 Georgia (0) 100 + Penalty Yards Oct. 20, 2022 vs. Wirginia (10) Oct. 19, 2022 by No. 13/11 North Carolina (2-nd-4) 59 L 10, Oct. 20, 2023 at No. 17/19 Ole Miss (11) Sept. 10, 2023 at No		GEORGIA TECH	OPPONENT
Threw 3 Interceptions Oct. 21, 2023 vs. Baston College (3) Oct. 7, 2023 by No. 17 Mami (Fa), (3) 300-399 Yards Passing Sept. 30, 2023 vs. Bowling Green (348) Oct. 28, 2023 by No. 17 North Carolina (310) 400- Yards Passing Nov. 10, 2001 at Winging (486) Oct. 17, 2020 by No. 17 North Carolina State (95) Completed 70 Percent of Passes Oct. 28, 2023 vs. No. 17 North Carolina (767, 23-0f-30) Oct. 9, 2021 by Duke (759, 22-0f-29) 5+ Fumbles Oct. 13, 2013 vs. Duke (6) Oct. 25, 2014 by Pittsburgh (7) 4+ Fumbles Lost Sept. 23, 2027 vs. No. 17 North Carolina (767, 23-0f-30) Oct. 9, 2023 by Duke (4) 5 Turnovers Sept. 23, 2020 vs. Synause (5) Sept. 23, 2023 by No. 17/19 Ole Miss 10 Penalties Sept. 16, 2023 at No. 17/19 Ole Miss Sept. 16, 2023 at No. 17/19 Ole Miss 10 (or fewer) Penalties Sept. 23, 2023 vs. No. 17/19 Ole Miss (0) Nov. 30, 2019 by No. 4 Georgia (0) 10 (or fewer) Penalty Yards Sept. 23, 2023 at Wake Forest (142) Sept. 30, 2023 (113) 10 (or fewer) Penalty Yards Sept. 12, 2023 at No. 17/19 Ole Miss (2) Nov. 30, 2019 by No. 4 Georgia (0) 10 (ar fewer) Penalty Yards Sept. 16, 2023 at No. 17/19 Ole Miss (2) Nov. 30, 2023 by Bowling Green (10) 24 retwer) Penalty Earol Oct. 4, 2027 vs. N	40+ Pass Attempts	Sept. 16, 2023 at No. 17/19 Ole Miss (42)	Oct. 8, 2022 by Duke (42)
300-399 Yards Passing Sept. 30, 2023 vs. Bowling Green (348) Oct. 28, 2023 by No. 17 North Carolina (310) 400+ Yards Passing Nov. 10, 2001 at Virginia (486) Oct. 17, 2020 by No. 1 Clemson (500) Completed 70 Percent of Passes Oct. 28, 2023 vs. No. 17 North Carolina (767, 23-of-30) Oct. 9, 2021 by Duke (759, 22-of-29) 5+ Fumbles Oct. 13, 2018 vs. Duke (6) Nov. 20, 2023 by Suburgh (7) 4+ Fumbles Lost Sept. 23, 2017 vs. Pitsburgh (4) Nov. 28, 2020 by Duke (7) 5 Turnovers Sept. 26, 2020 vs. Syracuse (5) Sept. 23, 2023 by Wake Forest (16) 0 Turnovers Sept. 23, 2023 at No. 17/19 Ole Miss Sept. 16, 2023 at No. 17/19 Ole Miss (0) 100- Penalty Yards Sept. 23, 2023 at Wake Forest (14) Sept. 30, 2023 (13) 100- Penalty Yards Sept. 23, 2023 at Wake Forest (14) Sept. 30, 2023 (13) 10 (or fewer) Penalties Sept. 16, 2023 at No. 17/19 Ole Miss (0) Nov. 30, 2019 by No. 4 Georgia (0) 01 (or fewer) Penalty Yards Sept. 20, 2023 vs. Swatcarol Carolina State Oct. 29, 2022 Vs Forito Carolina State 01 (or fewer) Penalty Yards Sept. 16, 2023 at No. 17/19 Ole Miss (2) Nov. 30, 2019 by No. 4 Georgia (0) 01 cr famer) Penalty Sards Sept. 16, 2022 Vs. Norti Carolina State Oct. 29	10 (or fewer) Pass Attempts	Nov. 17, 2018 vs. Virginia (OT) (8)	Sept. 14, 2019 by The Citadel (4)
400- Yards Passing Nov. 10, 2001 at Wirginia (486) Oct. 17, 2020 by No. 1 Clemson (500) 100 (or less) Yards Passing Nov. 20, 2021 at No. 6 Note Dame (96) Sept. 9, 2023 by South Carolina State (95) Completed 70 Percent of Passes Oct. 13, 2018 vs. Duke (6) Oct. 25, 2014 by Pittsburgh (7) 4+ Fumbles Lost Sept. 23, 2017 vs. Pittsburgh (4) Nov. 28, 2020 by Duke (4) 5 Turnovers Sept. 26, 2020 vs. Synacuse (5) Sept. 12, 2023 by Noi. 1719 Ole Miss 10 Penalties Sept. 16, 2023 at No. 17/19 Ole Miss Sept. 16, 2023 by Noi. 1719 Ole Miss 10 Penalties Sept. 16, 2023 at Noi. 17/19 Ole Miss Sept. 30, 2023 by Bowling Green (10) 20 (or fewer) Penalty Yards Sept. 16, 2023 at Noi. 17/19 Ole Miss (0) Nov. 30, 2019 by No. 4 Georgia (0) 100 - fewer) Penalty Yards Oct. 14, 2017 vs. No. 11/10 Miani (6) Nov. 30, 2019 by No. 4 Georgia (0) 10 Or fewer) Penalty Yards Oct. 14, 2017 vs. No. 11/10 Miani (6) Nov. 19, 2022 by Nonigria (10) 10 Punts Oct. 29, 2023 vs. South Carolina State Oct. 29, 2023 by Bowling Green (10) 2 + Fourth-Down Conversions Sept. 16, 2023 at No. 17/19 Ole Miss (2): 17. Sept. 10, 2022 by No. 13/11 North Carolina (2-of-4) 5 Paty For Loss Sept. 16, 2023 at No	Threw 3 Interceptions	Oct. 21, 2023 vs. Boston College (3)	Oct. 7, 2023 by No. 17 Miami (Fla.) (3)
100 (or less) Yards Passing Nov. 20, 2021 at No. 6 Notro Dame (96) Sept. 9, 2023 by South Carolina State (95) Completed 70 Percent of Passes Oct. 28, 2023 vs. No. 17 North Carolina (767, 23-of-30) Oct. 9, 2021 by Duke (759, 22-of-29) 54 Fumbles Oct. 13, 2018 vs. Duke (6) Oct. 25, 2014 by Duke (759, 22-of-29) 54 Fumbles Lost Sept. 23, 2017 vs. Pittsburgh (4) Nov. 28, 2020 by Duke (4) 55 Turnovers Sept. 23, 2017 vs. Pittsburgh (4) Nov. 28, 2020 by Duke (4) 50 Turnovers Sept. 16, 2023 at No. 17/19 Ole Miss Sept. 16, 2023 by No. 17/19 Ole Miss 10 Penalties Sept. 23, 2023 at Wake Forest (14) Sept. 30, 2023 (13) 10 or fewer) Penalty Yards Sept. 32, 2023 at Wake Forest (142) Sept. 30, 2023 (13) 10 or fewer) Penalty Yards Oct. 14, 2017 vs. No. 11/10 Miami (6) Nov. 30, 2019 by No. 4 Georgia (0) 10 Punts Oct. 20, 2023 at No. 17/19 Ole Miss (1) Oct. 11, 2008 by Gardner-Weblb (10) 0 Punts Sept. 16, 2023 at No. 17/19 Ole Miss (2) Nov. 19, 2022 by Florida State 10 Third-Down Conversions Sept. 16, 2023 at No. 17/19 Ole Miss (2) Nov. 19, 2022 by No. 13/11 North Carolina (2-of-4) 4 Fourth-Down Attempts Oct. 2, 2021 vs. Pitt (2-of-4) Sept. 10, 2023 at No. 17/19 Ole	300-399 Yards Passing	Sept. 30, 2023 vs. Bowling Green (348)	Oct. 28, 2023 by No. 17 North Carolina (310)
Completed 70 Percent of Passes Oct. 28, 2023 vs. No. 17 North Carolina (767, 23-of-30) Oct. 9, 2021 by Duke (759, 22-of-29) 5 + Fumbles Oct. 13, 2018 vs. Duke (6) Oct. 25, 2014 by Pittsburgh (7) 4 + Fumbles Lost Sept. 23, 2017 vs. Pittsburgh (4) Nov. 28, 2020 by Duke (4) 5 Turnovers Sept. 26, 2020 vs. Syracuse (5) Sept. 23, 2027 st. Wake Forest (14) Sept. 30, 2023 by Bowling Green (10) 2 (or fewer) Penalties Sept. 16, 2023 at No. 17/19 Ole Miss Sept. 16, 2023 at No. 17/19 Ole Miss (0) Nov. 30, 2019 by No. 4 Georgia (0) 10 or fewer) Penalties Sept. 14, 2017 vs. No. 11/10 Minari (6) Nov. 30, 2019 by No. 4 Georgia (0) 10 (or fewer) Penalty Yards Oct. 14, 2017 vs. No. 11/10 Minari (6) Nov. 30, 2019 by No. 4 Georgia (0) 10 Punts Oct. 20, 2022 vs. Virginia (10) Oct. 11, 2008 by Gardner-Webb (10) 0 Funts Sept. 16, 2023 at No. 17/19 Ole Miss (2) Nov. 19, 2022 by Florida State 10 Third-Down Conversions Sept. 16, 2023 at No. 17/19 Ole Miss (39:17) Sept. 30, 2023 by Bowling Green (10) 2+ Fourth-Down Attempts Oct. 2, 2021 vs. Pitt (2-of-4) Sept. 12, 2020 by Florida State (3-of-5) 37:00 or higher TOP Sept. 1, 2007 at Noter Darne (19) None Recorded 5 Players to	400+ Yards Passing	Nov. 10, 2001 at Virginia (486)	Oct. 17, 2020 by No. 1 Clemson (500)
5+ Fumbles Oct. 13, 2018 vs. Duke (6) Oct. 25, 2014 by Pittsburgh (7) 4+ Fumbles Lost Sept. 23, 2017 vs. Pittsburgh (4) Nov. 28, 2020 by Duke (4) 5 Turnovers Sept. 26, 2020 vs. Syracuse (5) Sept. 23, 2023 by Wake Forest (5) 0 Turnovers Sept. 16, 2023 at No. 17/19 Ole Miss Sept. 16, 2023 by No. 17/19 Ole Miss 10 Penalties Sept. 23, 2023 at Wake Forest (14) Sept. 30, 2023 by Bowling Green (10) 2 (or fewer) Penalty Yards Sept. 23, 2023 at Wake Forest (142) Sept. 30, 2023 by Bowling Green (10) 10 (or fewer) Penalty Yards Oct. 14, 2017 vs. No. 11/10 Miami (6) Nov. 30, 2019 by No. 4 Georgia (0) 10 Or fewer) Penalty Yards Oct. 14, 2017 vs. No. 11/10 Miami (6) Nov. 30, 2019 by No. 4 Georgia (0) 10 Punts Oct. 20, 2022 vs. Virginia (10) Oct. 11, 2008 by Gardner-Webb (10) Oct. 29, 2023 by Florid State 10 Third-Down Conversions Sept. 16, 2023 at No. 17/19 Ole Miss (2) Nov. 19, 2022 by Florid State Oct. 29, 2022 by Florid State 10 Third-Down Attempts Oct. 2, 2021 vs. Flit 2-of-4) Sept. 12, 2020 by Florid State (3-of-5) 37:00 or higher TOP Sept. 16, 2023 at No. 17/19 Ole Miss (39:17) Sept. 30, 2023 by Bowling Green (42:45) 15 Tackles for Loss <th>100 (or less) Yards Passing</th> <th>Nov. 20, 2021 at No. 6 Notre Dame (96)</th> <th>Sept. 9, 2023 by South Carolina State (95)</th>	100 (or less) Yards Passing	Nov. 20, 2021 at No. 6 Notre Dame (96)	Sept. 9, 2023 by South Carolina State (95)
4+ Fumbles Lost Sept. 23, 2017 vs. Pittsburgh (4) Nov. 28, 2020 by Duke (4) 5 Turnovers Sept. 26, 2020 vs. Syracuse (5) Sept. 123, 2023 by No. 17/19 Ole Miss 10 Penalties Sept. 16, 2023 at No. 17/19 Ole Miss Sept. 13, 2023 by No. 17/19 Ole Miss 10 Penalties Sept. 16, 2023 at No. 17/19 Ole Miss Sept. 13, 2023 by No. 17/19 Ole Miss 10 or fewer) Penalties Sept. 123, 2023 at Wake Forest (142) Sept. 30, 2023 (113) 10 or fewer) Penalty Yards Oct. 14, 2017 vs. No. 11/10 Miami (6) Nov. 30, 2019 by No. 4 Georgia (0) 10 or fewer) Penalty Yards Oct. 42, 2022 vs. Virginia (10) Oct. 11, 2008 by Gardner-Webb (10) 0 Punts Oct. 20, 2022 vs. Virginia (10) Oct. 20, 2022 by Florida State 10 Third-Down Conversions Sept. 16, 2023 at No. 17/19 Ole Miss (2) Nov. 19, 2022 by No. 13/11 North Carolina (2-of-4) 2+ Fourth-Down Attempts Oct. 2, 2021 vs. Pitt (2-of-4) Sept. 12, 2020 by Florida State (3-of-5) 37:00 or higher T0P Sept. 16, 2023 at No. 17/19 Ole Miss (39:17) Sept. 30, 2023 by Bowling Green (42:45) 15 Tackles for Loss Sept. 1, 2020 at No. 17/19 Ole Miss (39:17) Sept. 30, 2023 by Bowling Green (42:45) 15 Players to Score TD Sept. 9, 2023 vs. Southt Carolina State (6	Completed 70 Percent of Passes	Oct. 28, 2023 vs. No. 17 North Carolina (.767, 23-of	f-30) Oct. 9, 2021 by Duke (.759, 22-of-29)
5 Turnovers Sept. 26, 2020 vs. Syracus (5) Sept. 23, 2023 by Wake Forest (5) 0 Turnovers Sept. 16, 2023 at No. 17/19 Ole Miss Sept. 16, 2023 by No. 17/19 Ole Miss 10 Penalties Sept. 16, 2023 at Wake Forest (14) Sept. 20, 2023 by Bowling Green (10) 2 (or fewer) Penalties Sept. 23, 2023 at Wake Forest (14) Sept. 30, 2023 by Mowling Green (10) 100 - Penalty Yards Sept. 23, 2023 at Wake Forest (142) Sept. 30, 2023 by Mowling Green (10) 100 - fewer) Penalty Yards Oct. 14, 2017 vs. No. 11/10 Miami (6) Nov. 30, 2019 by No. 4 Georgia (0) 10 Punts Oct. 20, 2022 vs. Virginia (10) Oct. 11, 2008 by Gardner-Webb (10) 0 Funts Sept. 16, 2023 at No. 17/19 Ole Miss (2) Nov. 30, 2023 by Bowling Green (10) 2 + Fourth-Down Conversions Sept. 16, 2023 at No. 17/19 Ole Miss (2) Nov. 19, 2022 by No. 13/11 North Carolina (2-of-4) 4 Fourth-Down Attempts Oct. 2, 2021 vs. Pitt (2-of-4) Sept. 12, 2020 by Florida State (3-of-5) 37:00 or higher TOP Sept. 1, 2007 at Notre Dame (19) None Recorded 10 Sacks Oct. 9, 2023 vs. South Carolina State (6) Sept. 16, 2023 by No. 17/19 Ole Miss (5) 4 Players to Rush for TD Oct. 9, 2020 vs. Louisville (4) Sept. 5, 2022 by No.	5+ Fumbles	Oct. 13, 2018 vs. Duke (6)	Oct. 25, 2014 by Pittsburgh (7)
O Turnovers Sept. 16, 2023 at No. 17/19 Ole Miss Sept. 16, 2023 by No. 17/19 Ole Miss 10 Penalties Sept. 23, 2023 at Wake Forest (14) Sept. 30, 2023 by Bowling Green (10) 2 (or fewer) Penalty Yards Sept. 23, 2023 at Wake Forest (142) Sept. 30, 2023 by Bowling Green (10) 10 (or fewer) Penalty Yards Oct. 24, 2023 at Wake Forest (142) Sept. 30, 2023 (113) 10 (or fewer) Penalty Yards Oct. 20, 2022 vs. Virgina (10) Oct. 11, 2008 by Gardner-Webb (10) 0 Punts Oct. 20, 2022 vs. Virgina (10) Oct. 11, 2008 by Gardner-Webb (10) 0 Punts Sept. 16, 2023 at No. 17/19 Ole Miss (11) Sept. 30, 2023 by Bowling Green (10) 2+ Fourth-Down Conversions Sept. 16, 2023 at No. 17/19 Ole Miss (2) Nov. 19, 2022 by No. 13/11 North Carolina (2-of-4) 4 Fourth-Down Attempts Oct. 2, 2021 vs. Pitt (2-of-4) Sept. 12, 2020 by Florida State (3-of-5) 37:00 or higher TOP Sept. 16, 2023 at No. 17/19 Ole Miss (39:17) Sept. 30, 2023 by Bowling Green (42:45) 15 Tackles for Loss Sept. 1, 2007 at Notre Dame (19) None Recorded 0 Sept. 20, 2023 vs. South Carolina State (6) Sept. 16, 2023 by No. 17/19 Ole Miss (5) 4 Players to Rush for TD Oct. 9, 2020 vs. Louisville (4) Sept. 5, 2022 by No. 17/19	4+ Fumbles Lost	Sept. 23, 2017 vs. Pittsburgh (4)	Nov. 28, 2020 by Duke (4)
10 Penalties Sept. 23, 2023 at Wake Forest (14) Sept. 30, 2023 by Bowling Green (10) 2 (or fewer) Penalties Sept. 16, 2023 at No. 17/19 Ole Miss (0) Nov. 30, 2019 by No. 4 Georgia (0) 100+ Penalty Yards Sept. 23, 2023 at Wake Forest (142) Sept. 30, 2023 (113) 10 (or fewer) Penalty Yards Oct. 14, 2017 vs. No. 11/10 Miami (6) Nov. 30, 2019 by No. 4 Georgia (0) 10 Punts Oct. 20, 2022 vs. South Carolina State Oct. 29, 2022 by Florida State 10 Third-Down Conversions Sept. 16, 2023 at No. 17/19 Ole Miss (11) Sept. 30, 2023 by Bowling Green (10) 2+ Fourth-Down Attempts Oct. 2, 2021 vs. Pitt (2-of-4) Sept. 12, 2020 by Florida State (3-of-5) 37:00 or higher TOP Sept. 16, 2023 at No. 17/19 Ole Miss (39:17) Sept. 30, 2023 by Bowling Green (42:45) 15 Tackles for Loss Sept. 1, 2020 at No. 17/19 Ole Miss (39:17) Sept. 30, 2023 by Bowling Green (42:45) 15 Tackles for TD Sept. 30, 2023 vs. South Carolina State (6) Sept. 16, 2023 by No. 17/19 Ole Miss (5) 4 Players to Score TD Sept. 9, 2023 vs. South Carolina State (6) Sept. 16, 2023 by No. 17/19 Ole Miss (4) 3 Players to Throw TD Pass Nov. 12, 2022 vs. Miami (5) Oct. 31, 2020 by No. 17/19 Ole Miss (4) 3 Players to Throw TD Pass Nov. 12, 2022 vs. Miami (15) Oct. 31	5 Turnovers	Sept. 26, 2020 vs. Syracuse (5)	Sept. 23, 2023 by Wake Forest (5)
2 (or fewer) PenaltiesSept. 16, 2023 at No. 17/19 Ole Miss (0)Nov. 30, 2019 by No. 4 Georgia (0)100+ Penalty YardsSept. 23, 2023 at Wake Forest (142)Sept. 30, 2023 (113)10 (or fewer) Penalty YardsOct. 14, 2017 vs. No. 11/10 Miami (6)Nov. 30, 2019 by No. 4 Georgia (0)10 PuntsOct. 20, 2022 vs. Virginia (10)Oct. 11, 2008 by Gardner-Webb (10)0 PuntsSept. 9, 2023 vs. South Carolina StateOct. 29, 2022 by Florida State10 Third-Down ConversionsSept. 16, 2023 at No. 17/19 Ole Miss (11)Sept. 30, 2023 by Bowling Green (10)2+ Fourth-Down AttemptsOct. 2, 2021 vs. Pitt (2-0f-4)Sept. 12, 2020 by Florida State (3-of-5)37:00 or higher TOPSept. 16, 2023 at No. 17/19 Ole Miss (39:17)Sept. 30, 2023 by Bowling Green (42:45)15 Tackles for LossSept. 1, 2007 at Notre Dame (19)None Recorded10 SacksOct. 9, 1993 vs. Maryland (11)None Recorded5 Players to Score TDSept. 30, 2023 vs. Bowling Green (4)Nov. 12, 2022 by No. 17/19 Ole Miss (5)2 Players to Throw TD PassNov. 12, 2022 vs. MaimiSept. 16, 2023 by No. 17/19 Ole Miss (4)3 Players to Throw TD PassNov. 12, 2022 vs. Maimi (15)Oct. 31, 2020 by No. 4 Notre Dame (15)8-Minute+ Touchdown DriveNov. 12, 2022 vs. Miami (15)Oct. 31, 2020 by No. 4 Notre Dame (15)8-Minute+ Touchdown DriveNov. 12, 2022 vs. Miami (19)Nov. 12, 2022 by Miami (33)1-Play Touchdown DriveNov. 12, 2022 vs. Miami (16)Oct. 31, 2020 by No. 4 Notre Dame (15)8-Minute+ Touchdown DriveNov. 12, 2022 vs. Miami (16)Oct. 31, 2020 by No.	0 Turnovers	Sept. 16, 2023 at No. 17/19 Ole Miss	Sept. 16, 2023 by No. 17/19 Ole Miss
100+ Penalty Yards Sept. 23, 2023 at Wake Forest (142) Sept. 30, 2023 (113) 10 (or fewer) Penalty Yards Oct. 14, 2017 vs. No. 11/10 Miami (6) Nov. 30, 2019 by No. 4 Georgia (0) 10 Punts Oct. 20, 2022 vs. Virginia (10) Oct. 11, 2008 by Gardner-Webb (10) 0 Punts Sept. 9, 2023 vs. South Carolina State Oct. 29, 2022 by Florida State 10 Third-Down Conversions Sept. 16, 2023 at No. 17/19 Ole Miss (11) Sept. 30, 2023 by Bowling Green (10) 2+ Fourth-Down Attempts Oct. 2, 2021 vs. Pitt (2-of-4) Sept. 12, 2020 by Florida State (3-of-5) 37:00 or higher TOP Sept. 16, 2023 at No. 17/19 Ole Miss (39:17) Sept. 30, 2023 by Bowling Green (42:45) 15 Tackles for Loss Sept. 1, 2007 at Notro Dame (19) None Recorded 10 Sacks Oct. 9, 2020 vs. Louisville (4) Sept. 16, 2023 by No. 17/19 Ole Miss (5) 4 Players to Rush for TD Oct. 9, 2020 vs. Louisville (4) Sept. 16, 2023 by No. 17/19 Ole Miss (4) 3 Players to Throw TD Pass Sept. 30, 2023 vs. Bowling Green (4) Nov. 12, 2022 by Miami (3) 2 Players to Throw TD Pass Nov. 12, 2022 vs. Miami Sept. 5, 2022 by No. 4 Clemson (1 - Zach Fyron; 1 - Zach Gibson) 11 - Zach Pyron; 1 - Zach Gibson) (1 - Du Uiagalelei; 1 - Cade Klubnik) <th>10 Penalties</th> <th>Sept. 23, 2023 at Wake Forest (14)</th> <th>Sept. 30, 2023 by Bowling Green (10)</th>	10 Penalties	Sept. 23, 2023 at Wake Forest (14)	Sept. 30, 2023 by Bowling Green (10)
100+ Penalty Yards Sept. 23, 2023 at Wake Forest (142) Sept. 30, 2023 (113) 10 (or fewer) Penalty Yards Oct. 14, 2017 vs. No. 11/10 Miami (6) Nov. 30, 2019 by No. 4 Georgia (0) 10 Punts Oct. 20, 2022 vs. Virginia (10) Oct. 11, 2008 by Gardner-Webb (10) 0 Punts Sept. 9, 2023 vs. South Carolina State Oct. 29, 2022 by Florida State 10 Third-Down Conversions Sept. 16, 2023 at No. 17/19 Ole Miss (11) Sept. 30, 2023 by Bowling Green (10) 2+ Fourth-Down Attempts Oct. 2, 2021 vs. Pitt (2-of-4) Sept. 12, 2020 by Florida State (3-of-5) 37:00 or higher TOP Sept. 16, 2023 at No. 17/19 Ole Miss (39:17) Sept. 30, 2023 by Bowling Green (42:45) 15 Tackles for Loss Sept. 1, 2007 at Notro Dame (19) None Recorded 10 Sacks Oct. 9, 2020 vs. Louisville (4) Sept. 16, 2023 by No. 17/19 Ole Miss (5) 4 Players to Rush for TD Oct. 9, 2020 vs. Louisville (4) Sept. 16, 2023 by No. 17/19 Ole Miss (4) 3 Players to Throw TD Pass Sept. 30, 2023 vs. Bowling Green (4) Nov. 12, 2022 by Miami (3) 2 Players to Throw TD Pass Nov. 12, 2022 vs. Miami Sept. 5, 2022 by No. 4 Clemson (1 - Zach Fyron; 1 - Zach Gibson) 11 - Zach Pyron; 1 - Zach Gibson) (1 - Du Uiagalelei; 1 - Cade Klubnik) <th>2 (or fewer) Penalties</th> <th>Sept. 16, 2023 at No. 17/19 Ole Miss (0)</th> <th>Nov. 30, 2019 by No. 4 Georgia (0)</th>	2 (or fewer) Penalties	Sept. 16, 2023 at No. 17/19 Ole Miss (0)	Nov. 30, 2019 by No. 4 Georgia (0)
10 (or fewer) Penalty YardsOct. 14, 2017 vs. No. 11/10 Miami (6)Nov. 30, 2019 by No. 4 Georgia (0)10 PuntsOct. 20, 2022 vs. Virginia (10)Oct. 11, 2008 by Gardner-Webb (10)0 PuntsSept. 9, 2023 vs. South Carolina StateOct. 29, 2022 by Florida State10 Third-Down ConversionsSept. 16, 2023 at No. 17/19 Ole Miss (11)Sept. 30, 2023 by Bowling Green (10)2+ Fourth-Down ConversionsSept. 16, 2023 at No. 17/19 Ole Miss (2)Nov. 19, 2022 by No. 13/11 North Carolina (2-of-4)4 Fourth-Down AttemptsOct. 2, 2021 vs. Pitt (2-of-4)Sept. 12, 2020 by Florida State (3-of-5)37:00 or higher TOPSept. 16, 2023 at No. 17/19 Ole Miss (39:17)Sept. 30, 2023 by Bowling Green (42:45)15 Tackles for LossSept. 1, 2007 at Notre Dame (19)None Recorded10 SacksOct. 9, 1993 vs. Maryland (11)None Recorded10 SacksOct. 9, 2022 vs. Louisville (4)Sept. 16, 2023 by No. 17/19 Ole Miss (5)4 Players to Rush for TDOct. 9, 2020 vs. Louisville (4)Sept. 16, 2023 by No. 17/19 Ole Miss (4)3 Players to Throw TD PassNov. 12, 2022 vs. MiamiSept. 5, 2022 by No. 17/19 Ole Miss (4)2 Players to Throw TD PassNov. 12, 2022 vs. Miami (15)Oct. 31, 2020 by No. 4 Notre Dame (15)8-Minute+ Touchdown DriveNov. 12, 2022 vs. Miami (16)Oct. 31, 2020 by No. 4 Notre Dame (15)8-Minute+ Touchdown DriveNov. 12, 2022 vs. Miami (15)Oct. 31, 2020 by No. 4 Notre Dame (15)90-Yard+ Touchdown DriveNov. 12, 2022 vs. Miami (15)Oct. 31, 2020 by No. 4 Notre Dame (15)90-Yard+ Touchdown DriveNov. 3, 2018 at North	100+ Penalty Yards		Sept. 30, 2023 (113)
10 Punts Oct. 20, 2022 vs. Virginia (10) Oct. 11, 2008 by Gardner-Webb (10) 0 Punts Sept. 9, 2023 vs. South Carolina State Oct. 29, 2022 by Florida State 10 Third-Down Conversions Sept. 16, 2023 at No. 17/19 Ole Miss (11) Sept. 30, 2023 by Bowling Green (10) 2+ Fourth-Down Attempts Oct. 2, 2021 vs. Pitt (2-of-4) Sept. 12, 2020 by Florida State (3-of-5) 37:00 or higher TOP Sept. 16, 2023 at No. 17/19 Ole Miss (39:17) Sept. 30, 2023 by Bowling Green (42:45) 15 Tackles for Loss Sept. 1, 2007 at Notre Dame (19) None Recorded 10 Sacks Oct. 9, 1993 vs. Maryland (11) None Recorded 5 Players to Score TD Sept. 9, 2023 vs. South Carolina State (6) Sept. 16, 2023 by No. 17/19 Ole Miss (5) 4 Players to Rush for TD Oct. 9, 2020 vs. Louisville (4) Sept. 16, 2023 by No. 17/19 Ole Miss (4) 3 Players to Catch TD Pass Sept. 30, 2023 vs. Bowling Green (4) Nov. 12, 2022 by No. 17/19 Ole Miss (4) 2 Players to Throw TD Pass Nov. 12, 2022 vs. Miami (15) Oct. 31, 2020 by No. 4 Clemson (1 - Zach Pyron; 1 - Zach Gibson) 11 - Zach Pyron; 1 - Zach Gibson) (1 - Du Uliagalelei; 1 - Cade Klubnik) 15-Play + Touchdown Drive Nov. 12, 2022 vs. Miami (93) 90-Yard+	10 (or fewer) Penalty Yards	Oct. 14, 2017 vs. No. 11/10 Miami (6)	Nov. 30, 2019 by No. 4 Georgia (0)
10 Third-Down Conversions Sept. 16, 2023 at No. 17/19 Ole Miss (11) Sept. 30, 2023 by Bowling Green (10) 2+ Fourth-Down Conversions Sept. 16, 2023 at No. 17/19 Ole Miss (2) Nov. 19, 2022 by No. 13/11 North Carolina (2-of-4) 4 Fourth-Down Attempts Oct. 2, 2021 vs. Pitt (2-of-4) Sept. 12, 2020 by Florida State (3-of-5) 37:00 or higher TOP Sept. 16, 2023 at No. 17/19 Ole Miss (39:17) Sept. 30, 2023 by Bowling Green (42:45) 15 Tackles for Loss Sept. 1, 2007 at Notre Dame (19) None Recorded 10 Sacks Oct. 9, 1993 vs. Maryland (11) None Recorded 5 Players to Score TD Sept. 9, 2023 vs. South Carolina State (6) Sept. 16, 2023 by No. 17/19 Ole Miss (5) 4 Players to Rush for TD Oct. 9, 2020 vs. Louisville (4) Sept. 16, 2023 by No. 17/19 Ole Miss (4) 3 Players to Catch TD Pass Sept. 30, 2023 vs. Bowling Green (4) Nov. 12, 2022 by Miami (3) 2 Players to Throw TD Pass Nov. 12, 2022 vs. Miami Sept. 5, 2022 by No. 4 Notre Dame (15) 15-Play+ Touchdown Drive Nov. 12, 2022 vs. Miami (15) Oct. 31, 2020 by No. 4 Notre Dame (15) 8-Minute+ Touchdown Drive Nov. 12, 2022 vs. Miami (99) Nov. 12, 2022 by Miami (93) 90-Yard+ Touchdown Drive Nov. 12, 2022 vs. Miami (99)	10 Punts		
2+ Fourth-Down Conversions Sept. 16, 2023 at No. 17/19 Ole Miss (2) Nov. 19, 2022 by No. 13/11 North Carolina (2-of-4) 4 Fourth-Down Attempts Oct. 2, 2021 vs. Pitt (2-of-4) Sept. 12, 2020 by Florida State (3-of-5) 37:00 or higher TOP Sept. 16, 2023 at No. 17/19 Ole Miss (39:17) Sept. 30, 2023 by Bowling Green (42:45) 15 Tackles for Loss Sept. 1, 2007 at Notre Dame (19) None Recorded 10 Sacks Oct. 9, 1993 vs. Maryland (11) None Recorded 5 Players to Score TD Sept. 9, 2023 vs. South Carolina State (6) Sept. 16, 2023 by No. 17/19 Ole Miss (5) 4 Players to Rush for TD Oct. 9, 2020 vs. Louisville (4) Sept. 16, 2023 by No. 17/19 Ole Miss (4) 3 Players to Catch TD Pass Sept. 30, 2023 vs. Bowling Green (4) Nov. 12, 2022 by No. 4 Clemson (1 - Zach Pyron; 1 - Zach Gibson) (1 - DJ Ulagalelei; 1 - Cade Klubnik) 15-Play+ Touchdown Drive 8-Minute+ Touchdown Drive Nov. 12, 2022 vs. Miami (15) Oct. 31, 2020 by No. 4 Notre Dame (8:38) 90-Yard+ Touchdown Drive Nov. 12, 2022 vs. Miami (99) Nov. 12, 2022 by Miami (93) 1-Play Touchdown Drive Nov. 12, 2022 vs. Miami (99) Nov. 12, 2022 by Miami (93) 1-Play Touchdown Drive Nov. 12, 2022 vs. Miami (99) Nov	0 Punts	Sept. 9, 2023 vs. South Carolina State	Oct. 29, 2022 by Florida State
2+ Fourth-Down Conversions Sept. 16, 2023 at No. 17/19 Ole Miss (2) Nov. 19, 2022 by No. 13/11 North Carolina (2-of-4) 4 Fourth-Down Attempts Oct. 2, 2021 vs. Pitt (2-of-4) Sept. 12, 2020 by Florida State (3-of-5) 37:00 or higher TOP Sept. 16, 2023 at No. 17/19 Ole Miss (39:17) Sept. 30, 2023 by Bowling Green (42:45) 15 Tackles for Loss Sept. 1, 2007 at Notre Dame (19) None Recorded 10 Sacks Oct. 9, 1993 vs. Maryland (11) None Recorded 5 Players to Score TD Sept. 9, 2023 vs. South Carolina State (6) Sept. 16, 2023 by No. 17/19 Ole Miss (5) 2 Players to Rush for TD Oct. 9, 2020 vs. Louisville (4) Sept. 16, 2023 by No. 17/19 Ole Miss (4) 2 Players to Throw TD Pass Nov. 12, 2022 vs. Miami Sept. 5, 2022 by No. 4 Clemson (1 - Zach Pyron; 1 - Zach Gibson) (1 - DJ Uiagalelei; 1 - Cade Klubnik) 15-Play+ Touchdown Drive Nov. 12, 2022 vs. Miami (15) Oct. 31, 2020 by No. 4 Notre Dame (8:38) 90-Yard+ Touchdown Drive Nov. 12, 2022 vs. Miami (99) Nov. 12, 2022 by Miami (93) 1-Play Touchdown Drive Nov. 12, 2022 vs. Miami (99) Nov. 12, 2022 by Miami (93) 1-Play Touchdown Drive Nov. 12, 2022 vs. Miami (99) Nov. 12, 2022 by Miami (93)	10 Third-Down Conversions	Sept. 16, 2023 at No. 17/19 Ole Miss (11)	Sept. 30, 2023 by Bowling Green (10)
4 Fourth-Down Attempts Oct. 2, 2021 vs. Pitt (2-of-4) Sept. 12, 2020 by Florida State (3-of-5) 37:00 or higher TOP Sept. 16, 2023 at No. 17/19 Ole Miss (39:17) Sept. 30, 2023 by Bowling Green (42:45) 15 Tackles for Loss Sept. 1, 2007 at Notre Dame (19) None Recorded 10 Sacks Oct. 9, 1993 vs. Maryland (11) None Recorded 5 Players to Score TD Sept. 9, 2023 vs. South Carolina State (6) Sept. 16, 2023 by No. 17/19 Ole Miss (5) 4 Players to Rush for TD Oct. 9, 2020 vs. Louisville (4) Sept. 16, 2023 by No. 17/19 Ole Miss (4) 3 Players to Catch TD Pass Sept. 30, 2023 vs. Bowling Green (4) Nov. 12, 2022 by Miami (3) 2 Players to Throw TD Pass Nov. 12, 2022 vs. Miami Sept. 5, 2022 by No. 4 Clemson (1 - Zach Pyron; 1 - Zach Gibson) (1 - DJ Uiagalelei; 1 - Cade Klubnik) 15-Play+ Touchdown Drive Nov. 12, 2022 vs. Miami (15) Oct. 31, 2020 by No. 4 Notre Dame (8:38) 90-Yard+ Touchdown Drive Nov. 12, 2022 vs. Miami (99) Nov. 12, 2022 by Miami (93) 1-Play Touchdown Drive Nov. 3, 2018 at North Carolina Sept. 1, 2023 by Louisville (39-34) (0. Searcy 86-yd pass from T. Oliver) (J. Jordan 74-yard rush) (O. Searcy 86-yd pass from 1. Oliver)	2+ Fourth-Down Conversions	Sept. 16, 2023 at No. 17/19 Ole Miss (2)	Nov. 19, 2022 by No. 13/11 North Carolina (2-of-4)
37:00 or higher TOP Sept. 16, 2023 at No. 17/19 Ole Miss (39:17) Sept. 30, 2023 by Bowling Green (42:45) 15 Tackles for Loss Sept. 1, 2007 at Notre Dame (19) None Recorded 10 Sacks Oct. 9, 1993 vs. Maryland (11) None Recorded 5 Players to Score TD Sept. 9, 2023 vs. South Carolina State (6) Sept. 16, 2023 by No. 17/19 Ole Miss (5) 4 Players to Rush for TD Oct. 9, 2020 vs. Louisville (4) Sept. 16, 2023 by No. 17/19 Ole Miss (4) 3 Players to Catch TD Pass Sept. 30, 2023 vs. Bowling Green (4) Nov. 12, 2022 by Miami (3) 2 Players to Throw TD Pass Nov. 12, 2022 vs. Miami Sept. 5, 2022 by No. 4 Clemson (1 - Zach Pyron; 1 - Zach Gibson) (1 - DJ Uiagalelei; 1 - Cade Klubnik) 15-Play+ Touchdown Drive Nov. 12, 2022 vs. Miami (5) Oct. 31, 2020 by No. 4 Notre Dame (8:38) 90-Yard+ Touchdown Drive Nov. 12, 2022 vs. Miami (99) Nov. 12, 2022 by Miami (93) 1-Play Touchdown Drive Nov. 3, 2017 vs. North Carolina (8:54) Oct. 31, 2020 by No. 4 Notre Dame (8:38) 90-Yard+ Touchdown Drive Nov. 3, 2018 at North Carolina Sept. 1, 2023 by Louisville (39-34) (Q. Searcy 86-yd pass from T. Oliver) (J. Jordan 74-yard rush) (J. Jordan 74-yard rush)	4 Fourth-Down Attempts		
10 SacksOct. 9, 1993 vs. Maryland (11)None Recorded5 Players to Score TDSept. 9, 2023 vs. South Carolina State (6)Sept. 16, 2023 by No. 17/19 Ole Miss (5)4 Players to Rush for TDOct. 9, 2020 vs. Louisville (4)Sept. 16, 2023 by No. 17/19 Ole Miss (4)3 Players to Catch TD PassSept. 30, 2023 vs. Bowling Green (4)Nov. 12, 2022 by Miami (3)2 Players to Throw TD PassNov. 12, 2022 vs. MiamiSept. 5, 2022 by No. 4 Clemson(1 - Zach Pyron; 1 - Zach Gibson)(1 - DJ Uiagalelei; 1 - Cade Klubnik)15-Play + Touchdown DriveNov. 12, 2022 vs. Miami (15)Oct. 31, 2020 by No. 4 Notre Dame (15)8-Minute+ Touchdown DriveSept. 30, 2017 vs. North Carolina (8:54)Oct. 31, 2020 by No. 4 Notre Dame (8:38)90-Yard + Touchdown DriveNov. 12, 2022 vs. Miami (99)Nov. 12, 2022 by Miami (93)1-Play Touchdown DriveNov. 3, 2018 at North CarolinaSept. 1, 2023 by Louisville (39-34)(Q. Searcy 86-yd pass from T. Oliver)(J. Jordan 74-yard rush)TD on First Offensive Play of GameSept. 30, 2023 vs. Bowling GreenNov. 19, 2022 by No. 11/13 North Carolina(E. Slngleton 53-yd pass from H. King)(E. Green 80-yd rush)Sept. 14, 2019 by The Citadel (OT) (27-24)Game Won on Final PlayOct. 24, 2015 vs. Florida StateSept. 14, 2019 by The Citadel	37:00 or higher TOP		
5 Players to Score TDSept. 9, 2023 vs. South Carolina State (6)Sept. 16, 2023 by No. 17/19 Ole Miss (5)4 Players to Rush for TDOct. 9, 2020 vs. Louisville (4)Sept. 16, 2023 by No. 17/19 Ole Miss (4)3 Players to Catch TD PassSept. 30, 2023 vs. Bowling Green (4)Nov. 12, 2022 by Miami (3)2 Players to Throw TD PassNov. 12, 2022 vs. MiamiSept. 5, 2022 by No. 4 Clemson(1 - Zach Pyron; 1 - Zach Gibson)(1 - DJ Uiagalelei; 1 - Cade Klubnik)15-Play+ Touchdown DriveNov. 12, 2022 vs. Miami (15)Oct. 31, 2020 by No. 4 Notre Dame (15)8-Minute+ Touchdown DriveSept. 30, 2017 vs. North Carolina (8:54)Oct. 31, 2020 by No. 4 Notre Dame (8:38)90-Yard+ Touchdown DriveNov. 12, 2022 vs. Miami (99)Nov. 12, 2022 by Miami (93)1-Play Touchdown DriveNov. 3, 2018 at North CarolinaSept. 1, 2023 by Louisville (39-34)(Q. Searcy 86-yd pass from T. Oliver)(J. Jordan 74-yard rush)TD on First Offensive Play of GameSept. 30, 2023 vs. Bowling GreenNov. 19, 2022 by No. 11/13 North Carolina(E. Singleton 53-yd pass from H. King)(E. Green 80-yd rush)Won an Overtime GameOct. 8, 2022 vs. Duke (0T) (23-20)Sept. 14, 2019 by The Citadel (0T) (27-24)Game Won on Final PlayOct. 24, 2015 vs. Florida StateSept. 14, 2019 by The Citadel	15 Tackles for Loss	Sept. 1, 2007 at Notre Dame (19)	None Recorded
4 Players to Rush for TDOct. 9, 2020 vs. Louisville (4)Sept. 16, 2023 by No. 17/19 Ole Miss (4)3 Players to Catch TD PassSept. 30, 2023 vs. Bowling Green (4)Nov. 12, 2022 by Miami (3)2 Players to Throw TD PassNov. 12, 2022 vs. MiamiSept. 5, 2022 by No. 4 Clemson(1 - Zach Pyron; 1 - Zach Gibson)(1 - DJ Ulagalelei; 1 - Cade Klubnik)15-Play+ Touchdown DriveNov. 12, 2022 vs. Miami (15)Oct. 31, 2020 by No. 4 Notre Dame (15)8-Minute+ Touchdown DriveSept. 30, 2017 vs. North Carolina (8:54)Oct. 31, 2020 by No. 4 Notre Dame (8:38)90-Yard+ Touchdown DriveNov. 12, 2022 vs. Miami (99)Nov. 12, 2022 by Miami (93)1-Play Touchdown DriveNov. 3, 2018 at North CarolinaSept. 1, 2023 by Louisville (39-34)(0. Searcy 86-yd pass from T. Oliver)(J. Jordan 74-yard rush)TD on First Offensive Play of GameSept. 30, 2023 vs. Bowling GreenNov. 19, 2022 by No. 11/13 North Carolina(E. Slngleton 53-yd pass from H. King)(E. Green 80-yd rush)Won an Overtime GameOct. 8, 2022 vs. Duke (0T) (23-20)Sept. 14, 2019 by The Citadel (0T) (27-24)Game Won on Final PlayOct. 24, 2015 vs. Florida StateSept. 14, 2019 by The Citadel	10 Sacks	Oct. 9, 1993 vs. Maryland (11)	None Recorded
4 Players to Rush for TDOct. 9, 2020 vs. Louisville (4)Sept. 16, 2023 by No. 17/19 Ole Miss (4)3 Players to Catch TD PassSept. 30, 2023 vs. Bowling Green (4)Nov. 12, 2022 by Miami (3)2 Players to Throw TD PassNov. 12, 2022 vs. MiamiSept. 5, 2022 by No. 4 Clemson(1 - Zach Pyron; 1 - Zach Gibson)(1 - DJ Ulagalelei; 1 - Cade Klubnik)15-Play+ Touchdown DriveNov. 12, 2022 vs. Miami (15)Oct. 31, 2020 by No. 4 Notre Dame (15)8-Minute+ Touchdown DriveSept. 30, 2017 vs. North Carolina (8:54)Oct. 31, 2020 by No. 4 Notre Dame (8:38)90-Yard+ Touchdown DriveNov. 12, 2022 vs. Miami (99)Nov. 12, 2022 by Miami (93)1-Play Touchdown DriveNov. 3, 2018 at North CarolinaSept. 1, 2023 by Louisville (39-34)(0. Searcy 86-yd pass from T. Oliver)(J. Jordan 74-yard rush)TD on First Offensive Play of GameSept. 30, 2023 vs. Bowling GreenNov. 19, 2022 by No. 11/13 North Carolina(E. Slngleton 53-yd pass from H. King)(E. Green 80-yd rush)Won an Overtime GameOct. 8, 2022 vs. Duke (0T) (23-20)Sept. 14, 2019 by The Citadel (0T) (27-24)Game Won on Final PlayOct. 24, 2015 vs. Florida StateSept. 14, 2019 by The Citadel	5 Players to Score TD	Sept. 9, 2023 vs. South Carolina State (6)	Sept. 16, 2023 by No. 17/19 Ole Miss (5)
2 Players to Throw TD PassNov. 12, 2022 vs. Miami (1 - Zach Pyron; 1 - Zach Gibson)Sept. 5, 2022 by No. 4 Clemson (1 - DJ Uiagalelei; 1 - Cade Klubnik)15-Play+ Touchdown DriveNov. 12, 2022 vs. Miami (15)Oct. 31, 2020 by No. 4 Notre Dame (15)8-Minute+ Touchdown DriveSept. 30, 2017 vs. North Carolina (8:54)Oct. 31, 2020 by No. 4 Notre Dame (8:38)90-Yard+ Touchdown DriveNov. 12, 2022 vs. Miami (99)Nov. 12, 2022 by Miami (93)1-Play Touchdown DriveNov. 3, 2018 at North Carolina (Q. Searcy 86-yd pass from T. Oliver)Sept. 1, 2023 by Louisville (39-34) (J. Jordan 74-yard rush)TD on First Offensive Play of GameSept. 30, 2023 vs. Bowling Green (E. SIngleton 53-yd pass from H. King)Nov. 19, 2022 by No. 11/13 North Carolina (E. Green 80-yd rush)Won an Overtime GameOct. 8, 2022 vs. Duke (0T) (23-20)Sept. 14, 2019 by The Citadel (0T) (27-24)Game Won on Final PlayOct. 24, 2015 vs. Florida StateSept. 14, 2019 by The Citadel	4 Players to Rush for TD	Oct. 9, 2020 vs. Louisville (4)	Sept. 16, 2023 by No. 17/19 Ole Miss (4)
(1 - Zach Pyron; 1 - Zach Gibson)(1 - DJ Uiagalelei; 1 - Cade Klubnik)15-Play+ Touchdown DriveNov. 12, 2022 vs. Miami (15)Oct. 31, 2020 by No. 4 Notre Dame (15)8-Minute+ Touchdown DriveSept. 30, 2017 vs. North Carolina (8:54)Oct. 31, 2020 by No. 4 Notre Dame (8:38)90-Yard+ Touchdown DriveNov. 12, 2022 vs. Miami (99)Nov. 12, 2022 by Miami (93)1-Play Touchdown DriveNov. 3, 2018 at North CarolinaSept. 1, 2023 by Louisville (39-34)(Q. Searcy 86-yd pass from T. Oliver)(J. Jordan 74-yard rush)TD on First Offensive Play of GameSept. 30, 2023 vs. Bowling GreenNov. 19, 2022 by No. 11/13 North Carolina(E. SIngleton 53-yd pass from H. King)(E. Green 80-yd rush)Won an Overtime GameOct. 8, 2022 vs. Duke (0T) (23-20)Sept. 14, 2019 by The Citadel (0T) (27-24)Game Won on Final PlayOct. 24, 2015 vs. Florida StateSept. 14, 2019 by The Citadel	3 Players to Catch TD Pass	Sept. 30, 2023 vs. Bowling Green (4)	Nov. 12, 2022 by Miami (3)
15-Play+ Touchdown Drive Nov. 12, 2022 vs. Miami (15) Oct. 31, 2020 by No. 4 Notre Dame (15) 8-Minute+ Touchdown Drive Sept. 30, 2017 vs. North Carolina (8:54) Oct. 31, 2020 by No. 4 Notre Dame (8:38) 90-Yard+ Touchdown Drive Nov. 12, 2022 vs. Miami (99) Nov. 12, 2022 by Miami (93) 1-Play Touchdown Drive Nov. 3, 2018 at North Carolina (Q. Searcy 86-yd pass from T. Oliver) Sept. 1, 2023 by Louisville (39-34) (J. Jordan 74-yard rush) TD on First Offensive Play of Game Sept. 30, 2023 vs. Bowling Green (E. SIngleton 53-yd pass from H. King) Nov. 19, 2022 by No. 11/13 North Carolina (E. Green 80-yd rush) Won an Overtime Game Oct. 8, 2022 vs. Duke (OT) (23-20) Sept. 14, 2019 by The Citadel (OT) (27-24) Game Won on Final Play Oct. 24, 2015 vs. Florida State Sept. 14, 2019 by The Citadel	2 Players to Throw TD Pass	Nov. 12, 2022 vs. Miami	Sept. 5, 2022 by No. 4 Clemson
8-Minute+ Touchdown Drive Sept. 30, 2017 vs. North Carolina (8:54) Oct. 31, 2020 by No. 4 Notre Dame (8:38) 90-Yard+ Touchdown Drive Nov. 12, 2022 vs. Miami (99) Nov. 12, 2022 by Miami (93) 1-Play Touchdown Drive Nov. 3, 2018 at North Carolina (Q. Searcy 86-yd pass from T. Oliver) Sept. 1, 2023 by Louisville (39-34) TD on First Offensive Play of Game Sept. 30, 2023 vs. Bowling Green (E. SIngleton 53-yd pass from H. King) Nov. 19, 2022 by No. 11/13 North Carolina (E. Green 80-yd rush) Won an Overtime Game Oct. 8, 2022 vs. Duke (OT) (23-20) Sept. 14, 2019 by The Citadel (OT) (27-24) Game Won on Final Play Oct. 24, 2015 vs. Florida State Sept. 14, 2019 by The Citadel		(1 - Zach Pyron; 1 - Zach Gibson)	(1- DJ Uiagalelei; 1 - Cade Klubnik)
8-Minute+ Touchdown Drive Sept. 30, 2017 vs. North Carolina (8:54) Oct. 31, 2020 by No. 4 Notre Dame (8:38) 90-Yard+ Touchdown Drive Nov. 12, 2022 vs. Miami (99) Nov. 12, 2022 by Miami (93) 1-Play Touchdown Drive Nov. 3, 2018 at North Carolina (Q. Searcy 86-yd pass from T. Oliver) Sept. 1, 2023 by Louisville (39-34) TD on First Offensive Play of Game Sept. 30, 2023 vs. Bowling Green (E. SIngleton 53-yd pass from H. King) Nov. 19, 2022 by No. 11/13 North Carolina (E. Green 80-yd rush) Won an Overtime Game Oct. 8, 2022 vs. Duke (OT) (23-20) Sept. 14, 2019 by The Citadel (OT) (27-24) Game Won on Final Play Oct. 24, 2015 vs. Florida State Sept. 14, 2019 by The Citadel	15-Play+ Touchdown Drive	Nov. 12, 2022 vs. Miami (15)	Oct. 31, 2020 by No. 4 Notre Dame (15)
90-Yard+ Touchdown Drive Nov. 12, 2022 vs. Miami (99) Nov. 12, 2022 by Miami (93) 1-Play Touchdown Drive Nov. 3, 2018 at North Carolina (Q. Searcy 86-yd pass from T. Oliver) Sept. 1, 2023 by Louisville (39-34) (J. Jordan 74-yard rush) TD on First Offensive Play of Game Sept. 30, 2023 vs. Bowling Green (E. Singleton 53-yd pass from H. King) Nov. 19, 2022 by No. 11/13 North Carolina (E. Green 80-yd rush) Won an Overtime Game Oct. 8, 2022 vs. Duke (OT) (23-20) Sept. 14, 2019 by The Citadel (OT) (27-24) Game Won on Final Play Oct. 24, 2015 vs. Florida State Sept. 14, 2019 by The Citadel	8-Minute+ Touchdown Drive	Sept. 30, 2017 vs. North Carolina (8:54)	
(Q. Searcy 86-yd pass from T. Oliver)(J. Jordan 74-yard rush)TD on First Offensive Play of GameSept. 30, 2023 vs. Bowling Green (E. Slngleton 53-yd pass from H. King)Nov. 19, 2022 by No. 11/13 North Carolina (E. Green 80-yd rush)Won an Overtime GameOct. 8, 2022 vs. Duke (OT) (23-20)Sept. 14, 2019 by The Citadel (OT) (27-24)Game Won on Final PlayOct. 24, 2015 vs. Florida StateSept. 14, 2019 by The Citadel	90-Yard+ Touchdown Drive		
TD on First Offensive Play of GameSept. 30, 2023 vs. Bowling Green (E. Slngleton 53-yd pass from H. King)Nov. 19, 2022 by No. 11/13 North Carolina (E. Green 80-yd rush)Won an Overtime GameOct. 8, 2022 vs. Duke (OT) (23-20)Sept. 14, 2019 by The Citadel (OT) (27-24)Game Won on Final PlayOct. 24, 2015 vs. Florida StateSept. 14, 2019 by The Citadel	1-Play Touchdown Drive	Nov. 3, 2018 at North Carolina	Sept. 1, 2023 by Louisville (39-34)
TD on First Offensive Play of GameSept. 30, 2023 vs. Bowling Green (E. Slngleton 53-yd pass from H. King)Nov. 19, 2022 by No. 11/13 North Carolina (E. Green 80-yd rush)Won an Overtime GameOct. 8, 2022 vs. Duke (OT) (23-20)Sept. 14, 2019 by The Citadel (OT) (27-24)Game Won on Final PlayOct. 24, 2015 vs. Florida StateSept. 14, 2019 by The Citadel		(Q. Searcy 86-yd pass from T. Oliver)	
(E. SIngleton 53-yd pass from H. King) (E. Green 80-yd rush) Won an Overtime Game Oct. 8, 2022 vs. Duke (OT) (23-20) Sept. 14, 2019 by The Citadel (OT) (27-24) Game Won on Final Play Oct. 24, 2015 vs. Florida State Sept. 14, 2019 by The Citadel	TD on First Offensive Play of Game		
Won an Overtime GameOct. 8, 2022 vs. Duke (OT) (23-20)Sept. 14, 2019 by The Citadel (OT) (27-24)Game Won on Final PlayOct. 24, 2015 vs. Florida StateSept. 14, 2019 by The Citadel	•		
Game Won on Final PlayOct. 24, 2015 vs. Florida StateSept. 14, 2019 by The Citadel	Won an Overtime Game		
	Game Won on Final Play		
	- •	(Lance Austin 78-yard missed FG return)	(37-yard FG in overtime)

BOTH TEAMS COMBINED

90 Points	Oct. 5, 2018 at Louisville (97) (66-31)	6 Field Goals	Nov. 17, 2018 vs. Virginia (OT) (6)
100+ Rushing Attempts	Oct. 9, 2021 at Duke (101)	5 Fumbles Lost	Sept. 23, 2017 vs. Pittsburgh (5)
20 (or fewer) Points	Nov. 28, 2015 vs. Georgia (20) (13-7)	4 Field Goals Missed	Oct. 20, 2012 vs. Boston College (4)
60 (or fewer) Rushing Att.	Sept. 9, 2006 vs. Samford (51)	10 Turnovers	Nov. 17, 1990 at Wake Forest (10)
10 (or fewer) Points	Nov. 11, 2006 at North Carolina (7) (7-0)	8 Field Goals Att.	Nov. 17, 2007 vs. North Carolina (8)
700+ Yards Passing	Oct. 2, 2021 by Pitt (758)	0 Turnovers	Sept. 16, 2023 at Ole Miss
50 Points in a Half	Oct. 2, 2021 by Pitt (56)	50 First Downs	Oct. 28, 2023 vs. No. 17 North Carolina (54)
150 (or fewer) Passing Yds.	Nov. 3, 2012 at Maryland (146)	20 Penalties	Oct. 29, 2022 at Florida State (22)
0 Points in a Half	Nov. 11, 2006 at North Carolina (2nd)	25 (or fewer) First Downs	Oct. 18, 2008 at Clemson (24) (12-12)
50 Pass Completions	Oct. 23, 2021 at Virginia (56)	5 (or fewer) Penalties	Sept. 16, 2023 at No. 17/19 Ole Miss (5)
30 Points in a Quarter	Oct. 28, 2023 vs. No. 17 North Carolina (38/2nd)	1,000+ Yards Total Offense	Oct. 28, 2023 vs. No. 17 North Carolina (1,212)
20 (or fewer) Completions	Sept. 14, 2019 vs. The Citadel (8)	200 Penalty Yards	Oct. 29, 2022 at Florida State (211)
10+ Touchdowns	Oct. 28, 2023 vs. No. 17 North Carolina (12)	500 Yds (or fewer) Total Off.	Oct. 22, 2011 at Miami (473)
90 Pass Attempts	Oct. 26, 2002 vs. Virginia (101)	25 (or fewer) Penalty Yards	Oct. 22, 2011 at Miami (15)
0 Touchdowns	Dec. 2, 2006 vs. Wake Forest	160+ Offensive Plays	Sept. 19, 2020 vs. No. 14 UCF (173)
30 (or fewer) Pass Att.	Sept. 14, 2019 vs. The Citadel (17)	15+ Punts	Oct. 20, 2020 vs. Virginia (16)
5 Touchdowns in a Quarter	Oct. 28, 2023 vs. No. 17 North Carolina (5/2nd)	120 (or fewer) Off. Plays	Nov. 16, 2019 vs. Virginia Tech (117)
5 Passes Intercepted	Nov. 1, 2007 vs. Virginia Tech (5)	0 Punts	Dec. 5, 2009 vs. Clemson
8 Touchdowns in a Half	Oct. 2, 2021 by Pitt (8/1st)	600+ Yards Rushing	Oct. 28, 2023 vs. No. 17 North Carolina (615)
10 Fumbles	Oct. 13, 2018 vs. Duke (10)	10 Sacks	Nov. 10, 2007 at Duke (10)
		150 (or fewer) Rushing Yds.	Nov. 19, 2005 at Miami (150)

C	<mark>ر</mark>

THE LAST TIME IT HAPPENED		
INDIVIDUAL		
	GEORGIA TECH	OPPONENT
30+ Rushing Attempts	Oct. 25, 2018 at Virginia Tech, Tobias Oliver (40)	Nov. 6, 2021 by Miami (Fla.), Jaylan Knighton (32)
150-199 Yards Rushing	Oct. 28, 2023 vs. No. 17 North Carolina, Dontae Smith (178)	Oct. 28, 2023 by No. 17 North Carolina, Omarion Hampton (153)
200+ Yards Rushing	Oct. 25, 2018 at Virginia Tech, Tobias Oliver (215)	Aug. 29, 2019 by No. 1 Clemson, Travis Etienne (205)
50+ Pass Attempts	Oct. 6, 2005 vs. NC State, Reggie Ball (53)	Oct. 5, 2019 by North Carolina, Sam Howell (51)
40+ Pass Attempts	Sept. 16, 2023 vs. No. 17/19 Ole Miss, Haynes King (41)	Oct. 1, 2022 by No. 24 Pitt, Kedon Slovis (45)
25+ Pass Completions	Oct. 23, 2021 at Virginia, Jeff Sims (27)	Oct. 1, 2022 by No. 24 Pitt, Kedon Slovis (26)
Threw 3 Interceptions	Oct. 21, 2023 vs. Boston College, Haynes King (3)	Oct. 7, 2023 by No. 17 Miami (Fla.), Tyler Van Dyke (3)
300-399 Yards Passing	Sept. 30, 2023 vs. Bowling Green, Haynes King (348)	Oct. 28, 2023 by No. 17 North Carolina, Drake Maye (310)
400+ Yards Passing	Nov. 10, 2001 at Virginia, George Godsey (486)	Oct. 17, 2020 by No. 1 Clemson, Trevor Lawrence (404)
Rushed & Passed for 100+ Yds.	Oct. 21, 2023 vs. Boston College, Haynes King (150/204)	Oct. 21, 2023 vs. Boston College, Haynes King (128/255)
Rushed & Received for 100+ Yds.	Nov. 14, 2013 at Clemson	Oct. 30, 1997 by North Carolina
300-399 Yards Total Offense	Robert Godhigh (126/203) Oct. 28, 2023 vs. No. 17 North Carolina, Haynes King (377)	J. Linton (138/137) Oct. 21, 2023 by Boston College, Thomas Castellanos (383)
400+ Yards Total Offense	Oct. 29, 2023 vs. No. 17 Notifi Carolina, Haynes King (377) Oct. 29, 2016 vs. Duke, Justin Thomas (459)	Oct. 6, 2012 by Clemson, Tajh Boyd (460)
10+ Receptions	Oct. 7, 2006 vs. Maryland, Calvin Johnson (10)	Oct. 7, 2023 by No. 17 Miami (Fla.), Xavier Restrepo (12)
100-199 Yards Receiving	Oct. 28, 2023 vs. No. 17 North Carolina, Eric Singleton Jr. (117)	Oct. 7, 2023 by No. 17 Miami (Fla.), Xavier Restrepo (12)
200+ Yards Receiving	Oct. 4, 2008 vs. Duke, Demaryius Thomas (230)	Nov. 6, 2021 by Miami (Fla.), Charleston Rambo (210)
4+ Touchdowns Scored	Sept. 4, 2017 vs. No. 25/24 Tennessee (20T)	Sept. 4, 2017 by No. 25/24 Tennessee (20T)
	TaQuon Marshall (5)	John Kelly (4)
3+ Touchdowns Rushing	Sept. 10, 2022 vs. Western Carolina	Nov. 13, 2021 by Boston College
······································	Dontae Smith (3)	Phil Jurkovec (3)
3+ Touchdowns Receiving	Sept. 11, 2004 vs. Clemson, Calvin Johnson (3)	Nov. 29, 2008 by Georgia, Mohamed Massaquoi (3)
4+ Touchdowns Passing	Oct. 28, 2023 vs. No. 17 North Carolina, Haynes King (4)	Nov. 27, 2021 by No. 1 Georgia, Stetson Bennett (4)
Rushing & Receiving TDs	Oct. 24, 2020 at Boston College, Ahmarean Brown (1/1)	Oct. 14, 2017 by No. 11/10 Miami, Travis Homer (1/1)
Rushing & Passing TDs	Oct. 21, 2023 vs. Boston College, Haynes King (1/1)	Nov. 16, 2019 by Virginia Tech, Hendon Hooker (1/2)
Passing & Receiving TDs	Nov. 17, 2007 vs. North Carolina	Nov. 18, 2017 by Duke
	Taylor Bennett (1/1)	Shaun Wilson (1/2)
3 Field Goals	Sept. 23, 2023 at Wake Forest	Sept. 1, 2023 by Louisville
	Aidan Birr (3-of-3)	Brock Travelstead (4-of-4)
4+ Field Goals	Oct. 1, 2022 at No. 24 Pitt	Sept. 1, 2023 by Louisville
	Gavin Stewart (4-of-4)	Brock Travelstead (4-of-4)
5 Field Goal Attempts	Sept. 1, 2007 vs. Notre Dame	Oct. 30, 2021 by Virginia Tech
Made a 50-yard Field Goal	Travis Bell (5) Dec. 31, 2016 vs. Kentucky, Harrison Butker (52)	John Parker Romo (5) Nov. 26, 2022 by No. 1 Georgia, Jack Podlesny (50)
Attempted a 60-yard Field Goal	Sept. 4, 2021 vs. Northern Illinois	Nov. 17, 2007 by North Carolina
	Gavin Stewart (60/miss)	Connor Barth (63/miss)
10+ Punts	Oct. 20, 2022 vs. Virginia, David Shanahan (10)	None recorded
60-69 yard Punt		Nov. 19, 2022 by No. 13/11 North Carolina, Ben Kiernan (60)
70-yard+ Punt	Oct. 9, 2021 at Duke	Sept. 4, 2017 by No. 25/24 Tennessee (20T)
-	David Shanahan (71)	Trevor Daniel (70)
100+ Punt Return Yards	Aug. 31, 2002 vs. Vanderbilt, Kelley Rhino (110)	None recorded
70-89 yard Punt Return	Sept. 10, 2009 vs. Clemson	Sept. 23, 2017 by Pittsburgh
	Jerrard Tarrant (85 TD)	Quadree Henderson (80 TD)
Punt Return for a Touchdown	Sept. 10, 2009 vs. Clemson, Jerrard Tarrant	Nov. 5, 2022 by Virginia Tech, Tucker Holloway
90-yard+ Kickoff Return	Nov. 24, 2018 at No. 5 Georgia	Sept. 8, 2018 by USF
	Juanyeh Thomas (100 TD)	Terrence Horne (98 TD, 97 TD)
Kickoff Return for a Touchdown	Nov. 13, 2021 vs. Boston College	Sept. 8, 2018 by USF
70 ments laster and an Det	Jahmyr Gibbs (98 TD)	Terrence Horne (98 TD, 97 TD)
70-yard+ Interception Return	Aug. 31, 2013 vs. Elon, Tyler Marcordes (95)	Nov. 12, 2022 by Miami, Kamren Kinchens (99)
15+ Tackles	Nov. 5, 2022 at Virginia Tech, Charlie Thomas (16) Sept. 23, 2023 at Wake Forest, Kyle Kennard (4.0)	Oct. 13, 2018 by Duke, Joe Giles-Harris (15)
3.0+ Sacks 2+ Interceptions	Sept. 23, 2023 at Wake Forest, Kyle Kennard (4.0) Sept. 11, 2021 vs. Kennesaw State, Charlie Thomas (2)	Oct. 12, 2019 by Duke, Victor Dimukeje (3.0) Oct. 21, 2023 by Boston College, Elijah Jones (2)
2+ Interceptions 2+ Fumble Recoveries	Oct. 5, 2018 at Louisville, Charlie Thomas (2)	Nov. 21, 2019 by NC State, Larrell Murchison (2)
2+ Forced Fumbles	Sept. 11, 2021 vs. Kennesaw State, Jordan Domineck (2)	Nov. 20, 2021 by No. 6 Notre Dame, Isaiah Foskey (2)
- · · · · · · · · · · · · · · · · · · ·	oopt. 11, 2021 vo. Normoodw olate, oordan Domineth (2)	100. 20, 2021 by 10. 0 1000 Dalle, Balall 1 Ushey (2)

TWO PLAYERS

	GEORGIA TECH	OPPONENT
2 100-yard Rushers	Nov. 28, 2020 vs. Duke	Oct. 21, 2023 by Boston College
	Jeff Sims (108) and Jordan Mason (105)	Kye Robichaux (165) and Thomas Castellanos (128)
2 100-yard Receivers	Sept. 10, 2005 vs. North Carolina	Oct. 2, 2021 by Pitt
	Damarius Bilbo (131) and Calvin Johnson (114)	Jordan Addison (117) and Taysir mack (121)
100-yard Rusher & Receiver	Sept. 8, 2018	Oct. 29, 2022 by Florida State
	TaQuon Marshall (113) and Clinton Lynch (111)	Trey Benson (111) and Johnny Wilson (111)
250 Comb. Yards Rushing	Oct. 28, 2023 vs. No. 17 North Carolina	Oct. 21, 2023 by Boston College
	Dontae Smith and Haynes King (268) / Jamal Haynes (258)	Kye Robichaux and Thomas Castellanos (290)
250 Comb. Yards Receiving	Jan. 1, 2007 vs. West Virginia	Oct. 23, 2021 by Virginia
	Calvin Johnson and James Johnson (254)	Dontayvion Wicks and Keytaon Thompson (257)
20 Comb. Receptions	Nov. 10, 2001 at Virginia	Oct. 26, 2013 by Virginia
	Will Glover and Kerry Watkins (21)	Darius Jennings and Tim Smith (23)

2023 GEORGIA TECH FOOTBALL GAME NOTES

GAME 9 AT VIRGINIA • SATURDAY, NOVEMBER 4



TEAM STATISTICS

	UL	GT
First Downs	21	
Rushes-Yards	34-227	38-175
Passing Yards	247	
Pass Comp-Att-Int	18-31-1	19-32-1
Total Offense	474	
Fumbles-Lost	1-0	
Penalties-Yards	7-59	
Punts-Yards (Avg./Net)	4-185 (46.2/40.2)	4-172 (43.0/41.5)
Kickoffs-Yards (Avg./Net)	9-573 (63.7/41.7)	5-321 (64.2/39.6)
Punt Returns (NoYdsTD)		
Kickoff Returns (NoYdsTD)	1-23-0	
Interceptions (NoYdsTD)	1-(-1)-0	
Fumble Returns (NoYdsTD)	0-0-0	
Time of Possession	29:54	30:06
Third-Down Conversions	1-of-11	6-of-13
Fourth-Down Conversions	1-of-1	0-of-1
Red-Zone Scores-Chances		
Sacks By (NoYds.)	1-10	0-0
Field Goals	4-4	0-2
Points Off Turnovers	3	0

INDIVIDUAL STATISTICS

RUSHING: UL — Jordan, Jawhar 7-96; Plummer, Jack 9-51; Turner, Maurice 7-30; Guerendo, Isaac 6-27; Calloway, Jimmy 2-14; Huggins-Bruce, A 1-11; TEAM 2-(-2).

GT — Haynes King 10-53; Trey Cooley 9-52; Haynes, J. 11-51; Smith, Don. 7-18; Dickens, Evan 1-1. **PASSING:** UL — Plummer, Jack 18-31-1 247.

GT — Haynes King 19-32-1 313.

RECEIVING: UL — Thrash, Jamari 7-88; Coleman Jr., Kev 3-66; Huggins-Bruce, A 3-18; Bell, Chris 2-40; Calloway, Jimmy 1-16; Guerendo, Isaac 1-13; Jordan, Jawhar 1-6.

GT — Rutherford, M. 5-85; Haynes, J. 4-56; Chase Lane 3-69; Reed Jr., E. 2-34; Leary, Christian 2-27; Abdul Janneh 1-33; Benson, L. 1-7; Brett Seither 1-2.

INTERCEPTIONS: UL — King. GT — None. FUMBLE RECOVERIES: UL — Puryear. GT — Powell-Lee.

FORCED FUMBLES: UL — Tell. GT — K. Johnson. TACKLES FOR LOSS: UL — Tell 1.0-10; Watts 1.0-1.

GT — None.

SACKS: UL — Tell 1.0-10.

GT — None..



Ullinu	3010								
		1	2	3	4	F			
th Carolina	a St.	0	6	7	0	13			
rgia Tech		14	14	17	3	48			
12:28	GT	Haynes, J.	4 yd ru	n (Stewa	art, G. k	ick), 4-1	5 1:38		SCST 0 - GT 7
8:22	GT	Dominick	Blaylock	k 3 [°] yd pa	ass fron	n (Stewa	t, G. kick), '	7-60 2:28	SCST 0 - GT 14
8:30	GT	Eric Single	ton, Jr.	40 yd p	ass fror	n (Stewa	rt, G. kick),	5-62 2:16	SCST 0 - GT 21
0:34	SCST	Fields, Kac	/1ydr	un (Zimr	nermar	ı,Gavyn k	tick failed),	8-70 2:04	SCST 6 - GT 21
0:16	GT	Brett Seith	er 8 yd	pass fro	om (Stev	wart, G. k	ick), 2-75	D:18	SCST 6 - GT 28
14:42	GT	Trey Coole	y 55 yo	l pass fr	om (Biri	r,Aidan ki	ck), 1-55 ():11	SCST 6 - GT 35
11:39	SCST	Washingto	n,Andr	1 yd run	ı (Zimm	erman,G	avyn kick),	6-75 3:03	SCST 13 - GT 35
9:22	GT	Birr,Aidan	30 yd f	eld goal	, 7-55	2:11			SCST 13 - GT 38
0:05	GT	Trey Coole	y 15 yo	l run (Bii	r, Aidan	kick), 9-	74 2:56		SCST 13 - GT 45
9:33	GT	Birr,Aidan 42 yd field goal, 8-35 3:42					SCST 13 - GT 48		
	th Carolina rgia Tech 12:28 8:22 8:30 0:34 0:16 14:42 11:39 9:22 0:05	th Carolina St. rigia Tech 8:22 GT 8:30 GT 0:34 SCST 0:16 GT 14:42 GT 11:39 SCST 9:22 GT 0:05 GT	It th Carolina St. 0 rgla Tech 14 12:28 GT Haynes, J. 8:22 GT Dominick I 8:30 GT Eric Single 0:34 SCST Fields, Kao; 0:16 GT Brett Seith 14:42 GT Trey Coole 11:39 SCST Washingto 9:22 GT Btr./Iddan 0:05 GT Trey Coole	1 2 th Carolina St. 0 6 rgla Tech 14 14 12:28 GT Haynes, J. 4 yd ru 8:22 GT Dominick Blaylock 8:30 GT Eric Singleton, Jr. 0:34 SCST Fields, Kacy 1 yd r 0:16 GT Brett Seither 8 yd 14:42 GT Trey Cooley 55 yc 11:39 SCST Washington, Andr 9:22 GT Birr, Aidan 30 yd f 0:05 GT Trey Cooley 15 yc	th Carolina St. 0 6 7 rgla Tech 14 14 17 12:28 GT Haynes, J. 4 yd run (Stewa 8:22 GT Dominick Blaylock 3 yd pa 8:30 GT Eric Singleton, Jr. 40 yd p 0:34 SCST Fields,Kacy 1 yd run (Zimr 0:16 GT Trey Cooley 55 yd pass fr 14:29 GT Trey Cooley 55 yd pass fr 11:39 SCST Washington,Andr 1 yd run 9:22 GT Birr,Aidan 30 yd field goal 0:05 GT Trey Cooley 15 yd run (Bir	1 2 3 4 th Carolina St. 0 6 7 0 rgla Tech 14 14 17 3 12:28 GT Haynes, J. 4 yd run (Stewart, G. k 8:22 GT Dominick Blaylock 3 yd pass from 8:20 GT Dominick Blaylock 3 yd pass from 6:30 GT Eric Singleton, Jr. 40 yd pass from 0:34 SCST Fields,Kacy 1 yd run (Zimmermar 0:16 GT Brett Seither 8 yd pass from (Ster 14:42 GT Trey Cooley 55 yd pass from (Bir 11:39 SCST Washington,Andr 1 yd run (Zimm 9:22 GT Birn,Aidan 30 yd field goal, 7-55 0:05 GT Trey Cooley 15 yd run (Birr,Aidan	1 2 3 4 F th Carolina St. 0 6 7 0 13 rgla Tech 14 14 17 3 48 12:28 GT Haynes, J. 4 yd run (Stewart, G. kick), 4-1 8:22 GT Dominick Blaylock 3 yd pass from (Stewart, 8:30) GT Eric Singleton, Jr. 40 yd pass from (Stewart, 0:4) 0:34 SCST Fields,Kacy 1 yd run (Zimmerman,Gavyn k 0:16 GT Brett Seither 8 yd pass from (Stewart, 6:4) 14:42 GT Trey Cooley 55 yd pass from (Birr,Aidan ki 11:39 SCST Washington,Andr 1 yd run (Zimmerman,G 9:22 GT Birr,Aidan 30 yd field goal, 7-55 2:11 0:05 GT Trey Cooley 15 yd run (Birr,Aidan kick), 9-	1 2 3 4 F th Carolina St. 0 6 7 0 13 rgia Tech 14 14 17 3 48 12:28 GT Haynes, J. 4 yd run (Stewart, G. kick), 4-15 1:38 8:22 GT Dominick Blaylock 3 yd pass from (Stewart, G. kick), 8:30 GT Eric Singleton, Jr. 40 yd pass from (Stewart, G. kick), 0:34 SCST Fields, Kacy 1 yd run (Zimmerman, Gavyn kick failed), 0:16 GT Brett Seither 8 yd pass from (Stewart, G. kick), 2-75 14:42 GT Trey Cooley 55 yd pass from (Birr,Aidan Kck), 1-55 C 11:39 SCST Washington, Andr 1 yd run (Zimmerman, Gavyn kick), 9:22 GT Birr,Aidan 30 yd field goal, 7-55 2:11 0:05 GT Trey Cooley 15 yd run (Birr,Aidan kick), 9-74 2:56	1 2 3 4 F th Carolina St. 0 6 7 0 13 rgia Tech 14 14 17 3 48 12:28 GT Haynes, J. 4 yd run (Stewart, G. kick), 4-15 1:38 8:22 GT Dominick Blaylock 3 yd pass from (Stewart, G. kick), 7-60 2:28 8:30 GT Eric Singleton, Jr. 40 yd pass from (Stewart, G. kick), 5-62 2:16 0:34 SCST Fields,Kacy 1 yd run (Zimmerman,Gavyn kick failed), 8-70 2:04 0:16 GT Brett Seither 8 yd pass from (Stewart, G. kick), 2-75 0:18 14:42 GT Trey Cooley 5 yd pass from (Birr,Aidan kick), 1-55 0:11 11:39 SCST Washington,Andr 1 yd run (Zimmerman,Gavyn kick), 6-75 3:03 9:22 GT Birr,Aidan 30 yd field gaal, 7-55 2:11 0:05 GT Trey Cooley 15 yd run (Birr,Aidan kick), 9-74 2:56

TEAM STATISTICS

	SCST	GT
First Downs	14	28
Rushes-Yards	42-196	33-268
Passing Yards	95	310
Pass Comp-Att-Int	10-19-1	24-34-1
otal Offense		
umbles-Lost	2-1	1-1
Penalties-Yards	6-29	3-45
Punts-Yards (Avg./Net)	6-215 (35.8/25.8)	0-0 (0/0)
(ickoffs-Yards (Ävg./Net)	3-158 (52.7/26.0)	9-585 (65.0/40.0)
Punt Returns (NoYdsTD)	0-0-0	4-60-0
(ickoff Returns (NoYdsTD)	0-0-0	2-55-0
nterceptions (NoYdsTD)	1-0-0	1-12-0
umble Returns (NoYdsTD)	0-0-0	0-0-0
ime of Possession	31:33	28:27
hird-Down Conversions	7-of-15	6-of-10
ourth-Down Conversions	O-of-1	1-of-1
Red-Zone Scores-Chances	2-2	5-6
Sacks By (NoYds.)	1-2	0-0
ield Goals	0-0	2-3
Points Off Turnovers	0	14

INDIVIDUAL STATISTICS

RUSHING: SCST — Howell, Jawarn 6-64; Washington, Andr 12-54; Shaw, Josh 7-32; Fields, Kacy 9-23; Smith, Tyler J. 4-18; Fields, Jr., Cor 3-6; TEAM 1-(-1).

GT — Haynes, J. 9-113; Trey Cooley 10-93; Smith, Don. 5-32; Dickens, Evan 6-29; Pyron, Zach 1-4; Haynes King 1-0; Christian Leary 1-(-3)

PASSING: SCST — Fields, Jr., Cor 9-15-1-91; Washington, Andr 0-2-0-0; Franklin II, Pro 1-2-0-4. GT — Haynes King 21-29-0-290; Pyron, Zach 3-5-1-20.

RECEIVING: SCST — Toney, Keshawn 4-29; Bailey, Richard 3-40; Smith, Jordan 2-22; Burgess, Shamont 1-4. GT — Rutherford, M. 5-60; Dominick Blaylock 4-46; Eric Singleton, Jr. 3-69; Chase Lane 3-36; Christian Leary 3-27; Trey Cooley 2-61; Haynes, J. 2-2; Brett Seither 1-8; Smith, Don. 1-1. INTERCEPTIONS: SCST— Green, Jr.

GT — Kennard

FUMBLE RECOVERIES: SCST — Evans.

GT — Kennard.

FORCED FUMBLES: SCST — None.

GT — Kennard.

TACKLES FOR LOSS: SCST — Austin 1.0-3; Burroughs 1.0-3; Kirskey 1.0-3; Doe 1.0-1; Godbolt 1.0-1; Brunson 1.0-1; Barber 0.5-1; Smith 0.5-0.


GT — Harris 1.0-4; Moala 1.0-2; Lockett 0.5-1; Kennard 0.5-0.

SACKS: SCST - None.

GT — None..

2023 GEORGIA TECH FOOTBALL GAME NOTES

GAME 9 AT VIRGINIA • SATURDAY, NOVEMBER 4



TEAM STATISTICS

	GT	ОМ
First Downs	26	19
Rushes-Yards	47-167	37-299
Passing Yards	307	251
Pass Comp-Att-Int	28-42-0	10-19-0
Total Offense		
Fumbles-Lost	1-0	0-0
Penalties-Yards	0-0	5-40
Punts-Yards (Avg./Net)	2-78 (39.0/39.0)	1-41 (41.0/41.0)
Kickoffs-Yards (Avg./Net)	4-254 (63.5/39.2)	9-563 (62.6/39.2)
Punt Returns (NoYdsTD)	0-0-0	0-0-0
Kickoff Returns (NoYdsTD)	1-16-0	. 2-47-0
Interceptions (NoYdsTD)	0-0-0	0-0-0
Fumble Returns (NoYdsTD)	0-0-0	0-0-0
Time of Possession	39:17	. 20:43
Third-Down Conversions	11-of-20	. 5-of-10
Fourth-Down Conversions	2-of-5	1-of-2
Red-Zone Scores-Chances	4-5	3-4
Sacks By (NoYds.)	1-1	2-5
Field Goals	1-2	. 2-3
Points Off Turnovers	0	0

INDIVIDUAL STATISTICS

RUSHING: GT — Haynes, J. 19-72; Trey Cooley 13-51; Haynes King 14-42; Dickens, Evan 1-2. OM — Dart, Jaxson 14-136; Judkins, Quinsho 13-78; Bentley IV, Ulys 6-61; Jones, Matt 1-36; Wade, Dayton 2-15; Sanders, Spencer 1-14.

PASSING: GT - Haynes King 28-41-0 307; Boyd, A. 0-1-0 0.

OM — Dart, Jaxson 10-18-0-251; Team 0-1-0 0.

RECEIVING: GT — Eric Singleton, Jr. 5-97; Christian Leary 5-64; Dominick Blaylock 4-31; Trey Cooley 4-8; Haynes, J. 3-28; Dylan Leonard 2-27; Rutherford, M. 2-17; Brett Seither 1-16; Boyd, A. 1-14; Dickens, Evan 1-5.

OM — Watkins, Jordan 4-119; Wade, Dayton 3-86; Judkins, Quinsho 2-27; Williams, Ayden 1-19. INTERCEPTIONS: GT — None.

OM — None.

FUMBLE RECOVERIES: GT --- None.

OM — None. FORCED FUMBLES: GT — None.

OM - None.

TACKLES FOR LOSS: GT - Moala 1.0-2; Kelly 1.0-1; Douse 1.0-1.

OM — Washington 2.0-11; Saunders Jr. 1.0-4; Prince 1.0-2; Ukwu 1.0-2; Young 1.0-2; COleman 0.5-2; Jean-Baptiste 0.5-1.

SACKS: GT — Kelly 1.0-1.

OM — Ukwu 1.0-2; Coleman 0.5-2; Jean Baptiste 0.5-1.



Game 4 • Sept. 23, 2023 • Winston-Salem, N.C. • Allegacy Stadium (32,528)

2 3 4 F

SCORING SUMMARY

		gia Tech e Forest		7 3	13 0	0 6	10 7	30 16			
	1st	7:24	WF	Dennis,Ma	tthew 2	5 yd fie	ld goal,	14-726	:29		GT 0 - WF 3
l		4:49	GT	Eric Single	ton, Jr. 3	31 yd p	ass from	n Haynes	King (Birr,Aidan	kick) 6-75 2:3	35, GT 7 - WF 3
	2nd	8:04	GT	Abdul Jani	neh 33 j	yd pass	from H	aynes Kir	ng (Birr,Aidan kic	k), 7-83 3:09	GT 14 - WF 3
l		3:07	GT	Birr, Aidan	25 yd fi	eld goa	l, 4-2 0	:54			GT 17 - WF 3
l		0:10	GT	Birr, Aidan	48 yd fi	eld goal	, 5-7 2	:21			GT 20 - WF 3
	3rd	10:26	WF	Claiborne, I	Demon 1	7 yď rur	n (Denn	is,Matthe	w kick failed), 12	2-75 4:34	GT 20 - WF 9
l	4th	10:47	GT	Birr, Aidan	27 yd fi	eld goal	, 7-22	3:54			GT 23 - WF 9
l		5:26	WF	Grimes, Wes	ley 16 yo	d pass fr	om Griffi	s,Mitch (D	ennis,Matthew kick	(), 11-75 5:21	GT 23 - WF 16
		1:25	GT	Haynes, J.	26 yd r	un (Birr	Aidan k	ick), 4-6	8 0:53		GT 30 - WF 16
L											

TEAM STATISTICS

	GT	WF
First Downs		
Rushes-Yards	32-158	52-224
Passing Yards	222	162
Pass Comp-Att-Int	16-27-1	16-30-3
Total Offense	380	386
Fumbles-Lost	0-0	4-2
Penalties-Yards	14-142	2-64
Punts-Yards (Avg./Net)	4-185 (46.2/42.0)	2-64 (32.0/32.0)
Kickoffs-Yards (Avg./Net)	7-451 (64.4/41.7)	4-259 (64.8/42.8)
Punt Returns (NoYdsTD)	0-0-0	1-(-3)-0
Kickoff Returns (NoYdsTD)	2-38-0	2-44-0
Interceptions (NoYdsTD)		
Fumble Returns (NoYdsTD)	1-6-0	0-0-0
Time of Possession		
Third-Down Conversions	7-of-15	7-of-14
Fourth-Down Conversions	0-of-1	1-of-3
Red-Zone Scores-Chances		
Sacks By (NoYds.)	8-36	0-0
Field Goals	2-2	1-3
Points Off Turnovers	10	0

INDIVIDUAL STATISTICS

RUSHING: GT — Haynes, J. 18-95; Haynes King 6-53; Trey Cooley 7-12; TEAM 1-(-2). WF — Ellison,Justice 18-137; Griffis,Mitch 20-44; Claiborne,Demon 13-42; Carney,Tate 1-2.

PASSING: GT — Haynes King 16-27-1 222

WF — Griffis,Mitch 16-30-3 162

RECEIVING: GT — Eric Singleton, Jr. 4-50; Abdul Janneh 2-47; Haynes, J. 2-13; Dominick Blaylock 2-11; Trey Cooley 2-8; Benson, L. 1-38; Boyd, A. 1-31; Christian Leary 1-14; Dylan Leonard 1-10. WF — Morin, Taylor 6-63; Banks, Jahmal 6-53; Grimes, Wesley 2-27; Williams, Ke'Sha 1-11; Ellison, Justice 1-8.

INTERCEPTIONS: GT - J. King (2); K. Johnson.

WF — D. Jones

FUMBLE RECOVERIES: GT — Biggers; Alexander. WF — None.

FORCED FUMBLES: GT — Kennard; White, Jr.; Wallace.

WF — None.

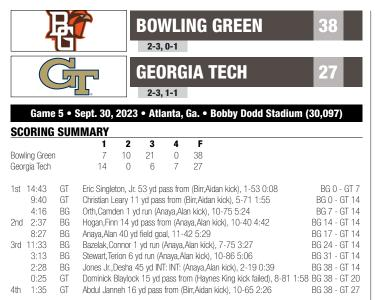
TACKLES FOR LOSS: GT — Kennard 4.0-17; White, Jr. 1.5-5; Moala 1.0-8; Wallace 1.0-5; Biggers 1.0-3; Scott 0.5-2; Moore 0.5-1; Lockett 0.5-1.

WF — Pointer 1.5-3; Ganious 1.0-2; Slocum 1.0-2; Davis 0.5-1; Hazen 0.5-1; Garnes 0.5-1.
SACKS: GT — Kennard 4.0-17; White, Jr. 1.5-5; Moala 1.0-8; Wallace 1.0-5; Biggers 0.5-1.

WF — None.



GAME 9 AT VIRGINIA • SATURDAY NOVEMBER 4



TEAM STATISTICS

	BG	GT
First Downs		
Rushes-Yards		
Passing Yards		
Pass Comp-Att-Int		
Total Offense		
Fumbles-Lost	0-0	
Penalties-Yards	10-113	
Punts-Yards (Avg./Net)		
Kickoffs-Yards (Avg./Net)		
Punt Returns (NoYdsTD)	1-15-0	
Kickoff Returns (NoYdsTD)	2-45-1	6-142-0
Interceptions (NoYdsTD)		0-0-0
Fumble Returns (NoYdsTD)		
Time of Possession	42:45	17:15
Third-Down Conversions	10-of-17	
Fourth-Down Conversions	1-of-2	1-of-3
Red-Zone Scores-Chances	5-5	
Sacks By (NoYds.)	3-25	
Field Goals	1-1	
Points Off Turnovers	14	0

INDIVIDUAL STATISTICS

RUSHING: BG — Stewart, Terion 26-138; Keith, Ta'ron 4-20; Orth, Camden 4-14; Patterson, Jaiso 2-7; Ibrahim, Abdul-F 1-1; Bazelak, Connor 4-minus 1; TEAM 4-(-4).

GT ---- Haynes, J. 8-45; Haynes King 10-28; Trey Cooley 2-3; TEAM 1-(-7).

PASSING: BG — Bazelak, Connor 21-32-0 263; Orth, Camden 0-1-0 0.

GT ---- Haynes King 23-37-2 348

RECEIVING: BG - Hogan, Finn 6-102; Keith, Ta'ron 4-45; Osborne, Austin 4-34; Ibrahim, Abdul-F 2-25; Hiliare, Odieu 2-20; Bench, Andrew 2-10; Stewart, Terion 1-27.

GT — Rutherford, M. 7-131; Dominick Blaylock 6-67; Eric Singleton, Jr. 4-85; Abdul Janneh 1-16; Smith, Don. 1-15; Dylan Leonard 1-15; Haynes, J. 1-13; Christian Leary 1-11; Trey Cooley 1-minus 5.

INTERCEPTIONS: BG - Jones, Jr.; Oladokun. GT --- None

FUMBLE RECOVERIES: BG- Hogan. GT — None

FORCED FUMBLES: BG --- None.

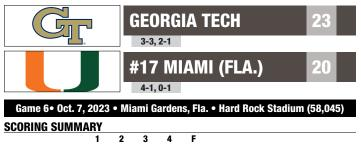
GT ---- None

TACKLES FOR LOSS: BG — Anders 2.0-4; Davis 1.0-18; Oladokun 1.0-5; Wilson 1.0-3.

GT — Kelly 1.5-7; Biggers 1.5-6; Harris 1.0-8; Kennard 1.0-4; Moala 1.0-2; Daniels 1.0-2; Lockett 0.5-1; Robinson 0.5-1.

SACKS: BG - Davis 1.0-18; Roberts 1.0-4; Wilson 1.0-3.

GT --- NoneHarris 1.0-8; Kelly 0.5-5; Biggers 0.5-5.



Geor	gia Tech		0	0	14	9	23		
Mian	ni (Fla.)		0	3	7	10	20		
2nd	0:00	MIA	Rorrogales	Andr G	10 vd fic	ld acal	12-65 1:22		GT 0 - UM 3
3rd	6:37	MIA	Williams, Rile	y 22 yc	i pass tro	om Camp	ibell,Jason (Boi	regales, Andr kick),	8-50 3:59 GT 0 - UM 10
	3:19	GT	Haynes Kin	g 6 yd	run, 8-	75 3:18	3		GT 6 - UM 10
	1:09	GT	Haynes, J.	4 yd ru	ın (Birr,A	Nidan kic	k), 4-26 1:20	6	GT 13 - UM 10
4th	12:11	GT	Birr,Aidan 2	27 yd f	ield goa	I, 4-6 2	:03		GT 16 - UM 10
	9:55	MIA	Parrish Jr., I	Hen 3	yd run, 🗄	5-75 2:	16		GT 16 - UM 16
	6:23	MIA	Borregales,	Andr 3	39 yd fie	ld goal,	47 1:59		GT 16 - UM 19
	0:01	GT	Christian Le	eary 44	1 yd pas	s from,	4-74 0:25		GT 22 - UM 19

TEAM STATISTICS

	GT	MIA
First Downs	13	23
Rushes-Yards	27-99	. 47-165
Passing Yards	151	288
Pass Comp-Att-Int	12-26-2	24-36-3
Total Offense	250	453
Fumbles-Lost	1-0	2-2
Penalties-Yards	11-67	6-80
Punts-Yards (Avg./Net)	6-271 (45.2/41.8)	3-116 (38.7/38.7)
Kickoffs-Yards (Avg./Net)	5-287 (57.4/37.2)	. 4-260 (65.0/40.0)
Punt Returns (NoYdsTD)	0-0-0	0-0-0
Kickoff Returns (NoYdsTD)		
Interceptions (NoYdsTD)	3-107-0	. 2-46-0
Fumble Returns (NoYdsTD)	0-0-0	. 0-0-0
Time of Possession	24:34	. 35:26
Third-Down Conversions		
Fourth-Down Conversions	0-of-0	0-of-1
Red-Zone Scores-Chances		
Sacks By (NoYds.)	1-9	1-5
Field Goals		
Points Off Turnovers	16	3

INDIVIDUAL STATISTICS

RUSHING: GT — Haynes King 10-46; Haynes, J. 7-33; Trey Cooley 9-24; Pyron, Zach 1-(-4). - Chaney, Jr., Don 24-106; Parrish Jr., Hen 17-48; Allen, Ajay 3-11; Smith, Brashard 1-4; Van Dyke, Tyler MIA -2 - (4)

PASSING: GT - Haynes King 12-25-2 151. TEAM 0-1-0 0.

MIA — Van Dyke, Tyler 24-36-3 288.

RECEIVING: GT - Rutherford, M. 3-33; Benson, L. 3-11; Eric Singleton, Jr. 2-20; Christian Leary 1-44; Dominick Blaylock 1-34; Abdul Janneh 1-8; Boyd, A. 1-1.

MIA — Restrepo, Xavier 12-123; Young, Colbie 4-56; George, Jacolby 2-45; Parrish Jr., Hen 2-6; Williams, Riley 1-22; Harrell, Tyler 1-10; Smith, Brashard 1-9; Johnson Jr., Chr 1-2; Van Dyke, Tyler 0-15.

INTERCEPTIONS: GT - J. King; Brooks; Harvey.

MIA — Williams: Mauinna

FUMBLE RECOVERIES: GT — Sims; Kennard.

MIA — None

FORCED FUMBLES: GT — Moala; Wallace.

MIA — Mauigoa

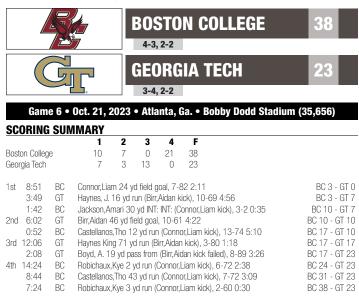
TACKLES FOR LOSS: GT — Moala 1.5-10; King 1.0-3; Lockett 1.0-2; Scott 0.5-1; Sims 0.5-1.

MIA — Mauigoa 1.5-4; Deen 1.5-3; Harrison-Hunte 1.0-4; Bain 0.5-3; Cloyd 0.5-1. SACKS: GT - Moala 1.0-9.

MIA - Deen 0.5-2; Bain 0.5-3.

2023 GEORGIA TECH FOOTBALL GAME NOTES

GAME 9 AT VIRGINIA • SATURDAY, NOVEMBER 4



TEAM STATISTICS

	BC	GT
First Downs		
Rushes-Yards	43-308	
Passing Yards	255	
Pass Comp-Att-Int	17-29-1	
Total Offense		
Fumbles-Lost	2-0	
Penalties-Yards	5-50	5-35
Punts-Yards (Avg./Net)	4-153 (38.2/38.2)	
Kickoffs-Yards (Avg./Net)	7-434 (62.0/38.9)	5-316 (63.2/39.4)
Punt Returns (NoYdsTD)	1-14-0	0-0-0
Kickoff Returns (NoYdsTD)		
Interceptions (NoYdsTD)	3-36-1	
Fumble Returns (NoYdsTD)	0-0-0	0-0-0
Time of Possession	33:48	
Third-Down Conversions	5-of-13	3-of-11
Fourth-Down Conversions	2-of-2	1-of-1
Red-Zone Scores-Chances	4-4	
Sacks By (NoYds.)	0-0	0-0
Field Goals	1-2	1-1
Points Off Turnovers	14	7

INDIVIDUAL STATISTICS

RUSHING: BC — Robichaux, Kye 21-165; Castellanos, Tho 13-128; Broome, Alex 7-14; Johnson, Nate 1-3; TEAM 1-(-2).

GT — Haynes King 10-150; Haynes, J. 12-56; Trey Cooley 12-31; Smith, Don. 1-11.

PASSING: BC — Castellanos, Tho 17-29-1 255.

GT - Haynes King 14-32-3 204.

RECEIVING: BC - Bond, Lewis 5-72; Robichaux, Kye 3-54; Tomlin, Dino 3-35; Franklin, Jeremi 2-35; Takacs, George 1-27; Johnson, Taji 1-19; Williams, Jaden 1-10; Griffin, Joe 1-3.

GT — Christian Leary 4-54; Rutherford, M. 3-43; Dylan Leonard 2-22; Dominick Blaylock 2-19; Trey Cooley 1-37; Boyd, A. 1-19; Haynes, J. 1-10.

INTERCEPTIONS: BC - Jones (2); Jackson

GT - Harvey

FUMBLE RECOVERIES: BC - Hogan.

GT --- None

FORCED FUMBLES: BC — Ezeiruaku.

— Scott GT -

TACKLES FOR LOSS: BC — Okpala 1.0-3; Ezeiruaku 1.0-2; Pupel 1.0-1; Horsley 0.5-1; Rooks 0.5-0. GT - Moala 1.0-1; Brooks 0.5-1; Wallace 0.5-1.

SACKS: BC - None.

GT --- None.



Game 8 • Oct. 28, 2023 • Atlanta, Ga. • Bobby Dodd Stadium (35,945)

SCORING SUMMARY

		1	2	3	4	F			
North Carolina		14	14	7	7	42			
Georgia Tech		0	24	0	22	46			
1st 9:31	UNC	Nesbit,Bry	son 14 y	/d pass	s from (E	Burnette,	Noah kick),	9-75 3:02	UNC 7 - GT 0
4:30	UNC	Hampton,	Omarion	17 yd	run (Bu	mette,No	oah kick), 6-	46 2:10	UNC 14 - GT 0
2nd 11:32	GT	Rutherford	, M. 42	yd pas	s from (Birr, Aida	n kick), 5-69	9 1:25	UNC 14 - GT 7
9:24	UNC	Brooks, Bri	tish 7 yd	l run (B	lurnette,	Noah kid	ck), 6-75 2:0	08	UNC 21 - GT 7
6:53	GT	Brett Seith	er 35 yc	l pass t	from (Bi	r,Aidan	kick), 6-75 2	2:31	UNC 21 - GT 14
2:46	GT	Rutherford	, M. 14	yd pas	s from (Birr, Aida	n kick), 8-86	3:05	UNC 21 - GT 21
0:45	UNC	Hampton,(Omarion	3 yd ri	un (Burr	ette, Noa	ah kick), 8-7	5 2:01	UNC 28 - GT 21
0:00	GT	Birr,Aidan	40 yd fie	eld goa	I, 8-52	0:45			UNC 28 - GT 24
3rd 6:03	UNC	Maye,Drak	ke 14 yd	run (B	urnette,l	Voah kic	k), 13-85 6	:49	UNC 35 - GT 24
4th 12:02	GT	Haynes, J.	4 yd rur	n (Hayn	ies King	to Malik	Rutherford)	9-88 2:50	UNC 35 - GT 32
11:13	UNC	Chapman,	Tychaun	35 yd	pass fro	om (Burr	nette,Noah ki	ck), 2-38 0:39	UNC 42 - GT 32
10:40	GT	Smith, Dor	n. 70 yd	run (B	irr,Aidan	kick), 2	-75 0:33		UNC 42 - GT 39
4:28	GT	Brett Seith	er 5 yd j	oass fro	om (Birr,	Aidan ki	ck), 6-79 2:	32	UNC 42 - GT 46

TEAM STATISTICS

	UNC	GT
First Downs	25	
Rushes-Yards	47-267	
Passing Yards	310	
Pass Comp-Att-Int	17-25-0	
Total Offense	577	
Fumbles-Lost	1-1	0-0
Penalties-Yards		
Punts-Yards (Avg./Net)	4-150 (65.0/40.0)	
Kickoffs-Yards (Avg./Net)	7-455 (65.0/40.0)	
Punt Returns (NoYdsTD)	0-0-0	0-0-0
Kickoff Returns (NoYdsTD)		
Interceptions (NoYdsTD)	1-0-0	
Fumble Returns (NoYdsTD)	0-0-0	
Time of Possession	32:04	
Third-Down Conversions	9-of-15	8-of-13
Fourth-Down Conversions	0-of-0	1-of-3
Red-Zone Scores-Chances	5-5	
Sacks By (NoYds.)	0-0	
Field Goals	0-1	
Points Off Turnovers	7	0

INDIVIDUAL STATISTICS

RUSHING: UNC — Hampton, Omarion 29-153; Maye, Drake 10-58; Brooks, British 8-56. GT - Smith, Don. 22-178; Haynes King 8-90; Haynes, J. 14-80; Trey Cooley 2-8; TEAM 2-(-8). PASSING: UNC - Maye, Drake 17-25-0 310.

GT — Haynes King 23-30-1 287.

RECEIVING: UNC — North Carolina-Hampton, Omarion 4-41; Nesbit, Bryson 3-89; Walker, Devontez 3-76; Jones, J.J. 3-39; Chapman, Tychaun 1-35; Copenhaver, John 1-22; Morales, Kamari 1-6; McCollum, Nate 1-2. GT — Eric Singleton, Jr. 8-117; Rutherford, M. 6-83; Brett Seither 2-40; Christian Leary 2-21; Dylan Leonard 1-9; Boyd, A. 1-8; Trey Cooley 1-6; Haynes, J. 1-3; Chase Lane 1-0. INTERCEPTIONS: UNC - Jones (2); Jackson

GT ---- Harvey

FUMBLE RECOVERIES: UNC — Chapman. GT ---- Wallace

FORCED FUMBLES: UNC --- None.

GT ---- Harvey

TACKLES FOR LOSS: UNC - Evans 1.0-4; Echols 1.0-1.

- Tatum 1.0-2; Kennard 1.0-1; Douse 1.0-1. GT -

SACKS: UNC - None.

GT - Douse 1.0-1; Kennard 1.0-1.



2023-24 Georgia Tech Football Game Results All games

Team Results

	Date	Opponent		Score	Overall	Conf	Time	Attend
*	09/01/2023	Louisville	L	34-39	0-1	0-1	3:43	36101
	09/09/2023	South Carolina St.	W	48-13	1-1	0-1	3:11	31452
	09/16/2023	at Ole Miss	L	23-48	1-2	0-1	3:32	64150
*	09/23/2023	at Wake Forest	W	30-16	2-2	1-1	3:25	31865
	09/30/2023	Bowling Green	L	27-38	2-3	1-1	3:22	30097
*	10/07/2023	at Miami (FL)	W	23-20	3-3	2-1	3:45	58045
*	10/21/2023	Boston College	L	23-38	3-4	2-2	3:21	35656
*	10/28/2023	North Carolina	W	46-42	4-4	3-2	3:27	35945





Team Statistics

	GATECH	OPP
Scoring	254	254
Points per game	31.8	31.8
Points Off Turnovers	47	41
First Downs	182	181
Rushing	78	95
Passing	92	74
Penalty	12	12
Rushing Yardage	1532	1861
Yards gained rushing	1642	1981
Yards lost rushing	110	120
Rushing attempts	281	347
Average per rush	5.5	5.4
Average per game	191.5	232.6
TDs Rushing	12	21
Passing Yardage	2142	1885
Comp-Att-Int	159-260-11	134-222-8
Average per pass	8.2	8.5
Average per catch	13.5	14.1
Average per game	267.8	235.6
TDs Passing	21	9
Total offense	3674	3746
Total plays	541	569
Average per play	6.8	6.6
Average per game	459.3	468.3
Kick returns: #-Yards	17-373	10-252
Punt returns: #-Yards	7-84	5-32
Int returns: #-Yards	8-145	11-139
Kick return average	21.9	25.2
Punt return average	12.0	6.4
Int return average	18.1	12.6
Fumbles-Lost	7-3	13-7
Penalties-Yards	44-374	50-451
Average per game	46.8	56.4
Punts-Yards	26-1138	27-1050
Average per punt	43.8	38.9
Net punt average	40.2	35.0
Kickoffs-Yards	46-2912	50-3131
Average per kick	63.3	62.6
Net kick average	38.9	39.0
Time of possession / game	27:43	32:17
3rd-down conversion	48/103	52/111
3rd-down pct	47%	47%
4rd-down conversion	6/15	6/12





2023-24 Georgia Tech Football Overall Team Statistics All games

	GATECH	OPP
4rd-down pct	40%	50%
Sacks by-Yards	14-66	7-45
Misc Yards	0	0
Touchdowns scored	33	32
Field goals - attempts	9-13	11-14
On-Side kicks	0-3	0-0
Red-zone scores	(26-32) 81%	(31-33) 94%
Red-zone touchdowns	(20-32) 63%	(23-33) 70%
PAT-attempts	(27-28) 96%	(29-31) 94%
2-point conversion-attempts	(1-5) 20%	(0-1) 0%
Attendance	169251	154060
Games / Avg per game	5/33850	3/51353
Neutral site games	-	0/0

Score by Periods

Team	1st	2nd	3rd	4th	ОТ	тот
Georgia Tech	42	85	57	70	0	254
Opponents	50	47	72	85	0	254





Rushing

Player	gp	att	gain	loss	net	avg	td	lg	avg/g
Jamal Haynes	8	98	563	18	545	5.6	5	67	68.1
Haynes King	8	69	512	50	462	6.7	3	71	57.8
Trey Cooley	8	64	283	9	274	4.3	3	23	34.3
Dontae Smith	6	35	245	6	239	6.8	1	70	39.8
Evan Dickens	7	8	35	3	32	4.0	0	19	4.6
Zach Pyron	2	2	4	4	0	0.0	0	4	0.0
Christian Leary	8	1	0	3	-3	-3.0	0	0	-0.4
Team	8	4	0	17	-17	-4.3	0	0	-2.1
Total	8	281	1642	110	1532	5.5	12	71	191.5
Opponents	8	347	1981	120	1861	5.4	21	74	232.6

effic comp-att-int pct yds td lg avg/g

156-253-10 61.7 2122 21 55

0.0

0.0

148.5 159-260-11 61.2 2142 21 55 267.8

134-222-8 60.4 1885 9 68 235.6

3-5-1 60.0

0-1-0

0-1-0

Punt Returns

Player	no.	yds	avg	td	lg
Dominick Blaylock	6	66	11.0	0	20
Rodney Shelley	1	18	18.0	0	18
Total	7	84	12.0	0	20
Opponents	5	32	6.4	0	15

Interceptions

Player	no.	yds	avg	td	lg
Jaylon King	2	71	35.5	0	66
Ahmari Harvey	2	16	8.0	0	16
Kenan Johnson	1	21	21.0	0	21
Kyle Kennard	1	12	12.0	0	12
LaMiles Brooks	1	25	25.0	0	25
Clayton Powell-Lee	1	0	0.0	0	0
Total	8	145	18.1	0	66
Opponents	11	139	12.6	2	45

Kick Returns

265.3

10.0

0.0

0.0

20 0 20

0

0

0 0 0

0

Player	no.	yds	avg	td	lg
Christian Leary	15	326	21.7	0	43
Jamal Haynes	2	47	23.5	0	31
Total	17	373	21.9	0	43
Opponents	10	252	25.2	0	52

Receiving

Passing Player

Haynes King

Zach Pyron

Avery Boyd

Opponents

Team

Total

gp

8

2

8

8

8

8

151.6

53.6

0.0

0.0

137.9

Player	gp	no.	yds	avg	td	lg	avg/g
Malik Rutherford	8	34	416	12.2	3	55	52.0
Eric Singleton, Jr.	7	28	472	16.9	5	53	67.4
Christian Leary	8	19	262	13.8	2	44	32.8
Dominick Blaylock	7	16	247	15.4	1	34	35.3
Jamal Haynes	8	14	125	8.9	0	46	15.6
Trey Cooley	8	11	112	10.2	1	55	14.0
Chase Lane	4	7	105	15.0	1	48	26.3
Dylan Leonard	8	7	83	11.9	0	23	10.4
Luke Benson	8	5	56	11.2	0	38	7.0
Brett Seither	8	5	66	13.2	4	35	8.3
Avery Boyd	8	5	73	14.6	2	31	9.1
Abdul Janneh	7	5	104	20.8	2	33	14.9
Dontae Smith	6	2	16	8.0	0	15	2.7
Evan Dickens	7	1	5	5.0	0	5	0.7
Total	8	159	2142	13.5	21	55	267.8
Opponents	8	134	1885	14.1	9	68	235.6

Fumble Returns

Player	no.	yds	avg	td	lg
Jaylon King	1	10	10.0	0	10
Zeek Biggers	1	6	6.0	0	6
Kyle Kennard	2	0	0.0	0	0
Myles Sims	1	0	0.0	0	0
KJ Wallace	1	0	0.0	0	0
Chad Alexander	1	0	0.0	0	0
Total	7	16	2.3	0	10
Opponents	3	0	0.0	0	0





2023-24 Georgia Tech Football **Individual Statistics** All games

0

Scoring										Total Offense
				PAT	-					Player
Player	td	fg	kick	rush	rcv	pass	dxp	saf	pts	Haynes King
Aidan Birr	-	9-10	19-20	-	-	-	-	-	46	Jamal Haynes
Jamal Haynes	5	-	-	-	-	-	-	-	30	Trey Cooley
Eric Singleton, Jr.	5	-	-	-	-	-	-	-	30	Dontae Smith
Brett Seither	4	-	-	-	-	-	-	-	24	Evan Dickens
Trey Cooley	4	-	-	-	-	-	-	-	24	Zach Pyron
Malik Rutherford	3	-	-	-	1	-	-	-	20	Christian Leary
Haynes King	3	-	-	-	-	1	-	-	18	Team
Avery Boyd	2	-	-	-	-	-	-	-	12	Total
Abdul Janneh	2	-	-	-	-	-	-	-	12	Opponents
Christian Leary	2	-	-	-	-	-	-	-	12	-
Gavin Stewart	-	0-3	8-8	-	-	-	-	-	8	Punting
Chase Lane	1	-	-	-	-	-	-	-	6	Player
Dontae Smith	1	-	-	-	-	-	-	-	6	David Shanaha
Dominick Blaylock	1	-	-	-	-	-	-	-	6	Joshua Taylor
Total	33	9-13	27-28	0	1	1	0	0	254	Total
Opponents	32	11-14	29-31	0	0	0	0	0	254	Opponents

	Player	g	plays	rush	pass	total	avg/g
5	Haynes King	8	322	462	2122	2584	323.0
;	Jamal Haynes	8	98	545	0	545	68.1
)	Trey Cooley	8	64	274	0	274	34.3
)	Dontae Smith	6	35	239	0	239	39.8
ŀ	Evan Dickens	7	8	32	0	32	4.6
ŀ	Zach Pyron	2	7	0	20	20	10.0
)	Christian Leary	8	1	-3	0	-3	-0.4
3	Team	8	0	-17	0	-17	-2.1
2	Total	8	541	1532	2142	3674	459.3
2	Opponents	8	569	1861	1885	3746	468.3

Player	no.	yds	avg	lg	tb	fc	i20	50+	blk
David Shanahan	25	1098	43.9	61	3	10	8	8	0
Joshua Taylor	1	40	40.0	40	0	0	0	0	0
Total	26	1138	43.8	61	3	10	8	8	0
Opponents	27	1050	38.9	57	1	15	9	2	1

Field Goals Player fg pct. 01-19 20-29 30-39 40-49 50-99 lg blk Aidan Birr 9-10 90.0 0-0 4-4 1-1 4-5 0-0 48 1 Gavin Stewart 0-3 0.0 0 0-0 0-0 0-1 0-1 0-1 Opponents 11-14 78.6 0-0 3-3 5-6 3-4 0-1 47 1

Kickoffs Player tb ob retn net ydln no. yds avg Gavin Stewart 44 2782 63.2 33 1 2 Aidan Birr 130 65.0 1 0 Total 2912 63.3 34 1 38.9 26 46 10 50 3131 62.6 28 1 17 25 **Opponents** 39

FG Sequence

Team Name	Georgia Tech	Opponents
Louisville	54,33	(33),(30),(22),(38)
South Carolina St.	47,(30),(42)	
Ole Miss	43,(22)	(47),(45),55
Wake Forest	(25),(48),(27)	(25)
Miami (FL)	(27)	(30),(39)
Boston College	(46)	(24),47
North Carolina	(40)	39
Bowling Green		(40)

Numbers in (parentheses) indicate field goal was made





All Purpose

Player	g	rush	rcv	pr	kr	ir	total	avg/g
Jamal Haynes	8	545	125	0	47	0	717	89.6
Christian Leary	8	-3	262	0	326	0	585	73.1
Eric Singleton, Jr.	7	0	472	0	0	0	472	67.4
Haynes King	8	462	0	0	0	0	462	57.8
Malik Rutherford	8	0	416	0	0	0	416	52.0
Trey Cooley	8	274	112	0	0	0	386	48.3
Dominick Blaylock	7	0	247	66	0	0	313	44.7
Dontae Smith	6	239	16	0	0	0	255	42.5
Chase Lane	4	0	105	0	0	0	105	26.3
Abdul Janneh	7	0	104	0	0	0	104	14.9
Dylan Leonard	8	0	83	0	0	0	83	10.4
Avery Boyd	8	0	73	0	0	0	73	9.1
Jaylon King	8	0	0	0	0	71	71	8.9
Brett Seither	8	0	66	0	0	0	66	8.3
Luke Benson	8	0	56	0	0	0	56	7.0
Evan Dickens	7	32	5	0	0	0	37	5.3
LaMiles Brooks	8	0	0	0	0	25	25	3.1
Kenan Johnson	7	0	0	0	0	21	21	3.0
Rodney Shelley	8	0	0	18	0	0	18	2.3
Ahmari Harvey	7	0	0	0	0	16	16	2.3
Kyle Kennard	8	0	0	0	0	12	12	1.5
Team	8	-17	0	0	0	0	-17	-2.1
Total	8	1532	2142	84	373	145	4276	534.5
Opponents	8	1861	1885	32	252	139	4169	521.1





Team Defense

				Та	ckles		Sacks	Pass	defens	se	Fumbl	es	blkd	
##	Player	gp	ua	a	tot	tfl/yds	no-yds	int-yds	brup	qbh	fr-yds	ff	kick sa	эf
5	Clayton Powell-Lee	8	19	27	46			1-0	2			•		
1	LaMiles Brooks	8	22	19	41	0.5-1		1-25	4					
14	Jaylon King	8	23	18	41	1-3		2-71	3		1-10		1	
9	Kyle Kennard	8	22	17	39	6.5-22	5-18	1-12		1	2-0	2		
44	Kyle Efford	8	15	21	36					1				
13	Paul Moala	8	21	13	34	6.5-25	2-17		2	3		1		
16	KJ Wallace	8	19	12	31	1.5-6	1-5	•	6		1-0	2		
0	Myles Sims	8	16	14	30	0.5-1			3		1-0			
7	Trenilyas Tatum	8	11	19	30	1-2			1	1				
8	Makius Scott	8	12	15	27	1-3			1			1		
97	Eddie Kelly	8	7	15	22	2.5-8	1.5-6							
99	D'Quan Douse	8	10	12	22	2-2	1-1							
88	Zeek Biggers	8	7	14	21	2.5-9	1-6		2		1-6		1	
10	Kenan Johnson	7	16	5	21			1-21	2	1		1		
55	Horace Lockett	6	6	14	20	2.5-5								
4	Braelen Oliver	7	5	15	20	1.5-2								
18	Ahmari Harvey	7	16	3	19			2-16	1			1		
11	Kevin Harris	8	9	8	17	2-12	1-8			1				
3	Andre White Jr.	6	6	8	14	1.5-5	1.5-5					1		
27	Josh Robinson	8	2	5	7	0.5-1			1					
43	Noah Collins	6	1	4	5	•		•						
95	Jason Moore	8	2	2	4	0.5-1				1				
25	Taye Seymore	6	2	1	3									
15	Sirad Bryant	7	1	2	3	•	•							
21	Omar Daniels	8	3	•	3	1-2		•	1					
9	Avery Boyd	8	1	1	2	•		•						
27	Chad Alexander	6	1	1	2	•		•			1-0			
2	Kenyatta Watson	6	1	•	1	•								
75	Jakiah Leftwich	7	1		1									
0	Trey Cooley	8	1	•	1									
6	Etinosa Reuben	7		1	1							•		
26	Evan Dickens	7	1		1									
45	Ashton Heflin	1	1		1									
18	Abdul Janneh	7							•				1	
	Totals	8	280	286	566	35-110	14-66	8-145	29	9	7-16	9	3	0
	Opponents	8	302	204	506	38-119	7-45	11-139	24	16	3-0	4	1	0





2023-24 Georgia Tech Football Passing Game-by-Game All games

#5 Zach Pyron	Comp	Att	Int	Pct	Yards	TD	Long	Sacked	Effic.
South Carolina St.	3	5	1	60.0	20	0	20	0-0	53.6
Totals	3	5	1	60.0	20	0	20	0-0	53.6
#9 Avery Boyd	Comp	Att	Int	Pct	Yards	TD	Long	Sacked	Effic.
Ole Miss	0	1	0	0.0	0	0	0	0-0	0.0
Totals	0	1	0	0.0	0	0	0	0-0	0.0
-	1 :				_ :	:		:	
#10 Haynes King	Comp	Att	Int	Pct	Yards	TD	Long	Sacked	Effic.
Louisville	19	32	1	59.4	313	3	55	1-10	166.2
South Carolina St.	21	29	0	72.4	290	4	55	0-0	201.9
Ole Miss	28	41	0	68.3	307	2	51	2-5	147.3
Wake Forest	16	27	1	59.3	222	2	38	0-0	145.4
Bowling Green	23	37	2	62.2	348	4	53	3-25	166.0
Miami (FL)	12	25	2	48.0	151	1	44	1-5	95.9
Boston College	14	32	3	43.8	204	1	37	0-0	88.9
North Carolina	23	30	1	76.7	287	4	43	0-0	194.4
Totals	156	253	10	61.7	2122	21	55	7-45	151.6





Rushing

Player	No-Yds/TD	LOU	SCSt	ОМ	WF	BGSU	UM	BC	UNC
Jamal Haynes	98-545/5	11-51/0	9-113/1	19-72/0	18-95/1	8-45/0	7-33/1	12-56/1	14-80/1
Haynes King	69-462/3	10-53/0	1-0/0	14-42/1	6-53/0	10-28/0	10-46/1	10-150/1	8-90/0
Trey Cooley	64-274/3	9-52/2	10-93/1	13-51/0	7-12/0	2-3/0	9-24/0	12-31/0	2-8/0
Dontae Smith	35-239/1	7-18/0	5-32/0	DNP	-	-	DNP	1-11/0	22-178/1
Evan Dickens	8-32/0	1-1/0	6-29/0	1-2/0	DNP	-	-	-	-
Zach Pyron	2-0/0	DNP	1-4/0	DNP	DNP	DNP	14/0	DNP	DNP
Christian Leary	13/0	-	13/0	-	-	-	-	-	-

Receiving

Player	No-Yds/TD	LOU	SCSt	ОМ	WF	BGSU	UM	BC	UNC
Malik Rutherford	34-416/3	5-85/0	5-60/0	4-34/0	2-11/0	6-67/1	3-33/0	3-43/0	6-83/2
Eric Singleton, Jr.	28-472/5	2-34/1	3-69/1	5-97/1	4-50/1	4-85/1	2-20/0	DNP	8-117/0
Christian Leary	19-262/2	2-27/0	3-27/0	5-64/0	1-14/0	1-11/1	1-44/1	4-54/0	2-21/0
Dominick Blaylock	16-247/1	-	4-46/1	2-17/0	DNP	7-131/0	1-34/0	2-19/0	-
Jamal Haynes	14-125/0	4-56/0	2-2/0	3-28/0	2-13/0	1-13/0	-	1-10/0	1-3/0
Trey Cooley	11-112/1	-	2-61/1	4-5/0	2-8/0	15/0	-	1-37/0	1-6/0
Chase Lane	7-105/1	3-69/1	3-36/0	DNP	DNP	DNP	DNP	-	1-0/0
Dylan Leonard	7-83/0	-	-	2-27/0	1-10/0	1-15/0	-	2-22/0	1-9/0
Abdul Janneh	5-104/2	1-33/0	-	DNP	2-47/1	1-16/1	1-8/0	-	-
Avery Boyd	5-73/2	-	-	1-14/1	1-31/0	-	1-1/0	1-19/1	1-8/0
Brett Seither	5-66/4	1-2/1	1-8/1	1-16/0	-	-	-	-	2-40/2
Luke Benson	5-56/0	1-7/0	-	-	1-38/0	-	3-11/0	-	-
Dontae Smith	2-16/0	-	1-1/0	DNP	-	1-15/0	DNP	-	-
Evan Dickens	1-5/0	-	-	1-5/0	DNP	-	-	-	-





Total Tackles

Player	S-A	Total	LOU	SCSt	ОМ	WF	BGSU	UM	BC	UNC
Clayton Powell-Lee	19-27	46	3-2	0-1	1-3	4-4	2-3	4-4	2-4	3-6
Jaylon King	23-18	41	7-1	1-2	0-3	4-1	1-2	4-4	3-1	3-4
LaMiles Brooks	22-19	41	0-1	0-3	4-5	1-0	7-2	2-0	4-3	4-5
Kyle Kennard	22-17	39	5-3	3-2	1-2	4-4	2-3	3-1	2-2	2-0
Kyle Efford	15-21	36	1-0	3-4	2-3	0-1	1-4	3-2	2-4	3-3
Paul Moala	21-13	34	2-1	2-1	1-3	1-0	3-3	4-3	6-1	2-1
KJ Wallace	19-12	31	3-1	1-0	2-4	4-1	2-1	3-0	3-3	1-2
Myles Sims	16-14	30	-	0-1	0-2	6-4	1-0	3-5	2-2	4-0
Trenilyas Tatum	11-19	30	2-6	1-1	1-2	1-3	1-3	2-1	1-3	2-0
Makius Scott	12-15	27	3-0	0-1	2-3	3-4	0-3	1-3	1-1	2-0
D'Quan Douse	10-12	22	-	0-3	1-7	-	1-0	2-1	1-0	5-1
Eddie Kelly	7-15	22	1-0	2-7	1-0	0-3	2-3	0-1	-	1-1
Kenan Johnson	16-5	21	3-0	1-0	1-2	4-2	3-0	4-1	-	DNP
Zeek Biggers	7-14	21	1-0	1-2	-	0-9	2-1	1-1	1-0	1-1
Horace Lockett	6-14	20	DNP	0-2	DNP	0-6	0-2	1-1	3-1	2-2
Braelen Oliver	5-15	20	DNP	3-2	0-2	0-3	0-3	1-2	0-2	1-1
Ahmari Harvey	16-3	19	2-1	1-0	2-0	DNP	2-1	1-1	4-0	4-0
Kevin Harris	9-8	17	2-2	1-0	0-1	0-2	3-1	2-1	1-1	-
Andre White Jr.	6-8	14	DNP	0-2	DNP	1-3	1-2	3-0	1-0	0-1
Josh Robinson	2-5	7	1-1	1-1	-	0-1	0-1	-	-	0-1
Noah Collins	1-4	5	0-1	1-3	DNP	-	DNP	-	-	-
Jason Moore	2-2	4	1-0	0-1	-	1-1	-	-	-	-
Omar Daniels	3-0	3	1-0	-	-	-	2-0	-	-	-
Taye Seymore	2-1	3	DNP	0-1	DNP	1-0	-	1-0	-	-
Sirad Bryant	1-2	3	-	1-1	-	-	DNP	-	-	0-1
Avery Boyd	1-1	2	-	-	-	1-0	0-1	-	-	-
Chad Alexander	1-1	2	DNP	DNP	-	-	0-1	1-0	-	-
Trey Cooley	1-0	1	-	-	-	-	-	1-0	-	-
Kenyatta Watson	1-0	1	1-0	-	DNP	-	-	DNP	-	-
Evan Dickens	1-0	1	-	-	-	DNP	-	-	1-0	-
Ashton Heflin	1-0	1	DNP	DNP	1-0	DNP	DNP	DNP	DNP	DNP
Jakiah Leftwich	1-0	1	1-0	-	-	-	-	-	-	DNP
Etinosa Reuben	0-1	1	-	0-1	-	-	-	-	-	DNP





2023-24 Georgia Tech Football Team Game-by-Game All games

			Rushi	ng		F	Receiv	ing		Pas	sing			Kic	k Re	tur	ns	Pur	nt Re	eturi	าร	tot
Date	Opponent	no.	yds	td	lg	no.	yds	td	lg	cmp-att-int	yds	td	lg	no.	yds	td	lg	no.	yds	td	lg	off
09/01/2023	Louisville	38	175	2	23	19	313	3	55	19-32-1	313	3	55	2	35	0	18	3	24	0 1	1	488
09/09/2023	South Carolina St.	33	268	2	67	24	310	4	55	24-34-1	310	4	55	2	55	0	31	4	60	0 2	20	578
09/16/2023	at Ole Miss	47	167	1	15	28	307	2	51	28-42-0	307	2	51	1	16	0	16	0	0	0	0	474
09/23/2023	at Wake Forest	32	158	1	35	16	222	2	38	16-27-1	222	2	38	2	38	0	22	0	0	0	0	380
09/30/2023	Bowling Green	21	69	0	19	23	348	4	53	23-37-2	348	4	53	6	142	0	43	0	0	0	0	417
10/07/2023	at Miami (FL)	27	99	2	16	12	151	1	44	12-26-2	151	1	44	0	0	0	0	0	0	0	0	250
10/21/2023	Boston College	35	248	2	71	14	204	1	37	14-32-3	204	1	37	4	87	0	28	0	0	0	0	452
10/28/2023	North Carolina	48	348	2	70	23	287	4	43	23-30-1	287	4	43	0	0	0	0	0	0	0	0	635
Georgia Te	ch	281	1532	12	71	159	2142	21	55	159-260-11	2142	21	55	17	373	0	43	7	84	0 2	20	3674
Opponents	;	347	1861	21	74	134	1885	9	68	134-222-8	1885	9	68	10	252	0	52	5	32	0 1	5	3746

Georgia Tech Averages

Games	Avg/ rush	Avg/ catch	Pass effic	KR avg	PR avg	All purpose avg/game	Total offense avg/game
8	5.5	13.5	148.5	21.9	12.0	534.5	459.3

			Т	ackle	S	Sacks	Fι	umble	Pass I	Defer	ise	blkd	PAT at	ttempts		off	
Date	Opponent	ua	а	total	tfl-yds	no-yds	ff	fr-yds	int-yds	qbh	brup	kick	kick	rush rcv	saf	t/o	pts
09/01/2023	Louisville	40	20	60	0.0-0	0-0	1	0-0	1-0	2	4	0	4-4	0 0	0	0	34
09/09/2023	South Carolina St.	23	42	65	4.0-8	0-0	1	1-0	1-12	0	2	1	6-6	0 0	0	14	48
09/16/2023	at Ole Miss	20	42	62	3.0-4	1-1	0	0-0	0-0	2	5	1	2-2	0 0	0	0	23
09/23/2023	at Wake Forest	36	52	88	10.0-42	8-36	3	3-16	2-26	1	5	0	3-3	0 0	0	10	30
09/30/2023	Bowling Green	36	40	76	8.0-31	2-18	0	0-0	0-0	2	4	0	3-3	0 0	0	0	27
10/07/2023	at Miami (FL)	47	32	79	5.0-18	1-9	2	2-0	3-107	0	5	0	2-2	0 0	0	16	23
10/21/2023	Boston College	38	28	66	2.0-3	0-0	1	0-0	1-0	0	2	0	2-3	0 0	0	7	23
10/28/2023	North Carolina	40	30	70	3.0-4	2-2	1	1-0	0-0	2	2	1	5-5	0 1	0	0	46
Georgia Te	ch	280	286	566	35.0-110	14-66	9	7-16	8-145	9	29	3	27-28	0 1	0	47	254
Opponents		302	204	506	38.0-119	7-45	4	3-0	11-139	16	24	1	29-31	0 0	0	41	254

					Punt	ing					Field	d Goa	ls		Kic	koffs		
Date	Opponent	no.	yds	avg	long	blkd	tb	fc	50+	i20	md-att	long	blkd	no.	yds	avg	tb	ob
09/01/2023	Louisville	4	172	43.0	50	0	0	2	1	3	0-2	0	0	5	321	64.2	4	0
09/09/2023	South Carolina St.	0	0	0.0	0	0	0	0	0	0	2-3	42	0	9	585	65.0	9	0
09/16/2023	at Ole Miss	2	78	39.0	40	0	0	0	0	0	1-2	22	1	4	254	63.5	2	0
09/23/2023	at Wake Forest	4	185	46.3	54	0	1	2	2	1	3-3	48	0	7	451	64.4	5	0
09/30/2023	Bowling Green	3	118	39.3	60	0	0	1	1	1	0-0	0	0	4	260	65.0	4	0
10/07/2023	at Miami (FL)	6	271	45.2	58	0	1	2	1	0	1-1	27	0	5	287	57.4	2	1
10/21/2023	Boston College	5	217	43.4	56	0	1	2	2	2	1-1	46	0	5	316	63.2	4	0
10/28/2023	North Carolina	2	97	48.5	61	0	0	1	1	1	1-1	40	0	7	438	62.6	4	0
Georgia Te	ch	26	1138	43.8	61	0	3	10	8	8	9-13	48	1	46	2912	63.3	34	1
Opponents	1	27	1050	38.9	57	1	1	15	2	9	11-14	47	1	50	3131	62.6	28	1





2023-24 Georgia Tech Football Opponents Game-by-Game All games

			Rushi	ng		F	Receiv	ing		Pas	sing			Kic	k Re	turr	ıs	Pun	t Re	etur	ns	tot
Date	Opponent	no.	yds	td	lg	no.	yds	td	lg	cmp-att-int	yds	td	lg	no.	yds	td	lg	no.	yds	td	lg	off
09/01/2023	Louisville	34	227	1	74	18	247	3	40	18-31-1	247	3	40	1	23	0	23	2	6	0	8	474
09/09/2023	South Carolina St.	42	196	2	47	10	95	0	25	10-19-1	95	0	25	0	0	0	0	0	0	0	0	291
09/16/2023	at Ole Miss	37	299	5	68	10	251	1	68	10-19-0	251	1	68	2	47	0	26	0	0	0	0	550
09/23/2023	at Wake Forest	52	224	1	29	17	176	1	20	17-30-2	176	1	20	2	44	0	23	1	-3	0	0	400
09/30/2023	Bowling Green	45	175	3	32	21	263	1	50	21-33-0	263	1	50	0	0	0	0	1	15	0	15	438
10/07/2023	at Miami (FL)	47	165	1	12	24	288	1	57	24-36-3	288	1	57	2	46	0	24	0	0	0	0	453
10/21/2023	Boston College	43	308	4	57	17	255	0	45	17-29-1	255	0	45	1	19	0	19	1	14	0	14	563
10/28/2023	North Carolina	47	267	4	17	17	310	2	46	17-25-0	310	2	46	2	73	0	52	0	0	0	0	577
Opponents	;	347	1861	21	74	134	1885	9	68	134-222-8	1885	9	68	10	252	0	52	5	32	0	15	3746
Georgia Te	ch	281	1532	12	71	159	2142	21	55	159-260-11	2142	21	55	17	373	0	43	7	84	0	20	3674

Opponents Averages

Games	Avg/ rush	Avg/ catch	Pass effic	KR avg	PR avg	All purpose avg/game	Total offense avg/game
8	5.4	14.1	137.9	25.2	6.4	521.1	468.3

			т	ackle	S	Sacks	Fι	umble	Pass [Defen	ise	blkd	PAT a	ttempts	off		
Date	Opponent	ua	a	total	tfl-yds	no-yds	ff	fr-yds	int-yds	qbh	brup	kick	kick	rush rcv	saf	t/o	pts
09/01/2023	Louisville	53	6	59	2.0-11	1-10	1	1-0	11	3	2	0	3-3	0 0	0	3	39
09/09/2023	South Carolina St.	39	26	65	7.0-13	0-0	0	1-0	1-0	0	4	0	1-2	0 0	0	0	13
09/16/2023	at Ole Miss	41	56	97	7.0-24	2-5	1	0-0	0-0	7	4	1	6-6	0 0	0	0	48
09/23/2023	at Wake Forest	30	36	66	5.0-10	0-0	0	0-0	1-13	2	2	0	1-2	0 0	0	0	16
09/30/2023	Bowling Green	32	20	52	6.0-34	3-25	0	1-0	2-45	1	2	0	5-5	0 0	0	14	38
10/07/2023	at Miami (FL)	28	14	42	5.0-15	1-5	1	0-0	2-46	3	2	0	2-2	0 0	0	3	20
10/21/2023	Boston College	31	26	57	4.0-7	0-0	1	0-0	3-36	0	7	0	5-5	0 0	0	14	38
10/28/2023	North Carolina	48	20	68	2.0-5	0-0	0	0-0	1-0	0	1	0	6-6	0 0	0	7	42
Opponents		302	204	506	38.0-119	7-45	4	3-0	11-139	16	24	1	29-31	0 0	0	41	254
Georgia Te	ch	280	286	566	35.0-110	14-66	9	7-16	8-145	9	29	3	27-28	0 1	0	47	254

			Punting							Field	l Goa	ls	Kickoffs				
Date	Opponent	no.	yds	avg	long	blkd tb	fc	50+	i20	md-att	long	blkd	no.	yds	avg	tb	ob
09/01/2023	Louisville	4	185	46.3	48	0 0	1	0	0	4-4	38	0	9	573	63.7	4	0
09/09/2023	South Carolina St.	6	215	35.8	44	0 0	1	0	0	0-0	0	0	3	158	52.7	1	0
09/16/2023	at Ole Miss	1	41	41.0	41	0 0	1	0	0	2-3	47	1	9	563	62.6	6	1
09/23/2023	at Wake Forest	2	64	32.0	48	0 0	1	0	1	1-1	25	0	4	259	64.8	2	0
09/30/2023	Bowling Green	3	126	42.0	49	0 1	2	0	1	1-1	40	0	7	429	61.3	1	0
10/07/2023	at Miami (FL)	3	116	38.7	41	0 0	3	0	3	2-2	39	0	4	260	65.0	4	0
10/21/2023	Boston College	4	153	38.3	45	0 0	4	0	2	1-2	24	0	7	434	62.0	3	0
10/28/2023	North Carolina	4	150	37.5	57	1 0	2	2	2	0-1	0	0	7	455	65.0	7	0
Opponents	;	27	1050	38.9	57	1 1	15	2	9	11-14	47	1	50	3131	62.6	28	1
Georgia Te	ch	26	1138	43.8	61	03	10	8	8	9-13	48	1	46	2912	63.3	34	1





2023-24 Georgia Tech Football Team Game-by-Game Comparison All games

			First D	owns		Rushing	Passing		Total Offense	Return	Turn-
Opponent	Score	Total	Rush	Pass	Pen	Number-Yards	Comp-AttInt	Yards	Plays-Yards	Yards	Overs
Louisville	34-39	23/21	11/11	10/9	2/1	38-175 / 34-227	19-32-1 / 18-31-1	313 / 247	70-488 / 65-474	59 / 28	2/1
South Carolina St.	48-13	28/14	14/7	12/6	2/1	33-268 / 42-196	24-34-1 / 10-19-1	310 / 95	67-578 / 61-291	127/0	2/2
Ole Miss	23-48	26/19	10/11	16/8	0/0	47-167 / 37-299	28-42-0 / 10-19-0	307 / 251	89-474 / 56-550	16 / 47	0/0
Wake Forest	30-16	13/29	4/17	9/8	0/4	32-158 / 52-224	16-27-1 / 17-30-2	222 / 176	59-380 / 82-400	80 / 54	1/5
Bowling Green	27-38	27 / 26	6/11	18/11	3/4	21-69 / 45-175	23-37-2 / 21-33-0	348 / 263	58-417 / 78-438	142 / 60	3/0
Miami (FL)	23-20	13/23	6/10	4/12	3/1	27-99 / 47-165	12-26-2 / 24-36-3	151 / 288	53-250 / 83-453	107 / 92	2/5
Boston College	23-38	23/24	10/13	12/10	1/1	35-248 / 43-308	14-32-3 / 17-29-1	204 / 255	67-452 / 72-563	87 / 69	3/1
North Carolina	46-42	29/25	17 / 15	11/10	1/0	48-348 / 47-267	23-30-1 / 17-25-0	287 / 310	78-635 / 72-577	0/73	1/1
Totals	254-254	182 / 181	78 / 95	92 / 74	12 / 12	281-1532 / 347-1861	159-260-11 / 134-222-8	2142 / 1885	541-3674 / 569-3746	618 / 423	14 / 15

	3rd Down	4th Down	Time of	ТОР	Avg	Avg	Avg	Punting	Penalties	
Opponents	Conversion	Conversion	Possession	Margin	Yds/Rush	Yds/Pass	Yds/Play	Number-Avg	Number-Yards	Sacks
Louisville	6-13 / 1-11	0-1/1-1	30:06 / 29:54	00:12	4.6 / 6.7	9.8 / 8.0	7.0/7.3	4-43.0 / 4-46.3	2-20.0 / 7-59.0	0/1
South Carolina St.	6-10 / 7-15	1-1 / 0-1	28:27 / 31:33	-03:06	8.1/4.7	9.1/5.0	8.6 / 4.8	0-0.0 / 6-35.8	3-45.0 / 7-29.0	0/0
Ole Miss	11-20 / 5-10	2-5 / 1-2	39:17 / 20:43	18:34	3.6 / 8.1	7.3 / 13.2	5.3 / 9.8	2-39.0 / 1-41.0	0-0.0 / 5-40.0	1/2
Wake Forest	7-15 / 7-14	0-1/1-3	28:01 / 31:59	-03:58	4.9 / 4.3	8.2 / 5.9	6.4 / 4.9	4-46.3 / 2-32.0	14-142.0 / 2-15.0	8/0
Bowling Green	2-8 / 10-17	1-3 / 1-2	17:15 / 42:45	-25:30	3.3 / 3.9	9.4 / 8.0	7.2 / 5.6	3-39.3 / 3-42.0	6-46.0 / 10-113.0	2/3
Miami (FL)	5-13 / 8-16	0-0 / 0-1	24:34 / 35:26	-10:52	3.7 / 3.5	5.8 / 8.0	4.7 / 5.5	6-45.2 / 3-38.7	11-67.0 / 6-80.0	1/1
Boston College	3-11 / 5-13	1-1 / 2-2	26:12 / 33:48	-07:36	7.1/7.2	6.4 / 8.8	6.7 / 7.8	5-43.4 / 4-38.3	5-35.0 / 5-50.0	0/0
North Carolina	8-13 / 9-15	1-3 / 0-0	27:56 / 32:04	-04:08	7.3 / 5.7	9.6/12.4	8.1/8.0	2-48.5 / 4-37.5	3-19.0 / 8-65.0	2/0
Totals	48-103 / 52-111	6-15 / 6-12	221:48 / 258:12	-36:24	5.5 / 5.4	8.2 / 8.5	6.8 / 6.6	26-43.8 / 27-38.9	44-374.0 / 50-451.0	14 / 7

Note: Game totals are displayed in the format TEAM/OPPONENT for each category





3rd-Down Conversions

Date	Opponent		Score	Over	all	1st	Qtr	2nd	Qtr	3rd	Qtr	4th	Qtr	Over	time
09/01/2023	Louisville	L	34-39	6-13	46.2	1-4	25.0	2-2	100.0	0-2	0.0	3-5	60.0	0-0	0.0
09/09/2023	South Carolina St.	W	48-13	6-10	60.0	3-3	100.0	2-3	66.7	0-2	0.0	1-2	50.0	0-0	0.0
09/16/2023	at Ole Miss	L	23-48	11-20	55.0	4-5	80.0	2-4	50.0	4-6	66.7	1-5	20.0	0-0	0.0
09/23/2023	at Wake Forest	W	30-16	7-15	46.7	2-3	66.7	2-5	40.0	2-3	66.7	1-4	25.0	0-0	0.0
09/30/2023	Bowling Green	L	27-38	2-8	25.0	0-1	0.0	1-4	25.0	0-2	0.0	1-1	100.0	0-0	0.0
10/07/2023	at Miami (FL)	W	23-20	5-13	38.5	0-3	0.0	2-4	50.0	3-4	75.0	0-2	0.0	0-0	0.0
10/21/2023	Boston College	L	23-38	3-11	27.3	1-4	25.0	1-3	33.3	1-2	50.0	0-2	0.0	0-0	0.0
10/28/2023	North Carolina	W	46-42	8-13	61.5	2-5	40.0	3-4	75.0	0-1	0.0	3-3	100.0	0-0	0.0
	Georgia Tech			48-103	46.6	13-28	46.4	15-29	51.7	10-22	45.5	10-24	41.7	0-0	0.0
	Opponents			52-111	46.8	10-26	38.5	14-33	42.4	15-25	60.0	13-27	48.1	0-0	0.0

4th-Down Conversions

Date	Opponent		Score	Ove	erall	1st	Qtr	2n	d Qtr	3rc	d Qtr	4tł	ו Qtr	Over	time
09/01/2023	Louisville	L	34-39	0-1	0.0	0-0	0.0	0-0	0.0	0-0	0.0	0-1	0.0	0-0	0.0
09/09/2023	South Carolina St.	W	48-13	1-1	100.0	0-0	0.0	0-0	0.0	1-1	100.0	0-0	0.0	0-0	0.0
09/16/2023	at Ole Miss	L	23-48	2-5	40.0	0-0	0.0	0-1	0.0	0-1	0.0	2-3	66.7	0-0	0.0
09/23/2023	at Wake Forest	W	30-16	0-1	0.0	0-0	0.0	0-0	0.0	0-0	0.0	0-1	0.0	0-0	0.0
09/30/2023	Bowling Green	L	27-38	1-3	33.3	0-0	0.0	0-1	0.0	1-2	50.0	0-0	0.0	0-0	0.0
10/07/2023	at Miami (FL)	W	23-20	0-0	0.0	0-0	0.0	0-0	0.0	0-0	0.0	0-0	0.0	0-0	0.0
10/21/2023	Boston College	L	23-38	1-1	100.0	0-0	0.0	0-0	0.0	0-0	0.0	1-1	100.0	0-0	0.0
10/28/2023	North Carolina	W	46-42	1-3	33.3	0-2	0.0	1-1	100.0	0-0	0.0	0-0	0.0	0-0	0.0
	Georgia Tech			6-15	40.0	0-2	0.0	1-3	33.3	2-4	50.0	3-6	50.0	0-0	0.0
	Opponents			6-12	50.0	1-3	33.3	3-4	75.0	1-2	50.0	1-3	33.3	0-0	0.0

Time of Possession

Date	Opponent		Score	Overall	1st Qtr	2nd Qtr	3rd Qtr	4th Qtr	Overtime
09/01/2023	Louisville	L	34-39	30:06	06:36	08:56	03:31	11:03	00:00
09/09/2023	South Carolina St.	W	48-13	28:27	04:06	10:40	05:31	08:10	00:00
09/16/2023	at Ole Miss	L	23-48	39:17	06:21	13:59	08:56	10:01	00:00
09/23/2023	at Wake Forest	W	30-16	28:01	03:42	10:02	04:01	10:16	00:00
09/30/2023	Bowling Green	L	27-38	17:15	03:45	03:51	06:02	03:37	00:00
10/07/2023	at Miami (FL)	W	23-20	24:34	05:19	08:14	06:09	04:52	00:00
10/21/2023	Boston College	L	23-38	26:12	08:35	07:16	05:18	05:03	00:00
10/28/2023	North Carolina	W	46-42	27:56	09:37	07:46	01:44	08:49	00:00
	Georgia Tech		Total	221:48	48:01	70:44	41:12	61:51	00:00
			Avg.	27:43	06:00	08:50	05:09	07:44	00:00
	Opponents		Total	258:12	59:27	61:48	64:10	72:47	00:00
			Avg.	32:17	07:26	07:44	08:01	09:06	00:00





Georgia Tech Inside Opponent Red-Zone

				Times	Times	Total		Rush	Pass	FGs	F	ailed t	o so	ore in	side	RZ
Date	Opponent		Score	In RZ	Scored	Pts	TDs	TDs	TDs	Made	FGA	Down	Int	Fumb	Half	Game
09/01/2023	Louisville	L	34-39	5	3	20	3	1	2	0	1	0	0	1	0	0
09/09/2023	South Carolina St.	W	48-13	6	5	31	4	2	2	1	1	0	0	1	0	0
09/16/2023	at Ole Miss	L	23-48	5	4	23	3	1	2	1	1	1	0	0	0	0
09/23/2023	at Wake Forest	W	30-16	2	2	6	0	0	0	2	2	0	0	0	0	0
09/30/2023	Bowling Green	L	27-38	5	3	20	3	0	3	0	0	1	1	0	0	0
10/07/2023	at Miami (FL)	W	23-20	3	3	17	2	2	0	1	1	0	0	0	0	0
10/21/2023	Boston College	L	23-38	2	2	13	2	1	1	0	0	0	0	0	0	0
10/28/2023	North Carolina	W	46-42	4	4	25	3	1	2	1	1	0	0	0	0	0
	Totals 26 of 32 (81.	3%)	32	26	155	20	8	12	6	7	2	1	2	0	0

Opponents Inside Georgia Tech Red-Zone

						Total		Rush	Pass	FGs	F	ailed to) sc	ore in	side	RZ
Date	Opponent		Score	In RZ	Scored	Pts	TDs	TDs	TDs	Made	FGA	Down	nt	Fumb	Half	Game
09/01/2023	Louisville	L	34-39	6	6	29	3	0	3	3	3	0	0	0	0	0
09/09/2023	South Carolina St.	W	48-13	2	2	13	2	2	0	0	0	0	0	0	0	0
09/16/2023	Ole Miss	L	23-48	4	3	21	3	3	0	0	0	1	0	0	0	0
09/23/2023	Wake Forest	W	30-16	3	3	16	2	1	1	1	1	0	0	0	0	0
09/30/2023	Bowling Green	L	27-38	5	5	31	4	3	1	1	1	0	0	0	0	0
10/07/2023	Miami (FL)	W	23-20	4	3	13	1	1	0	2	2	0	1	0	0	0
10/21/2023	Boston College	L	23-38	4	4	24	3	3	0	1	1	0	0	0	0	0
10/28/2023	North Carolina	W	46-42	5	5	35	5	4	1	0	0	0	0	0	0	0
	Totals 31 of 33 (93.	9%)	33	31	182	23	17	6	8	8	1	1	0	0	0





Georgia Tech - Individual Game Highs

RUSHES22Dontae Smith vs North Carolina (10/28/2023)YARDS RUSHING178Dontae Smith vs North Carolina (10/28/2023)TD RUSHES2Trey Cooley vs Louisville (09/01/2023)LONG RUSH71Haynes King vs Boston College (10/21/2023)PASS ATTEMPTS41Haynes King at Ole Miss (09/16/2023)PASS COMPLETIONS28Haynes King at Ole Miss (09/16/2023)YARDS PASSING348Haynes King vs Bowling Green (09/30/2023)TD PASSES4Haynes King vs Bowling Green (09/30/2023)COMPLETIONS28Haynes King vs South Carolina 10/28/2023)LONG PASS55Haynes King vs South Carolina 5t. (09/09/2023)LONG PASS55Haynes King vs South Carolina 10/28/2023)PARSE8Eric Singleton, Jr. vs North Carolina (10/28/2023)YARDS RECEIVING131Dominick Blaylock vs Bowling Green (09/30/2023)YARDS RECEIVING131Dominick Blaylock vs Bowling Green (09/30/2023)TD RECEPTIONS2Malik Rutherford vs North Carolina (10/28/2023)VARDS RECEIVING131Dominick Blaylock vs Bowling Green (09/30/2023)TD RECEPTIONS2Malik Rutherford vs Louisville (09/01/2023)UNTS6David Shanahan t Miami (FL) (10/07/2023)PUNTS6David Shanahan vs North Carolina (10/28/2023)LONG PUNT61David Shanahan vs North Carolina (10/28/2023)LONG PUNT61David Shanahan vs North Carolina (10/28/2023)LONG PUNT RETURN20Dominick Blaylock vs South Carolina St. (09/09/2023)LONG			
TD RUSHES2Trey Cooley vs Louisville (09/01/2023)LONG RUSH71Haynes King vs Boston College (10/21/2023)PASS ATTEMPTS41Haynes King at Ole Miss (09/16/2023)PASS COMPLETIONS28Haynes King at Ole Miss (09/16/2023)YARDS PASSING348Haynes King vs Bowling Green (09/30/2023)TD PASSES4Haynes King vs Bowling Green (09/30/2023)TD PASSES4Haynes King vs South Carolina (10/28/2023)LONG PASS55Haynes King vs South Carolina St. (09/09/2023)LONG PASS55Haynes King vs South Carolina St. (09/09/2023)RECEPTIONS8Eric Singleton, Jr. vs North Carolina (10/28/2023)YARDS RECEIVING131Dominick Blaylock vs Bowling Green (09/30/2023)TD RECEPTIONS2Malik Rutherford vs North Carolina (10/28/2023)VARDS RECEIVING131Dominick Blaylock vs Bowling Green (09/30/2023)TOR RECEPTIONS2Malik Rutherford vs North Carolina (10/28/2023)PUNTS6David Shanahan at Miami (FL) (10/07/2023)PUNTS6David Shanahan at Miami (FL) (10/07/2023)PUNTS INSIDE 203David Shanahan vs North Carolina (10/28/2023)LONG PUNT RETURN43Christian Leary vs Bowling Green (09/30/2023)LONG FURT RETURN43Shanahan vs North Carolina (10/28/2023)LONG PUNT RETURN44.5David Shanahan vs North Carolina (10/28/2023)LONG PUNT RETURN61David Shanahan vs North Carolina (10/28/2023)LONG PUNT RETURN43Christian Leary vs Bowling Green (09/30/2	RUSHES	22	Dontae Smith vs North Carolina (10/28/2023)
LONG RUSH71Haynes King vs Boston College (10/21/2023)PASS ATTEMPTS41Haynes King at Ole Miss (09/16/2023)PASS COMPLETIONS28Haynes King vs Dole Miss (09/16/2023)YARDS PASSING348Haynes King vs Bowling Green (09/30/2023)TD PASSES4Haynes King vs Bowling Green (09/30/2023)LONG PASS4Haynes King vs South Carolina (10/28/2023)LONG PASS55Haynes King vs South Carolina St. (09/09/2023)LONG PASS55Haynes King vs South Carolina St. (09/09/2023)LONG PASS55Haynes King vs South Carolina St. (09/09/2023)LONG PASS55Haynes King vs South Carolina (10/28/2023)TD RECEPTIONS8Eric Singleton, Jr. vs North Carolina (10/28/2023)YARDS RECEIVING131Dominick Blaylock vs Bowling Green (09/30/2023)TD RECEPTIONS2Malik Rutherford vs North Carolina (10/28/2023)LONG RECEPTION55Trey Cooley vs South Carolina (10/28/2023)DUNTS6David Shanahan at Miami (FL) (10/07/2023)PUNTING AVG48.5David Shanahan vs North Carolina (10/28/2023)LONG PUNT61David Shanahan vs North Carolina (10/28/2023)LONG PUNT RETURN20Dominick Blaylock vs South Carolina St. (09/09/2023)LONG PUNT RETURN20Dominick Blaylock vs South Carolina St. (09/09/2023)LONG PUNT RETURN43Christian Leary vs Bowling Green (09/30/2023)LONG PUNT RETURN43Christian Leary vs Bowling Green (09/30/2023)LONG KICKOFF RETURN43Christian Leary	YARDS RUSHING	178	Dontae Smith vs North Carolina (10/28/2023)
PASS ATTEMPTS41Haynes King at Ole Miss (09/16/2023)PASS COMPLETIONS28Haynes King at Ole Miss (09/16/2023)YARDS PASSING348Haynes King vs Bowling Green (09/30/2023)TD PASSES4Haynes King vs North Carolina (10/28/2023)LONG PASS4Haynes King vs South Carolina St. (09/09/2023)LONG PASS55Haynes King vs South Carolina St. (09/09/2023)LONG PASS55Haynes King vs South Carolina St. (09/09/2023)RECEPTIONS8Eric Singleton, Jr. vs North Carolina (10/28/2023)YARDS RECEIVING131Dominick Blaylock vs Bowling Green (09/30/2023)TD RECEPTIONS2Malik Rutherford vs North Carolina (10/28/2023)TD RECEPTIONS2Malik Rutherford vs North Carolina (10/28/2023)DOMINC RECEPTIONS2Brett Seither vs North Carolina (10/28/2023)DUNTS6David Shanahan at Miami (FL) (10/07/2023)PUNTS6David Shanahan vs North Carolina (10/28/2023)PUNTS INSIDE 203David Shanahan vs North Carolina (10/28/2023)LONG PUNT RETURN20Dominick Blaylock vs Souling Green (09/30/2023)LONG PUNT RETURN20Dominick Blaylock vs Souling Green (09/30/2023)DAVIS INSIDE 203David Shanahan vs North Carolina (10/28/2023)LONG PUNT RETURN20Dominick Blaylock vs Souling Green (09/30/2023)LONG PUNT RETURN20Dominick Blaylock vs Souling Green (09/30/2023)LONG SUMT RETURN20Dominick Blaylock vs Souling Green (09/20/203)LONG SUMT RETURN20	TD RUSHES	2	Trey Cooley vs Louisville (09/01/2023)
PASS COMPLETIONS28Haynes King at Ole Miss (09/16/2023)YARDS PASSING348Haynes King vs Bowling Green (09/30/2023)TD PASSES4Haynes King vs North Carolina (10/28/2023)Haynes King vs South Carolina St. (09/09/2023)4Haynes King vs South Carolina St. (09/09/2023)LONG PASS55Haynes King vs South Carolina St. (09/09/2023)Haynes King vs South Carolina St. (09/09/2023)Haynes King vs South Carolina St. (09/09/2023)RECEPTIONS8Eric Singleton, Jr. vs North Carolina (10/28/2023)YARDS RECEIVING131Dominick Blaylock vs Bowling Green (09/30/2023)TD RECEPTIONS2Malik Rutherford vs North Carolina (10/28/2023)LONG RECEPTION55Trey Cooley vs South Carolina (10/28/2023)LONG RECEPTION55Malik Rutherford vs Louisville (09/01/2023)PUNTS6David Shanahan at Miami (FL) (10/07/2023)PUNTS INSIDE 203LONG PUNT RETURN20LONG KICKOFF RETURN43Christian Leary vs Bowling Green (09/30/2023)TACKLES10Myles Sims at Wake Forest (09/23/2023)	LONG RUSH	71	Haynes King vs Boston College (10/21/2023)
YARDS PASSING348Haynes King vs Bowling Green (09/30/2023)TD PASSES4Haynes King vs North Carolina (10/28/2023)4Haynes King vs South Carolina St. (09/09/2023)4Haynes King vs South Carolina St. (09/09/2023)LONG PASS5555Haynes King vs South Carolina St. (09/09/2023)RECEPTIONS856Eric Singleton, Jr. vs North Carolina (10/28/2023)YARDS RECEIVING13110Dominick Blaylock vs Bowling Green (09/30/2023)TD RECEPTIONS28Malik Rutherford vs North Carolina (10/28/2023)1028Brett Seither vs North Carolina (10/28/2023)105510RECEPTIONS2Malik Rutherford vs North Carolina (10/28/2023)105510Trey Cooley vs South Carolina St. (09/09/2023)105510Malik Rutherford vs Louisville (09/01/2023)10610David Shanahan at Miami (FL) (10/07/2023)10901090109010901010101010310<	PASS ATTEMPTS	41	Haynes King at Ole Miss (09/16/2023)
TD PASSES4Haynes King vs North Carolina (10/28/2023)4Haynes King vs North Carolina (10/28/2023)4Haynes King vs South Carolina St. (09/09/2023)4Haynes King vs South Carolina St. (09/09/2023)4Haynes King vs South Carolina St. (09/09/2023)55Haynes King vs South Carolina St. (09/09/2023)7RECEPTIONS8Eric Singleton, Jr. vs North Carolina (10/28/2023)7YARDS RECEIVING131Dominick Blaylock vs Bowling Green (09/30/2023)7TD RECEPTIONS2Malik Rutherford vs North Carolina (10/28/2023)2Brett Seither vs North Carolina (10/28/2023)2Brett Seither vs North Carolina (10/28/2023)2Brett Seither vs North Carolina (10/28/2023)2Boavid Shanahan at Miami (FL) (10/07/2023)2PUNTS3David Shanahan vs North Carolina (10/28/2023)2David Shanahan vs North Carolina (10/28/2023)2David Shanahan vs North Carolina (10/28/2023)3David Shanahan vs North Carolina (10/28/2023)4LONG PUNT4David Shanahan vs North Carolina (10/28/2023)4Dominick Blaylock vs South Carolina St. (09/09/2023)4Long FRETURN4Christian Leary vs Bowling Green (09/30/2023)4LONG KICKOFF RETURN4Kyle Kennard at Wake Forest (09/23/2023)5SACKS4Kyle Kennard at Wake Forest (09/23/2023)	PASS COMPLETIONS	28	Haynes King at Ole Miss (09/16/2023)
4Haynes King vs Bowling Green (09/30/2023)4Haynes King vs South Carolina St. (09/09/2023)LONG PASS5555Haynes King vs South Carolina St. (09/09/2023)RECEPTIONS874RDS RECEIVING13110Dominick Blaylock vs Bowling Green (09/30/2023)7D RECEPTIONS28Eric Singleton, Jr. vs North Carolina (10/28/2023)7D RECEPTIONS29Malik Rutherford vs North Carolina (10/28/2023)1028Brett Seither vs North Carolina (10/28/2023)1029Brett Seither vs North Carolina (10/28/2023)105510Malik Rutherford vs North Carolina (10/28/2023)111012Brett Seither vs North Carolina (10/28/2023)131014Malik Rutherford vs North Carolina (10/28/2023)15Malik Rutherford vs Louisville (09/01/2023)15Malik Rutherford vs Louisville (09/01/2023)15Malik Rutherford vs Louisville (09/01/2023)15David Shanahan vs North Carolina (10/28/2023)15David Shanahan vs North Carolina (10/28/2023)15David Shanahan vs North Carolina (10/28/2023)15David Shanahan vs Louisville (09/01/2023)15David Shanahan vs North Carolina (10/28/2023)15David Shanahan vs Louisville (09/01/2023)15Dominick Blaylock vs South Carolina St. (09/09/2023)15LONG PUNT RETURN10Myles Sims at Wake Forest (09/23/2023)15Ma	YARDS PASSING	348	Haynes King vs Bowling Green (09/30/2023)
4Haynes King vs South Carolina St. (09/09/2023)LONG PASS55Haynes King vs South Carolina St. (09/09/2023)RECEPTIONS8YARDS RECEIVING131Dominick Blaylock vs Bowling Green (09/30/2023)TD RECEPTIONS2Malik Rutherford vs North Carolina (10/28/2023)TD RECEPTIONS2Malik Rutherford vs North Carolina (10/28/2023)TD RECEPTIONS2Malik Rutherford vs North Carolina (10/28/2023)LONG RECEPTION55Trey Cooley vs South Carolina St. (09/09/2023)PUNTS6David Shanahan at Miami (FL) (10/07/2023)PUNTS61David Shanahan vs North Carolina (10/28/2023)LONG PUNT61David Shanahan vs North Carolina (10/28/2023)LONG PUNT RETURN20Dominick Blaylock vs South Carolina St. (09/09/2023)LONG KICKOFF RETURN43Christian Leary vs Bowling Green (09/30/2023)TACKLES10Myles Sims at Wake Forest (09/23/2023)	TD PASSES	4	Haynes King vs North Carolina (10/28/2023)
LONG PASS55Haynes King vs South Carolina St. (09/09/2023)RECEPTIONS8Eric Singleton, Jr. vs North Carolina (10/28/2023)YARDS RECEIVING131Dominick Blaylock vs Bowling Green (09/30/2023)TD RECEPTIONS2Malik Rutherford vs North Carolina (10/28/2023)TD RECEPTIONS2Malik Rutherford vs North Carolina (10/28/2023)LONG RECEPTION55Trey Cooley vs South Carolina (10/28/2023)PUNTS6David Shanahan at Miami (FL) (10/07/2023)PUNTS6David Shanahan at Miami (FL) (10/07/2023)PUNTS INSIDE 203David Shanahan vs North Carolina (10/28/2023)LONG PUNT RETURN20Dominick Blaylock vs South Carolina St. (09/09/2023)LONG FRETURN43Christian Leary vs Bowling Green (09/30/2023)LONG KICKOFF RETURN44Kyle Kennard at Wake Forest (09/23/2023)		4	
Face prionsHaynes King vs Louisville (09/01/2023)RECEPTIONSEric Singleton, Jr. vs North Carolina (10/28/2023)YARDS RECEIVING131Dominick Blaylock vs Bowling Green (09/30/2023)TD RECEPTIONS2Malik Rutherford vs North Carolina (10/28/2023)LONG RECEPTION55Trey Cooley vs South Carolina St. (09/09/2023)PUNTS6David Shanahan at Miami (FL) (10/07/2023)PUNTS6David Shanahan vs North Carolina (10/28/2023)LONG PUNT61David Shanahan vs North Carolina (10/28/2023)PUNTS INSIDE 203David Shanahan vs North Carolina (10/28/2023)LONG PUNT RETURN20Dominick Blaylock vs South Carolina (10/28/2023)LONG KICKOFF RETURN43Christian Leary vs Bowling Green (09/30/2023)TACKLES10Myles Sims at Wake Forest (09/23/2023)SACKS4Kyle Kennard at Wake Forest (09/23/2023)		4	
RECEPTIONS8Eric Singleton, Jr. vs North Carolina (10/28/2023)YARDS RECEIVING131Dominick Blaylock vs Bowling Green (09/30/2023)TD RECEPTIONS2Malik Rutherford vs North Carolina (10/28/2023)LONG RECEPTION55Trey Cooley vs South Carolina St. (09/09/2023)LONG RECEPTION55Trey Cooley vs South Carolina St. (09/09/2023)PUNTS6David Shanahan at Miami (FL) (10/07/2023)PUNTS6David Shanahan at Miami (FL) (10/07/2023)PUNTS INSIDE 203David Shanahan vs North Carolina (10/28/2023)LONG PUNT RETURN20Dominick Blaylock vs South Carolina St. (09/09/2023)LONG KICKOFF RETURN43Christian Leary vs Bowling Green (09/30/2023)TACKLES10Myles Sims at Wake Forest (09/23/2023)SACKS4Kyle Kennard at Wake Forest (09/23/2023)	LONG PASS	55	Haynes King vs South Carolina St. (09/09/2023)
YARDS RECEIVING131Dominick Blaylock vs Bowling Green (09/30/2023)TD RECEPTIONS2Malik Rutherford vs North Carolina (10/28/2023)2Brett Seither vs North Carolina (10/28/2023)2Statk Rutherford vs Louisville (09/01/2023)2Malik Rutherford vs Louisville (09/01/2023)2PUNTS3David Shanahan at Miami (FL) (10/07/2023)4Bavid Shanahan vs North Carolina (10/28/2023)2David Shanahan vs North Carolina (10/28/2023)2David Shanahan vs North Carolina (10/28/2023)3David Shanahan vs North Carolina (10/28/2023)4David Shanahan vs North Carolina (10/28/2023)4Dominick Blaylock vs South Carolina St. (09/09/2023)4Dominick Blaylock vs South Carolina St. (09/09/2023)4Christian Leary vs Bowling Green (09/30/2023)5AcKES104Kyle Kennard at Wake Forest (09/23/2023)		55	Haynes King vs Louisville (09/01/2023)
TD RECEPTIONS2Malik Rutherford vs North Carolina (10/28/2023)2Brett Seither vs North Carolina (10/28/2023)2Brett Seither vs North Carolina (10/28/2023)LONG RECEPTION5555Trey Cooley vs South Carolina St. (09/09/2023)9UNTS6PUNTS6PUNTING AVG48.5LONG PUNT61David Shanahan vs North Carolina (10/28/2023)PUNTS INSIDE 203DAVId Shanahan vs North Carolina (10/28/2023)LONG PUNT RETURNLONG KICKOFF RETURN43Christian Leary vs Bowling Green (09/30/2023)TACKLES10Myles Sims at Wake Forest (09/23/2023)SACKS4Kyle Kennard at Wake Forest (09/23/2023)	RECEPTIONS	8	Eric Singleton, Jr. vs North Carolina (10/28/2023)
2Brett Seither vs North Carolina (10/28/2023)LONG RECEPTION55Trey Cooley vs South Carolina St. (09/09/2023)PUNTS55Malik Rutherford vs Louisville (09/01/2023)PUNTING AVG6David Shanahan at Miami (FL) (10/07/2023)LONG PUNT61David Shanahan vs North Carolina (10/28/2023)PUNTS INSIDE 203David Shanahan vs North Carolina (10/28/2023)LONG PUNT RETURN20Dominick Blaylock vs South Carolina St. (09/09/2023)LONG KICKOFF RETURN43Christian Leary vs Bowling Green (09/30/2023)TACKLES10Myles Sims at Wake Forest (09/23/2023)SACKS4Kyle Kennard at Wake Forest (09/23/2023)	YARDS RECEIVING	131	Dominick Blaylock vs Bowling Green (09/30/2023)
LONG RECEPTION55Trey Cooley vs South Carolina St. (09/09/2023) 55PUNTS6David Shanahan at Miami (FL) (10/07/2023)PUNTING AVG48.5David Shanahan vs North Carolina (10/28/2023)LONG PUNT61David Shanahan vs North Carolina (10/28/2023)PUNTS INSIDE 203David Shanahan vs North Carolina (10/28/2023)LONG PUNT RETURN20Dominick Blaylock vs South Carolina St. (09/09/2023)LONG KICKOFF RETURN43Christian Leary vs Bowling Green (09/30/2023)TACKLES10Myles Sims at Wake Forest (09/23/2023)SACKS4Kyle Kennard at Wake Forest (09/23/2023)	TD RECEPTIONS	2	Malik Rutherford vs North Carolina (10/28/2023)
55Malik Rutherford vs Louisville (09/01/2023)PUNTS6David Shanahan at Miami (FL) (10/07/2023)PUNTING AVG48.5David Shanahan vs North Carolina (10/28/2023)LONG PUNT61David Shanahan vs North Carolina (10/28/2023)PUNTS INSIDE 203David Shanahan vs Louisville (09/01/2023)LONG PUNT RETURN20Dominick Blaylock vs South Carolina St. (09/09/2023)LONG KICKOFF RETURN43Christian Leary vs Bowling Green (09/30/2023)TACKLES10Myles Sims at Wake Forest (09/23/2023)SACKS4Kyle Kennard at Wake Forest (09/23/2023)		2	Brett Seither vs North Carolina (10/28/2023)
PUNTS6David Shanahan at Miami (FL) (10/07/2023)PUNTING AVG48.5David Shanahan vs North Carolina (10/28/2023)LONG PUNT61David Shanahan vs North Carolina (10/28/2023)PUNTS INSIDE 203David Shanahan vs Louisville (09/01/2023)LONG PUNT RETURN20Dominick Blaylock vs South Carolina St. (09/09/2023)LONG KICKOFF RETURN43Christian Leary vs Bowling Green (09/30/2023)TACKLES10Myles Sims at Wake Forest (09/23/2023)SACKS4Kyle Kennard at Wake Forest (09/23/2023)	LONG RECEPTION	55	Trey Cooley vs South Carolina St. (09/09/2023)
PUNTING AVG48.5David Shanahan vs North Carolina (10/28/2023)LONG PUNT61David Shanahan vs North Carolina (10/28/2023)PUNTS INSIDE 203David Shanahan vs Louisville (09/01/2023)LONG PUNT RETURN20Dominick Blaylock vs South Carolina St. (09/09/2023)LONG KICKOFF RETURN43Christian Leary vs Bowling Green (09/30/2023)TACKLES10Myles Sims at Wake Forest (09/23/2023)SACKS4Kyle Kennard at Wake Forest (09/23/2023)		55	Malik Rutherford vs Louisville (09/01/2023)
LONG PUNT61David Shanahan vs North Carolina (10/28/2023)PUNTS INSIDE 203David Shanahan vs Louisville (09/01/2023)LONG PUNT RETURN20Dominick Blaylock vs South Carolina St. (09/09/2023)LONG KICKOFF RETURN43Christian Leary vs Bowling Green (09/30/2023)TACKLES10Myles Sims at Wake Forest (09/23/2023)SACKS4Kyle Kennard at Wake Forest (09/23/2023)	PUNTS	6	David Shanahan at Miami (FL) (10/07/2023)
PUNTS INSIDE 203David Shanahan vs Louisville (09/01/2023)LONG PUNT RETURN20Dominick Blaylock vs South Carolina St. (09/09/2023)LONG KICKOFF RETURN43Christian Leary vs Bowling Green (09/30/2023)TACKLES10Myles Sims at Wake Forest (09/23/2023)SACKS4Kyle Kennard at Wake Forest (09/23/2023)	PUNTING AVG	48.5	David Shanahan vs North Carolina (10/28/2023)
LONG PUNT RETURN20Dominick Blaylock vs South Carolina St. (09/09/2023)LONG KICKOFF RETURN43Christian Leary vs Bowling Green (09/30/2023)TACKLES10Myles Sims at Wake Forest (09/23/2023)SACKS4Kyle Kennard at Wake Forest (09/23/2023)	LONG PUNT	61	David Shanahan vs North Carolina (10/28/2023)
LONG KICKOFF RETURN43Christian Leary vs Bowling Green (09/30/2023)TACKLES10Myles Sims at Wake Forest (09/23/2023)SACKS4Kyle Kennard at Wake Forest (09/23/2023)	PUNTS INSIDE 20	3	David Shanahan vs Louisville (09/01/2023)
TACKLES 10 Myles Sims at Wake Forest (09/23/2023) SACKS 4 Kyle Kennard at Wake Forest (09/23/2023)	LONG PUNT RETURN	20	Dominick Blaylock vs South Carolina St. (09/09/2023)
SACKS 4 Kyle Kennard at Wake Forest (09/23/2023)	LONG KICKOFF RETURN	43	Christian Leary vs Bowling Green (09/30/2023)
	TACKLES	10	Myles Sims at Wake Forest (09/23/2023)
TACKLES FOR LOSS 4 Kyle Kennard at Wake Forest (09/23/2023)	SACKS	4	Kyle Kennard at Wake Forest (09/23/2023)
	TACKLES FOR LOSS	4	Kyle Kennard at Wake Forest (09/23/2023)





Georgia Tech - Game Highs

RUSHES	48	
YARDS RUSHING	348	North Carolina (10/28/2023)
YARDS PER RUSH	8.1	South Carolina St. (09/09/2023)
TD RUSHES	2	North Carolina (10/28/2023)
	2	Boston College (10/21/2023)
	2	at Miami (FL) (10/07/2023)
	2	South Carolina St. (09/09/2023)
	2	Louisville (09/01/2023)
PASS ATTEMPTS	42	at Ole Miss (09/16/2023)
PASS COMPLETIONS	28	at Ole Miss (09/16/2023)
YARDS PASSING	348	Bowling Green (09/30/2023)
YARDS PER PASS	9.8	Louisville (09/01/2023)
TD PASSES	4	North Carolina (10/28/2023)
	4	Bowling Green (09/30/2023)
	4	South Carolina St. (09/09/2023)
TOTAL PLAYS	89	at Ole Miss (09/16/2023)
TOTAL OFFENSE	635	North Carolina (10/28/2023)
YARDS PER PLAY	8.6	South Carolina St. (09/09/2023)
POINTS	48	South Carolina St. (09/09/2023)
SACKS BY	8	at Wake Forest (09/23/2023)
FIRST DOWNS	29	North Carolina (10/28/2023)
PENALTIES	14	at Wake Forest (09/23/2023)
PENALTY YARDS	142	at Wake Forest (09/23/2023)
TURNOVERS	3	Boston College (10/21/2023)
	3	Bowling Green (09/30/2023)
PUNTS	6	at Miami (FL) (10/07/2023)
PUNTING AVG	48.5	North Carolina (10/28/2023)
LONG PUNT	61	North Carolina (10/28/2023)
PUNTS INSIDE 20	3	Louisville (09/01/2023)
LONG PUNT RETURN	20	South Carolina St. (09/09/2023)
		1

