# ENRGIA TEI

131<sup>ST</sup> SEASON • 4 NATIONAL CHAMPIONSHIPS • 15 CONFERENCE CHAMPIONSHIPS • 45 BOWL APPEARANCES • 25 BOWL VICTORIES

7

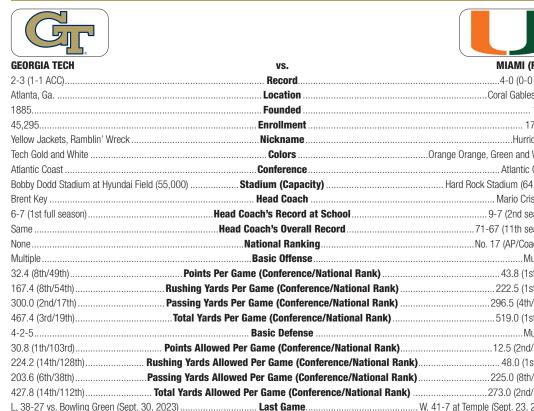
18

25

# GEORGIA TECH (2-3, 1-1 ACC) AT NO. 17 MIAMI (FLA.) (4-0, 0-0 ACC)

SATURDAY, OCTOBER 7, 2023 • 8 P.M. ET • MIAMI GARDENS, FLA. • HARD ROCK STADIUM

#### **MATCHUP AT A GLANCE**



#### **TOP STORYLINES**

 Georgia Tech begins a stretch of six-straight Atlantic Coast Conference games at No. 17 Miami (Fla.).

• While Georgia Tech (2-3, 1-1 ACC) is playing its third ACC game of the season, Saturday's contest is the first conference game of the season for Miami (4-0).

• The Yellow Jackets are in search of their third-straight win over a nationally ranked ACC opponent on the road. Last season, Georgia Tech went 2-0 against ranked ACC teams on the road, winning 26-21 at No. 24 Pitt (Oct. 1) and 21-17 at No. 13/11 North Carolina (Nov. 19).

• The last three meetings between Georgia Tech and Miami at Hard Rock Stadium have been decided by one (25-24 Miami win in 2017), seven (28-21 GT overtime win in 2019) and three (33-30 Miami win in 2021) points.

· Georgia Tech continues to boast one of the nation's top offenses, as it ranks 19th nationally in total offense at 467.4 yards per game.

• Leading he way for the Yellow Jackets' high-powered offense is QB Haynes King, who ranks among the nation's leaders in touchdown passes (fourth - 15), points responsible for (eighth - 96), total offense (ninth - 331.2 ypg), passing yards (10th - 1,480) and passing efficiency (23rd - 164.3).

• King is one of only two NCAA Division I FBS players with at least 1,400 passing yards, 150 rushing yards and 15 touchdown passes this season and only the second ACC player in the past 25 years to accomplish the feat in his team's first five games of the season.

	Miami (Fla.)
SERIES HISTORY	Miami (Fla.) Xavier Restrepo
Series Record (Streak):	TACKLES
at Georgia Tech: Georgia Tech leads 10-6	Georgia Tech
at Miami (Fla.): Miami leads 9-3	Kyle Kennard
Neutral Sites:	Miami (Fla.)
at Miami (Fla.):	Francisco Mauigoa



( <b>FLA.)</b> (4-0,	0-0 ACC	,)				RGIA TECH SCHED		JLIS
ADIUM					<ul> <li>Overall: 2-3</li> <li>Home: 1-2</li> </ul>	ACC: 1-1   Place   Away: 1-1   Neutr		rook: 11
						ponent	Time/Result	
					· · · · · · · · · · · · · · · · · · ·	- LOUISVILLE*^ (Fri.)	L, 39-34	ESPN
					Sept. 9 <b>SO</b>	UTH CAROLINA STATE	W, 48-13	ACCNX
					Sept. 16 at N	No. 17/19 Ole Miss	L, 48-23	SECN
					Sept. 23 at -	/rv Wake Forest*	W, 30-16	CW
					Sept. 30 BO	WLING GREEN	L, 38-27	ACCN
						No. 17 Miami (Fla.)*	8 p.m.	ACCN
						STON COLLEGE*	TBA	TBA
					Oct. 28 No.	. 14/13 N. CAROLINA*	TBA	TBA
	0	•			Nov. 4 at V	/irginia*	TBA	TBA
					Nov. 11 at r	v/rv Clemson*	TBA	TBA
					Nov. 18 SY	RACUSE*	TBA	TBA
ol		g	-7 (2nd se	eason)	Nov. 25 No.	. 1 GEORGIA	TBA	ТВА
d		71-6	67 (11th se	eason)		rn; Home games in <b>BOLD</b>		TDA
nal Rank) ational Rank)			M 43.8 (1s	ultiple st/8th)	Ranks for past Ranks for curre	Game (Mercedes-Benz Sta games = AP/Coaches rani nt/future games = current =	ks at time of g	
ational Rank)			296.5 (4th	/21st)	ON THE AI			
tional Rank)			.519.0 (18	st/7th)	TV: ACC Netv			
			M	ultiple	• Play-by-P	lay		. Wes Durhan
ational Rank)			,	'	• Analyst		Ti	m Hasselbec
ce/National Ran					• Sideline R	leporter	Taylo	or Tannebaun
ce/National Ran					Mobile App: ESPN			
/National Rank)					Online: Watch	ESPN.com		
	W, 41-7 a	it Temple	(Sept. 23,	2023)	RADIO: Geor	gia Tech Sports Network	ζ	
TALE OF THE 1	<b>TAPE</b>				• Plav-bv-P	lay		Andv Demetra
Average heights and	d weights of I	olayers liste	ed on both	teams'		-		
	depth ch	arts:				leporter		
Georgia Tech				i (Fla.)		A (dependent on Atlanta B		,
6-5, 303						ia: Visit RamblinWreck.cor		,
6-5, 235 <b>Offe</b>	-				ľ ľ	ISXM 136 or 193		milato not
6-0, 189		•				GT Yellow Jackets, SiriusX	M Tunolo	
6-4, 279					Online: Ramb		ivi, tutioiti	
6-2, 222	Linebac	kers	6	-0, 209			-	
6-1, 187	Defensive	Backs	6	-1, 192		ECH'S LAST GAM		1 20 27
	DEODMEDO	. AT A CI				Green		
PASSING	RFORMERS COMP.	ATT. IN		TD		Atlanta. Ga		
Georgia Tech						e	(	, , ,
Haynes King Miami (Fla.)	107	166 4	1,480	15		ıg		
Tyler Van Dyke	74	99 1	1,042	11		g		
RUSHING	ATT.	YDS.	AVG.	TD		ers		
<u>Georgia Tech</u>	A11.	105.	Avu.	10		ie Ig		
Jamal Haynes	65	376	5.8	2				
Trey Cooley Miami (Fla.)	41	211	5.1	3		vays		
Henry Parrish, Jr.	42	331	7.9	3	Passing Lea	•		
RECEIVING	NO.	YDS.	AVG.	TD	,	King	23-37-2, 34	8 yds., 4 TD
<u>Georgia Tech</u>					Receiving L		_	10/
Eric Singleton, Jr.	18	335	18.6	5		ck Blaylock		
Malik Rutherford Miami (Fla.)	22	257	11.7	1		gleton, Jr	4 rec., 8	5 yas., 1 ID
Xavier Restrepo	24	355	14.8	2	Rushing Lea		P	ripe 15 udo
TACKLES	UT A'		TFL	SACK		łaynes King		
Georgia Tech	51 A		11°E	ONUR	Defensive Le	•	10 0411	, zu yus.
Kyle Kennard	15 14		5.5	4.0		Brooks	9	TKL, 1 PBU
LaMiles Brooks	12 1	1 23			Doul Me			TEL 1 DRU

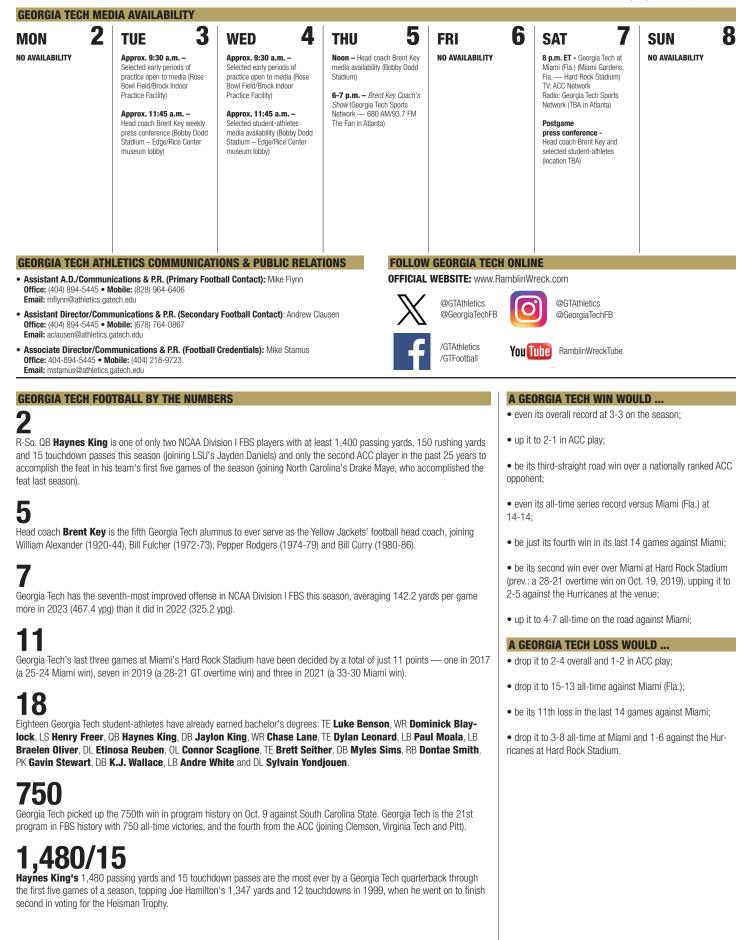
Paul Moala......6 TKL, 1.0 TFL, 1 PBU

Eddie Kelly ......5 TKL, 1.5 TFL, 0.5 SK

**2023 GEORGIA TECH SCHEDULE/RESULTS** 

#### **2023 GEORGIA TECH FOOTBALL GAME NOTES**

GAME 6 AT NO. 17 MIAMI (FLA.) • SATURDAY, OCTOBER 7





Brent Key, a Georgia Tech alumnus and football letterwinner, was officially named the 21st head coach in Tech football history by Institute President Dr. Ángel Cabreraand director of athletics J Batt on Nov. 29, 2022.

Key takes the reins of the program after leading the Yellow Jackets to a 4-4 record over the final eight games of the 2022 season as interim head coach. The four wins included two road victories over nationally ranked opponents - a 26-21 win at No. 24 Pitt in his first game at the helm on Oct. 1 and a 21-17 triumph at No. 11 North Carolina on Nov. 19. The Jackets overcame a plethora of injuries including to its top two quarterbacks - to finish 5-7 overall and 4-4 in Atlantic Coast Conference play after a 1-3 (0-1 ACC) start. The overall and conference win totals were Tech's highest since 2018, as was its fourth-place finish in the ACC Coastal Division standings (the Jackets defeated all three teams that finished ahead of them in the division standings - North Carolina, Pitt and Duke)

A 2001 Georgia Tech graduate (management), Key is the fifth Tech alumnus to serve as the Yellow Jackets' head coach, joining William Alexander (1912 graduate; head coach from 1920-44), Bill Fulcher (1956; 1972-73), Pepper Rodgers (1955; 1974-79) and Bill Curry (1965; 1980-86). Key played offensive line for the Jackets from 1997-2000.

Prior to being named Georgia Tech's interim head coach on Sept. 26 of last season, Key was in his fourth season as the Yellow Jackets' assistant head coach, run game coordinator and offensive line coach. In his four seasons at his alma mater, Georgia Tech's run game produced an all-American, three all-Atlantic Coast Conference honorees and finished in the top half of the ACC in rushing offense twice. Key has also mentored a pair of all-ACC offensive linemen.

Despite battling a rash of injuries across the offensive front throughout the season, 2021 marked the second-straight season that Tech's rushing offense ranked in the top half of the ACC under Key's watch, with tackle Devin Cochran earning honorable-mention all-ACC recognition before going on to sign with the National Football League's Cincinnati Bengals.

In 2020, the Jackets ranked fourth in the ACC in fewest sacks allowed (2.3 per game) and fifth in the league in rushing (190.8 yards per game), all with a true freshman (Jordan Williams) starting 9-of-10 games at right tackle.

Despite a multitude of injuries, the Jackets' offensive line improved throughout the 2019 season, as it went through the monumental transition from an option-based scheme to a pro-style, spread attack. During a one late-season three-game stretch, Tech faced teams that ranked first (Pitt), fourth (Miami) and eighth (Virginia) nationally in sacks. Tech's offensive front allowed just five total sacks in those three games, including none against eventual ACC Coastal Division champion Virginia. In all, the Jackets didn't surrender a sack in two of its final four contests.

Key came back to his alma mater after three seasons as offensive line coach at Alabama (2016-18), where he helped lead the Crimson Tide to two Southeastern Conference championships, three College Football Playoff championship games and the 2017 national title.

In each of his three seasons at Alabama, Key's offensive lines were finalists for the Joe Moore Award, which is presented annually to the nation's top offensive front, and was the only group in the nation to receive the honor all three seasons. He also coached four All-Americans (including two unanimous picks - tackle Cam Robinson in 2016 and tackle Jonah Williams in 2018) and nine all-SEC selections (including seven first-teamers) during his time with the Tide. In addition to being unanimous All-Americans, Robinson won the 2016 Outland Trophy as the nation's best interior lineman and Williams was a finalist for the award in '18. They also won the Jacobs Blocking Trophy (SEC's top offensive lineman) in '16 and '18, respectively.

Seven linemen that Key coached in his three seasons at Alabama went on to be selected in the National Football League Draft — Jedrick Wills (No. 10 overall, Cleveland Browns, 2020), Williams (No. 11 overall, Cincinnati Bengals, 2019), Alex Leatherwood (No. 17 overall, Las Vegas Raiders, 2021), Robinson (No. 34 overall, Jacksonville Jaguars, 2017), Ross Pierschbacher (fifth round, Washington Redskins, 2019), Bradley Bozeman (sixth round, Baltimore Ravens, 2018) and Deonte Brown (sixth round, Carolina Panthers, 2021).

Key was also lauded for his work on the recruiting trail at Alabama. He was tabbed as the nation's No. 2 recruiter by 247Sports for his work in landing the Crimson Tide's 2019 class and the No. 1 recruiter in the nation for his efforts with the 2020 class.

Prior to his three-year stint at Alabama, Key spent 11 seasons at UCF (2005-15). He started at UCF as a graduate assistant and worked his way up to assistant head coach (2012-15) and offensive coordinator (2014-15). He also coached tight ends for three seasons (2006-08), offensive line for six seasons (2009-14), running backs for one season (2015), was special teams coordinator for one season (2008) and recruiting coordinator for six seasons (2007, 2010-14) with the Knights. In 2012, 2013 and 2014, Key was nominated for the Broyles Award, given to the top assistant coach in college football.

During Key's 11 seasons at UCF, the Knights won four conference championships (2007, 2010, 2013 and 2014), highlighted by a 12-1 campaign in 2013, which culminated with a 52-42 win over No. 6 Baylor. The Knights beat two top-10 teams in '13 (Baylor and No. 8 Louisville) and Key's offensive front, which did not allow a sack against Penn State, Louisville, UConn or Baylor, helped pave the way for UCF to average 441.5 yards and 34.6 points per game, both among the highest marks in program history. His offensive line also provided protection for American Athletic Conference Offensive Player of the Year Blake Bortles.

In his six seasons as UCF's offensive line coach, eight different linemen earned all-conference recognition a total of 16 times and four went on to play in the NFL, including 2011 third-round draft pick Jah Reid. He also coached an NFL draft pick at tight end in Mike Merritt (2008).

During his time at UCF, Key coached under his head coach as a student-athlete at Georgia Tech, George O'Leary.

Key got his start in coaching as a graduate assistant at Georgia Tech in 2001-02 and served as tight ends and running backs coach at Western Carolina in 2004.

Key was a four-year starter in his four seasons as a studentathlete at Georgia Tech (1997-2000). While making 44-straight starts at right guard, Key was a part of a senior class that led Georgia Tech to four-straight bowl appearances for the first time since 1953-56. As a sophomore in 1998, he helped lead Tech to a 10-2 record and a share of the ACC championship. During his junior campaign in 1999, the Jackets ranked No. 1 nationally in total offense (509.0 ypg). He was voted a team captain and all-ACC as a senior in 2000. In all, he was a key cog in an offensive front that helped the Yellow Jackets lead the ACC in rushing three times.

A Clay, Ala. native, Key, 45, was an all-state performer at Hewitt-Trussville H.S. He and his wife, Danielle, have a daughter, Harper.

THE BRENT KEY FILE	GEORGIA TECH ALUMNI T
Personal	TECH FOOTBALL'S HEAD (
Hometown: Clay, Ala.	William Alexander
Education: Georgia Tech, 2001	Graduated from Georgia Tech: 19
Family: Wife: Danielle; Child: Harper	Seasons as head coach: 1920-44 Record as head coach: 134-95-1
Coaching Experience	Bill Fulcher
2001-02 – Georgia Tech (Graduate Assistant)	Graduated from Georgia Tech: 19
2004 – Western Carolina (Tight Ends/Running Backs)	Seasons as head coach: 1972-73
2005 – UCF (Graduate Assistant)	Record as head coach: 12-10-1
2006 – UCF (Tight Ends)	Pepper Rodgers
2007 – UCF (Tight Ends/Recruiting Coordinator)	Graduated from Georgia Tech: 19
2008 – UCF (Tight Ends/Special Teams Coordinator)	Seasons as head coach: 1974-79
2009 – UCF (Offensive Line)	Record as head coach: 34-31-2
2010-11 – UCF (Offensive Line/Recruiting Coordinator)	Bill Curry
2012-13 – UCF – (Asst. Head Coach/OL/Recruiting Coord.)	Graduated from Georgia Tech: 19
2014 – UCF (Asst. Head Coach/OC/OL/Recruiting Coord.)	Seasons as head coach: 1980-8
2015 – UCF (Asst. Head Coach/OL/Running Backs	Record as head coach: 31-43-4
2016-18 – Alabama (Offensive Line)	Brent Key
2019-22 – Georgia Tech (Asst. HC/Run Game Coord./OL)	Graduated from Georgia Tech: 20
2022 – Georgia Tech (Interim Head Coach)	Seasons as head coach: 2022 (in
2023- – Georgia Tech (Head Coach)	Record as head coach: 6-7 (.462

**TO SERVE AS** COACH

912 44 (25 seasons) 15 (.580)

956 73 (Two seasons) (.543)

955 79 (Six seasons) (.522)

965 36 (Seven seasons) (.423)

001 interim); 2023 (permanent) 2)



#### **GEORGIA TECH-MIAMI SERIES HISTORY**

• In a series that dates back to 1955, Georgia Tech and Miami (Fla.) are meeting for the 28th time overall and 19th time as Atlantic Coast Conference foes.

• Miami leads the all-time series, 14-13.

· Georgia Tech won 10 of the first 14 games in the series but Miami has won 10 of the last 13.

• The home team has won 17 of the 27 games in series history.

• The last three games between the Yellow Jackets and Hurricanes at Miami's Hard Rock Stadium have been decided by a total of just 11 points - one in 2017 (a 25-24 Miami win), seven in 2019 (a 28-21 GT overtime win) and three in 2021 (a 33-30 Miami win).

• Georgia Tech is 3-7 all-time at Hard Rock Stadium, which includes a 1-6 record against Miami and a 2-1 record in bowl games played at the venue.

• The Yellow Jackets' only win against Miami at Hard Rock Stadium was a 28-21 overtime triumph on Oc. 19, 2021.

• In bowl games played at Hard Rock Stadium, the Yellow Jackets defeated Mississippi State, 49-34, in the 2014 Capital One Orange Bowl and downed West Virginia, 35-30. in the 1997 Carquest Bowl but dropped a 24-14 decision to lowa in the FedEx Orange Bowl following the conclusion of the 2009 season.

#### **GEORGIA TECH-MIAMI SERIES RESULTS**

	RA	NK		GT RE	SULT
DATE	GT	UM	H/A	W/L/T	SCORE
9/17/1955	10	-	Н	W	14-6
9/26/1964	-	-	Н	W	20-0
11/10/1967	-	-	А	L	7-49
9/27/1968	-	15	Н	L	7-10
9/26/1970	19	-	Н	W	31-21
9/20/1975	-	-	Н	W	38-23
9/17/1977	-	-	Н	W	10-6
10/14/1978	-	-	Н	W	24-19
1/1/2000	17/15	23/23	N1	L	13-28
10/2/2004	-	4/4	Н	L	3-27
11/19/2005	-	3/3	А	W	14-10
10/28/2006	21/21	-	Н	W	30-23
10/13/2007	-	-	А	W	17-14
11/20/2008	-	23/RV	Н	W	41-23
<u>9/17/2009 (TH)</u>	14/13	22/20	А	L	17-33
11/13/2010	-	-	Н	L	10-35
10/22/2011	20/19	-	А	L	7-24
9/22/2012	RV/RV	-	Н	L (OT)	36-42
10/5/2013	RV/RV	14/14	А	L	30-45
10/4/2014	-	-	Н	W	28-17
11/21/2015	-	-	А	L	21-38
10/8/2016	-	14/14	Н	L	21-35
10/14/2017	-	11/10	А	L	24-25
11/10/2018	-	-	Н	W	27-21
10/19/2019	-	-	А	W (OT)	28-21
11/6/2021	-	-	А	L	30-33
11/12/2022	-	-	Н	L	14-35

1 - Toyota Gator Bowl (Jacksonville, Fla.)

#### **GEORGIA TECH AT HARD ROCK STADIUM**

Date	Opponent	Result
Dec. 29, 1997	West Virginia <sup>1</sup>	W, 35-30
Sept. 17, 2009	No. 22 Miami	L, 33-17
Jan. 5, 2010	No. 10 Iowa <sup>2</sup>	L, 24-14
Oct. 22, 2011	Miami	L, 24-7
Oct. 5, 2013	No. 14 Miami	L, 45-30
Dec. 31, 2014	No. 8 Mississippi State <sup>3</sup>	W, 49-34
Nov. 21, 2015	Miami	L, 38-21
Oct. 14, 2017	No. 11 Miami	L, 25-24
Oct. 19, 2019	Miami	W, 28-21 (OT)
Nov. 6, 2021	Miami	L, 33-30
1 - Carquest Bowl		
2 - FedEx Orange B	owl	

3 - Capital One Orange Bowl

GEUKGI	A IECH A	ALL-I IIV	IE VS. AI	Y IUP 2	.5
	ALL	Н	Α	Ν	BOWL
Top 25	95-184-6	50-83-4	28-92-2	17-13	16-8
vs. ACC	32-47	19-21	12-25	1-2	0-0
vs. No. 1	2-12-1	1-4-1	1-8	0-0	0-0
vs. No. 2	0-10-1	0-5-1	0-4	0-1	0-0
vs. No. 3	1-11	0-6	1-5	0-0	0-0
vs. No. 4	3-12	2-8	1-4	0-0	0-0
vs. No. 5	3-13	1-8	2-6	0-0	0-0
vs. No. 6	5-7	3-4	1-4	1-0	1-0
vs. No. 7	3-13	2-5	0-6	1-2	1-1
vs. No. 8	5-10	3-4	1-6	1-0	1-0
vs. No. 9	7-11	4-3	1-6	1-1	1-1
vs. No. 10	4-10	0-4	1-5	3-1	3-1
vs. No. 11	4-7	1-2	1-4	2-1	2-1
vs. No. 12	5-6	2-2	2-4	1-0	1-0
vs. No. 13	7-8	2-2	3-3	1-2	1-1
vs. No. 14	2-12	1-7	1-5	0-0	0-0
vs. No. 15	4-6-2	3-5-1	0-1-1	1-0	1-0
vs. No. 16	5-5-2	4-0-1	1-4-1	0-1	0-0
vs. No. 17	9-6	6-2	1-2	2-2	2-2
vs. No. 18	7-7	4-3	3-4	0-0	0-0
vs. No. 19	7-3	2-1	3-2	2-0	2-0
vs. No. 20	4-8	3-5	1-3	0-0	0-0
vs. No. 21	2-1	2-1	0-0	0-0	0-0
vs. No. 22	2-4	2-2	0-2	0-0	0-0
vs. No. 23	3-1	1-0	2-0	0-1	0-1
vs. No. 24	1-0	0-0	1-0	0-0	0-0
vs. No. 25	2-4*	1-2	0-1	1-1	0-0

CENDOIA TECH ALL TIME ve AD TOD 25

\* One win vacated due to NCAA sanctions

#### **TECH NOTES vs. RANKED OPPONENTS**

• Head coach Brent Key became the second coach in Georgia Tech history to ever defeat a ranked opponent in his first game as the Yellow Jackets' head coach when the Yellow Jackets knocked off No. 24 Pitt, 26-21, on Oct. 1 of last season. Tech head coaches were previously 1-4 when facing nationally ranked teams in their GT debuts (Bill Fulcher - L, 34-3 vs. No. 15 Tennessee - 1972; Pepper Rodgers - L, 31-7 vs. No. 2 Notre Dame - 1974; Bill Curry - L, 26-3 vs. No. 2 Alabama - 1980; Mac McWhorter - W, 24-14 vs. No. 11 Stanford – 2001 Seattle Bowl; Geoff Collins – L, 52-14 vs. No. 1 Clemson - 2019).

· Georgia Tech went 2-3 against ranked opponents in 2022, which marked the first time that the Yellow Jackets beat multiple nationally ranked teams in a season since 2014, when they had three wins over ranked foes.

· Georgia Tech went 2-1 on the road against ranked opponens last season.

2023 ACC STAN	DINGS				
	A	CC	0v	Overall	
Louisville	3-0	1.000	5-0	1.000	
Florida State	2-0	1.000	4-0	1.000	
North Carolina	1-0	1.000	4-0	1.000	
Duke	1-0	1.000	4-1	.800	
Virginia Tech	1-0	1.000	2-3	.400	
NC State	1-1	.500	3-2	.600	
Georgia Tech	1-1	.500	2-3	.400	
Clemson	1-2	.000	3-2	.600	
Boston College	1-2	.000	2-3	.400	
Miami (Fla.)	0-0	.000	4-0	1.000	
Syracuse	0-1	.000	4-1	.800	
Wake Forest	0-1	.000	3-1	.750	
Pitt	0-2	.000	1-4	.200	
Virginia	0-2	.000	0-5	.000	

#### **2023 GEORGIA TECH FOOTBALL GAME NOTES** GAME 6 AT NO. 17 MIAMI (FLA.) • SATURDAY, OCTOBER 7

AS	SOCIATED PRESS	TOP 25	POLL (W	EEK 6)
Tea	m (1st-place votes)	Record	Points	Trend
1.	Georgia (35)	5-0	1501	-
2.	Michigan (12)	5-0	1436	-
3.	Texas (10)	5-0	1426	-
4.	Ohio State (1)	4-0	1357	-
5.	Florida State (4)	4-0	1336	-
6.	Penn State	5-0	1227	-
7.	Washington	5-0	1213	-
8.	Oregon	5-0	1113	1
9.	USC	5-0	1077	-1
10.	Notre Dame	5-1	975	+1
11.	Alabama	4-1	921	+1
12.	Oklahoma	5-0	840	+2
13.	Washington State	4-0	765	+3
14.	North Carolina	4-0	726	+1
15.	Oregon State	4-1	633	+4
16.	Ole Miss	4-1	616	+4
17.	Miami	4-0	589	+1
18.	Utah	4-1	454	-8
19.	Duke	4-1	384	-2
20.	Kentucky	5-0	344	NR
21.	Missouri	5-0	329	2
22.	Tennessee	4-1	306	-1
23.	LSU	3-2	149	-10
24.	Fresno State	5-0	130	+1
25.	Louisville	5-0	90	NR

Others receiving votes: Maryland 81, Kansas State 44, Texas A&M 31, UCLA 19, Tulane 8, Air Force 7, Wisconsin 6, West Virginia 5, Clemson 5, Kansas 3, James Madison 3, Colorado 1

AF	AFCA COACHES TOP 25 POLL (WEEK 6)							
Tear	n (1st-place votes)	Record	Points	Trend				
1.	Georgia (59)	5-0	1589	-				
2.	Michigan (1)	5-0	1503	-				
3.	Ohio State (2)	4-0	1405	-				
4.	Texas (1)	5-0	1381	+1				
5.	Florida State	4-0	1374	-1				
6.	Penn State	5-0	1241	+1				
7.	USC	5-0	1227	-1				
8.	Washington (1)	5-0	1199	-				
9.	Oregon	5-0	1118	-				
10.	Alabama	4-1	996	+1				
11.	Notre Dame	5-1	925	+2				
12.	Oklahoma	5-0	888	+2				
13.	North Carolina	4-0	795	+2				
14.	Washington State	4-0	711	+3				
15.	Ole Miss	4-1	617	+5				
16.	Oregon State	4-1	606	+5				
17.	Miami	4-0	566	+1				
18.	Tennessee	4-1	490	+1				
19.	Utah	4-1	428	-9				
20.	Kentucky	5-0	356	NR				
21.	Duke	4-1	319	-5				
22.	Missouri	5-0	283	-				
23.	LSU	3-2	169	-11				
24.	Fresno State	5-0	144	NR				
25.	Louisville	5-0	99	NR				

Others receiving votes: Maryland 81, Kansas State 73, Texas A&M 59, Air Force 32, UCLA 29, Clemson 18, Iowa 17, Wyoming 12, Kansas 11, Tulane 10, James Madison 8, West Virginia 6, BYU 5, Marshall 3, Wisconsin 3, Ohio 2, Memphis 1, Florida 1

Georgia Tech opponents in italics

 Through five games this season, Georgia Tech's offense is ranked in the top 35 in NCAA Division I FBS in six statistical categories.

#### **OFFENSIVE STATISTICAL RANKINGS - 2023**

Category	No.	National	ACC
Passing Offense	300.0 ypg	17th	2nd
Total Offense	467.4 ypg	19th	3rd
Sacks Allowed	1.20/gm	27th	4th
3rd-Down Conversion Pct.	.485	21st	4th
First Down Offense	117	26th	3rd
Passing Efficiency	160.17	30th	4th

• Georgia Tech is the seventh-most improved offenses in FBS this season, averaging 142.2 yards/game more than it did in 2022.

# MOST IMPROVED OFFENSES, FBS

	2022	2023	
Team	<b>Total Offense</b>	Total Offense	Difference
1. Washington State	360.6	532.3	+171.7
1. Washington State	360.6	532.3	+171.7
2. Colorado State	285.8	454.4	+168.7
3. Texas State	325.2	489.0	+163.8
4. New Mexico	228.1	391.0	+162.9
5. Colorado	281.3	440.0	+158.7
6. Miami (Fla.)	367.4	519.0	+151.6
7. Georgia Tech	325.2	467.4	+142.2
8. UMass	265.8	389.3	+123.5
9. Cincinnati	373.3	490.0	+116.8
10. Liberty	389.2	501.0	+111.8

Research courtesty of the University New Mexico

• The Yellow Jackets have had no less than 380 yards of total offense in a game this season (488 vs. Louisville, 578 vs. South Carolina State, 474 at Ole Miss, 380 at Wake Forest, 417 vs. Bowling Green), which marks only the second time since 2000 that they have had at least 380 yards of offense in each of their first five games of a season (prev.: 2011).

• Tech has amassed at least 470 yards of total offense in three times this season. In four seasons from 2019-22, Tech had a total of just two games with at least 474 yards of offense — Nov. 28, 2020 vs. Duke (523) and Oct. 27, 2021 at Virginia (570).

• On Sept. 9, Georgia Tech produced 578 yards of offense against South Carolina State — its most in a game since 602 yards at USF on Sept. 8, 2018.

• This season marks the first time since 2017 that the Jackets have opened the season by scoring at least 23 points in each of its first five games (41 vs. Tennessee, 37 vs. Jacksonville State, 35 vs. Pitt, 33 vs. North Carolina, 24 vs. Miami).

• Georgia Tech has scored at least 23 points in any fivegame stretch for the first time since the same stretch in 2017.

• Tech's 48 points against S.C. State were its most in a game since a 56-33 win over Duke on Nov. 28, 2020.

• The Yellow Jackets scored 28 of their 34 points against Louisville during an 11:08 span of the second quarter.

• The Jackets' 28 second-quarter points against Louisville were:

- the most Georgia Tech has scored in any quarter since it scored a school-record 34 in the first quarter of its 69-6 win over Alcorn State on Sept. 2, 2015;
- the most they have scored in any quarter against an FBS opponent since they scored 28 in the first quarter of a 56-28 win over Pitt on Oct. 25, 2014.
- tied for the fifth-most in a single quarter in program history;
- tied for the third-most in a single quarter against an FBS opponent in program history.

• Tech's four touchdowns in the second quarter against Louisville:

- are tied for the second-most in a single quarter in program history (5 vs. Alcorn State 2015);
- are tied for the most in a single quarter against an FBS opponent;
- marked only the 15th time in program history that the Jackets scored as many as four touchdowns in a quarter.

• Georgia Tech scored 14 points in its first six offensive plays of last Saturday's game against Bowling Green, which marked the fewest plays that the Yellow Jackets needed to score its first 14 points of a game since it scored 14 points in its first five offensive plays against Georgia Southern in a 35-24 win on Oct. 15, 2016.

Georgia Tech also scored on its first play from scrimmage against Bowling Green (a 53-yard touchdown pass from Haynes King to Eric Singleton Jr.), which marked the first time that the Yellow Jackets scored on their first offensive play of a game since an 81-yard pass from Justin Thomas to Marcus Marshall in a 38-7 win over Vanderbilt on Sept. 17, 2016.

• The opening touchdown against BG also marked Tech's first one-play touchdown drive since an 86-yard touchdown pass from Tobias Oliver to Qua Searcy in the second quarter of a 38-28 win at North Carolina on Nov. 3, 2018

• Georgia Tech has compiled its fourth-, seventh- and eighth- and ninth-highest single-game passing totals since 2002 this season.

	Passing Yds.	Opponent	Year	Result
1.	365	Western Carolina	2011	W, 63-21
2.	359	Pitt	2021	L, 52-21
3.	353	North Carolina	2005	W, 27-21
4.	348	Bowling Green	2023	L, 38-27
5.	326	vs. West Virginia	2006	L, 38-35
6.	314	at UCF	2022	L, 27-10
7.	313	Louisville	2023	L, 39-34
8.	310	S.C. State	2023	W, 48-13
9.	307	at Ole Miss	2023	L, 48-23

• With three-straight 300-yard passing games to open the season, Tech threw for at least 300 yards for the first time in any three-game stretch since Oct. 28-Nov. 18, 2000 (454 at Clemson, 323 vs. Virginia, 354 at Maryland).

• The Yellow Jackets' 28 pass completions at Ole Miss (Sept. 16) were tied for the fifth-most in a game in school histroy and were the most since it completed 30 passes agains Maryland on Oct. 17, 2002.

• The Jackets' 28 completions at Ole Miss were the fourthmost in school history in a game that they did not throw an interception (also the most since 2002 at Maryland). • Georgia Tech completed 19, 23, 24 and 28 passes in its first five games this season, which all rank among its 20-highest completion totals since 2002.

#### **MOST COMPLETIONS IN A GAME (SINCE 2002)**

	Completions	Opponent	Year	Result
1.	28	at Ole Miss	2023	L, 48-23
2.	27	at Virginia	2021	L, 48-40
	27	at Duke	2003	L, 41-17
4.	25	North Carolina	2005	W, 27-21
5.	24	S.C. State	2022	W, 48-13
	24	Miami (Fla.)	2022	L, 35-14
	24	Pitt	2020	L, 52-21
	24	NC State	2003	W, 29-21
9.	23	Bowling Green	2023	L, 38-27
	23	Duke	2022	W, 23-20
	23	Clemson	2022	L, 41-10
	23	at Florida State	2020	W, 16-13
13.	21	at UCF	2022	L, 27-10
	21	at Miami (Fla.)	2021	L, 33-30
15.	20	at Georgia	2022	L, 37-14
	20	at Clemson	2021	L, 14-8
17.	19	Louisville	2023	L, 39-34
	19	at Virginia Tech	2022	W, 28-27
	19	Pitt	2020	L, 34-20

 Seventeen of Georgia Tech's 21 touchdowns this season have been scored by players in their first season as Yellow Jackets — WR Eric Singleton Jr. (5 - true freshman), RB Trey Cooley (4 - transfer from Louisville), WR Abdul Janneh (2 - transfer from Duquesne), TE Brett Seither (2 - transfer from Georgia), WR Dominick Blaylock (transfer from Georgia), QB Haynes King (transfer from Texas A&M), WR Chase Lane (transfer from Texas A&M) and WR Christian Leary (transfer from Alabama).

• Despite the success throwing the ball, a dominant ground game remains imperative for the Jackets' success, as Tech has run for at least 200 yards in eight of its last 16 wins.

 Georgia Tech's 310 rushing yards against South Carolina State (Sept. 9) were its most in a game since 2021 (270 at Virginia - Oct. 23) and the Yellow Jackets' fifth-most in a game since the departure of head coach Paul Johnson and his patented spread option offense following the 2018 season.

#### **MOST RUSHING YARDS IN A GAME (SINCE 2019)**

	Rushing Yds.	Opponent	Year	Result
1.	377	Duke	2020	W, 56-33
2.	275	at Syracuse	2020	L, 37-20
3.	271	Northern Illinois	2021	L, 22-21
4.	270	at Virginia	2021	L, 48-40
7.	310	S.C. State	2023	W, 48-13

 After ranking 121st nationally in third-down conversion percentage last season (.306), Tech ranks 21st nationally with a .485 third-down conversion percentage this season.

• Georgia Tech's 11 third-down conversions (11-of-20) at Ole Miss (Sept. 16) are tied for the 16th-most in school history and were the Yellow Jackets' most in a game since they had 13 (13-of-18) against Tennessee on Sept. 4, 2017.

• Buoyed by two of its 11 third-down conversions, Georgia Tech put together a 17-play 90-yard drive in the second quarter against Ole Miss, which resulted in a 22-yard field goal. The possession was Tech's longest scoring drive in terms of plays since a 17-play, 74-yard drive that resulted in a 21-yard field goal in a 33-7 win over North Carolina on Sept. 30, 2017.

Georgia Tech has not allowed a sack twice this season (Sept. 9 vs. S.C. State and Sept. 23 at Wake Forest) and four times in its last 15 games (including last season vs. Western Carolina on Sept. 10 and at No. 13 North Carolina on Nov. 19). Prior to holding four of its last 15 opponents without a sack, the Yellow Jackets had surrended at least one sack in 19-straight games, dating back to 2020.

• Making the feat of holding Wake Forest without a sack even more impressive is the fact that the Demon Deacons entered the game leading the nation in sacks with 16 through three games.

• The most consistent mark of Georgia Tech's success on offense has been its ability to take care of the football. Since the beginning of 2020, Georgia Tech has had an average of just 1.1 turnovers per game in wins but has averaged 1.9 turnovers per game in losses.

• This season, the Yellow Jackets are plus-four in turnover margin in their two wins and minus-four in their three defeats.

• Georgia Tech's offense is guided by first-year offensive coordinator **Buster Faulker**, who came to Tech after winning two national championships in three seasons as a quality control assistant at Georgia.

• Faulker boasts 18 years of experience on college football staffs, including 11 seasons as an offensive coordinator at Valdosta State (2008), Murray State (2010), Middle Tennessee (2011-15), Arkansas State (2016-18) and Southern Miss (2019).

#### QUARTERBACKS

• R-So. **Haynes King**, a graduate transfer from Texas A&M, has been one of the nation's top quarterbacks this season.

• Through five games at Georgia Tech, King has completed 107-of-166 passes (64.5 percent) for 1,480 yards (296.0 ypg) and 15 touchdowns.

#### HAYNES KING — GAME-BY-GAME

							IULAI
2023	Rush	Yds.	TD	C-A-I.	Yds.	TD	Off.
Louisville	10	53	0	19-32-1	313	3	366
S.C. State	1	0	0	21-29-0	290	4	290
Ole Miss	13	51	1	28-41-0	307	2	358
Wake Forest	6	53	0	16-27-1	222	2	275
Bowling Green	10	28	0	23-37-2	348	4	376
Total	41	176	1	107-166-4	1,480	15	1,656
GT Career	41	176	1	107-166-4	1,480	15	1,656
NCAA Career	82	326	2	235-392-14	3,059	25	3,385

Total

• King's 1,480 passing yards and 15 touchdowns are the most-ever by a Yellow Jacket through the first five games of a season, topping Joe Hamilton's 1,347 yards and 12 touchdown passes through four contests in 1999, when he went on to finish second in voting for the Heisman Trophy.

• King's 15 touchdown passes over the last five games are the most by a Yellow Jacket in any five-game span since Hamilton combined to throw 15 TDs against NC State (3), Virginia (2), Clemson (5), Wake Forest (1) and Georgia (5) from Oct. 30-Nov. 27, 1999. • King leads the ACC in five statistical categories and ranks in the top 35 nationally in 10.

#### HAYNES KING STATISTICAL RANKINGS - 2023

Category	No.	National	ACC
Passing TDs	15	4th	1st
Points Responsible For	96	8th	1st
Total Offense	331.2 ypg	9th	1st
Passing Yards	1,480	10th	1st
Points Responsible For/Gm	19.2	10th	1st
Passing Yards/Gm	296.0	12th	2nd
Passing Efficiency	164.3	23rd	3rd
Completions/Gm	21.40	30th	3rd
Yards/Pass Attempt	8.92	30th	5th
Passing Yards/Completion	13.83	31st	6th

• King is one of two NCAA Division I FBS players this season with at least 1,400 passing yards, 150 rushing yards and 15 touchdown passes, joining LSU's Jayden Daniels.

• King is only the second ACC player in the last 25 seasons with 1,400 passing yards, 150 rushing yards and 15 touchdown passes over his team's first five games, joining North Carolina's Drake Maye, who accomplished the feat last season.

• Less than halfway through his first season as a Yellow Jacket, King is already etching his name in Georgia Tech's record book.

• King's 15 touchdown passes are already tied for ninth in Georgia Tech single-season history and are the most by a Yellow Jacket since Justin Thomas in 2014 (18).

#### TOUCHDOWN PASSES SINGLE-SEASON — GT HISTORY

	TD Passes	Player	Year		
1.	29	Joe Hamilton	1999		
2.	23	George Godsey	2000		
3.	20	Reggie Ball	2006		
4.	18	Justin Thomas	2014		
	18	George Godsey	2001		
6.	17	Joe Hamilton	1998		
7.	16	Reggie Ball	2004		
	16	Eddie McAshan	1972		
9.	15	Haynes King	2023		
-	15	Shawn Jones	1992		
	15	Frank Broyles	1944		

• Twice this season (Sept. 9 vs. South Carolina State and last Saturday vs. Bowling Green), King has thrown four touchdown passes in a game, which is tied for the third-most in Georgia Tech single-game history.

• King is the fourth player in Georgia Tech history to throw for four or more touchdowns in multiple games, joining Joe Hamilton (three games), Shawn Jones (2) and Reggie Ball (2).

#### MOST SINGLE-GAME TOUCHDOWN PASSES — GT HISTORY

GINISTORY			
TD Passes	Player	Opponent	Date
5	Eddie McAshan	Rice	9/30/72
5 5 4	Joe Hamilton	Clemson	11/13/99
4	Eddie Prokop	Tulane	11/13/43
4	Frank Broyles	Tulane	11/11/44
4	Darrell Crawford	Auburn	10/20/51
4	Shawn Jones	Maryland	10/7/89
4	Shawn Jones	Georgia	12/1/90
4	Tom Luginbill	Western Carolina	9/10/94
4	Joe Hamilton	Florida State	9/11/99
4 4	Joe Hamilton	Georgia	11/27/99
4	George Godsey	Wake Forest	10/14/09
4	Reggie Ball	Clemson	9/11/04
4	Reggie Ball	NC State	11/4/06
4	Vad Lee	Duke	9/14/13
4	Justin Thomas	Georgia Southern	9/13/14
4	Jordan Yates	Kennesaw State	9/11/21
4	Haynes King	S. Carolina St.	9/9/23
4	Haynes King	Bowling Green	9/30/23
3	38 times, most	recently:	
	Haynes King	Louisville	9/1/23

• With 1,480 passing yards through five games this season, King is just 276 yards away from entering Georgia Tech's top 20 in single-season passing yards.

• Just five games into his Tech career, King is also just 648 yards shy of entering Georgia Tech's top 20 for career passing yards.

• King's 348 passing yards last Saturday vs. Bowling Green are the 10th-most in Georgia Tech single-game history.

#### MOST SINGLE-GAME PASSING YARDS — GT HISTORY Pass Yards Plaver Opponent Date

Pass tarus	Player	opponent	Date
486	George Godsey	Virginia	11/10/01
454	George Godsey	Clemson	10/28/00
416	Darrell Gast	Duke	10/31/87
387	Joe Hamilton	Florida State	9/11/99
387	Joe Hamilton	Maryland	9/30/99
371	Eddie McAshan	Rice	9/30/72
361	Michael Kelley	Navy	11/17/79
359	Jeff Sims	Pitt	10/2/21
354	George Godsey	Maryland	11/18/00
348	Haynes King	Bowling Green	9/30/23

• King has thrown for at least 300 yards three times this season (313 vs Louisville - Sept. 1; 307 at Ole Miss - Sept 16; 348 vs. Bowling Green - Sept. 30). His three 300-yard passing games are already the third-most in Georgia Tech single-season and career history.

# MOST SINGLE-SEASON 300-YARD PASSING GAMES — GT HISTORY

	300-yd Games	Player	Year
1.	6	Joe Hamilton	1999
2.	4	George Godsey	2000
3.	3	Haynes King	2023
4.	2	Jeff Sims	2021
	2	George Godsey	2001

#### MOST CAREER 300-YARD PASSING GAMES — GT HISTORY

300-yd Games	Player	Years
7	Joe Hamilton	1996-99
6	George Godsey	1998-01
3	Haynes King	2023
3	Jeff Sims	2020-22
2	Taylor Bennett	2005-07
2	Tom Luginbill	1994
2	Michael Kelley	1978-81
	7 6	7     Joe Hamilton       6     George Godsey       3     Haynes King       3     Jeff Sims       2     Taylor Bennett       2     Tom Luginbill

• In all, King owns three of the 31 300-yard passing performances in Georgia Tech history.

• On Sept. 16 at No. 17/19 Ole Miss, King completed 28of-42 passes for 307 yards and two touchdowns, while also running 14 times for 42 yards and a score (good for 349 yards of total offense and three total touchdowns).

 King's 28 completions at Ole Miss are tied for the fourthmost in Georgia Tech single-game history and tied for the third-most without an interception in the school's all-time annals. Both are the most since A.J. Suggs also completed 28 passes without an INT vs. Maryland on Oct. 27, 2002).

# MOST SINGLE-GAME COMPLETIONS — GT HISTORY

Completions	Player	Opponent	Date
39	George Godsey	Virginia	11/10/01
35*	George Godsey	Clemson	10/28/00
29*	George Godsey	Virginia	11/9/00
28*	Haynes King	Ole Miss	9/16/23
28*	A.J. Suggs	Maryland	10/17/02

\* Without an INT

• King made a record-breaking debut in the White and Gold, throwing for 313 yards and three touchdowns on 19-of-32 passing in the season opener against Louisville (Sept. 1).

• King's 313 passing yards against Louisville were the most ever in a Georgia Tech debut and marked the first 300-yard passing performance by a player in his GT debut.

• King's three touchdown passes against Louisville were tied for 17th in Georgia Tech single-game history (now t-19th).

• King also ran for a team-high 53 yards on 10 carries against Louisville, giving him 366 yards of total offense.

 In his Bobby Dodd Stadium at Hyundai Field debut against South Carolina State (Sept. 9), King completed 21-of-29 passes for 290 yards and four touchdowns.

• With a .724 completion percentage vs. S.C. State, King became only the fourth Georgia Tech QB since 2000 to complete at least 72% of his passes in a game (min. 20 attempts).

#### TOP SINGLE-GAME COMPLETION PERCENTAGES — GT HISTORY (MIN. 20 ATT. — SINCE 2000)

Comp.%	Player	Opponent	Date
.784 (29-37)	George Godsey	Virginia	11/9/00
.762 (16-21)	George Godsey	Wake Forest	10/14/00
.741 (20-27)	George Godsey	at Wake Forest	11/17/01
.739 (17-23)	Jordan Yates	Kennesaw State	9/11/21
.731 (19-26)	George Godsey	at Maryland	11/18/00
.727 (24-33)	Jeff Sims	Pitt	10/2/21
.724 (21-29)	Haynes King	S.C. State	9/9/23

• King threw for 1,579 yards and 10 touchdowns over 10 games (seven starts) at Texas A&M from 2020-22, including 1,220 yards and seven touchdowns in six games (five starts) last season.

• King's top performances as an Aggie included throwing for 253 yards and two touchdowns in a narrow 24-20 loss at No. 1 Alabama and for 279 yards and against Florida last season.

• Georgia Tech has the luxury of having three quarterbacks that have started and won college football games, as King is backed up by r-Fr. **Zach Pyron** and r-Jr. **Zach Gibson**.

• Pyron and Gibson were among the four quarterbacks that saw playing time for the Yellow Jackets during an injury-ravaged 2022 campaign in Tech's QB room.

• Pyron amassed an impressive 692 yards of total offense (565 passing, 127 rushing) and five touchdowns (three passing, two rushing) in just three games as a true freshman last season. He completed 49-of-82 passes, good for a team-best .598 completion percentage.

• In his collegiate debut at Florida State (Oct. 29), Pyron came off the bench to complete 18-of-28 passes for 198 yards without an interception and account for two touch-downs (one passing, one rushing).

• Pyron made his first-career start in his second-career game at Virginia Tech (Nov. 5) and accounted for 319 yards of offense (253 passing, 66 rushing) and two fourth-quarter touchdowns (one passing, one rushing) to lead the Yellow Jackets back from a 27-16 fourth-quarter deficit to a 28-27 win.

• Trailing 27-16 with less than 10 minutes to go at VT, Pyron engineered two-consecutive touchdown drives of 90 and 73 yards to give Georgia Tech a 28-27 lead. He capped the fourth-quarter scoring drives with a 56-yard touchdown pass with 9:02 to go and what proved to be the gamewinning 9-yard touchdown run with 3:30 left on the clock.

• Pyron led Georgia Tech's offense to a season-high 463 yards in the win at VT.

• In recognition of his performance at Virginia Tech, Pyron was named the ACC co-Rookie of the Week, becoming the first Yellow Jacket since 2020 to earn the distinction.

• In his first three full halves of action last season, Pyron led Tech to three of its four-highest single-half yardage totals of the year against FBS competition — 240 in second half vs. Florida State (Oct. 29), 234 in first half vs. Virginia Tech (Nov. 5) and 229 in second half vs. VT (the only other half that cracked Tech's top four against FBS opponents last season was its 231-yard output in the second half at UCF on Sept. 24).

• Gibson appeared in six games and made three starts for the Yellow Jackets last season, throwing for 589 yards and a touchdown.

• Gibson put together his best performance as a Yellow Jacket in Tech's 21-17 win at No. 13/11 North Carolina (Nov. 19), when he completed 13-of-18 passes for 174 yards.

• Gibson's .722 completion percentage at UNC was a team high in 2022. He is one of only six Georgia Tech QBs since 2000 to complete at least 72% of his passes in a game (min. 15 attempts).

#### TOP SINGLE-GAME COMPLETION PERCENTAGES — GT HISTORY (MIN. 15 ATT. — SINCE 2000)

Comp.%	Player	Opponent	Date
.875 (14-16)	George Godsey	The Citadel	9/1/01
.784 (29-37)	George Godsey	Virginia	11/9/00
.762 (16-21)	George Godsey	Wake Forest	10/14/00
.741 (20-27)	George Godsey	at Wake Forest	11/17/01
.739 (17-23)	Jordan Yates	Kennesaw State	9/11/21
.733 (11-15)	Justin Thomas	Wofford	8/30/14
.733 (11-15)	Tevin Washington	vs. Utah (Sun Bowl)	12/31/11
.731 (19-26)	George Godsey	at Maryland	11/18/00
.727 (24-33)	Jeff Sims	Pitt	10/2/21
.724 (21-29)	Haynes King	S.C. State	9/9/23
.722 (13-18)	Zach Gibson	at No. 13/11 UNC	11/19/22

#### **RUNNING BACKS**

 Georgia Tech has rolled out a platoon of heavy-hitting running backs to start the season, with as many as four backs getting touches over the first five games of the campaign.

#### **RUNNING BACK CORPS. PRODUCTION - 2023**

nonna bi						
Opponent	Date	# of RBs	Touches	Yards	YPT	
Louisville	9/1	4	33	178	5.4	
S.C. State	9/9	4	30	267	8.9	
Ole Miss	9/16	3	33	125	3.8	
Wake Forest	9/23	2	29	128	4.4	
Bowling Green	9/30	3	21	71	3.4	

• R-So. **Jamal Haynes**, who made the switch to running back from wide receiver during the offseason, continues to show his versatility as a runner and a pass-catcher, racking up 535 yards from scrimmage through five games.

• Haynes ranks fourth in the ACC and 50th nationally in all-purpose yardage (107.0 ypg).

• With 107 total yards from scrimmage against Louisville (Sept. 1), 115 against S.C. State (Sept. 9), 100 at Ole Miss (Sept. 16) and 108 at Wake Forest (Sept. 23), Haynes became the first Yellow Jacket to compile at least 100 yards from scrimmage in four-straight games since current Detroit Lion Jahmyr Gibbs did it in six-consecutive games from Oct. 2-Nov. 13, 2021. No other Yellow Jacket has had consecutive games with 100 yards from scrimmage since the beginning of the 2021 season.

• In only his second game as a running back at Tech, Haynes rushed for 113 yards against S.C. State (Sept. 9). It was the first 100-yard rushing game of his career (prev. high: 51 vs. Louisville, Sept. 1) and the first 100-yard rushing game by a Yellow Jacket since Hassan Hall ran for 157 yards at Pitt on Oct. 1, 2022.

#### JAMAL HAYNES — GAME-BY-GAME

								<b></b>
2023	Rush	Yds.	TD	YPC	Rec.	Yds.	TD	Purp.
Louisville	11	51	0	4.6	4	56	0	107
S.C. State	9	113	1	12.5	2	2	0	146
Ole Miss	19	72	0	3.8	3	28	0	116
Wake Forest	18	95	1	5.3	2	13	0	108
Bowling Green	8	45	0	5.6	1	13	0	58
Total	65	376	2	5.8	12	112	0	535
Career	65	376	2	5.8	12	112	0	535

• Jr. **Trey Cooley**, a transfer from Louisville, has also made an instant impact this season, amassing 280 yards from scrimmage (211 rushing, 69 receiving) and four touchdowns (three rushing, one receiving) through his first five games as a Yellow Jacket.

• With a total of four touchdowns in his first two games of the season (Sept. 1 vs. Louisville, Sept. 9 vs. South Carolina State), Cooley became the first Yellow Jacket to score four touchdowns in a two-game span since quarterbacks TaQuon Marshall and Tobias Oliver scored four touchdowns apiece over a two-game span in 2018 against Bowling Green (Sept. 29) and Louisville (Oct. 5).

• Cooley is the first Tech running back to score four touchdowns in a two-game span since 2016, when Dedrick Mills scored one against Clemson (Sept. 22) and three against Miami (Oct. 1).

• With his two touchdown runs against Louisville, Cooley became the first Georgia Tech running back with multiple TD runs in a single game against NCAA Division I FBS competiton since current Detroit Lion Jahmyr Gibbs and current Yellow Jackets r-Sr. **Dontae Smith** ran for two apiece in a 56-33 win over Duke on Nov. 28, 2020.

#### TREY COOLEY — GAME-BY-GAME

								All-
2023	Rush	Yds.	TD	YPC	Rec.	Yds.	TD	Purp.
Louisville	9	52	2	5.8	0	0	0	52
S.C. State	10	93	1	9.3	2	61	1	146
Ole Miss	13	51	0	3.9	4	5	0	56
Wake Forest	7	12	0	1.7	2	8	0	20
Bowling Green	2	3	0	1.5	1	-5	0	-2
Total	41	211	3	5.1	9	69	1	280
GT Career	41	211	3	5.1	9	69	1	280
NCAA Career	186	920	6	5.0	30	308	4	1,228

• As part of a two-headed monster at running back for the Yellow Jackets last season with current Cleveland Brown Hassan Hall, r-Sr. **Dontae Smith** set career highs with 420 yards on 87 carries in 2022.

• Through the first two games this season, Smith ran for 50 yards on 12 carries (4.2 avg.). However, due to injury, he did not play at Ole Miss (Sept. 16) and has not had any carries in limited action against Wake Forest (Sept. 23) and Bowling Green (Sept. 30) as he eases his way back into action (al-though he had a 15-yard reception against Bowling Green.



ΛII\_



• Smith's 1,209 career rushing yards rank 41st in Georgia Tech history. Last season, he became the 51st player in program history to reach 1,000 yards in his career.

• With 102 rushing yards and three touchdowns on just 11 carries in Georgia Tech's 35-17 win over Western Carolina last season (Sept. 10), Smith was one of only seven NCAA Division I FBS players (and one of four running backs) to compile at least 100 rushing yards and three touchdowns on 11 carries or less in a game in 2022.

#### 

Player	Team	Yds./TD/Att.	Opp.	Date
Anthony Richardson	FLA	106/3/11	Utah	9/3
Dontae Smith	GT	102/3/11	WCU	9/10
C.J. Donaldson	WVU	101/3/9	Towson	9/17
Malik Cunningham	LOU	113/3/9	USF	9/24
Zach Charbonnet	UCLA	104/3/9	Colorado	9/24
Frank Harris	UTSA	124/3/7	Rice	11/19
Calvin Camp	UNCC	111/3/11	La. Tech	11/19

• Against WCU last season, Smith became the first Georgia Tech running back to run for at least 100 yards and three touchdowns in a game since Synjyn Days ran for 171 yards and three scores in a 49-34 win over No. 8 Mississippi State in the 2014 Orange Bowl (three GT QBs have accomplished the feat during that span — Jeff Sims vs. North Carolina, 2022; Tobias Oliver at Virginia Tech, 2018; and TaQuon Marshall vs. Tennessee, 2017).

• Smith is averaging 5.5 yards per rush for his career (1,209 yards on 220 carries).

• Smith has scored 12 career touchdowns on just 220 carries (one TD every 18.3 carries).

• True Fr. **Evan Dickens** has carried the ball eight times for 32 yards over the first five games of his career.

#### WIDE RECEIVERS

• Through five games this season, seven Georgia Tech wide receivers have combined to make 76 catches for 1,161 yards and 12 touchdowns.

#### **GEORGIA TECH WIDE RECEIVERS - 2023**

	Rec.	Yards	TD	Long
Fr. Eric Singleton, Jr.	18	335	5	53
r-So. Malik Rutherford	22	257	1	55
r-Jr. Dominick Blaylock	13	194	1	31
Jr. Christian Leary	11	129	1	25
r-Jr. Chase Lane	6	105	1	48
r-Jr. Abdul Janneh	4	96	2	33
Jr. Avery Boyd	2	45	1	31
TOTALS	76	1,161	12	55

• Georgia Tech entered the season with five wide receivers on its roster that had seen action as Yellow Jackets. The young but talented corps had combined for 33 receptions and 368 receiving yards over 45 career games (two starts) coming into this season.

• The Yellow Jackets also welcomed four transfers at wideout who combined for 137 receptions for 1,846 over 96 career games and 32 starts prior to their arrival on The Flats this season.

#### GEORGIA TECH WIDE RECEIVERS EXPERIENCE

	-	-	-	
	Career Games	Career Starts	Career Rec.	Career Rec. Yds
r-Jr. Dominick Blaylock%	35	6	48	742
r-Jr. Chase Lane^	29	18	54	722
r-Jr. Abdul Janneh@	24	12	55	767
Jr. Christian Leary*	23	0	14	139
r-So. Malik Rutherford	20	5	50	544
Jr. Avery Boyd	20	1	2	45
r-So. Leo Blackburn	7	1	5	81
r-So. James BlackStrain	6	0	0	0
Fr. Eric Singleton, Jr.	5	3	18	335
r-Fr. D.J. Moore	2	0	0	0
TOTALS AT GT	75	14	91	1,291
CAREER TOTALS	171	46	246	3,375

<sup>+</sup> includes 18 games, three catches and 10 yards at Alabama (2021-22) ^ includes 27 games, 48 catches and 617 yards at Texas A&M (2019-22) % includes 31 games, 35 catches and 648 yards at Georgia (2019-22) @ includes 20 games, 51 catches and 671 yards at Duquesne (2020-22) Italics denote players that have not seen action this season due to injury

• A true freshman, **Eric Singleton Jr.** has caught a touchdown pass in each of the first five games of his collegiate career (5 yds. vs. Louisville - Sept. 1, 40 yds. vs. S.C. State - Sept. 9, 15 yds. at Ole Miss - Sept. 16, 31 yds. at Wake Forest - Sept. 23, 53 yds. vs. Bowling Green - last Saturday).

• Singleton is the first Yellow Jacket ever with a touchdown reception in each of the first five games of his career.

• Singleton is the first Yellow Jacket with a touchdown reception in five-consecutive games since Kelly Campbell caught touchdown passes in six-straight games in 2000 (Sept. 30 vs. North Carolina-Nov. 18 vs. Maryland).

• Singleton's five touchdown receptions are tied for second in the ACC and 12th nationally.

• Singleton's five touchdown receptions are the most among true freshmen in all of NCAA Division I FBS this season.

• Singleton is just two touchdown receptions shy of the Georgia Tech freshman record of seven, held by Calvin Johnson (2004) and Ahmarean Brown (2019).

• Singleton leads Georgia Tech with 335 receiving yards and 18.6 yards per reception (min. 4 rec.) this season and ranks second on the squad with 18 receptions.

• Pro Football Focus grades Singleton as the No. 10-ranked receiver in the ACC with a 76.5 grade through five games. (Grades from 70-79 are considered above average in PFF's grading scale)

• Singleton's 76.5 PFF grade is the 14th-highest among true freshman wide receivers nationally.

• R-So. **Malik Rutherford** leads Georgia Tech with 22 receptions and ranks second on the squad with 257 receiving yards this season.

• Jr. **Christian Leary** joins Singleton and Rutherford as the three Tech wideouts (and four players overall) that have caught at least one pass in all five games this season. He ranks fourth on the squad with 143 receiving yards and is tied for fourth on the team with 12 receptions.

• After not catching a pass over the first 17 games of his collegiate career, Jr. **Avery Boyd** broke out over his 18th and 19th games with the first two receptions of his career — a 14-yard touchdown at Ole Miss (Sept. 16) and a career-long 31-yard catch at Wake Forest (Sept. 23). • After hauling in 10 touchdown receptions over the past three seasons at Duquesne (including nine last season), r-Jr. **Abdul Janneh** has caught a touchdown pass in each of the past two games for Georgia Tech — a 33-yarder at Wake Forest (Sept. 23) and a 16-yarder against Bowling Green (last Saturday).

#### TIGHT ENDS

• Georgia Tech's tight ends room is led by Sr. **Dylan Leonard**, who is in his fifth season with the Yellow Jackets.

• Leonard, a former walk-on, has caught 31 passes for 285 yards over 33 games and 23 starts as a Yellow Jacket, including four catches for 52 yards in five starts this season.

• While he has been praised by coaches throughout the season for his play, particularly as a blocker, Leonard has also gotten hot as a pass-catcher in recent weeks with receptions in each of the three games.

• Leonard missed three games due to injury last season (the first two games of last season, plus a late-season game at Virginia Tech), but made eight starts and caught 11 passes for 90 yards (8.2 avg.) in his nine games of action.

• Leonard caught at least one pass in 5-of-7 games to close the 2022 season.

• Sr. Luke Benson had a 38-yard reception at Wake Forest (Sept. 23), which doubled his previous single-game yardage high in two seasons as a Yellow Jacket (prev.: 19 - 2x, last vs. Ole Miss on Sept. 17, 2022).

• Benson has two catches for 45 yards in five games this season.

• R-Jr. **Brett Seither**, who saw action in 27 games at Georgia over the past four seasons (2019-22), has caught two touchdown passes in his first five games as a Yellow Jacket.

• In his Georgia Tech debut versus Louisville (Sept. 1), Seither caught a 2-yard touchdown pass. His touchdown reception was the first by a Yellow Jackets tight end since Dylan Deveney caught an 18-yard touchdown pass against Pitt on Dec. 10, 2020.

• Seither hauled in his second touchdown in as many receptions as a Yellow Jacket with an 8-yard TD catch against S.C. State (Sept. 9).

• Seither is the first Georgia Tech tight end with multiple touchdowns in a season since Jonh Paul Foschi caught two touchdown passes in 2003.

• In all, Seither has three receptions for 26 yards and two scores this season.

#### **OFFENSIVE LINE**

• Through five games, Georgia Tech's offensive line has surrendered just six sacks.

• The Yellow Jackets rank fourth in the ACC and 27th nationally in fewest sacks allowed (1.20/gm).

Georgia Tech has not allowed a sack twice this season (Sept. 9 vs. S.C. State and Sept. 23 at Wake Forest) and four times in its last 15 games (including last season vs. Western Carolina on Sept. 10 and at No. 13 North Carolina on Nov. 19). Prior to holding four of its last 15 opponents without a sack, the Yellow Jackets had surrended at least one sack in 19-straight games, dating back to 2020.

• Making the feat of holding Wake Forest without a sack even more impressive is the fact that the Demon Deacons entered the game leading the nation in sacks with 16 through three games.

• One of the most experienced overall positions on Georgia Tech's roster, the offensive linemen on the Yellow Jackets' 2023 roster have combined for 183 collegiate games played and 114 starts.

#### **GEORGIA TECH OFFENSIVE LINE START CHART**

	Career	Career	2023	Consec.
	Games	Starts	Starts	Starts
RT/RG Jordan Williams	36	34	4	—
RT/RG Connor Scaglione#	37	25	4	4
C Weston Franklin	22	17	5	16
LT Corey Robinson II	16	13	1	_
RG Joe Fusile	15	13	5	5
LT/RT Jakiah Leftwich	15	6	2	1
LT Ethan Mackenny	5	4	4	4
RG Paul Tchio^	18	2	_	_
OL Jordan Brown@	7	_	_	_
C Brandon Best	8	_	_	_
LT Tyler Gibson	3	_	_	_
OL Will Scissum	1	_	_	_
TOTALS AT GT	119	92		
CAREER TOTALS	183	114		

# includes 32 games and 21 starts at Princeton (2018-22) ^ includes 14 games and one start at Clemson (2020-21) @ includes seven games at UNC Charlotte (2021-22)

• Through five games, r-So. Joe Fusile is graded as the 17th-best run-blocker (74.1) and the 18th pass-blocker (81.3) in the ACC, according to Pro Football Focus. (Grades from 70-79 are considered above average and grades from 80-89 are considered all-conference level in PFF's grading scale)

• Fusile is one of only six offensive linemen in the ACC to be rated in the top 20 in both run-blocking and pass-blocking by PFF.

• Against Louisville (Sept. 1), Fusile earned the best runblocking grade (86.1) in the ACC and ranked 16th nationally among all run-blockers nationally according to PFF.

• Joining Fusile at the top of PFF's Week 1 grade sheet was Jr. C Weston Franklin, who earned the third-best runblocking grade (77.9) in the ACC (good for eighth nationally) for his performance against Louisville.

• Georgia Tech entered the 2023 campaign boasting the 26th-most experienced offensive line corps in the country and the fifth-most experienced unit in the ACC (144 games played).

RETU	RNING GAMES	PLAYED,	<b>OFFENSIVE LINE</b>	(FBS)
4	Elevide Otete			00

1.		
	Florida State	307
2.	Duke	266
2. 3. 4.	SMU	254
4.	Michigan	245
5.	North Texas	231
6.	Louisiana Tech	228
7.	Georgia Southern	225
8.	Pitt	221
9.	lowa	209
	Texas Tech	209
	Florida Atlantic	209
11.	Kansas State	204
12.	Clemson	201
	Kansas	201
14.	West Virginia	194
	Oklahoma State	194
16.	Houston	192
17.	Northern Illinois	188
	Utah	188
19.	UTSA	185
20.	Kentucky	182
21.	Hawaii	178
22.	Tulane	163
23.	Michigan State	157
24.	Nebraska	156
25.	Fresno State	152
26.	Georgia Tech	144
27.	Wake Forest	136
28.	Florida	129
29.	Texas A&M	123
20.		

\* includes all career games played, regardless of school

GAME 6 AT NO. 17 MIAMI (FLA.) • SATURDAY, OCTOBER 7

# DEFENSE

### TEAM

• Georgia Tech's defense ranks in the top 45 nationally in four statistical categories.

DEFENSIVE STATISTICAL RANKINGS — 2023 (FBS)					
No.	Nat'l	ACC			
8	t-37th	t-4th			
203.6 ypg	38th	6th			
5	t-40th	t-4th			
3	t-44th	t-6th			
	<b>No.</b> 8 203.6 ypg 5	No.         Nat'l           8         t-37th           203.6 ypg         38th           5         t-40th			

• Georgia Tech turned in its best defensive performance of the season against NCAA Division I FBS competiton in its 30-16 win at Wake Forest (Sept. 23).

• The 16 points, 386 total yards, 224 rushing yards and 162 passing yards allowed at Wake were all season lows for Georgia Tech's defense against FBS opponents.

• The 16 points, 386 total yards and 162 passing yards were also season lows for Wake Forest's offense.

• Wake's 16 points were the fewest that it has scored in a game since a 37-13 loss to Clemson in the 2020 season opener.

• Georgia Tech had eight sacks at Wake Forest, which is tied for the fifth-most in school history.

# MOST SACKS IN A GAME — GT HISTORY

	Sacks	Opponent	Year	Result
1.	11	Maryland	1993	W, 38-0
	11	Maryland	1990	W, 31-3
3.	9	Notre Dame	2007	W, 33-3
	9	NC State	1985	W, 28-18
5.	8	Wake Forest	2023	W, 30-16
	8	North Carolina	2021	W, 45-22
	8	Duke	2007	W, 41-24
	8	Duke	2000	W, 45-10
	8	NC State	1992	W, 16-13

• The Yellow Jackets' eight sacks are tied for the third-most by an FBS team this season.

### MOST SACKS IN A GAME - 2023 (FBS)

	Sacks	Team	Opp.	Date
1.	10	Wake Forest	Old Dominion	Sept. 16
2.	9	North Carolina	South Carolina	Sept. 2
3.	8	Georgia Tech	Wake Forest	Sept. 23
	8	Southern Cal	Arizona State	Sept. 23
	8	Nebraska	Colorado	Sept. 9

• Tech forced five turnovers at Wake Forest, its most takeaways in a game since it also forced five turnovers in a 56-33 win over Duke in 2020 and its most in a road game since it forced six in a 56-28 win at Pitt in 2014.

• As one of the nations leaders in takeaways (t-37th - 8), Georgia Tech is picking up right where it left off last season, when it finished tied for seventh nationally with 24 turnovers gained.

• Becoming one of the nation's best teams in forcing turnovers over the past season-and-a-half is particularly noteworthy for Georgia Tech, which finished 102nd nationally with just 13 takeaways in 12 games just three seasons ago (2020).

• Since the beginning of the 2020 season, Georgia Tech has forced an average of 3.0 turnovers per game in wins but has averaged just 1.0 takeaways per game in losses.

• Tech has ranked among the top 25 nationally in fumble recoveries each of the past three seasons — No. 2 nationally with 12 in 2020, tied for 16th with 10 in 2021 and tied for seventh with 13 in 2022.

• Since 2019, no team in the country has had more fumble recoveries than the Yellow Jackets' 47.

# MOST FUMBLE RECOVERIES SINCE 2019 (FBS)

1.	Georgia Tech	47
2.	Notre Dame	45
3.	Duke	43
4.	Cincinnati	42
	Louisville	42
	Middle Tennessee State	42
	Tulsa	42
	UCF	42
-	Wake Forest	42

# INDIVIDUAL

• R-Sr. DB **Jaylon King** was named ACC co-Defensive Back of the Week after intercepting two passes in Tech's 30-16 road win at Wake Forest (Sept. 23).

• King is the first Yellow Jacket with two interceptions in a single game since LB Charlie Thomas vs. Kennesaw State on Sept. 11, 2021.

• King is the first Yellow Jacket with two INTs against an NCAA Division I FBS opponent since A.J. Gray had two vs. North Carolina on Sept. 30, 2017.

• King's two interceptions are tied for fourth in the ACC and 21st nationally.

• King is one of only six ACC players with multiple interceptions this season, and one of only three to pick off a pair of passes in the same game.

• King is tied for fifth in the ACC this season with five passes defended (1.0/game) and ranks fourth on the team with 22 tackles.

• For the second time this season, Jr. DL **Kyle Kennard** pulled off a rare feat at Wake Forest (Sept. 23) when he recorded 4.0 of Georgia Tech's eight sacks in the Yellow Jackets' 30-16 win.

• Kennard's 4.0 sacks are tied for the third-most in Georgia Tech single-game history and were the most by a Yellow Jacket since Jeremiah Attaochu had four against Georgia on Nov. 30, 2013.

• Kennard's 4.0 sacks versus Wake Forest were just one shy of the Georgia Tech single-game record that is shared by his position coach, current GT defensive line coach **Marco Coleman**.

# MOST SINGLE-GAME SACKS — GT HISTORY

Sacks	Player	Opponent	Date
5.0	Marco Coleman	Maryland	10/9/90
5.0	Pat Swilling	NC State	9/14/85
4.0	Kyle Kennard	Wake Forest	9/23/23
4.0	Jeremiah Attaochu	Georgia	11/30/13
3.0	15 tied		
	mr: Keion White	North Carolina	11/19/22
	5.0 5.0 <b>4.0</b> 4.0	5.0         Pat Swilling           4.0         Kyle Kennard           4.0         Jeremiah Attaochu           3.0         15 tied	5.0         Marco Coleman         Maryland           5.0         Pat Swilling         NC State           4.0         Kyle Kennard         Wake Forest           4.0         Jeremiah Attaochu         Georgia           3.0         15 tied         Intervention

In addition to the 4.0 sacks, Kennard also matched a career high with eight total tackles (prev.: vs. Louisville - Sept. 1) and forced a fumble in the win over Wake Forest.

• Despite not recording his first sack of the season until the fourth game of the season, Kennard is tied for 24th nationally and sixth in the ACC with 0.8 sacks per game this season.

• With two forced fumbles this season, Kennard is tied for 16th nationally and third in the ACC (0.50 per game).

• Kennard also pulled off a rare trifecta against South Carolina State (Sept. 9) with an interception, forced fumble and fumble recovery in the Yellow Jackets' 48-13 win.

• Both Kennard's interception in the first quarter and his forced/fumble in the third quarter led directly to Georgia Tech touchdowns.

• The interception, forced fumble and fumble recovery were all career firsts for Kennard, who was playing in his 32nd career game.

• Kennard is only the second Yellow Jacket since 2000 with an interception, forced fumble and fumble recovery in a game, joining Bruce Jordan-Swilling, who pulled off the trifecta at Virginia on Nov. 4, 2017.

• Kennard became the fourth Yellow Jacket in 10 games with an interception and a fumble recovery in the same game (joining Charlie Thomas – Oct. 1, 2022 vs. Pitt, LaMiles Brooks – Oct. 20, 2022 vs. Virginia and Clayton Powell-Lee vs. Virginia Tech – Nov. 5, 2022). However, only two other Yellow Jackets have accomplished the feat since 2000 (Quayshawn Nealy – Oct. 19, 2013 vs. Syracuse and Nov. 8, 2014 vs. NC State and Jordan-Swilling – Nov. 4, 2017 vs. Virginia).

• In recognition of his impressive achievement against S.C. State, Kennard was named ACC Defensive Lineman of the Week for the first time in his career.

• Through five games this season, Kennard leads Georgia Tech in tackles (29), sacks (4.0), tackles for loss (5.5) and forced fumbles (2) and it tief for the team lead in fumble recoveries (1).

• Kennard's eight tackles against Louisville (Sept. 1) and Wake Forest (Sept. 23) shattered his previous career high of five, which he accomplished twice (last at Florida State - Oct. 29, 2022).

• *Pro Football Focus* ranks Kennard as the No. 16 defensive end in the country and No. 5 DE in the ACC (min. 200 snaps) with a 79.9 overall defensive grade. (*Grades from 70-79 are considered above average level in PFF's grading scale*)

• Kennard's 79.9 grade also ranks 10th overall among all ACC defenders (min. 200 snaps).

• Through five games this season, PFF ranks So. DB **Clayton Powell-Lee** as the No. 5 safety and No. 21 overall defender in the ACC (min. 200 snaps) with a grade of 75.9. (*Grades from 70-79 are considered above average in PFF's grading scale*)

• Powell-Lee's overall defensive rating from PFF is bouyed by his 78.4-grade pass coverage rating, which ranks seventh in the ACC.

• A freshman all-American last season, Powell-Lee picked up right where he left off in 2022 with five tackles, an interception and a pass breakup in the season opener versus Louisville (Sept. 1).

• Powell-Lee recovered a fumble and intercepted a pass in the same game when he did both in the fourth quarter of Georgia Tech's 28-27 come-from-behind win at Virginia Tech last season (Nov. 5). GAME 6 AT NO. 17 MIAMI (FLA.) • SATURDAY, OCTOBER 7

#### DEFENSE

• Like his current teammates Kennard and Powell-Lee, Jr. DB **LaMiles Brooks** has also recorded an interception and fumble recovery in the same game, with Brooks having done so last season against Virginia (Oct. 20). Brooks notched his first-career fumble recovery, then returned the second interception of his career 37 yards for a touchdown, all in the first quarter against UVA.

 At the time, Brooks was the only NCAA Division I FBS player with as many as nine tackles, a fumble recovery and an interception return for a touchdown in a single game in 2022, although the feat was matched two days later by Duke's Brandon Johnson and again later in the season by Memphis' Xavier Cullens. However, Brooks remains one of only five ACC players and 15 FBS players since 2000 to accompish the feat.

#### 9 TACKLES/1 FR, 1 INT RETURN FOR TD IN A GAME (FBS, SINCE 2000)

		TT/FR/INT		
Player	Team	Ret TD	Opp.	Date
Xavier Cullens	Memphis	10/1/1	North Ala.	11/19/22
Brandon Johnson	Duke	9/1/1	Miami	10/22/22
LaMiles Brooks	Ga. Tech	9/1/1	Virginia	10/20/22
Gavin Potter	Kansas	10/1/1	W. Virginia	11/27/21
Ji'ayir Brown	Penn St.	9/1/1	Maryland	11/6/21
Trey Sterling	Okla. St.	9/2/1	Texas Tech	11/28/20
Jalen Catalon	Arkansas	9/1/1	Ole Miss	10/17/20
Chase Hansen	Utah	12/1/1	N. Illinois	9/8/18
B. Jordan-Swilling	Ga. Tech	11/1/1	Virginia	11/4/17
Dorian O'Daniel	Clemson	10/1/1	Va. Tech	9/30/17
Calvin Munson	S. Diego St.	11/1/2	San Diego	9/5/15
Durrell Eskridge	Syracuse	9/1/1	Notre Dame	9/27/14
Jeremy Timpf	Army	14/1/1	Yale	9/27/14
Taylor Reed	SMU	9/1/1	Fresno St.	12/24/12
Antonio Fenelus	Wisconsin	9/1/1	Purdue	11/6/10
Patrick Chung	Oregon	9/1/1	Arizona	11/15/08
I durick offully	orogon	0/1/1	Anzona	11/10/00

• According to *Pro Football Focus*, Brooks was the No. 18-ranked safety nationally and third-ranked safety in the ACC in 2022 with an overall defensive grade of 83.9 (*Grades from 80-89 are considered all-conference level in PFF's grading scale*).

• PFF particularly lauded Brooks for his pass coverage skill, which was graded at 88.5 in 2022, good for 14th nationally and second in the ACC among safeties.

• Brooks has matched a career high with nine tackles twice in the last three games — Sept. 16 at No. 17/19 Ole Miss and last Saturday vs. Bowling Green (prev.: vs. Virginia – Oct. 20, 2022).

• For the season, Tech's three primary safeties — Brooks (23), Powell-Lee (23) and King (22) — rank second, second and fourth on the team in tackles.

• R-Jr. DB **K.J. Wallace** is tied for 14th in the ACC with four passes defended this season (0.8/game).

• *Pro Football Focus* ranks Wallace No. 34 among all conerbacks nationally with a 77.0 pass coverage rating (min. 200 snaps). He's also rated as the No. 6 CB in the ACC in overall defensive grading (74.4 - min. 200 snaps).

• R-Sr. DB **Myles Sims** also had a career night at Wake Forest (Sept. 23) with a game- and career-high 10 tackles (prev. six vs. Ole Miss - Sept. 17, 2022).

• *Pro Football Focus* rated Jr. LB **Trenilyas Tatum** as the fourth-best linebacker in the ACC and No. 14 overall defender in the conference for Week 1 with a 79.0 defensive grade after tallying a game-high-tying eight tackles in the season opener versus Louisville (Sept. 1). • In his first season as a Yellow Jacket, r-Sr. LB **Paul Moala** (a transfer from Idaho who began his collegiate career at Notre Dame), ranks second on the team with three tackles for loss this season.

• Despite not having a start this season, r-Fr. LB **Kyle Efford** has racked up 19 tackles in a reserve role, which is tied for sixth on the team.

 In his first significant action as a Yellow Jacket, Sr. LB Andre White, a transfer from Texas A&M, stuffed the stat sheet with four tackles, including 1.5 sacks, and a forced fumble at Wake Forest (Sept. 23).

• Three different Georgia Tech defensive linemen matched or set career highs for tackles at Wake Forest (Sept. 23) — Jr. **Zeek Biggers** (9 - prev.: 6 vs. Ole Miss – Sept. 17, 2022), Kennard (8 - prev.: 8 vs. Louisville - Sept. 1) and Jr. Makius Scott (7 - prev.: 5 at Ole Miss - Sept. 16).

R-Jr. DL D'Quan Douse turned in one of the best performances of his career at Ole Miss (Sept. 16), setting a career high with eight tackles from his defensive tackle position (prev.: seven at Virginia Tech – Nov. 5, 2022).

• A fifth-year senior from Ruisbroek, Belgium, **Sylvain Yondjoeun** entered this season as one of the oldest players in college football at 25 years of age.

• Born on June 21, 1998, Yondjouen is the fourth-oldest player in the ACC, the third-oldest defensive lineman in the nation (behind USC's Tyrone Taleni - 27 and Baylor's David Marshall - 25) and the 28th-oldest player in NCAA Division LFBS.

#### OLDEST STUDENT-ATHLETES, ACC FOOTBALL (2023)

	Player, Pos., School	Age	Birthdate
1.	Matt Ganyard, PK, Virginia	34	4/18/89
2.	Cam McCormick, TE, Miami (Fla.)	25	4/2/98
3.	Bradley Rozner, WR, NC State	25	4/14/98
4.	Svlvain Yondiouen, DL. Georgia Tech	25	6/21/98

 Yondjouen sustained a season-ending knee injury in Georgia Tech's season opener against Louisville (Sept. 1). He plans to medically redshirt and return to Georgia Tech for a sixth season in 2024.

• Picking up the majority of the reps in Yondjouen's absence, r-Fr. DL **Eddie Kelly** has made the most of the opportunity with 19 tackles, which is tied for sixth on the team and tied for second among Georgia Tech defensive linemen this season.

• Kelly picked up the Yellow Jackets' first sack of the season at Ole Miss (Sept. 16).

#### 2023 HONORS AND AWARDS IN-SEASON

ACC Defensive Lineman of the Week Jr. DL Kyle Kennard (Sept. 9 vs. South Carolina State)

ACC co-Defensive Back of the Week r-Sr. DB Jaylon King (Sept. 23 at Wake Forest)

PRESEASON Chuck Bednarik Award (Defensive Player) Jr. DB LaMiles Brooks

**Doak Walker Award Watch List** (Running Back) r-Sr. RB Dontae Smith

Comeback Player of the Year Watch List r-Sr. DB Jaylon King

**Wuerffel Trophy Watch List** (Community Service) Jr. DB LaMiles Brooks

AFCA Good Works Team Nominee (Community Service) Jr. DB LaMiles Brooks

**Campbell Trophy Nominee** (Academics) Jr. PK Gavin Stewart

#### **Senior Bowl Watch List**

- Jr. DB LaMiles Brooks
- Sr. TE Dylan Leonard
- r-Jr. DB Kenyatta Watson II
- Jr. OL Jordan Williams
- Sr. DL Sylvain Yondjouen

#### 2023 GEORGIA TECH FOOTBALL GAME NOTES GAME 6 AT NO. 17 MIAMI (FLA.) • SATURDAY, OCTOBER 7

#### **SPECIAL TEAMS**

• A place where Georgia Tech has found a significant advantage through five games this season is in the punt game.

• The Yellow Jackets are averaging 12.0 yards per punt return this season, good for 32nd nationally.

• Tech's national punt return ranking continues to rise after the Jackets finished last in the ACC and 121st nationally in punt returns in 2021. Last season, the Yellow Jackets ranked 39th nationally in punt return average (9.33 avg.).

• When punting, the Jackets are allowing opponents an average of 4.5 yards per return.

• Overall, the Jackets are picking up 16.8 yards per game on punt returns and allowing just 3.6 yards per game on opponents' returns, good for a net average of plus-13.2 yards per game.

• Individually, r-Jr. **Dominick Blaylock** is second in the ACC and ranks 19th nationally in punt return average at 11.0 yards per return.

• Jr. **Christian Leary** ranks 21st nationally and second in the ACC in combined kick-return yards with 239 (all on kickoff returns - 21.7-yard average).

• Jr. P **David Shanahan** is averaging 41.7 yards per punt, with four of his 11 kicks being downed inside the 20 yard line.

• With only 11 punts, Shanahan does not qualify for the official NCAA or ACC statistical rankings, but would rank among the top 50 nationally in punting if his 41.7-yard average qualified.

• Shanahan's low number of attempts can be attributed to Georgia Tech being forced to punt just five times in the last three games, including no punts in the 48-13 win over South Carolina State (Sept. 9), which marked the first time that the Yellow Jackets have not punted in a game since a 66-31 win at Louisville on Oct. 5, 2018.

• On kickoffs, Georgia Tech has also forced its opponents into undesirable field position thanks to Jr. PK **Gavin Stew-art**, who has put 24 of his 29 kickoffs into the end zone for touchbacks this season.

• Since becoming Georgia Tech's primary kickoff specialist in 2021, Stewart has forced touchbacks 82 of his 121 kickoffs (.668). Of his other 39 kickoffs, nine have been fair-caught, meaning that just 30 of his 121 kickoffs (.248) have been returned.

• R-Fr. PK **Aidan Birr** made his collegiate debut in the second half of the Yellow Jackets' Sept. 9 game vs. South Carolina State and has remained as the Jackets' primary place kicker.

• Over the first three games of his career, Birr is 6-for-7 on field-goal attempts (his only miss coming on a block). He is also a perfect 7-for-7 on PAT attempts.

• Birr was a perfect 3-for-3 on field goal attempts in Georgia Tech's 30-16 win at Wake Forest (Sept. 30), connecting from 25, 27 and 48.

• Birr's 48-yard field goal in the second quarter against Wake Forest was the longest by a Yellow Jacket since Wesley Wells' 48-yarder vs. Virginia on Nov. 17, 2018.  Georgia Tech has lived up to its reputation as one of the most effective kick-blocking units in the nation this season with two blocks through three games (a PAT block by Jaylon King vs. South Carolina State on Sept. 9 and a field goal block by Zeek Biggers at Ole Miss on Sept. 16).

• The Yellow Jackets are ranked No. 5 nationally with two blocked kicks this season. They are one of only 20 teams that have blocked multiple kicks in 2023.

• Tech has blocked 10 kicks in the last 46 games.

• Prior to blocking 10 kicks in the past 46 games, Georgia Tech had gone 21 games between block kicks.

 Since the beginning of the 2013 season, Georgia Tech has blocked 29 kicks, which is good for third-most by an NCAA Division I FBS team during that span.

#### **MOST BLOCKED KICKS SINCE 2013 (FBS)**

Temple	34
Oklahoma State	30
Georgia Tech	29
Indiana	29
North Texas	28
Texas A&M	28
Rutgers	27
Air Force	26
BYU	26
USC	26
Northern Illinois	24

#### GEORGIA TECH COACHES ON GAMEDAY ON THE FIELD

Head Coach Brent Key — First full season as head coach (Georgia Tech, 2001)

**Defensive Coordinator/Linebackers:** Kevin Sherrer — First season (Alabama, 1996)

Special Teams Coordinator:

Ricky Brumfield — First season (Utah State, 1999)

Co-Offensive Coordinator/Quarterbacks: Chris Weinke — Second season (Florida State, 2000)

Running Backs/Run Game Coordinator:

Norv McKenzie — First season (Vanderbilt, 2005)

Wide Receivers: Josh Crawford — First season (Morehouse, 2007)

**Defensive Line:** Marco Coleman — Fourth season (Flagler, 2015)

Defensive Backs:

Travares Tillman — Second season (Georgia Tech, 2010)

Offensive Line: Geep Wade — Second season (Chattanooga, 2002)

IN THE BOOTH

Offensive Coordinator/Tight Ends: Buster Faulkner — First season (Valdosta State, 2005)

Safeties:

Andrew Thacker — Fifth season (Furman, 2007)

#### 2023 GEORGIA TECH FOOTBALL GAME NOTES GAME 6 AT NO. 17 MIAMI (FLA.) • SATURDAY. OCTOBER 7

#### GAME 6 AT NU. 17 MIAWI (FLA.) • SATURDAY, UC

# **MISCELLANEOUS**

• As is often the case, turnover margin has been a strong indicator of whether Georgia Tech wins or loses over the last three-plus seasons. In their 13 wins since the beginning of the 2020 campaign, the Yellow Jackets have won the turnover battle in 10-of-13 games and are plus-24 overall in turnover margin. On the flip side, Tech has lost the turnover battle in 16 of its 26 defeats since the beginning of 2020 and is minus-24 overall in turnover margin in those 26 losses.

• Georgia Tech and Ole Miss combined for zero turnovers in the game on Sept. 16, which marked the first time since the Yellow Jackets played Georgia Southern on Oct. 15, 2016 that neither team commited a turnover in a Tech game.

• Through five games, Georgia Tech is one of the nation's least-penalized teams, ranking 33rd nationally and fourth in the ACC in fewest penalties per game (5.00).

• On Sept. 16 at Ole Miss, Georgia Tech did not commit a penalty for only the eighth time in school history and the first time since Sept. 3, 2015 vs. Alcorn State.

#### **ZERO PENALTIES IN A GAME (GT HISTORY)**

Opponent	Date
at Ole Miss	Sept. 16, 2023
Alcorn State	Sept. 3, 2015
Syracuse	Oct. 19, 2013
Navy	Nov. 9, 1968
TCU	Sept. 21, 1968
at Tulane	Oct. 26, 1963
at Duke	Oct. 29, 1960
at LSU	Oct. 12, 1957

• After committing just five penalties through three games (which ranked No. 1 nationally), Georgia Tech was flagged for 14 penalties for 142 yards at Wake Forest, which was the third-most penalties and the most penalty yards in school history (prev.: 140 vs. Florida State - 2000).

• Georgia Tech's win over South Carolina State on Sept. 9 was the 750th win in program history.

• Tech was the 21st program in NCAA Division I FBS history to reach 750 all-time victories and the fourth from the ACC.

ALL-	TIME WINS — NCAA DIVISION	I FBS
	Wins	Team
1.	994	. Michigan
2.	957	. Ohio State
	957	. Alabama
4.	943	. Notre Dame
5.	941	. Texas
6.	939	. Oklahoma
7.	925	
8.	914	
9.	873	Georgia
10.	871	0
	871	
12.	836	
13.	795	
14.	791	. Clemson
15.	776	West Virginia
16.	775	
17.	768	
18.	765	0
19	759	
20	753	
21.	751	
- · · ·	/ • · · · · · · · · · · · · · · · · · ·	acorgia icon

• Georgia Tech outgained S.C. State 578-291, marking the first time that Tech outgained an opponent by 200 yards since a 41-0 win over Alcorn State on Sept. 1, 2018 (543-146).

• Head coach **Brent Key** is the fifth Georgia Tech alumnus to ever serve as the Yellow Jackets' football head coach, joining William Alexander (1920-44), Bill Fulcher (1972-73), Pepper Rodgers (1974-79) and Bill Curry (1980-86).

• Of the 12 men that have served as Georgia Tech's head coach for more than one game since Bobby Dodd took the reins in 1945, Key is one of only four that won his first two games at the helm of the Jackets, joining Bud Carson (1967), Chan Gailey (2002) and Paul Johnson (2009).

• Key became the second coach in Georgia Tech history to ever defeat a ranked opponent in his first game as the Yellow Jackets' head coach when Tech knocked off No. 24 Pitt, 26-21, on Oct. 1 of last season.

• Tech head coaches were previously 1-4 when facing nationally ranked teams in their GT debuts (Bill Fulcher – L, 34-3 vs. No. 15 Tennessee – 1972; Pepper Rodgers – L, 31-7 vs. No. 2 Notre Dame – 1974; Bill Curry – L, 26-3 vs. No. 2 Alabama – 1980; Mac McWhorter – W, 24-14 vs. No. 11 Stanford – 2001 Seattle Bowl; Geoff Collins – L, 52-14 vs. No. 1 Clemson – 2019).

 Georgia Tech's 2023 full-time coaches and analysts have combined to win 105 championships at high school (state), college (division/conference/national) and NFL (division/conference/Super Bowl) levels as players and coaches.

#### CHAMPIONSHIPS WON BY GEORGIA TECH STAFF

HC Brent Key
(9 division, 7 conference, 1 national
OC/TE Buster Faulkner14
(1 HS state, 4 division, 6 conference, 3 national
DC Andrew Thacker
(2 division, 2 conference) Co-DC/LB Kevin Sherrer
(3 HS state. 5 division. 3 conference. 2 national
Co-OC/QB Chris Weinke
(1 division, 4 conference, 2 national, 1 NFL division, 1 NFL conf.
STC Ricky Brumfield5
(2 division, 3 conference
RB/Run-Game Coord. Norv McKenzie
(2 division, 2 conference)
(1 conference, 1 national, 5 NFL division
WR Josh Crawford
(3 HS state, 1 division
DB Travares Tillman6
(2 division, 2 conference, 1 NFL division, 1 NFL conference
OL Geep Wade
(1 division, 1 conference OL Geep Wade
(1 division, 1 conference)
Sr. Def. Analyst Brian Baker
(4 conference, 1 national
Def. Analyst Bill Stewart
(N/A
Sr. ST Analyst Carter Blount
(3 division, 1 conference, 2 national
Off. Analyst Dylan Dockery
Off. Analyst A.J. Erdely
(1 division, 2 conference)
Off. Analyst Edmund Kugbila4
(1 conference, 1 national, 2 NFL division
TOTAL

 According to CBS Sports, Georgia Tech faces the toughest schedule in the ACC in 2023.  ESPN's FPI (Football Power Index) agrees, ranking Tech's schedule as toughest in the ACC and the 22nd-toughest nationally.

# NATION'S MOST DIFFICULT SCHEDULES — FBS, 2023 (ESPN FPI)

	Team
1)	Ole Miss
2)	Minnesota
3)	Florida
4)	Maryland
5)	Auburn
6)	Arkansas
7)	Michigan State
8)	Tennessee
9)	Rutgers
10)	Indiana
11)	South Carolina
12)	Texas
13)	Kentucky
14)	Penn State
15)	LSU
16)	Texas A&M
17)	Purdue
18)	Alabama
19)	Notre Dame
20)	Missouri
21)	Michigan
22)	Georgia Tech
23)	Ohio State
24)	Mississippi State
25)	Wisconsin

• Facing a daunting schedule is nothing new for Georgia Tech, as its 2021 schedule was the nation's toughest and last season's ranked sixth, based on opponents' final winning percentage.

 Since the beginning of the 2016 season, Georgia Tech has played games in seven different National Football League stadiums (Mercedes-Benz Stadium - Atlanta, Ford Field -Detroit, TIAA Bank Field - Jacksonville, Hard Rock Stadium
 Miami, Lincoln Financial Field - Philadelphia, Heinz Field
 Pittsburgh and Raymond James Stadium - Tampa Bay), which is tied for the fifth-most NFL stadiums that any college football team has played in during that span.

#### MOST NFL STADIUMS PLAYED IN BY COLLEGE FOOTBALL TEAMS (SINCE 2016)

11 – Notre Dame – Arizona, Baltimore, Carolina, Chicago, Dallas, Jacksonville, Las Vegas, Los Angeles (Coliseum), Miami. New York. Pittsburgh

9 – Clemson – Arizona, Atlanta, Carolina, Dallas,
 New Orleans, Pittsburgh, San Francisco, Tampa Bay, Miami
 8 – Wisconsin – Carolina, Chicago, Dallas, Green Bay,
 Indianapolis, Las Vegas, Miami, Tampa Bay

8 - BYU - Arizona, New England, Las Vegas, New Orleans,

San Diego, Tampa Bay, Washington, Los Angeles (Coliseum) **7 – GEORGIA TECH –** Atlanta, Detroit, Jacksonville, Miami, Philadelphia, Pittsburgh, Tampa Bay

**7 – Alabama –** Atlanta, Dallas, Indianapolis, Miami,

New Orleans, San Francisco, Tampa Bay

7 – Georgia – Atlanta, Carolina, Indianapolis, Jacksonville, New Orleans, Miami, Los Angeles (SoFi)

6 – Texas A&M – Carolina, Dallas, Denver, Houston, Jacksonville, Miami

• Eighteen Georgia Tech student-athletes have already earned bachelor's degrees: TE Luke Benson, WR Dominick Blaylock, LS Henry Freer, QB Haynes King, DB Jaylon King, WR Chase Lane, TE Dylan Leonard, LB Paul Moala, LB Braelen Oliver, DL Etinosa Reuben, OL Connor Scaglione, TE Brett Seither, DB Myles Sims, RB Dontae Smith, PK Gavin Stewart, DB K.J. Wallace, LB Andre White and DL Sylvain Yondjouen.

#### **2023 GEORGIA TECH FOOTBALL GAME NOTES**

GAME 6 AT NO. 17 MIAMI (FLA.) • SATURDAY, OCTOBER 7

# **DEPTH CHART**

# **OFFENSE (Multiple)**

#### LEFT TACKLE

78	ETHAN MACKENNY	6-4	292	Fr.
55	Corey Robinson II	6-5	305	r-So.
LEFT GU	ARD JOF FUSILE	6-6		r-So.

57	Paul Tchior-So.
71	Jordan Brownr-So.

#### CENTER

72	WESTON FRANKLIN 6-4311 Jr.	
58	Brandon Best	

60	Gabe Fortson	6-3	299	. Fr.

#### **RIGHT GUARD**

65	CONNOR SCAGLIONE 6-4315 r-Sr.
66	Benjamin Galloway6-4300 Fr.

#### **RIGHT TACKLE**

75	JAKIAH LEFTWICH 6-6311 r-So.
74	Tyler Gibsonr-Fr.

#### **TIGHT END**

2	DYLAN LEONARD	6-5	240	Sr.
81	Luke Benson	6-4	233	Sr.
80	Brett Seither	6-5	233	r-Jr.
85	Billy Ward	6-5	241	Jr.
82	Jackson Long	6-4	226	r-Fr.

WIDE RECEIVER (F)

#### WIDE RECEIVER (F)

	MALIK RUTHERFORD .	5-9	165	r-So.
6	Christian Leary	5-10.	173	Jr.
87	Bailey Stockton	5-9	174	Fr.

- -

# WIDE RECEIVER (X)

	18	ABDUL JANNEH	6-3	192	r-Jr
or	12	DOMINICK BLAYLOCK	6-1	203	. r-Jr.
	83	Zion Taylor	6-0.	197	. Fr.

### WIDE RECEIVER (Z)

13	ERIC SINGLETON JR 5-11 173 Fr.	
9	Avery Boyd Jr.	

#### **RUNNING BACK**

	4	DONTAE SMITH 5-11 198 r-Sr.
or	11	JAMAL HAYNES 5-9 180 r-So.
or	0	TREY COOLEY 5-10 197 Jr.

_						
	26	Evan Dickens	5-1	11	.184	Fr.

#### QUARTERBACK

10	HAYNES KING	6-3	204	<b>r-So</b> .
5	Zach Pyron	6-3	208	r-Fr.
15	Zach Gibson	6-3	197	r-Jr.
16	Brody Rhodes	6-1	194	r-So.

# **DEFENSE (4-2-5)**

#### END

<u>or</u>

97	EDDIE KELLY	6-4	278	So.
27	Josh Robinson	6-6	253	Jr.
6	Etinosa Reuben	6-3	295	r-Jr.

#### NOSE

88	ZEEK BIGGERS 6-	6	.333	Jr.
55	Horace Lockett6-6	3	.341	r-Fr.
95	Jason Moore6-2	2	.288	r-So.

#### TACKLE

8	MAKIUS SCOTT	6-4	291	Jr.
99	D'quan Douse	.6-2	290	r-Jr.

96	Shymeik Jones	6-5	283	Fr.

#### RUSH

	9	KYLE KENNARD	6-5	.238 Jr.
<u>or</u>	11	KEVIN HARRIS	6-4	.245 Jr.

	43	Noah	Collins			6-	5	241	Jr.
--	----	------	---------	--	--	----	---	-----	-----

#### LINEBACKER (MAC)

13	PAUL MOALA	6-0	.229 r-Sr.
44	Kyle Efford	6-2	.219 r-Fr.
45	Ashton Heflin	6-0	.230 Fr.
3	Andre White	6-3	.228 Sr.

<u>or</u>	35	Jacob Cruz	6-4	232	Fr.

#### LINEBACKER (MONEY)

	7	TRENILYAS TATUM 6-2214	Jr.
	4	Braelen Oliver 6-0 217	r-Sr.
	33	Tyson Meiguez6-2	r-So.
or	51	Nacari Ashley6-3210	Fr.

#### NICKEL

<u>or</u>

16	K.J.	WA	ACE	5-	11	 8	6 r·	-Jr.	
	-	-						-	

21	Umar	Daniels	t	o-0	I	76	r-t	50.

#### STRONG SAFETY

 LaMILES BROOKS
 6-2
 188....
 Jr.

 25
 Taye Seymore
 5-11
 203
 Fr.

#### FREE SAFETY

 14
 JAYLON KING
 6-1
 193....
 r-Sr.

 or
 5
 CLAYTON POWELL-LEE...
 6-2
 ......185.....
 So.

15 Sirad Bryant ......6-2......215 .... r-So.

#### CORNERBACK

- 0 MYLES SIMS...... 6-3 ..... 190.... r-Sr.
- 2 Kenyatta Watson II ......6-1 ..... 195 .... r-Jr.
- 17 Rodney Shelley ...... 5-11 .... 168 .... So.

#### CORNERBACK

#### 18 AHMARI HARVEY ...... 6-0 ..... 180.... r-So.

- 10 Kenan Johnson......6-1.....183....r-Jr.
- 17 Rodney Shelley ......5-11 .... 168 .... So.

# **SPECIALISTS**

PLACE KICKER								
93	AIDAN BIRR	6-1	198	. r-Fr.				
88	Gavin Stewart	5-11	178	. Jr.				
	-							

#### KICKOFFS

88	GAVIN STEWART	5-11178 Jr.
93	Aidan Birr	.6-1198 r-Fr.

#### PUNTER

43	DAVID SHANAHAN	6-2	204	Jr.
40	Joshua Taylor	6-3	227	Fr.

#### LONG SNAPPER

46	HENRY FREER 6-0 205 r-Jr.	
45	Ryan Mannelly6-3222 r-Jr.	

#### KICKOFF RETURNER

- 6 CHRISTIAN LEARY ....... 5-10 ... 173 .... Jr.
- 11 JAMAL HAYNES ...... 5-9 ..... 180.... r-So.
- 21 Daylon Gordon......5-9.....188 .... r-So.

#### PUNT RETURNER

- 12 DOMINICK BLAYLOCK .. 6-1 .....203.... r-Jr.
- 17 Rodney Shelley ......5-11 .... 168 .... So.

### **PRONUNCIATION GUIDE**

Stude	Student-Athletes								
2	KENYATTA Watson II	ken-YOT-tuh							
4	BRAELEN Oliver	BRAY-lin							
4	DONTAE Smith	DON-tay							
5	Zach PYRON	PYE-rin_							
6	ETINOSA Reuben	eh-tee-OH-sah (silent N)							
7	TRENILYAS Tatum	trin-NIL-yus							
8	MALIK Rutherford	muh-LEEK							
8	MAKIUS Scott	muh-KYE-yus							
9	Kyle KENNARD	ken-NARD							
10	KENAN Johnson	KEN-nin							
13	Paul MOALA	moe-AWL-ah							
15	SIRAD Bryant	sih-ROD							

17	Aidan SEMO	SEE-moe
18	AHMARI Harvey	ah-MAR-ee
18	ABDUL JANNEH	ab-DOOL juh-NUH
23	KHARI Gee	KAH-ree JEE (soft G)
25	TAYE SEYMORE	TAY SEE-more
32	Sylvain YONDJOUEN	yun-JEW-in
_33	Tyson MEIGUEZ	MEE-gezz (hard G)
43	Logan WEIGHALL	WAY-hall
44	Kyle EFFORD	EE-ferd
_48	Ezra ODINJOR	OH-din-jor
49	CHUMA OKYOE	CHEW-muh oh-KOY-yay
51	NACARI Ashley	nuh-CAR-ee
57	Paul TCHIO	TEE-oh

65	Connor SCAGLIONE	scag-LEE-own
67	Joe FUSILE	FEW-sill
75	JAKIAH Leftwich	juh-KYE-yuh
80	Brett SEITHER	SYE-ther
93	JAAYMEN ROCHELL	JAY-min roh-SHELL
96	SHYMEIK Jones	SHY-meek
99	D'Quan DOUSE	dowse
Coac	hes	

0000100	
TRAVARES Tillman	truh-VAR-iss
Chris WEINKE	WENG-kee

**2023 ROSTERS** 

	PHABETICAL		NU	MERICAL					
NO.	NAME	POS.	NO.	NAME	POS.	HT.	WT.	ELIG.	HOMETOWN/HIGH SCHOOL (PREVIOUS COLLEGE)
57	Cade Adams	DL	0	Trey Cooley	RB	5-10	197	Jr.	Raleigh, N.C./Knightdale H.S. (Louisville)
36	Kace Adams	DB/LS	0	Myles Sims	DB	6-3	190	r-Sr.	Atlanta, Ga./Westlake H.S. (Michigan)
27	Chad Alexander	RB	1	Leo Blackburn	WR	6-5	220	r-So.	Atlanta, Ga./Westlake H.S.
51	Nacari Ashley	LB	1	LaMiles Brooks	DB	6-2	188	Jr.	Jacksonville, Fla./Trinity Christian Academy
81	Luke Benson	TE OL	2	Dylan Leonard	TE	6-5	240	Sr.	Milton, Ga./Milton H.S.
58	Brandon Best	DL	2	Kenyatta Watson II	DB	6-1	195	r-Jr.	Loganville, Ga./Grayson H.S. (Texas)
88 93	Zeek Biggers Aidan Birr	PK	3	D.J. Moore	WR	6-1	188	r-Fr.	Loganville, Ga./Archer H.S.
<u>93</u> 1	Leo Blackburn	WR	3	Andre White	LB	6-3	228	Sr.	Harrisburg, Pa./Harrisburg H.S. (Texas A&M)
25	James BlackStrain	WR	4	Braelen Oliver	LB	6-0	217	r-Sr.	Douglasville, Ga./Douglas County H.S. (Minnesota)
12	Dominick Blaylock	WR	4	Dontae Smith	RB	5-11	198	r-Sr.	Spring Hill, Tenn./Spring Hill H.S.
9	Avery Boyd	WR	5	Clayton Powell-Lee	DB	6-2	185	So.	Atlanta, Ga./Westlake H.S.
1	LaMiles Brooks	DB	5	Zach Pyron	QB	6-3	208	r-Fr.	Pinson, Ala./Pinson Valley H.S.
22	Colson Brown	QB	6	Christian Leary	WR	5-10	173	Jr.	Orlando, Fla./Edgewater H.S. (Alabama)
71	Jordan Brown	OL	6	Etinosa Reuben	DL	6-3	295	r-Jr.	Kansas City, Mo./Park Hill South H.S. (Clemson)
28	Justin Brown	DB		Chase Lane	WR	6-0	193	r-Jr.	Houston, Texas/St. Pius X H.S. (Texas A&M)
15	Sirad Bryant	DB	7	Trenilyas Tatum	LB	6-2	214	Jr.	Riverdale, Ga./Mount Zion H.S.
47	A.J. Cheeks	DB	*7	Bryce Gowdy	WR	6-3	210		Deerfield Beach, Fla./Deerfield Beach H.S.
77	Elias Cloy	OL	8	Malik Rutherford	WR	5-9	165	r-So.	Miami, Fla./Champagnat Catholic School
54	Jack Collins	LB	8	Makius Scott	DL	6-4	291	Jr.	Gainesville, Ga./Gainesville H.S. (South Carolina)
43	Noah Collins	DL	9	Avery Boyd	WR	6-2	232	Jr.	Tallahassee, Fla./Godby H.S.
0	Trey Cooley	RB	9	Kyle Kennard	DL	6-5	238	Jr.	Atlanta, Ga./Riverwood H.S.
35	Jacob Cruz	LB	10	Kenan Johnson	DB	6-1	183	r-Jr.	Minneola, Fla./Lake Minneola H.S.
21	Omar Daniels	DB	10	Haynes King	QB	6-3	204	r-So.	Longview, Texas/Longview H.S. (Texas A&M)
24	Trent Davis	WR	11	Kevin Harris	DL	6-4	245	Jr.	Loganville, Ga./Grayson H.S. (Alabama)
52	Austin Dean	LB	11	Jamal Haynes	RB	5-9	180	r-So.	Loganville, Ga./Grayson H.S.
26	Evan Dickens	RB	<u>12</u> 13	Dominick Blaylock	WR LB	6-1 6-0	203 229	r-Jr. r-Sr.	Marietta, Ga./Walton H.S. (Georgia) Mishawaka, Ind./Penn H.S. (Idaho)
98	Bryston Dixon	DL		Paul Moala	WR		173	Fr.	
99	D'Quan Douse	DL	<u>13</u> 14	Eric Singleton, Jr. Jaylon King	DB	<u>5-11</u> 6-1	193	r-Sr.	Douglasville, Ga./Alexander H.S. La Vergne, Tenn./Ensworth H.S.
29	Nico Dowdell	DB	14	Juju Lewis	WR	6-2	216	r-Fr.	Davie, Fla./Western H.S.
44	Kyle Efford	LB	15	Sirad Bryant	DB	6-2	215	r-So.	Cordele, Ga./Crisp County H.S.
89	Chris Elko	WR	15	Zach Gibson	QB	6-3	197	r-Jr.	Alpharetta, Ga./Johns Creek H.S. (Akron)
56	Cosby Ellis	LB	16	Brody Rhodes	QB	6-1	194	r-So.	Canton, Ga./Creekview H.S.
23	Jamie Felix	RB	16	K.J. Wallace	DB	5-11	186	r-Jr.	Atlanta, Ga./Lovett School (Notre Dame)
31	Jonorian Foots	LB	17	Aidan Semo	QB	6-3	205	r-Fr.	New Windsor, N.Y./Rabun Gap-Nacoochee (Ga.) School
34	Myles Forristall	LB	17	Rodney Shelley	DB	5-11	168	S0.	Fairburn, Ga./Langston Hughes H.S.
60	Gabe Fortson	OL	18	Ahmari Harvey	DB	6-0	180	r-So.	Tallahassee, Fla./Florida State Univ. School (Auburn)
72	Weston Franklin	OL	18	Abdul Janneh	WR	6-3	192	r-Jr.	Hanover, Pa./New Oxford H.S. (Duquesne)
46	Henry Freer	LS	20	Ben Guthrie	QB	5-10	165	Fr.	Alpharetta, Ga./Alpharetta H.S.
67	Joe Fusile	OL	20	Ben Hollerbach	DB	5-10	174	r-Fr.	Savannah, Ga./Benedictine Military Academy
66	Benjamin Galloway	OL	21	Omar Daniels	DB	6-0	176	r-So.	Moultrie, Ga./Colquitt County H.S. (Kansas State)
23	Khari Gee Tyler Gibson	DB	21	Daylon Gordon	RB	5-9	188	r-So.	Eastman, Ga./Dodge County H.S.
74 15	,	OL	22	Colson Brown	QB	6-4	206	Fr.	North Augusta, S.C./North Augusta H.S.
21	Zach Gibson Daylon Gordon	QB RB	23	Jamie Felix	RB	5-10	198	S0.	Kingland, Ga./Camden County H.S.
7	Bryce Gowdy	ND	23	Khari Gee	DB	6-2	191	r-So.	Atlanta, Ga./Woodward Academy (Notre Dame)
20	Ben Guthrie	QB	24	Trent Davis	WR	5-11	175	r-So.	Douglas, Ga./Coffee H.S.
11	Kevin Harris	DL	24	Steven Jones, Jr.	DB	6-1	192	Fr.	Gadsden, Ala./Gadsden City H.S.
18	Ahmari Harvey	DB	25	James BlackStrain	WR	6-2	186	r-So.	Cocoa, Fla./Holy Trinity Episcopal Academy
11	Jamal Haynes	RB		Taye Seymore	DB	5-11	203	Fr.	Atlanta, Ga./South Atlanta H.S.
45	Ashton Heflin	LB	26	Evan Dickens	RB	5-11	184	Fr.	Roswell, Ga./IMG (Fla.) Academy
20	Ben Hollerbach	DB	27	Chad Alexander	RB	5-9	177	Fr.	Lawrenceville, Ga./Archer H.S.
18	Abdul Janneh	WR	27	Josh Robinson	DL	6-6	253	Jr.	Douglasville, Ga./Douglas County H.S.
10	Kenan Johnson	DB	28	Justin Brown	DB	6-0	186	Fr.	Murfreesboro, Tenn./Blackman H.S.
96	Shymeik Jones	DL	29	Nico Dowdell	DB	6-0	191	Fr.	Loganville, Ga./Loganville H.S.
24	Steven Jones, Jr.	DB	31	Jonorian Foots	LB	5-10	225	Fr.	Swainsboro, Ga./Swainsboro H.S.
97	Eddie Kelly	DL	32	Sylvain Yondjouen	DL	6-4	248	Sr.	Ruisbroek, Belgium/Don Bosco School
9	Kyle Kennard	DL	33	Tyson Meiguez	LB	6-2	217	r-So.	Fairburn, Ga./Creekside H.S.
39	Will Kiker	DB	34	Myles Forristall	LB LB	6-0	221	Fr. Fr.	Cartersville, Ga./Cartersville H.S.
10	Haynes King	QB	35	Jacob Cruz		6-4	232		Kennesaw, Ga./North Cobb Christian School
			36	Kace Adams	DB/LS	5-11	194	Fr.	Cartersville, Ga./Cartersville H.S.



# **2023 ROSTERS**

Gr -

<b>NO.</b>	NAME	POS.	HT.	WT.	CLASS	HOMETOWN/HIGH SCHOOL (PREVIOUS COLLEGE)	NO.	NAME	POS.
39	Will Kiker	DB	6-1	184	Fr.	Elijay, Ga./Gilmer County H.S.		Jaylon King	DB
39	Englan Williams	RB	5-9	192	r-So.	Roswell, Ga./Blessed Trinity Catholic H.S.	7	Chase Lane	WR
40	Joshua Taylor	Р	6-3	227	Fr.	Sharpsburg, Ga./Trinity Christian School	6	Christian Leary	WR
41	Malcolm Pugh	DL	6-4	217	Fr.	Leroy, Ala./Leroy H.S.	75	Jakiah Leftwich	OL
42	Logan Weighall	P/PK	6-0	185	Fr.	Wetumpka, Ala./Wetumpka H.S.	2	Dylan Leonard	TE
43	Noah Collins	DL	6-5	241	Jr.	Loganville, Ga./Grayson H.S.	14	Juju Lewis	WR
43	David Shanahan	Р	6-2	204	Jr.	Castleisland, Co. Kerry, Ireland/St. Patrick's Sec. School		Horace Lockett	DL
44	Kyle Efford	LB	6-2	219	r-Fr.	Dacula, Ga./Dacula H.S.		Jackson Long	TE
44	Anthony Minella	TE	6-2	235	r-So.	Milton, Ga./Milton H.S.		Ethan Mackenny	OL
45	Ashton Heflin	LB	6-0	230	Fr.	Newnan, Ga./Newnan H.S.	45	Ryan Mannelly	LS
45	Ryan Mannelly	LS	6-3	222	r-Jr.	Atlanta, Ga./Marist School (Penn)		Tyson Meiguez	LB
46	Henry Freer	LS	6-0	205	r-Jr.	College Park, Ga./Woodward Academy	44	Anthony Minella	TE
47	A.J. Cheeks	DB	5-10	170	Fr.	Lawrenceville, Ga./Mountain View H.S.	<u>44</u>	Paul Moala	LB
47	Joshua Ruder	TE	6-5	251	Fr.	Loganville, Ga./Loganville H.S.			
48	Ezra Odinjor	DL	6-3	233	Fr.	Kennesaw, Ga./Allatoona H.S.	<u> </u>	D.J. Moore	WR
48	Joseph Stoever	LS	6-2	205	Fr.	Savannah, Ga./Benedictine Military Academy	95	Jason Moore	DL
49	Chuma Okoye	LB	6-0	219	Fr.	Dacula, Ga./Dacula H.S.	48	Ezra Odinjor	DL
51	Nacari Ashley	LB	6-3	210	Fr.	Marietta, Ga./Marietta H.S.	49	Chuma Okoye	LB
52	Austin Dean	LB	6-2	229	Jr.	Tampa, Fla./Berkeley Prep (Rutgers)	4	Braelen Oliver	LB
54	Jack Collins	LB	6-1	212	Fr.	Weddington, N.C./Weddington H.S.	5	Clayton Powell-Lee	DB
	Jordan Williams	OL	6-6	304	Jr.	Gainesville, Ga./Gainesville H.S.		Malcolm Pugh	DL
54			6-5	304			64	Ryan Purves	OL
55	Corey Robinson II	OL			r-So.	Roswell, Ga./Roswell H.S. (Kansas)	5	Zach Pyron	QB
55	Horace Lockett	DL	6-6	341	r-Fr.	Atlanta, Ga./Westlake H.S.		Etinosa Reuben	DL
56	Cosby Ellis	LB	6-2	234	Fr.	Sharpsburg, Ga./East Coweta H.S.	16	Brody Rhodes	QB
57	Cade Adams	DL	6-0	275	Fr.	Dawsonville, Ga./Dawson County H.S.		Corey Robinson II	OL
57	Paul Tchio	OL	6-5	290	r-So.	Milton, Ga./Milton H.S. (Clemson)	27	Josh Robinson	DL
58	Brandon Best	OL	6-4	295	r-Fr.	Tucker, Ga./Milton H.S.	93	Jaaymen Rochell	DL
59	Will Scissum	OL	6-2	291	r-Jr.	Marietta, Ga./The Walker School		Joshua Ruder	TE
60	Gabe Fortson	OL	6-3	299	Fr.	Kennesaw, Ga./North Cobb Christian School		Malik Rutherford	WR
64	Ryan Purves	OL	6-3	301	r-Fr.	Marietta, Ga./Walton H.S.	65	Connor Scaglione	OL
65	Connor Scaglione	OL	6-4	315	r-Sr.	Closter, N.J./North Valley Regional H.S. (Princeton)	59	Will Scissum	OL
66	Benjamin Galloway	OL	6-4	300	Fr.	Powder Springs, Ga./Hillgrove H.S.	8	Makius Scott	DL
67	Joe Fusile	OL	6-6	302	r-So.	Richmond Hill, Ga./Richmond Hill H.S.			OL
71	Jordan Brown	OL	6-5	325	r-So.	Long Beach, Calif./Jireh (N.C.) Prep Acad. (UNC Charlotte)	<u></u> <u>73</u>	Patrick Screws, Jr.	TE
72	Weston Franklin	OL	6-4	311	Jr.	Jesup, Ga./Wayne County H.S.	80	Brett Seither	
73	Patrick Screws, Jr.	OL	6-5	319	Fr.	Eufaula, Ala./Eufaula H.S.	<u> </u>	Aidan Semo	QB
74	Tyler Gibson	OL	6-5	294	r-Fr.	Alpharetta, Ga./Johns Creek H.S.	84	Josh Sexton	WR
75	Jakiah Leftwich	OL	6-6	311	r-So.	Atlanta, Ga./Westlake H.S.	25	Taye Seymore	DB
77	Elias Cloy	OL	6-3	278	Fr.	Alpharetta, Ga./Alpharetta H.S.	<u> </u>	David Shanahan	P
78	Ethan Mackenny	OL	6-4	292	Fr.	Marietta, Ga./Lassiter H.S.	<u> </u>	Rodney Shelley	DB
80	Brett Seither	TE	6-5	233	r-Jr.	Clearwater, Fla./Clearwater Cent. Catholic H.S. (Georgia)	0	Myles Sims	DB
81	Luke Benson	TE	6-4	233	Sr.	Chalfont, Pa./Central Bucks West H.S. (Syracuse)		Eric Singleton, Jr.	WR
82	Jackson Long	TE	6-4	233	r-Fr.	Hendersonville, Tenn./Beech H.S. (South Florida)	94	Chase Sippola	DL
		WR	6-0	197	Fr.	Norcross, Ga./Norcross H.S.	4	Dontae Smith	RB
83	Zion Taylor						88	Gavin Stewart	PK
84	Josh Sexton	WR	5-10	171	r-So.	Cumming, Ga./North Forsyth H.S.		Bailey Stockton	WR
85	Billy Ward	TE	6-5	241	Jr.	Locust Grove, Ga./Locust Grove H.S.		Joseph Stoever	LS
87	Bailey Stockton	WR	5-9	174	Fr.	Bogart, Ga./Prince Avenue Christian School	7	Trenilyas Tatum	LB
88	Zeek Biggers	DL	6-6	333	Jr.	Salisbury, N.C./West Rowan H.S.		Joshua Taylor	Р
88	Gavin Stewart	PK	5-11	178	Jr.	Savannah, Ga./Benedictine Military Academy		Zion Taylor	WR
89	Chris Elko	WR	6-1	185	Fr.	Roswell, Ga./Roswell H.S.		Paul Tchio	OL
92	Ty Thompson	DL	6-0	237	r-Fr.	Acworth, Ga./Allatoona H.S.	92	Ty Thompson	DL
93	Aidan Birr	PK	6-1	198	r-Fr.	Kennedale, Texas/Kennedale H.S.	16	K.J. Wallace	DB
93	Jaaymen Rochell	DL	6-4	278	r-Fr.	Duluth, Ga./North Gwinnett H.S.		Billy Ward	TE
94	Chase Sippola	DL	5-10	250	r-So.	Carrollton, Ga./Carrollton H.S. (U.S. Coast Guard Acad.)	2	Kenyatta Watson II	DB
95	Jason Moore	DL	6-2	291	r-So.	Hampton, Ga./Dutchtown H.S.			
96	Shymeik Jones	DL	6-5	283	Fr.	Camden, S.C./Camden H.S.	42	Logan Weighall	P/PK
97	Eddie Kelly	DL	6-4	278	So.	Orlando, Fla./West Orange H.S. (South Florida)	<u></u>	Andre White	LB
98	Bryston Dixon	DL	6-3	329	Fr.	Leroy, Ala./Leroy H.S.	39	Englan Williams	RB
	D'Quan Douse	DL	6-2	290	r-Jr.	Savannah, Ga./Calvary Day School	<u></u> <u>54</u> 32	Jordan Williams	OL
99								Sylvain Yondjouen	DL

# 2023 GEORGIA TECH FOOTBALL GAME NOTES

GAME 6 AT NO. 17 MIAMI (FLA.) • SATURDAY, OCTOBER 7

GAME 6 AT NO. 17 MIAMI (FLA.) • SATURDAY, OCTOBER 7
RECORD BREAKDOWN
Current Streak         Lost 1           Current Home Streak         Lost 1           Current Road Streak         Won 1           Current Neutral Streak         Lost 2           Last Win         48-13 vs. South Carolina State (9/9/23)           Last Home Win         48-13 vs. South Carolina State (9/9/23)           Last Home Loss         38-27 vs. Bowling Green (9/30/23)           Last Win Away From Home         30-16 at Wake Forest (9/23/23)           Last True Road Win         30-16 at Wake Forest (9/23/23)           Last True Road Win         30-16 at Wake Forest (9/23/23)           Last True Road Loss         48-23 at No. 17/19 Ole Miss (9/16/23)
Under Key 2023 Overall
Overall          2-3           Playing at home         2-4         1-2           Playing on the road         4-3         1-1           Playing at a neutral site         0-0         0-0           In bowl games         0-0         0-0           In overtime         1-0         0-0           More than 7 days to prepare         1-2         1-1
In AugustN/A
In September         2-3         2-3           In October         2-2         0-0           In November         2-2         0-0           In December         0-0         0-0           In January         0-0         0-0
Outrushing opponent1-0
When rushing for 300 yards         0-0           When rushing for 400 yards         0-0
When rushing for 500 yards
When rushing for 600 yards 0-0 0-0
Outrushed by opponent         1-7           When allowing 300 yards rushing         0-0
Rushing yards the same
Outpassing opponent         2-3           When passing for 300 yards         1-3
Outpassed by opponent
When allowing 300 yards passing
When allowing 400 yards passing0-00-0
More total offense than opponent
When having 400+ total offense
When having 600+ total offense0-0
Less total offense than opponent
When allowing 500+ total offense
Committing fewer turnovers 4-2
Committing newer turnovers
Turnovers are even
< 30:00 of time of possession
> 30:00 of time of possession 4-6 1-3
Scoring first
Leading after the 1st quarter
Trailing after the 1st quarter
Leading at halftime 2-1
Trailing at halftime
Leading after the 3rd quarter 4-1 2-1
Trailing after the 3rd quarter
Tied after the 3rd quarter 0-0 0-0
Scoring 0-10 points
Scoring 11-20 points         0-3         0-0           Scoring 21-30 points         5-2         1-2
Scoring 31-40 points 0-1 0-1
Scoring 41-plus points 1-0 1-0
Opponent scores 0-10 points 0-0 0-0
Opponent scores 11-20 points 4-1 2-0
Opponent scores 21-30 points         2-0         0-0           Opponent scores 31-40 points         0-4         0-2
Opponent scores 41-plus points

	<b>'18</b>	(10	<b>'20</b>	'21	'22	'23	TOT.	CONS
IAME Ion. Smith	.18	<b>'19</b> 8	10	12	12	- <b>23</b> 4	46	2
1. Sims	-	10	8	11	12	5	46	28
. King	3	12	9	11	5	5	45	5
. Leonard	-	12	7	11	9	5	44	8
. Yondjouen	-	11	3	12	12	1	39	-
. Johnson	-	4	9	10	11	5	39	6
. Williams	-	-	10	11	12	4	37	-
. Douse	-	-	9	10	12	5	36	25
. Ward	-	-	76	12 12	12 12	5	36	29 34
Kennard I. Stewart	-	-	8	12	12	5	35 35	14
. Brooks	-	-	4	12	12	5	33	29
. Shanahan	-		-	12	12	5	29	29
1. Scott	-	-	-	11	12	5	28	17
. Robinson	-	-		10	12	5	27	18
. Tatum	-	-		10	12	5	27	17
. Biggers	-	-		9	12	5	26	17
. Harris	-	-	-	12	9	5	26	7
I. Collins	-	-	-	7	11	4	22	-
V. Franklin	-	-	-	5	12	5	22	18
Meiguez	-	-	7	-	10	5	22	15
. Watson	-	-	-	6	10	4	20	2
. Boyd	-	-	2	6	7	5	20	8
I. Freer	-	-	-	4	11	5	20	11
1. Rutherford	-	-	-	3	12	5	20	17
. Powell-Lee	-	-	-	-	12	5	17	17
. Robinson II	-	-	-	-	12	5	17	17
.J. Wallace	-	-	-	-	12	5	16	16
. Benson	-	-	-	-	11	5	16	10
. Haynes	-	-	-	2	9	5	16	7
. Fusile	-	-	-	-	10	5	15	7
. Shelley	-	-	-	-	10	5	15	11
. Moore	-	-		-	10	5	15	10
. Gordon	-	-	-	-	10	5	15	13
. Bryant	-	-	-	1	8	4	13	-
. Harvey	-	-	-	-	9	4	13	1
Gee	-	-	-	-	12	-	12	-
Best	-	-	-	-	4	5	9	7
. Efford	-	-	-	-	4	4	9	6
. Blackburn	-	-	-	-	6	-	6	-
. Gibson	-	-	-	-	6	-	6	-
I. Lockett	-	-	-	-	3	3	6	2
. Felix	-	-	-	-	5	- 5	5	- 5
Cooley	-	-	-	-	-		5	5
). Daniels						5	5	
. Kelly	-	-	-	-	-	5	5	5
I. King . Leary	-	-	-	-	-	5	5	5
. Leary . Mackenny	-	-	-	-	-	5	5	5
. Mackenny	-	-	-	-	-	5	5	5
. Reuben	-	-		-	-	5	5	5
Scaglione	-	-	-	-	-	5	5	5
. Singleton, Jr.	-	-	-	-	-	5	5	5
. Seither	-	-	-	-	-	5	5	5
. Birr	-	-	-	-	-	4	4	4
. Blaylock	-	-	-	-	-	4	4	1
. Pyron	-	-	-	-	3	1	4	-
. Janneh	-	-	-	-	-	4	4	2
Seymore	-	-	-	-	-	4	4	4
. Dickens	-	-	-	-	-	3	3	-
Gibson	-	-	-	-	2	1	3	-
Tchio	-	-	-	-	2	1	3	-
Cruz	-	-		-	-	3	3	1
Alexander	-	-	-	-	-	3	3	3
. Oliver	-	-	-	-	-	3	3	3
. White, Jr.	-	-	-	-	-	3	3	2
I. Ashley	-	-	-	-	-	2		-
Lane	-	-		-	-	2	2	
Stockton	-	-	-	-	-	2	2	-
. Brown	-	-	-	-	-	1	1	-
. Minella	-	-	-	-	-	1	1	-
. Scissum	-	-	-	1	-	-	1	-
. Williams	-	-	-	-	-	1	1	-

#### NAME **'18 '19 '20 '21** '22 '23 TOT. CONS. J. Williams D. Leonard 9 9 4 34 24 10 8 4 M. Sims 4 21 4 K. Kennard 9 4 18 4 D. Douse 12 4 18 4 W. Franklin M. Scott 5 12 16 4 2 L. Brooks 10 4 14 K.J. Wallace 9 14 J. Fusile 8 J. King C. Robinson II 5 12 T. Tatum 4 D. Smith 4 C. Powell-Lee 6 L. Benson S. Yondjouen 4 6 6 J. Leftwich 4 6 K. Johnson 6 2 M. Rutherford 4 5 Z. Biggers H. King 5 5 P. Moala Z. Gibson 5 5 5 A. Harvey 3 J. Haynes C. Scaglione 4 4 4 4 4 E. Mackenny 4 4 4 D. Blaylock 3 3 1 E. Kelly K. Harris K. Gee Z. Pyron 2 J. Robinson E. Singleton, Jr. 3 L. Blackburn J. BlackStrain A. Boyd N. Collins B. Ward B. Seither C. Lane

**STARTS** 

Gr



#### CAREER HIGHS AT GEORGIA TECH

#### CHAD ALEXANDER

Tackles: 1 vs. Bowling Green (Sept. 30, 2023) Fumbles Recovered: 1 at Wake Forest (Sept. 23, 2023)

#### LUKE BENSON

Receptions: 2, 4x - last at Virginia Tech (Nov. 5, 2022) Receiving Yards: 38 at Wake Forest (Sept. 23, 2023)2022) Longest Reception: 38 at Wake Forest (Sept. 23, 2023)

#### **ZEKE BIGGERS**

Tackles: 9 at Wake Forest (Sept. 23, 2023) Solo Tackles: 2, twice - last vs. No. 20/17 Ole Miss (Sept. 17, 2022) Tackles for Loss: 1.0 vs. No. 20/17 Ole Miss (Sept. 17, 2022) Sacks: 0.5 at Wake Forest (Sept. 23, 2023) Fumbles Recovered: 1 at Wake Forest (Sept. 23, 2023) Blocked Kicks: 1 vs. Virginia (Oct. 20, 2022) Pass Breakups: 2 at Wake Forest (Sept. 23, 2023)

#### **AIDAN BIRR**

Field Goals Made: 3 at Wake Forest (Sept. 23, 2023) Field Goal Attempts: 3 at Wake Forest (Sept. 23, 2023) Longest Field Goal Made: 48 at Wake Forest (Sept. 23, 2023)

#### LEO BLACKBURN

Receptions: 3 vs. Duke (Oct. 8, 2022) Receiving Yards: 49 vs. Duke (Oct. 8, 2022) Longest Reception: 37 vs. Duke (Oct. 8, 2022) Receiving TDs: 1 vs. Duke (Oct. 8, 2022)

#### DOMINICK BLAYLOCK

Receptions: 7 vs. Bowling Green (Sept. 30, 2023) Receiving Yards: 131 vs. Bowling Green (Sept. 30, 2023) Receiving TDs: 1, twice - last vs. Bowling Green (Sept. 30, 2023) Longest Reception: 23 vs. South Carolina State (Sept. 9, 2023)

#### **AVERY BOYD**

Receptions: 1, twice - last at Wake Forest (Sept. 23, 2023) Receiving Yards: 31 at Wake Forest (Sept. 23, 2023) Receiving TDs: 1 at No. 17/19 Ole Miss (Sept. 16, 2023) Longest Reception: 31 at Wake Forest (Sept. 23, 2023)

#### LAMILES BROOKS

 Tackles: 9, 3x - last vs. Bowling Green (Sept. 30, 2023)

 Solo Tackles: 7 vs. Bowling Green (Sept. 30, 2023)

 Interceptions: 1, 3x - last at No. 13 North Carolina (Nov. 19, 2022)

 Long. Inteception Return: 37 vs. Virginia (Oct. 20, 2022)

 Touchdowns: 1 vs. Virginia (Oct. 20, 2022)

 Pass Breakups: 2, 3x - last at No. 13 North Carolina (Nov. 19, 2022)

 Fumbles Recovered: vs. Virginia (Oct. 20, 2022)

#### SIRAD BRYANT

Tackles: 2 vs. Miami (Nov. 12, 2022) Solo Tackles: 1, 3x - last vs. Miami (Nov. 12, 2022)

#### NOAH COLLINS

Tackles: 4, 3x - last vs. South Carolina State (Sept. 9, 2023) Solo Tackles: 3 vs. No. 4 Clemson (Sept. 5, 2022) Tackles for Loss: 2.0 vs. No. 20/17 Ole Miss (Sept. 17, 2022) Blocked Kicks: 1 vs. No. 20/17 Ole Miss (Sept. 17, 2022) Fumbles Recovered: 1, twice - last at Virginia Tech (Nov. 5, 2022)

#### **TREY COOLEY**

Rush Attempts: 13 at No. 17/19 Ole Miss (Sept. 16, 2023) Rushing Yards: 93 vs. South Carolina State (Sept. 9, 2023) Rushing TDs: 2 vs. Louisville (Sept. 1, 2023) Longest Rush: 23 vs. Louisville (Sept. 1, 2023) Receiving Yards: 61 vs. South Carolina State (Sept. 9, 2023) Receiving TDs: 1 vs. South Carolina State (Sept. 9, 2023) Longest Reception: 55 vs. South Carolina State (Sept. 9, 2023)

#### **OMAR DANIELS**

Tackles: 2 vs. Bowling Green (Sept. 30, 2023) Solo Tackles: 2 vs. Bowling Green (Sept. 30, 2023) Pass Breakups: 1 at No. 17/19 Ole Miss (Sept. 16, 2023)

#### **EVAN DICKENS**

Rush Attempts: 6 vs. South Carolina State (Sept. 9, 2023) Rushing Yards: 29 vs. South Carolina State (Sept. 9, 2023) Longest Rush: 19 vs. South Carolina State (Sept. 9, 2023) Receptions: 1 at No. 17/19 Ole Miss (Sept. 16, 2023) Receiving Yards: 5 at No. 17/19 Ole Miss (Sept. 16, 2023) Longest Reception: 5 at No. 17/19 Ole Miss (Sept. 16, 2023)

#### D'QUAN DOUSE

 Tackles:
 8 at No. 17/19 Ole Miss (Sept. 16, 2023)

 Tackles for Loss:
 2.5 at Virginia Tech (Nov. 5, 2022)

 Sacks:
 2.5 at Virginia Tech (Nov. 5, 2022)

 Fumbles Forced:
 1, twice - last at No. 13 North Carolina (Nov. 19, 2022)

 Blocked Kicks:
 1, twice - last at Virginia Tech (Nov. 5, 2022)

#### **KYLE EFFORD**

Tackles: 7 vs. South Carolina State (Sept. 9, 2023) Solo Tackles: 3 vs. South Carolina State (Sept. 9, 2023)

#### **KHARI GEE**

 Tackles:
 2 vs. Duke (0ct. 8, 2022)

 Solo Tackles:
 1 vs. Duke (0ct. 8, 2022)

 Tackles for Loss:
 0.5, twice - last vs. Duke (0ct. 8, 2022)

 Sacks:
 0.5 vs. Duke (0ct. 8, 2022)

#### ZACH GIBSON

Pass Attempts: 35 at No. 1 Georgia (Nov. 26, 2022) Pass Completions: 19 at No. 1 Georgia (Nov. 26, 2022) Passing Yards: 191 at No. 1 Georgia (Nov. 26, 2022) Longest Pass: 41 at No. 1 Georgia (Nov. 26, 2022) Rushing Attempts: 12 vs. Virginia (Oct. 20, 2022) Rushing Yards: 9 at No. 13 North Carolina (Nov. 19, 2022) Longest Rush: 13 at No. 1 Georgia (Nov. 26, 2022)

#### DAYLON GORDON

Blocked Kicks: 1 vs. Virginia (Oct. 20, 2022)

#### KEVIN HARRIS

Tackles: 4, twice - last vs. Bowling Green (Sept. 30, 2023) Solo Tackles: 3 vs. Bowling Green (Sept. 30, 2023)

#### AHMARI HARVEY

Tackles: 3, twice - last vs. Bowling Green (Sept. 30, 2023) Solo Tackles: 2, 3x - last vs. Bowling Green (Sept. 30, 2023) Fumbles Recovered: 1 vs. Virginia (Oct. 20, 2022)

#### JAMAL HAYNES

Rush Attempts: 19 at No. 17/19 Ole Miss (Sept. 16, 2023) Rushing Yards: 113 vs. South Carolina State (Sept. 9, 2023) Rushing TDs: 1, twice - at Wake Forest (Sept. 23, 2023) Longest Rush: 67 vs. South Carolina State (Sept. 9, 2023) Receptions: 4 vs. Louisville (Sept. 1, 2023) Longest Reception: 46 vs. Louisville (Sept. 1, 2023)

#### ABDUL JANNEH

Receptions: 2 at Wake Forest (Sept. 23, 2023) Receiving Yards: 47 at Wake Forest (Sept. 23, 2023) Receiving TDs: 1, twice - last vs. Bowling Green (Sept. 30, 2023) Longest Reception: 33, twice - last at Wake Forest (Sept. 23, 2023)

#### KENAN JOHNSON

Tackles: 6 at Wake Forest (Sept. 23, 2023) Solo Tackles: 4, twice - last at Wake Forest (Sept. 23, 2023) Tackles for Loss: 1.0 at No. 1 Clemson (Aug. 29, 2019) Fumbles Forced: 1, twice - last vs. Louisille (Sept. 1, 2023) Interceptions: 1 at Wake Forest (Sept. 23, 2023) Pass Breakups: 1, 3x - last vs. Kennesaw State (Sept. 11, 2021)

#### EDDIE KELLY

Tackles: 9 vs. South Carolina State (Sept. 9, 2023) Solo Tackles: 2 vs. South Carolina State (Sept. 9, 2023)

#### **KYLE KENNARD**

 Tackles: 8, twice - last at Wake Forest (Sept. 23, 2023)

 Solo Tackles: 5 vs. Louisville (Sept. 1, 2023)

 Tackles for Loss: 4.0 at Wake Forest (Sept. 23, 2023)

 Sacks: 4.0 at Wake Forest (Sept. 23, 2023)

 Fumbles Forced: 1, twice - last at Wake Forest (Sept. 23, 2023)

 Fumbles Recovered: 1 vs. South Carolina State (Sept. 9, 2023)

 Interceptions: 1 vs. South Carolina State (Sept. 9, 2023)

#### HAYNES KING

 Rushing Attempts:
 14 at No. 17/19 Ole Miss (Sept. 16, 2023)

 Rushing Yards:
 53, last at Wake Forest (Sept. 23, 2023)

 Rushing TDs:
 1 at No. 17/19 Ole Miss (Sept. 16, 2023)

 Longest Rush:
 35 at Wake Forest (Sept. 23, 2023)

 Pass Attempts:
 41 at No. 17/19 Ole Miss (Sept. 16, 2023)

 Pass Attempts:
 41 at No. 17/19 Ole Miss (Sept. 16, 2023)

 Passing Yards:
 28 at No. 17/19 Ole Miss (Sept. 16, 2023)

 Passing Yards:
 34 as vs. Bowling Green (Sept. 30, 2023)

 Passing TDs:
 4, twice - last vs. Bowling Green (Sept. 30, 2023)

 Longest Pass:
 55, twice - vs. South Carolina State (Sept. 9, 2023)

#### JAYLON KING

Tackles: 8, twice - last vs. Louisville (Sept. 1, 2023) Solo Tackles: 6 vs. No. 4 Georgia (Nov. 30, 2019) Tackles for Loss: 1.0, 3x - last at No. 6 Clemson (Sept. 18, 2021) Fumbles Forced: 1 at No. 24 Pitt (Oct. 1, 2022) Fumbles Recovered: 1 at Miami (Nov. 6, 2021) Pass Breakups: 1 vs. No. 4 Georgia (Nov. 30, 2019) Interceptions: 2 at Wake Forest (Sept. 23, 2023)

#### **CHASE LANE**

Receptions: 3, twice - last vs. South Carolina State (Sept. 9, 2023) Receiving Yards: 69 vs. Louisville (Sept. 1, 2023) Receiving TDs: 1 vs. Louisville (Sept. 1, 2023) Longest Reception: 48 vs. Louisville (Sept. 1, 2023)

#### **CHRISTIAN LEARY**

Receptions: 5 at No. 17/19 Ole Miss (Sept. 16, 2023) Receiving Yards: 64 at No. 17/19 Ole Miss (Sept. 16, 2023) Receiving TDs: 1 vs. Bowling Green (Sept. 30, 2023) Longest Reception: 25, twice - last vs. S.C. State (Sept. 9, 2023)

#### **DYLAN LEONARD**

Receptions: 3, 3x - last at Florida State (Oct. 29, 2022) Receiving Yards: 43 vs. No. 1 Georgia (Nov. 27, 2021) Longest Reception: 40 vs. No. 1 Georgia (Nov. 27, 2021)

#### HORACE LOCKETT

Tackles: 6 at Wake Forest (Sept. 23, 2023) Tackles for Loss: 0.5 at Wake Forest (Sept. 23, 2023)

#### PAUL MOALA

Tackles: 6 vs. Bowling Green (Sept. 30, 2023) Solo Tackles: 3 vs. Bowling Green (Sept. 30, 2023) Sacks: 1.0 at Wake Forest (Sept. 23, 2023) Tackles for Loss: 1.0 at Wake Forest (Sept. 23, 2023)

#### JASON MOORE

Tackles: 2, 3x - last at No. 1 Georgia (Nov. 26, 2022) Solo Tackles: 1, 3x - last vs. Miami (Nov. 12, 2022) Tackles for Loss: 1.0, twice - last at No. 13 North Carolina (Nov. 19, 2022) Sacks: 1.0, twice - last at No. 13 North Carolina (Nov. 19, 2022) Fumbles Forced: 1 at Florida State (Oct. 29, 2022)

#### **BRAELEN OLIVER**

Tackles: 5 vs. South Carolina State (Sept. 9, 2023) Solo Tackles: 3 vs. South Carolina State (Sept. 9, 2023)

#### **CLAYTON POWELL-LEE**

Tackles: 14 at Florida State (Oct. 29, 2022) Solo Tackles: 7 at Florida State (Oct. 29, 2022) Tackles for Loss: 1.0 at No. 1 Georgia (Nov. 26, 2022) Fumbles Recovered: 1, 3x - last at No. 1 Georgia (Nov. 26, 2022) Interceptions: 1, twice - last vs. Louisville (Sept. 1, 2023)

#### ZACH PYRON

Rushing Attempts: 17 at Virginia Tech (Nov. 5, 2022) Rushing Yards: 66, twice - last vs. Miami (Nov. 12, 2022) Longest Rush: 19 vs. Miami (Nov. 12, 2022) Rushing TDs: 1, 3x - last vs. Miami (Nov. 12, 2022) Passing Attempts: 32 at Virginia Tech (Nov. 5, 2022) Passing Sompletions: 19 at Virginia Tech (Nov. 5, 2022) Passing Yards: 253 at Virginia Tech (Nov. 5, 2022) Longest Pass: 56 at Virginia Tech (Nov. 5, 2022) Passing TDs: 1, 3x - last vs. Miami (Nov. 12, 2022)

#### ETINOSA REUBEN

Tackles: 1 vs. South Carolina State (Sept. 9, 2023)

#### **JOSH ROBINSON**

Tackles: 2, twice - last vs. Louisville (Sept. 1, 2023) Solo Tackles: 2 at Virginia Tech (Nov. 5, 2022) Tackles for Loss: 1.0, twice - vs. No. 20/17 Ole Miss (Sept. 17, 2022)

#### MALIK RUTHERFORD

Receptions: 6, twice - last vs. Bowling Green (Sept. 30, 2023) Receiving Yards: 85 vs. Louisville (Sept. 1, 2023) Longest Reception: 55 vs. Louisville (Sept. 1, 2023) Rushing Attempt: 1 vs. Virginia (Oct. 20, 2022) Rushing Yards: 4 vs. Virginia (Oct. 20, 2022)

#### 2023 GEORGIA TECH FOOTBALL GAME NOTES GAME 6 AT NO. 17 MIAMI (FLA.) • SATURDAY. OCTOBER 7

# CAREER HIGHS AT GEORGIA TECH

#### MAKIUS SCOTT

Tackles: 7 at Wake Forest (Sept. 23, 2023) Solo Tackles: 3, twice - last at Wake Forest (Sept. 23, 2023) Tackles for Loss: 1.0 at No. 13 North Carolina (Nov. 19, 2022) Fumbles Recovered: 1 at Virginia Tech (Nov. 5, 2022) Pass Breakups: 1 at Wake Forest (Sept. 23, 2023)

#### **BRETT SEITHER**

Receptions: 1, 3x - last at No. 17/19 Ole Miss (Sept. 16, 2023) Receiving Yards: 16 at No. 17/19 Ole Miss (Sept. 16, 2023) Receiving TDs: 1, twice - last vs. South Carolina State (Sept. 9, 2023) Longest Reception: 16 at No. 17/19 Ole Miss (Sept. 16, 2023)

#### TAYE SEYMORE

Tackles: 1, twice - last at Wake Forest (Sept. 23, 2023) Solo Tackles: 1 at Wake Forest (Sept. 23, 2023)

#### **DAVID SHANAHAN**

Punts: 10, twice - last vs. Virginia (Oct. 20, 2022) Punting Yards: 430 vs. Virginia (Oct. 20, 2022) Punting Avg.: 52.7 vs. Northern Illinois (Sept. 4, 2021) Longest Punt: 71 at Duke (Oct. 9, 2021)

#### **RODNEY SHELLEY**

Tackles: 2 at Virginia Tech (Nov. 5, 2022) Solo Tackles: 2 at Virginia Tech (Nov. 5, 2022)

#### **MYLES SIMS**

Tackles: 10 at Wake Forest (Sept. 23, 2023) Solo Tackles: 6 at Wake Forest (Sept. 23, 2023) Tackles for Loss: 1.0, 3x - last vs. No. 20/17 Ole Miss (Sept. 17, 2022) Pass Breakups: 2, twice - last vs. Virginia Tech (Oct. 30, 2021) Fumbles Recovered: 1, twice - last at Miami (Nov. 6, 2021) Interceptions: 1 vs. Western Carolina (Sept. 10, 2022)

#### ERIC SINGLETON, JR.

Receptions: 5 at No. 17/19 Ole Miss (Sept. 16, 2023) Receiving Yards: 97 at No. 17/19 Ole Miss (Sept. 16, 2023) Receiving TDs: 1, 4x - last at Wake Forest (Sept. 23, 2023) Longest Reception: 53 vs. Bowling Green (Sept. 30, 2023)

#### DONTAE SMITH

Rush Attempts: 12 at No. 13 North Carolina (Nov. 19, 2022) Rushing Yards: 102 vs. Western Carolina (Sept. 10, 2022) Longest Rush: 51 vs. Western Carolina (Sept. 10, 2022) Rushing TDs: 3 vs. Western Carolina (Sept. 10, 2022) Receptions: 4 at No. 1 Georgia (Nov. 26, 2022) Receptions: 24 at No. 13 North Carolina (Nov. 19, 2022) Longest Reception: 24 at No. 13 North Carolina (Nov. 19, 2022) Kick Returns: 3 vs. North Carolina (Oct. 5, 2019) Kick Return Yards: 77 vs. North Carolina (Oct. 5, 2019) Longest Kick Return: 31 vs. North Carolina (Oct. 5, 2019) Passing Attempts: 1 at No. 1 Georgia (Nov. 26, 2022) Passing TDs: 1 at No. 1 Georgia (Nov. 26, 2022) Longest Pass: 24 at No. 1 Georgia (Nov. 26, 2022)

#### **GAVIN STEWART**

Field Goals Made: 4 at No. 24 Pitt (Oct. 1, 2022) Field Goals Attempted: 4 at No. 24 Pitt (Oct. 1, 2022) Longest Field Goal Made: 40 at No. 24 Pitt (Oct. 1, 2022) Longest Field Goal Attempted: 60 vs. Northern Illinois (Sept. 4, 2021)

#### TRENILYUS TATUM

Tackles: 8 vs. Louisville (Sept. 1, 2023) Solo Tackles: 5 vs. Boston College (Nov. 13, 2021) Sacks: 1.0 at Florida State (Oct. 29, 2022) Tackles for Loss: 1.0, twice - last at Florida State (Oct. 29, 2022) Fumbles Forced: 1 vs. Virginia (Oct. 20, 2022)

#### JOSHUA TAYLOR

Punt Attempts: 1 at No. 17/19 Ole Miss (Sept. 16, 2023) Punt Yards: 40 at No. 17/19 Ole Miss (Sept. 16, 2023) Longest Punt: 40 at No. 17/19 Ole Miss (Sept. 16, 2023)

#### K.J. WALLACE

 Tackles: 9 at Florida State (Oct. 29, 2022)

 Solo Tackles: 6 at Florida State (Oct. 29, 2022)

 Tackles for Loss: 1.0, 4x - last at Wake Forest (Sept. 23, 2023)

 Sacks: 1., twice - last at Wake Forest (Sept. 23, 2023)

 Fumbles Forced: 1 at Wake Forest (Sept. 23, 2023)

 Interceptions: 1 vs. Duke (Oct. 8, 2022)

BILLY WARD Tackles: 2 at No. 6 Notre Dame (Nov. 20, 2021) Solo Tackles: 1 at No. 6 Notre Dame (Nov. 20, 2021)

#### KENYATTA WATSON II

Tackles: 5 at Florida State (Oct. 29, 2022) Solo Tackles: 2 at Florida State (Oct. 29, 2022)

#### ANDRE WHITE, JR.

Tackles: 4 at Wake Forest (Sept. 23, 2023) Sacks: 1.5 at Wake Forest (Sept. 23, 2023) Tackles for Loss: 1.5 at Wake Forest (Sept. 23, 2023) Fumbles Forced: 1 at Wake Forest (Sept. 23, 2023)

#### SYLVAIN YONDJOUEN

 Tackles: 4, twice - last at UCF (Sept. 24, 2022)

 Solo Tackles: 4 at UCF (Sept. 24, 2022)

 Tackles for Loss: 1.5 at No. 13 North Carolina (Nov. 19, 2022)

 Sacks: 1.0 at No. 6 Notre Dame (Nov. 20, 2021)

 Forced Fumbles: 1 at No. 6 Notre Dame (Nov. 20, 2021)

 Pass Breakups: 1 vs. Duke (Oct. 8, 2022)



# 2023 GEORGIA TECH FOOTBALL GAME NOTES GAME 6 AT NO. 17 MIAMI (FLA.) • SATURDAY, OCTOBER 7

STARTING LINEUPS, ETC.											
<b>OFFENSIVE STARTERS</b>	QB	RB	WR	WR	WR	TE	LT	LG	C	RG	RT
Louisville	King	Smith	Blaylock	Rutherford	Benson^	Leonard	Robinson II	Fusile	Franklin	Williams	Leftwich
South Carolina State	King	Haynes	Lane	Rutherford	Benson^	Seither	Mackenny	Fusile	Franklin	Scaglione	Williams
Ole Miss	King	Haynes	Blaylock	Rutherford	Singleton Jr.	Leonard	Mackenny	Fusile	Franklin	Scaglione	Williams
Wake Forest	King	Haynes	Boyd	Rutherford	Singleton Jr.	Leonard	Mackenny	Fusile	Franklin	Scaglione	Williams
Bowling Green	King	Haynes	Blaylock	Singleton Jr.	Benson^	Leonard	Mackenny	Fusile	Franklin	Scaglione	Leftwich
Miami (Fla.)											
Boston College											
North Carolina											
Virginia											
Clemson											
Syracuse											
Georgia											
^ tight end											

<b>DEFENSIVE STARTERS</b>	DE	DT	DT	DE	LB (MAC)	LB (MONEY)	SS	FS	NIC	CB	CB
Louisville	Yondjouen	Scott	Biggers	Harris	Moala	Tatum	Brooks	King	Wallace	Harvey	Johnson
South Carolina State	Kelly	Douse	Biggers	Kennard	Moala	Tatum	Brooks	King	Wallace	Harvey	Sims
Ole Miss	Kelly	Douse	Biggers	Kennard	Moala	Tatum	Brooks	King	Wallace	Harvey	Sims
Wake Forest	Scott	Douse	Biggers	Kennard	Moala	Tatum	Powell-Lee	King	Wallace	Johnson	Sims
Bowling Green	Scott	Douse	Biggers	Kenard	Moala	Tatum	Brooks	King	Wallace	Johnson	SIms
Miami (Fla.)											
Boston College											
North Carolina											
Virginia											
Clemson											
Syracuse											
Georgia											

# **GAME INFORMATION**

	TECH	COIN	GT	GT 1ST	GT 1ST	OPP. 1ST	KICKOFF	GAME	GT	GT	GT
	CAPTAINS	TOSS	KO/REC.	OFF. PLAY	POSSESSION	POSSESSION	TIME	LENGTH	HELMET	JERSEY	PANTS
Louisville	Leonard, Brooks	UL	Rec.	King pass 4 Rutherford	Intercepted	Field Goal	7:37	3:42	Gold	Gold	White
South Carolina State	Fusile, King	GT	KO	King pass -1 Leary	Touchdown	Interception	3:23	3:10	Gold	White	Gold
Ole Miss	Kennard, King	OM	KO	Haynes rush 6	Blocked FG	Field Goal	6:39	3:31	White	White	White
	Tatum, Franklin										
Wake Forest	Haynes, Wallace	WF	Rec.	King pass -2 Rutherford	Punt	Field Goal	6:36	3:25	White	White	Gold
	Boyd										
Bowling Green	Biggers, Benson	GT	Rec.	King pass 53 Singleton	TD	Punt	3:33	3:22	Gold	Black	Black
	Rutherford										
Miami (Fla.)											
Boston College											
North Carolina											
Virginia											
Clemson											
Syracuse											
Georgia											
TURNOVERS											

### **GEORGIA TECH TAKEAWAYS**

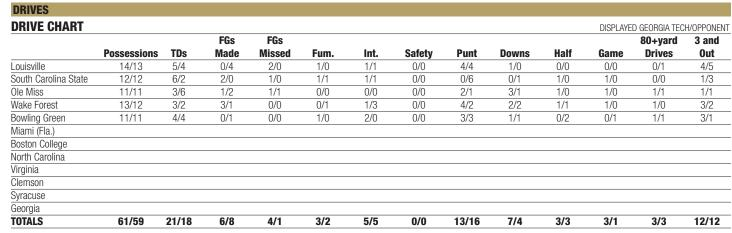
						PTS.
NO.	OPP.	QTR	TURNOVER	DEFENDER(S)	LED TO	<b>OFF</b>
1.	UL	2	Interception	Clayton Powell-Lee	Missed FG	0
2.	SCST	1	Interception	Kyle Kennard	Interception	7
3.	SCST	3	Fumble	Kyle Kennard (F, R)	TD	7
4.	WF	2	Fumble	Chad Alexander (R)	FG	3
5.	WF	2	Interception	Jaylon King	Punt	0
6.	WF	4	Fumble	Andre White (F): Zeek Biggers (R)	FG	3
7.	WF	4	Interception	Kenan Johnson	FG	3
8.	WF	4	Interception	Jaylon King	Downs	0
* Def	ensive tou	chdown			Points	23

# **GEORGIA TECH GIVEAWAYS**

						PTS.
NO.	OPP.	QTR	TURNOVER	OFFENSIVE PLAYER	LED TO	OFF
1.	UL	1	Interception	Haynes King	FG	3
2.	UL	4	Fumble	Haynes King	TD	7
3.	SCST	2	Fumble	Trey Cooley	Punt	0
4.	SCST	4	Interception	Zach Pyron	Downs	0
5.	WF	2	Interception	Haynes King	Punt	0
6.	BG	2	Fumble	Team	TD	7
7.	BG	3	Interception	Haynes King	TD	7*
8.	BG	4	Interception	Haynes King	TD	Downs
* Defe	ensive tou	chdown			Points	24

#### 2023 GEORGIA TECH FOOTBALL GAME NOTES

GAME 6 AT NO. 17 MIAMI (FLA.) • SATURDAY, OCTOBER 7



GEORG	IA TE	CH	I SC	CORING DRIVES				
	QTR	TD	FG	PLAYERS	PLAY	PL	YDS	TIME
1. UL	2	Х		Seither from King	2-yd pass	9	75	3:31
	2	Х		Trey Cooley	1-yd rush	4	72	1:43
	2	Х		Trey Cooley	23-yd rush	5	75	2:25
	2	Х		Lane from King	48-yd pass	3	65	1:12
	4	Х		Singleton from King	5-yd pass	7	75	1:30
2. SCST	1	Х		Jamal Haynes	4-yd rush	4	15	1:38
	1	Х		Blaylock from King	3-yd pass	7	60	2:28
	2	Х		Singleton from King	40-yd pass	5	62	2:16
	2	Х		Seither from King	8-yd pass	2	75	0:18
	3	Х		Cooley from King	55-yd pass	1	55	0:11
	3		Х	Aidan Birr	30-yd FG	7	55	2:11
	3	Х		Trey Cooley	15-yd rush	9	74	2:56
	4		Х	Aidan Birr	42-yd FG	8	35	3:42
3. OM	2		Х	Aidan Birr	22-yd FG	17	90	8:26
	3	Х		Haynes King	1-yd rush	9	78	3:47
	4	Х		Singleton from King	15-yd pass	10	68	4:23
	4	Х		Boyd from King	14-yd pass	9	75	2:06
4. WF	1	Х		Singleton from King	31-yd pass	6	75	2:35
	2	Х		Janneh from King	33-yd pass	7	83	3:09
	2		Х	Aidan Birr	25-vd FG	4	2	0:54
	2		Х	Aidan Birr	48-yd FG	5	7	2:21
	4		Х	Aidan Birr	27-yd FG	7	16	3:54
	4	Х		Jamal Haynes	26-yd rush	4	68	0:53
5. BG	1	Х		Singleton from King	53-yd pass	1	53	0:08
	1	Х		Leary from King	11-yd pass	5	71	1:55
	3	Х		Rutherford from King	15-yd pass	8	81	1:58
	4	Х		Janneh from King	16-yd pass	10	65	2:26

OPPON				NG DRIVES				
	QTR	TD	FG	PLAYERS	PLAY	PL	YDS	TIME
1. UL	1		Х	B. Travelstead	33-yd FG	5	12	1:30
	1		Х	B. Travelstead	30-yd FG	10	79	4:26
	2	Х		Coleman from Plummer	9-yd pass	6	75	3:21
	3		Х	B. Travelstead	22-yd FG	13	68	6:34
	3	Х		Thrash from Plummer	6-yd pass	6	65	2:49
	4	Х		Thrash from Plummer	20-yd pass	7	80	2:58
	4	Х		J. Jordan	74-yd rush	1	74	0:12
	4		Х	B. Travelstead	38-yd FG	4	8	0:22
2. SCST	2	Х		K. Fields	1-yd rush	8	70	2:04
	3	Х		A. Washington	1-yd rush	6	75	3:03
3. OM	1		Х	C. Davis	47-yd FG	8	50	2:17
	1	Х		J. Dart	1-yd rush	8	34	3:15
	3 3	Х		U. Bentley IV	21-yd rush	5	71	2:19
	3	Х		J. Dart	6-yd rush	5	28	1:38
	4		Х	C. Davis	45-yd FG	7	48	2:46
	4	Х		Watkins from Dart	68-yd pass	2	68	0:41
	4	Х		Q. Judkins	1-yd rush	2	34	0:41
	4	Х		M. Jones	36-yd rush	2	50	0:44
4. WF	1		Х	M. Dennis	25-yd FG	14	72	6:29
	3	Х		D. Claiborne	7-yd rush	12	74	4:34
	4	Х		Grimes from Griffis	16-yd pass	11	75	5:21
5. BG	1	Х		C. Orth	1-yd rush	10	75	5:24
	2		Х	A. Anaya	40-yd FG	11	42	5:29
	2	Х		Hogan from Bazelak	14-yd pass	10	40	4:42
	3	Х		C. Bazelak	1-yd rush	7	75	3:27
	3	Х		T. Stewart	6-yd rush	10	86	5:06
	3	Х		D. Jones	45-yd INT Return			

<b>TOUCHDOWN DRIVES SUMMARY</b>	GT	OPP
Touchdown plays of 20-plus yards	8	4
Touchdown plays of 50-plus yards	2	1
Touchdown drives of 80-plus yards	2	2
Touchdown drives of 90-plus yards	-	-
Touchdown drives of 20 yards or less	1	-
Touchdown drives of 5:00 or more	-	4
Touchdown drives of 7:00 or more	-	-
Touchdown drives of 3:00 or less	13	9
Touchdown drives of 2:00 or less	10	5
Touchdown drives of 1:00 or less	3	4
Touchdown drives of 5 plays or less	8	4
Touchdown drives of 10 plays or more	1	5
Touchdown drives of 1 play	2	1
	does not include special teams or	defensive touchdow

Gr

# Gr

BIG PLAYS

NO.         OPPONENT         PLAYER(S)         PLAY         DOWN-DIST. YDS.           1.         Louisville         Malik Rutherford from Haynes King         Pass         2-5         55           2.         Chase Lane from Haynes King         Pass         2-6         48°           3.         Jamal Haynes King         Pass         1-10         46           4.         Abdul Janneh from Haynes King         Pass         2-9         33           5.         Eric Singleton, Jr. from Haynes King         Pass         2-10         25           6.         Trey Cooley         Rush         1-10         67           7.         S.C. State         Jamal Haynes         Rush         1-10         67           8.         Trey Cooley from Haynes King         Pass         2-13         40°           10.         Jamal Haynes         King         Pass         3-5         25           11.         Christian Leary from Haynes King         Pass         1-10         23           13.         Chase Lane from Haynes King         Pass         1-10         23           14.         Dominick Blaylock from Haynes King         Pass         2-9         20           17.         Dominick Blaylock		ORGIA TECH	I BIG PLAYS (20+ YARDS)		* Tou	ichdown
1.         Louisville         Malik Rutherford from Haynes King         Pass         2-5         55           2.         Chase Lane from Haynes King         Pass         2-6         48*           3.         Jamal Haynes from Haynes King         Pass         2-9         33           5.         Eric Singleton, Jr. from Haynes King         Pass         2-9         33           6.         Trey Cooley         Rush         1-10         23*           7.         S.C. State         Jamal Haynes         Rush         1-10         55*           9.         Eric Singleton, Jr. from Haynes King         Pass         1-10         55*           9.         Eric Singleton, Jr. from Haynes King         Pass         2-13         40*           10.         Jamal Haynes         K0 Return         31         11.         Christian Leary from Haynes King         Pass         1-10         23           12.         Christian Leary from Haynes King         Pass         1-10         23         14.         Dominick Blaylock from Haynes King         Pass         2-9         20           15.         Trey Cooley         Rush         1-10         21         21         21         Dominick Blaylock         Punt Return         20				PLAY		
3.         Jamal Haynes from Haynes King         Pass         1-10         46           4.         Abdul Janneh from Haynes King         Pass         2-9         33           5.         Eric Singleton, Jr. from Haynes King         Pass         2-9         33           7.         S.C. State         Jamal Haynes         Rush         1-10         23*           7.         S.C. State         Jamal Haynes         Rush         1-10         67           8.         Trey Cooley tom Haynes King         Pass         1-10         67*           9.         Eric Singleton, Jr. from Haynes King         Pass         1-10         55*           10.         Jamal Haynes         King         Pass         3-5         25           11.         Christian Leary from Haynes King         Pass         3-5         25           12.         Christian Leary from Haynes King         Pass         1-10         23           13.         Chase Lane from Haynes King         Pass         1-10         23           14.         Dominick Blaylock         Punt Return         20         20           17.         Dominick Blaylock         Punt Return         20         20           17.         Dominick Blaylock<	1.	Louisville		Pass	2-5	55
4.         Abdul Janneh from Haynes King         Pass         2-9         33           5.         Eric Singleton, Jr. from Haynes King         Pass         2-10         25           6.         Trey Cooley         Rush         1-10         23*           7.         S.C. State         Jamal Haynes         Rush         1-10         67           8.         Trey Cooley from Haynes King         Pass         1-10         55*           9.         Eric Singleton, Jr. from Haynes King         Pass         2-13         40*           10.         Jamal Haynes         KO Return         31         11.         Christian Leary from Haynes King         Pass         3-5         25           12.         Christian Leary from Haynes King         Pass         1-10         23           14.         Dominick Blaylock from Haynes King         Pass         1-10         23           15.         Trey Cooley         Rush         1-10         21           16.         Eric Singleton, Jr. from Haynes King         Pass         2-8         23           20.         Dominick Blaylock         Punt Return         20         20           17.         Dominick Blaylock         Punt Return         20         23 <td>2.</td> <td></td> <td>Chase Lane from Haynes King</td> <td>Pass</td> <td>2-6</td> <td>48*</td>	2.		Chase Lane from Haynes King	Pass	2-6	48*
5.         Eric Singleton, Jr. from Haynes King         Pass         2-10         25           6.         Trey Cooley         Rush         1-10         23*           7.         S.C. State         Jamal Haynes         Rush         1-10         55*           9.         Eric Singleton, Jr. from Haynes King         Pass         1-10         55*           9.         Eric Singleton, Jr. from Haynes King         Pass         2-13         40*           10.         Jamal Haynes         KO Return         31           11.         Christian Leary from Haynes King         Pass         3-5         25           12.         Christian Leary from Haynes King         Pass         1-10         23           13.         Chase Lane from Haynes King         Pass         1-10         23           14.         Dominick Blaylock from Haynes King         Pass         2-9         20           17.         Dominick Blaylock         Punt Return         20         20           17.         Dominick Blaylock         Punt Return         20         21           18.         Ole Miss         Eric Singleton, Jr. from Haynes King         Pass         2-8         23           20.         Christian Leary from Haynes King <td>3.</td> <td></td> <td>Jamal Haynes from Haynes King</td> <td>Pass</td> <td>1-10</td> <td>46</td>	3.		Jamal Haynes from Haynes King	Pass	1-10	46
6.         Trey Cooley         Rush         1-10         23*           7.         S.C. State         Jamal Haynes         Rush         1-10         67           8.         Trey Cooley from Haynes King         Pass         1-10         67           9.         Eric Singleton, Jr. from Haynes King         Pass         2-13         40*           10.         Jamal Haynes         KO Return         31         11.         Christian Leary from Haynes King         Pass         3-5         25           12.         Christian Leary         KO Return         23         14.         Dominick Blaylock from Haynes King         Pass         1-10         23           14.         Dominick Blaylock from Haynes King         Pass         1-10         21         16.         Eric Singleton, Jr. from Haynes King         Pass         2-9         20           17.         Dominick Blaylock         Punt Return         20         20         20         20         20         21         24         20         23         23         24         20         23         23         24         23         23         22         20         20         21         21         Wake Forest         Luke Benson from Haynes King         Pass <t< td=""><td>4.</td><td></td><td>Abdul Janneh from Haynes King</td><td>Pass</td><td>2-9</td><td>33</td></t<>	4.		Abdul Janneh from Haynes King	Pass	2-9	33
7.         S.C. State         Jamal Haynes         Push         1-10         67           8.         Trey Cooley from Haynes King         Pass         1-10         55"           9.         Eric Singleton, Jr. from Haynes King         Pass         2-13         40"           10.         Jamal Haynes         K0 Return         31         31           11.         Christian Leary from Haynes King         Pass         3-5         25           12.         Christian Leary from Haynes King         Pass         1-10         23           13.         Chase Lane from Haynes King         Pass         1-10         23           14.         Dominick Blaylock from Haynes King         Pass         1-10         21           15.         Trey Cooley         Rush         1-10         21           16.         Eric Singleton, Jr. from Haynes King         Pass         2-9         20           17.         Dominick Blaylock         Punt Return         20         20           18.         Ole Miss         Eric Singleton, Jr. from Haynes King         Pass         3-2         51           19.         Dylan Leonard from Haynes King         Pass         3-5         33'           20.         Christian Leary	5.		Eric Singleton, Jr. from Haynes King	Pass	2-10	25
8.         Trey Cooley from Haynes King         Pass         1-10         55°           9.         Eric Singleton, Jr. from Haynes King         Pass         2-13         40°           10.         Jamal Haynes         KO Return         31           11.         Christian Leary form Haynes King         Pass         3-5         25           12.         Christian Leary form Haynes King         Pass         1-10         23           14.         Dominick Blaylock from Haynes King         Pass         1-10         21           15.         Tirey Cooley         Rush         1-10         21           16.         Eric Singleton, Jr. from Haynes King         Pass         2-9         20           17.         Dominick Blaylock         Punt Return         20           18.         Ole Miss         Eric Singleton, Jr. from Haynes King         Pass         2-8         23           20.         Christian Leary from Haynes King         Pass         2-8         23           21.         Wake Forest         Luke Benson from Haynes King         Pass         3-5         33*           22.         Haynes King         Pass         3-5         33*         24         Avery Boyd from Haynes King         Pass         3-5<	6.		Trey Cooley	Rush	1-10	23*
9.         Eric Singleton, Jr. from Haynes King         Pass         2-13         40*           10.         Jarnal Haynes         KO Return         31           11.         Christian Leary from Haynes King         Pass         3-5         25           12.         Christian Leary from Haynes King         Pass         1-10         23           13.         Chase Lane from Haynes King         Pass         1-10         23           14.         Dominick Blaylock from Haynes King         Pass         1-10         23           15.         Trey Cooley         Rush         1-10         21           16.         Eric Singleton, Jr. from Haynes King         Pass         2-9         20           17.         Dominick Blaylock         Pont Return         20           18.         Ole Miss         Eric Singleton, Jr. from Haynes King         Pass         2-8         23           20.         Christian Leary from Haynes King         Pass         2-8         23         20           21.         Wake Forest         Luke Benson from Haynes King         Pass         3-5         33*           23.         Abdui Janneh from Haynes King         Pass         3-5         33*           24.         Avery Boyd fro	7.	S.C. State	Jamal Haynes	Rush	1-10	67
10.         Jamal Haynes         KO         Return         31           11.         Christian Leary from Haynes King         Pass         3-5         25           12.         Christian Leary         KO Return         24           13.         Chase Lane from Haynes King         Pass         1-10         23           14.         Dominick Blaylock from Haynes King         Pass         1-10         21           16.         Eric Singleton, Jr. from Haynes King         Pass         2-9         20           17.         Dominick Blaylock         Punt Return         20         20           18.         Ole Miss         Eric Singleton, Jr. from Haynes King         Pass         2-8         23           20.         Christian Leary from Haynes King         Pass         2-8         23           21.         Wake Forest         Luke Benson from Haynes King         Pass         3-2         51           22.         Haynes King         Pass         3-5         33*         23         2-8         23           23.         Abdul Janneh from Haynes King         Pass         3-5         33*         24         Avery Boyd from Haynes King         Pass         2-10         26*           24.	8.		Trey Cooley from Haynes King	Pass	1-10	55*
11.         Christian Leary from Haynes King         Pass         3-5         25           12.         Christian Leary         KO Return         24           13.         Chase Lane from Haynes King         Pass         1-10         23           14.         Dominick Blaylock from Haynes King         Pass         1-10         23           15.         Trey Cooley         Rush         1-10         21           16.         Eric Singleton, Jr. from Haynes King         Pass         2-9         20           17.         Dominick Blaylock         Punt Return         20           18.         Ole Miss         Eric Singleton, Jr. from Haynes King         Pass         3-2         51           19.         Dylan Leonard from Haynes King         Pass         3-2         51           19.         Dylan Leonard from Haynes King         Pass         3-2         51           20.         Christian Leary from Haynes King         Pass         3-2         51           21.         Wake Forest         Luke Berson from Haynes King         Pass         3-5         33*           22.         Haynes King         Pass         3-5         33*         24         Avery Boyd from Haynes King         Pass         3-6	9.		Eric Singleton, Jr. from Haynes King	Pass	2-13	40*
12.         Christian Leary         KO Return         24           13.         Chase Lane from Haynes King         Pass         1-10         23           14.         Dominick Blaylock from Haynes King         Pass         1-10         23           15.         Trey Cooley         Rush         1-10         21           16.         Eric Singleton, Jr. from Haynes King         Pass         2-9         20           17.         Dominick Blaylock         Punt Return         20         20           18.         Ole Miss         Eric Singleton, Jr. from Haynes King         Pass         2-8         23           20.         Christian Leary from Haynes King         Pass         2-8         23         20.           21.         Wake Forest         Luke Berson from Haynes King         Pass         3-8         38           22.         Haynes King         Pass         3-5         33*           23.         Abdul Janneh from Haynes King         Pass         3-5         33*           24.         Avery Boyd from Haynes King         Pass         3-5         33*           24.         Avery Boyd from Haynes King         Pass         3-5         33*           24.         Avery Boyd from Haynes Kin	10.		Jamal Haynes	KO Return		31
13.         Chase Lane from Haynes King         Pass         1-10         23           14.         Dominick Blaylock from Haynes King         Pass         1-10         23           15.         Trey Cooley         Rush         1-10         23           16.         Eric Singleton, Jr. from Haynes King         Pass         2-9         20           17.         Dominick Blaylock         Punt Return         20           18.         Ole Miss         Eric Singleton, Jr. from Haynes King         Pass         3-2         51           19.         Dylan Leonard from Haynes King         Pass         1-10         23           20.         Christian Leary from Haynes King         Pass         1-10         23           21.         Wake Forest         Luke Benson from Haynes King         Pass         3-8         38           22.         Haynes King         Pass         3-5         33*         24.         Avery Boyd from Haynes King         Pass         2-8         31           25.         Eric Singleton Jr. from Haynes King         Pass         2-8         31           25.         Eric Singleton Jr. from Haynes King         Pass         3-6         3*           26.         Jamal Haynes         Rush	11.		Christian Leary from Haynes King	Pass	3-5	25
14.         Dominick Blaylock from Haynes King         Pass         1-10         23           15.         Trey Cooley         Rush         1-10         21           16.         Eric Singleton, Jr. from Haynes King         Pass         2-9         20           17.         Dominick Blaylock         Punt Return         20           18.         Ole Miss         Eric Singleton, Jr. from Haynes King         Pass         3-2         51           19.         Dylan Leonard from Haynes King         Pass         2-8         23           20.         Christian Leary from Haynes King         Pass         1-10         23           21.         Wake Forest         Luke Benson from Haynes King         Pass         3-8         38           22.         Haynes King         Rush         2-3         35         33*           23.         Abdul Janneh from Haynes King         Pass         3-6         31*           24.         Avery Boyd from Haynes King         Pass         3-6         31*           25.         Eric Singleton, Jr. from Haynes King         Pass         3-6         31*           26.         Jamal Haynes         Rush         1-10         24           27.         Jamal Haynes			Christian Leary	KO Return		
15.         Trey Cooley         Rush         1-10         21           16.         Eric Singleton, Jr. from Haynes King         Pass         2-9         20           17.         Dominick Blaylock         Punt Return         20           18.         Ole Miss         Eric Singleton, Jr. from Haynes King         Pass         3-2         51           19.         Dylan Leonard from Haynes King         Pass         3-2         51           20.         Christian Leary from Haynes King         Pass         2-8         23           20.         Christian Leary from Haynes King         Pass         3-2         35           21.         Wake Forest         Luke Benson from Haynes King         Pass         3-5         35           23.         Abdul Jarneh from Haynes King         Pass         3-5         33*           24.         Avery Boyd from Haynes King         Pass         3-6         31*           25.         Eric Singleton, Jr. from Haynes King         Pass         3-6         31*           26.         Jamal Haynes         Rush         2-10         26*           27.         Jamal Haynes         Rush         1-10         24           28.         Christian Leary         KO Return<	13.			Pass	1-10	23
16.Eric Singleton, Jr. from Haynes King Dominick BlaylockPass Punt Return2-9 2017.Dominick BlaylockPunt Return2018.Ole MissEric Singleton, Jr. from Haynes King PassPass2-82320.Christian Leary from Haynes King PassPass2-82320.Christian Leary from Haynes King PassPass2-82321.Wake ForestLuke Berson from Haynes King PassPass3-83823.Addul Janneh from Haynes King PassPass3-533*24.Avery Boyd from Haynes King PassPass3-631*25.Eric Singleton, Jr. from Haynes King PassPass3-631*26.Jamal Haynes PassRush2-1026*27.Jamal HaynesRush1-102428.Christian LearyKO Return2229.Kenan JohnsonINT Return2130.Bowling GreenEric Singleton Jr. from Haynes King PassPass1-103132.Malik Rutherford from Haynes King PassPass1-103134.Malik Rutherford from Haynes King PassPass1-103135.Christian LearyKO Return2534.Malik Rutherford from Haynes King PassPass1-103135.Christian LearyKO Return23						
17.         Dominick Blaylock         Punt Return         20           18.         Ole Miss         Eric Singleton, Jr. from Haynes King         Pass         3-2         51           19.         Dylan Leonard from Haynes King         Pass         2-8         23           20.         Christian Leary from Haynes King         Pass         2-8         23           20.         Christian Leary from Haynes King         Pass         3-8         38           21.         Wake Forest         Luke Berson from Haynes King         Pass         3-8         35           23.         Abdul Jameh from Haynes King         Pass         3-5         33*           24.         Avery Boyd from Haynes King         Pass         3-6         31*           25.         Eric Singleton, Jr. from Haynes King         Pass         3-6         31*           26.         Jamal Haynes         Rush         2-10         26*           27.         Jamal Haynes         Rush         2-10         24           29.         Kenan Johnson         INT Return         21           30.         Bowling Green         Eric Singleton Jr. from Haynes King         Pass         1-10         31           31.         Christian Leary			Trey Cooley	Rush	1-10	
18.         Ole Miss         Eric Singleton, Jr. from Haynes King         Pass         3-2         51           19.         Dylan Leonard from Haynes King         Pass         2-8         23           20.         Christian Leary from Haynes King         Pass         2-8         23           21.         Wake Forest         Luke Benson from Haynes King         Pass         3-8         38           22.         Haynes King         Pass         3-8         35           23.         Abdul Janneh from Haynes King         Pass         3-5         33*           24.         Avery Boyd from Haynes King         Pass         2-8         31*           25.         Eric Singleton, Jr. from Haynes King         Pass         3-6         31*           26.         Jamal Haynes         Rush         2-10         26*           27.         Jamal Haynes         Rush         1-10         24           28.         Christian Leary         KO Return         22         29         Kenan Johnson         INT Return         21           30.         Bowling Green         Eric Singleton Jr. from Haynes King         Pass         1-10         53*           31.         Christian Leary         KO Return         43	16.		Eric Singleton, Jr. from Haynes King	Pass	2-9	20
19.         Dylan Leonard from Haynes King         Pass         2-8         23           20.         Christian Leary from Haynes King         Pass         1-10         23           21.         Wake Forest         Luke Benson from Haynes King         Pass         3-8         38           22.         Haynes King         Pass         3-5         35           23.         Abdul Janneh from Haynes King         Pass         3-5         33*           24.         Avery Boyd from Haynes King         Pass         3-6         31*           25.         Eric Singleton, Jr. from Haynes King         Pass         3-6         31*           26.         Jamal Haynes         Rush         2-10         26*           27.         Jamal Haynes         Rush         1-10         24           28.         Christian Leary         KO Return         22         29           Kenan Johnson         INT Return         21         33*           30.         Bowling Green         Eric Singleton Jr. from Haynes King         Pass         1-10         31           32.         Malik Rutherford from Haynes King         Pass         1-10         31         32           33.         Christian Leary         KO Re	17.		Dominick Blaylock	Punt Return		
20.         Christian Leary from Haynes King         Pass         1-10         23           21.         Wake Forest         Luke Benson from Haynes King         Pass         3-8         38           22.         Haynes King         Pass         3-8         38           23.         Abdul Janeh from Haynes King         Pass         3-5         33*           24.         Avery Boyd from Haynes King         Pass         3-5         33*           24.         Avery Boyd from Haynes King         Pass         2-8         31           25.         Eric Singleton, Jr. from Haynes King         Pass         3-6         3*           26.         Jamal Haynes         Rush         2-10         26*           27.         Jamal Haynes         Rush         1-10         24           28.         Christian Leary         KO Return         22           29.         Kenan Johnson         INT Return         21           30.         Bowling Green         Eric Singleton Jr. from Haynes King         Pass         1-10         33*           32.         Malik Rutherford from Haynes King         Pass         1-10         31           33.         Christian Leary         KO Return         25         34		Ole Miss		Pass		
21.         Wake Forest         Luke Benson from Haynes King         Pass         3-8         38           22.         Haynes King         Rush         2-3         35           23.         Abdul Janneh from Haynes King         Pass         3-5         33*           24.         Avery Boyd from Haynes King         Pass         3-6         31*           25.         Eric Singleton, Jr. from Haynes King         Pass         3-6         31*           26.         Jamal Haynes         Rush         2-10         26*           27.         Jamal Haynes         Rush         2-10         26*           27.         Jamal Haynes         Rush         1-10         24           28.         Christian Leary         KO Return         22         29.         Kenan Johnson         INT Return         21           30.         Bowling Green         Eric Singleton Jr. from Haynes King         Pass         1-10         53*           31.         Christian Leary         KO Return         43           32.         Maik Rutherford from Haynes King         Pass         1-10         31           33.         Christian Leary         KO Return         25         24           35.         Christi						
22.         Haynes King         Rush         2-3         35           23.         Abdul Jameh from Haynes King         Pass         3-5         33*           24.         Avery Boyd from Haynes King         Pass         3-5         33*           24.         Avery Boyd from Haynes King         Pass         3-6         31*           25.         Eric Singleton, Jr. from Haynes King         Pass         3-6         31*           26.         Jamal Haynes         Rush         2-10         26*           27.         Jamal Haynes         Rush         1-10         24           28.         Christian Leary         KO Return         22           29.         Kenan Johnson         INT Return         21           30.         Bowling Green         Eric Singleton Jr. from Haynes King         Pass         1-10         31           31.         Christian Leary         KO Return         43         32         Mailk Rutherford from Haynes King         Pass         1-10         31           32.         Mailk Rutherford from Haynes King         Pass         1-10         31           33.         Christian Leary         KO Return         25         34.         MaikR Rutherford from Haynes King         Pass </td <td></td> <td></td> <td></td> <td></td> <td></td> <td></td>						
23.         Abdul Jameh from Haynes King         Pass         3-5         33*           24.         Avery Boyd from Haynes King         Pass         2-8         31           25.         Eric Singleton, Jr. from Haynes King         Pass         3-6         31*           26.         Jamal Haynes         Rush         2-10         26*           27.         Jamal Haynes         Rush         1-10         24           28.         Christian Leary         KO Return         22           29.         Kenan Johnson         INT Return         21           30.         Bowling Green         Eric Singleton Jr. from Haynes King         Pass         1-10         53*           31.         Christian Leary         KO Return         43         32         Maik Rutherford from Haynes King         Pass         1-10         31           32.         Maik Rutherford from Haynes King         Pass         1-10         31           33.         Christian Leary         KO Return         25         34.         Maik Rutherford from Haynes King         Pass         1-10         31           35.         Christian Leary         KO Return         23         35.         24         35.         24         24         24 </td <td></td> <td>Wake Forest</td> <td>Luke Benson from Haynes King</td> <td>Pass</td> <td>3-8</td> <td></td>		Wake Forest	Luke Benson from Haynes King	Pass	3-8	
24.         Avery Boyd from Haynes King         Pass         2-8         31           25.         Eric Singleton, Jr. from Haynes King         Pass         3-6         31*           26.         Jamal Haynes         Rush         2-10         26*           27.         Jamal Haynes         Rush         1-10         24           28.         Christian Leary         KO Return         22           29.         Kenan Johnson         INT Return         21           30.         Bowling Green         Eric Singleton Jr. from Haynes King         Pass         1-10         33*           31.         Christian Leary         KO Return         43         32         Malik Rutherford from Haynes King         Pass         1-10         31           32.         Malik Rutherford from Haynes King         Pass         1-10         31         31           33.         Christian Leary         KO Return         25         34.         Malik Rutherford from Haynes King         Pass         1-10         31           35.         Christian Leary         KO Return         23         24         35.         31.         32				Rush		
25.         Eric Singleton, Jr. from Haynes King         Pass         3-6         31*           26.         Jamal Haynes         Rush         2-10         26*           27.         Jamal Haynes         Rush         1-10         24           28.         Christian Leary         KO Return         21           30.         Bowling Green         Eric Singleton Jr. from Haynes King         Pass         1-10         53*           31.         Christian Leary         KO Return         43         32.         Maik Rutherford from Haynes King         Pass         1-10         31           33.         Christian Leary         KO Return         25         34         34         25         26         26           34.         Maik Rutherford from Haynes King         Pass         1-10         24         26           35.         Christian Leary         KO Return         25         27         24         24				Pass		
26.         Jamal Haynes         Rush         2-10         26*           27.         Jamal Haynes         Rush         1-10         24           28.         Christian Leary         KO Return         22           29.         Kenan Johnson         INT Return         21           30.         Bowling Green         Eric Singleton Jr. from Haynes King         Pass         1-10         53*           31.         Christian Leary         KO Return         43           32.         Maik Rutherford from Haynes King         Pass         1-10         31           33.         Christian Leary         KO Return         25           34.         Maik Rutherford from Haynes King         Pass         1-10         24           35.         Christian Leary         KO Return         23						
27.         Jamal Haynes         Rush         1-10         24           28.         Christian Leary         KO Return         22           29.         Kenan Johnson         INT Return         21           30.         Bowling Green         Eric Singleton Jr. from Haynes King         Pass         1-10         53"           31.         Christian Leary         KO Return         43           32.         Malik Rutherford from Haynes King         Pass         1-10         31           33.         Christian Leary         KO Return         25           34.         Malik Rutherford from Haynes King         Pass         1-10         24           35.         Christian Leary         KO Return         25						
28.     Christian Leary     KO Return     22       29.     Kenan Johnson     INT Return     21       30.     Bowling Green     Eric Singleton Jr. from Haynes King     Pass     1-10     53*       31.     Christian Leary     KO Return     43       32.     Malik Rutherford from Haynes King     Pass     1-10     31       33.     Christian Leary     KO Return     25       34.     Malik Rutherford from Haynes King     Pass     1-10     24       35.     Christian Leary     KO Return     23						
29.         Kenan Johnson         INT Return         21           30.         Bowling Green         Eric Singleton Jr. from Haynes King         Pass         1-10         53*           31.         Chrisitan Leary         KO Return         43           32.         Malik Rutherford from Haynes King         Pass         1-10         31           33.         Christian Leary         KO Return         25           34.         Malik Rutherford from Haynes King         Pass         1-10         24           35.         Christian Leary         KO Return         23					1-10	
30.         Bowling Green         Eric Singleton Jr. from Haynes King         Pass         1-10         53*           31.         Chrisitan Leary         KO Return         43           32.         Malik Rutherford from Haynes King         Pass         1-10         31           33.         Christian Leary         KO Return         25           34.         Malik Rutherford from Haynes King         Pass         1-10         24           35.         Christian Leary         KO Return         23						
31.     Chrisitan Leary     KO Return     43       32.     Mailk Rutherford from Haynes King     Pass     1-10     31       33.     Christian Leary     KO Return     25       34.     Mailk Rutherford from Haynes King     Pass     1-10     24       35.     Christian Leary     KO Return     23						
32.Malik Rutherford from Haynes KingPass1-103133.Christian LearyKO Return2534.Malik Rutherford from Haynes KingPass1-102435.Christian LearyKO Return23		Bowling Green			1-10	
33.Christian LearyKO Return2534.Malik Rutherford from Haynes KingPass1-102435.Christian LearyKO Return23						
34.         Malik Rutherford from Haynes King         Pass         1-10         24           35.         Christian Leary         KO Return         23			, .		1-10	
35. Christian Leary KO Return 23						
					1-10	
36. Dominick Blaylock from Haynes King Pass 1-10 20						
	36.		Dominick Blaylock from Haynes King	Pass	1-10	20

		G PLAYS (20+ YARDS)			chdowi
NO.	OPPONENT	PLAYER(S)	PLAY	DOWN-DIST.	YDS.
1.	Louisville	J. Jordan	Rush	1-10	74*
2.		K. Coleman, Jr. from J. Plummer	Pass	2-7	40
3.		C. Bell from J. Plummer	Pass	2-9	33
4.		J. Thrash from J. Plummer	Pass	3-3	23
5.		J. Jordan	K0 Return		23
6.		J. Thrash from J. Plummer	Pass	4-4	21
7.		J. Thrash from J. Plummer	Pass	1-10	20*
8.	S.C. State	J. Howell	Rush	1-10	47
9.		R. Bailey from C. Field, Jr.	Pass	3-5	25
10.	Ole Miss	Watkins from Dart	Pass	2-10	68*
11.		J. Dart	Rush	1-10	68
12.		Wade from Dart	Pass	1-20	43
13.		Wade from Dart	Pass	2-9	40
14.		M. Jones	Rush	1-10	36*
15.		U. Bentley IV	K0 Return		26
16.		Judkins from Dart	Pass	1-10	25
17.		Watkins from Dart	Pass	2-8	23
18.		U. Bentley IV	Rush	2-7	21*
19.		U. Bentley IV	K0 Return		21
20.	Wake Forest	J. Ellison	Rush	2-10	29
21.		M. Griffis	Rush	2-14	27
22.		M. Griffis	Rush	3-10	24
23.		D. Claiborne	K0 Return		23
24.		K. Williams	K0 Return		21
25.		Morin from Griffis	Pass	2-7	20
26.		J. Ellison	Rush	2-5	20
27.	Bowling Green	Hogan from Bazelak	Pass	1-10	50
28.	÷	D. Jones, Jr.	INT Return		45*
29.		T. Stewart	Rush	1-10	32
30.		Keith from Bazelak	Pass	1-10	28
31.		Strwart from Bazelak	Pass	3-1	27
32.		Hogan from Bazelak	Pass	1-10	23

				AGE S					
RUSH/CATCH	20-29	30-39	40-49	50-59	60-69	70-79	80-89	90-99	TOT
Eric Singleton, Jr.	2 (0/2)	1 (0/1)	1 (0/1)	2 (0/2)	-	-	-	-	6
Trey Cooley	2 (1/1)	-	-	1 (0/1)	-	-	-	-	3
Jamal Haynes	2 (2/0)	-	1 (0/1)	-	1 (1/0)	-	-	-	4
Malik Rutherford	1 (0/1)	1 (0/1)	-	1 (0/1)	-	-	-	-	3
Dominick Blaylock	2 (0/2)	-	-	-	-	-	-	-	2
Abdul Janneh	-	2 (0/2)	-	-	-	-	-	-	2
Chase Lane	1 (0/1)	-	1 (0/1)	-	-	-	-	-	2
Christian Leary	2 (0/2)	-	-	-	-	-	-	-	2
Luke Benson	-	1 (0/1)	-	-	-	-	-	-	1
Avery Boyd	-	1 (0/1)	-	-	-	-	-	-	1
Haynes King	-	1 (1/0)	-	-	-	-	-	-	1
Dylan Leonard	1 (0/1)	-	-	-	-	-	-	-	1
Totals	13 (3/10)	7 (1/6)	3 (0/3)	4 (0/4)	1 (1/0)	-	-	-	32
Opponents	15 (2/13)	3 (2/1)	4 (1/3)	1 (0/1)	2 (1/1)	1 (1/0)	-	-	26
PASSING	20-29	30-39	40-49	50-59	60-69	70-79	80-89	90-99	TOT
Haynes King	10	6	3	4	-	-	-	-	23
Totals	10	6	3	4	-	-	-	-	23
Opponents	13	1	3	1	1	-	-	-	19

# THE LAST TIME IT HAPPENED ...





TEAM		ODDONENT
Convert FO Delinte	GEORGIA TECH	OPPONENT
Scored 50 Points	Nov. 28, 2020 vs. Duke (56)	Nov. 20, 2021 by No. 6 Notre Dame (55)
Scored 50 Points, ACC Game	Nov. 28, 2020 vs. Duke (56)	Oct. 2, 2021 by Pitt (52)
Scored 35 Points, Half	Oct. 5, 2018 at Louisville (35/2nd)	Nov. 20, 2021 by No. 6 Notre Dame (45/1st)
Scored 28 Points, Quarter	Sept. 1, 2023 vs. Louisville (28/2nd)	Oct. 17, 2020 by No. 1 Clemson (2nd/35)
Scored 0 Points	Sept. 10, 2022 vs. No. 20/17 Ole Miss	Sept. 1, 2018 by Alcorn State
Scored 0 Points, Half	Sept. 20, 2022 vs. Virginia (2nd)	Sept. 1, 2018 by Alcorn State (2nd)
Overcame 10-Point Deficit, Win	Nov. 19, 2022 vs. No. 13/11 North Carolina (17-7)	Sept. 1, 2023 by Louisville (28-13)
Overcame 10-Point Halftime Deficit, Win	Nov. 19, 2022 vs. No. 13/11 North Carolina (17-7)	Sept. 1, 2023 by Louisville (28-13)
40-Point Margin of Victory	Sept. 29, 2018 vs. Bowling Green (63-17)	Sept. 10, 2022 by No. 20/17 Ole Miss (42-0)
30-39-Point Margin of Victory	Sept. 9, 2023 vs. South Carolina State (48-13)	Sept. 5, 2022 by No. 4 Clemson (41-10)
Scored 30 Points or more, Loss	Nov. 13, 2021 vs. Boston College (30)	Oct. 5, 2018 by Louisville (31)
Scored fewer than 10 Points, Win	Nov. 11, 2006 at North Carolina (7-0)	Dec. 2, 2006 by Wake Forest (9-6)
7 Touchdowns	Nov. 28, 2020 vs. Duke (7)	Nov. 20, 2021 by No. 6 Notre Dame (7)
0 Touchdowns	Sept. 10, 2022 vs. No. 20/17 Ole Miss	Sept. 1, 2018 by Alcorn State
5+ Rushing Touchdowns	Sept. 10, 2022 vs. Western Carolina (5)	Sept. 16, 2023 by No. 17/19 Ole Miss (5)
4+ Passing Touchdowns	Sept. 9, 2023 vs. South Carolina State (4)	Oct. 23, 2021 by Virginia (4)
Interception Return for TD	Oct. 20, 2022 vs. Virginia; LaMiles Brooks (37 yards)	Sept. 30, 2023 by Bowling Green; Deshawn Jones (45 yards)
	(Brennan Armstrong pass)	(Haynes King pass)
Fumble Return for TD	Nov. 6, 2021 at Miami (Fla.); Jaylon King (40 yds)	Nov. 20, 2021 by No. 6 Notre Dame; Myron Tagovailoa-Amosa (70 yd
	Sept. 10, 2009 vs. Clemson; Jerrard Tarrant (85 yards)	Nov. 5, 2021 by Vic. 6 Notre Darne, Myton lagovalioa-Amosa (70 yd Nov. 5, 2022 by Virginia Tech; Tucker Holloway (90 yards)
Punt Return for TD Placked Punt Poturn for TD		
Blocked Punt Return for TD	Sept. 27, 1997 vs. Clemson	Sept. 24, 2022 by UCF
	Block: Ajenavi Eziemefe; Rec: Djay Jones	Block: Jarvis Ware; Rec: Quadric Bullard
Kickoff Return for TD	Nov. 13, 2021 vs. Boston College;	Sept. 8, 2018 by USF; Terrence Horne (98 yards)
	Jahmyr Gibbs (98-yard return)	Sept. 8, 2018 by USF; Terrence Horne (97 yards)
2 Non-Offensive TDs	Nov. 8, 2014 at NC State (INT return, fumble return)	Nov. 5, 2022 by Virginia Tech (INT return; Punt return)
4 Field Goals Made	Oct. 1, 2022 at No. 24 Pitt (4)	Oct. 30, 2021 by Virginia Tech (4)
3 Field Goals Missed	Sept. 4, 2021 vs. Northern Illinois (3)	Oct. 19, 2019 by Miami (3)
5 Field Goals Attempted	Dec. 31, 2011 vs. Utah (5)	Nov. 17, 2007 by North Carolina (5)
50-yard Field Goal Made	Dec. 31, 2016 vs. Kentucky (Harrison Butker, 52)	Sept. 23, 2017 by Pittsburgh Alex Kessman (55 yards)
Missed PAT	Oct. 20, 2022 vs. Virginia	Sept. 23, 2023 by Wake Forest
Missed more than 1 PAT	Nov. 3, 2012 at Maryland (2)	Nov. 5, 1977 by Notre Dame (2)
Made 2-Point Conversion	Oct. 23, 2021 at Virginia (A. Boyd pass from J. Sims)	Sept. 25, 2021 by No. 20 UNC (C. Baker pass from S. Howell)
Failed 2-Point Conversion	Sept. 16, 2023 at No. 17/19 Ole Miss	Sept. 1, 2023 by Louisville (Jack Plummer pass failed)
	(Haynes King pass failed)	
Two+ 2-Point Conversions Att.	Nov. 5, 2022 at Virginia Tech (2, 2 failed)	Nov. 11, 2017 by No. 17 Virginia Tech (2, 2 failed)
Defensive Extra Point Scored	Nov. 6, 2021 at Miami (Fla.)	None recorded
Delensive LAUA I OIIIL SCOLEA	Juanyeh Thomas 100-yard INT return (Tyler Van Dyke pass)	None recorded
Descured Cofety		New 00, 0000 hy Dule
Recorded Safety	Sept. 18, 2021 at No. 6 Clemson	Nov. 28, 2020 by Duke
	J. Thomas forced Clemson fumble, fell on in own end zone	GT fumbled a punt return into the endzone
Blocked Field Goal	Sept. 16, 2023 at No. 17/19 Ole Miss	Sept. 16, 2023 by No. 17/19 Ole Miss
	Zeek Biggers blocked Caden Davis' attempt	Zxavian Harris blocked Aidan Birr's attempt
Blocked PAT	Nov. 5, 2022 at Virginia Tech (D'Quon Douse)	Oct. 23, 2021 at Virginia (N. Taylor)
Blocked Punt	Oct. 20, 2022 vs. Virginia	Sept. 24, 2022 by UCF
	Daylon Gordon blocked punt of D. Sparks	Jarvis Ware blocked punt of David Shanahan
Blocked 2 Kicks/Punts	Oct. 20, 2022 vs. Virginia (field goal/punt)	Sept. 5, 2022 by No. 4 Clemson (2 punts)
30+ First Downs	Oct. 25, 2018 at Virginia Tech (35)	Oct. 29, 2022 by Florida State (32)
10 (or fewer) First Downs	Nov. 27, 2021 vs. No. 1 Georgia (9)	Sept. 1, 2018 by Alcorn State (9)
500-599 Yards Total Offense	Sept. 9, 2023 vs. South Carolina State (578)	Sept. 16, 2023 by No. 17/19 Ole Miss (550)
600+ Yards Total Offense	Sept. 8, 2018 at USF (602)	Oct. 29, 2022 by Florida State (642)
< 200 Yards Total Offense	Nov. 16, 2019 vs. Virginia Tech (134)	Sept. 1, 2018 by Alcorn State (146)
< 100 Yards Total Offense	Nov. 18, 1961 at Alabama (96)	Oct. 9, 2004 by Maryland (82)
300+ Yards Total Offense, Half	Sept. 1, 2023 vs. Louisville (321/1st)	Sept. 16, 2023 by No. 17/19 Ole Miss (341/2nd)
< 50 Yards Total Offense, Half	Oct. 29, 2022 at Florida State (24/1st)	Sept. 9, 2017 by Jacksonville State (45/2nd)
90 Offensive Plays	Sept. 4, 2017 vs. No. 25/24 Tennessee (20T) (96)	
-		Oct. 9, 2021 by Duke (91)
50 (or fewer) Offensive Plays	Nov. 2, 2019 vs. Pitt (50)	Oct. 25, 2018 by Virginia Tech (47)
300-399 Yards Rushing	Nov. 28, 2020 vs. Duke (377)	Sept. 10, 2022 by No. 20/17 Ole Miss (316)
400+ Yards Rushing	Nov. 3, 2018 at North Carolina (461)	Aug. 29, 2019 by No. 1 Clemson (411)
50 Yards (or less) Rushing	Nov. 27, 2004 at Georgia (24)	Sept. 23, 2017 by Pittsburgh (37)
0 Yards (or less) Rushing	1968 (two times – vs. Notre Dame and Navy)	Nov. 2, 2013 by Pittsburgh (-5)
60+ Rushing Attempts	Oct. 25, 2018 at Virginia Tech (78)	Sept. 10, 2022 by No. 20/17 Ole Miss (62)
20 (or fourse) Bushing Attomate	Sept. 30, 2023 vs. Bowling Green (21)	Oct. 23, 2021 by Virginia (30)
30 (or lewer) Rushing Attempts		
30 (or fewer) Rushing Attempts 25+ Pass Completions	Sept. 16, 2023 at No. 17/19 Ole Miss (28)	Oct. 1, 2022 by No. 24 Pitt (26)

# THE LAST TIME IT HAPPENED ...

# TEAM

	GEORGIA TECH	OPPONENT
40+ Pass Attempts	Sept. 16, 2023 at No. 17/19 Ole Miss (42)	Oct. 8, 2022 by Duke (42)
10 (or fewer) Pass Attempts	Nov. 17, 2018 vs. Virginia (OT) (8)	Sept. 14, 2019 by The Citadel (4)
Threw 3 Interceptions	Nov. 12, 2022 vs. Miami (4)	Sept. 23, 2023 by Wake Forest (3)
300-399 Yards Passing	Sept. 30, 2023 vs. Bowling Green (348)	Oct. 29, 2022 by Florida State (396)
400+ Yards Passing	Nov. 10, 2001 at Virginia (486)	Oct. 17, 2020 by No. 1 Clemson (500)
100 (or less) Yards Passing	Nov. 20, 2021 at No. 6 Notre Dame (96)	Sept. 9, 2023 by South Carolina State (95)
Completed 70 Percent of Passes	Sept. 9, 2023 vs. South Carolina State (.706, 24-of-	
5+ Fumbles	Oct. 13, 2018 vs. Duke (6)	Oct. 25, 2014 by Pittsburgh (7)
4+ Fumbles Lost	Sept. 23, 2017 vs. Pittsburgh (4)	Nov. 28, 2020 by Duke (4)
5 Turnovers	Sept. 26, 2020 vs. Syracuse (5)	Sept. 23, 2023 by Wake Forest (5)
0 Turnovers	Sept. 16, 2023 at No. 17/19 Ole Miss	Sept. 16, 2023 by No. 17/19 Ole Miss
10 Penalties	Sept. 23, 2023 at Wake Forest (14)	Sept. 30, 2023 by Bowling Green (10)
2 (or fewer) Penalties	Sept. 16, 2023 at No. 17/19 Ole Miss (0)	Nov. 30, 2019 by No. 4 Georgia (0)
100+ Penalty Yards	Sept. 23, 2023 at Wake Forest (142)	Sept. 30, 2023 (113)
10 (or fewer) Penalty Yards	Oct. 14, 2017 vs. No. 11/10 Miami (6)	Nov. 30, 2019 by No. 4 Georgia (0)
10 Punts	Oct. 20, 2022 vs. Virginia (10)	Oct. 11, 2008 by Gardner-Webb (10)
0 Punts	Sept. 9, 2023 vs. South Carolina State	Oct. 29, 2022 by Florida State
10 Third-Down Conversions	Sept. 16, 2023 at No. 17/19 Ole Miss (11)	Sept. 30, 2023 by Bowling Green (10)
2+ Fourth-Down Conversions	Sept. 16, 2023 at No. 17/19 Ole Miss (2)	Nov. 19, 2022 by No. 13/11 North Carolina (2-of-4)
4 Fourth-Down Attempts	Oct. 2, 2021 vs. Pitt (2-of-4)	Sept. 12, 2020 by Florida State (3-of-5)
37:00 or higher TOP	Sept. 16, 2023 at No. 17/19 Ole Miss (39:17)	Sept. 30, 2023 by Bowling Green (42:45)
15 Tackles for Loss	Sept. 1, 2007 at Notre Dame (19)	None Recorded
10 Sacks	Oct. 9, 1993 vs. Maryland (11)	None Recorded
5 Players to Score TD	Sept. 9, 2023 vs. South Carolina State (6)	Sept. 16, 2023 by No. 17/19 Ole Miss (5)
4 Players to Rush for TD	Oct. 9, 2020 vs. Louisville (4)	Sept. 16, 2023 by No. 17/19 Ole Miss (4)
3 Players to Catch TD Pass	Sept. 30, 2023 vs. Bowling Green (4)	Nov. 12, 2022 by Miami (3)
2 Players to Throw TD Pass	Nov. 12, 2022 vs. Miami	Sept. 5, 2022 by No. 4 Clemson
	(1 - Zach Pyron; 1 - Zach Gibson)	(1- DJ Uiagalelei; 1 - Cade Klubnik)
15-Play+ Touchdown Drive	Nov. 12, 2022 vs. Miami (15)	Oct. 31, 2020 by No. 4 Notre Dame (15)
8-Minute+ Touchdown Drive	Sept. 30, 2017 vs. North Carolina (8:54)	Oct. 31, 2020 by No. 4 Notre Dame (8:38)
90-Yard+ Touchdown Drive	Nov. 12, 2022 vs. Miami (99)	Nov. 12, 2022 by Miami (93)
1-Play Touchdown Drive	Nov. 3, 2018 at North Carolina	Sept. 1, 2023 by Louisville (39-34)
	(Q. Searcy 86-yd pass from T. Oliver)	(J. Jordan 74-yard rush)
TD on First Offensive Play of Game	Sept. 30, 2023 vs. Bowling Green	Nov. 19, 2022 by No. 11/13 North Carolina
	(E. SIngleton 53-yd pass from H. King)	(E. Green 80-yd rush)
Won an Overtime Game	Oct. 8, 2022 vs. Duke (OT) (23-20)	Sept. 14, 2019 by The Citadel (OT) (27-24)
Game Won on Final Play	Oct. 24, 2015 vs. Florida State	Sept. 14, 2019 by The Citadel
	(Lance Austin 78-yard missed FG return)	(37-yard FG in overtime)

# **BOTH TEAMS COMBINED**

90 Points	Oct. 5, 2018 at Louisville (97) (66-31)	6 Field Goals	Nov. 17, 2018 vs. Virginia (OT) (6)
100+ Rushing Attempts	Oct. 9, 2021 at Duke (101)	5 Fumbles Lost	Sept. 23, 2017 vs. Pittsburgh (5)
20 (or fewer) Points	Nov. 28, 2015 vs. Georgia (20) (13-7)	4 Field Goals Missed	Oct. 20, 2012 vs. Boston College (4)
60 (or fewer) Rushing Att.	Sept. 9, 2006 vs. Samford (51)	10 Turnovers	Nov. 17, 1990 at Wake Forest (10)
10 (or fewer) Points	Nov. 11, 2006 at North Carolina (7) (7-0)	8 Field Goals Att.	Nov. 17, 2007 vs. North Carolina (8)
700+ Yards Passing	Oct. 2, 2021 by Pitt (758)	0 Turnovers	Sept. 16, 2023 at Ole Miss
50 Points in a Half	Oct. 2, 2021 by Pitt (56)	50 First Downs	Oct. 23, 2021 at Virginia (60)
150 (or fewer) Passing Yds.	Nov. 3, 2012 at Maryland (146)	20 Penalties	Oct. 29, 2022 at Florida State (22)
0 Points in a Half	Nov. 11, 2006 at North Carolina (2nd)	25 (or fewer) First Downs	Oct. 18, 2008 at Clemson (24) (12-12)
50 Pass Completions	Oct. 23, 2021 at Virginia (56)	5 (or fewer) Penalties	Sept. 16, 2023 at No. 17/19 Ole Miss (5)
30 Points in a Quarter	Nov. 28, 2020 vs. Duke (33/2nd)	1,000+ Yards Total Offense	Sept. 16, 2023 at No. 17/19 Ole Miss (1,024)
20 (or fewer) Completions	Sept. 14, 2019 vs. The Citadel (8)	200 Penalty Yards	Oct. 29, 2022 at Florida State (211)
10+ Touchdowns	Oct. 2, 2021 by Pitt (10)	500 Yds (or fewer) Total Off.	Oct. 22, 2011 at Miami (473)
90 Pass Attempts	Oct. 26, 2002 vs. Virginia (101)	25 (or fewer) Penalty Yards	Oct. 22, 2011 at Miami (15)
0 Touchdowns	Dec. 2, 2006 vs. Wake Forest	160+ Offensive Plays	Sept. 19, 2020 vs. No. 14 UCF (173)
30 (or fewer) Pass Att.	Sept. 14, 2019 vs. The Citadel (17)	15+ Punts	Oct. 20, 2020 vs. Virginia (16)
5 Touchdowns in a Quarter	Sept. 16, 2023 vs. No. 17/19 Ole Miss (5/4th)	120 (or fewer) Off. Plays	Nov. 16, 2019 vs. Virginia Tech (117)
5 Passes Intercepted	Nov. 1, 2007 vs. Virginia Tech (5)	0 Punts	Dec. 5, 2009 vs. Clemson
8 Touchdowns in a Half	Oct. 2, 2021 by Pitt (8/1st)	600+ Yards Rushing	Oct. 5, 2018 at Louisville (655)
10 Fumbles	Oct. 13, 2018 vs. Duke (10)	10 Sacks	Nov. 10, 2007 at Duke (10)
		150 (or fewer) Rushing Yds.	Nov. 19, 2005 at Miami (150)



GAME 6 AT NO. 17 MIAMI (FLA.) • SATURDAY, OCTOBER 7	7	
THE LAST TIME IT HAPPENED		
INDIVIDUAL		
INDIVIDUAL	GEORGIA TECH	OPPONENT
30+ Rushing Attempts	Oct. 25, 2018 at Virginia Tech, Tobias Oliver (40)	Nov. 6, 2021 by Miami (Fla.), Jaylan Knighton (32)
150-199 Yards Rushing	Oct. 1, 2022 at No. 24 Pitt, Hassan Hall (157)	Sept. 17, 2022 by No. 20/17 Ole Miss, Zach Evans (134)
200+ Yards Rushing	Oct. 25, 2018 at Virginia Tech, Tobias Oliver (215)	Aug. 29, 2019 by No. 1 Clemson, Travis Etienne (205)
50+ Pass Attempts	Oct. 6, 2005 vs. NC State, Reggie Ball (53)	Oct. 5, 2019 by North Carolina, Sam Howell (51)
40+ Pass Attempts	Sept. 16, 2023 vs. No. 17/19 Ole Miss, Haynes King (41)	Oct. 1, 2022 by No. 24 Pitt, Kedon Slovis (45)
25+ Pass Completions	Oct. 23, 2021 at Virginia, Jeff Sims (27)	Oct. 1, 2022 by No. 24 Pitt, Kedon Slovis (45)
Threw 3 Interceptions	Sept. 26, 2021 vs. Syracuse, Jeff Sims (4)	Sept. 23, 2023 by Wake Forest, Mitch Griffis (3)
300-399 Yards Passing	Sept. 30, 2023 vs. Bowling Green, Haynes King (348)	Oct. 29, 2022 by Florida State, Jordan Travis (396)
400+ Yards Passing	Nov. 10, 2001 at Virginia, George Godsey (486)	Oct. 17, 2020 by No. 1 Clemson, Trevor Lawrence (404)
Rushed & Passed for 100+ Yds.	Sept. 25, 2021 vs. No. 20 UNC, Jeff Sims (128/112)	Sept. 16, 2023 by No. 17/19 Ole Miss, Jaxson Dart (136/251
Rushed & Received for 100+ Yds.	Nov. 14, 2013 at Clemson	Oct. 30, 1997 by North Carolina
husileu & hecelveu lui 100+ fus.		J. Linton (138/137)
200 200 Varda Tatal Offanca	Robert Godhigh (126/203)	
300-399 Yards Total Offense	Nov. 4, 2017 at Virginia, TaQuon Marshall (322)	Sept. 16, 2023 by No. 17/19 Ole Miss, Jaxson Dart (387)
400+ Yards Total Offense	Oct. 29, 2016 vs. Duke, Justin Thomas (459)	Oct. 6, 2012 by Clemson, Tajh Boyd (460)
10+ Receptions	Oct. 7, 2006 vs. Maryland, Calvin Johnson (10)	Nov. 17, 2018 by Virginia, Olamide Zaccheaus (10)
100-199 Yards Receiving	Sept. 30, 2023 vs. Bowling Green, Dominick Blaylock (131)	Sept. 30, 2023 by Bowling Green, Finn Hogan (102
200+ Yards Receiving	Oct. 4, 2008 vs. Duke, Demaryius Thomas (230)	Nov. 6, 2021 by Miami (Fla.), Charleston Rambo (210)
4+ Touchdowns Scored	Sept. 4, 2017 vs. No. 25/24 Tennessee (20T)	Sept. 4, 2017 by No. 25/24 Tennessee (20T)
	TaQuon Marshall (5)	John Kelly (4)
3+ Touchdowns Rushing	Sept. 10, 2022 vs. Western Carolina	Nov. 13, 2021 by Boston College
	Dontae Smith (3)	Phil Jurkovec (3)
3+ Touchdowns Receiving	Sept. 11, 2004 vs. Clemson, Calvin Johnson (3)	Nov. 29, 2008 by Georgia, Mohamed Massaquoi (3)
4+ Touchdowns Passing	Sept. 30, 2023 vs. Bowling Green, Haynes King (4)	Nov. 27, 2021 by No. 1 Georgia, Stetson Bennett (4)
Rushing & Receiving TDs	Oct. 24, 2020 at Boston College, Ahmarean Brown (1/1)	Oct. 14, 2017 by No. 11/10 Miami, Travis Homer (1/1)
Rushing & Passing TDs	Nov. 5, 2022 at Virginia Tech, Zach Pyron (1/1)	Nov. 16, 2019 by Virginia Tech, Hendon Hooker (1/2)
Passing & Receiving TDs	Nov. 17, 2007 vs. North Carolina	Nov. 18, 2017 by Duke
	Taylor Bennett (1/1)	Shaun Wilson (1/2)
3 Field Goals	Sept. 23, 2023 at Wake Forest	Sept. 1, 2023 by Louisville
	Aidan Birr (3-of-3)	Brock Travelstead (4-of-4)
4+ Field Goals	Oct. 1, 2022 at No. 24 Pitt	Sept. 1, 2023 by Louisville
	Gavin Stewart (4-of-4)	Brock Travelstead (4-of-4)
5 Field Goal Attempts	Sept. 1, 2007 vs. Notre Dame	Oct. 30, 2021 by Virginia Tech
-	Travis Bell (5)	John Parker Romo (5)
Made a 50-yard Field Goal	Dec. 31, 2016 vs. Kentucky, Harrison Butker (52)	Nov. 26, 2022 by No. 1 Georgia, Jack Podlesny (50)
Attempted a 60-yard Field Goal	Sept. 4, 2021 vs. Northern Illinois	Nov. 17, 2007 by North Carolina
	Gavin Stewart (60/miss)	Connor Barth (63/miss)
10+ Punts	Oct. 20, 2022 vs. Virginia, David Shanahan (10)	None recorded
60-69 yard Punt	Sept. 30, 2023 vs. Bowling Green, David Shanahan (60)	Nov. 19, 2022 by No. 13/11 North Carolina, Ben Kiernan (60)
70-yard+ Punt	Oct. 9, 2021 at Duke	Sept. 4, 2017 by No. 25/24 Tennessee (20T)
-	David Shanahan (71)	Trevor Daniel (70)
100+ Punt Return Yards	Aug. 31, 2002 vs. Vanderbilt, Kelley Rhino (110)	None recorded
70-89 yard Punt Return	Sept. 10, 2009 vs. Clemson	Sept. 23, 2017 by Pittsburgh
· · · · · · · · · · · · · · · · · · ·	Jerrard Tarrant (85 TD)	Quadree Henderson (80 TD)
Punt Return for a Touchdown	Sept. 10, 2009 vs. Clemson, Jerrard Tarrant	Nov. 5, 2022 by Virginia Tech, Tucker Holloway
90-vard+ Kickoff Return	Nov. 24, 2018 at No. 5 Georgia	Sept. 8, 2018 by USF
	Juanyeh Thomas (100 TD)	Terrence Horne (98 TD, 97 TD)
Kickoff Return for a Touchdown	Nov. 13, 2021 vs. Boston College	Sept. 8, 2018 by USF
	Jahmyr Gibbs (98 TD)	Terrence Horne (98 TD, 97 TD)
70-yard+ Interception Return	Aug. 31, 2013 vs. Elon, Tyler Marcordes (95)	Nov. 12, 2022 by Miami, Kamren Kinchens (99)
15+ Tackles	Nov 5 2022 at Virginia Tech. Charlie Thomas (16)	Oct 13 2018 by Duke Joe Giles-Harris (15)

#### 70-yard 15+ Tackles Nov. 5, 2022 at Virginia Tech, Charlie Thomas (16) Oct. 13, 2018 by Duke, Joe Giles-Harris (15) 3.0+ Sacks Sept. 23, 2023 at Wake Forest, Kyle Kennard (4.0) Oct. 12, 2019 by Duke, Victor Dimukeje (3.0) 2+ Interceptions Sept. 23, 2023 at Wake Forest, Jaylon King (2) Nov. 12, 2022 by Miami, Kamren Kinchens (3) **2+ Fumble Recoveries** Oct. 5, 2018 at Louisville, Charlie Thomas (2) Nov. 21, 2019 by NC State, Larrell Murchison (2) **2+ Forced Fumbles** Sept. 11, 2021 vs. Kennesaw State, Jordan Domineck (2) Nov. 20, 2021 by No. 6 Notre Dame, Isaiah Foskey (2)

# **TWO PLAYERS**

GEORGIA TECH	OPPONENT
Nov. 28, 2020 vs. Duke	Nov. 28, 2009 by Georgia
Jeff Sims (108) and Jordan Mason (105)	Washaun Ealey (183) and Caleb King (166)
Sept. 10, 2005 vs. North Carolina	Oct. 2, 2021 by Pitt
Damarius Bilbo (131) and Calvin Johnson (114)	Jordan Addison (117) and Taysir mack (121)
Sept. 8, 2018	Oct. 29, 2022 by Florida State
TaQuon Marshall (113) and Clinton Lynch (111)	Trey Benson (111) and Johnny Wilson (111)
Nov. 21, 2019 vs. NC State	Aug. 29, 2019 by No. 1 Clemson
James Graham and Jordan Mason (270)	Travis Etienne and Lyn-J Dixon (272)
Jan. 1, 2007 vs. West Virginia	Oct. 23, 2021 by Virginia
Calvin Johnson and James Johnson (254)	Dontayvion Wicks and Keytaon Thompson (257)
Nov. 10, 2001 at Virginia	Oct. 26, 2013 by Virginia
Will Glover and Kerry Watkins (21)	Darius Jennings and Tim Smith (23)
	Nov. 28, 2020 vs. Duke         Jeff Sims (108) and Jordan Mason (105)         Sept. 10, 2005 vs. North Carolina         Damarius Bilbo (131) and Calvin Johnson (114)         Sept. 8, 2018         TaQuon Marshall (113) and Clinton Lynch (111)         Nov. 21, 2019 vs. NC State         James Graham and Jordan Mason (270)         Jan. 1, 2007 vs. West Virginia         Calvin Johnson and James Johnson (254)         Nov. 10, 2001 at Virginia

#### **2023 GEORGIA TECH FOOTBALL GAME NOTES**

GAME 6 AT NO. 17 MIAMI (FLA.) • SATURDAY, OCTOBER 7



#### **TEAM STATISTICS**

	UL	GT
First Downs	21	
Rushes-Yards	34-227	
Passing Yards	247	313
Pass Comp-Att-Int	18-31-1	
Total Offense		
Fumbles-Lost	1-0	
Penalties-Yards	7-59	
Punts-Yards (Avg./Net)	4-185 (46.2/40.2)	4-172 (43.0/41.5)
Kickoffs-Yards (Avg./Net)	9-573 (63.7/41.7)	
Punt Returns (NoYdsTD)	2-6-0	
Kickoff Returns (NoYdsTD)	1-23-0	
Interceptions (NoYdsTD)	1-(-1)-0	1-0-0
Fumble Returns (NoYdsTD)	0-0-0	0-0-0
Time of Possession	29:54	
Third-Down Conversions	1-of-11	6-of-13
Fourth-Down Conversions		
Red-Zone Scores-Chances		
Sacks By (NoYds.)	1-10	
Field Goals	4-4	0-2
Points Off Turnovers	3	0

#### **INDIVIDUAL STATISTICS**

RUSHING: UL — Jordan, Jawhar 7-96; Plummer, Jack 9-51; Turner, Maurice 7-30; Guerendo, Isaac 6-27; Calloway, Jimmy 2-14; Huggins-Bruce, A 1-11; TEAM 2-(-2).

GT — Haynes King 10-53; Trey Cooley 9-52; Haynes, J. 11-51; Smith, Don. 7-18; Dickens, Evan 1-1. **PASSING:** UL — Plummer, Jack 18-31-1 247.

GT — Haynes King 19-32-1 313.

RECEIVING: UL — Thrash, Jamari 7-88; Coleman Jr., Kev 3-66; Huggins-Bruce, A 3-18; Bell, Chris 2-40; Calloway, Jimmy 1-16; Guerendo, Isaac 1-13; Jordan, Jawhar 1-6.

GT — Rutherford, M. 5-85; Haynes, J. 4-56; Chase Lane 3-69; Reed Jr., E. 2-34; Leany, Christian 2-27; Abdul Janneh 1-33; Benson, L. 1-7; Brett Seither 1-2.

INTERCEPTIONS: UL — King. GT — None. FUMBLE RECOVERIES: UL — Puryear. GT — Powell-Lee.

FORCED FUMBLES: UL — Tell. GT — K. Johnson. TACKLES FOR LOSS: UL — Tell 1.0-10; Watts 1.0-1.

GT — None.

SACKS: UL — Tell 1.0-10. GT — None..



#### SCORING SUMMARY

			1	2	3	4	F			
Sout	h Carolina	ı St.	0	6	7	0	13			
Geor	gia Tech		14	14	17	3	48			
1st	12:28	GT	Haynes, J.	4 yd ru	ın (Stewa	art, G. k	ick), 4-1	5 1:38		SCST 0 - GT 7
	8:22	GT	Dominick	Blaylocł	k 3 yd pa	ass fron	n (Stewar	t, G. kick), 7·	60 2:28	SCST 0 - GT 14
2nd	8:30	GT	Eric Single	ton, Jr.	40 yd p	ass fror	n (Stewar	t, G. kick), 5	-62 2:16	SCST 0 - GT 21
	0:34	SCST	Fields, Kac	y 1 yd r	un (Zimr	nermar	i,Gavyn k	ick failed), 8	70 2:04	SCST 6 - GT 21
	0:16	GT	Brett Seith	er 8 yd	pass fro	m (Ste	wart, G. k	ick), 2-75 0	18	SCST 6 - GT 28
3rd	14:42	GT	Trey Coole	y 55 yo	pass fr	om (Bir	r,Aidan ki	ck), 1-55 0:	11	SCST 6 - GT 35
	11:39	SCST	Washingto	n,Andr	1 yd run	(Zimm	erman,Ga	avyn kick), 6	75 3:03	SCST 13 - GT 35
	9:22	GT	Birr, Aidan	30 yd f	ield goal	, 7-55	2:11			SCST 13 - GT 38
	0:05	GT	Trey Coole	y 15 yo	d run (Bii	r,Aidan	kick), 9-	74 2:56		SCST 13 - GT 45
4th	9:33	GT	Birr,Aidan	42 yd f	ield goal	, 8-35	3:42			SCST 13 - GT 48

#### **TEAM STATISTICS**

	SCST	GT
First Downs		
Rushes-Yards	42-196	
Passing Yards	95	
Pass Comp-Att-Int	10-19-1	
Total Offense		
Fumbles-Lost	2-1	
Penalties-Yards	6-29	
Punts-Yards (Avg./Net)	6-215 (35.8/25.8)	
Kickoffs-Yards (Avg./Net)	3-158 (52.7/26.0)	
Punt Returns (NoYdsTD)	0-0-0	
Kickoff Returns (NoYdsTD)	0-0-0	
Interceptions (NoYdsTD)	1-0-0	
Fumble Returns (NoYdsTD)	0-0-0	0-0-0
Time of Possession	31:33	
Third-Down Conversions	7-of-15	6-of-10
Fourth-Down Conversions	0-of-1	1-of-1
Red-Zone Scores-Chances	2-2	
Sacks By (NoYds.)	1-2	0-0
Field Goals	0-0	
Points Off Turnovers	0	

#### **INDIVIDUAL STATISTICS**

RUSHING: SCST — Howell, Jawarn 6-64; Washington, Andr 12-54; Shaw, Josh 7-32; Fields, Kacy 9-23; Smith, Tyler J. 4-18; Fields, Jr., Cor 3-6; TEAM 1-(-1).

GT — Haynes, J. 9-113; Trey Cooley 10-93; Smith, Don. 5-32; Dickens, Evan 6-29; Pyron, Zach 1-4; Haynes King 1-0; Christian Leary 1-(-3)

PASSING: SCST — Fields, Jr., Cor 9-15-1-91; Washington, Andr 0-2-0-0; Franklin II, Pro 1-2-0-4. GT — Haynes King 21-29-0-290; Pyron, Zach 3-5-1-20.

RECEIVING: SCST — Toney, Keshawn 4-29; Bailey, Richard 3-40; Smith, Jordan 2-22; Burgess, Shamont 1-4. GT — Rutherford, M. 5-60; Dominick Blaylock 4-46; Eric Singleton, Jr. 3-69; Chase Lane 3-36; Christian Leary 3-27; Trey Cooley 2-61; Haynes, J. 2-2; Brett Seither 1-8; Smith, Don. 1-1. INTERCEPTIONS: SCST— Green, Jr.

GT — Kennard

FUMBLE RECOVERIES: SCST — Evans.

GT — Kennard.

FORCED FUMBLES: SCST - None.

GT — Kennard.

TACKLES FOR LOSS: SCST — Austin 1.0-3; Burroughs 1.0-3; Kirskey 1.0-3; Doe 1.0-1; Godbolt 1.0-1; Brunson 1.0-1; Barber 0.5-1; Smith 0.5-0.

GT — Harris 1.0-4; Moala 1.0-2; Lockett 0.5-1; Kennard 0.5-0.

SACKS: SCST - None.

GT — None..

#### 2023 GEORGIA TECH FOOTBALL GAME NOTES

GAME 6 AT NO. 17 MIAMI (FLA.) • SATURDAY, OCTOBER 7



#### **TEAM STATISTICS**

	GT	ОМ
First Downs		
Rushes-Yards	47-167	
Passing Yards	307	
Pass Comp-Att-Int		
Total Offense		550
Fumbles-Lost	1-0	
Penalties-Yards	0-0	5-40
Punts-Yards (Avg./Net)	2-78 (39.0/39.0)	
Kickoffs-Yards (Avg./Net)	4-254 (63.5/39.2)	
Punt Returns (NoYdsTD)	0-0-0	
Kickoff Returns (NoYdsTD)	1-16-0	
Interceptions (NoYdsTD)		
Fumble Returns (NoYdsTD)	0-0-0	
Time of Possession	39:17	
Third-Down Conversions	11-of-20	5-of-10
Fourth-Down Conversions	2-of-5	1-of-2
Red-Zone Scores-Chances	4-5	
Sacks By (NoYds.)	1-1	
Field Goals	1-2	
Points Off Turnovers	0	0

#### **INDIVIDUAL STATISTICS**

RUSHING: GT — Haynes, J. 19-72; Trey Cooley 13-51; Haynes King 14-42; Dickens, Evan 1-2. OM — Dart, Jaxson 14-136; Judkins, Quinsho 13-78; Bentley IV, Ulys 6-61; Jones, Matt 1-36; Wade, Dayton 2-15; Sanders, Spencer 1-14.

PASSING: GT - Haynes King 28-41-0 307; Boyd, A. 0-1-0 0.

OM - Dart, Jaxson 10-18-0-251; Team 0-1-0 0.

RECEIVING: GT — Eric Singleton, Jr. 5-97; Christian Leary 5-64; Dominick Blaylock 4-31; Trey Cooley 4-8; Haynes, J. 3-28; Dylan Leonard 2-27; Rutherford, M. 2-17; Brett Seither 1-16; Boyd, A. 1-14; Dickens, Evan 1-5.

OM — Watkins, Jordan 4-119; Wade, Dayton 3-86; Judkins, Quinsho 2-27; Williams, Ayden 1-19. INTERCEPTIONS: GT --- None.

OM --- None

FUMBLE RECOVERIES: GT --- None.

OM --- None

FORCED FUMBLES: GT --- None. OM --- None.

TACKLES FOR LOSS: GT - Moala 1.0-2; Kelly 1.0-1; Douse 1.0-1. OM — Washington 2.0-11; Saunders Jr. 1.0-4; Prince 1.0-2; Ukwu 1.0-2; Young 1.0-2; COleman 0.5-2; Jean-Baptiste 0.5-1.

SACKS: GT - Kelly 1.0-1.

OM - Ukwu 1.0-2; Coleman 0.5-2; Jean Baptiste 0.5-1.



#### Game 4 • Sept. 23, 2023 • Winston-Salem, N.C. • Allegacy Stadium (32,528)

#### SCORING SUMMARY

			1	2	3	4	F				
Geor	gia Tech		7	13	0	10	30				
Wake	e Forest		3	0	6	7	16				
1st	7:24	WF	Dennis,Ma	tthew 2	5 vd fiel	ld aoal	14-72 6	29		GT 0 - WE 3	3
101	4:49	GT			-	· ·			kick) 6-75 2:3	35, GT 7 - WF 3	-
2nd	8:04	GT	Abdul Janr	neh 33	yd pass	from H	aynes King	) (Birr,Aidan kick	), 7-83 3:09	GT 14 - WF 3	3
	3:07	GT	Birr, Aidan 2	25 yd fi	eld goal	, 4-2 0	:54			GT 17 - WF 3	3
	0:10	GT	Birr, Aidan	48 yd fi	eld goal	, 5-7 2	:21			GT 20 - WF 3	3
3rd	10:26	WF	Claiborne,[	) Demon	7 yd rur	n (Denni	is,Matthew	kick failed), 12-	75 4:34	GT 20 - WF 9	J
4th	10:47	GT	Birr, Aidan 3	27 yd fi	eld goal	, 7-22	3:54			GT 23 - WF 9	J
	5:26	WF	Grimes,Wes	ley 16 y	d pass fr	om Griffi	s,Mitch (Der	nis,Matthew kick)	11-75 5:21	GT 23 - WF 16	ŝ
	1:25	GT	Haynes, J.	26 yd r	un (Birr,	Aidan k	ick), 4-68	0:53		GT 30 - WF 16	ΰ

#### **TEAM STATISTICS**

	GT	WF
First Downs	13	29
Rushes-Yards	32-158	52-224
Passing Yards	222	162
Pass Comp-Att-Int	16-27-1	16-30-3
Total Offense		
Fumbles-Lost	0-0	4-2
Penalties-Yards	14-142	2-64
Punts-Yards (Avg./Net)	4-185 (46.2/42.0)	2-64 (32.0/32.0)
Kickoffs-Yards (Avg./Net)	7-451 (64.4/41.7)	4-259 (64.8/42.8)
Punt Returns (NoYdsTD)	0-0-0	1-(-3)-0
Kickoff Returns (NoYdsTD)	2-38-0	2-44-0
Interceptions (NoYdsTD)		
Fumble Returns (NoYdsTD)	1-6-0	0-0-0
Time of Possession	28:01	31:59
Third-Down Conversions	7-of-15	7-of-14
Fourth-Down Conversions	0-of-1	1-of-3
Red-Zone Scores-Chances	2-2	3-3
Sacks By (NoYds.)	8-36	0-0
Field Goals	2-2	1-3
Points Off Turnovers	10	0

#### **INDIVIDUAL STATISTICS**

RUSHING: GT ---- Haynes, J. 18-95; Haynes King 6-53; Trey Cooley 7-12; TEAM 1-(-2). WF — Ellison, Justice 18-137; Griffis, Mitch 20-44; Claiborne, Demon 13-42; Carney, Tate 1-2. PASSING: GT — Haynes King 16-27-1 222

WF ---- Griffis, Mitch 16-30-3 162

RECEIVING: GT — Eric Singleton, Jr. 4-50; Abdul Janneh 2-47; Haynes, J. 2-13; Dominick Blaylock 2-11; Trey Cooley 2-8; Benson, L. 1-38; Boyd, A. 1-31; Christian Leary 1-14; Dylan Leonard 1-10. - Morin, Taylor 6-63; Banks, Jahmal 6-53; Grimes, Wesley 2-27; Williams, Ke'Sha 1-11; Ellison, Justice 1-8. WF

INTERCEPTIONS: GT - J. King (2); K. Johnson.

#### WF - D. Jones

FUMBLE RECOVERIES: GT — Biggers; Alexander. WF-– None

FORCED FUMBLES: GT --- Kennard; White, Jr.; Wallace.

WF --- None

TACKLES FOR LOSS: GT — Kennard 4.0-17; White, Jr. 1.5-5; Moala 1.0-8; Wallace 1.0-5; Biggers 1.0-3; Scott 0.5-2; Moore 0.5-1; Lockett 0.5-1.

WF — Pointer 1.5-3; Ganious 1.0-2; Slocum 1.0-2; Davis 0.5-1; Hazen 0.5-1; Garnes 0.5-1. SACKS: GT — Kennard 4.0-17; White, Jr. 1.5-5; Moala 1.0-8; Wallace 1.0-5; Biggers 0.5-1.

#### WF --- None.

GAME 6 AT NO. 17 MIAMI (FLA.) • SATURDAY, OCTOBER 7

					2-3,	0-1 )RG		GREEN 'ECH	38 27
600				2023	• Atla	anta,	Ga. • B	obby Dodd Stadi	um (30,097)
301	JRING	301	IMARY 1	2	3	4	F		
Bowli	ing Greer	ı	7	10	21	0	38		
	gia Tech		14	0	6	7	27		
1st	14:43	GT	Eric Single	ton, Jr.	53 yd p;	ass fror	m (Birr,Aid	an kick), 1-53 0:08	BG 0 - GT 7
	9:40	GT	Christian L	eary 11	yd pass	s from (	Birr, Aidan	kick), 5-71 1:55	BG 0 - GT 14
	4:16	BG	Orth,Camo	len 1 yo	d run (Ar	iaya,Ala	an kick), 1	0-75 5:24	BG 7 - GT 14
2nd	2:37	BG	Hogan,Fin	n 14 yd	l pass fro	om (Ana	aya,Alan k	ick), 10-40 4:42	BG 14 - GT 14
	8:27	BG	Anaya,Ala	1 40 yd	field goa	al, 11-4	42 5:29		BG 17 - GT 14
3rd	11:33	BG						7-75 3:27	BG 24 - GT 14
	3:13	BG					,,	10-86 5:06	BG 31 - GT 14
	2:28	BG						n kick), 2-19 0:39	BG 38 - GT 14
	0:25	GT						s King kick failed), 8-81	
4th	1:35	GT	Abdul Jan	neh 16	yd pass	from (E	Birr,Aidan I	kick), 10-65 2:26	BG 38 - GT 27

#### TEAM STATISTICS

	BG	GT
First Downs		
Rushes-Yards		
Passing Yards		
Pass Comp-Att-Int	21-33-0	
Total Offense	438	417
Fumbles-Lost	0-0	
Penalties-Yards	10-113	
Punts-Yards (Avg./Net)	3-126 (42.0/35.3)	
Kickoffs-Yards (Avg./Net)	7-429 (61.3)	
Punt Returns (NoYdsTD)	1-15-0	0-0-0
Kickoff Returns (NoYdsTD)	2-45-1	6-142-0
Interceptions (NoYdsTD)	2-45-1	0-0-0
Fumble Returns (NoYdsTD)	0-0-0	0-0-0
Time of Possession	42:45	17:15
Third-Down Conversions	10-of-17	2-of-8
Fourth-Down Conversions	1-of-2	1-of-3
Red-Zone Scores-Chances	5-5	3-5
Sacks By (NoYds.)	3-25	
Field Goals	1-1	0-0
Points Off Turnovers	14	0

#### **INDIVIDUAL STATISTICS**

RUSHING: BG — Stewart, Terion 26-138; Keith, Ta'ron 4-20; Orth, Camden 4-14; Patterson, Jaiso 2-7; Ibrahim, Abdul-F 1-1; Bazelak, Connor 4-minus 1; TEAM 4-(-4). GT — Haynes, J. 8-45; Haynes King 10-28; Trey Cooley 2-3; TEAM 1-(-7). **PASSING:** BG — Bazelak, Connor 21-32-0 263; Orth, Camden 0-1-0 0. GT — Haynes King 23-37-2 348 RECEIVING: BG - Hogan, Finn 6-102; Keith, Ta'ron 4-45; Osborne, Austin 4-34; Ibrahim, Abdul-F 2-25; Hiliare, Odieu 2-20; Bench, Andrew 2-10; Stewart, Terion 1-27. GT — Rutherford, M. 7-131; Dominick Blaylock 6-67; Eric Singleton, Jr. 4-85; Abdul Janneh 1-16; Smith, Don. 1-15; Dylan Leonard 1-15; Haynes, J. 1-13; Christian Leary 1-11; Trey Cooley 1-minus 5. INTERCEPTIONS: BG — Jones, Jr.; Oladokun. GT --- None FUMBLE RECOVERIES: BG- Hogan.

GT — None.

FORCED FUMBLES: BG --- None. GT --- None.

TACKLES FOR LOSS: BG — Anders 2.0-4; Davis 1.0-18; Oladokun 1.0-5; Wilson 1.0-3.

GT — Kelly 1.5-7; Biggers 1.5-6; Harris 1.0-8; Kennard 1.0-4; Moala 1.0-2; Daniels 1.0-2; Lockett 0.5-1; Robinson 0.5-1.

SACKS: BG — Davis 1.0-18; Roberts 1.0-4; Wilson 1.0-3.

GT --- NoneHarris 1.0-8; Kelly 0.5-5; Biggers 0.5-5.



# **Team Results**

	Date	Opponent		Score	Overall	Conf	Time	Attend
*	09/01/2023	Louisville	L	34-39	0-1	0-1	3:43	36101
	09/09/2023	South Carolina St.	W	48-13	1-1	0-1	3:11	31452
	09/16/2023	at Ole Miss	L	23-48	1-2	0-1	3:32	64150
*	09/23/2023	at Wake Forest	W	30-16	2-2	1-1	3:25	32528
	09/30/2023	Bowling Green	L	27-38	2-3	1-1	3:22	30097





# **Team Statistics**

	GATECH	OPP
Scoring	162	154
Points per game	32.4	30.8
Points Off Turnovers	24	17
First Downs	117	109
Rushing	45	57
Passing	65	42
Penalty	7	10
Rushing Yardage	837	1121
Yards gained rushing	914	1218
Yards lost rushing	77	97
Rushing attempts	171	210
Average per rush	4.9	5.3
Average per game	167.4	224.2
TDs Rushing	6	12
Passing Yardage	1500	1018
Comp-Att-Int	110-172-5	75-132-5
Average per pass	8.7	7.7
Average per catch	13.6	13.6
Average per game	300.0	203.6
TDs Passing	15	6
Total offense	2337	2139
Total plays	343	342
Average per play	6.8	6.3
Average per game	467.4	427.8
Kick returns: #-Yards	13-286	5-114
Punt returns: #-Yards	7-84	4-18
Int returns: #-Yards	5-49	5-57
Kick return average	22.0	22.8
Punt return average	12.0	4.5
Int return average	9.8	11.4
Fumbles-Lost	4-3	7-3
Penalties-Yards	25-253	31-256
Average per game	50.6	51.2
Punts-Yards	12-499	16-631
Average per punt	41.6	39.4
Net punt average	38.2	32.9
Kickoffs-Yards	29-1871	32-1982
Average per kick	64.5	61.9
Net kick average	40.2	38.7
Time of possession / game	28:37	31:23
3rd-down conversion	32/66	30/67
3rd-down pct	48%	45%
4rd-down conversion	4/11	4/9





# 2023-24 Georgia Tech Football Overall Team Statistics All games

	GATECH	OPP
4rd-down pct	36%	44%
Sacks by-Yards	11-55	6-40
Misc Yards	0	0
Touchdowns scored	21	19
Field goals - attempts	6-10	8-9
On-Side kicks	0-3	0-0
Red-zone scores	(17-23) 74%	(19-20) 95%
Red-zone touchdowns	(13-23) 57%	(14-20) 70%
PAT-attempts	(18-18) 100%	(16-18) 89%
2-point conversion-attempts	(0-3) 0%	(0-1) 0%
Attendance	97650	96678
Games / Avg per game	3/32550	2/48339
Neutral site games	-	0/0

# Score by Periods

Team	1st	2nd	3rd	4th	ОТ	тот
Georgia Tech	35	58	30	39	0	162
Opponents	26	23	58	47	0	154





# Rushing

Player	gp	att	gain	loss	net	avg	td	lg	avg/g
Jamal Haynes	5	65	390	14	376	5.8	2	67	75.2
Trey Cooley	5	41	216	5	211	5.1	3	23	42.2
Haynes King	5	41	218	42	176	4.3	1	35	35.2
Dontae Smith	4	12	51	1	50	4.2	0	14	12.5
Evan Dickens	4	8	35	3	32	4.0	0	19	8.0
Zach Pyron	1	1	4	0	4	4.0	0	4	4.0
Christian Leary	5	1	0	3	-3	-3.0	0	0	-0.6
Team	5	2	0	9	-9	-4.5	0	0	-1.8
Total	5	171	914	77	837	4.9	6	67	167.4
Opponents	5	210	1218	97	1121	5.3	12	74	224.2

# **Punt Returns**

Player	no.	yds	avg	td	lg
Dominick Blaylock	6	66	11.0	0	20
Rodney Shelley	1	18	18.0	0	18
Total	7	84	12.0	0	20
Opponents	4	18	4.5	0	15

## Interceptions

Player	no.	yds	avg	td	lg
Jaylon King	2	16	8.0	0	11
Kenan Johnson	1	21	21.0	0	21
Kyle Kennard	1	12	12.0	0	12
Clayton Powell-Lee	1	0	0.0	0	0
Total	5	49	9.8	0	21
Opponents	5	57	11.4	1	45

# Passing

Player	gp	effic	comp-att-int	pct	yds	td	lg	avg/g
Haynes King	5	164.3	107-166-4	64.5	1480	15	55	296.0
Zach Pyron	1	53.6	3-5-1	60.0	20	0	20	20.0
Avery Boyd	5	0.0	0-1-0	0.0	0	0	0	0.0
Total	5	160.2	110-172-5	64.0	1500	15	55	300.0
Opponents	5	129.0	75-132-5	56.8	1018	6	68	203.6

### **Kick Returns**

Player	no.	yds	avg	td	lg
Christian Leary	11	239	21.7	0	43
Jamal Haynes	2	47	23.5	0	31
Total	13	286	22.0	0	43
Opponents	5	114	22.8	0	26

# Receiving

Player	gp	no.	yds	avg	td	lg	avg/g
Malik Rutherford	5	22	257	11.7	1	55	51.4
Eric Singleton, Jr.	5	18	335	18.6	5	53	67.0
Dominick Blaylock	4	13	194	14.9	1	31	48.5
Christian Leary	5	12	143	11.9	1	25	28.6
Jamal Haynes	5	12	112	9.3	0	46	22.4
Trey Cooley	5	9	69	7.7	1	55	13.8
Chase Lane	2	6	105	17.5	1	48	52.5
Dylan Leonard	5	4	52	13.0	0	23	10.4
Abdul Janneh	4	4	96	24.0	2	33	24.0
Brett Seither	5	3	26	8.7	2	16	5.2
Luke Benson	5	2	45	22.5	0	38	9.0
Dontae Smith	4	2	16	8.0	0	15	4.0
Avery Boyd	5	2	45	22.5	1	31	9.0
Evan Dickens	4	1	5	5.0	0	5	1.3
Total	5	110	1500	13.6	15	55	300.0
Opponents	5	75	1018	13.6	6	68	203.6

# **Fumble Returns**

Player	no.	yds	avg	td	lg
Zeek Biggers	1	6	6.0	0	6
Kyle Kennard	1	0	0.0	0	0
Chad Alexander	1	0	0.0	0	0
Total	3	6	2.0	0	6
Opponents	3	0	0.0	0	0





# 2023-24 Georgia Tech Football **Individual Statistics** All games

<u> </u>					•					Disver		mlaye	<b>r</b> uch	-			a val
				PAT			L			Player	g	piays	rush	pas	5	total	avg/g
Player	td	fg	kick	rush	rcv	pass	dxp	saf	pts	Haynes King	5	207	176	148	0	1656	331.2
Eric Singleton, Jr.	5	-	-	-	-	-	-	-	30	Jamal Haynes	5	65	376	0		376	75.2
Aidan Birr	-	6-7	10-10	-	-	-	-	-	28	Trey Cooley	5	41	211	0		211	42.2
Trey Cooley	4	-	-	-	-	-	-	-	24	Dontae Smith	4	12	50	0		50	12.5
Brett Seither	2	-	-	-	-	-	-	-	12	Evan Dickens	4	8	32	0		32	8.0
Abdul Janneh	2	-	-	-	-	-	-	-	12	Zach Pyron	1	6	4	20		24	24.0
Jamal Haynes	2	-	-	-	-	-	-	-	12	Christian Leary	5	1	-3	0		-3	-0.6
Gavin Stewart	-	0-3	8-8	-	-	-	-	-	8	Team	5	0	-9	0		.9	-1.8
Chase Lane	1	-	-	-	-	-	-	-	6	Total	5	343	837	150	0	2337	467.4
Dominick Blaylock	1	-	-	-	-	-	-	-	6	Opponents	5	342	1121	101	8 2	2139	427.8
Avery Boyd	1	-	-	-	-	-	-	-	6								
Haynes King	1	-	-	-	-	-	-	-	6	Punting							
Christian Leary	1	-	-	-	-	-	-	-	6	Player	nc	o. yds	avg	lg t	b f	c i20	50+ bl
Malik Rutherford	1	-	-	-	-	-	-	-	6	David Shanahan	11	L 459	41.7	60	1 5	5 4	3 0
Total	21	6-10	18-18	0	0	0	0	0	162	Joshua Taylor	1	40	40.0	40	0 0	0 (	0 0
Opponents	19	8-9	16-18	0	0	0	0	0	154	Total	12	2 499	41.6	60	1 5	54	3 0
•••						-				Opponents	1	6 631	39.4	49	16	52	0 0

# **Field Goals**

Player	fg	pct.	01-19	20-29	30-39	40-49	50-99	lg	blk
Aidan Birr	6-7	85.7	0-0	3-3	1-1	2-3	0-0	48	1
Gavin Stewart	0-3	0.0	0-0	0-0	0-1	0-1	0-1	0	0
Opponents	8-9	88.9	0-0	2-2	3-3	3-3	0-1	47	1

# Kickoffs

Player	no.	yds	avg	tb	ob	retn	net	ydln
Gavin Stewart	29	1871	64.5	24	0			
Total	29	1871	64.5	24	0	5	40.2	24

# **FG Sequence**

Team Name	Georgia Tech	Opponents
Louisville	54,33	(33),(30),(22),(38)
South Carolina St.	47,(30),(42)	
Ole Miss	43,(22)	(47),(45),55
Wake Forest	(25),(48),(27)	(25)
Bowling Green		(40)

Numbers in (parentheses) indicate field goal was made





# All Purpose

Player	g	rush	rcv	pr	kr	ir	total	avg/g
Jamal Haynes	5	376	112	0	47	0	535	107.0
Christian Leary	5	-3	143	0	239	0	379	75.8
Eric Singleton, Jr.	5	0	335	0	0	0	335	67.0
Trey Cooley	5	211	69	0	0	0	280	56.0
Dominick Blaylock	4	0	194	66	0	0	260	65.0
Malik Rutherford	5	0	257	0	0	0	257	51.4
Haynes King	5	176	0	0	0	0	176	35.2
Chase Lane	2	0	105	0	0	0	105	52.5
Abdul Janneh	4	0	96	0	0	0	96	24.0
Dontae Smith	4	50	16	0	0	0	66	16.5
Dylan Leonard	5	0	52	0	0	0	52	10.4
Luke Benson	5	0	45	0	0	0	45	9.0
Avery Boyd	5	0	45	0	0	0	45	9.0
Evan Dickens	4	32	5	0	0	0	37	9.3
Brett Seither	5	0	26	0	0	0	26	5.2
Kenan Johnson	5	0	0	0	0	21	21	4.2
Rodney Shelley	5	0	0	18	0	0	18	3.6
Jaylon King	5	0	0	0	0	16	16	3.2
Kyle Kennard	5	0	0	0	0	12	12	2.4
Zach Pyron	1	4	0	0	0	0	4	4.0
Team	5	-9	0	0	0	0	-9	-1.8
Total	5	837	1500	84	286	49	2756	551.2
Opponents	5	1121	1018	18	114	57	2328	465.6





# **Team Defense**

				Та	ckles		Sacks	Pass	defen	se	Fumbl	es	blk	d
##	Player	gp	ua	a	tot	tfl/yds	no-yds	int-yds	brup	qbh	fr-yds	ff	kick	saf
9	Kyle Kennard	5	15	14	29	5.5-21	4-17	1-12			1-0	2		
1	LaMiles Brooks	5	12	11	23				2					
5	Clayton Powell-Lee	5	10	13	23			1-0	1					
14	Jaylon King	5	13	9	22			2-16	3				1	
7	Trenilyas Tatum	5	6	15	21				1	1				
8	Makius Scott	5	8	11	19	0.5-2			1					
16	KJ Wallace	5	12	7	19	1-5	1-5		4			1		
44	Kyle Efford	5	7	12	19					1				
97	Eddie Kelly	5	6	13	19	2.5-8	1.5-6							
13	Paul Moala	5	9	8	17	4-14	1-8		2	2				
88	Zeek Biggers	5	4	12	16	2.5-9	1-6		2		1-6		1	
10	Kenan Johnson	5	12	4	16			1-21	1	1		1		
0	Myles Sims	5	7	7	14				1					
4	Braelen Oliver	4	3	10	13	1-1								
11	Kevin Harris	5	6	6	12	2-12	1-8			1				<u> </u>
99	D'Quan Douse	5	2	10	12	1-1								
55	Horace Lockett	3		10	10	1.5-3								<u> </u>
18	Ahmari Harvey	4	7	2	9				1					
3	Andre White Jr.	3	2	7	9	1.5-5	1.5-5					1		
27	Josh Robinson	5	2	4	6	0.5-1								
43	Noah Collins	3	1	4	5									•
95	Jason Moore	5	2	2	4	0.5-1				1				
21	Omar Daniels	5	3		3	1-2			1					
25	Taye Seymore	3	1	1	2									
15	Sirad Bryant	4	1	1	2									
9	Avery Boyd	5	1	1	2									
2	Kenyatta Watson	4	1		1									
75	Jakiah Leftwich	5	1		1									
6	Etinosa Reuben	5		1	1									<u> </u>
45	Ashton Heflin	1	1		1									
27	Chad Alexander	3		1	1						1-0			
	Totals	5	155	196	351	25-85	11-55	5-49	20	7	3-6	5	2	0
	Opponents	5	195	144	339	27-92	6-40	5-57	14	13	3-0	2	1	0





# 2023-24 Georgia Tech Football Passing Game-by-Game All games

#5 Zach Pyron	Comp	Att	Int	Pct	Yards	TD	Long	Sacked	Effic.
South Carolina St.	3	5	1	60.0	20	0	20	0-0	53.6
Totals	3	5	1	60.0	20	0	20	0-0	53.6
#0. Average Devid	<b>C</b>	A LL	Int	D-t	Varala	TD	Lena	Called	FfC -
#9 Avery Boyd	Comp	Att	Int	Pct	Yards	TD	Long	Sacked	Effic.
Ole Miss	0	1	0	0.0	0	0	0	0-0	0.0
Totals	0	1	0	0.0	0	0	0	0-0	0.0
								1	
#10 Haynes King	Comp	Att	Int	Pct	Yards	TD	Long	Sacked	Effic.
Louisville	19	32	1	59.4	313	3	55	1-10	166.2
South Carolina St.	21	29	0	72.4	290	4	55	0-0	201.9
Ole Miss	28	41	0	68.3	307	2	51	2-5	147.3
Wake Forest	16	27	1	59.3	222	2	38	0-0	145.4
Bowling Green	23	37	2	62.2	348	4	53	3-25	166.0
Totals	107	166	4	64.5	1480	15	55	6-40	164.3





# Rushing

Player	No-Yds/TD	LOU	SCSt	ОМ	WF	BGSU
Jamal Haynes	65-376/2	11-51/0	9-113/1	19-72/0	18-95/1	8-45/0
Trey Cooley	41-211/3	9-52/2	10-93/1	13-51/0	7-12/0	2-3/0
Haynes King	41-176/1	10-53/0	1-0/0	14-42/1	6-53/0	10-28/0
Dontae Smith	12-50/0	7-18/0	5-32/0	DNP	-	-
Evan Dickens	8-32/0	1-1/0	6-29/0	1-2/0	DNP	-
Zach Pyron	1-4/0	DNP	1-4/0	DNP	DNP	DNP
Christian Leary	13/0	-	13/0	-	-	-

# Receiving

Player	No-Yds/TD	LOU	SCSt	ОМ	WF	BGSU
Malik Rutherford	22-257/1	5-85/0	5-60/0	4-34/0	2-11/0	6-67/1
Eric Singleton, Jr.	18-335/5	2-34/1	3-69/1	5-97/1	4-50/1	4-85/1
Dominick Blaylock	13-194/1	-	4-46/1	2-17/0	DNP	7-131/0
Christian Leary	12-143/1	2-27/0	3-27/0	5-64/0	1-14/0	1-11/1
Jamal Haynes	12-112/0	4-56/0	2-2/0	3-28/0	2-13/0	1-13/0
Trey Cooley	9-69/1	-	2-61/1	4-5/0	2-8/0	15/0
Chase Lane	6-105/1	3-69/1	3-36/0	DNP	DNP	DNP
Abdul Janneh	4-96/2	1-33/0	-	DNP	2-47/1	1-16/1
Dylan Leonard	4-52/0	-	-	2-27/0	1-10/0	1-15/0
Brett Seither	3-26/2	1-2/1	1-8/1	1-16/0	-	-
Avery Boyd	2-45/1	-	-	1-14/1	1-31/0	-
Luke Benson	2-45/0	1-7/0	-	-	1-38/0	-
Dontae Smith	2-16/0	-	1-1/0	DNP	-	1-15/0
Evan Dickens	1-5/0	-	-	1-5/0	DNP	-





# **Total Tackles**

Player	S-A	Total	LOU	SCSt	ОМ	WF	BGSU
Kyle Kennard	15-14	29	5-3	3-2	1-2	4-4	2-3
LaMiles Brooks	12-11	23	0-1	0-3	4-5	1-0	7-2
Clayton Powell-Lee	10-13	23	3-2	0-1	1-3	4-4	2-3
Jaylon King	13-9	22	7-1	1-2	0-3	4-1	1-2
Trenilyas Tatum	6-15	21	2-6	1-1	1-2	1-3	1-3
KJ Wallace	12-7	19	3-1	1-0	2-4	4-1	2-1
Makius Scott	8-11	19	3-0	0-1	2-3	3-4	0-3
Kyle Efford	7-12	19	1-0	3-4	2-3	0-1	1-4
Eddie Kelly	6-13	19	1-0	2-7	1-0	0-3	2-3
Paul Moala	9-8	17	2-1	2-1	1-3	1-0	3-3
Kenan Johnson	12-4	16	3-0	1-0	1-2	4-2	3-0
Zeek Biggers	4-12	16	1-0	1-2	-	0-9	2-1
Myles Sims	7-7	14	-	0-1	0-2	6-4	1-0
Braelen Oliver	3-10	13	DNP	3-2	0-2	0-3	0-3
Kevin Harris	6-6	12	2-2	1-0	0-1	0-2	3-1
D'Quan Douse	2-10	12	-	0-3	1-7	-	1-0
Horace Lockett	0-10	10	DNP	0-2	DNP	0-6	0-2
Ahmari Harvey	7-2	9	2-1	1-0	2-0	DNP	2-1
Andre White Jr.	2-7	9	DNP	0-2	DNP	1-3	1-2
Josh Robinson	2-4	6	1-1	1-1	-	0-1	0-1
Noah Collins	1-4	5	0-1	1-3	DNP	-	DNP
Jason Moore	2-2	4	1-0	0-1	-	1-1	-
Omar Daniels	3-0	3	1-0	-	-	-	2-0
Avery Boyd	1-1	2	-	-	-	1-0	0-1
Sirad Bryant	1-1	2	-	1-1	-	-	DNP
Taye Seymore	1-1	2	DNP	0-1	DNP	1-0	-
Kenyatta Watson	1-0	1	1-0	-	DNP	-	-
Ashton Heflin	1-0	1	DNP	DNP	1-0	DNP	DNP
Jakiah Leftwich	1-0	1	1-0	-	-	-	-
Etinosa Reuben	0-1	1	-	0-1	-	-	-
Chad Alexander	0-1	1	DNP	DNP	-	-	0-1





# 2023-24 Georgia Tech Football Team Game-by-Game All games

			Rushi	ng		F	Receiv	ing		Pas	ssing			Kio	k Retu	rns	Pur	nt Re	turns	tot
Date	Opponent	no.	yds	td	lg	no.	yds	td	lg	cmp-att-int	yds	td	lg	no.	yds to	l Ig	no.	yds	td Ig	off
09/01/2023	Louisville	38	175	2	23	19	313	3	55	19-32-1	313	3	55	2	35 C	18	3	24	0 11	488
09/09/2023	South Carolina St.	33	268	2	67	24	310	4	55	24-34-1	310	4	55	2	55 C	31	4	60	0 20	578
09/16/2023	at Ole Miss	47	167	1	15	28	307	2	51	28-42-0	307	2	51	1	16 C	16	0	0	0 0	474
09/23/2023	at Wake Forest	32	158	1	35	16	222	2	38	16-27-1	222	2	38	2	38 0	22	0	0	0 0	380
09/30/2023	Bowling Green	21	69	0	19	23	348	4	53	23-37-2	348	4	53	6	142 C	43	0	0	0 0	417
Georgia Te	ch	171	837	6	67	110	1500	15	55	110-172-5	1500	15	55	13	286 0	43	7	84	0 20	2337
Opponents	5	210	1121	12	74	75	1018	6	68	75-132-5	1018	6	68	5	114 0	26	4	18	0 15	2139

# **Georgia Tech Averages**

Gam	nes	Avg/ rush	Avg/ catch	Pass effic	KR avg	PR avg	All purpose avg/game	Total offense avg/game
	5	4.9	13.6	160.2	22.0	12.0	551.2	467.4

			Та	ackles	5	Sacks	Fu	mble	Pass	Defe	nse	blkd	PAT a	ttemp	ts	off	•
Date	Opponent	ua	a	total	tfl-yds	no-yds	ff	fr-yds	int-yds	qbh	brup	kick	kick	rush r	·cν	saf t/o	pts
09/01/2023	Louisville	40	20	60	0.0-0	0-0	1	0-0	1-0	2	4	0	4-4	0	0	0 0	34
09/09/2023	South Carolina St.	23	42	65	4.0-8	0-0	1	1-0	1-12	0	2	1	6-6	0	0	0 14	48
09/16/2023	at Ole Miss	20	42	62	3.0-4	1-1	0	0-0	0-0	2	5	1	2-2	0	0	0 0	23
09/23/2023	at Wake Forest	36	52	88	10.0-42	8-36	3	2-6	3-37	1	5	0	3-3	0	0	0 10	30
09/30/2023	Bowling Green	36	40	76	8.0-31	2-18	0	0-0	0-0	2	4	0	3-3	0	0	0 0	27
Georgia Te	ch	155	196	351	25.0-85	11-55	5	3-6	5-49	7	20	2	18-18	0	0	0 24	162
Opponents		195	144	339	27.0-92	6-40	2	3-0	5-57	13	14	1	16-18	0	0	0 17	154

					Punt	ing					Field	d Goa	ls		Kic	koffs		
Date	Opponent	no.	yds	avg	long	blkd	tb	fc	50+	i20	md-att	long	blkd	no.	yds	avg	tb	ob
09/01/2023	Louisville	4	172	43.0	50	0	0	2	1	3	0-2	0	0	5	321	64.2	4	0
09/09/2023	South Carolina St.	0	0	0.0	0	0	0	0	0	0	2-3	42	0	9	585	65.0	9	0
09/16/2023	at Ole Miss	2	78	39.0	40	0	0	0	0	0	1-2	22	1	4	254	63.5	2	0
09/23/2023	at Wake Forest	3	131	43.7	51	0	1	2	1	0	3-3	48	0	7	451	64.4	5	0
09/30/2023	Bowling Green	3	118	39.3	60	0	0	1	1	1	0-0	0	0	4	260	65.0	4	0
Georgia Te	ch	12	499	41.6	60	0	1	5	3	4	6-10	48	1	29	1871	64.5	24	0
Opponents		16	631	39.4	49	0	1	6	0	2	8-9	47	1	32	1982	61.9	14	1





# 2023-24 Georgia Tech Football Opponents Game-by-Game All games

			Rushi	ng		F	Receiv	ing		Pas	ssing			Kic	k Retu	rns	Pu	nt Retu	Irns	tot
Date	Opponent	no.	yds	td	lg	no.	yds	td	lg	cmp-att-int	yds	td	lg	no.	yds to	l Ig	no.	yds td	lg	off
09/01/2023	Louisville	34	227	1	74	18	247	3	40	18-31-1	247	3	40	1	23 0	23	2	60	8	474
09/09/2023	South Carolina St.	42	196	2	47	10	95	0	25	10-19-1	95	0	25	0	0 0	0	0	0 0	0	291
09/16/2023	at Ole Miss	37	299	5	68	10	251	1	68	10-19-0	251	1	68	2	47 C	26	0	0 0	0	550
09/23/2023	at Wake Forest	52	224	1	29	16	162	1	20	16-30-3	162	1	20	2	44 C	23	1	-3 0	0	386
09/30/2023	Bowling Green	45	175	3	32	21	263	1	50	21-33-0	263	1	50	0	0 0	0	1	15 0	15	438
Opponents	6	210	1121	12	74	75	1018	6	68	75-132-5	1018	6	68	5	114 0	26	4	18 0	15	2139
Georgia Te	ch	171	837	6	67	110	1500	15	55	110-172-5	1500	15	55	13	286 0	43	7	84 0	20	2337

# **Opponents Averages**

Games	Avg/ rush	Avg/ catch	Pass effic	KR avg	PR avg	All purpose avg/game	Total offense avg/game
5	5.3	13.6	129.0	22.8	4.5	465.6	427.8

			Ta	ackles	5	Sacks	Fι	mble	Pass	Defe	nse	blkd	PAT a	ttemp	ts		off	
Date	Opponent	ua	а	total	tfl-yds	no-yds	ff	fr-yds	int-yds	qbh	brup	kick	kick	rush I	rcv	saf	t/o	pts
09/01/2023	Louisville	53	6	59	2.0-11	1-10	1	1-0	11	3	2	0	3-3	0	0	0	3	39
09/09/2023	South Carolina St.	39	26	65	7.0-13	0-0	0	1-0	1-0	0	4	0	1-2	0	0	0	0	13
09/16/2023	at Ole Miss	41	56	97	7.0-24	2-5	1	0-0	0-0	7	4	1	6-6	0	0	0	0	48
09/23/2023	at Wake Forest	30	36	66	5.0-10	0-0	0	0-0	1-13	2	2	0	1-2	0	0	0	0	16
09/30/2023	Bowling Green	32	20	52	6.0-34	3-25	0	1-0	2-45	1	2	0	5-5	0	0	0	14	38
Opponents		195	144	339	27.0-92	6-40	2	3-0	5-57	13	14	1	16-18	0	0	0	17	154
Georgia Te	ch	155	196	351	25.0-85	11-55	5	3-6	5-49	7	20	2	18-18	0	0	0	24	162

					Punt	ing					Field	d Goa	ls		Kic	koffs		
Date	Opponent	no.	yds	avg	long	blkd	tb	fc	50+	i20	md-att	long	blkd	no.	yds	avg	tb	ob
09/01/2023	Louisville	4	185	46.3	48	0	0	1	0	0	4-4	38	0	9	573	63.7	4	0
09/09/2023	South Carolina St.	6	215	35.8	44	0	0	1	0	0	0-0	0	0	3	158	52.7	1	0
09/16/2023	at Ole Miss	1	41	41.0	41	0	0	1	0	0	2-3	47	1	9	563	62.6	6	1
09/23/2023	at Wake Forest	2	64	32.0	48	0	0	1	0	1	1-1	25	0	4	259	64.8	2	0
09/30/2023	Bowling Green	3	126	42.0	49	0	1	2	0	1	1-1	40	0	7	429	61.3	1	0
Opponents		16	631	39.4	49	0	1	6	0	2	8-9	47	1	32	1982	61.9	14	1
Georgia Te	ch	12	499	41.6	60	0	1	5	3	4	6-10	48	1	29	1871	64.5	24	0





# 2023-24 Georgia Tech Football Team Game-by-Game Comparison All games

			First Do	wns			Rushin	g		Passing		Tota	Offense	Return	Turn-
Opponent	Score	Total	Rush	Pass	Pen	Νι	umber-Y	ards	Comp-Att	Int	Yards	Play	vs-Yards	Yards	Overs
Louisville	34-39	23/2	1 11/11	10/9	2/1	38	-175 / 34	1-227	19-32-1 / 18	3-31-1	313 / 247	70-48	8 / 65-474	59 / 28	2/1
South Carolina St.	48-13	28/14	4 14/7	12/6	2/1	33	-268 / 42	2-196	24-34-1/10	)-19-1	310 / 95	67-57	8 / 61-291	127/0	2/2
Ole Miss	23-48	26/19	9 10/11	16/8	0/0	47	-167 / 37	7-299	28-42-0 / 10	)-19-0	307 / 251	89-47	4 / 56-550	16/47	0/0
Wake Forest	30-16	13/29	9 4/17	9/8	0/4	32	-158 / 52	2-224	16-27-1/16	5-30-3	222 / 162	59-38	0 / 82-386	81/54	1/5
Bowling Green	27-38	27/20	5 6/11	18/11	3/4	2	1-69 / 45-	-175	23-37-2 / 21	L-33-0	348 / 263	58-41	7 / 78-438	142 / 60	3/0
Totals	162-154	117 / 1	09 45 / 57	65 / 42	7 / 10	171-	837 / 21	0-1121	110-172-5 / 7	5-132-5 1	1500 / 1018	343-233	7 / 342-2139	425 / 189	8/8
	3rd [	Down	4th Dow	1 T	ime of		TOP	Avg	Avg	Avg	Punti	ing	Penal	ties	
Opponents	Conve	ersion	Conversio	n Po	ssessio	on	Margin	Yds/Rus	sh Yds/Pass	Yds/Play	Numbe	r-Avg	Number-	Yards	Sacks

Opponents	Conversion	Conversion	Possession	Margin	Yds/Rush	Yds/Pass	Yds/Play	Number-Avg	Number-Yards	Sacks
Louisville	6-13 / 1-11	0-1/1-1	30:06 / 29:54	00:12	4.6 / 6.7	9.8 / 8.0	7.0 / 7.3	4-43.0 / 4-46.3	2-20.0 / 7-59.0	0/1
South Carolina St.	6-10 / 7-15	1-1/0-1	28:27 / 31:33	-03:06	8.1/4.7	9.1 / 5.0	8.6 / 4.8	0-0.0 / 6-35.8	3-45.0 / 7-29.0	0/0
Ole Miss	11-20 / 5-10	2-5 / 1-2	39:17 / 20:43	18:34	3.6 / 8.1	7.3 / 13.2	5.3 / 9.8	2-39.0 / 1-41.0	0-0.0 / 5-40.0	1/2
Wake Forest	7-15 / 7-14	0-1/1-3	28:01 / 31:59	-03:58	4.9 / 4.3	8.2 / 5.4	6.4 / 4.7	3-43.7 / 2-32.0	14-142.0 / 2-15.0	8/0
Bowling Green	2-8 / 10-17	1-3 / 1-2	17:15 / 42:45	-25:30	3.3 / 3.9	9.4 / 8.0	7.2 / 5.6	3-39.3 / 3-42.0	6-46.0 / 10-113.0	2/3
Totals	32-66 / 30-67	4-11 / 4-9	143:06 / 156:54	-13:48	4.9 / 5.3	8.7 / 7.7	6.8 / 6.3	12-41.6 / 16-39.4	25-253.0 / 31-256.0	11/6

Note: Game totals are displayed in the format TEAM/OPPONENT for each category





# **3rd-Down Conversions**

Date	Opponent		Score	Over	rall	1st	Qtr	2nd	Qtr	3rd	Qtr	4th	Qtr	Over	time
09/01/2023	Louisville	L	34-39	6-13	46.2	1-4	25.0	2-2	100.0	0-2	0.0	3-5	60.0	0-0	0.0
09/09/2023	South Carolina St.	W	48-13	6-10	60.0	3-3	100.0	2-3	66.7	0-2	0.0	1-2	50.0	0-0	0.0
09/16/2023	at Ole Miss	L	23-48	11-20	55.0	4-5	80.0	2-4	50.0	4-6	66.7	1-5	20.0	0-0	0.0
09/23/2023	at Wake Forest	W	30-16	7-15	46.7	2-3	66.7	2-5	40.0	2-3	66.7	1-4	25.0	0-0	0.0
09/30/2023	Bowling Green	L	27-38	2-8	25.0	0-1	0.0	1-4	25.0	0-2	0.0	1-1	100.0	0-0	0.0
	Georgia Tech			32-66	48.5	10-16	62.5	9-18	50.0	6-15	40.0	7-17	41.2	0-0	0.0
	Opponents			30-67	44.8	7-18	38.9	8-21	38.1	8-13	61.5	7-15	46.7	0-0	0.0

# **4th-Down Conversions**

Date	Opponent		Score	Ove	erall	1st	Qtr	2nc	d Qtr	3rc	d Qtr	4th	Qtr	Over	time
09/01/2023	Louisville	L	34-39	0-1	0.0	0-0	0.0	0-0	0.0	0-0	0.0	0-1	0.0	0-0	0.0
09/09/2023	South Carolina St.	W	48-13	1-1	100.0	0-0	0.0	0-0	0.0	1-1	100.0	0-0	0.0	0-0	0.0
09/16/2023	at Ole Miss	L	23-48	2-5	40.0	0-0	0.0	0-1	0.0	0-1	0.0	2-3	66.7	0-0	0.0
09/23/2023	at Wake Forest	W	30-16	0-1	0.0	0-0	0.0	0-0	0.0	0-0	0.0	0-1	0.0	0-0	0.0
09/30/2023	Bowling Green	L	27-38	1-3	33.3	0-0	0.0	0-1	0.0	1-2	50.0	0-0	0.0	0-0	0.0
	Georgia Tech			4-11	36.4	0-0	0.0	0-2	0.0	2-4	50.0	2-5	40.0	0-0	0.0
	Opponents			4-9	44.4	1-2	50.0	2-3	66.7	1-2	50.0	0-2	0.0	0-0	0.0

# **Time of Possession**

Date	Opponent		Score	Overall	1st Qtr	2nd Qtr	3rd Qtr	4th Qtr	Overtime
09/01/2023	Louisville	L	34-39	30:06	06:36	08:56	03:31	11:03	00:00
09/09/2023	South Carolina St.	W	48-13	28:27	04:06	10:40	05:31	08:10	00:00
09/16/2023	at Ole Miss	L	23-48	39:17	06:21	13:59	08:56	10:01	00:00
09/23/2023	at Wake Forest	W	30-16	28:01	03:42	10:02	04:01	10:16	00:00
09/30/2023	Bowling Green	L	27-38	17:15	03:45	03:51	06:02	03:37	00:00
	Georgia Tech		Total	143:06	24:30	47:28	28:01	43:07	00:00
			Avg.	28:37	04:54	09:30	05:36	08:37	00:00
	Opponents		Total	156:54	41:14	36:48	39:52	39:00	00:00
			Avg.	31:23	08:15	07:22	07:58	07:48	00:00





# Georgia Tech Inside Opponent Red-Zone

				Times	Times	Total		Rush	Pass	FGs	F	ailed t	:0 S(	core in	side	RZ
Date	Opponent		Score	In RZ	Scored	Pts	TDs	TDs	TDs	Made	FGA	Down	Int	Fumb	Half	Game
09/01/2023	Louisville	L	34-39	5	3	20	3	1	2	0	1	0	0	1	0	0
09/09/2023	South Carolina St.	W	48-13	6	5	31	4	2	2	1	1	0	0	1	0	0
09/16/2023	at Ole Miss	L	23-48	5	4	23	3	1	2	1	1	1	0	0	0	0
09/23/2023	at Wake Forest	W	30-16	2	2	6	0	0	0	2	2	0	0	0	0	0
09/30/2023	Bowling Green	L	27-38	5	3	20	3	0	3	0	0	1	1	0	0	0
	Totals 17 of 23 (	73.	9%)	23	17	100	13	4	9	4	5	2	1	2	0	0

# **Opponents Inside Georgia Tech Red-Zone**

				Times	Times	Total		Rush	Pass	FGs	Fa	ailed t	0 S	core in	iside	RZ
Date	Opponent		Score	In RZ	Scored	Pts	TDs	TDs	TDs	Made	FGA	Down	Int	Fumb	Half	Game
09/01/2023	Louisville	L	34-39	6	6	29	3	0	3	3	3	0	0	0	0	0
09/09/2023	South Carolina St.	W	48-13	2	2	13	2	2	0	0	0	0	0	0	0	0
09/16/2023	Ole Miss	L	23-48	4	3	21	3	3	0	0	0	1	0	0	0	0
09/23/2023	Wake Forest	W	30-16	3	3	16	2	1	1	1	1	0	0	0	0	0
09/30/2023	Bowling Green	L	27-38	5	5	31	4	3	1	1	1	0	0	0	0	0
	Totals 19 of 20 (	95.	0%)	20	19	110	14	9	5	5	5	1	0	0	0	0





# Georgia Tech - Individual Game Highs

	1	
RUSHES		Jamal Haynes at Ole Miss (09/16/2023)
YARDS RUSHING		Jamal Haynes vs South Carolina St. (09/09/2023)
TD RUSHES	2	Trey Cooley vs Louisville (09/01/2023)
LONG RUSH	67	Jamal Haynes vs South Carolina St. (09/09/2023)
PASS ATTEMPTS	41	Haynes King at Ole Miss (09/16/2023)
PASS COMPLETIONS	28	Haynes King at Ole Miss (09/16/2023)
YARDS PASSING	348	Haynes King vs Bowling Green (09/30/2023)
TD PASSES	4	Haynes King vs Bowling Green (09/30/2023)
	4	Haynes King vs South Carolina St. (09/09/2023)
LONG PASS	55	Haynes King vs South Carolina St. (09/09/2023)
	55	Haynes King vs Louisville (09/01/2023)
RECEPTIONS	7	Dominick Blaylock vs Bowling Green (09/30/2023)
YARDS RECEIVING	131	
TD RECEPTIONS	1	Malik Rutherford vs Bowling Green (09/30/2023)
	1	Christian Leary vs Bowling Green (09/30/2023)
	1	Abdul Janneh vs Bowling Green (09/30/2023)
	1	Eric Singleton, Jr. vs Bowling Green (09/30/2023)
	1	Eric Singleton, Jr. at Wake Forest (09/23/2023)
	1	Abdul Janneh at Wake Forest (09/23/2023)
	1	Avery Boyd at Ole Miss (09/16/2023)
	1	Eric Singleton, Jr. at Ole Miss (09/16/2023)
	1	Brett Seither vs South Carolina St. (09/09/2023)
	1	Dominick Blaylock vs South Carolina St. (09/09/2023)
	1	Trey Cooley vs South Carolina St. (09/09/2023)
	1	Eric Singleton, Jr. vs South Carolina St. (09/09/2023)
	1	Brett Seither vs Louisville (09/01/2023)
	1	Chase Lane vs Louisville (09/01/2023)
	1	Eric Singleton, Jr. vs Louisville (09/01/2023)
LONG RECEPTION		Trey Cooley vs South Carolina St. (09/09/2023)
	55	Malik Rutherford vs Louisville (09/01/2023)
PUNTS	4	David Shanahan vs Louisville (09/01/2023)
PUNTING AVG	43.7	David Shanahan at Wake Forest (09/23/2023)
LONG PUNT	60	David Shanahan vs Bowling Green (09/30/2023)
PUNTS INSIDE 20	3	David Shanahan vs Louisville (09/01/2023)
LONG PUNT RETURN	20	Dominick Blaylock vs South Carolina St. (09/09/2023)
LONG KICKOFF RETURN	43	Christian Leary vs Bowling Green (09/30/2023)
TACKLES	10	Myles Sims at Wake Forest (09/23/2023)
SACKS	4	Kyle Kennard at Wake Forest (09/23/2023)
TACKLES FOR LOSS	4	Kyle Kennard at Wake Forest (09/23/2023)
<u> </u>		





# **Georgia Tech - Game Highs**

RUSHES	47	at Ole Miss (09/16/2023)
YARDS RUSHING	268	South Carolina St. (09/09/2023)
YARDS PER RUSH	8.1	South Carolina St. (09/09/2023)
TD RUSHES	2	South Carolina St. (09/09/2023)
	2	Louisville (09/01/2023)
PASS ATTEMPTS	42	at Ole Miss (09/16/2023)
PASS COMPLETIONS	28	at Ole Miss (09/16/2023)
YARDS PASSING	348	Bowling Green (09/30/2023)
YARDS PER PASS	9.8	Louisville (09/01/2023)
TD PASSES	4	Bowling Green (09/30/2023)
	4	South Carolina St. (09/09/2023)
TOTAL PLAYS	89	at Ole Miss (09/16/2023)
TOTAL OFFENSE	578	South Carolina St. (09/09/2023)
YARDS PER PLAY	8.6	South Carolina St. (09/09/2023)
POINTS	48	South Carolina St. (09/09/2023)
SACKS BY	8	at Wake Forest (09/23/2023)
FIRST DOWNS	28	South Carolina St. (09/09/2023)
PENALTIES	14	at Wake Forest (09/23/2023)
PENALTY YARDS	142	at Wake Forest (09/23/2023)
TURNOVERS	3	Bowling Green (09/30/2023)
PUNTS	4	Louisville (09/01/2023)
PUNTING AVG	43.7	at Wake Forest (09/23/2023)
LONG PUNT	60	Bowling Green (09/30/2023)
PUNTS INSIDE 20	3	Louisville (09/01/2023)
LONG PUNT RETURN	20	South Carolina St. (09/09/2023)

