



Game 1 Friday, Sept. 1, 2023 7:30 p.m. | ESPN **Mercedes-Benz Stadium** Atlanta, Ga.

SERIES HISTORY

Overall: GT leads 2-0 In Atlanta: 0-1 Neutral Site: 0-0 Last Meeting: Oct. 9, 2020 | GT 46-27 Jeff Brohm vs. GT: First Meeting Brent Key vs. Louisville: First Meeting

TELEVISION: ESPN

Play-by-Play: Anish Shroff Analyst: Andre Ware Reporter: Paul Carcaterra

RADIO: Louisville Radio Network

Play-by-Play: Paul Rogers Anályst: Cráig Swabek Reporter: Jody Demling ius: XM Radio:

ONLINE: GoCards.com

GoCards.com offers the most complete and comprehensive postgame coverage of the Cardinals. Visit for game recaps, video high-lights, press conferences, stats, photos and more.

SOCIAL MEDIA: #gocards

Instagram/Twitter: @UofLFootball Facebook: www.facebook.com/LouisvilleFB



Inside the Series

Overall: 0-2 In Louisville: 0-1 In Atlanta: 0-1 Current Streak: L2 Longest Streak: N/A Most UL Points: 31 (2018) Most GT Points: 66 (2018) 3 Pts or Less: 0-0 7 Pts or Less: 0-0 Biggest Win: N/A

Game 1

LOUISVILLE (0-0, 0-0 ACC) VS, GEORGIA TECH (0-0, 0-0) Friday, Sept. 1, 2023 • 7:30 p.m. • Atlanta, Ga. • Mercedes-Benz (71,000) • ESPN

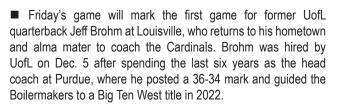


CARDINALS Record: 0-0, 0-0 ACC Head Coach: Jeff Brohm Record at Louisville: 0-0 (1st season) Career Record: 66-44 (10th season)

YELLOW JACKETS Record: 0-0, 0-0 ACC Head Coach: Brent Key Record at Georgia Tech: 4-4 (1st season) Career Record: 4-4 (1st season)

Opening Kick

The University of Louisville begins its 128th season of varsity football when it opens Atlantic Coast Conference action when it travels to Atlanta to face Georgia Tech in the Aflac Kickoff Classic on Friday, at 7:30 p.m. ET at Mercedes-Benz Stadium. The game will be televised by ESPN with Anish Shroff, Andre Ware and Paul Carcaterra announcing.





Jeff Brohm returns to his alma mater to lead the Cardinals in 2023. Brohm was a quarterback for the Cardinals from 1989-93.

■ Louisville is 56-42-6 all-time in season openers but have dropped four of its last five on the road, including a 31-7 on the

road at Syracuse in last season's ACC opener. The Cardinals last victory in a season opener came in 2020 in a 35-21 win at home against Western Kentucky.

Friday's contest will mark the 1,051st game in Louisville history. The Cards are 540-493-17 alltime and are 15-15-1 all-time in neutral-site contests, including a 2-3 mark in September. Overall, the Cardinals are 144-106-6 during the month of September.

Louisville is set to begin its 10th season in the ACC since joining the league in 2014. Louisville is 4-5 in ACC conference openers and are 29-29 all-time in league openers. The Cards have dropped four of their last five league opening games after a 31-7 loss at Syracuse. Their last win was a 31-23 victory at Florida State in 2021.

Head coach Jeff Brohm is set to begin his 10th season as a head coach, posting a 66-44 overall mark. The Louisville native is 5-4 all-time in season openers, recording a 3-0 record as the head coach at Western Kentucky and a 2-4 ledger during his time at Purdue. Brohm has won two of his last three opening games after defeating Oregon State in 2021 and falling to Penn State in 2022. Brohm's teams have averaged 32.7 points per game in season openers and have scored over 30 points in five games. This is the second time his teams have opened at a neutral site - the first coming in 2017 when his Purdue team lost to Louisville 35-27 at Lucas Oil Field.

GEORGIA

TECH Sept. 1 7:30 p.m. ET ESPN

MURRAY STATE Sept. 7 7:30 p.m. ET ACC Net



Noon ET

Big Ten

COLLEGE Sept. 23 TBA TBA

NC STATE NOTRE Sept. 29 DAME тва TBA

Oct. 7

TBA

тва

N

2023 Schedule

DUKE Oct. 28

VIRGINIA TECH Nov. 4 TBA TBA

VIRGINIA

KENTUCKY Nov. 26

TBA

TBA

PITT Oct. 14 тва TBA

TBA TBA

Nov. 9 7:30 p.m. ET ESPN

ΜΙΑΜΙ Nov. 19 тва TBA

	_ouisville Football Gai	ne 1: (Georgia	i Tech					
#	Player	Pos	Ht	Wt	CI	Hometown/H.S./Previous School	No.	Name	Pos.
33	Agyen, Mario	RB	5-7	190	R-Jr.	Bronx N.Y. / Northern Highlands	0	Chris Bell	WR
24	Alderman, Jaylin	LB	6-1	230	R-So.	Valdosta, Ga. / Valdosta	1	Jamari Thrash	WR
2	Allen, Brady	QB	6-5	215	R-Fr.	Fort Branch, Ind./ Gibson Southern/Purdue	2	Jarvis Brownlee	DB
5	Bailey, Harrison	QB	6-5	225	R-So.	Marietta, Ga. /Marietta / UNLV	3	Quincy Riley	DB
	Bell, Chris	WR	6-2	225	So.	Yazoo City, Miss. / Greenville Christian	3	Kevin Coleman	WR
6	Bell, Darrian	LB	6-0	235	Jr.	Danville, Ky. / Danville	4	Maurice Turner	RB
-	Black, Joshua	OL	6-2	280	R-Jr.	Stone Mountain, Ga. / Stephenson	4	Aaron Williams	DB
2	Brown, Keith	LB	6-1	235	Jr.	Lebanon, Ore. / Lebanon		Josh Minkins	DB
2		RB	5-9	205	Fr.	Atlanta, Ga. / South Atlanta	6	Evan Conley	QB
	Brown, Keyjuan								
6	Brown, Renato	OL	6-4	315	R-Jr.	West Palm Beach, Fla. / Palm Beach Central	6	Stanquan Clark	LB
4	Brown, Selah	DL	6-2	285	R-Fr.	Louisville, Ky. / Male	7	Jimmy Calloway	WR
20	Brown, Victoine	DL	6-4	250	R-So.	Loganville, Ga. / Grayson	9	Ahmari Huggins-Bruce	WR
)	Brownlee, Jr., Jarvis	DB	6-0	190	Jr.	Miami Gardens, Fla. / Carol City	9	Ashton Gillotte	DL
6	Burgess, Luke	OL	6-8	300	Fr.	New Palestine, Ind. / New Palestine	10	Ben Perry	DB
7	Calloway, Jimmy	WR	6-0	190	R-So.	Morrow, Ga. / Morrow	10	Pierce Clarkson	QB
8	Capers, T.J.	LB	6-2	230	Fr.	Miami, Fla. / Columbus	11	Jamari Johnson	TE
)2	Carter, Micah	DL	6-5	265	Fr.	Louisville, Ky. / St. Xavier	- 11	Cam'Ron Kelly	DB
6			6-2		Fr.		12	Brady Allen	QB
	Cheirs, Destin	DB		185		Madisonville, Ky. / North Hopkins			
6	Churchill, Jatavian	WR	5-10	185	Jr.	Springfield, Ky. / Washington County	12	Popeye Williams	DL
58	Clark, Jeff	DL	6-0	280	R-Jr.	Powder Springs, Ga. /McEachern/ Georgia State	13	Jack Plummer	QB
ò	Clark, Stanquan	LB	6-2	225	Fr.	Miami, Fla. / Miami Central	14	Sam Vaulton	QB
0	Clarkson, Pierce	QB	6-1	190	Fr.	Bellflower, Calif. / St. John Bosco	14	Stephon Herron	DL
2	Clements, Saadig	DL	6-5	265	Fr.	Henderson, Ky. / Henderson	15	Kameron Wilson	DL
5	Coleman, Kevin	WR	5-11	180	So.	St. Louis, Mo. / St. Mary's /Jackson State	15	Harrison Bailey	QB
, 51	Collins, Austin	OL	6-3	290	R-So.	Perrysburg, Ohio / Perrysburg	$-\frac{10}{17}$	Jackson Hamilton	LB
))		QB	6-2	210	Sr.		$-\frac{17}{17}$		
	Conley, Evan					Marietta, Ga. / Kell		Travis Egan	QB
2	Craig, Ryheem	DL	6-3	235	R-So.	Taylorsville, N.C. / Alexander Central	18	T.J. Capers	LB
78	Crocker, Joe	OL	6-7	310	Fr.	Nashville, Tenn. / Franklin Academy	18	Sam Young	QB
3	Dawson, Jared	DL	6-2	305	R-So.	Collierville, Tenn. / Collierville	18	Gilbert Frierson	LB
9	Domann, Brock	QB	6-2	225	Sr.	Colorado Springs, Colo. / Independence CC	18	Jadon Thompson	WR
36	Downing, Elijah	WR	6-5	200	R-So.	Louisville, Ky. / Ballard	19	Brock Domann	QB
29	Duck, Storm	СВ	6-1	200		Boiling Springs, N.C. / Boiling Springs / North Carolina	19	Marquis Groves-Killebre	
0	Edwards, Derrick	DB	5-11	180	R-So.	Miami, Fla. / Palmetto	20	Victoine Brown	DL
7	Egan, Travis	QB	6-2	200	Fr.	Louisville, Ky. / Bullitt East	- <u>20</u> 21	D'Angelo Hutchinson	DB
67	Flores, John Paul	OL	6-4	305	R-Sr.	Arlington, Texas / All Saints/Virginia	22	Keith Brown	LB
8	Fowles, William	WR	6-3	205	Fr.	Hialeah, Fla. / Dade Christian	22	Keyjuan Brown	RB
28	Franklin, Trey	DB	5-10	180	R-Jr.	Warner Robins, Ga. / Iowa Western CC	23	Isaac Guerendo	RB
8	Frierson, Gilbert	LB	6-1	215	R-Sr.	Coconut Grove, Fla. / Coral Gables/Miami	24	Jaylin Alderman	LB
4	Gatewood, Joey	TE	6-3	230	R-Sr.	Jacksonville, Fla. /Bartram / UCF	25	Jawhar Jordan	RB
)	Gillotte, Ashton	DL	6-3	270	Jr.	Boca Raton, Fla. / Boca Raton	26	M.J. Griffin	DB
6	Glover-Tyson, James	DL	6-5	360	Fr.	Louisville, Ky. / DeSales	26	T.J. Martin	RB
	Gonzalez, Michael	OL	6-4	305	Jr.		27	Devin Neal	DB
8	,					Indian Trail, N.C. / Sun Valley			
8	Green, Adonijah	DL	6-6	225	Fr.	Ellenwood, Ga. / Cedar Grove	28	Trey Franklin	DB
26	Griffin, M.J.	DB	6-1	210	R-Jr.	Ypsilanti, Mich. / Temple	29	Storm Duck	DB
9	Groves-Killebrew, Marquis	DB	6-0	180	R-Fr.	Kennesaw, Ga. / North Cobb	29	Nathan Salz	WR
3	Guerendo, Isaac	RB	6-1	225	R-Jr.	Clayton, Ind. / Avon/Wisconsin	29	Jeremy Hamilton	DB
9	Gueye, Makhete	OL	6-7	300	R-Fr.	Bradenton, Fla. / Venice Senior	30	Derrick Edwards	DB
7	Hamilton, Jackson	LB	6-0	220	R-So.	Woodstock, Ga. / Blessed Trinity Catholic	31	Marcus Washington	DG
7	Hamilton, Jeremy	DB	6-1	190	R-Fr.	Georgetown, Ky. / Scott County	32	Ryheem Craig	DL
4	Herron, Stephen	DL	6-4	240	R-Sr.	Louisville, Ky. / Trinity	33	Mario Agyen	RB
1	Hicks, Cataurus	WR	5-10	170	Fr.	Miami, Fla. / Miami Central	33	Jadon Minkins	DB
3	Hodges, Brady	P	6-1	200	Jr.	Knoxville, Tenn. / Farragut	34	TJ Quinn	LB
3	Houston, Allan	WR	6-1	190	R-Sr.	Greenwich, Conn./Rye Country Day/ Brown	35	Antonio Watts	DB
1	Hudson, Bryan	OL	6-4	305	Sr.	Georgetown, Ky. / Scott County /Virginia Tech	36	Destin Cheirs	DB
	Huggins-Bruce, Ahmari	WR	5-11	170	Jr.	Dillon, S.C. / Dillon	36	Jatavian Churchill	WR
9	Hughes, Kris	DB	5-11	190	Fr.	Morganfield, Ky. / Union County	37	Jeremy Hamilton	DB
4	Hussung, Cole	K	5-10	190	So.	Floyds Knobs, Ind. / Floyd Central	38	Kevin Longstreet	DB
1	Hutchinson, D'Angelo	DB	6-3	195	So.	St. Petersburg, Fla. / Northeast	<u>39</u>	Daniel Martens	DB
1	Johnson, Jamari	TE	6-5	260	Fr.	Inglewood, Calif. / Inglewood	39	Carter Schwartz	P
5	Jordan, Jawhar	RB	5-10	180	R-Jr.	Chandler, Ariz. / Hamilton/Syracuse	40	Brock Travelstead	K
8	Keller, Nick	Κ	6-1	185	R-Fr.	Hebron, Ky. / Conner	41	Ramon Puryear	DL
1	Kelly, Cam'Ron	DB	6-2	210	R-Sr.	Chesapeake, Va. / Oscar Smith/ North Carolina	42	Josh Lifson	ΤE
11				475	-	Columbus Ind / Cormol	10	L L D :	
47	King, Jaedon	DB	6-0	175	Fr.	Columbus, Ind. / Carmel	43	Jack Reiger	LB

023	Louisville Football C	Same 1: 0	Georgia	a Tech					
85	Kurisky, Nate	TE	6-3	230	R-Fr.	Washington, D.C. / Gonzaga	45	Duane Martin	TE
12	Lifson, Josh	TE	6-3	235	R-Sr.	Louisville, Ky. / Kentucky Country Day	46	Darrian Bell	LB
90	Lole, Jermayne	DL	6-3	320		ong Beach, Calif. / Long Beach Poly/Arizona State	47	Jaedon King	WR
88	Longstreet, Kevin	DB	5-10	170	Fr.	Inglewood, Calif. / Inglewood	48	Shai Kochav	LS
7	Lumia, Vincent	OL	6-3	290	Sr.	Riviera Beach, Fla. / Suncoast / Duquesne	48	Dakadrien Sanders	DB
9	Martens, Daniel	DB	5-11	185	So.	Franklin, Wisc. / Franklin	49	Kris Hughes	DB
-5	Martin, Duane	TE	6-2	260	Jr.	Laurens, S.C. / Laurens District 55	51	Austin Collins	OL
32	McClain, Jahlil	WR	5-10	180	Fr.	Bellflower, Calif. / St. John Bosco/Penn State	52	Saadiq Clements	DL
)7	McGraw, Rodney	DL	6-6	260	So.	Chicago, III. / Elkhart	53	Lance Robinson	OL
4	Miller, Eric	OL	6-7	305	R-Sr.	Mason, Ohio / William Mason / Purdue	54	Jaxon Panariello	LB
3	Minkins, Jaden	DB	5-11	165	Fr.	Louisville, Ky. / Ballard	55	Willie Tyler	OL
	Minkins, Josh	DB	6-2	195	Jr.	Louisville, Ky. / Ballard	56	Renato Brown	OL
0	Moorman, Kaden	RB	5-11	205	Fr.	Frankfort, Ky. Franklin County	58	Jeff Clark	DL
7	Neal, Devin	DB	6-0	205	Jr.	Lexington, Ky. / Douglass/Baylor	59	Michael Powell	OL
4	Panariello, Jaxon	LB	6-2	220	Fr.	Louisville, Ky. / St. Xavier	60	Sam Secrest	OL
0	Perry, Benjamin	DB	6-3	205	R-So.	Country Club Hills, III. / Hillcrest	61	Bryan Hudson	OL
3	Plummer, Jack	QB	6-5	215	Sr.	Gilbert, Ariz. / Gilbert	64	Travis Taylor	OL
9	Powell, Mike	OL	6-2	285	R-Fr.	Louisville, Ky. / DeSales	65	Izaiah Reed	OL
1	Puryear, Ramon	DL	6-3	260	R-Jr.	Louisville, Ky. / Eastern	66	James Glover-Tyson	OL
4	Quinn, TJ	LB	6-0	230	R-So.	Valdosta, Ga. / Lowndes	67	John Paul Flores	OL
9	Reale, Gage	TE	6-2	230	So.	Charlotte, N.C. / Charlotte Christian	68	Michael Gonzalez	OL
5	Reed, Izaiah	OL	6-5	295	R-Fr.	Jackson, Tenn. / North Side	70	Trevonte Sylvester	OL
3	Reiger, Jack	LB	6-1	225	R-Sr.	Hoffman Estates, III. / J.B. Conant	71	Joshua Black	OL
5	Reiger, Mason	DL	6-4	250	Jr.	Hoffman Estates, III. / Conant	72	Emmanual Sowders	OL
-	Riley, Quincy	DB	6-0	185	R-Jr.	Columbia, S.C. / A.C. Flora/Middle Tennessee	73	Madden Sanker	OL
3	Robinson, Lance	OL	6-4	295	Jr.	Camilla, Ga. / Mitchell County / Houston	74	Eric Miller	OL
9	Salz, Nathan	WR	6-0	165	Fr.	Fulshear, Texas / Katy Jordan	76	Luke Burgess	OL
3	Sanker, Madden	OL	6-4	310	Fr.	Douglasville, Ga. / South Paulding	77	Vincent Lumia	OL
8	Saunders, Dakadrien	DB	5-10	185	So.	Eminence, Ky. / Eminence	78	Joe Crocker	OL
9	Schwartz, Carter	P	6-2	215	Fr.	Louisville, Ky. / Trinity	79	Makhete Gueye	OL
0	Secrest, Sam	OL	6-6	305	R-Fr.	Indianapolis, Ind. / Roncalli	81	Cataurus Hicks	WR
6	Sorenson, R.J.	DL	6-3	260	R-So.	West Palm Beach, Fla. /St. Thomas Aquinas	82	Jahlil McClain	WR
2	Sowders, Emmanual	OL	6-4	290	Gr.	Louisville, Ky. / Jeffersontown	83	Allan Houston	WR
4	Spencer, William	DL	6-5	315	Fr.	New Albany, Ind. / New Albany	84	Joey Gatewood	TE
0	Sylvester, Trevonte	OL	6-5	290	R-So.	Breaux Bridge, La./ Breaux Bridge / Houston	85	Nate Kurisky	TE
4	Taylor, Travis	OL	6-3	285	Jr.	Houston, Texas / St. Thomas	86	Elijah Downing	WR
9	Tell, Dezmond	DL	6-1	290	Jr.	Stockbridge, Ga. / Dutchtown	88	William Fowles	WR
3 1	Thomas, Tawfiq	DL	6-4	310	So.	Tampa, Fla. / Gaither	89	Gage Reale	TE
8	Thompson, Jadon	WR	6-2	185	Jr.	Chicago, III. / Naperville, III./Cincinnati	90	Jermayne Lole	DT
0	Thrash, Jamari	WR	6-1	180	R-Jr.	LaGrange, Ga. / Troup County/Georgia State	<u>90</u> 91	Tawfig Thomas	DL
0	Travelstead, Brock	K	6-1	205	Jr.	Acworth, Ga. / North Paulding	92	Micah Carter	DL
2		LS	6-1	205	Fr.				P
	Travelstead, Hayden			320	R-Sr.	Acworth, Ga. / North Paulding	93 93	Brady Hodges	
5 0	Tyler, Willie Turner, Maurice	OL	6-6			Racine, Wisc. / Racine Lutheran / Rutgers		Jared Dawson	DL
	-	RB	5-10	185	So.	Nicholls, Ga. / Coffee	94	William Spencer	DL
4	Vaulton, Sam	QB	6-3	215	R-Fr.	Knoxville, Tenn. / Santa Monica	94	Cole Hussung	K
51	Washington, Marcus	DB	6-1	185	R-Fr.	Grovetown, Ga. / Grovetown / Georgia	95	Mason Reiger	DL
5	Watts, Antonio	LB	6-2	225	R-Fr.	Columbus, Ga. / Carver	96	R.J. Sorenson	DL
<u> </u>	Williams, Aaron	CB	6-2	185	Fr.	Corona, Calif. / St. John Bosco	97	Rodney McGraw	DL
2	Williams, Popeye	DL	6-3	245	So.	Westfield, Ind. / Westfield	98	Adonijah Green	DL
5	Wilson, Kameron	DL	6-2	220	R-So.	McDonough, Ga. / Mount Zion	98	Nick Keller	K
18	Young, Sam	QB	6-3	195	R-Fr.	LaGrange, Ky. / Oldham County	99	Dezmond Tell	DL

LOUISVILLE STRATEGIC COMMUNICATIONS OFFICE





Stephen Williams Secondary Contact stephen@gocards.com

HEAD COACH JEFF BROHM

Alma Mater: Louisville '94 Career Record: 66-44 Louisville Record: 0-0 Regular Season ACC Record: 0-0

ASSISTANT COACHES

Brian Brohm — Offensive Coordinator Ron English — Defensive Coordinator Mark Hagen — Co-Defensive Coordin Chris Barclay — Running Backs Steve Ellis — Cornerbacks Mark Ivey — Linebackers Karl Maslowski — Special Teams/Assi Garrick McGee — Wide Receivers Richard Owens — Offensive Line Ryan Wallace — Tight Ends Chip Long — Quality Control Adam Mueller — Quality Control Brandon Sharp — Quality Control Brian Reader — Quality Control Brian Reader — Quality Control Dale Williams — Quality Control Domenic Reno — Strength and Condi Greg Brohm — Chief of Staff Shawn Love — Athletic Training Ed Connell — Equipment Manager Pete Nochta — Recruiting John Herron — Recruiting	/Seconda ator/DL
Pete Nochta — Recruiting John Herron — Recruiting Trent Mossbrucker — Recruiting	

TEAM HISTORY

First Year: 1912 All-Time Record: 540-493-17 All-Time ACC Record:37-37 All-Time Bowl Record:12-12-1

STADIUM INFORMATION

Name: L&N Stadium Capacity: 60,800 Surface: FieldTurf First Year: 1998 Record: 113-45 Largest Crowd: 58,187 vs. Notre Dame, 2019


UNIVERSITY INFORMATION

Location: Louisville, Ky. Founded: 1798 Enrollment: 23,000+ Colors: Red & Black President: Dr. Kim Schatzel Athletics Director: Josh Heird Conference: Atlantic Coast Conference

Key Storylines

■ After being led the last four seasons by Scott Satterfield and his 25-24 mark, Jeff Brohm takes over the reins of the Louisville program. Brohm brings an impressive 66-44 lifetime record to the Cards after three seasons (30-10) at Western Kentucky and six years at Purdue (36-34), which included a Big Ten West title last season. Brohm, who played for the Cards from 1989-93, has won at least eight games five times and captured double-digit win totals on a pair of occasions.

■ Brohm is set to begin his 10th season as a head coach and owns a winning record in season openers. The Louisville native owns a 5-4 mark in season openers, going 3-0 at Western Kentucky and 2-4 at Purdue. This will be the first neutral site opener for Brohm since Purdue dropped a 35-28 decision to Louisville in 2017.



■ One of the top returning cornerbacks in the country, **Jarvis Brownlee** is one of four starters back in the secondary joining **Josh Minkins**, and **Quincy Riley**. Brownlee registered a pair of interceptions, while Riley led the squad with three interceptions, returning one for a touchdown against Wake Forest. **M.J. Griffin** was lost for the season with a lower leg injury in the fall.

■ The Cardinals will have a new quarterback to open the season for the first time since the 2019 season. Malik Cunningham was a four-year starter for the Cardinals but Jack Plummer, a starter at California last season, will take over the reins this season. Plummer threw for 3,095 yards and 21 touchdowns in his lone season with the Golden Bears. Prior to that, he played in 21 games with 13 starts over the final three seasons of his four campaigns at Purdue with head coach Jeff Brohm and completed 319-of-492 passes (64.8%) for 3,405yards with 26 touchdowns and 10 interceptions for a 136.35 quarterback rating.

A Look at the Opponent

■ Brent Key begins his first full season at the helm of the Yellow Jackets after taking over for the final eight games of the season. Key's charges went 4-4 over that span, including a 2-1 mark against nationally ranked opponents.

■ Defensive back LaMiles Brooks, place kicker Gavin Stewart and linebacker Trenilyas Tatum are the top returners for the Yellow Jackets. Brooks was honored as a Phil Steele second-team preseason all-ACC honoree, Stewart received third-team recognition and Tatum is on the fourth team. Brooks led Georgia Tech with three interceptions and seven pass breakups and also ranked fourth on the squad with 52 tackles in his first season as a starter in 2022. He enters the 2023 campaign as college football's No. 5-ranked safety, according to Pro Football Focus.

Also a rising junior, Stewart was one of the nation's most consistent kickers after taking over the Yellow Jackets' place-kicking duties five games into last season. He made his first 12 field goal attempts of the season, becoming the first Yellow Jacket in 40 years to make even 10-straight field

goals to start a season. He finished the season 12-of-13 and his .923 field goal percentage ranked 10th nationally.

■ Tatum is expected to play a big role for the Yellow Jackets in 2023 following the graduation of a pair of all-conference honorees at linebacker in Ayinde Eley and Charlie Thomas (now members of the National Football League's Carolina Panthers and Cleveland Browns, respectively). Tatum racked up 31 tackles, 2.5 tackles for loss, a sack and a

NEUTRAL SITE OPENERS						
Year	Teams	Result	Score			
2016	1- Louisville vs. #6 Auburn	L	24-31			
2017	2-Louisville vs. Purdue	W	35-28			
2018	3-Louisville vs. #1 Alabama	L	14-51			
2021	1-Louisville vs. Mississippi	L	24-43			
2 - Ind	2021 1-Louisville vs. Mississippi L 24-43 1 - Mercedes-Benz Stadium - Atlanta, Ga. 2 - Indianapolis, Ind Lucas Oil Stadium 3 - Orlando, Fla Camping World Stadium					

forced fumble in a reserve role last season and has 43 stops in 23 career games.

2022 TEAM STATS COMPARISON

	LOU	OPP
Points/Game	26.9	17.2
Points Allowed/Game	19.2	28.4
1st Downs/Game	20.3	21.5
1st Downs Allowed/Game	e 18.4	19.0
Rush Yards/Game	201.0	132.7
Rush Yards Allowed/Gam	ie 134.0	188.6
Pass Yards/Game	205.5	192.2
Pass Yards Allowed/Gam	e 197.0	212.4
Total Offense/Game	406.5	324.8
Total Defense/Game	331.0	401.0
INT Thrown/INT Made	12/15	9/11
Turnover Margin	+7	+11
Sacks By/Allowed/Game	3.//2.1	2.3/3.33rd
Down Off./Def.	38%/33%	31%/39%
Red Zone Off./Def.	96.7/85.1	71.0/80.0
Kickoff Return Average	24.7	21.0
Punt Return Average	5.0	9.3
Penalties/Yards Per Gam	e 6.8/65.6	5.8/51/9
Field Goals	20-22	18-24

2022 NCAA STATS COMPARISON

	LOU	OPP
Points/Game	74th	83rd
Points Allowed/Game	73rd	124th
First Downs/Game	67th	110th
First Downs Allowed/Game	36th	85th
Rush Yards/Game	64th	107th
Rush Yards Allowed/Game	23rd	90th
Pass Yards/Game	98th	108th
Pass Yards Allowed/Game	22nd	48th
Total Offense/Game	48th	114th
Total Defense/Game	23rd	84th
Turnover Margin	24th	6th
Sacks/Game	1st	48th
Sacks Allowed/Game	64th	116th
3rd Down Offense	80th	121st
3rd Down Defense	20th	67th
Red Zone Offense	70th	126th
Red Zone Defense	11th	40th
Kickoff Return Average	6th	48th
Punt Return Average	102nd	39th

<u>l'm Neutral</u>

■ The Cardinals will open the regular season in a neutral site contest for only the fifth time in school history — all coming since the 2016 season. Louisville begins the 2023 season when it plays Georgia Tech in the Mercedes Benz Stadium in Atlanta — the conference opener for both schools.

■ Louisville is 1-3 all-time in neutral site games to open the season after a loss to Mississippi in the 2021 opener in the same Mercedes Benz. The Cardinals lone win came in 2017 after a 35-28 victory over Jeff Brohm's Purdue squad at Lucas Oil Stadium in Indianapolis, Ind.

■ This will be the third time the Cardinals have opened the season in Mercedes Benz Stadium. Louisville dropped a 31-24 decision to Auburn in 2015 and the 41-23 loss to the Rebels during the 2021 campaign.

■ Top-ranked Alabama defeated Louisville 51-14 in the 2018 opener at Camping World Stadium in Orlando, Fla.

Degrees in Hand

■ Louisville will enter the 2023 season with 25 student-athletes who are current college graduates, including 11 who earned their undergraduate degrees in Louisville.

■ The list includes: Jawhar Jordan (Criminal Justice), Jermayne Lole (Sociology), Brock Travelstead (Sports Administration), Evan Conley (Marketing), Brock Domann (Sports Administration), Storm Duck (Exercise and Sport Science), John Paul Flores

COACHES ALL-	TIME I	N 1ST	SEASON
Name	Year	Reco	rd Bowl
Lester Larson	1912	3-1	
Bruce Baker	1914	1-4	
Will Duffy	1915	1-5-1	
Bill Duncan	1921	2-2-1	
Fred Enke	1923	5-3	
Tom King	1925	8-0	
Jack McGrath	1931	0-8	
C.V. Money	1932	0-9	
Ben Cregor	1933	1-7	
Laurie Apitz	1936	4-4	
Frank Camp	1946	6-2	
Lee Corso	1969	5-4-1	
T.W. Alley	1973	5-6	
Vince Gibson	1975	2-9	
Bob Weber	1980	5-6	
Howard Schnelleberger	1985	2-9	
Ron Cooper	1995	7-4	
John L Smith	1998	7-5	Motor City
Bobby Petrino	2003	9-4	GMAC
Steve Kragthorpe	2007	6-6	
Charlie Strong	2010	7-6	Beef O'Brady's
Bobby Petrino	2014	9-4	Belk
Scott Satterfield	2019	8-5	Music City

(Religion), Gilbert Frierson (Sociology), Isaac Guerendo (Finance), Stephen Herron (American Studies), Bryan Hudson (Finance), Cam Kelly (Psychology), Josh Lifson (Business Administration), Jack Plummer (Management), Ramon Puryear, Jack Reiger, Emannual Sowders, Harrison Bailey (Urban Studies), Jeff Clark (Interdisciplinary Studies), Joey Gatewood (General Studies), Nick Lopez (Political Economics), Allan Houston (Entrepreneurship & Organizational Studies), Vincent Lumia (Liberal Arts), Eric Miller (Management) and Wile Tyler.

Home Winning Streak

■ First-year Louisville head coach Jeff Brohm inherits a five-game home winning streak to open his UofL coaching career. Brohm's team has won five consecutive home games dating back to last season after losing the home opener against Florida State. After dropping a four-point decision to the Seminoles, the went on to win the next five games at L&N Stadium.

■ Louisville's five-game home winning streak is the ninth-longest home winning streak in the nation. Alabama has won 20 consecutive home contests, while Georgia is second with 18 and Michigan is third with 15-straight wins. Utah is fourth after they have won 14 straight an Tennesse is fifth with nine-straight home victories.

Former Cardinals on Staff

■ First-year Louisville head coach Jeff Brohm has placed an emphasis on making alumni feel welcome around the program, and turned to several former Cardinals to fill his first staff at Louisville. Brohm has added four former players to his staff this season. Offensive coordinator/ quarterback coach Brian Brohm, offensive line coach Richard Owens, and quality control specialists Brandon Sharp and Mark Sander and chief of staff Greg Brohm are new additions to GoCards.com

2023 HONORS

Ashton Gillotte • Wuerffel Award Trophy Watch List Bryan Hudson •Preseason All-ACC

Preseason All-ACC
 Outland Trophy Watch List
 Rimington Award Watch List

Jawhar Jordan
Paul Hornung Award Watch List
Doak Walker Award Watch List

Jack Plummer • Maxwell Award Watch List

Jamari Thrash

Biletnikoff Award Watch List

the coaching staff in 2023.

■ Quarterbacks coach **Brian Brohm** returns to his alma mater where he starred from 2004 to 2007, and he still ranks among the Cardinals' career leaders in passing attempts (second, 1,185), passing yards (second, 10,775), passing efficiency (second, 157.92), completions (third, 780), completion percentage (third, .658), total offense (fourth, 10,819) and touchdown passes (fourth, 71). Brohm guided the 2006 Cardinals to a school best 12-1 record, including a 24-13 victory over Wake Forest in the Orange Bowl, and a No. 6 national ranking in the Associated Press final poll.

■ Offensive line coach **Richard Owens** was a three-starter for the Cardinals from 2000-03, compiling 36 receptions for 371 yards and seven scores. He caught a career best 20 passes for 182 yards and two touchdowns in 2002 and closed his career with 12 receptions for 121 yards and three scores as a senior.

Brandon Sharp, who is working as a quality control coach on defense, was four-year starter for the football team as well. Sharp was awarded the Louisville Defensive Coaches Award (2007), Big East second team All-Conference, Big East Conference Defensive Player of the Week (2006) and University of Louisville Dean's List (2003).

■ Quality control specialist **Mark Sander** played for the Cardinals from 1987-90 and still ranks second on the team in career tackles with 488. A linebacker, Sander registered a season high 167 tackles during the 1988 campaign.

■ Chief of Staff **Greg Brohm** was a four-year letterwinner and a three-year starter at Louisville from 1988 to 1992. He was the starting wide receiver during the Cardinals' 1991 appearance in the Fiesta Bowl, catching passes from his brother, Jeff.

Schedule Notes

■ The Cardinals will once again play one of the more difficult schedules in the country with 11 Power 5 teams on their schedule, joining Colorado, Pitt, Purdue, Utah and West Virginia as the others.

Of the 70 FBS clubs now recognized as Power teams, only eight percent will play all but one of their 2023 regular-season fixtures vs. Power 5 opponents.

The honor roll consists of two clubs apiece from the ACC and Pac-12 and one each from the Big Ten and Big 12. Completely missing is the SEC, which is not represented.

■ For the ACC members mentioned (which play an eight-league game format) it means playing three of their four non-conference games vs. Power 5 foes, while for the Big Ten, Big 12, and Pac-12 honorees (all of which play nine league games), it amounts to playing two of their three nonconference games vs. Power 5 members.

18 Early Enrollees

The Cardinals welcomed 18 scholarship student-athletes who enrolled in classes in January and participated in spring practice.

■ The early January enrollees were: wide receivers Jamari Thrash, Jimmy Calloway, William Fowles, Cataurus Hicks, and Jadon Thompson, linebackers Stanquan Clark, Gilbert Frierson, and Adonijah Green, quarterbacks Pierce Clarkson and Jack Plummer, running back Isaac Guerendo, defensive backs Marquis Groves-Killebrew and Devin Neal, defensive lineman Rodney McGraw, tight end Jamari Johnson and offensive linemen John Paul Flores, Luke Burgess and Madden Sanker.

First-Year HCs at Louisville

■ The 104th season of Louisville football will feature a new look on the sidelines this fall as Jeff Brohm takes over as the 24th head coach in program history. Brohm will be looking to send the Cardinals back to a bowl game for a third-consecutive season in his debut. If history repeats itself, Brohm could be in store for a solid debut season as 10 of the 14 previous head coaches have

	OVERTIME GAM	ES
Date	Opponent	Score
10/7/99	at Army*	52-59 (2 OT)
9/2/00	at Kentucky	40-34 (OT)
9/26/02	Florida State	26-20 (OT)
11/14/02	at Southern Miss.*	20-17 (2 OT)
10/4/03	at South Florida*	28-31 (2 OT)
10/15/05	at West Virginia*	44-46 (3 OT)
11/13/10	South Florida*	21-24 (OT)
10/26/12	Cincinnati*	34-31 (OT)
11/24/12	Connecticut*	20-23 (3 OT)
12/5/13	at Cincinnati*	31-24 (OT)

OVERTIME RECORDS

	VV-L	Pct.
Overall	5-5	.500
Conference	3-5	.375
Regular Season	5-5	.500
Post-Season	0-0	.000
Home	3-2	.600
Away	2-3	.400
Neutral	0-0	.000
1 overtime period	4-1	.800
2 overtime periods	1-2	.333
3 overtime periods	0-2	.000

recorded a winning record in their first year. Louisville has advanced to a bowl game in five of those seasons previously, most recently in the Music City Bowl in 2019 under Scott Satterfield.

■ First-year head coaches have found success in their debut season over the past decade as six of the last seven leaders of the football program have boasted a winning record in their debut season. That list features: Ron Cooper (1995), John L. Smith (1998), Bobby Petrino (2003, 2014), Charlie Strong and Scott Satterfield (2019.).

Brohm is the third head coach all-time to inherit a football program coming off a bowl appearance. He joins the likes of Bobby Petrino, who did it in both 2003 replacing John L. Smith and when he was re-hired in 2014 after Charlie Strong led the Cards to the Russell Athletic Bowl.

UofL Head Coaching Debuts

■ Louisville head coaches have an all-time record of 9-12-2 when making their debut on the UofL sideline. Jeff Brohm will look to become the first coach since 2014 when Bobby Petrino defeated Miami during his second time coaching the Cardinals. Steve Kragthorpe was the last coach to win in his true debut as the Louisville coach.

■ First-year head coaches have found success in their debut season over the past decade as six of the last seven leaders of the football program have boasted a winning record in their debut season. That list features: Ron Cooper (1995), John L. Smith (1998), Bobby Petrino (2003, 2014), Charlie Strong (2010) and Scott Satterfield (2019.).

Returning to Alma Mater

Head coach Jeff Brohm, a 1994 graduate of Louisville, is one of 19 current FBS head coaches to lead his alma mater.

FBS HEAD COACHES AT ALMA MATER
Air Force – Troy Calhoun
App State – Shawn Clark
Arizona State – Kenny Dillingham
Ball State – Mike Neu
Boise State – Andy Avalos
BYU – Kalani Sitake
Fresno State – Jeff Tedford
Georgia – Kirby Smart
Georgia Tech – Brent Key
Hawaii – Timmy Chang
Louisiana – Michael Desormeaux
Louisville – Jeff Brohm
Miami (Fla.) – Mario Cristobal
Michigan – Jim Harbaugh
New Mexico – Danny Gonzales
Northern Illinois – Thomas Hammock
Oklahoma State – Mike Gundy
Oregon State – Jonathan Smith
Vanderbilt – Clark Lea

■ Brohm, a quarterback for the Cards from 1989-93, graduated with a degree in business administration in 1994.

■ A three-year starter, he still ranks among the Cardinals' career leaders in touchdown passes (tied for eighth, 38), total offense (ninth, 5,410), completion percentage (ninth, .562), passing yards (10th, 5,451), and passing efficiency (ninth, 129.97), passing attempts (10th, 715) and completions (10th, 402) through the 2022 season. Brohm was voted the team's Most Valuable Player during both his junior and senior seasons, and his No. 11 became part of the Louisville Ring of Honor in 2006.

Talking Season-Opening League Games

■ The Cardinals are 1-2 in the modern day erawhen opening the year with a league contest. This will be Louisville's third time since joinng the Atlantic Coast Conference that they opened the season with a conference game — defeating Miami 31-13 in 2014 at L&N Stadium and falling 31-7 in last season's opener at Syracuse. Louisville also lost to North Texas in 1963.

■ Head coach Jeff Brohm has opened his season with a league game on four occasions, compiling a 2-2 overall mark. He dropped a 35-31 to Penn State in Purdue's 2022 opener. During the 2020 COVID-19 season, Brohm's team defeated Iowa 24-20. The Boilermakers dropped a 31-27 decision to Northwestern in 2018.

RECORD BREAK		
Category	Overall	ACC
at L&N Stadium	0-0	0-0
in Away Games	0-0	0-0
at Neutral Sites	0-0	0-0
Day Games	0-0	0-0
Night Games	0-0	0-0
vs. Top 25 teams	0-0	0-0
vs. Top 10 teams	0-0	0-0
vs. Top 5 teams	0-0	0-0
TV games	0-0	0-0
on ESPN	0-0	0-0
on ABC	0-0	0-0
on ESPN2	0-0	0-0
on ESPNU	0-0 0-0	0-0 0-0
on ACC Network	0-0	0-0
Scoring first		0-0
Opponents score first	0-0	
Leading at halftime	<u>0-0</u> 0-0	0-0 0-0
Trailing at halftime	0-0	0-0
Tied at halftime	0-0	0-0
Leading after 3rd Q	0-0	0-0
Trailing after 3rd Q	0-0	0-0
Tied after 3rd Q	0-0	0-0
Overtime games Scoring >than 20 pts	0-0	0-0
	0-0	0-0
Scoring 20-29 pts	0-0	0-0
Scoring 30-39 pts Scoring 40-49 pts	0-0	0-0
Scoring 50+ pts	0-0	0-0
Allow > than 20 pts	0-0	0-0
Allow20-29 pts	0-0	0-0
Allow 30-39 pts	0-0	0-0
Allowing 40+ points	0-0	0-0
300-399 yards of offense	0-0	0-0
400-499 yards of offense	0-0	0-0
500-599 yards of offense	0-0	0-0
600+ yards offense	0-0	0-0
Rushing for >than 100 yards	0-0	0-0
Rushing for 150+ yards	0-0	0-0
Passing for less than 300 yards	0-0	0-0
Passing for 300-399 yards	0-0	0-0
Passing for 400-499 yards	0-0	0-0
Passing for 500+ yards	0-0	0-0
Allow > 100 yards rushing	0-0	0-0
Allow 100-199 yards rushing	0-0	0-0
Allow 200+ yds rushing	0-0	0-0
Allow > 200 yards passing	0-0	0-0
Allow 200-299 yards passing	0-0	0-0
Allowing 300-399 yards passing	0-0	0-0
Allow 400+ yards passing	0-0	0-0
Allow > 300 yards offense	0-0	0-0
Allow 300-399 yards offense	0-0	0-0
Allow 400-499 yards of offense	0-0	0-0
Allow 500+ yards of offense	0-0	0-0
Having no turnovers	0-0	0-0
Forcing no turnovers	0-0	0-0
Leading turnover margin	0-0	0-0
Trailing turnover margin	0-0	0-0
Tied in turnover margin	0-0	0-0
Having 0-1 takeaways	0-0	0-0
Having 2 or more takeaways	0-0	0-0
Leading in time of possession	0-0	0-0
When trailing in time of poss.	0-0	0-0

■ While at Western Kentucky, Brohm's squad opened the 2016 with a 46-14 conference win over Rice.

Brohm vs. Top 25; Owns Three Top 5 Victories

Head coach Jeff Brohm is no stranger to coaching in big games, having led his team against Top 25 opponents 22 times and has six contests versus top 5 foes. Brohm's team's have posted a 8-14 mark against teams in the top 25. He has won two of this last three encounters, with his only loss coming to No. 2 Michigan during that time.

■ Brohm has been solid against teams ranked in the top five, posting a 3-4 record with wins over No. 2 Iowa in 2021, No. 3 Michigan State in 2021 and No. 2 Ohio State in 2018.

■ His teams are 4-8 on the road in top 25 contests and 4-6 at home, including a pair of top three wins over Michigan State and Ohio State.

Jordan Ready to Take Over

■ Running back Jawhar Jordan took over as the featured back in 2022 and is ready to be the featured back for the entire season in 2023. Jordan rushed for a career best 815 yards and four touchdowns, besting his previous career high of 105 yards during the 2019 season.

■ Jordan totaled four 100-yard rushing games, all coming in the last five games. Jordan recorded his first 100-yard game

BROHM V	S. TOP 25 OPPOI	NENTS
Oct. 1, 2022	at #21 Minnesota*	20-10
Nov. 12, 2022	at #21 Illinois*	31-24
Dec. 3, 2022	vs. #2 Michigan	22-43
Sept. 18, 2021	at #10 Notre Dame	13-27
Oct. 16, 2021	at #2 lowa*	24-7
Oct. 23, 2021	#25 Wisconsin*	13-30
Nov. 6, 2021	#3 Michigan State*	40-29
Nov. 13, 2021	at #4 Ohio State*	31-59
Nov. 14, 2020	#23 Northwestern*	20-27
Oct. 5, 2019	at #12 Penn State*	7-35
Oct. 19, 2019	at #23 Iowa*	20-26
Nov. 23, 2019	at #12 Wisconsin*	24-45
Sept. 22, 2018	#23 Boston College	30-13
Oct. 20, 2018	#2 Ohio State*	49-20
Nov. 3, 2018	#16 lowa*	38-36
Sept. 2, 2017	vs. #16 Louisville	28-35
Sept. 23, 2017	#8 Michigan*	10-28
Oct. 14, 2017	at #7 Wisconsin*	9-17
Nov. 11, 2017	at #23 Northwestern*	13-23
Sept. 10, 2016	at #1 Alabama	10-38
Oct. 24, 2015	at #5 LSU	20-48
Nov. 28, 2014	at #19 Marshall	67-66 (OT)
* Conference gan	1e	

of his career with 117 yards in a win over James Madison. After being limited to 73 yards against Clemson, Jordan ended the year with three consecutive games over the century mark, rushing for 105 yards against NC State, a career high 145 yards at Kentucky and 115 yards versus Cincinnati in the Fenway Bowl.

UNIFORM WATCH (Since 2014) White-Red-White 14-4 8-5 Black-Black-Black White-White-White 7-4 Red-White-White 5-6 Red-Red-Red 4-4 Red-Black-Red 3-0 White-Red-Red 3-1 Black-Red-Black 3-2 Black-White-Black 3-4 Red-Red-White 3-4 3-5 Black-White-White White-White-Red 3-5 Red-White-Red 2-4

Red-Gray-Gray

Gray-Gray-Gray

Red-Black-Black

Red-White-Black

Red-Red-Black

Special uniforms:	
Military Day jerseys	2-0
Stars-and-Stripes	2-1
Johnny Unitas	1-0
Muhammad Ali	1-1
Hard Knox gold trim	0-2



1-0

0-1

0-1

0-1

0-1

CARDINALS IN THE NFL

Yasir Abdullah, OLB	Jacksonville
Jaire Alexander, CB	Green Bay
Tutu Atwell, WR	Los Angeles Rams
Mekhi Becton, OL	New York Jets
Geron Christian. OL	Miami
Kei'Trel Clark, CB	Arizona
Malik Cunningham, QB	New England
Yaya Diaby, DL	Tampa Bay
Dez Fitzpatrick, WR	Pittsburgh
Tyler Hudson, WR	Los Angeles Rams
Lamar Jackson, QB	Baltimore
DeVante Parker, WR	New England
Sheldon Rankins, DT	Houston
Trevor Reid, OL	Philadelphia

In the final three games, Jordan averaged 7.8 yards a carry and scored three touchdowns, including two against Cincinnati where he was named the Wasabi Fenway Bowl Most Valuable Player.

The native of Long Island, N.Y., recorded 26 runs of 10 or more yards and ranked in the top 35 nationally with 10 rushes for 15 or more yards.

Jordan needs just 91 yards to become the 45th player in school history to rush for more than 1,000 career yards.

Plummer Familiar with the Brohm System

■ Head coach Jeff Brohm needed some familiarity in the quarterback room and went out and landed former Purdue quarterback Jack Plummer. The native of Gilbert, Ariz., played four seasons for Brohm at Purdue, appearing in 21 games with 13 starts over the final three seasons of his four campaigns. He completed 319-of-492 passes (64.8 percent) for 3,405 yards with 26 touchdowns and 10 interceptions for a 136.35 quarterback rating.

■ In 2021, Plummer in nine games including starts in each of the first four and helped his squad post a 3-1 record in those contests as a 2021 junior when he completed 87-of-127 passes (68.5%) for 864 yards with seven touchdowns and no interceptions.

■ The 6-foot-5 signal caller averaged 312.7 passing yards per game as a 2020 sophomore when he played in and started the final three games of the season, while completing 88-of-124 passes (70.9%) for 938 yards with eight touchdowns and two interceptions.

The 2019 season saw him play in seven games with six starts and completed 144-of-241 passes for 1,603 yards with 11 touchdowns and eight interceptions as a 2019 sophomore.

What Louisville Returns on Offense

■ Louisville returns four regular starters on offense and four other players who made at least one start last season. The Cardinals must replace three starting offensive linemen from the 2022 season, two of their leading receivers and their four-year starting quarterback.

Louisville averaged 406.5 yards of offense per game last season, ranking 49th nationally in that category. Louisville ranked 21st nationally in rushing offense at 201.0 yards per game.

Brock Domann made three starts last season after Malik Cunningham was injured, passing for 958 yards and four touchdowns.

■ Up front, **Bryan Hudson** (13) and **Renato Brown** (13) and **Michael Gonzalez** return after combining for 31 starts last season. **Joshua Black** and **Austin Collins** have also started games during the course of their UofL careers.

Ahmari Huggins-Bruce, who was third on the team in receiving last season, is the top returner at the wide receiver spot after catching 31 passes for 365 yards and two touchdowns. Chris Bell and Elijah Downing are the only two other receivers who caught passes last year.

The tight end spot returns Duane Martin and Josh Lifson, who each played all 13 games in 2022.

Season Opener Notables

■ The Cardinals open the 2023 season in Mercedes-Benz Stadium against Georgia Tech, the conference opener for both schools. The game versus the Yellow Jackets will be the first neutral-site conference game in school history.

■ The game will be the 75th league game in ACC history, with the Cards holding steady with an overall record of 37-37 since joining the conference in 2014.

GoCards.com

■ A win over Georgia Tech would move the Cardinals' overall mark in the state of Georgia to 1-3.

Brohm's Immediate Impact

There was no question that the hiring of hometown hero Jeff Brohm would have a considerable impact on the bottom line, but no one thought the impact would reach these heights as the 2023 season begins on Sept. 1.

■ Within the first couple months of his hiring, approximately 4,000 new season tickets were sold to celebrate the hiring of the Louisville native.

■ Football season ticket sales have increased of about 20% over last season, which were a little over 28,000 in 2022. There is hope that the final number of new season ticket holders could be an increase of almost 25 percent before the home opener against Murray State on Sept. 7.

Brohm's hiring has had a huge financial impact on the program with a more than 10 percent increase in ticket revenue and seat donations.

Hudson Named Preseason All-ACC

■ University of Louisville center Bryan Hudson was named to the Preseason All-Atlantic Coast Conference Team.

■ The 2023 Preseason All-ACC Football Team was selected via a vote of a panel of 176 media members who were among those who were credentialed for last week's ACC Football Kickoff in Charlotte, North Carolina.

■ Entering his senior season, Hudson started all 13 games at center a year ago in guiding the UofL offense to an average of 201.0 per game on the ground, which ranked 23rd nationally.

■ A native Georgetown, Ky., Hudson played 852 snaps and recorded the highest performance grade on the offensive line. The former Virginia Tech transfer was previously named a preseason first team All-ACC choice from Phil Steele and was tabbed to the Outland Trophy Watch List.

Cardinals Bolster Wide Receiver Position with Transfers

■ Head coach Jeff Brohm saw that he only had three players returning at the wide receiver position who recorded any receptions a year ago in Ahmari Huggins-Bruce (31-365-2), Chris Bell (7-105-0) and Elijah Downing (1-7-0), and went out and bolstered the position through the transfer portal.

■ Brohm inked transfer Kevin Coleman (Jackson State), Jadon Thompson (Cincinnati), Jamari Thrash (Georgia State), Alan Houston (Brown) and Jimmy Calloway (Tennessee), Four of the five were able to participate in spring practice, while Houston joined the team in the summer.

■ A standout at Jackson State, Coleman caught 32 passes for 475 yards and three scores in his only season. He finished the year with seven receptions for 137 yards and one score versus North Carolina Central.

■ Thompson played three seasons at Cincinnati, finishing with 47

receptions for 659 yards and one touchdown. He joined the Cards after catching 27 passes for 393 yards and one touchdown for the Bearcats in 2022.

■ Thrash earned first team All-Sun Belt honors last season after catching 61 passes for 1,122 yards and seven touchdowns. He set the school for receiving yards in a game when he caught 10 passes for 213 yards versus Charlotte. An All-American, Thrash closed the season with three consecutive 100-yard receiving games.

■ Houston caught 18 passes for 120 yards and one score in 2022, which followed a 20-catch season that resulted in 149 yards during the 2021 campaign.

■ Calloway played three seasons at Tennessee and caught nine passes for 124 yards and one touchdown during his career.

Revamped Offensive Line

■ One area that Jeff Brohm addressed in the offseason was the offensive line. Louisville returned three starters upfront in center Bryan Hudson and offensive tackles Renato Brown and Michael Gonzalez. Hudson and Brown started all 13 games at center and right tackle, respectively, while Gonzalez made five starts — two at left tackle and three at right guard.

Brohm added six transfers in the offseason with the addition of three Power 5 additions in Purdue's Eric Miller, Virginia's John Paul Flores and Rutgers' Willie Tyler.

■ Louisville also signed a pair of transfers from Houston in Lance Robinson and Trevonte Sylvester and Duquesne's Vincent Lumia.

■ The six players combined to make 54 starts last year, with Miller leading the way with 14 and Lumia and Robinson added 11. Tyler made nine starts at Rutgers, while Flores made six starts for the Cavaliers.

Givins, Brohm to Have Jerseys Honored

■ Wide receiver **Ernest Givins** and quarterback **Brian Brohm** will have their jerseys honored at a pair of home games this season. Givins will have his No. 29 jersey honored at the Murray State game on Sept. 7 and Brohm will have his No. 12 jersey remembered against Notre Dame on Oct. 7.

■ Givins lettered for the Cardinals in 1984 and 1985, totaling 67 receptions for 1,266 yards and eight touchdowns. He caught 33 passes for 689 yards and four scores in 1984 and followed it with 34 receptions for 577 yards and scores. A second-round pick of the Houston Oilers in 1986, Givins went on to play nine seasons in the NFL finishing with 571 receptions for 8,215 yards and 37 touchdowns.

■ Brohm is one of the top quarterbacks to ever go under center for the Cardinals. Brohm starred from 2004-07, and still ranks among the Cardinals' career leaders in passing attempts (second, 1,185), passing yards (second, 10,775), passing efficiency (second, 157.92), completions (third, 780), completion percentage (third, .658), total offense (fourth, 10,819) and touchdown passes (fourth, 71). Brohm guided the 2006 Cardinals to a school best 12-1 record, including a 24-13 victory over Wake Forest in the Orange Bowl, and a No. 6 national ranking in the Associated Press final poll. He was named the Orange Bowl Most Valuable Player after completing 24 of 34 passes for 311

yards against the Demon Deacons. His 30 touchdown passes in 2007 are tied for second in school history with 2016 Heisman Trophy winner Lamar Jackson. Brohm set school records with 45 completions and 65 passing attempts against Syracuse on Sept. 22, 2007, while his 555 passing yards against the Orange rank second all-time.

Cards Lose Starting Safety

■ The Cardinals suffered a serious blow to its defense only two weeks into camp when starting safety M.J. Griffin was lost for the year with a lower leg injury.

 Griffin started the last eight games of the season and logged 45 tackles and a pair of interceptions in 13 games. The junior equaled season а high with nine tackles versus Kentucky and also was credited with nine tackles, and 0.5 tackles for loss in the win versus Wake Fores. The former Temple

26 **1**

Fores. The former Temple transfer recorded a 28-yard interception in the win against Pitt.

Gillotte Ready for Third Season

■ The junior season could be one of the biggest for junior Ashton Gillotte. Playing on the edge for the first time in Ron English's defense, Gillotte could be poised for his biggest season yet. In his first two seasons, Gillotte has recorded 43 tackles and 11 sacks in his first 24 games as a defensive lineman. He's also been credited with 16.0 tackles for loss in his first two years.

■ The junior from Boca Raton, Fla., is coming off his best season in 2022 where he recorded a personal best 24 tackles and 7.0 sacks. He posted a career high 2.0 sacks in a season-opening loss to Syracuse

Starting Quarterback Debuts (Since 2000)

and added 4.0 tackles in a win over NC State.

■ His freshman season in 2021 saw him record 8.0 tackles for loss and 4.0 sacks as a true freshman.

A Look at What Louisville Returns on Defense

• On defense, Louisville returns three starters who started every game last season and three other defenders who started at least four or more contests for a unit that allowed Louisville's fewest points per game (19.2) since 2013. The Cardinals must replace five starters lost from last season, three of which earned All-ACC honors, including first team linebacker Yasir Abduallah.

On the defensive line, Ashton Gillotte and Dezmond Tell combined to start 25 games last season. Gillotte recorded 6.0 sacks, while Tell added 27 tackles.

Ramon Puryear, Jared Dawson, Mason Reiger, Tawfiq Thomas and Popeye Williams all saw action on the defensive line last season

Kam Wilson, who is expected to play a larger role in 2023, saw limited action last season.

■ The linebackers are the most inexperienced with only **T.J. Quinn** and **Jack Reiger** seeing significant playing time, but both of those were mainly special team players.

■ The defensive backs have a number of key returnees led by cornerbacks **Quincy Riley** and **Jarvis Brownlee**, who combined for five interceptions a year ago. Riley led the club with three, returning one for a touchdown. Brownlee is the top returning tackler with 66 last season.

■ Josh Minkins started at safety last season and recorded 55 tackles, while M.J. Griffin, who started the last eight games was slated to return, but suffered a season-ending injury in fall camp. Ben Perry and Trey Franklin also saw significant playing time a year ago.

2022 National Sack Leaders

■ For the second time in school history, the Cardinals finished the season as the nation's leader in sacks. It was the first time since 2013 that Louisville led the country in that category when it finished with an average of 3.3 per game.

■ In 2022, Louisville closed the year with an average of 3.85 sacks

-TD

Startin		NUCK	Dendes (Since		
Date	Quarterback	Class	First QB Start Result	C-A-I-Yards-TD	Rush Att-Yards-
Oct. 8, 2022	Brock Domann	Jr.	at Virginia W, 34-17	17-30-2-275-1	9-71-1
Sept. 22, 2018	Malik Cunningham	R-Fr.	at VirginiaL, 3-27	6-9-1-35-0	10-26-0
Sept. 1, 2018	Jawon Pass	Soph.	AlabamaL, 14-51	20-39-2-252-2	8-0-0
Sept. 12, 2015	Lamar Jackson	Fr.	HoustonL, 31-34	17-27-2-168-1	12-53-1
Dec. 30, 2014	Kyle Bolin	R-Fr.	GeorgiaL, 14-37	20-40-2-300-1	5-(-20)-0
Sept. 27, 2014	Reggie Bonnafon	Fr.	Wake Forest W, 20-10	16-32-0-206-0	14-46-0
Sept. 1, 2014	Will Gardner	Soph.	Miami, Fla W, 31-13	20-28-0-206-2	6-(-27)-0
OCT. 1, 2011	Teddy Bridgewater	Fr.	MarshallL, 7-13	20-29-2-221-1	14-16-1
Oct. 31, 2009	Will Stein	R-Fr.	Arkansas State W, 21-13	20-39-1-232-0	6-8-0
Oct. 2, 2009	Adam Froman	Jr.	PittsburghL, 10-25	18-30-0-166-0	16-8-0
Sept. 5, 2009	Justin Burke	Jr.	Indiana State W, 30-10	17-31-2-223-0	0-0-0
Dec. 3, 2005	Hunter Cantwell	R-Fr.	at Connecticut30-20	16-25-1-271-1	6-(-14)-0
Sept. 4, 2005	Brian Brohm	Soph.	at Kentucky31-24	19-27-0-179-0	7-5-2
Aug. 31, 2003	Stefan LeFors	Jr.	at Kentucky40-24	14-23-1-180-1	4-19-0
Sept. 2, 2000	Dave Ragone	Soph.	Kentucky 40-34 (OT)	23-30-0-256-3	15-20-0

ON THIS DATE

SEPT	EMBER 1 (5-3	-1, .61	1)	
Year	Opponent	Site	Result	Score
1984	Murray State	Н	L	23-26
1990	San Jose State	А	Т	10-10
2001	Kentucky	А	W	36-10
2002	Kentucky	Н	L	17-22
2011	Murray State	Н	W	21-9
2013	Ohio	Н	W	49-7
2014	Miami, Fla.	Н	W	31-13
2016	Charlotte	Н	W	70-14
2018	Alabama	Ν	L	14-51

LAST MEETING GEORGIA TECH 46, LOUISVILLE 27

Louisville	1	2 14	3 6	4 0	F 27
Georgia Tech	7	-7-	12	20	46
			UL	G	т
FIRST DOWNS			24	19	
NET YARDS RUS	SHING		48-242	34	I-192
NET YARDS PAS	SING		229	25	58
CompAttempts-I		19-33-0	12	2-22-0	
TOTAL OFFENSE)S	471	45	50	
Total Offense Play	ys		81	56	3
Fumbles: Number	r-Lost		4-3	0-	0
Penalties: Numbe	er-Yard	S	7-78	7-	55
Possession Time		29:13	30):47	
Third-Down Conv	5	9-17	6-	17	
Fourth-Down Cor	าร	2-3	1-	1	
Red-Zone Scores	-Chan	ces	3-3	5-	5
Sacks By: Numbe	er-Yard	s	0-0	3-	17

Individual Statistics

Rushing: UL: Hawkins 26-155-0, Cunningham 14-50-2, Hall 8-37-0; GT: Sims 7-64-1, Gibbs 13-61-1

Passing: UL: Cunningham 19-33-0-229-2; GT: Sims 11-21-0-249-2

Receiving: UL:Ford 5-89-1, Atwell 6-52-1, Fitzpatrick 1-36-0; GT: Carter 3-89-1, Gibbs 2-60-0, Sanders 1-33-0 per game. The Cardinals recorded at least one sack in all 13 games and notched four or more in six games. Louisville was credited with a season high eight sacks in a win over Wake Forest and added seven in the bowl win over Cincinnati.

■ Three of the top four sack leaders in the nation came from the Atlantic Coast Conference. After Louisville's 3.85 sacks per game topped the nation, Pitt was second at 3.69 per game and Clemson was fourth at 3.14 per contest.

■ Linebacker Yasir Abdullah, who was a first team All-ACC performer and the league's runner-up as the ACC Defensive Player of the Year, ranked 15th in the country with an average of 0.73 sacks per game. He was a fifth-round selection of the Jacksonville Jaguars.

■ Louisville also finished seventh in the country in tackles for loss with an average of 7.46 per contest. The Cards had three games 10 or more tackles for loss, including a season best 11 versus Wake Forest.



No Experience on Special Teams

■ The Cardinals lack special teams experience with the punter and placekicker having very little game experience. The punting battle is a two-person race between **Brady Hodges** and **Carter Schwartz.** Hodges, who handled the holder duties last season, is competing for the starting punter role after seving as the back-up to Mark Vasset last season. Schwartz averaged 42.8 yards per punt with 46 percent of his attempts landing inside the 20 and 21 percent dropping inside the 10 during his senior season at Trinity High. He had a long of 71 yards in his final season.

■ The kicking battle should be handled by **Brock Travelstead**, but he's yet to attempt a field goal during his collegiate career. The junior has handled the kickoff duties.

Eight Players Selected to Senior Bowl Watch List

■ Eight UofL football players were selected to the 2024 Senior Bowl Watch List. The Senior Bowl will be played on Feb. 3, 2024 at 1:30 p.m. in Mobile, Ala. Both Yaya Diaby and Malik Cunningham were selected to the Senior Bowl last season.

Cornerbacks Jarvis Brownlee, Storm Duck and Quincy Riley, offensive linemen Bryan Hudson and Vincent Lumia, quarterback Jack Plummer, defensive tackle Jermayne Lole and wide receiver Jamari Thrash were all selected to the watch list.

Going for 3

■ Kick returner/running back Jawhar Jordan has been a special teams weapon for the Cardinals the last two seasons since transferring from Syracuse. Jordan has returned two kickoffs for touchdowns in only 19 attempts with the Cardinals. He's returned 19 kickoffs for 536 yards, an average of 28.2 yards a return.

■ The junior returned a kickoff 98 yards for a score in a win over NC State last season and tied a school mark with a 100-yard kickoff return for a touchdown in the 2021 First Responder Bowl against Air Force.

Washington

Oregon State

Southern California L

Oregon

Stanford

Oregon State

Connecticut

Notre Dame

Wisconsin

Minnesota

Rutgers

Nebraska

Minnesota

Penn State

Maryland

Nebraska

lowa

Illinois

Texas Christian

Indiana

Illinois

lowa

UCLA

21

20

35

22

23

24

29

16

25

12

1

3

1

35

20

33

13

23

13

33

30

25

7

34

33

49

34

43

34

41

20

36

21

2

6

1

42

35

47

29

41

27

41

50

19

34

61.8

60.6

71.4

64.7

53.5

70.6

70.7

80.0

69.4

57.1

50.0

50.0

83.3

57.1

70.2

44.8

56.1

48.1

80.5

60.0

36.8

73.5

100.0

L

W

L

W

W

L

W

W

Т

L

L

L

L

L

L

Ι

L

W

W

W

California

California

California

California

California

California

Purdue

JACK PLUMMER GAME-BY-GAME STATISTICS



3

1

3

0

1

4

2

4

1

0

0

0

0

3

2

3

1

2

1

3

2

0

2

0

2

1

1

2

0

0

0

0

0

0

0

0

1

1

0

2

2

0

0

1

1

2

151.4

113.0

157.2

95.1

106.6

188.0

151.0

248.9

122.2

95.1

62.6

76.6

116.8

175.5

127.2

151.0

94.8

112.6

97.4

190.7

124.1

56.8

141.0

245

214

406

147

280

318

313

245

187

95

3

19

367

237

334

181

245

119

420

327

69

242

2

-28

-31

-10

-20

-3

2

-9

-7

-3

-8

20

0

4

22

22

-23

-4

29

-65

13

18

4

5

4

4

3

3

1

3

2

4

4

5

8

1

5

6

5

7

8

14

5

9

12 61

0

0

0

0

0

0

0

0

0

0

0

0

0

0

1

0

0

0

0

0

0

0

0

-5.6

-7.8

-2.5

-6.7

-1.0 2.0

-3.0

-3.5

-0.8

-2.0

4.0

0.0

4.0

4.4

3.7

-4.6

-0.6

3.6

-4.6

2.6

0.6

2.0

5.1

2022-10-22

2022-10-29

2022-11-05

2022-11-12

2022-11-19

2022-11-25

2021-09-04

2021-09-11

2021-09-18

2021-09-25

2021-10-16

2021-10-23

2021-11-27

2020-11-20

2020-11-28

2020-12-05

2019-09-14

2019-09-28

2019-10-05

2019-10-12

2019-10-19

2019-10-26

2019-11-02

PASSING





	-		•			100				
Zach Gibson	6	101.7	57-1	04-2	54.8	589	1	41	98.2	Sept. 1
										Sept. 9
RUSHING	G	Att	Net	Avg	ı. TD	LG	A١	/g/G		Sept. 16
Dontae Smith	12	87	436	4.8		51	3	5.0		Sept. 23
										Sept. 30
RECEIVING	G	No.	Y	′ds	Avg.	TD		LG	Avg/G	Oct. 7
Malik Rutherford	12	23	2	25	9.8	0		31	18.8	Oct. 21
Dontae Smith	12	19	1	25	6.6	0		24	10.4	Oct. 28
										Nov. 4
DEFENSIVE	ST/	ATISTI	ICS							Nov. 11
Player	ua	а	tot	ť	fl/yds	Sack-y	ds	int-	yds	Nov. 18
LaMiles Brooks	34	18	52	2	.5-3	0-0		3-37	7	

Opponent Breakdown

G Effic. C-A-I Pct. Yds TD LG Ava/G 2023 Schedule

Inside the Series

3RD MEETING

Georgia Tech leads, 2-0	
Record at Home	0-1
Record at Georgia Tech	0-1
Games Decided by 3 Points or Less .	0-0
Games Decided by 7 Points or Less	0-0
Longest Winning Streak	GT2
Longest Losing Streak	2
Current Streak	L2
Last 10 Games	n/a
Most Louisville Points Scored	31 (2018)
Most Georgia Tech Points Scored	66 (2018)
Biggest Win	n/a
Biggest Loss	31-66 (2018)

Series History

Georgia Tech (0	-2-0)		
Home: 0-0 • Away:	0-2 • Ne	utral: 0-0	
Oct. 5, 2018 (H)	31	66	
Oct. 9, 2020 (A)	27	46	

Series Notes

• Friday's game marks the third all-time meeting between Louisville and Georgia Tech, both encounters coming as ACC opponents.

• Louisville is 0-1 in Atlanta and 0-1 in games played in Louisville. The initial meeting started in 2018, a 66-31 win for the Yellowjackets at L&N Stadium.

• TaQuon Marshall ran for 175 yards and two scores to lead Georgia Tech to a 66-31 victory over Louisville in 2018. The Yellow Jackets ran for a season-high 542 yards, the third-best total in school history and the second most ever yielded by the Cardinals. Tobias Oliver, who relieved Marshall at quarterback late in the third quarter, ran for 108 yards and two scores on eight carries. In their first nine drives, the Yellow Jackets scored eight touchdowns and a field goal. Then they got a 95-yard interception return for a score from Juanyeh Thomas with 2:18 left.

• Jeff Sims threw a go-ahead 19-yard scoring pass to Jahmyr Gibbs midway through the fourth quarter and Georgia Tech rallied from a two-touch-down deficit to beat Louisville in 2020 Louisville running backs lost three fumbles while Georgia Tech did not commit a turnover. Javian Hawkins ran for 155 yards for the Cardinals but his fumble in the fourth quarter was costly. Sims passed for 249 yards with two touchdowns, including a 34-yard scoring pass to Malachi Carter to extend the lead with less than three minutes remaining.

100-Yard Rushing Games

vs. Louisville South Carolina State

> at Ole Miss at Wake Forest Bowling Green at Miami (Fla.) Boston College

North Carolina

at Virginia

at Clemson Syracuse

100-Yard Rushing Games155Javian HawkinsOct. 9, 2020

2023 A	CC STAI	IDINGS
TEAM	ACC	OVERALL
Boston College	0-0	0-0
Clemson	0-0	0-0
Duke	0-0	0-0
Florida State	0-0	0-0
Georgia Tech	0-0	0-0
Louisville	0-0	0-0
Miami	0-0	0-0
North Carolina	0-0	0-0
NC State	0-0	0-0
Pitt	0-0	0-0
Syracuse	0-0	0-0
Virginia	0-0	0-0
Virginia Tech	0-0	0-0
Wake Forest	0-0	0-0

2023 ACC PRESEASON POLL

Boston College	0-0	0-0	
Clemson	0-0	0-0	
Duke	0-0	0-0	
Florida State	0-0	0-0	
Georgia Tech	0-0	0-0	
Louisville	0-0	0-0	
Miami	0-0	0-0	
North Carolina	0-0	0-0	
NC State	0-0	0-0	
Pitt	0-0	0-0	
Syracuse	0-0	0-0	
Virginia	0-0	0-0	
Virginia Tech	0-0	0-0	
Wake Forest	0-0	0-0	
-			

ACC UPCOMING SCHEDULE

Thursday, Aug. 31 Elon at Wake Forest

Friday, Sept. 1

Aflac Kickoff Game Louisville at Georgia Tech (Atlanta, Ga.) Miami (OH) at Miami

Saturday, Sept. 2

Saturday, Sept. 2
Northern Illinois at Boston College
Duke's Mayo Classic (Charlotte, N.C.)
North Carolina vs. South Carolina
NC State at UConn
Wofford at Pitt
Colgate at Syracuse
Virginia at Tennessee (Nashville, Tenn.)
Old Dominion at Virginia Tech

Sunday, Sept. 3

Camping World Kickoff LSU vs. Florida State (Orlando, Fla.)

Monday, Sept. 4 Clemson at Duke

Thursday, Sept. 7 Murray State at Louisville

Saturday, Sept. 9

Holy Cross at Boston College Charleston Southern at Clemson

FUTURE NON-CON SCHEDULE

2024: Austin Peay, Indiana, at Notre Dame, at UK 2025: EKU, Indiana, Bowling Green, UK 2026: Villanova, Georgia, Charlotte, at Kentucky 2027: at USF, Richmond, at Georgia, Kentucky 2028: at Texas A&M, Murray State, at Kentucky 2029: Texas A&M, VMI, Kentucky



APCoaches

USA/AFCA COA	CHES	ASSOCIATED I	PRESS	1	
1 Georgia	0-0 1643	1 Georgia (60)	0-0 1572	CFB PLAYOFF	UOFL IN THE RANKINGS
2 Michigan	0-0 1510	2 Michigan (2)	0-0 1490	The CFP Poll will debut Oct. 31	Week APCoache
3 Alabama	0-0 1489	3 Ohio State (1)	0-0 1400	-	CFP
4 Ohio State	0-0 1485	4 Alabama	0-0 1398	-	Week 1
5 Louisiana State	0-0 1294	5 LSU	0-0 1276	-	Week 2
6 USC	0-0 1228	6 USC	0-0 1245	-	Week 3
7 Penn State	0-0 1181	7 Penn State	0-0 1177	-	Week 4
8 Florida State	0-0 1145	8 Florida State	0-0 1147	-	Week 5
9 Clemson	0-0 1078	9 Clemson	0-0 1032	_	Week 6
10 Tennessee	0-0 991	10 Washington	0-0 977	-	Week 7
11 Washington	0-0 941	11 Texas	0-0 882	-	Week 8
12 Texas	0-0 848	12 Tennessee	0-0 868	_	Week 9
13 Notre Dame	0-0 841	13 Notre Dame	0-0 863	_	Week 10
14 Utah	0-0 839	14 Utah	0-0 811	_	Week 11
15 Oregon	0-0 820	15 Oregon	0-0 732	_	Week 12
16 Texas Christian	0-0 655	16 Kansas State	0-0 501	-	Week 13
17 Kansas State	0-0 440	17 TCU	0-0 416	_	Week 14
18 Oregon State	0-0 365	18 Oregon State	0-0 406	_	Week 15
19 Oklahoma	0-0 320	19 Wisconsin	0-0 386	-	Week 16
20 North Carolina	0-0 315	20 Oklahoma	0-0 296	_	
21 Wisconsin	0-0 309	21 North Carolina	0-0 292	_	
22 Mississippi	0-0 303	22 Ole Miss	0-0 281	_	
23 Tulane	0-0 225	23 Texas A&M	0-0 227	-	
24 Texas Tech	0-0 200	24 Tulane	0-0 224	_	
25 Texas A&M	0-0 196	25 Iowa	0-0 131		

THE LAST TIME LOUISVILLE WAS...

Ranked in the AP Poll:	Sept. 20, 2020 (No. 24)
Ranked in the Coaches Poll:	Sept. 13, 2020 (No. 16)
RV in the AP Poll:	Aug. 14, 2023 (10 points)
RV in Coaches Poll:	Jan. 10, 2023 (3 points)
Ranked in CFP Poll:	Nov. 22, 2022 (25th)

MISCELLANEOUS RECORDS:

Highest AP Ranking:	3rd, (4 times: Nov. 13, 2006)
Highest Coaches Poll Ranking:	3rd, Nov. 13, 2016
Highest CFP Ranking	5th, Nov. 13, 2016
Highest Final AP Ranking:	6th, 2004, 2006
Highest Final Coaches Poll Ranking:	7th, 2004, 2006
Highest Final CFP Ranking:	13th, 2016
Consecutive Weeks Ranked (AP):	27 (Oct. 30, 2005-Sept. 16, 2007)

GoCards.com

L&N FEDERAL CREDIT UNION STADIUM



L&N Stadium, which already was in a class of its own, received a substantial renovation in 2018, and now sits as one of the best facilities in all of college football.

L&N Federal Credit Union, a cooperative, financial institution located in Louisville, has inked a naming rights deal with the University of Louisville that renames Cardinal Stadium to L&N Federal Credit Union Stadium on January 30, 2023.

A 20-year, \$41-million commitment secures the naming rights with the university through 2042. Opened in 1998 and renovated in 2010 and 2019, Cardinal Stadium is a 60,800-seat facility located at the corner of Floyd Street and Central Avenue and is home to the UofL football program.

The Cardinals completed a \$63.3-million dollar expansion of the stadium, which also included a major upgrade to the Howard Schnellenberger Football Complex.

In the recent construction, 5,900 seats were added, providing a unique look in the end zone structure and increasing the total capacity to about 60,800. The construction also generated an additional 25,000 square feet of space.

The expansion included 800 modern club seats, 68 premium loge level boxes, and 12 exclusive field level suites. The club seats have access to a premier gathering area that provide viewing access to the field. Fans in that area have an exclusive view of the players, as they exit the football complex through a tunnel and run onto the gridiron from a middle of the field level entrance.

While the seating areas have drastically improved many of the sightlines, fans also will notice additional amenities that will enhance the game day experience. Two 40-foot by 80-foot LED videoboards were installed in the north end zones and a 24-foot by 92-foot football videoboard was installed in the south end zone. The stadium possesses over 8,000-square feet of ribbon boards throughout the stadium, while a total of 344 feet of ribbon boards are mounted on the east and west sides of the stadium.

L&N Stadium, which opened in 1998, featured a capacity of 42,000. In 2010, over 10,000 additional chairback seats were added to a second deck on the east side of the stadium in the UPS Flight Deck. The project included 33 new luxury suites on the Stites & Harbison Suite Level and 2,000 premium loge seats were added to the east side.

A 60-foot wide Norton's Terrace was constructed at the top of the south end zone, connecting the east and west sides of the stadium. A part of the previous expansion was the PNC Club, a 20,000-square-foot, glass-enclosed area that stretches from end zone to end zone at the loge level on the east side of the stadium.

The temperature-controlled club features a full-service bar, concessions, large-screen televisions, lounge seating and tables. It has more than 1,700 outdoor seats under cover with heaters and fans.

In addition to being available during football games, the PNC Club is used for other community and campus events throughout the year.

The newly renovated Angel's Envy Bourbon Club highlights the stadium's west side. The space extends the length of the football field and contains 28 suites. It has served as host to numerous banquets and parties.

STADIUM QUICK FACTS

First Game: Sept. 5, 1998
Result: Kentucky 68, Louisville 34
Stadium Record: 113-45
Capacity: 60,800
Surface: FieldTurf (new in 2023)

TOP L&N STADIUM CROWDS

58,187	vs. Notre Dame, 9/2/19
55,632	vs. Florida State, 9/17/16
55,588	vs. Clemson, 9/16/17
55,428	vs. Miami, 9/1/14
55,414	vs. Florida State, 10/30/14
55,396	vs. Clemson, 9/17/15
55,386	vs. Kentucky, 9/2/12
55,332	vs. Ohio, 9/1/13
55,327	vs. Kentucky, 9/4/10
55,218	vs. NC State, 10/22/16
	55,632 55,588 55,428 55,414 55,396 55,386 55,332 55,327

L&N STADIUM BESTS

 Total Yards:
 549, Brian Brohm, Syracuse, 2007

 Rushing Yds:
 275, Anthony Allen, M. Tennessee, 2007

 Pass Attempts:
 65, Brian Brohm, Syracuse, 2007

 Pass Completions:
 45, Brian Brohm, Syracuse, 2007

 Passing Yards:
 555, Brian Brohm, Syracuse, 2007

 Passing Tards:
 555, Brian Brohm, Syracuse, 2007

 Passing TD:
 6, Lamar Jackson, Charlotte, 2016

 Receptions:
 12, Harry Douglas, Syracuse, 2007

 Receiving Yards:
 214, DeVante Parker, Florida St., 2014

TEAM

Total Yards: 779, Houston, 2003 Rushing Yards: 445, Houston, 2003 Rushing Touchdowns: 7, Florida State, 2016 (3x) Passing Yards: 555, Syracuse, 2007 Completion Percentage: 84.6, Kentucky, 2012 Passing Touchdowns: 8, Charlotte, 2016

Inside Jeff Brohm

The Brohm File
Birthdate: April 24, 1971
Hometown: Louisville, Ky.
Wife: Jennifer
Children: Brady, Brooke
College: Louisville '94
Coaching Experience

2023 Louisville | Head Coach 2017-22 Purdue | Head Coach 2014-16 Western Kentucky | Head Coach 2013 Western Kentucky | Asst. HC | Offensive Coordinator/QB 2012 UAB | Offensive Coordinator/QB 2010-11 Illinois | Quarterbacks 2009 Florida Atlantic | Quarterbacks 2008 Louisville | Asst. HC/OC 2007 Louisville Asst. HC/QB 2003-06 Louisville | Quarterbacks Louisville Fire | Head Coach

Records Versus Opponents						
Opponent C	verall	Home	Away			
Neutral			,			
Alabama	0-1	0-0	0-1	0-0		
Arizona	1-0	0-0	0-0	1-0		
Army	1-0	1-0	0-0	0-0		
Auburn	0-1	0-0	0-0	0-1		
Boston College	1-0	1-0	0-0	0-0		
Bowling Green	1-0	1-0	0-0	0-0		
Central Michigan	1-0	0-0	0-0	1-0		
Connecticut	1-0	0-0	1-0	0-0		
Eastern Mich.	0-1	0-1	0-0	0-0		
FAU	3-1	2-0	1-1	0-0		
FIU	2-0	1-0	1-0	0-0		
Houston Baptist	1-0	1-0	0-0	0-0		
Illinois	5-1	2-1	3-1	0-0		
Indiana	4-1	2-1	2-0	0-0		
Indiana State	1-0	1-0	0-0	0-0		
lowa	4-2	2-1	2-1	0-0		
La. Tech	2-2	2-0	0-2	0-0		
Louisville	0-1	0-0	0-0	0-1		
LSU	0-1	0-0	0-1	0-0		
Marshall	3-0	1-0	2-0	0-0		
Maryland	2-0	1-0	1-0	0-0		
Miami (OH)	2-0	1-0	1-0	0-0		
Michigan	0-2	0-1	0-0	0-1		
Michigan State	1-1	1-0	0-1	0-0		
Middle Tenn.	2-1	1-0	1-1	0-0		
Minnesota	2-4	2-2	0-2	0-0		
Missouri	1-1	0-1	1-0	0-0		
Navy	1-0	1-0	0-0	0-0		
Nebraska	4-2	2-2	2-0	0-0		
Nevada	0-1	0-0	0-1	0-0		
Notre Dame	0-1	0-0	0-1	0-0		
North Texas	2-0	1-0	1-0	0-0		
Northwestern	3-3	1-1	1-1	1-1		
Ohio	1-0	1-0	0-0	0-0		
Ohio State	1-1	1-0	0-0	0-0		
Old Dominion	3-0	2-0	1-0	0-0		
Oregon State	1-0	0-0	0-0	1-0		
Penn State	0-2	0-0	0-0	0-0		
Rice	2-0	1-0	1-0	0-0		
Rutgers	0-2	0-1	0-1	0-0		
	1-0	1-0	0-0	0-0		
Southern Miss.	1-0					
South Florida		0-0	0-0	1-0		
Syracuse	0-1	0-0	0-1	0-0		
TCU	0-1	0-1	0-0	0-0		
Tennessee	1-0	0-0	0-0	1-0		
	0-1	0-1	0-0	0-0		
UTEP	1-0	1-0	0-0	0-0		
UTSA	1-0	1-0	0-0	0-0		



HEAD COACH JEFF BROHM FIRST SEASON • 66-44 OVERALL • 0-0 LOUISVILLE

Jeff Brohm, one of the most accomplished signal callers in school history, returns to his alma mater to lead the University of Louisville football program.

The 24th head coach in school history, Brohm's No. 11 jersey is one of 26 to be honored by the program throughout its history.

Brohm ushers in a new era of UofL football after elevating the Purdue program to unprecedented success during his six seasons as head coach.

Hired on Dec. 5, 2016, he guided the Boilermakers to four bowl appearances and the school's first Big Ten West Divisional title in 2022. The Boilermakers fell to No. 2 Michigan in the Big Ten title game, but Purdue was awarded a trip to the Citrus Bowl.

Prior to his arrival in West Lafayette, the Boilermakers won a combined nine games over four seasons. In his six seasons at Purdue, Brohm compiled a 36-34 overall mark with the Boilermakers. He led the program to notable victories, posting three wins over Top 3 teams: No. 2 Ohio State in 2018; No. 2 Iowa in 2021; and, No. 3 Michigan State in 2021.

Over the last two seasons, Brohm's teams compiled a 17-9 record, including a 9-4 mark in 2021 – the school's first nine-win season since 2003. The school achieved back-to-back winning seasons for the first time since 2006-07.

In nine seasons as a head coach, Brohm boasts a career record of 66-44, a .600 winning percentage, and has positioned himself as one of the top offensive minds in the country. His passing offenses have placed in the top 20 in eight of his nine seasons as an FBS coach, which ranked 13th on average over that span.

The 2021 season featured a 9-4 record, the second-most wins in Purdue history. The Boilermakers tied for second in the Big Ten West, which included a pair of Top 5 victories over No. 2 Iowa and No. 3 Michigan State, which handed both teams their first loss of their respective campaigns. The Boilermakers capped the campaign with a 48-45 overtime victory over Tennessee at the TransPerfect Music City Bowl in Nashville, Tenn.

Prior to taking over in West Lafayette, Brohm spent three seasons at Western Kentucky, where he compiled a remarkable 30-10 overall record (.750 winning percentage), including a 19-5 Conference USA mark (.792), from 2014 to 2016. The Hilltoppers were league champions in 2015 and 2016, the school's first back-to-back titles as an FBS member. They won the 2014 Bahamas Bowl (49-48 over Central Michigan) and the 2015 Miami Beach Bowl (45-35 over Miami).

One of the top quarterbacks in school history, Brohm returns to UofL where he enjoyed an outstanding collegiate career from 1989-93. A three-year starter, he still ranks among the Cardinals' career leaders in touchdown passes (tied for eighth, 38), total offense (ninth, 5,410), completion percentage (ninth, .562), passing yards (10th, 5,451), and passing efficiency (ninth, 129.97), passing attempts (10th, 715) and completions (10th, 402) through the 2022 season.

Brohm's Year-By-Year Record

Year	School	Overall	Home	Away	Neutral	Conference	Postseason
2014	Western Kentucky	8-5	5-1	2-4	1-0	4-4	Bahamas Bowl
2015	Western Kentucky	12-2	5-0	5-2	2-0	8-0	Miami Beach Bowl
2016	Western Kentucky	10-3	6-1	4-2	1-0	7-1	Boca Raton Bowl
2017	Purdue	7-6	4-2	2-3	1-1	4-5	Foster Farms Bowl
2018	Purdue	6-7	3-4	3-2	0-1	5-4	Music City Bowl
2019	Purdue	4-8	3-4	1-4	0-0	3-6	
2020	Purdue	2-4	1-3	1-1	0-0	2-4	
2021	Purdue	9-4	4-2	4-2	1-0	6-3	
2022	Purdue	8-5	4-2	4-2	0-1	6-3	Music City Bowl
2023	Louisville	0-0	0-0	0-0	0-0	0-0	
Totals	;	66-44	35-19	26-22	6-3	45-30	

Brohm Record	Brea	kdown
Stat	UL 0-0	Brohm Era
Overall	0-0	<u> </u>
Conference Non-Conference	0-0	19-13
At Home	0-0	<u> </u>
True Road Games	0-0	25-22
Neutral Site	0-0	2 <u>5-22</u> 5-3
	0-0	53-30
Day game Night game	0-0	13-14
BTN	0-0	15-14
FOX	0-0	2-5
FS1	0-0	8-2
FSN	0-0	5-1
FCS	0-0	1-0
ABC	0-0	3-1
ESPN	0-0	4-6
ESPN2	0-0	9-7
ESPNU	0-0	1-1
ESPNews	0-0	0-1
ESPN3	0-0	3-0
SECN	0-0	2-0
CBS Sports	0-0	7-3
ASN	0-0	2-1
belN	0-0	1-0
PBS	0-0	0-1
CUSA.tv	0-0	1-0
August/September	0-0	17-16
October	0-0	20-14
November	0-0	23-11
December	0-0	6-3
vs. FBS Top-25 teams	0-0	8-12
vs. FBS non-ranked teams	0-0	56-32
vs. FCS teams	0-0	2-0
On artificial turf	0-0	38-20
On natural grass	0-0	28-24
Scoring first	0-0	46-11
Opponent scores first	0-0	20-33
Scoring on First Drive	0-0	38-11
Opp Scoring 1st Drive	0-0	22-30
Leading after 1st Q	0-0	40-7
Tied/Trailing after 1st Q	0-0	26-37
Leading at halftime	0-0	53-14
Tied/Trailing at halftime	0-0	13-30
Leading after 3Q	0-0	57-8
Tied/Trailing after 3Q	0-0	9-36
Overtime	0-0	3-4
Scoring 0-14 points	0-0	2-16
Scoring 15-28 points	0-0	9-11
Scoring 29-39 points	0-0	18-13
Scoring 40+ points	0-0	37-4
Allowing 0-14 points	0-0	23-1
Allowing 15-28 points	0-0	28-12
Allowing 29+ points	0-0	15-31
Rushing for 100 +	0-0	48-16
Rushing for under 100	0-0	18-28
Opp Rushes for 100 +	0-0	45-37
Opp Rushes under 100	0-0	21-7
Passing for 300+	0-0	40-20
Passing for under 300 Opp Passes for 300 +	0-0	<u>26-24</u> -0 17-17
<u>opp Passes 101 500 + </u>	l	-0 -17-17

	SVILLE 0-0, 0-0 ACC)		
Date	Opponent	Score	W/L
	vs. Georgia Tech*		
	Murray State		
Sept. 16			
	Boston College*		
Sept. 29			
Oct. 7	Notre Dame		
Oct. 14	at Pitt*		
Oct. 28	Duke*		
Nov. 4	Virginia Tech*		
Nov. 9	Virginia*		
Nov. 18	at Miami*		
Nov. 25	Kentucky		
	OUE 8-6, 6-3 BIG TEN)		
Date	Opponent	Score	W/L
Sont 1	Dopp State	31.35	

Sept. 1	Penn State	31-35	L
Sept. 10	Indiana State	56-0	W
Sept. 17	at Syracuse	29-32	L
Sept. 24		28-26	W
Oct. 1	at #21 Minnesota*	20-10	W
Oct. 8	at Maryland*	31-29	W
Oct. 15	Nebraska*	43-37	W
Oct. 22	at Wisconsin*	24-35	L
Nov. 5	lowa*	3-24	L
Nov. 12	at #21 Illinois*	31-24	W
Nov. 19	Northwestern*	17-9	W
Nov. 26	at Indiana	30-16	W
Dec. 3	vs. #2 Michigan	22-43	L

2021 (9-4, 6-3 BIG TEN)	
Date	Opponent	Score	W/L
Sept. 4	Oregon State (N)	30-21	W
Sept. 11		49-0	W
Sept. 18		13-27	L
Sept. 25	Illinois*	13-9	W
Oct. 2	Minnesota*	13-20	L
Oct. 16	at #2 lowa*	24-7	W
Oct. 23	#25 Wisconsin*	13-30	L
Oct. 30	at Nebraska*	28-23	W
Nov. 6	#3 Michigan State*	40-29	W
Nov. 13	at #4 Ohio State*	31-59	L
Nov. 20	vs. Northwestern*	32-14	W
Nov. 27	Indiana*	44-7	W
	Music City Bowl —	Nashville, Tenn.	
Dec. 30	vs. Tennessee	48-45 (OT)	W

2020 (2-4, 2-4 BIG TEN)

TOTO ($\mathbf{z} \rightarrow \mathbf{z} \rightarrow \mathbf{D} \mathbf{v} \rightarrow \mathbf{L} \mathbf{v}$		
Date	Opponent	Score	W/L
	lowa*	24-20	W
Oct. 31	at Illinois*	31-24	W
Nov. 14	#23 Northwestern*	20-27	L
Nov. 20	at Minnesota*	31-34	L
Nov. 28	Rutgers*	30-37	L
Dec. 5	Nebraska*	27-37	L

2019 (4-8, 3-6 BIG TEN)

Date	Opponent	Score	W/L
Aug. 30	at Nevada	31-34	L
Sept. 7	Vanderbilt	42-24	W
Sept. 14	TCU	13-24	L
Sept. 28	Minnesota*	31-38	L
Oct. 5	at #12 Penn State*	7-35	L
Oct. 12	Maryland*	40-14	W
Oct. 19	at #23 lowa*	20-26	L
Oct. 26	Illinois*	6-24	L
Nov. 2	Nebraska*	31-27	W
Nov. 9	at Northwestern*	24-22	W
Nov. 23	at #12 Wisconsin*	24-45	L
Nov. 30	Indiana*	41-44 (2 OT)	L

2018 (6-7, 5-4 BIG TEN) Date Opponent Score

Aug 20	Northwestern*	27-31	
			L
	Eastern Michigan	19-20	L
Sept. 15	Missouri	37-40	L
	#23 Boston College	30-13	W
Sept. 29	at Nebraska*	42-28	W
Oct. 13	at Illinois*	46-7	W
Oct. 20	#2 Ohio State*	49-20	W
Oct. 27	at Michigan State*	13-23	L
Nov. 3	#16 lowa*	38-36	W
Nov. 10	at Minnesota*	10-41	L
	Wisconsin*	44-47 (3 OT)	L
Nov. 24	at Indiana*	28-21	W

W/L

	Music City Bowl — N	ashville, Te	nn.
Dec. 28	vs. Auburn	14-63	L
	7-6, 4-5 BIG TEN)	_	
Date	Opponent	Score	W/L
	s. #16 Louisville	28-35	L
Sept. 8		44-21	W
	at Missouri	35-3	W
	#8 Michigan*	10-28	L
Oct. 7	Minnesota*	31-17	W
Oct. 14	at #7 Wisconsin*	9-17	L
Oct. 21		12-14	L
Oct. 28	Nebraska*	24-25	L
Nov. 4	Illinois*	29-10	W
Nov. 11	at #23 Northwestern*	13-23	L
Nov. 18		24-15	W
Nov. 25	Indiana*	31-24	W
F	oster Farms Bowl — S	anta Clara,	Calif.
Dec. 27	vs. Arizona	38-35	W

WESTERN KENTUCKY 2016 (11-3, 7-1 C-USA)

Date	Opponent	Score	W/L
Sept. 1	Rice*	46-14	W
	at #1 Alabama	10-38	L
Sept. 17		31-24	W
Sept. 24	Vanderbilt	30-31 (OT)	L
Oct. 1	Houston Baptist	50-3	W
Oct. 6	at LA Tech*	52-55	L
Oct. 15	at Middle Tennessee*	44-43 (2OT)	W
Oct. 22	Old Dominion*	59-24	W
Oct. 29	at Florida Atlantic*	52-3	W
Nov. 5	FIU*	49-21	W
Nov. 12		45-7	W
Nov. 26		60-6	W
Dec. 3	LA Tech#	58-44	W
	ton Bowl - Boca Ration		
Dec. 20	vs. Memphis	W, 51-31	W

2015 (12-2, 8-0 C-USA)

Date	I2-2, 8-0 C-USA) Opponent	Score	W/L
Sept. 3	at Vanderbilt	14-12	W
	LA Tech*	41-38	W
	at Indiana	35-38	L
Sept. 26	Miami (Ohio)	56-14	W
Oct. 3	at Rice*	49-10	W
Oct. 10	Middle Tennessee*	58-28	W
Oct. 15	at North Texas*	55-28	W
Oct. 24		20-48	L
Oct. 31	at Old Dominion*	55-30	W
Nov. 7	Florida Atlantic*	35-19	W
Nov. 21	at FIU*	63-7	W
Nov. 27	Marshall*	49-28	W
Dec. 5	Southern Miss	45-28	W
	Miami Beach Bowl -		
Dec. 21	vs. South Florida	45-35	W

2014 (8-5, 4-4 C-USA)

Aug. 29	Bowling Green	59-31	W	
Sept. 6	at Illinois	34-42		L
Sept. 13	at Middle Tennessee*	47-50 (3OT)		L
Sept. 27		36-27	W	
Oct. 4	UAB*	39-42		L
Oct. 18	at Florida Atlantic*	38-45		L
Oct. 25	Old Dominion*	66-51	W	
Nov. 1	at LA Tech*	10-59		L
Nov. 8	UTEP*	35-27	W	
Nov. 15	Army	52-24	W	
Nov. 22	UTSA*	45-7	W	
Nov. 28	at #19 Marshall	67-66 (OT)	W	
	Bahamas Bowl — Nas	sau, Bahamas		
Dec. 24	vs. Central Michigan	49-48	W	

GoCards.com

GAME-BY-GAME STARTERS OFFENSE

GAME	LT	LG	С	RG	RT	QB	RB	TE	WR	WR	WR	WR
Georgia Tech												
Georgia Tech Murray State												
Indiana												
Boston College												
Boston College NC State												
Notre Dame												
Pitt												
Duke												
Virginia Tech Virginia Miami												
Virginia												
Miami												
Kentucky												

DEFENSE

GAME	DE	NT	DT	DE	LB	MLB	LB	STAR	СВ	S	S	СВ
Georgia Tech												
Murray State												
Indiana												
Boston College												
NC State												
Notre Dame												
Pitt												
Duke												
Virginia Tech												
Virginia Tech Virginia												
Miami												
Kentucky												

CAREER STARTS

OFFENSE					
PLAYER 2023	2023	2022	2021	2020	TOTAL
Renato Brown	13	12	9	0	34
Bryan Hudson	13	5	0	0	18
A. Huggins-Bruce	7	1	0	0	8
Michael Gonzalez	5	1	0	0	6
Joshua Black	0	0	1	0	1
Austin Collins	0	0	1	0	1

DEFENSE

PLAYER	2023	2022	2021	2020	TOTAL		
Jarvis Brownlee	13	11	4	0	28		
Quincy Riley	2	7	5	0	14		
Jermayne Lole	0	0	4	12	16		
Ramon Puryear	1	5	3	0	9		
Ashton Gillotte	12	4	0	0	16		
Jaylin Alderman	0	3	0	0	3		
Dezmond Tell	13	1	1	0	15		
Trey Franklin	1	2	0	0	3		
Josh Minkins	13	1	0	0	14		

CAREER STARTS AMONG TRANSFERS

OFFENSE						
PLAYER	2023	2022	2021	2020	2019	TOTAL
Brady Allen		0	0	0	0	0
Harrison Bailey		0	0	3	0	3
Jimmy Calloway		0	0	0	0	0
Kevin Coleman		13	-	-	-	13
John Paul Flores		6	10	-	10	26
Joey Gatewood		0	0	1	0	1
Isaac Guerendo		0	0	0	0	0
Allan Houston		0	0	-	0	0
Vincent Lumia		11	10	5	-	26
Eric Miller		14	13	0	2	29
Jack Plummer		2	4	3	6	25
Lance Robinson		11	12	-	-	23
Trevonte Sylvester		0	0	0	-	0
Jadon Thompson		1	2	-	3	
Jamari Thrash			12	1	4	17
Willie Tyler			9	9	-	18

CAREER STARTS AMONG TRANSFERS

12

4

2

Λ

PLAYER	2023	2022	2021	2020	2019	TOTAL	
Keith Brown		1	2	-	3		
Jeff Clark		2	5	-	7		

9

27

Chrone D	
Strom D	UCK
Cam'Po	

GoCards.com

2023 Louisville Football Game 1: Georgia Tech LOUISVILLE SCORING DRIVES							OPPONENT SCORING DRIVES						
Georgia Tech	No. of Plays	Total Yards	Drive Time	Type of Score	Scoring QTR/Time	Scoring Play	Georgia Tech	No. of Plays	Total Yards	Drive Time	Type of Score	Scoring QTR/Time	Scoring Play
Murray St.	No. of Plays	Total Yards	Drive Time	Type of Score	Scoring QTR/Time	Scoring Play	Murray St.	No. of Plays	Total Yards	Drive Time	Type of Score	Scoring QTR/Time	Scoring Play
Indiana	No. of Plays	Total Yards	Drive Time	Type of Score	Scoring QTR/Time	Scoring Play	Indiana	No. of Plays	Total Yards	Drive Time	Type of Score	Scoring QTR/Time	Scoring Play
Boston Coll.	No. of Plays	Total Yards	Drive Time	Type of Score	Scoring QTR/Time	Scoring Play	Boston Coll.	No. of Plays	Total Yards	Drive Time	Type of Score	Scoring QTR/Time	Scoring Play
NC State	No. of Plays	Total Yards	Drive Time	Type of Score	Scoring QTR/Time	Scoring Play	NC State	No. of Plays	Total Yards	Drive Time	Type of Score	Scoring QTR/Time	Scoring Play
Notre Dame	No. of Plays	Total Yards	Drive Time	Type of Score	Scoring QTR/Time	Scoring Play	Notre Dame	No. of Plays	Total Yards	Drive Time	Type of Score	Scoring QTR/Time	Scoring Play
Pitt	No. of Plays	Total Yards	Drive Time	Type of Score	Scoring QTR/Time	Scoring Play	Pitt	No. of Plays	Total Yards	Drive Time	Type of Score	Scoring QTR/Time	Scoring Play
Duke	No. of Plays	Total Yards	Drive Time	Type of Score	Scoring QTR/Time	Scoring Play	Duke	No. of Plays	Total Yards	Drive Time	Type of Score	Scoring QTR/Time	Scoring Play
Va. Tech	No. of Plays	Total Yards	Drive Time	Type of Score	Scoring QTR/Time	Scoring Play	Va. Tech	No. of Plays	Total Yards	Drive Time	Type of Score	Scoring QTR/Time	Scoring Play
Virginia	No. of Plays	Total Yards	Drive Time	Type of Score	Scoring QTR/Time	Scoring Play	Virginia	No. of Plays	Total Yards	Drive Time	Type of Score	Scoring QTR/Time	Scoring Play
Miami	No. of Plays	Total Yards	Drive Time	Type of Score	Scoring QTR/Time	Scoring Play	Miami	No. of Plays	Total Yards	Drive Time	Type of Score	Scoring QTR/Time	Scoring Play
Kentucky	No. of Plays	Total Yards	Drive Time	Type of Score	Scoring QTR/Time	Scoring Play	Kentucky	No. of Plays	Total Yards	Drive Time	Type of Score	Scoring QTR/Time	Scoring Play

DRIVE SUPERLATIVES

ost Plays/Result	
ost Yards/Result	
ost Time/Result	
nortest Touchdown Drive (Yards)	
nortest Touchdown Drive (Time)	
uickest Touchdown to Start Game	
uickest Touchdown to Start a Half	

LOUISVILLE'S LONGEST

Rushing	
Passing	
Field Goal	
Punt	
Punt Return	
Kickoff Return	
Interception Return	
Fumble Return	

LOUISVILLE'S LONGEST

Date	Opponent	UL Player	Yards

LOUISVILLE'S LONGEST PASS

Date	Opponent	UL Players	Yards

LOUISVILLE'S LONGEST RETURN

Date	Opponent	UL Player	Yards

LOUISVILLE'S LONGEST SCORING

Date	Opponent	Plays	Yards	TOP	Score Type
9/24	USF	6	82	2:13	Touchdown
9/24	USF	8	81	3:22	Touchdown
9/16	Florida State	7	80	2:17	Touchdown
11/12	Clemson	7	80	3:05	Touchdown
10/1	Boston College	9	78	2:13	Touchdown
10/29	Wake Forest	8	76	3:36	Touchdown
9/9	UCF	10	75	4:57	Touchdown
9/16	Florida State	7	75	2:33	Touchdown
9/24	USF	6	75	2:14	Touchdown
10/1	Boston College	7	75	3:17	Touchdown
10/22	Pittsburgh	8	75	3:17	Touchdown
10/22	Pittsburgh	5	75	2:30	Touchdown
11/5	James Madison	6	75	2:54	Touchdown
11/12	Clemson	7	75	2:13	Touchdown
11/26	Kentucky	10	75	5:03	Touchdown
10/29	Wake Forest	5	74	2:16	Touchdown
11/5	James Madison	1	71	0:12	Touchdown
9/3	Syracuse	7	70	3:44	Touchdown
10/1	Boston College	12	70	6:09	Touchdown
11/5	James Madison	5	70	2:30	Touchdown
11/12	Clemson	8	70	3:05	Field Goal

OPPONENTS LONGEST

Rushing
Passing
Field Goal
Punt
Punt Return
Kickoff Return
Interception Return
Fumble Return

INDIVIDUAL GAME HIGHS

PASSING

	Attomate		Completions		Varda	
	Attempts		Completions		Yards	
Name	2023	Career	2023	Career	2023	Career
#13 Jack Plummer		52 vs. Colorado, 2022		35 vs. USC, 2022		406 vs. USC, 2022
#19 Brock Domann		30 vs. Virginia, 2022		17 vs. Virginia, 202	2	275 vs. Virginia, 2022
#12 Brady Allen		3 vs. Indiana State, 202	2	1 vs. Indiana State	, 2022	8 vs. Indiana State, 2022
#15 Harrison Bailey		27 vs. Nevada, 2022		16 vs. Nevada, 202	22	209 v. Nevada, 2022

RUSHING

	Attempts		Yards		Touchdowns	
Name	2023	Career	2023	Career	2023	Career
#25 Jawhar Jordan		22 vs. Kentucky, 2022		145 vs. Kentucky, 2022		2 vs. Cincinnati, 2022
#20 Maurice Turner		31 vs. Cincinnati, 2022		160 vs. Cincinnati, 2022		-
#23 Isaac Guerendo		12, Two Times		114 vs. Maryland, 2022		2 vs. New Mexico St., 2022

RECEIVING

Receptions		Yards		Touchdowns	
2023	Career	2023	Career	2023	Career
	2 vs. Wake Forest, 2022		29 vs. Pitt, 2022		-
	10, Two Times		213 vs. Charlotte, 2022		2 vs. S. Miss, 2022
	5 vs. Tulane, 2022		79 vs. Miami (OH), 2021		1 vs. USF, 2022
	3 vs. Pittsburgh, 2021		59 vs. Pittsburgh, 2021		1 vs. Pittsburgh, 2021
	6 vs. Syracuse, 2021		151 vs. E. Kentucky, 202	1	2 vs. Syracuse, 2021
	-		-		-
	1 vs. Cinci				
		2023 Career 2 vs. Wake Forest, 2022 10, Two Times 5 vs. Tulane, 2022 3 vs. Pittsburgh, 2021 6 vs. Syracuse, 2021 -	2023 Career 2023 2 vs. Wake Forest, 2022 10, Two Times 5 vs. Tulane, 2022 3 vs. Pittsburgh, 2021 6 vs. Syracuse, 2021 -	2023 Career 2023 Career 2 vs. Wake Forest, 2022 29 vs. Pitt, 2022 10, Two Times 213 vs. Charlotte, 2022 10, Two Times 213 vs. Charlotte, 2022 79 vs. Miami (OH), 2021 5 vs. Tulane, 2022 79 vs. Miami (OH), 2021 3 vs. Pittsburgh, 2021 59 vs. Pittsburgh, 2021 59 vs. Pittsburgh, 2021 6 vs. Syracuse, 2021 151 vs. E. Kentucky, 202	2023 Career 2023 Career 2023 2 vs. Wake Forest, 2022 29 vs. Pitt, 2022 29 vs. Pitt, 2022 213 vs. Charlotte, 2022 10, Two Times 213 vs. Charlotte, 2022 79 vs. Miami (OH), 2021 3 vs. Pittsburgh, 2021 59 vs. Pittsburgh, 2021 50 vs. P

DEFENSE

	Tackles		Sacks		Tackles for	or Loss
Name	2023	Career	2023	Career	2023	Career
#2 Jarvis Brownlee		11 vs. NC State, 20	22	1, Three Times		1.5 vs. Kentucky, 2022
#3 Quincy Riley		13 vs. FAU, 2021		1, Two Times		1, Three Times
#5 Josh Minkins		6, Four Times		1 vs. Wake For	est, 2022	1 vs. Wake Forest, 2022
#6 Stanquan Clark	-	-	-	-	-	-
#9 Ashton Gillotte		4 vs. NC State, 202		2 vs. Syracuse,	2022	3 vs. Florida State, 2021
#10 Ben Perry		8 vs. Syracuse, 202	2	-		1 vs. Florida State, 2022
#11 Cam'Ron Kelly		12 vs. Notre Dame,	2020	1 vs. Virginia Te	ech, 2020	-
#12 Popeye Williams		1, Three Times				
#13 Gilbert Frierson		8, Virginia Tech, 202	22	2 vs. Virginia Te	ech, 2020	3 vs. Clemson, 20202
#14 Stephen Herron		7 vs. UCLA, 2020		2 vs. Notre Dan	ne, 2022	2 vs. Notre Dame, 2022
#21 D'Angelo Hutchir	nson	4 vs. Wake Forest, 2	2022	-		-
#22 Keith Brown		7 vs. North Carolina	, 2022	-		1 vs. E. Washington, 2022
#26 M.J. Griffin		11, Two Times		1 vs. Houston, 2	2021	3 vs. Houston, 2021
#27 Devin Neal		8 vs. BYU, 2022				
#28 Trey Franklin		2, Three Times				
#29 Storm Duck		8 vs. Wake Forest, 2	2022			2 vs. Temple, 2019
#41 Ramon Puryear		2, Several Times		1 vs. UCF, 2022	2	1 vs. UCF, 2022
#43 Jack Reiger		3 vs. Cincinnati, 202				
#58 Jeff Clark		7 vs. Appalachian S	tate, 2020	2 vs. S. Miss, 2	021	2.5 vs. S. Miss, 2022
#90 Jermayne Lole		8 vs. Oregon State,	2019	1.5 vs. USC, 20)20	2 vs. Utah, 2018
#91 Tawfig Thomas		2 vs. Cincinnati, 202	22	-		-
#93 Jared Dawson		2, Several Times		1, Two Times		1, Two Times
#95 Mason Reiger		5 vs. Pitt, 2022		1, Three Times		2 vs. Clemson, 2022
#99 Dez Tell		4 vs. Florida State,	2022	1 vs. Cincinnati	, 2022	1 vs. Cincinnati, 2022

STAT NOTABLES

OFFENSIVE STAT NOTABLES CAREER 100-YARD RUSHING GAMES

son
5011
tate
icky
nati

Maurice Turner

	Dec. 17, 2022	160	Cincinnati
--	---------------	-----	------------

GAMES WITH A RUSHING TD					
Player	'22	'21	'20	'19	Tot
Jawhar Jordan	3	0	0	1	4
Maurice Turner	0	-	-	-	0
Isaac Guerendo	4	1	0	0	5

GAMES WITH MULTIPLE RUSHING TD

Player	'22	'21	'20	'19	Tot
Jawhar Jordan	1	0	0	0	1
Maurice Turner	0	0	0	0	0
Isaac Guerendo	1	0	0	0	1

CAREER 100-YARD RECEIVING GAMES

Ahmar	i Huggins	-Bruce	
Sept. 11,	2021	151	Eastern Kentucky

Jamari Thrash

Sept. 17, 2022	213	Charlotte
Nov. 12, 2022	164	La. Monroe
Nov. 19, 2022	136	James Madison
Nov. 26, 2022	167	Marshall

GAMES WITH A RECEIVING TD

Player	'22	'21	'20	'19	Tot
Jamari Thrash	6	3	2	0	11
Jadon Thompson	1	0	0	0	1
Jimmy Calloway	0	1	0	0	1

GAMES WITH MULTIPLE RECEIVING

TD					
Player	'22	'21	'20	'19	Tot
Jamari Thrash	1	0	0	0	1

DEFENSIVE STAT NOTABLES CAREER GAMES WITH 10+ TACKLES Jawhar Jordan

Jawnai Joruan		
Nov. 5, 2022	117	James Madison
Nov. 19, 2022	105	NC State
Nov. 26, 2022	145	Kentucky
Dec. 17, 2022	115	Cincinnati

Maurice Turner Dec. 17, 2022 160 Cincinnati

GAMES WITH A RUSHING TD

Jawhar Jorda	n	
Nov. 5, 2022	117	James Madison
Nov. 19, 2022	105	NC State
Nov. 26, 2022	145	Kentucky
Dec. 17, 2022	115	Cincinnati

Maurice Turner

Dec. 17, 2022	160	Cincinnati
---------------	-----	------------

GAMES WITH MULTIPLE RUSHING TD

IN	
117	James Madison
105	NC State
145	Kentucky
115	Cincinnati
	117 105 145

TURNOVER CHART

		Forced By Opponent			onent				
Opponent	Fum	Int	Tot Pt	s Off	Margin	Fum	Int	Tot	Pts Off
Georgia Tech									
Murray State									
Indiana									
Boston College	Э								
NC State									
Notre Dame									
Pitt									
Duke									
Virginia Tech									
Virginia									
Miami									
Kentucky									

REDZONE CHART

PUNTING

Georgia Tech

Murray State

Indiana Boston College NC State Notre Dame Pitt Duke Virginia Tech Virginia Miami Kentucky

Points After TD

	Louisville					Opponents				
Opponent	No.	TD	Run/Pass	Fg	Score%	No.	TD	FG	Score%	
Georgia Tech										
Murray State										
Indiana										
Boston Colleg	je									
NC State										
Notre Dame										
Pitt										
Duke										
Virginia Tech										
Virginia										
Miami										
Kentucky										

GAME-BY-GAME SPECIALIST STATS Field Goals Georgia Tech

Murray State
Indiana
Boston College
NC State
Notre Dame
Pitt
Duke
Virginia Tech
Virginia
Miami
Kentucky

GoCards.com

TEAM GAME-BY-GAME STATISTICS

	1st Score	Downs	Rushing No-Yds-TD	Passing (C-A-I-Yds-TD)	Total Offense (Play-Yds)	Punts NoAvg.	Fumbles NoLost	Penalties NoYds	KO Ret. NoYds	Punt Ret. NoYds	int. Ret. NoYds.	3rd-Down Conv.	тор
Louisville	7	15	31-137-1	17-23-2-197-0	54-334	3-45.7	2-1	7-50	5-111	11	0-0-0	5-11	27:29
Syracuse	31	23	40-207-2	19-26-0-241-2	66-449	3-41.3	0-0	18-107	0-0	2-21	2-30	6-11	32:31
Louisville	20	19	45-226-2	14-29-0-201-0	74-427	4-48.2	1-1	12-98	1-15	3-17	1-0	4-14	32:14
UCF	14	18	38-208-2	16-34-1-131-0	72-339	8-38.5	0-0	11-111	2-24	3-27	0-0	4-16	27:46
Florida St.	35	21	37-189-1	19-27-2-266-4	64-455	4-43.2	0-0	6-39	1-21	2-9	1-0	6-14	30:48
Louisville	31	25	44-252-3	21-34-1-243-1	78-495	5-46.4	2-2	11-81	2-33	3-14	2-20	5-14	29-12
USF	3	11	35-48-0	13-28-2-110-0	63-158	7-43.7	2-1	5-59	2-42	2-11	0-0	5-16	29:13
Louisville	41	28	46-283-4	19-30-259-1	76-542	3-44.3	2-1	6-25	0-0	3-0	2-0	4-13	30:47
Louisville	33	23	39-147-3	20-36-1-205-1	75-352	4-47.0	0-0	6-70	3-57	0-0	1-6	7-16	33:04
Boston College	34	17	36-150-1	18-21-1-304-3	57-454	3-37.7	2-2	13-83	2-49	1-0	1-0	2-9	26:56
Louisville	34	24	46-198-3	17-30-2-275-1	76-473	4-42.2	0-0	5-55	0-0	3-4	2-4	8-15	34:54
Virginia	17	18	25-6-1	24-34-1-313-1	59-319	4-44.2	1-1	8-66	3-37	1-0	2-26	3-12	25:06
Pittsburgh	10	19	37-168-1	16-29-2-158-0	66-326	4-37.5	4-2	7-57	0-0	33	0-0	4-11	32:32
Louisville	24	14	30-122-0	13-27-190-2	57-312	6-42.8	0-0	6-70	0-0	1-0	1-59	4-13	27:28
Wake Forest	21	29	46-92-1	26-44-4-310-2	90-402	4-49.8	5-4	3-15	5-94	0-0	0-0	8-16	33:36
Louisville	48	19	38-211-3	18-27-0-199-1	65-410	3-40.3	1-1	9-95	1-21	2-21	4-194	4-12	26:24
James Madison	10	9	36-141-1	4-15-0-52-0	51-193	7-43.9	0-0	7-70	1-3	2-16	0-0	3-13	29:38
Louisville	34	23	45-244-1	14-20-0-223-3	65-467	3-45.0	1-1	6-73	0-0	3-7	0-0	6-13	30:22
Louisville	16	15	30-150-1	23-37-1-250-1	67-400	6-47.5	3-1	6-65	1-18	3-35	0-0	3-14	28:09
Clemson	31	26	45-248-3	20-28-0-191-1	73-439	5-41.0	4-3	4-25	0-0	2-23	1-1	4-13	31:51
NC State	10	20	39-192-1	18-42-1-214-1	73-291	6-38.0	1-0	6-45	4-89	12	0-0	7-17	30:34
Louisville	25	16	31-77-0	12-25-0-153-0	64-345	5-40.2	0-0	7-60	2-98	2-4	1-0	6-16	29:26
Louisville	13	19	37-164-1	17-27-2-145-	64-309	4-44.5	2-1	5-57	0-0	1-30	0-0	4-12	27:15
Kentucky	26	17	42-158-0	11-19-0188-2	61-346	3-42.7	0-0	9-56	2-12	3-9	2-53	3-11	32:45
Cincinnati	7	11	38-55-0	7-15-0-83-1	53-138	7-42.3	3-2	5-55	5-119	0-0	2-39	2-12	27:31
Louisville	24	24	49-287-2	13-23-2-132-1	72-419	3-35.3	2-2	4-20	1-18	3-10	0-0	7-14	32:29

GAME-BY-GAME LEADERS

OPPONENT	PASSING	RUSHES	RUSH YARDS	RECEPTIONS	RECEIVING YARDS	TACKLES	TFL	SACKS
Georgia Tech								
Murray State								
Indiana								
Boston College								
NC State								
Notre Dame								
Pitt								
Duke								
Virginia Tech								
Virginia								
Miami								
Kentucky								

MISCELLANEOUS TRENDS

OPENING DRIVE - OFFENSE	
OPPONENT 1ST	2ND
Georgia Tech	
Murray State	
Indiana	
Boston College	
NC State	
Notre Dame	
Pitt	
Duke	
Virginia Tech	
Virginia	
Miami	
Kentucky	

GAME-OPE	NING DRIVES	OPPONENTS
OPPONENT	PTS PLAYS YDS	PTS PLAYS YDS
Georgia Tech		
Murray State		
Indiana		
Boston College		
NC State		
Notre Dame		
Pitt		
Duke		
Virginia Tech		
Virginia		
Miami		
Kentucky		

SCORING D	RIVE	ANALY	SIS	
	LOUIS	SVILLE	OPPO	VENTS
YARDAGE	TD	FG	TD	FG
Georgia Tech				
Murray State				
Indiana				
Boston College				
NC State				
Notre Dame				
Pitt				
Duke				
Virginia Tech				
Virginia				
Miami				
Kentucky				

OPENING OPPONENT	DRIVE - DEFENSE	2ND
	191	200
Georgia Tech		
Murray State		
Indiana		
Boston College		
NC State		
Notre Dame		
Pitt		
Duke		
Virginia Tech		
Virginia		
Miami		
Kentucky		

SECOND HALF OPENING DRIVES LOUISVILLE OPPONENTS							
OPPONENT	PTS PLAYS YDS	PTS PLAYS YDS					
Georgia Tech							
Murray State							
Indiana							
Boston College							
NC State							
Notre Dame							
Pitt							
Duke							
Virginia Tech							
Virginia							
Miami							
Kentucky							

THREE-AND-OUTS LOUISVILLE OPPONENTS								
OPPONENT	3-&-OUTS/DRIVES	3-&-OUTS/DRIVES						
Georgia Tech								
Murray State								
Indiana								
Boston College								
NC State								
Notre Dame								
Pitt								
Duke								
Virginia Tech								
Virginia								
Miami								
Kentucky								

CARDINALS OPPONENT RESULT	ON CO FLIP	IN FLIPS DECISION
Georgia Tech		
Murray State		
Indiana		
Boston College		
NC State		
Notre Dame		
Pitt		
Duke		
Virginia Tech		
Virginia		
Miami		

GIVEAWAYS/TAKEAWAYS

	GIVEAWAY		TA	TAKEAWAY			
OPPONENT	FUM	INT	TOTAL	FUM	INT	TOTAL	DIF
Georgia Tech							
Murray State							
Indiana							
Boston College							
NC State							
Notre Dame							
Pitt							
Duke							
Virginia Tech							
Virginia							
Miami							
Kentucky							

WEATHER CONDITIONS
OPPONENT HOME/AWAY TEMP.WINDGeorgia TechMurray StateIndianaBoston CollegeNC StateNotre DamePittDukeVirginia TechVirginiaMiamiKentucky

GoCards.com

NCAA Rankings/ACC Rankings

INCAA Kalikiiiys/ACC Ka		IYS	
3rd Down Conversion Pct (130 ranked)	80	8	0.379
3rd Down Conversion Pct Defense (130 ranked)	20	3	0.331
4th Down Conversion Pct (130 ranked)	106	9	0.400
4th Down Conversion Pct Defense (130 ranked)	1	1	0.190
Completion Percentage (130 ranked)	82	9	0.592
Defensive TDs (67 ranked)	12	2	3
Fewest Penalties (129 ranked)	107	11	90
Fewest Penalties Per Game (129 ranked)	102	8	6.92
Fewest Penalty Yards (130 ranked)	119	14	858
Fewest Penalty Yards Per Game (130 ranked)	119	14	66.00
First Downs Defense (130 ranked)	36	6	238
First Downs Offense (130 ranked)	67	8	264
Fumbles Lost (130 ranked)	110	11	12
Fumbles Recovered (130 ranked)	2	2	15
Kickoff Return Defense (130 ranked)	36	3	18.15
Kickoff Returns (130 ranked)	6	3	24.73
Net Punting (130 ranked)	30	4	40.15
Passes Had Intercepted (130 ranked)	84	10	12
Passes Intercepted (130 ranked)	14	2	15
Passing Offense (130 ranked)	98	12	205.5
Passing Yards Allowed (130 ranked)	22	3	197.0
Passing Yards per Completion (130 ranked)	59	6	12.26
Punt Return Defense (130 ranked)	34	4	5.52
Punt Returns (130 ranked)	102	12	5.04
Red Zone Defense (130 ranked)	11	1	0.744
Red Zone Offense (130 ranked)	70	6	0.830
Rushing Defense (130 ranked)	37	5	133.2
Rushing Offense (130 ranked)	23	2	200.6
Sacks Allowed (130 ranked)	64	6	2.08
Scoring Defense (130 ranked)	11	1	19.2
Scoring Offense (130 ranked)	73	8	26.9
Tackles for Loss Allowed (130 ranked)	74	8	5.77
Team Passing Efficiency (130 ranked)	96	9	125.37
Team Passing Efficiency Defense (130 ranked)	41	5	124.92
Team Sacks (130 ranked)	1	1	3.85
Team Tackles for Loss (130 ranked)	7	2	7.5
Time of Possession (130 ranked)	61	7	30:04
Total Defense (130 ranked)	23	5	330.2
Total Offense (130 ranked)	48	6	406.2
Turnover Margin (130 ranked)	24	3	0.46
Turnovers Gained (130 ranked)	3	1	30
Turnovers Lost (130 ranked)	116	12	24

NCAA Individual Rankings/ACC Rankings

NCAA Individua	ai Rankings	ACC/	Rank	ings
All Purpose	Jawhar Jordan	80	7	96.38
	Tyler Hudson	108	9	86.17
Combined Kick Returns	Jawhar Jordan	64	5	353
	Braden Smith	181	21	141
Completion Percentage	Malik Cunningham	60	7	0.624
Completions Per Game	Malik Cunningham	90	11	13.6
Field Goal Percentage	James Turner	12	3	0.909
Field Goals Per Game	James Turner	17	2	1.54
Forced Fumbles (13 ranked)	Yasir Abdullah	6	2	0.31
	Monty Montgomery	6	2	0.31
Fumbles Recovered	MoMo Sanogo	3	1	3
	YaYa Diaby	22	5	2
	Ashton Gillotte	22	5	2
	Dorian Jones	22	5	2
Interceptions Per Game	Quincy Riley	76	6	0.2
Kickoff Return TDs	Jawhar Jordan	2	1	1
Passing Efficiency	Malik Cunningham	78	8	130.3
Passing TDs	Malik Cunningham	119	13	8
¥	Brock Domann	163	19	4
Passing Yards (130 ranked)	Malik Cunningham	104	12	1,568
Passing Yards Per Game	Malik Cunningham	93	11	156.8
0	Brock Domann	112	13	99.8
Passing Yards per Completion	Malik Cunningham	71	8	11.53
Points Responsible For	Malik Cunningham	76	8	120
I	James Turner	127	14	98
Points ResponsibleFor	Malik Cunningham	52	7	12
	James Turner	144	15	7.5
Punt Returns	Braden Smith	40	6	5
Punting	Mark Vassett	17	3	44.6
Receiving Yards	Tyler Hudson	26	4	1,034
Receiving Yards Per Game	Tyler Hudson	22	4	86.2
Receptions Per Game	Tyler Hudson	36	5	5.8
Rush Yards Per Carry	Jawhar Jordan	32	3	5.74
	Malik Cunningham	72	6	4.96
Rushing TDs	Malik Cunningham	28	4	12
	Tiyon Evans	136	15	6
Rushing Yards	Jawhar Jordan	78	5	815
	Malik Cunningham	155	12	560
	Tiyon Evans	176	16	525
Rushing Yards Per Game	Jawhar Jordan	83	6	62.7
	Malik Cunningham	110	8	56
Sacks	Yasir Abdullah	22	2	0.73
	YaYa Diaby	31	6	0.69
	Ashton Gillotte	51	10	0.58
Scoring	James Turner	47	6	7.5
0	Malik Cunningham	60	8	7.2
Total Interceptions	Quincy Riley	43	3	3
Total Offense	Malik Cunningham	75	9	212.8
	Brock Domann	134	14	106.2
Total Points Scored	James Turner	43	7	98
	Malik Cunningham	117	14	72
Total Tackles	MoMo Sanogo	154	18	6.8
	Monty Montgomery	340	37	5.4
Total Touchdowns	Malik Cunningham	37	5	12
Yards per Pass Attempt	Malik Cunningham	65	8	7.19
Yards per Reception	Tyler Hudson	102	9	14.99
	Marshon Ford	177	20	13.15
			20	10.10

THE LAST TIME...

Rushing	Louisville	Opponent
Had 400 or more yards:	411, Syracuse, 2017	517, Kentucky, 2019
Had 300-399 yards:	384, Duke, 2021	362, Kentucky, 2021
Had 200-299 yards:	287, Cincinnati, 2022	248, Clemson, 2022
Had 51-100 yards:	96, Notre Dame, 2020	55, Cincinnati, 2022
Had 1-50 yards:	47, Boston College, 2018	6, Virginia, 2022
Had fewer than 0 yards:	-1, Pittsburgh, 2015	-14, Boston College, 2015
Had 70 or more rush attempts:	71, Wichita State, 1977	73, Army, 1991
Had 60-69 rush attempts:	66, Northern Illinois, 1996	61, Boston College, 2018
Had 50-59 rush attempts:	51, Kentucky, 2019	55, Air Force, 2021
Had seven or more rush touchdowns:	7, Florida State, 2016	7, Kentucky, 2021
Had six rush touchdowns:	6, Murray State, 2014	6, Kentucky, 2019
Had five rush touchdowns:	5, Syracuse, 2017	5, Virginia Tech, 2020
Had four rush touchdowns:	4, USF, 2022	4, Ole Miss, 2021
Passing	Louisville	Opponent
Had 500 or more yards:	555, Syracuse, 2007	571, Kentucky, 1998
Had 400-499 yards:	428, Boston College, 2019	487, Virginia, 2021
Had 300-399 yards:	303, Duke, 2021	310, Wake Forest, 2022
Had 200-299 yards:	250, Clemson, 2022	214. NC State, 2022
Had fewer than 75 yards:	26, Tulsa, 1991	52, James Madison, 2022
Had 50 or more pass attempts:	54. Wake Forest, 2018	50, Duke, 2021
Had 40-49 pass attempts:	40, Florida State, 2021	42, NC State, 2022
Had 30-39 pass attempts:	37, Clemson, 2022	34, Virginia, 2022
Had 20 or fewer pass attempts:	20. James Madison, 2022	15, Cincinnati, 2022
Had 30 or more pass completions:	30. Wake Forest, 2018	33, Duke, 2021
Had 20-29 pass completions:	23. Clemson, 2022	20, Clemson, 2022
Had fewer than 10 pass completions:	9, Boston College, 2021	7, Cincinnati, 2022
Had six or more passing touchdowns:	8, Charlotte, 2016	6, Miami, 2019
Had five passing touchdowns:	5, Duke, 2021	5, Wake Forest, 2019
Had four passing touchdowns:	4, Syracuse, 2021	4, Florida State, 2022
Had three passing touchdowns:	3, James Madison, 2022	3, Boston College, 2022
Had zero passing touchdowns:	0, NC State, 2022	0, James Madison, 2022
Had seven passes intercepted:	7, Tennessee St., 1984	Never
	6, Florida State, 1991	
Had six passes intercepted:	5, SMU, 1984	6, Army, 1983 5. Houston, 2000
Had five passes intercepted: Had four passes intercepted:	4, Mississippi State, 2017	4, Wake Forest, 2022
Had three passes intercepted:	3, Virginia Tech, 2020	3, Purdue, 2017
	0, NC State, 2022	0, Cincinnati, 2022
Did not throw an interception:	11, USF, 2022	12. Wake Forest, 2022
Completed passes to 10 or more players:	9, Boston College, 2022	9, Clemson, 2022
Completed passes to nine players: Completed passes to eight players:	8, Wake Forest, 2022	8, Florida State, 2022
	0, Wake Folest, 2022	6, FIOIIda State, 2022
TOTAL OFFENSE	Louisville	Opponent
Had 700 or more yards:	727, Syracuse, 2017	801, Kentucky, 1998
Had 600-699 yards:	687, Duke, 2021	668, Wake Forest, 2019
Had 500-599 yards:	542, USF, 2022	511, Kentucky, 2021
Had 400-499 yards:	419, Cincinnati, 2022	439, Clemson, 2022
Had fewer than 100 yards:	13, Arizona State, 1992	80, Murray State, 2017
Ran 85 or more plays:	85, Miami, 2020	90, Wake Forest, 2022
Ran 55 or fewer plays:	54, Syracuse, 2022	53, Cincinnati, 2022
SCORING	Louisville	Opponent
Scored 80 or more points:	100, Washington (Tenn.), 1913	105, Murray State, 1932
Scored 70-79 points:	70, Charlotte, 2016	77, Clemson, 2018
Scored 60-69 points:	62, Duke, 2021	66, Georgia Tech, 2018
Scored 50-59 points:	56, Syracuse, 2019	52, Kentucky, 2021
Scored 40-49 points:	48, Wake Forest, 2022	43, Ole Miss, 2021
Scored 30-39 points:	34, James Madison, 2022	31, Clemson, 2022
Scored 0 points:	0. Florida State. 2000	0. Syracuse, 2020
Won by 45 points or more:	46, Syracuse, 2000	46, Kentucky, 2018
Won by 30-44 points:	38, USF, 2022	31, Kentucky, 2010
Won by 20-29 points:	24, James Madison, 2022	24, Syracuse, 2022
Scored on first drive of game:	James Madison, 2022	Clemson, 2022
Recorded a safety:	Syracuse. 2014	Florida State, 2020
Recorded two or more safeties:	Syracuse, 2014 Syracuse, 2014	Florida State, 2020 Florida State, 1979
Scored on a blocked field goal:	West Virginia, 2011	Never
Scored on first offensive play of game:	Virginia, 2021	Western Kentucky, 2020
ocored on mot onensive play of game.	virginia, ZUZ I	WESIGHI REHLUCKY, ZUZU

THE LAST TIME...

URNOVERS	Louisville	Opponent
ost eight or more turnovers:	9, Southern Miss, 1982	8, Wake Forest, 2022
ost seven turnovers:	South Florida, 2007	NC State, 1994
ost six turnovers:	Southern Miss, 1996	Houston, 2000
ost five turnovers:	West Virginia, 2008	Clemson, 2016
ost four turnovers:	Cincinnati, 2022	Pitt, 2022
ost four or more fumbles:	4, Southern Miss, 2002	4, Wake Forest, 2022
nrew four or more interceptions:	4, Mississippi State, 2017	4, Wake Forest, 2022
		· · ·
id not commit a turnover:	NC State, 2022	Kentucky, 2022
ost a game and did not commit a turnover:	Air Force, 2021	James Madison, 2022
wo turnovers returned for TD:	Wake Forest, 2022	Kentucky, 2014
wo interceptions returned for TD:	Wake Forest, 2022	East Carolina, 1997
vo fumbles returned for TD:	Tennessee Tech, 2008	Kentucky, 2008
	,	, ·
EFENSE	Louisville	Opponent
ecorded 10 or more sacks:	10, Grambling, 2000	11, Houston, 2016
		TCU. 2001
ecorded nine sacks:	Rutgers, 2010	
ecorded eight sacks:	Wake Forest, 2022	Louisiana State, 2006
ecorded seven sacks:	Cincinnati, 2022	Pitt, 2020
ecorded six sacks:	Florida State, 2021	Kentucky, 2019
ecorded five sacks:	NC State, 2022	Clemson, 2019
ecorded 10 or more TFL:	10, Cincinnati, 2022	10, James Madison, 2022
roke up 10 or more passes:	12, Florida State, 2020	10, Wake Forest, 2017
PECIAL TEAMS	Louisville	Opponent
eturned a punt for TD:	Eastern Kentucky, 2021	Clemson, 2014
eturned a blocked punt for TD:	Connecticut, 2013	Boston College, 2018
ocked punt for a safety:	Texas Christian, 2002	Rutgers, 2005
eturned a kickoff for TD:	NC State, 2022	Alabama, 2018
ocked a punt:	Wake Forest, 2018	Duke, 2021
unted 10 or more times:	10, Boston College, 2018	11, Indiana State, 2018
d not record a punt:	Kentucky, 2017	Kentucky, 2018
ocked a field goal:	Western Kentucky, 2018	Syracuse, 2018
ocked a PAT:	Georgia Tech, 2020	Boston College, 2022
ecovered an onside kick:	Miami, 2020	Virginia, 2019
ade five or more field goals:	Never	5, Tulane, 1997
lade four field goals:	NC State, 2022	Kentucky, 2022
cored via offense, defense & special teams:	Connecticut, 2013	Alabama, 2018
IISCELLANEOUS	Louisville	Opponent
ad 30 or more first downs:	31, Wake Forest, 2018	31, Ole Miss, 2021
		· · ·
ad 10 or fewer first downs:	10, 2020	9, James Madison, 2022
ad 20 or more penalties:	Never	Never
ad 15-19 penalties:	17, Syracuse, 2018	18, Syracuse, 2022
ad 100 or more penalty yards:	121, Miami, 2019	111, UCF, 2022
ad fewer than 25 penalty yards:	20, Cincinnati, 2022	15, Wake Forest, 2022
ad zero penalties:	Wake Forest, 2017	Pittsburgh, 2011
ad 35+ minutes of possession:	35:52, Ole Miss, 2021	35:26, Air Force, 2021
coring drive of 15 or more plays:	15, Florida State, (TD), 2021	17 (FG), Air Force, 2021
coring drive of 99 yards:	Kentucky, 2017	NC State, 2018
DIVIDUAL		
USHING		
ushed 30 or more times:	31, Maurice Turner vs. Cincinnati, 2022	
ushed for 300 or more yards:	Never	
ushed for 200-299 yards:	224, Malik Cunningham at Duke, 2021	
ushed for 150-199 yards:	160, Maurice Turner vs. Cincinnati, 2022	
B rushed for 100 or more yards:	113, Malik Cunningham vs. USF, 2022	
B rushed for a TD of 50 or more yards:		
ad four or more rushing touchdowns:	72, Malik Cunningham at Duke, 2021	
	4, Lamar Jackson vs. Florida State, 2016	
ad three rushing touchdowns:	4, Lamar Jackson vs. Florida State, 2016 Malik Cunningham at Boston College, 2022	
ad three rushing touchdowns:	4, Lamar Jackson vs. Florida State, 2016	
ad three rushing touchdowns: ad a run of 80 or more yards:	4, Lamar Jackson vs. Florida State, 2016 Malik Cunningham at Boston College, 2022	
ad three rushing touchdowns: ad a run of 80 or more yards: ad a run of 70-79 yards:	4, Lamar Jackson vs. Florida State, 2016 Malik Cunningham at Boston College, 2022 90, Javian Hawkins vs. Virginia Tech, 2020 71, Tiyon Evans vs. James Madison, 2022) vs. Cincinnati 2022
ad three rushing touchdowns: ad a run of 80 or more yards: ad a run of 70-79 yards: ad two or more players with 100+ rush yards:	4, Lamar Jackson vs. Florida State, 2016 Malik Cunningham at Boston College, 2022 90, Javian Hawkins vs. Virginia Tech, 2020 71, Tiyon Evans vs. James Madison, 2022 Maurice Turner (160) and Jawhar Jordan (115	
ad three rushing touchdowns: ad a run of 80 or more yards: ad a run of 70-79 yards: ad two or more players with 100+ rush yards:	4, Lamar Jackson vs. Florida State, 2016 Malik Cunningham at Boston College, 2022 90, Javian Hawkins vs. Virginia Tech, 2020 71, Tiyon Evans vs. James Madison, 2022	
ad three rushing touchdowns: ad a run of 80 or more yards: ad a run of 70-79 yards: ad two or more players with 100+ rush yards: ad two players with 150+ rush yards:	4, Lamar Jackson vs. Florida State, 2016 Malik Cunningham at Boston College, 2022 90, Javian Hawkins vs. Virginia Tech, 2020 71, Tiyon Evans vs. James Madison, 2022 Maurice Turner (160) and Jawhar Jordan (115	
ad three rushing touchdowns: ad a run of 80 or more yards: ad a run of 70-79 yards: ad two or more players with 100+ rush yards: ad two players with 150+ rush yards: ASSING	4, Lamar Jackson vs. Florida State, 2016 Malik Cunningham at Boston College, 2022 90, Javian Hawkins vs. Virginia Tech, 2020 71, Tiyon Evans vs. James Madison, 2022 Maurice Turner (160) and Jawhar Jordan (115 Lamar Jackson (199) and Brandon Radcliff (15	
ad three rushing touchdowns: ad a run of 80 or more yards: ad a run of 70-79 yards: ad two or more players with 100+ rush yards: ad two players with 150+ rush yards: ASSING assed for 400 or more yards:	4, Lamar Jackson vs. Florida State, 2016 Malik Cunningham at Boston College, 2022 90, Javian Hawkins vs. Virginia Tech, 2020 71, Tiyon Evans vs. James Madison, 2022 Maurice Turner (160) and Jawhar Jordan (115 Lamar Jackson (199) and Brandon Radcliff (15 417, Lamar Jackson at Marshall, 2016	
ad three rushing touchdowns: ad a run of 80 or more yards: ad a run of 70-79 yards: ad two or more players with 100+ rush yards: ad two players with 150+ rush yards: ASSING assed for 400 or more yards: assed for 300-399 yards:	4, Lamar Jackson vs. Florida State, 2016 Malik Cunningham at Boston College, 2022 90, Javian Hawkins vs. Virginia Tech, 2020 71, Tiyon Evans vs. James Madison, 2022 Maurice Turner (160) and Jawhar Jordan (115 Lamar Jackson (199) and Brandon Radcliff (15 417, Lamar Jackson at Marshall, 2016 303, Malik Cunningham at Duke, 2021	
ad three rushing touchdowns: ad a run of 80 or more yards: ad a run of 70-79 yards: ad two or more players with 100+ rush yards: ad two players with 150+ rush yards: ASSING assed for 400 or more yards: assed for 300-399 yards:	4, Lamar Jackson vs. Florida State, 2016 Malik Cunningham at Boston College, 2022 90, Javian Hawkins vs. Virginia Tech, 2020 71, Tiyon Evans vs. James Madison, 2022 Maurice Turner (160) and Jawhar Jordan (115 Lamar Jackson (199) and Brandon Radcliff (15 417, Lamar Jackson at Marshall, 2016	
ad three rushing touchdowns: ad a run of 80 or more yards: ad a run of 70-79 yards: ad two or more players with 100+ rush yards: ad two players with 150+ rush yards: ASSING assed for 400 or more yards: assed for 300-399 yards: ttempted 45 or more passes:	4, Lamar Jackson vs. Florida State, 2016 Malik Cunningham at Boston College, 2022 90, Javian Hawkins vs. Virginia Tech, 2020 71, Tiyon Evans vs. James Madison, 2022 Maurice Turner (160) and Jawhar Jordan (115 Lamar Jackson (199) and Brandon Radcliff (15 417, Lamar Jackson at Marshall, 2016 303, Malik Cunningham at Duke, 2021 54, Jawon Pass vs. Wake Forest, 2018	
ad three rushing touchdowns: ad a run of 80 or more yards: ad a run of 70-79 yards: ad two or more players with 100+ rush yards: ad two players with 150+ rush yards: ASSING assed for 400 or more yards: assed for 300-399 yards: ttempted 45 or more passes: ompleted 40 or more passes:	4, Lamar Jackson vs. Florida State, 2016 Malik Cunningham at Boston College, 2022 90, Javian Hawkins vs. Virginia Tech, 2020 71, Tiyon Evans vs. James Madison, 2022 Maurice Turner (160) and Jawhar Jordan (115 Lamar Jackson (199) and Brandon Radcliff (15 417, Lamar Jackson at Marshall, 2016 303, Malik Cunningham at Duke, 2021 54, Jawon Pass vs. Wake Forest, 2018 45, Brian Brohm vs. Syracuse, 2007	
ad three rushing touchdowns: ad a run of 80 or more yards: ad a run of 70-79 yards: ad two or more players with 100+ rush yards: ad two players with 150+ rush yards: ASSING assed for 400 or more yards: assed for 300-399 yards: ttempted 45 or more passes: ompleted 40 or more passes: ompleted 30-39 passes:	4, Lamar Jackson vs. Florida State, 2016 Malik Cunningham at Boston College, 2022 90, Javian Hawkins vs. Virginia Tech, 2020 71, Tiyon Evans vs. James Madison, 2022 Maurice Turner (160) and Jawhar Jordan (115 Lamar Jackson (199) and Brandon Radcliff (15 417, Lamar Jackson at Marshall, 2016 303, Malik Cunningham at Duke, 2021 54, Jawon Pass vs. Wake Forest, 2018 45, Brian Brohm vs. Syracuse, 2007 30, Jawon Pass vs. Wake Forest, 2018	
lad there rushing touchdowns: lad a run of 80 or more yards: lad a run of 70-79 yards: lad two or more players with 100+ rush yards: lad two players with 150+ rush yards: ASSING assed for 400 or more yards: assed for 300-399 yards: ttempted 45 or more passes: completed 40 or more passes: completed 30-39 passes: hrew five or more touchdown passes: hrew five or more touchdown passes:	4, Lamar Jackson vs. Florida State, 2016 Malik Cunningham at Boston College, 2022 90, Javian Hawkins vs. Virginia Tech, 2020 71, Tiyon Evans vs. James Madison, 2022 Maurice Turner (160) and Jawhar Jordan (115 Lamar Jackson (199) and Brandon Radcliff (15 417, Lamar Jackson at Marshall, 2016 303, Malik Cunningham at Duke, 2021 54, Jawon Pass vs. Wake Forest, 2018 45, Brian Brohm vs. Syracuse, 2007	

THE LAST TIME...

IHE LASI IIME	
Threw five or more interceptions:	6, Erik Watts vs. Florida State,1991
Threw four interceptions:	Lamar Jackson vs. Mississippi State, 2017
Completed a pass of 75 or more yards:	76, Malik Cunningham at NC State, 2021
Completed a pass to 10 or more receivers:	10, Malik Cunningham vs. Kentucky, 2021
RECEIVING	
Caught 15 or more passes:	15. Arnold Jackson at Cincinnati. 1999
Had 200 or more receiving yards:	214. DeVante Parker vs. Florida State. 2014
Caught three touchdowns:	3, Tutu Atwell vs. Western Kentucky, 2019
Had two players with 100+ yards receiving:	Dez Fitzpatrick (110) and Braden Smith (110) vs. Western Kentucky, 2020
Had three players with 100+ yards receiving:	Tutu Atwell (110), Seth Dawkins (170), and Dez Fitzpatrick (100) vs. Mississippi State, 2019
TOTAL OFFENSE	
Had 500 or more yards:	527, Malik Cunningham at Duke, 2021
Had 400-499 yards:	427, Malik Cunningham at Boston College, 2020
QB had 100 yards or more passing AND rushing:	Malik Cunningham vs. USF, 2022
DEFENSE	
Intercepted three or more passes:	3, Gerod Holliman at Boston College, 2014
Intercepted two passes:	Quincy Riley vs. Wake Forest, 2022
Recovered two or more fumbles:	2, Chucky Williams at Clemson, 2016
Forced two or more fumbles:	2. Yasir Abdullah at Clemson. 2022
Recorded four or more sacks:	4, Rodney Gnat vs. Eastern Kentucky, 2010
Recorded three sacks:	James Hearns vs. Virginia, 2016
Recorded 15 or more tackles:	15, Qwynnterrio Cole vs. Kentucky, 2021
Returned an interception for a touchdown:	Quincy Riley & Kei'Trel Clark vs. Wake Forest, 2022
Returned a fumble for a touchdown:	Kei'Trel Clark vs. Pitt, 2022
Recorded 4.5 or more tackles for loss in a game:	4.5, Devonte' Fields at Kentucky, 2015
SPECIAL TEAMS	
Scored 13 or more points kicking:	13, James Turner vs. NC State, 2022
Made four or more field goals:	4, James Turner vs. NC State, 2022
Made two field goals of 50 or more yards:	Never
Made a field goal of 60 or more yards:	Never
Had a punt of 70 or more yards:	73, Mark Vassett at Florida State, 2021
Had a punt of 60-69 yards:	68, Mark Vassett at Clemson, 2022
Punted nine or more times:	9, Mason King at Boston College, 2018
Had 100 or more kick return yards:	111, Jawhar Jordan at Syracuse, 2022
Had a kickoff return for a TD:	Jawhar Jordan vs. NC State, 2022
Had 100 or more punt return yards:	130, Jaire Alexander vs. Florida State, 2016
Had a punt return for a TD:	Braden Smith vs. Eastern Kentucky, 2021
Blocked a punt:	Yasir Abdullah vs. Wake Forest, 2018
Blocked a field goal:	Jared Goldwire vs. Western Kentucky, 2018
Returned a blocked field goal for touchdown:	Andrew Johnson at West Virginia, 2011
Blocked a PAT:	Jared Goldwire at Georgia Tech, 2020

RESULTS

	Date	Opponent		Score	Overall	Conf	Time	Attend
*	09/03/2022	at Syracuse	L	7-31	0-1	0-1	3:11	37110
	09/09/2022	at UCF	W	20-14	1-1	0-1	3:37	44412
*	09/16/2022	Florida St.	L	31-35	1-2	0-2	3:51	46459
	09/24/2022	South Fla.	W	41-3	2-2	0-2	3:34	41217
*	10/01/2022	at Boston College	L	33-34	2-3	0-3	3:38	38517
*	10/08/2022	at Virginia	W	34-17	3-3	1-3	3:13	38009
*	10/22/2022	Pittsburgh	W	24-10	4-3	2-3	3:16	41840
*	10/29/2022	Wake Forest	W	48-21	5-3	3-3	3:28	39503
	11/05/2022	James Madison	W	34-10	6-3	3-3	3:19	42157
*	11/12/2022	at Clemson	L	16-31	6-4	3-4	3:22	80176
*	11/19/2022	NC State	W	25-10	7-4	4-4	3:35	38974
	11/26/2022	at Kentucky	L	13-26	7-5	4-4	3:13	58727
	12/17/2022	vs Cincinnati	W	24-7	8-5	4-4	3:21	15000

TEAM STATISTICS

	LOU	OPP
Scoring	350	249
Points per game	26.9	19.2
Points Off Turnovers	38	31
First Downs	264	238
Rushing	116	110
Passing	125	105
Penalty	23	23
Rushing Yardage	2608	1731
Yards gained rushing	2882	2242
Yards lost rushing	274	511
Rushing attempts	518	486
Average per rush	5.0	3.6
Average per game	200.6	133.2
TDs Rushing	25	13
Passing Yardage	2672	2561
Comp-Att-Int	218-368-12	211-362-15
Average per pass	7.3	7.1
Average per catch	12.3	12.1
Average per game	205.5	197.0
TDs Passing	13	17
Total offense	5280	4292
Total plays	886	848
Average per play	6.0	5.1
Average per game	406.2	330.2
Kick returns: #-Yards	15-371	27-490
Punt returns: #-Yards	28-141	23-127
Int returns: #-Yards	15-214	12-176
Kick return average	24.7	18.1
Punt return average	5.0	5.5
Int return average	14.3	14.7
Fumbles-Lost	16-12	22-15
Penalties-Yards	90-858	101-724
Average per game	66.0	55.7
Punts-Yards	53-2335	64-2681
Average per punt	44.1	41.9
Net punt average	39.9	39.4
Kickoffs-Yards	72-4369	57-3533
Average per kick	60.7	62.0
Net kick average	39.2	38.0

TEAM STATISTICS (cont.)

	LOU	OPP
Time of possession / game	30:04	29:58
3rd-down conversion	67/177	57/172
3rd-down pct	38%	33%
4rd-down conversion	12/30	4/21
4rd-down pct	40%	19%
Sacks by-Yards	50-347	27-174
Misc Yards	0	0
Touchdowns scored	42	30
Field goals - attempts	20-22	13-17
On-Side kicks	0-0	0-0
Red-zone scores	(39-47) 83%	(32-43) 74%
Red-zone touchdowns	(23-47) 49%	(21-43) 49%
PAT-attempts	(38-39) 97%	(30-30) 100%
2-point conversion-attempts	(0-2) 0%	(0-0) 0%
Attendance	250150	296951
Games / Avg per game	6/41692	6/49492
Neutral site games	-	1/15000

Score by Periods

Team	1st	2nd	3rd	4th	ОТ	тот
Louisville	69	108	88	85	0	350
Opponents	75	72	48	54	0	249

INDIVIDUAL STATISTICS

Rushing

Player	gp	att	gain	loss	net	avg	td	lg	avg/g
Jawhar Jordan	13	142	843	28	815	5.7	4	49	62.7
Malik Cunningham	10	113	695	135	560	5.0	12	43	56.0
Tiyon Evans	8	83	536	11	525	6.3	6	71	65.6
Maurice Turner	8	65	322	8	314	4.8	0	48	39.3
Trevion Cooley	7	59	284	6	278	4.7	2	26	39.7
Brock Domann	10	32	135	71	64	2.0	1	44	6.4
Jalen Mitchell	5	10	50	2	48	4.8	0	24	9.6
Braden Smith	13	0	6	0	6	0.0	0	6	0.5
Grant Goodman	2	3	5	0	5	1.7	0	4	2.5
Ahmari Huggins-Bruce	12	3	6	2	4	1.3	0	5	0.3
Team	13	7	0	11	-11	-1.6	0	0	-0.8
Total	13	518	2882	274	2608	5.0	25	71	200.6
Opponents	13	486	2242	511	1731	3.6	13	46	133.2

Passing

Player	gp	effic	comp-att-int	pct	yds	td	lg	avg/g
Malik Cunningham	10	130.3	136-218-5	62.4	1568	8	55	156.8
Brock Domann	10	113.9	79-144-6	54.9	998	4	54	99.8
Braden Smith	13	220.1	3-6-1	50.0	106	1	45	8.2
Total	13	125.4	218-368-12	59.2	2672	13	55	205.5
Opponents	13	124.9	211-362-15	58.3	2561	17	70	197.0

Receiving

Player	gp	no.	yds	avg	td	lg	avg/g
Tyler Hudson	12	69	1034	15.0	2	54	86.2
Marshon Ford	13	33	434	13.2	3	39	33.4
Ahmari Huggins-Bruce	12	31	365	11.8	2	55	30.4
Braden Smith	13	21	215	10.2	1	31	16.5
Maurice Turner	8	12	72	6.0	0	24	9.0
Jawhar Jordan	13	10	85	8.5	0	15	6.5
Trevion Cooley	7	9	66	7.3	1	17	9.4
Jaelin Carter	10	7	113	16.1	2	28	11.3
Chris Bell	9	7	105	15.0	0	29	11.7
Tiyon Evans	8	6	13	2.2	0	8	1.6
Dee Wiggins	3	4	67	16.8	0	23	22.3
Isaac Martin	13	2	11	5.5	1	10	0.8
Malik Cunningham	10	1	33	33.0	0	33	3.3
Dez Melton	12	1	8	8.0	0	8	0.7
Duane Martin	13	1	22	22.0	0	22	1.7
Francis Sherman	13	1	13	13.0	0	13	1.0
Josh Lifson	13	1	9	9.0	1	9	0.7
Elijah Downing	5	1	7	7.0	0	7	1.4
Bradley West	2	1	0	0.0	0	0	0.0
Total	13	218	2672	12.3	13	55	205.5
Opponents	13	211	2561	12.1	17	70	197.0

Punt Returns

Player	no.	yds	avg	td	lg
Braden Smith	28	141	5.0	0	30
Total	28	141	5.0	0	30
Opponents	23	127	5.5	0	17

Interceptions

Player	no.	yds	avg	td	lg
Quincy Riley	3	101	33.7	1	90
M.J. Griffin	2	28	14.0	0	28
Monty Montgomery	2	15	7.5	0	9
Yasir Abdullah	2	20	10.0	0	20
Jarvis Brownlee	2	4	2.0	0	4
Chandler Jones	1	0	0.0	0	0
Josh Minkins	1	0	0.0	0	0
Kei'Trel Clark	1	46	46.0	1	46
Rance Conner	1	0	0.0	0	0
Total	15	214	14.3	2	90
Opponents	12	176	14.7	0	34

Kick Returns

Player	no.	yds	avg	td	lg
Jawhar Jordan	14	353	25.2	1	98
Chris Bell	1	18	18.0	0	18
Total	15	371	24.7	1	98
Opponents	27	490	18.1	0	42

Fumble Returns

Player	no.	yds	avg	td	lg
Kei'Trel Clark	1	59	59.0	1	59
Dorian Jones	2	13	6.5	0	13
MoMo Sanogo	3	0	0.0	0	0
YaYa Diaby	2	0	0.0	0	0
Rance Conner	1	1	1.0	0	1
Ashton Gillotte	2	0	0.0	0	0
Yasir Abdullah	1	0	0.0	0	0
Dezmond Tell	1	0	0.0	0	0
K.J. Cloyd	1	0	0.0	0	0
Mason Reiger	1	0	0.0	0	0
Total	15	73	4.9	1	59
Opponents	12	50	4.2	0	15

INDIVIDUAL STATISTICS

Scoring PAT fg kick rush rcv pass dxp saf Player td pts James Turner -20-22 38-39 --98 --Malik Cunningham 12 -72 -Tiyon Evans 6 . -_ _ 36 Jawhar Jordan 5 _ -_ -30 _ 3 Marshon Ford _ . ----18 **Trevion Cooley** 3 ----Kei'Trel Clark 2 ---. Jaelin Carter 2 ----Ahmari Huggins-Bruce 2 -----Tyler Hudson 2 ---_ Isaac Martin 1 _ --_ . **Braden Smith** 1 -_ _ Josh Lifson 1 _ Brock Domann 1 ----Quincy Riley 1 6 _ _ -. 0 350 Total 42 20-22 38-39 0 0 0 0 Opponents 30 13-17 30-30 0 0 0 0 0 249

-	18	Braden Smith	1	13	6	6	1(06	112	8.0	6
-	12	Jalen Mitchell	5	5	10	48	0		48	9.0	6
-	12	Grant Goodman	2	2	3	5	0		5	2.!	5
-	12	Ahmari Huggins-Br	uce 1	12	3	4	0		4	0.3	3
-	12	Team	1	13	0	-11	0		-11	-0	.8
-	6	Total	1	L3	886	2608	2	672	528	0 40	6.2
-	6	Opponents	1	L3	848	1731	2	561	429	2 33	0.2
-	6										
-	6	Punting									
-	6	Player no	. yd	S	avg	lg	tb	fc	i20	50+	blk

52

1

53

64

2321

2335

2681

14

g

10 331

10

13

8

8 65

7 59

176

142

83

Field Goals

Player	fg	pct.	01-19	20-29	30-39	40-49	50-99	lg blk
James Turner	20-22	90.9	0-0	11-11	6-6	3-5	0-0	48 0
Opponents	13-17	76.5	1-1	2-2	7-10	3-3	0-1	47 0

FG Sequence

Team Name	Louisville	Opponents
UCF	41,(35),(35)	32
Florida St.	(36)	37,36
South Fla.	(29),(25)	(37)
Boston College	(24),(48)	(37),(26)
Virginia	(23),(20)	(47)
Pittsburgh	(48)	(37)
Wake Forest	(29),(39),47	
James Madison	(28),(35)	(34),52
Clemson	(22)	(19)
NC State	(26),(22),(30),(28)	(30)
Cincinnati	(48)	
Syracuse		(31)
Kentucky		(43),(29),(35),(40)

Numbers in (parentheses) indicate field goal was made

Kickoffs

Opponents

Mark Vassett

Team

Total

Player	no.	yds	avg	tb	ob	retn	net	ydIn
Brock Travelstead	71	4303	60.6	40	0			
James Turner	1	66	66.0	0	0			
Total	72	4369	60.7	40	0	27	39.2	25
Opponents	57	3533	62.0	38	0	16	38	27

44.6

14.0

44.1

41.9

plays rush pass total avg/g

1568

998

0

4 10

27 14 11 0

4 10 19 10 1

65 1

68

0 0 0 0 0 1

68

2128

1062

815

525

314

278

19 10

212.8

106.2

62.7

65.6

39.3

39.7

0

560

64

815 0

525 0

314 0

278

All Purpose

Player	g	rush	rcv	pr	kr	ir	total	avg/g
Jawhar Jordan	13	815	85	0	353	0	1253	96.4
Tyler Hudson	12	0	1034	0	0	0	1034	86.2
Malik Cunningham	10	560	33	0	0	0	593	59.3
Tiyon Evans	8	525	13	0	0	0	538	67.3
Marshon Ford	13	0	434	0	0	0	434	33.4
Maurice Turner	8	314	72	0	0	0	386	48.3
Ahmari Huggins-Bruce	12	4	365	0	0	0	369	30.8
Braden Smith	13	6	215	141	0	0	362	27.8
Trevion Cooley	7	278	66	0	0	0	344	49.1
Chris Bell	9	0	105	0	18	0	123	13.7
Jaelin Carter	10	0	113	0	0	0	113	11.3
Quincy Riley	13	0	0	0	0	101	101	7.8
Dee Wiggins	3	0	67	0	0	0	67	22.3
Brock Domann	10	64	0	0	0	0	64	6.4
Jalen Mitchell	5	48	0	0	0	0	48	9.6
Kei'Trel Clark	12	0	0	0	0	46	46	3.8
M.J. Griffin	12	0	0	0	0	28	28	2.3
Duane Martin	13	0	22	0	0	0	22	1.7
Yasir Abdullah	13	0	0	0	0	20	20	1.5
Monty Montgomery	13	0	0	0	0	15	15	1.2
Francis Sherman	13	0	13	0	0	0	13	1.0
Isaac Martin	13	0	11	0	0	0	11	0.8
Josh Lifson	13	0	9	0	0	0	9	0.7
Dez Melton	12	0	8	0	0	0	8	0.7
Elijah Downing	5	0	7	0	0	0	7	1.4
Grant Goodman	2	5	0	0	0	0	5	2.5
Jarvis Brownlee	13	0	0	0	0	4	4	0.3
Team	13	-11	0	0	0	0	-11	-0.8
Total	13	2608	2672	141	371	214	6006	462.0
Opponents	13	1731	2561	127	490	176	5085	391.2

Tiyon Evans Maurice Turner

Total Offense

Brock Domann

Jawhar Jordan

Trevion Cooley

Malik Cunningham

Player

PASSING

#3 Malik Cunningham	Comp	Att	Int	Pct	Yards	TD	Long	Sacked	Effic.
Syracuse	16	22	2	72.7	152	0	45	3-13	112.6
UCF	14	29	0	48.3	201	0	37	3-6	106.5
Florida St.	21	34	1	61.8	243	1	55	2-16	125.6
South Fla.	14	22	0	63.6	186	1	30	1-5	149.7
Boston College	19	28	0	67.9	186	1	29	2-9	135.4
Pittsburgh	10	21	1	47.6	122	2	29	1-3	118.3
Wake Forest	15	23	0	65.2	164	0	39	1-8	125.1
James Madison	14	20	0	70.0	223	3	44	3-20	213.2
Clemson	10	13	0	76.9	75	0	19	1-8	125.4
Kentucky	3	6	1	50.0	16	0	7	2-19	39.1
Totals	136	218	5	62.4	1568	8	55	19-107	130.3

#4 Braden Smith	Comp	Att	Int	Pct	Yards	TD	Long	Sacked	Effic.
Syracuse	1	1	0	100.0	45	0	45	0-0	478.0
Pittsburgh	1	1	0	100.0	33	0	33	0-0	377.2
Wake Forest	1	1	0	100.0	28	1	28	0-0	665.2
Clemson	0	1	0	0.0	0	0	0	0-0	0.0
Cincinnati	0	2	1	0.0	0	0	0	0-0	-100.0
Totals	3	6	1	50.0	106	1	45	0-0	220.1

#19 Brock Domann	Comp	Att	Int	Pct	Yards	TD	Long	Sacked	Effic.
South Fla.	5	8	0	62.5	73	0	26	0-0	139.2
Boston College	1	8	1	12.5	19	0	19	0-0	7.5
Virginia	17	30	2	56.7	275	1	32	0-0	131.3
Pittsburgh	2	5	0	40.0	35	0	28	1-11	98.8
Wake Forest	2	3	0	66.7	7	0	9	0-0	86.3
Clemson	13	23	1	56.5	175	1	54	3-25	126.1
NC State	12	25	0	48.0	153	0	38	1-2	99.4
Kentucky	14	21	1	66.7	129	1	27	2-21	124.5
Cincinnati	13	21	1	61.9	132	1	24	1-8	120.9
Totals	79	144	6	54.9	998	4	54	8-67	113.9

RUSHING

Player	No-Yds/TD	SU	UCF	FSU	USF	BC	UVa	UP	WF	JMU	CU	NCSU	UK	UC
Jawhar Jordan	142-815/4	4-11/0	3-10/0	17-91/0	8-38/0	10-23/0	11-29/1	5-13/0	9-45/0	17-117/0	11-73/0	16-105/1	22-145/0	9-115/2
Malik Cunningham	113-560/12	13-34/0	17-121/1	17-127/2	9-113/3	15-62/3	DNP	9-46/0	9-38/2	145/0	5-20/0	DNP	5-4/1	DNP
Tiyon Evans	83-525/6	13-89/1	19-75/1	DNP	13-51/1	8-48/0	DNP	DNP	11-106/1	10-126/1	7-28/1	2-2/0	DNP	DNP
Maurice Turner	65-314/0	DNP	DNP	-	3-3/0	-	7-23/0	DNP	DNP	DNP	2-36/0	15-59/0	7-33/0	31-160/0
Trevion Cooley	59-278/2	-	DNP	10-34/1	11-75/0	6-14/0	18-77/1	11-75/0	3-3/0	DNP	DNP	DNP	DNP	DNP
Brock Domann	32-64/1	DNP	DNP	DNP	1-3/0	-	9-71/1	210/0	11/0	-	57/0	6-26/0	318/0	5-0/0
Jalen Mitchell	10-48/0	1-3/0	3-26/0	DNP	DNP	DNP	DNP	1-2/0	3-16/0	2-1/0	DNP	DNP	DNP	DNP
Grant Goodman	3-5/0	DNP	DNP	DNP	1-0/0	DNP	DNP	DNP	DNP	DNP	DNP	DNP	DNP	2-5/0
Ahmari Huggins-Bruce	3-4/0	-	12/0	-	-	-	-	DNP	1-5/0	-	-	-	-	1-1/0
Jeremiah Caldwell	1-0/0	DNP	DNP	DNP	DNP	DNP	DNP	DNP	DNP	DNP	DNP	DNP	DNP	1-0/0

RECEIVING

Player	No-Yds/TD	SU	UCF	FSU	USF	BC	UVa	UP	WF	JMU	CU	NCSU	UK	UC
Tyler Hudson	69-1034/2	8-102/0	3-67/0	4-40/0	3-53/0	4-50/0	7-101/0	5-71/0	6-77/0	6-142/1	11-163/0	6-85/0	6-83/1	DNP
Marshon Ford	33-434/3	2-12/0	3-38/0	3-15/0	2-27/0	4-37/0	4-93/1	2-27/1	1-39/0	2-21/0	2-20/0	3-63/0	3-29/0	2-13/1
Ahmari Huggins-Bruce	31-365/2	3-62/0	2-42/0	3-61/0	5-56/0	4-44/1	4-53/0	DNP	4-24/0	2-25/1	1-8/0	110/0	12/0	1-2/0
Braden Smith	21-215/1	-	3-21/0	5-50/0	-	2-11/0	-	1-7/0	-	2-20/0	3-46/1	-	2-15/0	3-45/0
Maurice Turner	12-72/0	DNP	DNP	-	2-40/0	1-3/0	1-6/0	DNP	DNP	DNP	2-1/0	1-2/0	5-20/0	-
Jawhar Jordan	10-85/0	1-11/0	-	-	1-12/0	2-13/0	-	-	1-15/0	-	2-10/0	1-13/0	-	2-11/0
Trevion Cooley	9-66/1	-	DNP	4-36/1	1-4/0	1-16/0	-	2-14/0	14/0	DNP	DNP	DNP	DNP	DNP
Jaelin Carter	7-113/2	-	DNP	DNP	1-26/1	-	-	-	2-37/1	-	DNP	-	-	4-50/0
Chris Bell	7-105/0	DNP	DNP	DNP	1-26/0	1-18/0	DNP	1-29/0	2-7/0	1-14/0	-	-	-	1-11/0
Tiyon Evans	6-13/0	13/0	1-2/0	DNP	1-8/0	-	DNP	DNP	1-4/0	-	2-2/0	-	DNP	DNP
Dee Wiggins	4-67/0	1-3/0	1-23/0	2-41/0	DNP	DNP	DNP	DNP	DNP	DNP	DNP	DNP	DNP	DNP
Isaac Martin	2-11/1	1-10/0	-	-	-	-	-	-	-	1-1/1	-	-	-	-
Malik Cunningham	1-33/0	-	-	-	-	-	DNP	1-33/0	-	-	-	DNP	-	DNP
Duane Martin	1-22/0	-	-	-	-	-	1-22/0	-	-	-	-	-	-	-
Francis Sherman	1-13/0	-	-	-	-	1-13/0	-	-	-	-	-	-	-	-
Josh Lifson	1-9/1	-	-	-	-	-	-	1-9/1	-	-	-	-	-	-
Dez Melton	1-8/0	-	1-8/0	-	-	-	-	DNP	-	-	-	-	-	-
Elijah Downing	1-7/0	DNP	DNP	DNP	1-7/0	DNP	-	DNP	-	-	DNP	DNP	DNP	-
Bradley West	1-0/0	DNP	DNP	DNP	1-0/0	DNP	DNP	DNP	-	DNP	DNP	DNP	DNP	DNP

DEFENSE

				Та	ckles		Sacks	Pass d	efens	se	Fumbl	blkd		
##	Player	gp	ua	а	tot	tfl/yds	no-yds	int-yds	brup	qbh	fr-yds	ff	kick s	saf
1	MoMo Sanogo	13	44	45	89	9.5-46	4.5-35			1	3-0			
7	Monty Montgomery	13	33	37	70	11-77	6-59	2-15	2	5		4		
12	Jarvis Brownlee	13	51	15	66	2.5-5		2-4	12	2				
22	Yasir Abdullah	13	34	29	63	14.5-82	9.5-74	2-20	4	7	1-0	4		
5	Josh Minkins	13	39	16	55	2-10	1-9	1-0	3	1		1		
13	Kei'Trel Clark	12	35	16	51	4-15	1-5	1-46	4	1	1-59			
26	M.J. Griffin	12	23	22	45	0.5-1		2-28	1			1		
27	Kenderick Duncan	9	32	12	44	1-2				1				
10	Ben Perry	13	31	12	43	1-2			3	3				_
6	YaYa Diaby	13	22	15	37	14-71	9-55		2	4	2-0			
11	Dorian Jones	13	20	14	34	6.5-16	3-13				2-13	1		_
3	Quincy Riley	13	24	3	27	1-10	1-10	3-101	2					
99	Dezmond Tell	13	10	16	26	4.5-10	2-6			1	1-0			
9	Ashton Gillotte	12	12	12	24	8-53	7-53		1	1	2-0	1		
95	Mason Reiger	13	11	7	18	7-29	1-11		1	1	1-0	2		_
34	T.J. Quinn	13	9	9	18	0.5-1				1				
93	lared Dawson	11	10	6	16	3-10	2.5-10			1		1		_
23	K.J. Cloyd	12	9	6	15					2	1-0			
41	Ramon Puryear	13	7	7	14	2-5	1.5-4							-
14	Marvin Dallas	13	8	2	10	1-1	1.0 .					1		÷
2	Chandler Jones	12	5	- 5	10	1-2		1-0	1			-		
91	Tawfig Thomas	11	2	6	8	1 2	•	10	-	•		•	•	
21	Nicario Harper	5	4	3	7	0.5-2	•	•	•	•	•	•	•	•
25	D'Angelo Hutchinson	8	3	3	6	0.5 2	•	•		•	•	•	•	÷
15	Kam Wilson	7	4	1	5	•	•	•	1	•	•		•	·
32	Ryheem Craig	3	1	4	5	•	•	•		. 1	•	-	•	÷
43	Jack Reiger	6	2	2	4	. 1-8	•	•	•	-	•	•	•	•
	Jackson Hamilton	12	2	2	4	10	•	•	•	•	•	•	•	÷
4	Braden Smith	13	2	1	3	•	•	•	•	•	•	•	•	•
9	Ahmari Huggins-Bruce	12	1	2	3	•	•	•	•	•	•	•	•	÷
31	Zach Edwards	8	2	1	3	•	•	•	•	•	•	•	•	·
19	Popeye Williams	6	3		3	•	•	•	•	•	•	•	•	÷
68	Michael Gonzalez	12	2	•	2	•	•	•	•	•	•	•	•	•
54	Caleb Banks	6	1	. 1	2	1-3	1-3	•	•	•	•	. 1	•	÷
40	Brock Travelstead	13	1	1	2	1-2	1-2	•	•	•	•		•	•
45	Duane Martin	13	2		2	•	•	•	•	•	•	•	•	÷
3	Malik Cunningham	10	1		1	•	•	•	•	•	•	•	•	•
42	Allen Smith	9	1		1	•	•	•	•	•	•	•	•	
20	Maurice Turner	8	1	1	1	•	•	•	•	•	•	•	•	·
5	Marshon Ford	13	. 1		1		•	•	•	•		•	•	<u> </u>
18	Rance Conner	6	1		1	•	•	1-0	•	•	1-1	•	•	•
97	Carl Biddings	1	1	1	1		•	1-0	•	•	1-1	•	•	
		3	1		1		•	•	•	•	•	•	•	
2	Dee Wiggins	:	1			•	•	•		•	•	•	•	
	Trevion Cooley	7		1	1	•						•	•	
55	Caleb Chandler	13			1					•		•	•	
19	Brock Domann	10		1	1								•	
46	Darrian Bell	3		1	1]
36	Jatavian Churchill	1	1		1									
	Jawhar Jordan	13		1	1									_
92	Henry Bryant	2	1		1									
96	R.J. Sorensen	2	-	•	-				•	. 1		•		-
		8	•	•	•	•	•	•	1		•	•	•	•
28	Trey Franklin	_											•	•
	Totals	13			848		50-347	15-214	38				0	0
	Opponents	13	527	368	895	75-288	27-174	12-176	34	43	12-50	13	2	0

TACKLES

Player	S-A	Total	SU	UCF	FSU	USF	BC	UVa	UP	WF	JMU	CU	NCSU	UK	UC
MoMo Sanogo	44-45	89	5-1	2-4	3-3	1-2	5-1	1-3	3-4	4-5	5 -8	10-4	3-2	1-6	1-2
Monty Montgomery	33-37	70	4-3	3-1	2-3	0-2	6-1	2-2	3-2	1-0	0-3	1-4	5-5	1-8	5-3
Jarvis Brownlee	51-15	66	5-2	2-1	3-0	1-1	2-0	5-1	3-0	4-2	1-2	7-1	9-2	6-2	3-1
Yasir Abdullah	34-29	63	2-0	3-1	3-5	2-3	2-0	1-0	4-3	6-1	0-4	4-2	3-4	1-3	3-3
Josh Minkins	39-16	55	5-0	4-1	2-2	2-0	3-2	5-1	2-1	5-1	0-2	6-0	1-0	2-4	2-2
Kei'Trel Clark	35-16	51	3-0	3-1	1-0	5-0	4-2	4-1	2-0	5-1	2-2	2-3	3-1	1-5	DNP
M.J. Griffin	23-22	45	DNP	-		0-1	1-0	4-1	3-1	4-5	2-4		0-2	- <i>o</i> 5-4	1-2
Kenderick Duncan	32-12	44	4-0	10-3	2-5	2-2	9-0	DNP	DNP	DNP	-	DNP	-	2-1	3-1
Ben Perry	31-12	43	6-2	4-0	6-1	1-2	3-0	1-1	3-3	2-2	-	2-0	2-1		1-0
YaYa Diaby	22-15	37	1-0	5-1	3-4	3-1	0-1	2-1	2-3	1-0	0-1	1-1		1-1	3-1
Dorian Jones	20-14	34	-	1-1	1-1	6-0	-	0-1	1-2	2-2	2-3	5-0	1-0	0-4	1-0
Quincy Riley	24-3	27	2-0	1-0	2-0	2-0	-	4-0	4-0	2-1	-	2-1	2-1	1-0	2-0
Dezmond Tell	10-16	26	1-1	2-1	0-4	1-1	0-1	2-0	-	1-1	0-2	-	0-2	1-1	2-2
Ashton Gillotte	12-12	24	2-1	-	1-0	DNP	2-0	2-1	1-2	-	1-2	1-0	0-4	1-1	1-1
Mason Reiger	11-7	18	-	1-0	0-1	1-0	-	3-0	2-3	1-0	0-2	1-0 3-0	0	-	0-1
T.J. Quinn	9-9	18	_	-	-	2-0	1-0	-	1-0	3-4	0-2	-	0-2	1-0	1-1
lared Dawson	10-6	16	DNP	1-0	1-1	1-0	2-0	1-0	0-1	1-1	1-1	1-0	0-1	DNP	1-1
K.J. Cloyd	9-6	15	1-0	2-0	0-1	1-2	-	1-0	-	1-0	0-2	-	3-1	-	DNP
Ramon Puryear	7-7	14	1-0	1-1	0-2	-	1-0	1-0	-	1-1	-	0-2	-	2-0	0-1
Marvin Dallas	8-2	10	-	1-0	1-0	0-1	-	1-1	1-0	2-0	2-0	-	-	-	-
Chandler Jones	5-5	10	-	-		-	_	-	1-0	1-0	0-2	1-0	2-1	0-2	DNP
Tawfig Thomas	2-6	8	DNP	DNP	0-1	-	1-0	_	0-1	-	0-1	1-0	0-1	-	0-2
Nicario Harper	2-0 4-3	7			2-2	2-1	1-0	DNP	DNP	DNP	DNP	DNP	DNP	DNP	DNP
D'Angelo Hutchinson	3-3	6	DNP	DNP	DNP	DNP	DNP	-	-	2-2	0-1		-	1-0	-
Kam Wilson	4-1	5			DNP	1-0	DNP	_	DNP	2-2	DNP	1-0	DNP	DNP	
Ryheem Craig	1-4	5	DNP	DNP	DNP	0-2	DNP	DNP	DNP	0-2	1-0	DNP	DNP	DNP	DNP
Jackson Hamilton	2-2	4				0-2			DNP	1-0	1-0		0-1		1-0
Jack Reiger	2-2	4		_		DNP	DNP	DNP	DNP	DNP	DNP	_	0-1	DNP	2-1
Popeye Williams	3-0	3	DNP	DNP	DNP	-	DNP	-	1-0	DNP	1-0	DNP	1-0	DNP	2-1
Braden Smith	2-1	3	0-1	DINI	1-0	_	DINI	_	1-0	DINI	1-0	DINI	1-0	DINI	
Zach Edwards	2-1	3	1-0	- DNP	DNP	- 1-1	_	_	1-0	_	-	- DNP	-	- DNP	- DNP
Ahmari Huggins-Bruce	1-2	3	0-1	-	-	1-1	_	-	DNP	_	_		_	0-1	-
Duane Martin	2-0	2	-	_	-	-	_	1-0	-	_	-	_	-	1-0	_
Michael Gonzalez	2-0	2	-	1-0	_	_	_		_	DNP	_	_	_	1-0	_
Brock Travelstead	1-1	2	_	1-0			_	1-0	_	0-1				T-0	
Caleb Banks	1-1	2	-	DNP	- DNP	0-1	_	DNP	-	1-0	_	DNP	DNP	DNP	DNP
Dee Wiggins	1-1	1	- 1-0	DNF		DNP	- DNP	:		DNP	- DNP	DNP	DNP	DNP	÷
Malik Cunningham	1-0	1	-		-	DINI	DINI	DNP	-	DINI	DINI	-	DNP	1-0	DNP
Marshon Ford	1-0	1	-	-	-	_	_	DNF	-	-	-	-	DINF	-	1-0
Rance Conner	1-0	1	_	1-0	-	_	_	-	- DNP	DNP	- DNP	DNP	- DNP	DNP	
Jatavian Churchill	1-0	1	- DNP	DNP		- DNP	- DNP		DNP	DNP	1-0	DNP	DNP	DNP	1
Allen Smith	1-0	1	DNP	DNP	DNP	-	-	DNP	-	-	1-0	DINF	-	1-0	DINF
Henry Bryant	1-0	1	DNP	DNP	DNP	-	- DNP	:	- DNP	- 1-0	- DNP	- DNP	- DNP		- DNP
Brock Domann	0-1	1	DNP		DNP		שווט	DNP -	DNP -	-1-0	DNP -	- DNP	DNP -	0-1	אוט
Maurice Turner	0-1		DNP	DNP	DNP -	-	-	-	- DNP	- DNP	- DNP	-	-	-0-1	- 0-1
											:		-		
Trevion Cooley	0-1	1	-	DNP	-	-	-	-	-	0-1 0-1	DNP	DNP	DNP	DNP	DNP
Jawhar Jordan	0-1	1				-									-
Darrian Bell	0-1	1	DNP	DNP	DNP	-	DNP	DNP	DNP	-	DNP	DNP	DNP	DNP	0-1
Caleb Chandler	0-1	1								-			-		0-1
Carl Biddings	0-1	1	DNP	0-1	DNP	DNP	DNP	DNP	DNP						

SACKS

Player	UA-A	Total	SU	UCF	FSU	USF	BC	UVa	UP	WF	JMU	CU	NCSU	UK	UC
Yasir Abdullah	8-3	9.5	-	-	0.5-2	1-13	-	1-9	1-1	1-12	-	1-10	2.5-11	-	1.5-16
YaYa Diaby	6-6	9	-	1.5-4	2-14	1-10	-	0.5-1	0.5-2	1-6	-	-	-	1-4	1.5-14
Ashton Gillotte	6-2	7	2-9	-	1-10	DNP	-	1-4	-	-	-	-	1-4	1-10	1-16
Monty Montgomery	5-2	6	-	-	-	-	2-41	1.5-5	0.5-3	-	-	-	1-6	-	1-4
MoMo Sanogo	4-1	4.5	-	0.5-3	-	-	1-7	-	-	1-10	-	1-6	-	-	1-9
Dorian Jones	3-0	3	-	1-5	-	-	-	-	-	1-7	1-1	-	-	-	-
Jared Dawson	2-1	2.5	DNP	-	-	-	-	1-5	-	1-2	-	-	-	DNP	0.5-3
Dezmond Tell	1-2	2	-	-	0.5-2	-	-	1-2	-	-	-	-	0.5-2	-	-
Ramon Puryear	1-1	1.5	-	1-2	-	-	-	-	-	-	-	-	-	-	0.5-2
Quincy Riley	1-0	1	-	-	-	1-10	-	-	-	-	-	-	-	-	-
Josh Minkins	1-0	1	-	-	-	-	-	-	-	1-9	-	-	-	-	-
Kei'Trel Clark	1-0	1	-	-	-	-	-	-	-	1-5	-	-	-	-	DNP
Caleb Banks	1-0	1	-	DNP	DNP	-	-	DNP	-	1-3	-	DNP	DNP	DNP	DNP
Mason Reiger	1-0	1	-	-	-	-	-	1-11	-	-	-	-	-	-	-

TACKLES FOR LOSS

Player	UA-A	Total	SU	UCF	FSU	USF	BC	UVa	UP	WF	JMU	CU	NCSU	UK	UC
Yasir Abdullah	12-5	14.5	1.0-1	1.0-1	2.0-7	1.0-13	-	1.0-9	2.0-2	1.0-12	-	1.0-10	3.0-11	-	1.5-16
YaYa Diaby	11-6	14.0	-	1.5-4	3.0-17	2.0-15	-	0.5-1	2.5-9	1.0-6	-	-	-	1.0-4	2.5-15
Monty Montgomery	8-6	11.0	1.0-2	-	-	-	3.0-49	1.5-5	0.5-3	-	-	1.0-4	1.5-7	1.0-2	1.5-5
MoMo Sanogo	7-5	9.5	1.5-3	0.5-3	-	-	2.0-10	0.5-1	-	1.5-11	0.5-1	2.0-8	-	-	1.0-9
Ashton Gillotte	6-4	8.0	2.0-9	-	1.0-10	DNP	-	1.5-4	-	-	-	-	1.0-4	1.5-10	1.0-16
Mason Reiger	6-2	7.0	-	1.0-1	0.5-2	1.0-3	-	2.0-12	-	-	-	2.0-10	-	-	0.5-1
Dorian Jones	5-3	6.5	-	1.0-5	0.5-0	2.0-2	-	-	-	1.0-7	1.0-1	-	-	1.0-1	-
Dezmond Tell	2-5	4.5	0.5-0	-	1.0-5	-	-	1.0-2	-	1.0-1	0.5-0	-	0.5-2	-	-
Kei'Trel Clark	4-0	4.0	-	-	-	1.0-2	-	-	-	2.0-9	-	1.0-4	-	-	DNP
Jared Dawson	2-2	3.0	DNP	-	-	-	-	1.0-5	-	1.0-2	0.5-0	-	-	DNP	0.5-3
Jarvis Brownlee	2-1	2.5	-	-	-	-	-	-	-	-	-	1.0-2	-	1.5-3	-
Josh Minkins	2-0	2.0	1.0-1	-	-	-	-	-	-	1.0-9	-	-	-	-	-
Ramon Puryear	1-2	2.0	-	1.0-2	0.5-1	-	-	-	-	-	-	-	-	-	0.5-2
Chandler Jones	1-0	1.0	-	-	-	-	-	-	1.0-2	-	-	-	-	-	DNP
Quincy Riley	1-0	1.0	-	-	-	1.0-10	-	-	-	-	-	-	-	-	-
Ben Perry	1-0	1.0	-	-	1.0-2	-	-	-	-	-	-	-	-	-	-
Marvin Dallas	1-0	1.0	-	-	-	-	-	-	-	-	1.0-1	-	-	-	-
Kenderick Duncan	1-0	1.0	-	-	-	1.0-2	-	DNP	DNP	DNP	-	DNP	-	-	-
Jack Reiger	1-0	1.0	-	-	-	DNP	DNP	DNP	DNP	DNP	DNP	-	-	DNP	1.0-8
Caleb Banks	1-0	1.0	-	DNP	DNP	-	-	DNP	-	1.0-3	-	DNP	DNP	DNP	DNP
Nicario Harper	0-1	0.5	-	-	0.5-2	-	-	DNP	DNP	DNP	DNP	DNP	DNP	DNP	DNP
M.J. Griffin	0-1	0.5	DNP	-	-	-	-	-	-	0.5-1	-	-	-	-	-
T.J. Quinn	0-1	0.5	-	-	-	-	-	-	-	-	0.5-1	-	-	-	-

FUMBLES RECOVERED

Player	Number	SU	UCF	FSU	USF	BC	UVa	UP	WF	JMU	CU	NCSU	UK	UC
MoMo Sanogo	3	-	-	-	-	-	-	1	1	-	1	-	-	-
YaYa Diaby	2	-	-	-	-	1	-	-	-	-	1	-	-	-
Ashton Gillotte	2	-	-	-	DNP	-	-	-	1	-	-	-	-	1
Dorian Jones	2	-	-	-	1	-	-	-	-	-	1	-	-	-
Kei'Trel Clark	1	-	-	-	-	-	-	1	-	-	-	-	-	DNP
Rance Conner	1	-	-	-	-	1	-	DNP	DNP	DNP	DNP	DNP	DNP	DNP
Yasir Abdullah	1	-	-	-	-	-	-	-	-	-	-	-	-	1
K.J. Cloyd	1	-	-	-	-	-	-	-	1	-	-	-	-	DNP
Mason Reiger	1	-	-	-	-	-	-	-	1	-	-	-	-	-
Dezmond Tell	1	-	-	-	-	-	1	-	-	-	-	-	-	-

FUMBLE RETURNS

Player	No-Yds	SU	UCF	FSU	USF	BC	UVa	UP	WF	JMU	CU	NCSU	UK	UC
MoMo Sanogo	3-0	-	-	-	-	-	-	1-0	1-0	-	1-0	-	-	-
Dorian Jones	2-13	-	-	-	1-0	-	-	-	-	-	1-13	-	-	-
YaYa Diaby	2-0	-	-	-	-	1-0	-	-	-	-	1-0	-	-	-
Ashton Gillotte	2-0	-	-	-	DNP	-	-	-	1-0	-	-	-	-	1-0
Kei'Trel Clark	1-59	-	-	-	-	-	-	1-59	-	-	-	-	-	DNP
Rance Conner	1-1	-	-	-	-	1-1	-	DNP	DNP	DNP	DNP	DNP	DNP	DNP
Yasir Abdullah	1-0	-	-	-	-	-	-	-	-	-	-	-	-	1-0
K.J. Cloyd	1-0	-	-	-	-	-	-	-	1-0	-	-	-	-	DNP
Mason Reiger	1-0	-	-	-	-	-	-	-	1-0	-	-	-	-	-
Dezmond Tell	1-0	-	-	-	-	-	1-0	-	-	-	-	-	-	-

PUNT RETURNS

Player	No-Yds	SU	UCF	FSU	USF	BC	UVa	UP	WF	JMU	CU	NCSU	UK	UC
Braden Smith	28-141	11	3-17	3-14	3-0	-	3-4	1-0	2-21	3-7	3-35	2-4	1-30	3-10

KICK RETURNS

Player	No-Yds	SU	UCF	FSU	USF	BC	UVa	UP	WF	JMU	CU	NCSU	UK	UC
Jawhar Jordan	14-353	5-111	1-15	2-33	-	2-57	-	-	1-21	-	1-18	2-98	-	-
Chris Bell	1-18	DNP	DNP	DNP	-	-	DNP	-	-	-	-	-	-	1-18

INTERCEPTION RETURNS

Player	No-Yds	SU	UCF	FSU	USF	BC	UVa	UP	WF	JMU	CU	NCSU	UK	UC
Quincy Riley	3-101	-	-	-	-	-	-	-	2-101	-	-	1-0	-	-
M.J. Griffin	2-28	DNP	-	-	-	-	1-0	1-28	-	-	-	-	-	-
Yasir Abdullah	2-20	-	-	1-20	-	-	-	1-0	-	-	-	-	-	-
Monty Montgomery	2-15	-	-	-	-	1-6	-	-	1-9	-	-	-	-	-
Jarvis Brownlee	2-4	-	1-0	-	-	-	1-4	-	-	-	-	-	-	-
Kei'Trel Clark	1-46	-	-	-	-	-	-	-	1-46	-	-	-	-	DNP
Chandler Jones	1-0	-	-	-	1-0	-	-	-	-	-	-	-	-	DNP
Josh Minkins	1-0	-	-	-	1-0	-	-	-	-	-	-	-	-	-
Rance Conner	1-0	-	-	1-0	-	-	-	DNP	DNP	DNP	DNP	DNP	DNP	DNP

THIRD DOWN CONVERSIONS

Date	Opponent		Score	Over	all	1st (Qtr	2nd	Qtr	3rd	Qtr	4th	Qtr	Over	time
09/03/2022	at Syracuse	L	7-31	5-11	45.5	1-2	50.0	1-3	33.3	1-3	33.3	2-3	66.7	0-0	0.0
09/09/2022	at UCF	W	20-14	4-14	28.6	2-3	66.7	0-4	0.0	0-2	0.0	2-5	40.0	0-0	0.0
09/16/2022	Florida St.	L	31-35	5-14	35.7	2-3	66.7	2-5	40.0	1-3	33.3	0-3	0.0	0-0	0.0
09/24/2022	South Fla.	W	41-3	4-13	30.8	2-3	66.7	2-5	40.0	0-3	0.0	0-2	0.0	0-0	0.0
10/01/2022	at Boston College	L	33-34	7-16	43.8	3-5	60.0	1-4	25.0	3-4	75.0	0-3	0.0	0-0	0.0
10/08/2022	at Virginia	W	34-17	8-15	53.3	0-3	0.0	4-7	57.1	1-2	50.0	3-3	100.0	0-0	0.0
10/22/2022	Pittsburgh	W	24-10	4-13	30.8	1-3	33.3	2-5	40.0	0-1	0.0	1-4	25.0	0-0	0.0
10/29/2022	Wake Forest	W	48-21	4-12	33.3	3-5	60.0	0-3	0.0	1-3	33.3	0-1	0.0	0-0	0.0
11/05/2022	James Madison	W	34-10	6-13	46.2	1-3	33.3	2-4	50.0	0-2	0.0	3-4	75.0	0-0	0.0
11/12/2022	at Clemson	L	16-31	3-14	21.4	1-3	33.3	1-3	33.3	1-4	25.0	0-4	0.0	0-0	0.0
11/19/2022	NC State	W	25-10	6-16	37.5	2-4	50.0	2-5	40.0	1-3	33.3	1-4	25.0	0-0	0.0
11/26/2022	at Kentucky	L	13-26	4-12	33.3	2-4	50.0	0-3	0.0	0-2	0.0	2-3	66.7	0-0	0.0
12/17/2022	vs Cincinnati	W	24-7	7-14	50.0	1-4	25.0	3-3	100.0	3-5	60.0	0-2	0.0	0-0	0.0
	Louisville			67-177	37.9	21-45	46.7	20-54	37.0	12-37	32.4	14-41	34.1	0-0	0.0
	Opponents			57-172	33.1	14-35	40.0	18-48	37.5	13-45	28.9	12-44	27.3	0-0	0.0

FOURTH DOWN CONVERSIONS

Date	Opponent		Score	Ove	rall	1st	Qtr	2n	d Qtr	3rc	d Qtr	4th	Qtr	Over	time
09/03/2022	at Syracuse	L	7-31	0-2	0.0	0-0	0.0	0-1	0.0	0-0	0.0	0-1	0.0	0-0	0.0
09/09/2022	at UCF	W	20-14	1-3	33.3	0-0	0.0	1-2	50.0	0-0	0.0	0-1	0.0	0-0	0.0
09/16/2022	Florida St.	L	31-35	1-2	50.0	0-0	0.0	0-0	0.0	0-0	0.0	1-2	50.0	0-0	0.0
09/24/2022	South Fla.	W	41-3	3-4	75.0	0-0	0.0	2-2	100.0	1-1	100.0	0-1	0.0	0-0	0.0
10/01/2022	at Boston College	L	33-34	0-3	0.0	0-0	0.0	0-1	0.0	0-0	0.0	0-2	0.0	0-0	0.0
10/08/2022	at Virginia	W	34-17	1-1	100.0	0-0	0.0	1-1	100.0	0-0	0.0	0-0	0.0	0-0	0.0
10/22/2022	Pittsburgh	W	24-10	0-2	0.0	0-0	0.0	0-1	0.0	0-0	0.0	0-1	0.0	0-0	0.0
10/29/2022	Wake Forest	W	48-21	0-2	0.0	0-0	0.0	0-0	0.0	0-1	0.0	0-1	0.0	0-0	0.0
11/05/2022	James Madison	W	34-10	1-2	50.0	0-1	0.0	0-0	0.0	0-0	0.0	1-1	100.0	0-0	0.0
11/12/2022	at Clemson	L	16-31	2-4	50.0	0-0	0.0	0-0	0.0	0-0	0.0	2-4	50.0	0-0	0.0
11/19/2022	NC State	W	25-10	0-1	0.0	0-0	0.0	0-0	0.0	0-0	0.0	0-1	0.0	0-0	0.0
11/26/2022	at Kentucky	L	13-26	2-3	66.7	0-1	0.0	1-1	100.0	0-0	0.0	1-1	100.0	0-0	0.0
12/17/2022	vs Cincinnati	W	24-7	1-1	100.0	0-0	0.0	0-0	0.0	0-0	0.0	1-1	100.0	0-0	0.0
	Louisville			12-30	40.0	0-2	0.0	5-9	55.6	1-2	50.0	6-17	35.3	0-0	0.0
	Opponents			4-21	19.0	0-2	0.0	2-2	100.0	1-2	50.0	1-15	6.7	0-0	0.0

TIME OF POSSESSION

Date	Opponent		Score	Overall	1st Qtr	2nd Qtr	3rd Qtr	4th Qtr	Overtime
09/03/2022	at Syracuse	L	7-31	27:29	06:50	06:08	09:02	05:29	00:00
09/09/2022	at UCF	W	20-14	32:14	06:44	09:15	06:02	10:13	00:00
09/16/2022	Florida St.	L	31-35	29:12	06:32	10:54	04:49	06:57	00:00
09/24/2022	South Fla.	W	41-3	30:47	06:41	08:31	06:26	09:09	00:00
10/01/2022	at Boston College	L	33-34	34:37	09:53	08:14	07:25	09:05	00:00
10/08/2022	at Virginia	W	34-17	34:54	05:41	10:49	08:05	10:19	00:00
10/22/2022	Pittsburgh	W	24-10	27:28	04:14	08:54	03:53	10:27	00:00
10/29/2022	Wake Forest	W	48-21	26:24	07:36	08:58	05:24	04:26	00:00
11/05/2022	James Madison	W	34-10	30:22	04:51	07:23	07:44	10:24	00:00
11/12/2022	at Clemson	L	16-31	28:09	03:34	08:19	08:01	08:15	00:00
11/19/2022	NC State	W	25-10	29:26	05:20	08:17	05:04	10:45	00:00
11/26/2022	at Kentucky	L	13-26	27:15	07:57	06:37	05:02	07:39	00:00
12/17/2022	vs Cincinnati	W	24-7	32:29	04:43	07:53	07:23	12:30	00:00
	Louisville		Total	390:46	80:36	110:12	84:20	115:38	00:00
			Avg.	30:04	06:12	08:29	06:29	08:54	00:00
	Opponents		Total	389:34	89:07	110:25	91:20	98:42	00:00
			Avg.	29:58	06:51	08:30	07:02	07:36	00:00

COMPARISON

			First D	owns		Rushing	Passing		Total Offense	Return	Turn-
Opponent	Score	Total	Rush	Pass	Pen	Number-Yards	Comp-AttInt	Yards	Plays-Yards	Yards	Overs
Syracuse	7-31	15/23	7/13	8/9	0/1	31-137 / 40-208	17-23-2 / 19-26-0	197 / 241	54-334 / 66-449	110/51	3/0
UCF	20-14	19/18	5/9	11/6	3/3	45-226 / 38-208	14-29-0 / 16-34-1	201/131	74-427 / 72-339	32 / 60	1/1
Florida St.	31-35	25/21	13/8	10/10	2/3	44-252 / 37-189	21-34-1 / 19-27-2	243 / 266	78-495 / 64-455	67 / 45	3/2
South Fla.	41-3	28/11	14 / 5	13 / 6	1/0	46-283 / 35-48	19-30-0 / 13-28-2	259 / 110	76-542 / 63-158	0 / 65	2/3
Boston College	33-34	23/17	9/8	10 / 7	4/2	39-147 / 36-144	20-36-1 / 18-21-1	205 / 304	75-352 / 57-448	64 / 49	1/3
Virginia	34-17	24/18	10 / 2	12 / 14	2/2	46-198 / 25-6	17-30-2 / 24-34-2	275 / 313	76-473 / 59-319	8/79	2/3
Pittsburgh	24-10	14/19	5/11	7/6	2/2	30-122 / 37-168	13-27-1 / 16-29-2	190 / 158	57-312 / 66-326	87 / 24	1/4
Wake Forest	48-21	19/29	9/12	10/14	0/3	38-211 / 46-92	18-27-0 / 26-44-4	199 / 310	65-410 / 90-402	198 / 94	1/8
James Madison	34-10	23/9	9/5	11/3	3/1	44-239 / 36-141	14-20-0 / 4-15-0	223 / 52	64-462 / 51-193	7/19	1/0
Clemson	16-31	15/26	4/16	11/8	0/2	30-150 / 45-248	23-37-1 / 20-28-0	250 / 191	67-400 / 73-439	66 / 24	2/3
NC State	25-10	16/20	7/6	7/11	2/3	39-192 / 31-77	12-25-0 / 18-42-1	153 / 214	64-345 / 73-291	102 / 87	0/1
Kentucky	13-26	19/17	9/9	8/7	2/1	37-164 / 42-158	17-27-2 / 11-19-0	145 / 188	64-309 / 61-346	30 / 88	3/0
Cincinnati	24-7	24/10	15 / 6	7/4	2/0	49-287 / 38-44	13-23-2 / 7-15-0	132 / 83	72-419 / 53-127	28 / 158	4/2
Totals	350-249	264 / 238	116 / 110	125 / 105	23 / 23	518-2608 / 486-1731	218-368-12 / 211-362-15	2672 / 2561	886-5280 / 848-4292	799 / 843	24 / 30

	3rd Down	4th Down	Time of	TOP	Avg	Avg	Avg	Punting	Penalties	
Opponents	Conversion	Conversion	Possession	Margin	Yds/Rush	Yds/Pass	Yds/Play	Number-Avg	Number-Yards	Sacks
Syracuse	5-11 / 6-11	0-2 / 0-0	27:29 / 32:31	-05:02	4.4 / 5.2	8.6/9.3	6.2 / 6.8	3-45.7 / 3-41.3	7-50.0 / 18-107.0	2/3
UCF	4-14 / 4-16	1-3 / 0-2	32:14 / 27:46	04:28	5.0 / 5.5	6.9/3.9	5.8 / 4.7	4-48.3 / 8-38.5	12-98.0 / 11-111.0	4/3
Florida St.	5-14 / 6-14	1-2 / 0-0	29:12 / 30:48	-01:36	5.7 / 5.1	7.1/9.9	6.3 / 7.1	5-46.4 / 4-43.3	11-81.0 / 6-39.0	4/2
South Fla.	4-13 / 5-16	3-4 / 1-3	30:47 / 29:13	01:34	6.2 / 1.4	8.6 / 3.9	7.1/2.5	3-44.3 / 7-43.7	5-59.0 / 6-25.0	3/1
Boston College	7-16 / 2-9	0-3 / 0-1	34:37 / 25:23	09:14	3.8 / 4.0	5.7 / 14.5	4.7 / 7.9	4-47.0 / 3-37.7	6-70.0 / 13-83.0	3/2
Virginia	8-15 / 3-12	1-1/1-3	34:54 / 25:06	09:48	4.3 / 0.2	9.2/9.2	6.2 / 5.4	4-42.3 / 4-44.3	5-55.0 / 8-66.0	7/0
Pittsburgh	4-13 / 4-11	0-2 / 0-2	27:28 / 32:32	-05:04	4.1 / 4.5	7.0/5.4	5.5 / 4.9	6-42.8 / 4-37.5	6-70.0 / 7-57.0	2/2
Wake Forest	4-12 / 8-16	0-2 / 1-4	26:24 / 33:36	-07:12	5.6 / 2.0	7.4 / 7.0	6.3 / 4.5	3-40.3 / 4-49.8	9-95.0 / 3-15.0	8/1
James Madison	6-13 / 3-13	1-2 / 0-1	30:22 / 29:38	00:44	5.4 / 3.9	11.2 / 3.5	7.2 / 3.8	3-45.0 / 6-44.7	6-73.0 / 7-70.0	1/3
Clemson	3-14 / 4-13	2-4 / 0-0	28:09 / 31:51	-03:42	5.0 / 5.5	6.8 / 6.8	6.0 / 6.0	6-47.5 / 5-41.0	6-65.0 / 4-25.0	2/4
NC State	6-16 / 7-17	0-1/0-3	29:26 / 30:34	-01:08	4.9 / 2.5	6.1/5.1	5.4 / 4.0	5-40.2 / 6-38.0	7-60.0 / 6-45.0	5/1
Kentucky	4-12 / 3-11	2-3 / 0-0	27:15 / 33:05	-05:50	4.4 / 3.8	5.4/9.9	4.8 / 5.7	4-44.5 / 3-42.7	5-57.0 / 9-56.0	2/4
Cincinnati	7-14 / 2-13	1-1/1-2	32:29 / 27:31	04:58	5.9/1.2	5.7 / 5.5	5.8/2.4	3-35.3 / 7-43.1	5-25.0 / 3-25.0	7/1
Totals	67-177 / 57-172	12-30 / 4-21	390:46 / 389:34	01:12	5.0/3.6	7.3/7.1	6.0/5.1	53-44.1 / 64-41.9	90-858.0 / 101-724.0	50 / 27

CARDS IN THE RED ZONE

				Times	Times	Total		Rush	Pass	FGs	F	ailed t	o se	core in	side	RZ
Date	Opponent		Score	In RZ	Scored	Pts	TDs	TDs	TDs	Made	FGA	Down	Int	Fumb	Half	Game
09/03/2022	at Syracuse	L	7-31	1	0	0	0	0	0	0	0	1	0	0	0	0
09/09/2022	at UCF	W	20-14	4	3	13	1	1	0	2	3	0	0	0	0	0
09/16/2022	Florida St.	L	31-35	6	5	31	4	3	1	1	1	0	0	1	0	0
09/24/2022	South Fla.	W	41-3	5	4	20	2	2	0	2	2	1	0	0	0	0
10/01/2022	at Boston College	L	33-34	5	5	30	4	3	1	1	1	0	0	0	0	0
10/08/2022	at Virginia	W	34-17	4	4	20	2	2	0	2	2	0	0	0	0	0
10/22/2022	Pittsburgh	W	24-10	1	1	7	1	0	1	0	0	0	0	0	0	0
10/29/2022	Wake Forest	W	48-21	5	3	18	2	2	0	1	2	1	0	0	0	0
11/05/2022	James Madison	W	34-10	4	4	20	2	0	2	2	2	0	0	0	0	0
11/12/2022	at Clemson	L	16-31	3	3	16	2	1	1	1	1	0	0	0	0	0
11/19/2022	NC State	W	25-10	5	5	18	1	1	0	4	4	0	0	0	0	0
11/26/2022	at Kentucky	L	13-26	2	1	7	1	1	0	0	0	1	0	0	0	0
12/17/2022	vs Cincinnati	W	24-7	2	1	7	1	0	1	0	0	0	0	1	0	0
	Totals 39 of 47 (83.	0%)	47	39	207	23	16	7	16	18	4	0	2	0	0

OPPONENTS IN THE RED ZONE

				Times	Times	Total		Rush	Pass	FGs	F	ailed t	o sc	ore in	side	RZ
Date	Opponent		Score	In RZ	Scored	Pts	TDs	TDs	TDs	Made	FGA	Down	Int	Fumb	Half	Game
09/03/2022	Syracuse	L	7-31	4	4	24	3	2	1	1	1	0	0	0	0	0
09/09/2022	UCF	W	20-14	4	2	14	2	2	0	0	1	0	1	0	0	0
09/16/2022	Florida St.	L	31-35	7	4	28	4	1	3	0	2	0	1	0	0	0
09/24/2022	South Fla.	W	41-3	1	1	3	0	0	0	1	1	0	0	0	0	0
10/01/2022	Boston College	L	33-34	4	3	13	1	0	1	2	2	0	1	0	0	0
10/08/2022	Virginia	W	34-17	2	1	7	1	1	0	0	0	1	0	0	0	0
10/22/2022	Pittsburgh	W	24-10	3	2	10	1	1	0	1	1	0	0	1	0	0
10/29/2022	Wake Forest	W	48-21	6	3	21	3	1	2	0	0	0	2	0	1	0
11/05/2022	James Madison	W	34-10	2	2	10	1	1	0	1	1	0	0	0	0	0
11/12/2022	Clemson	L	16-31	3	3	17	2	1	1	1	1	0	0	0	0	0
11/19/2022	NC State	W	25-10	1	1	3	0	0	0	1	1	0	0	0	0	0
11/26/2022	Kentucky	L	13-26	5	5	23	2	0	2	3	3	0	0	0	0	0
12/17/2022	Cincinnati	W	24-7	1	1	7	1	0	1	0	0	0	0	0	0	0
	Totals 32 of 4	3 (7	4.4%)	43	32	180	21	10	11	11	14	1	5	1	1	0

CARDS GAME BY GAME

			Rushi	ng		I	Receiv	ing		Pas	sing			Kic	k Re	tur	ns	Pu	nt Re	tu	'ns	tot
Date	Opponent	no.	yds	td	lg	no.	yds	td	lg	cmp-att-int	yds	td	lg	no.	yds	td	lg	no.	yds	td	lg	off
09/03/2022	at Syracuse	31	137	1	36	17	197	0	45	17-23-2	197	0	45	5	111	0	28	1	-1	0	0	334
09/09/2022	at UCF	45	226	2	43	14	201	0	37	14-29-0	201	0	37	1	15	0	15	3	17	0	7	427
09/16/2022	Florida St.	44	252	3	40	21	243	1	55	21-34-1	243	1	55	2	33	0	20	3	14	0	12	495
09/24/2022	South Fla.	46	283	4	40	19	259	1	30	19-30-0	259	1	30	0	0	0	0	3	0	0	0	542
10/01/2022	at Boston College	39	147	3	23	20	205	1	29	20-36-1	205	1	29	2	57	0	38	0	0	0	0	352
10/08/2022	at Virginia	46	198	3	44	17	275	1	32	17-30-2	275	1	32	0	0	0	0	3	4	0	5	473
10/22/2022	Pittsburgh	30	122	0	30	13	190	2	33	13-27-1	190	2	33	0	0	0	0	1	0	0	0	312
10/29/2022	Wake Forest	38	211	3	52	18	199	1	39	18-27-0	199	1	39	1	21	0	21	2	21	0	13	410
11/05/2022	James Madison	44	239	1	71	14	223	3	44	14-20-0	223	3	44	0	0	0	0	3	7	0	7	462
11/12/2022	at Clemson	30	150	1	44	23	250	1	54	23-37-1	250	1	54	1	18	0	18	3	35	0	13	400
11/19/2022	NC State	39	192	1	34	12	153	0	38	12-25-0	153	0	38	2	98	1	98	2	4	0	4	345
11/26/2022	at Kentucky	37	164	1	22	17	145	1	27	17-27-2	145	1	27	0	0	0	0	1	30	0	30	309
12/17/2022	vs Cincinnati	49	287	2	49	13	132	1	24	13-23-2	132	1	24	1	18	0	18	3	10	0	5	419
Louisville		518	2608	25	71	218	2672	13	55	218-368-12	2672	13	55	15	371	1	98	28	141	0	30	5280
Opponents		486	1731	13	46	211	2561	17	70	211-362-15	2561	17	70	27	490	0	42	23	127	0	17	4292

Louisville Averages

Game	s Avg/ rush	Avg/ catch	Pass effic	KR avg	PR avg	All purpose avg/game	Total offense avg/game
	.3 5.0	12.3	125.4	24.7	5.0	462.0	406.2

			Т	ackle	s	Sacks	Fu	mble	Pass I	Defer	nse	blkd	PAT a	ttem	ots		off	-
Date	Opponent	ua	a	total	tfl-yds	no-yds	ff	fr-yds	int-yds	qbh	brup	kick	kick	rush	rcv	saf	t/o	pts
09/03/2022	at Syracuse	44	12	56	7.0-16	2-9	0	0-0	0-0	0	2	0	1-1	0	0	0	0	7
09/09/2022	at UCF	48	16	64	6.0-16	4-14	0	0-0	1-0	0	5	0	2-2	0	0	0	0	20
09/16/2022	Florida St.	34	36	70	10.0-46	4-28	0	0-0	2-20	2	2	0	4-4	0	0	0	0	31
09/24/2022	South Fla.	36	24	60	9.0-47	3-33	0	1-0	2-0	4	2	0	5-5	0	0	0	7	41
10/01/2022	at Boston College	42	8	50	5.0-59	3-48	2	2-1	1-6	1	0	0	3-4	0	0	0	0	33
10/08/2022	at Virginia	42	14	56	9.0-39	7-37	1	1-0	2-4	0	2	0	4-4	0	0	0	10	34
10/22/2022	Pittsburgh	38	26	64	6.0-16	2-6	4	2-59	2-28	7	4	0	3-3	0	0	0	0	24
10/29/2022	Wake Forest	54	36	90	11.0-61	8-54	4	4-0	4-156	3	5	0	6-6	0	0	0	21	48
11/05/2022	James Madison	19	44	63	4.0-4	1-1	0	0-0	0-0	4	3	0	4-4	0	0	0	0	34
11/12/2022	at Clemson	51	20	71	8.0-38	2-16	4	3-13	0-0	1	2	0	1-1	0	0	0	0	16
11/19/2022	NC State	35	32	67	6.0-24	5-23	0	0-0	1-0	6	6	0	1-1	0	0	0	0	25
11/26/2022	at Kentucky	31	44	75	6.0-20	2-14	0	0-0	0-0	4	1	0	1-1	0	0	0	0	13
12/17/2022	vs Cincinnati	34	28	62	10.0-75	7-64	3	2-0	0-0	2	4	0	3-3	0	0	0	0	24
Louisville		508	340	848	97.0-461	50-347	18	15-73	15-214	34	38	0	38-39	0	0	0	38	350
Opponents		527	368	895	75.0-288	27-174	13	12-50	12-176	43	34	2	30-30	0	0	0	31	249

					Punt	ing					Field	d Goa	ls		Kio	koffs		
Date	Opponent	no.	yds	avg	long	blkd	tb	fc	50+	i20	md-att	long	blkd	no.	yds	avg	tb	ob
09/03/2022	at Syracuse	3	137	45.7	54	0	0	0	1	2	0-0	0	0	2	115	57.5	2	0
09/09/2022	at UCF	4	193	48.3	55	0	0	1	1	1	2-3	35	0	5	312	62.4	3	0
09/16/2022	Florida St.	5	232	46.4	55	0	0	1	2	4	1-1	36	0	6	390	65.0	5	0
09/24/2022	South Fla.	3	133	44.3	45	0	0	1	0	0	2-2	29	0	8	506	63.3	6	0
10/01/2022	at Boston College	4	188	47.0	52	0	1	0	2	0	2-2	48	0	7	445	63.6	5	0
10/08/2022	at Virginia	4	169	42.3	48	0	0	1	0	0	2-2	23	0	6	356	59.3	3	0
10/22/2022	Pittsburgh	6	257	42.8	48	0	1	0	0	2	1-1	48	0	5	325	65.0	5	0
10/29/2022	Wake Forest	3	121	40.3	48	0	0	2	0	1	2-3	39	0	9	556	61.8	3	0
11/05/2022	James Madison	3	135	45.0	47	0	1	0	0	0	2-2	35	0	6	387	64.5	3	0
11/12/2022	at Clemson	6	285	47.5	68	0	1	2	2	2	1-1	22	0	4	200	50.0	3	0
11/19/2022	NC State	5	201	40.2	52	0	0	1	1	3	4-4	30	0	6	371	61.8	2	0
11/26/2022	at Kentucky	4	178	44.5	47	0	0	0	0	2	0-0	0	0	3	117	39.0	0	0
12/17/2022	vs Cincinnati	3	106	35.3	56	1	0	1	1	2	1-1	48	0	5	289	57.8	0	0
Louisville		53	2335	44.1	68	1	4	10	10	19	20-22	48	0	72	4369	60.7	40	0
Opponents		64	2681	41.9	65	0	1	27	11	14	13-17	47	0	57	3533	62.0	38	0

OPPONENTS GAME BY GAME

			Rushi	ng		I	Receiv	ing		Pas	sing			Kio	k Re	tur	ns	Pu	nt Re	tur	'ns	tot
Date	Opponent	no.	yds	td	lg	no.	yds	td	lg	cmp-att-int	yds	td	lg	no.	yds	td	lg	no.	yds	td	lg	off
09/03/2022	at Syracuse	40	208	2	24	19	241	2	55	19-26-0	241	2	55	0	0	0	0	2	21	0	17	449
09/09/2022	at UCF	38	208	2	28	16	131	0	25	16-34-1	131	0	25	2	24	0	17	3	27	0	17	339
09/16/2022	Florida St.	37	189	1	46	19	266	4	69	19-27-2	266	4	69	1	21	0	21	2	9	0	5	455
09/24/2022	South Fla.	35	48	0	37	13	110	0	21	13-28-2	110	0	21	2	42	0	42	2	11	0	6	158
10/01/2022	at Boston College	36	144	1	40	18	304	3	69	18-21-1	304	3	69	2	49	0	28	1	0	0	0	448
10/08/2022	at Virginia	25	6	1	11	24	313	1	40	24-34-2	313	1	40	3	37	0	25	2	16	0	16	319
10/22/2022	Pittsburgh	37	168	1	36	16	158	0	37	16-29-2	158	0	37	0	0	0	0	3	-3	0	2	326
10/29/2022	Wake Forest	46	92	1	21	26	310	2	39	26-44-4	310	2	39	5	94	0	31	0	0	0	0	402
11/05/2022	James Madison	36	141	1	21	4	52	0	20	4-15-0	52	0	20	1	3	0	3	2	16	0	10	193
11/12/2022	at Clemson	45	248	3	39	20	191	1	36	20-28-0	191	1	36	0	0	0	0	2	23	0	13	439
11/19/2022	NC State	31	77	0	14	18	214	1	34	18-42-1	214	1	34	4	89	0	32	1	-2	0	0	291
11/26/2022	at Kentucky	42	158	0	20	11	188	2	70	11-19-0	188	2	70	2	12	0	13	3	9	0	13	346
12/17/2022	vs Cincinnati	38	44	0	18	7	83	1	23	7-15-0	83	1	23	5	119	0	32	0	0	0	0	127
Opponents		486	1731	13	46	211	2561	17	70	211-362-15	2561	17	70	27	490	0	42	23	127	0	17	4292
Louisville		518	2608	25	71	218	2672	13	55	218-368-12	2672	13	55	15	371	1	98	28	141	0	30	5280

Opponents Averages

G	iames	Avg/ rush	Avg/ catch	Pass effic	KR avg	PR avg	All purpose avg/game	Total offense avg/game
	13	3.6	12.1	124.9	18.1	5.5	391.2	330.2

			Т	ackle	S	Sacks	Fu	mble	Pass [Defer	ıse	blkd	PAT a	ttem	ots		off	
Date	Opponent	ua	a	total	tfl-yds	no-yds	ff	fr-yds	int-yds	qbh	brup	kick	kick	rush	rcv	saf	t/o	pts
09/03/2022	at Syracuse	42	18	60	7.0-24	3-13	2	1-0	2-30	2	0	0	4-4	0	0	0	7	31
09/09/2022	at UCF	47	16	63	5.0-9	3-6	1	1-9	0-0	4	4	0	2-2	0	0	0	0	14
09/16/2022	Florida St.	52	26	78	4.0-19	2-16	1	2-15	1-0	3	4	0	5-5	0	0	0	0	35
09/24/2022	South Fla.	44	34	78	5.0-12	1-5	2	2-12	0-0	2	5	0	0-0	0	0	0	0	3
10/01/2022	at Boston College	37	34	71	7.0-26	2-9	0	0-0	1-0	4	3	1	4-4	0	0	0	0	34
10/08/2022	at Virginia	38	46	84	0.0-0	0-0	0	0-0	2-26	3	4	0	2-2	0	0	0	7	17
10/22/2022	Pittsburgh	29	20	49	5.0-20	2-14	0	0-0	1-27	4	2	0	1-1	0	0	0	3	10
10/29/2022	Wake Forest	45	22	67	6.0-20	1-8	1	1-0	0-0	1	3	0	3-3	0	0	0	7	21
11/05/2022	James Madison	38	32	70	10.0-38	3-20	0	1-0	0-0	2	0	0	1-1	0	0	0	0	10
11/12/2022	at Clemson	41	24	65	9.0-44	4-33	3	1-0	1-1	7	5	0	4-4	0	0	0	0	31
11/19/2022	NC State	41	20	61	4.0-16	1-2	0	0-0	0-0	3	0	0	1-1	0	0	0	0	10
11/26/2022	at Kentucky	33	36	69	6.0-43	4-40	2	1-14	2-53	5	3	0	2-2	0	0	0	7	26
12/17/2022	vs Cincinnati	40	40	80	7.0-17	1-8	1	2-0	2-39	3	1	1	1-1	0	0	0	0	7
Opponents		527	368	895	75.0-288	27-174	13	12-50	12-176	43	34	2	30-30	0	0	0	31	249
Louisville		508	340	848	97.0-461	50-347	18	15-73	15-214	34	38	0	38-39	0	0	0	38	350

					Punt	ting					Field	d Goa	ls		Kio	koffs		
Date	Opponent	no.	yds	avg	long	blkd	tb	fc	50+	i20	md-att	long	blkd	no.	yds	avg	tb	ob
09/03/2022	at Syracuse	3	124	41.3	49	0	0	2	0	2	1-1	31	0	7	384	54.9	1	0
09/09/2022	at UCF	8	308	38.5	47	0	1	2	0	1	0-1	0	0	3	193	64.3	2	0
09/16/2022	Florida St.	4	173	43.3	52	0	0	0	2	0	0-2	0	0	6	389	64.8	4	0
09/24/2022	South Fla.	7	306	43.7	51	0	0	2	2	3	1-1	37	0	2	130	65.0	2	0
10/01/2022	at Boston College	3	113	37.7	40	0	0	3	0	1	2-2	37	0	7	409	58.4	4	0
10/08/2022	at Virginia	4	177	44.3	55	0	0	1	1	0	1-1	47	0	4	260	65.0	4	0
10/22/2022	Pittsburgh	4	150	37.5	41	0	0	2	0	0	1-1	37	0	3	195	65.0	3	0
10/29/2022	Wake Forest	4	199	49.8	52	0	0	2	3	1	0-0	0	0	4	250	62.5	2	0
11/05/2022	James Madison	6	268	44.7	65	0	0	3	1	2	1-2	34	0	3	195	65.0	3	0
11/12/2022	at Clemson	5	205	41.0	54	0	0	2	1	1	1-1	19	0	6	388	64.7	5	0
11/19/2022	NC State	6	228	38.0	53	0	0	4	1	1	1-1	30	0	3	173	57.7	1	0
11/26/2022	at Kentucky	3	128	42.7	47	0	0	1	0	1	4-4	43	0	7	455	65.0	7	0
12/17/2022	vs Cincinnati	3	106	35.3	56	1	0	1	1	2	1-1	48	0	5	289	57.8	0	0
Louisville		53	2335	44.1	68	1	4	10	10	19	20-22	48	0	72	4369	60.7	40	0
Opponents		64	2681	41.9	65	0	1	27	11	14	13-17	47	0	57	3533	62.0	38	0

LOUISVILLE HIGHS

RUSHES	49	vs Cincinnati (N) (12/17/2022)
YARDS RUSHING	287	vs Cincinnati (N) (12/17/2022)
YARDS PER RUSH	6.2	South Fla. (09/24/2022)
TD RUSHES	4	South Fla. (09/24/2022)
PASS ATTEMPTS	37	at Clemson (11/12/2022)
PASS COMPLETIONS	23	at Clemson (11/12/2022)
YARDS PASSING	275	at Virginia (10/08/2022)
YARDS PER PASS	11.2	James Madison (11/05/2022)
TD PASSES	3	James Madison (11/05/2022)
TOTAL PLAYS	78	Florida St. (09/16/2022)
TOTAL OFFENSE	542	South Fla. (09/24/2022)
YARDS PER PLAY	7.2	James Madison (11/05/2022)
POINTS	48	Wake Forest (10/29/2022)
SACKS BY	8	Wake Forest (10/29/2022)
FIRST DOWNS	28	South Fla. (09/24/2022)
PENALTIES	12	at UCF (09/09/2022)
PENALTY YARDS	98	at UCF (09/09/2022)
TURNOVERS	4	vs Cincinnati (N) (12/17/2022)
PUNTS	6	at Clemson (11/12/2022)
	6	Pittsburgh (10/22/2022)
PUNTING AVG	48.3	at UCF (09/09/2022)
LONG PUNT	68	at Clemson (11/12/2022)
PUNTS INSIDE 20	4	Florida St. (09/16/2022)
LONG PUNT RETURN	30	at Kentucky (11/26/2022)

LOUISVILLE LOWS

RUSHES	30	at Clemson (11/12/2022)
		Pittsburgh (10/22/2022)
YARDS RUSHING		Pittsburgh (10/22/2022)
YARDS PER RUSH		at Boston College (10/01/2022)
TD RUSHES		Pittsburgh (10/22/2022)
PASS ATTEMPTS		James Madison (11/05/2022)
PASS COMPLETIONS		NC State (11/19/2022)
YARDS PASSING		vs Cincinnati (N) (12/17/2022)
YARDS PER PASS		at Kentucky (11/26/2022)
TD PASSES		NC State (11/19/2022)
	Ő	
	0	
TOTAL PLAYS	54	at Syracuse (09/03/2022)
TOTAL OFFENSE		at Kentucky (11/26/2022)
YARDS PER PLAY		at Boston College (10/01/2022)
POINTS		at Syracuse (09/03/2022)
SACKS BY		James Madison (11/05/2022)
FIRST DOWNS		Pittsburgh (10/22/2022)
PENALTIES		vs Cincinnati (N) (12/17/2022)
	5	at Kentucky (11/26/2022)
	5	at Virginia (10/08/2022)
	5	South Fla. (09/24/2022)
PENALTY YARDS	25	vs Cincinnati (N) (12/17/2022)
INTERCEPTIONS BY	0	vs Cincinnati (N) (12/17/2022)
	0	at Kentucky (11/26/2022)
	0	at Clemson (11/12/2022)
	0	James Madison (11/05/2022)
		at Syracuse (09/03/2022)
PUNTS	3	
		James Madison (11/05/2022)
		Wake Forest (10/29/2022)
	3	
		at Syracuse (09/03/2022)
PUNTING AVG		vs Cincinnati (N) (12/17/2022)
		South Fla. (09/24/2022)
PUNTS INSIDE 20		James Madison (11/05/2022)
	0	5
	0	
	0	
LONG PUNT RETURN		Pittsburgh (10/22/2022)
	0	at Boston College (10/01/2022) South Fla. (09/24/2022)
	0	at Syracuse (09/03/2022)
	0	al Sylacuse (US/US/2022)

OPPONENT HIGHS

RUSHES	46	Wake Forest (10/29/2022)
YARDS RUSHING	248	at Clemson (11/12/2022)
YARDS PER RUSH	5.5	at Clemson (11/12/2022)
TD RUSHES	3	at Clemson (11/12/2022)
PASS ATTEMPTS	44	Wake Forest (10/29/2022)
PASS COMPLETIONS	26	Wake Forest (10/29/2022)
YARDS PASSING	313	at Virginia (10/08/2022)
YARDS PER PASS	14.5	at Boston College (10/01/2022)
TD PASSES	4	Florida St. (09/16/2022)
TOTAL PLAYS	90	Wake Forest (10/29/2022)
TOTAL OFFENSE	455	Florida St. (09/16/2022)
YARDS PER PLAY	7.9	at Boston College (10/01/2022)
POINTS	35	Florida St. (09/16/2022)
SACKS BY	4	at Kentucky (11/26/2022)
	4	at Clemson (11/12/2022)
FIRST DOWNS	29	Wake Forest (10/29/2022)
PENALTIES	18	at Syracuse (09/03/2022)
PENALTY YARDS	111	at UCF (09/09/2022)
TURNOVERS	8	Wake Forest (10/29/2022)
PUNTS	8	at UCF (09/09/2022)
PUNTING AVG	49.8	Wake Forest (10/29/2022)
LONG PUNT	65	James Madison (11/05/2022)
PUNTS INSIDE 20	3	South Fla. (09/24/2022)
LONG PUNT RETURN	17	at UCF (09/09/2022)
	17	at Syracuse (09/03/2022)

OPPONENT LOWS

RUSHES	25	at Virginia (10/08/2022)
YARDS RUSHING		at Virginia (10/08/2022)
YARDS PER RUSH		at Virginia (10/08/2022)
TD RUSHES		vs Cincinnati (N) (12/17/2022)
		at Kentucky (11/26/2022)
	0	NC State (11/19/2022)
	0	South Fla. (09/24/2022)
PASS ATTEMPTS		vs Cincinnati (N) (12/17/2022)
		James Madison (11/05/2022)
PASS COMPLETIONS	4	James Madison (11/05/2022)
YARDS PASSING	52	James Madison (11/05/2022)
YARDS PER PASS	3.5	James Madison (11/05/2022)
TD PASSES	0	James Madison (11/05/2022)
	0	Pittsburgh (10/22/2022)
	0	South Fla. (09/24/2022)
	0	at UCF (09/09/2022)
TOTAL PLAYS	51	James Madison (11/05/2022)
TOTAL OFFENSE	127	vs Cincinnati (N) (12/17/2022)
YARDS PER PLAY	2.4	vs Cincinnati (N) (12/17/2022)
POINTS	3	South Fla. (09/24/2022)
SACKS BY	0	at Virginia (10/08/2022)
FIRST DOWNS	9	James Madison (11/05/2022)
PENALTIES	3	vs Cincinnati (N) (12/17/2022)
	3	Wake Forest (10/29/2022)
PENALTY YARDS	15	Wake Forest (10/29/2022)
INTERCEPTIONS BY	0	NC State (11/19/2022)
	0	James Madison (11/05/2022)
	0	Wake Forest (10/29/2022)
		South Fla. (09/24/2022)
		at UCF (09/09/2022)
PUNTS	3	at Kentucky (11/26/2022)
	3	at Boston College (10/01/2022)
		at Syracuse (09/03/2022)
PUNTING AVG		Pittsburgh (10/22/2022)
		at Boston College (10/01/2022)
PUNTS INSIDE 20	0	Pittsburgh (10/22/2022)
		at Virginia (10/08/2022)
		Florida St. (09/16/2022)
LONG PUNT RETURN	0	vs Cincinnati (N) (12/17/2022)
	0	NC State (11/19/2022)
	0	Wake Forest (10/29/2022)
	0	at Boston College (10/01/2022)

GoCards.com

LOUISVILLE INDIVIDUAL HIGHS

RUSHES	31	Maurice Turner vs Cincinnati (N) (12/17/2022)
YARDS RUSHING	160	Maurice Turner vs Cincinnati (N) (12/17/2022)
TD RUSHES	3	Malik Cunningham at Boston College (10/01/2022)
	3	Malik Cunningham vs South Fla. (09/24/2022)
LONG RUSH	71	Tiyon Evans vs James Madison (11/05/2022)
PASS ATTEMPTS	34	Malik Cunningham vs Florida St. (09/16/2022)
PASS COMPLETIONS	21	Malik Cunningham vs Florida St. (09/16/2022)
YARDS PASSING	275	Brock Domann at Virginia (10/08/2022)
TD PASSES	3	Malik Cunningham vs James Madison (11/05/2022)
LONG PASS	55	Malik Cunningham vs Florida St. (09/16/2022)
RECEPTIONS	11	Tyler Hudson at Clemson (11/12/2022)
YARDS RECEIVING	163	Tyler Hudson at Clemson (11/12/2022)
TD RECEPTIONS	1	Marshon Ford vs Cincinnati (N) (12/17/2022)
	1	Tyler Hudson at Kentucky (11/26/2022)
	1	Braden Smith at Clemson (11/12/2022)
	1	Ahmari Huggins-Bruce vs James Madison (11/05/2022)
	1	Tyler Hudson vs James Madison (11/05/2022)
	1	Isaac Martin vs James Madison (11/05/2022)
	1	Jaelin Carter vs Wake Forest (10/29/2022)
	1	Josh Lifson vs Pittsburgh (10/22/2022)
	1	Marshon Ford vs Pittsburgh (10/22/2022)
	1	Marshon Ford at Virginia (10/08/2022)
	1	Ahmari Huggins-Bruce at Boston College (10/01/2022)
	1	Jaelin Carter vs South Fla. (09/24/2022)
	1	Trevion Cooley vs Florida St. (09/16/2022)
LONG RECEPTION	55	
PUNTS	6	Mark Vassett at Clemson (11/12/2022)
	6	Mark Vassett vs Pittsburgh (10/22/2022)
PUNTING AVG	48.3	
LONG PUNT	68	
PUNTS INSIDE 20	4	Mark Vassett vs Florida St. (09/16/2022)
LONG PUNT RETURN	30	Braden Smith at Kentucky (11/26/2022)
LONG KICKOFF RETURN	98	
TACKLES	14	
SACKS	2.5	
TACKLES FOR LOSS	3	Yasir Abdullah vs NC State (11/19/2022)
	3	Monty Montgomery at Boston College (10/01/2022)
	3	YaYa Diaby vs Florida St. (09/16/2022)

OPPONENT INDIVIDUAL HIGHS

RUSHES	28	Israel Abanikanda vs Pittsburgh (10/22/2022)
YARDS RUSHING	129	Israel Abanikanda vs Pittsburgh (10/22/2022)
TD RUSHES	2	Isaiah Bowser at UCF (09/09/2022)
LONG RUSH	46	Treshaun Ward vs Florida St. (09/16/2022)
PASS ATTEMPTS	35	Ben Finley vs NC State (11/19/2022)
	35	Sam Hartman vs Wake Forest (10/29/2022)
PASS COMPLETIONS	24	Brennan Armstrong at Virginia (10/08/2022)
YARDS PASSING	313	Brennan Armstrong at Virginia (10/08/2022)
TD PASSES	3	Phil Jurkovec at Boston College (10/01/2022)
LONG PASS	70	Will Levis at Kentucky (11/26/2022)
RECEPTIONS	10	Antonio Williams at Clemson (11/12/2022)
YARDS RECEIVING	151	Zay Flowers at Boston College (10/01/2022)
TD RECEPTIONS	2	Zay Flowers at Boston College (10/01/2022)
	2	Johnny Wilson vs Florida St. (09/16/2022)
LONG RECEPTION	70	Josh Kattus at Kentucky (11/26/2022)
FIELD GOALS	4	Matt Ruffolo at Kentucky (11/26/2022)
LONG FIELD GOALS	47	Will Bettridge at Virginia (10/08/2022)
PUNTS	8	Andrew Osteen at UCF (09/09/2022)
PUNTING AVG	51.0	Colin McCreary vs South Fla. (09/24/2022)
LONG PUNT	65	Sam Clark vs James Madison (11/05/2022)
PUNTS INSIDE 20	3	Andrew Stokes vs South Fla. (09/24/2022)
LONG PUNT RETURN	17	Xavier Townsend at UCF (09/09/2022)
	17	Trebor Pena at Syracuse (09/03/2022)
LONG KICKOFF RETURN	42	Brian Battie vs South Fla. (09/24/2022)
TACKLES	17	Ivan Pace Jr. vs Cincinnati (N) (12/17/2022)
SACKS	2	Barrett Carter at Clemson (11/12/2022)
TACKLES FOR LOSS	3.5	Barrett Carter at Clemson (11/12/2022)
INTERCEPTIONS	1	Armorion Smith vs Cincinnati (N) (12/17/2022)
	1	Ja'von Hicks vs Cincinnati (N) (12/17/2022)
	1	Jordan Lovett at Kentucky (11/26/2022)
	1	Trevin Wallace at Kentucky (11/26/2022)
	1	Barrett Carter at Clemson (11/12/2022)
	1	A.J. Woods vs Pittsburgh (10/22/2022)
	1	Anthony Johnson at Virginia (10/08/2022)
	1	Antonio Clary at Virginia (10/08/2022)
	1	Kam Arnold at Boston College (10/01/2022)
	1	Kevin Knowles II vs Florida St. (09/16/2022)
	1	Derek McDonald at Syracuse (09/03/2022)
	1	Garrett Williams at Syracuse (09/03/2022)

PARTICIPATION

##	Player	GP-GS	SU	UCF	FSU	USF	BC	UVa	UP	WF	JMU	CU	NCSU	UK	UC
0	Derrick Edwards	0/0													
0	Tyler Hudson	12/12	START												
1	MoMo Sanogo	13/13	START												
2	Chandler Jones	12/1	START	XXX											
2	Khalib Johnson	0/0													
2	Dee Wiggins	3/3	START	START	START										
3	Malik Cunningham	10/9	START	START	START	START	START		START	START	START	START		XXX	
3	Quincy Riley	13/2	XXX	START	XXX	XXX	START								
4	Braden Smith	13/9	XXX	XXX	START	START	START	START	START	XXX	START	START	XXX	START	START
5	Marshon Ford	13/11	START	START	XXX	START	XXX								
5	Josh Minkins	13/13	START												
6	Evan Conley	1/0								XXX					
6	YaYa Diaby	13/13	START												
7	Monty Montgomery	13/12	START	START	START	XXX	START								
7	Tiyon Evans	8/6	START	START		START	START			XXX	START	START	XXX		
9	Ashton Gillotte	12/12	START	START	START		START								
9	Ahmari Huggins-Bruce	12/7	XXX	XXX	XXX	START	START	XXX		START	XXX	START	START	START	START
10	Ben Perry	13/10	XXX	START	START	START	START	XXX	START	START	START	XXX	START	START	START
11	Josh Johnson	2/0			XXX	XXX									
11	Dorian Jones	13/1	XXX	XXX	XXX	START	XXX								
12	Jarvis Brownlee	13/13	START												
13	Kei'Trel Clark	12/12	START												
14	Marvin Dallas	13/0	XXX												
15	Jalen Mitchell	5/0	XXX	XXX					XXX	XXX	XXX				
15	Kam Wilson	7/0	XXX	XXX			XXX								
17	Jackson Hamilton	12/0	XXX	XXX	XXX	XXX	XXX	XXX		XXX	XXX	XXX	XXX	XXX	XXX
17	Nate McElroy	1/0				XXX									
18	Rance Conner	6/1	XXX	XXX	XXX	XXX	XXX	START							
18	Bradley West	2/0				XXX				XXX					
19	Brock Domann	10/4				XXX	XXX	START	XXX	XXX	XXX	XXX	START	START	START
19	Popeye Williams	6/0				XXX		XXX	XXX		XXX		XXX		XXX
20	Victoine Brown	0/0													
20	Maurice Turner	8/0			XXX	XXX	XXX	XXX				XXX	XXX	XXX	XXX
21	Nicario Harper	5/0	XXX	XXX	XXX	XXX	XXX								
22	Yasir Abdullah	13/13	START												
23	K.J. Cloyd	12/0	XXX												
23	Trevion Cooley	7/2	XXX		XXX	XXX	XXX	XXX	START	START					
24	Jaylin Alderman	0/0													
25	Jawhar Jordan	13/6	XXX	START	START	XXX	XXX	START	XXX	XXX	XXX	XXX	START	START	START
25	D'Angelo Hutchinson	8/0						XXX							
	M.J. Griffin	12/7		XXX	XXX	XXX	XXX	START	XXX						
	Kenderick Duncan	9/5	START	JIANI	JIANI	START	START				XXX		XXX	XXX	XXX
28	Trey Franklin	8/0			XXX										
29	Jeremy Hamilton	1/0				XXX									
30	Shavarick Williams	0/0													
30	Grant Goodman	2/0				XXX									XXX
31	Zach Edwards	8/0	XXX			XXX	XXX	XXX	XXX	XXX	XXX		XXX		
32	James Turner	13/0	XXX												
32	Ryheem Craig	3/0				XXX				XXX	XXX				
33		1/0													XXX
34	T.J. Quinn	13/0	XXX												
35	Antonio Watts	1/0	XXX												
	Jatavian Churchill	1/0									XXX				
38	Drew Brenowitz	5/0	XXX	XXX			XXX		XXX					XXX	
39	Justin Brummett	0/0													
40	Brock Travelstead	13/0	XXX												
40	Darius Jones	0/0													
41	:	13/4	XXX	XXX	START	XXX	XXX	XXX	XXX	START	XXX	XXX	START	XXX	START
41		13/1	XXX	XXX	XXX	START	XXX								
42	Allen Smith	9/0				XXX	XXX		XXX						

PARTICIPATION (cont.)

##	Player	GP-GS	SU	UCF	FSU	USF	BC	UVa	UP	WF	JMU	CU	NCSU	UK	UC
42	Josh Lifson	13/0	ХХХ	ХХХ	ХХХ	ХХХ	ХХХ	ХХХ	ХХХ	ХХХ	ХХХ	ХХХ	ХХХ	XXX	XXX
43	Jack Reiger	6/0	ХХХ	ХХХ	ХХХ							ХХХ	ХХХ		XXX
44	Francis Sherman	13/2	START	ххх	ххх	ххх	ххх	START	ххх	ххх	ххх	ххх	ххх	ххх	XXX
44	Selah Brown	3/0				ХХХ			XXX	XXX					
45	Duane Martin	13/0	ххх	ххх	ххх	ххх	ххх	ххх	XXX	XXX	ххх	ххх	ххх	ххх	XXX
46	Darrian Bell	3/0				ХХХ				XXX					XXX
48	Shai Kochav	13/0	ххх	ххх	ххх	ххх	ххх	ххх	XXX	ххх	ххх	ххх	ххх	ххх	XXX
49	Mark Vassett	13/0	XXX	XXX	XXX	ХХХ	XXX	XXX	XXX	XXX	XXX	XXX	ХХХ	XXX	XXX
51	Austin Collins	5/0				ххх				XXX	ххх		ххх		XXX
54	Caleb Banks	6/0	XXX			ХХХ	XXX		XXX	XXX	XXX				
55	Caleb Chandler	13/13	START	START	START	START	START	START	START	START	START	START	START	START	START
56	Renato Brown	12/12	START	START	START	START	START	START	START	START	START	START	START	START	
57	Dayna Kinnaird	0/0													
58	Charlie Ely	0/0													
60	Sam Secrest	0/0													
61	Bryan Hudson	12/12	START	START	START	START	START	START	START	START	START	START	START	START	
63	Max Cabana	0/0													
65	Izaiah Reed	0/0													
67	Luke Kandra	8/2	ххх	ххх	ххх	ххх	ххх	ххх	START					START	
68	Michael Gonzalez	12/5	ххх	ххх	ххх	START	ххх	ххх	START		START	START	ххх	XXX	START
70	Trevor Reid	12/11	START	START	START	ХХХ	START	START		START	START	START	START	START	START
71	Joshua Black	2/0				ххх				ХХХ					
72	Emmanual Sowders	1/0								ххх					
74	Adonis Boone	12/8	START	START	START	START	START	START	XXX	START	XXX	XXX	START		XXX
75	Aaron Gunn	1/0								XXX					
76	Travis Taylor	1/0								XXX					
79	Makhete Gueye	3/0									XXX	XXX	XXX		
80	Chris Bell	9/1				XXX	XXX		XXX	XXX	START	XXX	XXX	XXX	XXX
81	Christian Henry	1/0								XXX					
83	Chance Morrow	0/0													
84	Dez Melton	12/0	XXX	XXX	XXX	XXX	XXX	XXX		XXX	XXX	XXX	XXX	XXX	XXX
85	Nate Kurisky	2/0				XXX				XXX					
86	Elijah Downing	5/0				XXX		XXX		XXX	XXX				XXX
88	Jaelin Carter	10/2	XXX			XXX	XXX	XXX	START	XXX	XXX		XXX	XXX	START
90	Jermayne Lole	1/0	XXX												
91	Tawfig Thomas	11/0			XXX	XXX	XXX	XXX	XXX	XXX	XXX	XXX	XXX	XXX	XXX
92	Henry Bryant	2/0				XXX				XXX					
93	Jared Dawson	11/0		XXX	XXX	XXX	XXX	XXX	XXX	XXX	XXX	XXX	XXX		XXX
93	Brady Hodges	13/0	XXX	XXX	XXX	XXX	XXX	XXX	XXX	XXX	XXX	XXX	XXX	 XXX	XXX
95	Mason Reiger	13/0	XXX	XXX	XXX	XXX	XXX	XXX	XXX	XXX	XXX	XXX	XXX	XXX	XXX
96	R.J. Sorensen	2/0			XXX										XXX
97	Carl Biddings	1/0								XXX					
98	Nick Keller	0/0													
99	:	13/13	START	START	START	START	START	START	START	START	START	START	START	START	START
		: 13/13	30,000	30,411	3174111	30,400	30,40	3174111	: 317-111	30,411	- 3174111	30,400	30,400	: 317411	: 317411

FBS RANKINGS

Statistic	National C Rank	Conference Rank	Value	National Leader	Value	Conference Leader	Value
3rd Down Conversion Pct (130 ranked)	80	8	0.379	Washington		Florida St.	0.512
3rd Down Conversion Pct Defense (130 ranked)	20	3		Marshall		Pittsburgh	0.322
4th Down Conversion Pct (130 ranked)	106	9	0.400	Georgia		North Carolina	0.676
4th Down Conversion Pct Defense (130 ranked)	1	1		Louisville	0.190	Louisville	0.19
Blocked Kicks (72 ranked)				Central Mich.		Clemson	
				Notre Dame	7		
Blocked Kicks Allowed (129 ranked)	74	7	2	31 teams tied	0	Duke	(
						Florida St.	
Pleaked Durate (01 version)				Natua Dama		NC State Clemson	
Blocked Punts (31 ranked)				Notre Dame		Duke	
						Pittsburgh	
Blocked Punts Allowed (128 ranked)	64	6	1	63 teams tied	0	5 teams tied	(
Completion Percentage (130 ranked)	82	9	0.592	Oregon	0.713	North Carolina	0.654
Defensive TDs (67 ranked)	12	2	3	lowa	6	Pittsburgh	
				Western Ky.	6	-	
Fewest Penalties (129 ranked)	107	11	90	Minnesota	-	Wake Forest	6
				Navy Oklahoma St.	46		
Forwart Departing Par Come (100 ranked)	102	8	6.00	Minnesota	-	Wake Forest	4.77
Fewest Penalties Per Game (129 ranked)	102	0	0.92	Oklahoma St.	3.54		4.7
Fewest Penalty Yards (130 ranked)	119	14	858	Navy		Wake Forest	523
Fewest Penalty Yards Per Game (130 ranked)	119	14		Air Force		Wake Forest	40.23
First Downs Defense (130 ranked)	36	6		Air Force		Virginia	208
First Downs Offense (130 ranked)	67	8		Georgia		North Carolina	
Fumbles Lost (130 ranked)	110	11		5 teams tied		Duke	
	110		12		6	Georgia Tech	2
						Syracuse	4
Fumbles Recovered (130 ranked)	2	2	15	Duke	16	Duke	16
Kickoff Return Defense (130 ranked)	36	3	18.15	Missouri	13.64	Pittsburgh	16.56
Kickoff Returns (130 ranked)	6	3	24.73	Mississippi St.	27.83	Miami (FL)	26.57
Net Punting (130 ranked)	30	4	40.15	Michigan St.	45.53	Miami (FL)	43.04
Passes Had Intercepted (130 ranked)	84	10	12	Air Force	2	Duke	6
Passes Intercepted (130 ranked)	14	2	15	Illinois	24	NC State	19
Passing Offense (130 ranked)	98	12	205.5	Washington	369.8	Wake Forest	311.9
Passing Yards Allowed (130 ranked)	22	3	197.0	Texas A&M	156.2	Florida St.	165.4
Passing Yards per Completion (130 ranked)	59	6	12.26	Air Force	22.34	Florida St.	14.10
Punt Return Defense (130 ranked)	34	4	5.52	Rutgers	-1.38	Virginia Tech	2.91
Punt Returns (130 ranked)	102	12	5.04	Duke		Duke	19.92
				Fresno St.	19.92		
Red Zone Defense (130 ranked)	11	1		Oregon St.		Louisville	0.744
Red Zone Offense (130 ranked)	70	6		Georgia		Clemson	0.935
Rushing Defense (130 ranked)	37	5		Georgia		Pittsburgh	98.0
Rushing Offense (130 ranked)	23	2		Air Force		Florida St.	214.
Sacks Allowed (130 ranked)	64	6		Oregon		Duke	1.3
Scoring Defense (130 ranked)	11	1	19.2	Illinois	12.8	Louisville	19.2
				_		NC State	19.2
Scoring Offense (130 ranked)	73	8	26.9	Tennessee	46.1	Florida St. Wake Forest	36.1 36.1
Tackles for Loss Allowed (130 ranked)	74	8	E 77	Washington	0.00	Duke	3.92
Team Passing Efficiency (130 ranked)	96	9		Tennessee		Wake Forest	160.36
Team Passing Efficiency Defense (130 ranked)	41	5	123.37			NC State	113.35
Team Sacks (130 ranked)	41	1		Louisville		Louisville	3.8
		2					
Team Tackles for Loss (130 ranked) Time of Possession (130 ranked)	7 61	7		Liberty		Clemson Pittsburgh	7.9 33:14
Total Defense (130 ranked)		5		Air Force Air Force		Florida St.	
	23						321.8
Total Offense (130 ranked)	48	6		Tennessee		Florida St.	484.
Turnover Margin (130 ranked)	24	3		Southern California		Duke	1.2
Turnovers Gained (130 ranked)	3	1	30	Illinois Western Ky.	32	Louisville	30
Turnovers Lost (130 ranked)	116	12	24	East Carolina		Duke	1(
		12	24	Southern California	7	Banc	
Winning Percentage (127 ranked)	39	6	0.615	Georgia	1 000	Clemson	0.78

FBS RANKINGS

Statistic	Player	National Rank	Conference Rank	Value	National Leader	Value	Conference Leader	Value
All Purpose (200 ranked)	Jawhar Jordan Tyler Hudson	80 108	7		Zach Charbonnet, UCLA	168.00	Israel Abanikanda, Pittsburgh	164.09
Blocked Kicks (6 ranked)					5 players tied	3		
Combined Kick Returns (200 ranked)	Jawhar Jordan Braden Smith	64 181	5 21	353 141	Johnnie Lang, Arkansas St.	973	Jaelen Gill, Boston College	533
Completion Percentage (112 ranked)	Malik Cunningham	60	7		Clay Millen, Colorado St.	0.722	Drake Maye, North Carolina	0.662
Completions Per Game (100 ranked)	Malik Cunningham	90	11		Will Rogers, Mississippi St.		Drake Maye, North Carolina	24.43
Field Goal Percentage (112 ranked)	James Turner	12	3		Joshua Karty, Stanford		Christopher Dunn, NC State	0.966
Field Goals Per Game (137 ranked)	James Turner	17	2		Christopher Dunn, NC State		Christopher Dunn, NC State	2.15
Forced Fumbles (13 ranked)	Yasir Abdullah	6	2		D'Anthony Jones, Houston		Ayinde Eley, Georgia Tech	0.33
	Monty Montgomery MoMo Sanogo	6	2	0.31	Tavius Robinson, Ole Miss Jackson Mitchell, UConn	0.38		3
Fumbles Recovered (22 ranked)	YaYa Diaby Ashton Gillotte Dorian Jones	22 22 22 22	5 5 5	2 2			4 players tied	3
Interceptions Per Game (136 ranked)	Quincy Riley	76	6		Marcus Fuqua, Buffalo Decorian Patterson, Middle Tenn.	0.5	Kamren Kinchens, Miami (FL)	0.5
Kickoff Return TDs (2 ranked)	Jawhar Jordan	2	1	1	Jaylin Lucas, Indiana		4 players tied	1
Kickoff Returns (63 ranked)					Lideatrick Griffin, Mississippi St.		Julian Gray, NC State	23.8
Passes Defended (24 ranked)					Quinyon Mitchell, Toledo		Fentrell Cypress II, Virginia	1.6
Passing Efficiency (112 ranked)	Malik Cunningham	78	8	130.3	C.J. Stroud, Ohio St.		Jordan Travis, Florida St.	160.1
Passing TDs (163 ranked)	Malik Cunningham	119	13		Caleb Williams, Southern California		Sam Hartman, Wake Forest	38
	Brock Domann	163	19	4			Drake Maye, North Carolina	38
Passing Yards (130 ranked)	Malik Cunningham	104	12		Austin Reed, Western Ky.		Drake Maye, North Carolina	4,321
Passing Yards Per Game (130 ranked)	Malik Cunningham Brock Domann	93 112	11 13	99.8			Drake Maye, North Carolina	308.6
Passing Yards per Completion (112 ranked)	Malik Cunningham	71	8		Austin Aune, North Texas		Jordan Travis, Florida St.	14.22
Points Responsible For (192 ranked)	Malik Cunningham James Turner	76 127	8 14	120 98	Caleb Williams, Southern California	312	Drake Maye, North Carolina	272
Points Responsible For Per Game (196 ranked	Malik Cunningham James Turner	52 144	7 15		Caleb Williams, Southern California	22.3	Sam Hartman, Wake Forest	19.7
Punt Return TDs (6 ranked)					5 players tied	2	5 players tied	1
Punt Returns (43 ranked)	Braden Smith	40	6	5.0	Anthony Gould, Oregon St.	18.3	M.J. Devonshire, Pittsburgh	9.7
Punting (85 ranked)	Mark Vassett	17	3	44.6	Bryce Baringer, Michigan St.	49.0	Daniel Sparks, Virginia	45.9
Receiving TDs (182 ranked)					Nathaniel Dell, Houston	17	Zay Flowers, Boston College	12
Receiving Yards (200 ranked)	Tyler Hudson	26	4	1,034	Nathaniel Dell, Houston	1,398	A.T. Perry, Wake Forest	1,096
Receiving Yards Per Game (199 ranked)	Tyler Hudson	22	4	86.2	Rashee Rice, SMU	112.9	Josh Downs, North Carolina	93.5
Receptions Per Game (198 ranked)	Tyler Hudson	36	5		Xavier Hutchinson, Iowa St.		Josh Downs, North Carolina	8.5
Rush Yards Per Carry (146 ranked)	Jawhar Jordan	32	3		DeWayne McBride, UAB		Trey Benson, Florida St.	6.43
,	Malik Cunningham	72	6					
Rushing TDs (181 ranked)	Malik Cunningham Tiyon Evans	28 136	4 15		Israel Abanikanda, Pittsburgh Mohamed Ibrahim, Minnesota	20 20	Israel Abanikanda, Pittsburgh	20
Rushing Yards (199 ranked)	Jawhar Jordan Malik Cunningham Tiyon Evans	78 155 176	5 12 16	560		1,728	Israel Abanikanda, Pittsburgh	1,431
Rushing Yards Per Game (200 ranked)	Jawhar Jordan Malik Cunningham	83 110	6	62.7	DeWayne McBride, UAB	155.7	Israel Abanikanda, Pittsburgh	130.1
Sacks (148 ranked)	Yasir Abdullah YaYa Diaby	22 31	26	0.69	Jose Ramirez, Eastern Mich. Nick Herbig, Wisconsin	1.00 1.00	Jared Verse, Florida St.	0.75
	Ashton Gillotte Monty Montgomery	51 101	10 19					
Scoring (198 ranked)	James Turner Malik Cunningham	47 60	6 8		Israel Abanikanda, Pittsburgh	11.6	Israel Abanikanda, Pittsburgh	11.6
Solo Tackles (26 ranked)					Shaun Dolac, Buffalo	7.5	Charlie Thomas, Georgia Tech	5.9
Tackles For Loss (20 ranked)					Durrell Johnson, Liberty	2.1	Drake Thomas, NC State	1.5
Total Interceptions (43 ranked)	Quincy Riley	43	3	3	Marcus Fuqua, Buffalo Decorian Patterson, Middle Tenn.	7	Kamren Kinchens, Miami (FL)	6
Total Offense (200 ranked)	Malik Cunningham Brock Domann	75 134	9 14		Michael Penix Jr., Washington	364.1	Drake Maye, North Carolina	358.5
Total Points Scored (145 ranked)	James Turner Malik Cunningham	43 117	7 14		Jake Moody, Michigan	147	Israel Abanikanda, Pittsburgh	128
Total Tackles (493 ranked)	MoMo Sanogo Monty Montgomery Jarvis Brownlee	154 340 400	18 37 43	5.4	Jason Henderson, Old Dominion	15.5	Nick Jackson, Virginia	10.4
	Yasir Abdullah	433	43					
Total Touchdowns (144 ranked)	Malik Cunningham	37	5		Israel Abanikanda, Pittsburgh Tyjae Spears, Tulane	21 21	Israel Abanikanda, Pittsburgh	21
Yards per Pass Attempt (112 ranked)	Malik Cunningham	65	8	7.19	Hendon Hooker, Tennessee		Jordan Travis, Florida St.	9.10
Yards per Reception (200 ranked)	Tyler Hudson	102	9		Lavel Davis Jr., Virginia		Lavel Davis Jr., Virginia	23.19
	Marshon Ford	177	20				unit of the second secon	



WR • 6-2 • 225 • So. Greenville Christian Yazoo City, Miss.

O CHRIS BELL

· Caught seven passes for 105 yards as a freshman

2023 Game-By-Game

Opponent	No	Yards	TD	Avg	Long
Georgia Tech					
Murray State					
Indiana					
Boston College					
NC State					
Notre Dame					
Pitt					
Duke					
Virginia Tech					
Virginia					
Miami					
Kentucky					
Totals					

Bell's Career Statistics

Year	GP	No	Yards	TD	Avg	Long
2022	13	7	105	0	15.0	29
2023	0	0	0	0	0	0
Totals	13	7	105	0	15.0	29



LB • 6-2 • 235 • Jr. Oregon Lebanon, Ore.

22 KEITH BROWN

- Played in 19 games over two seasons at Oregon
- Recorded 36 career tackles and one sack
- Consensus four-star recruit and top-250 player nationally

2023 Game-By-Game

Opponent	U-A-T	TFL	Sacks	FF	FR	Int	PBU
Georgia Tech							
Murray State							
Indiana							
Boston College							
NC State							
Notre Dame							
Pitt							
Duke							
Virginia Tech							
Virginia							
Miami							
Kentucky							
Tatala							

Brown's Career Statistics

Year	GP	U-A-T	TFL	Sacks	FF	FR	Int	PBU
2021*	7	6-9-15	0	0	0	0	0	0
2022*	12	12-9-21	1.0	1.0	0	0	0	0
2023	0	0-0-0	0	0	0	0	0	0
Totals	19	18-18-36	1.0	1.0	0	0	0	0
* at Oregon								



DB • 6-0 • 190 • Jr. Florida State Miami Gardens, Fla.

2 JARVIS BROWNLEE, JR.

- 2023 Phil Steele Preseason All-ACC First Team
- 2024 Senior Bowl Watch List
- Started all 13 games in 2022
- · Finished third on the team with 66 tackles
- Led the Cardinals with 12 pass breakups
- Spent three years at Florida State, playing in 24 career games

2023 Game-By-Game

Opponent	U-A-T	TFL	Sacks	FF	FR	Int	PBU
Georgia Tech							
Murray State							
Indiana							
Boston College							
NC State							
Notre Dame							
Pitt							
Duke							
Virginia Tech							
Virginia							
Miami							
Kentucky							
Totals							

Brownlee's Career Statistics

Year	GP	U-A-T	TFL	Sacks	FF	FR	Int	PBU
<u>2019*</u>	4	1-0-1	0	0	0	0	0	0
<u>2020*</u>	8	17-9-26	2.0	1.0	0	0	1	1
<u>2021*</u>	12	30-21-51	2.0	0	1	0	2	3
<u>2022</u>	13	51-15-66	2.5	0	0	0	2	12
2023	0	0-0-0	0	0	0	0	0	0
Totals	37	99-45-144	6.5	1.0	1	0	5	16
* at Fla		State.						

* at Florida State



WR • 6-0 • 190 • R-So. Tennessee Morrow, Ga.

7 JIMMY CALLOWAY

• Caught nine passes for 124 yards and a touchdown in three seasons at Tennessee

2023 Game-By-Game

Opponent	No	Yards	TD	Avg	Long
Georgia Tech					
Murray State					
Indiana					
Boston College					
NC State					
Notre Dame					
Pitt					
Duke					
Virginia Tech					
Virginia					
Miami					
Kentucky					
Totals					

Calloway's Career Statistics

Year	GP	No	Yards	TD	Avg	Long		
<u>2020*</u>	8	2	20	0	10.0	14		
<u>2021*</u>	3	5	84	1	16.8	44		
<u>2022*</u>	9	2	20	0	10.0	17		
2023	0	0	0	0	0	0		
Totals	20	9	124	1	13.8	44		
* at Tannaaaa								

* at Tennessee



DL • 6-0 • 290 • R-Jr. Georgia State Powder Springs, Ga.

58 ^{JEFF} Clark

• Racked up 92 career tackles, 19.5 TFLs and 9.0 sacks in three seasons at Georgia State

2023 Game-By-Game

Opponent	U-A-T	TFL	Sacks	FF	FR	Int	PBU
Georgia Tech							
Murray State							
Indiana							
Boston College							
NC State							
Notre Dame							
Pitt							
Duke							
Virginia Tech							
Virginia							
Miami							
Kentucky							
Totals							

Clark's Career Statistics

Year	GP	U-A-T	TFL	Sacks	FF	FR	Int	PBU	
<u>2020*</u>	10	13-13-26	6.0	3.5	0	0	0	0	
<u>2021*</u>	11	17-10-27	4.0	1.0	0	0	0	0	
<u>2022*</u>	12	12-27-39	9.5	4.5	0	0	0	0	
2023	0	0-0-0	0	0	0	0	0	0	
Totals	33	42-50-92	19.5	9.0	0	0	0	0	
* at Georgia State									



LB • 6-3 • 230 • Fr. Miami Central Miami, Fla.



• Four-star and top-200 recruit by Rivals

2023 Game-By-Game

Opponent	U-A-T	TFL	Sacks	FF	FR	Int	PBU
Georgia Tech							
Murray State							
Indiana							
Boston College							
NC State							
Notre Dame							
Pitt							
Duke							
Virginia Tech							
Virginia							
Miami							
Kentucky							
Totals							

Clark's Career Statistics

Year	GP	U-A-T	TFL	Sacks	FF	FR	Int	PBU
2023	0	0-0-0	0	0	0	0	0	0
<u>Totals</u>	0	0-0-0	0	0	0	0	0	0



WR • 5-11 • 180 • So. **Jackson State** St. Louis, Mo.

KEVIN 3 COLEMAN

- Caught 32 passes for 475 yards and three scores as a freshman at Jackson State
- Consensus four-star and top-75 recruit in 2022

2023 Game-By-Game

Opponent	No	Yards	TD	Avg	Long
Georgia Tech					
Murray State					
Indiana					
Boston College					
NC State					
Notre Dame					
Pitt					
Duke					
Virginia Tech					
Virginia					
Miami					
Kentucky					
Totals					

Coleman's Career Statistics

Year	GP	No	Yards	TD	Avg	Long		
<u>2022*</u>	13	32	475	3	14.8	85		
2023	0	0	0	0	0	0		
Totals	13	32	475	3	14.8	85		
* at Jackson State								



QB • 6-2 • 225 • Sr. Independence CC Colorado Springs, Colo.

19 BROCK Domann

- · Played in 11 games over two seasons at UofL
- Started four games in 2022, throwing for 958 yards and four touchdowns

2023 Game-By-Game

Opponent C A Int Yds TD Lg Ru-Yds-TD

Domann's Career Statistics

Passing

Year	GP	Comp	Att	Int	Yds	TD	Pct	Long
2021	1	0	0	0	0	0	0	0
2022	10	76	141	6	958	4	53.9	54
2023	0	0	0	0	0	0	0	0
<u>Totals</u>	11	76	141	6	958	4	53.9	54

Rushing

Year	GP	No	Yards	TD	Avg	Long
2021	1	2	5	0	2.5	5
2022	10	32	64	1	2.0	44
2023	0	0	0	0	0	0
Totals	11	34	69	1	2.0	44



DB • 6-1 • 200 • R-Sr. **North Carolina Boiling Springs, N.C.**

• 2024 Senior Bowl Watch List

DUCK

29

- · Played in 33 career games in four seasons at North Carolina
- 2022 Second Team All-ACC after finishing top 10 in ACC in pass breakups and interceptions

2023 Game-By-Game

Opponent	U-A-T	TFL	Sacks	FF	FR	Int	PBU
Georgia Tech							
Murray State							
Indiana							
Boston College							
NC State							
Notre Dame							
Pitt							
Duke							
Virginia Tech							
Virginia							
Miami							
Kentucky							
Totals							

Duck's Career Statistics

Year	GP	U-A-T	TFL	Sacks	FF	FR	Int	PBU
<u>2019*</u>	13	28-9-37	2.0	0	0	0	2	7
<u>2020*</u>	2	4-0-4	0	0	0	0	0	2
<u>2021*</u>	6	14-2-16	0	0	0	0	0	1
<u>2022*</u>	12	36-10-46	1.0	0	1	0	3	12
<u>2023</u>	0	0-0-0	0	0	0	0	0	0
Totals	33	82-21-103	3.0	0	1	0	5	22
* -+ N								

* at North Carolina



DB • 5-10 • 185 • R-Jr. Iowa Western CC Warner Robins, Ga.

28 TREY FRANKLIN

- Played in 21 career games in two seasons at Louisville
- Played the 2020 season at Iowa Western CC

2023 Game-By-Game

Opponent	U-A-T	TFL	Sacks	FF	FR	Int	PBU
Georgia Tech							
Murray State							
Indiana							
Boston College							
NC State							
Notre Dame							
Pitt							
Duke							
Virginia Tech							
Virginia							
Miami							
Kentucky							
Totals							

Franklin's Career Statistics

Year	GP	U-A-T	TFL	Sacks	FF	FR	Int	PBU
2021	12	9-1-10	0	0	0	0	2	2
2022	9	0-0-0	0	0	0	0	0	1
<u>2023</u>	0	0-0-0	0	0	0	0	0	0
<u>Totals</u>	21	9-1-10	0	0	0	0	2	3



DB/LB • 6-1 • 220 • R-Sr. Miami Coconut Grove, Fla.

13 GILBERT FRIERSON

- Spent five seasons at Miami, playing in 48 games
- Recorded 113 career tackles, 14.5 TFLs and three sacks in addition to two interceptions

2023 Game-By-Game

 Opponent
 U-A-T
 TFL
 Sacks
 FF
 FR
 Int
 PBU

 Georgia Tech
 Indiana
 Indiana
 Indiana
 Indiana
 Indiana

 Boston College
 NC State
 Notre Dame
 Indiana
 Indiana
 Indiana

 Pitt
 Duke
 Virginia Tech
 Virginia
 Indiana
 Indiana

 Miami
 Kentucky
 Totals
 Indiana
 Indiana

Frierson's Career Statistics

Year	GP	U-A-T	TFL	Sacks	FF	FR	Int	PBU
<u>2018*</u>	2	1-0-1	0	0	0	0	0	1
<u>2019*</u>	13	5-10-15	2.0	0	0	0	1	3
<u>2020*</u>	11	29-24-53	9.0	2.0	0	1	0	4
<u>2021*</u>	12	24-17-41	3.5	1.0	0	0	0	0
<u>2022*</u>	10	2-1-3	0	0	0	0	1	0
2023	0	0-0-0	0	0	0	0	0	0
<u>Totals</u>	48	61-52-113	14.5	3.0	0	1	2	8
* at Mia	mi							



TE • 6-4 • 245 • R-Sr. UCF Jacksonville, Fla.

84 JOEY GATEWOOD

- Played two seasons at Auburn, one at Kentucky, and two at UCF prior to Louisville
- Four-star recruit as quarterback in 2018

2023 Game-By-Game

Opponent	No	Yards	TD	Avg	Long
Georgia Tech					
Murray State					
Indiana					
Boston College					
NC State					
Notre Dame					
Pitt					
Duke					
Virginia Tech					
Virginia					
Miami					
Kentucky					
Tatala					

Gatewood's Career Statistics Passing

Year	GP	Comp	Att	Int	Yds	TD	Pct	Long
<u>2018*</u>	1	0	1	0	0	0	0	0
<u>2019*</u>	7	5	7	0	54	2	71.4	17
2020^	7	17	35	1	109	0	48.6	12
<u>2021\$</u>	10	2	8	0	17	1	25.0	13
2023	0	0	0	0	0	0	0	0
<u>Totals</u>	25	24	51	1	180	3	47.1	17

Rushing

Year	GP	No	Yards	TD	Avg	Long
<u>2018*</u>	1	3	28	0	9.3	20
<u>2019*</u>	7	29	148	3	5.1	18
2020^	7	25	62	0	2.5	14
2021\$	10	28	142	1	5.1	20
2023	0	0	0	0	0	0
Totals	25	85	380	4	4.5	20

Receiving

Year	GP	No	Yards	TD	Avg	Long
<u>2018*</u>	0	0	0	0	0	0
2019*	0	0	0	0	0	0
2020^	0	0	0	0	0	0
<u>2021\$</u>	0	0	0	0	0	0
2023	0	0	0	0	0	0
<u>Totals</u>	0	0	0	0	0	0

* at Auburn

^ at Kentucky

\$ at UCF



DL • 6-3 • 270 • Jr. Boca Raton Boca Raton, Fla.

9 ASHTON GILLOTTE

- 2023 Wuerffel Trophy Preseason Watch List
- All-ACC honorable mention (2022)
- Consensus four-star and top-75 recruit in 2022

2023 Game-By-Game

Opponent	U-A-T	TFL	Sacks	FF	FR	Int	PBU
Georgia Tech							
Murray State							
Indiana							
Boston College							
NC State							
Notre Dame							
Pitt							
Duke							
Virginia Tech							
Virginia							
Miami							
Kentucky							
Totals							

Gillotte's Career Statistics

Year	GP	U-A-T	TFL	Sacks	FF	FR	Int	PBU
<u>2021</u>	12	15-4-19	8.0	4.0	0	0	0	0
<u>2022</u>	12	11-12-23	7.0	6.0	0	2	0	1
2023	0	0-0-0	0	0	0	0	0	0
<u>Totals</u>	24	26-16-42	15.0	10.0	0	2	0	1



RB • 6-1 • 225 • Sr. Wisconsin Clayton, Ind.

23 ISAAC GUERENDO

- Played in 27 games across five seasons at Wisconsin
- Totaled 582 yards and six touchdowns rushing with 124 yards and a score receiving

2023 Game-By-Game

Opponent	No	Yards	TD	Avg	Long
Georgia Tech					
Murray State					
Indiana					
Boston College					
NC State					
Notre Dame					
Pitt					
Duke					
Virginia Tech					
Virginia					
Miami					
Kentucky					
Totals					

Guerendo's Career Statistics Rushing

Year	GP	No	Yards	TD	Avg	Long
<u>2018*</u>	4	0	0	0	0	0
<u>2019*</u>	6	1	1	0	1.0	1
<u>2020*</u>	1	11	36	0	3.3	13
<u>2021*</u>	4	23	160	1	7.0	82
<u>2022*</u>	12	64	385	5	6.0	89
2023	0	0	0	0	0	0
<u>Totals</u>	27	99	582	6	5.9	89

Receiving

Year	GP	No	Yards	TD	Avg	Long
<u>2018*</u>	4	0	0	0	0	0
<u>2019*</u>	6	1	3	0	3.0	3
<u>2020*</u>	1	0	0	0	0	0
<u>2021*</u>	4	2	6	0	3.0	6
<u>2022*</u>	12	17	115	1	6.8	27
<u>2023</u>	0	0	0	0	0	0
Totals	27	20	124	1	6.2	27
* at Wisc	onsin					



DL • 6-4 • 240 • R-Sr. Stanford Louisville, Ky.

14 STEPHEN HERRON

- Played in 30 career games in four seasons at Stanford
- 2022 All-Pac-12 Third Team (Phil Steele)
- Owns 13 career TFLs and 10 career sacks

2023 Game-By-Game

Opponent	U-A-T	TFL	Sacks	FF	FR	Int	PBU
Georgia Tech							
Murray State							
Indiana							
Boston College							
NC State							
Notre Dame							
Pitt							
Duke							
Virginia Tech							
Virginia							
Miami							
Kentucky							
Totals							

Herron's Career Statistics

Year	GP	U-A-T	TFL	Sacks	FF	FR	Int	PBU	
<u>2019*</u>	3	0-2-2	0.5	0.5	0	0	0	0	
<u>2020*</u>	6	10-4-14	3.0	1.0	1	0	0	0	
<u>2021*</u>	9	12-7-19	3.0	3.0	0	0	0	0	
<u>2022*</u>	12	17-20-37	6.5	5.5	2	0	0	0	
2023	0	0-0-0	0	0	0	0	0	0	
<u>Totals</u>	30	39-33-72	13.0	10.0	3	0	0	0	
* at Stanford									



WR • 5-11 • 170 • Jr. Dillon Dillon, S.C.

9 AHMARI HUGGINS-BRUCE

• Tallied 60 catches for 809 yards and six touchdowns in his first two seasons at Louisville

2023 Game-By-Game

Opponent	No	Yards	TD	Avg	Long
Georgia Tech					
Murray State					
Indiana					
Boston College					
NC State					
Notre Dame					
Pitt					
Duke					
Virginia Tech					
Virginia					
Miami					
Kentucky					
Totals					

Huggins-Bruce's Career Statistics

Year	GP	No	Yards	TD	Avg	Long
2021	12	29	444	4	15.3	95
2022	12	31	365	2	11.8	55
2023	0	0	0	0	0	0
Totals	24	60	809	6	13.5	95



RB • 5-10 • 185 • R-Jr. Syracuse Long Island, N.Y.

25 JAWHAR Jordan

- 2023 Phil Steele Preseason All-ACC 2nd Team
- 2023 Doak Walker Award Preseason Watch List
- 2023 Paul Hornung Award Preseason Watch List
- Led the Cards with 815 rushing yards in 2022

2023 Game-By-Game

Opponent	No	Yards	TD	Avg	Long
Georgia Tech					
Murray State					
Indiana					
Boston College					
NC State					
Notre Dame					
Pitt					
Duke					
Virginia Tech					
Virginia					
Miami					
Kentucky					
Totals					

Jordan's Career Statistics Rushing

Year	GP	No	Yards	TD	Avg	Long
<u>2019*</u>	4	15	105	1	7.0	18
<u>2020*</u>	3	29	72	0	2.5	10
2021	4	14	94	0	6.7	21
2022	13	142	815	4	5.7	49
2023	0	0	0	0	0	0
Totals	24	200	1086	5	5.4	49

Receiving

Year	GP	No	Yards	TD	Avg	Long		
<u>2019*</u>	4	2	87	0	43.5	81		
<u>2020*</u>	3	5	34	0	6.8	18		
2021	4	1	24	0	24.0	24		
2022	13	10	85	0	8.5	15		
2023	0	0	0	0	0	0		
Totals	24	18	230	0	12.8	81		
* at Syracuse								



DB • 6-2 • 210 • R-Sr. North Carolina Chesapeake, Va.

11 CAM'RON Kelly

- Played in 42 career games in four seasons at North Carolina
- 2022 All-ACC Third Team
- Recorded 180 tackles and five interceptions at UNC

2023 Game-By-Game

Opponent	U-A-T	TFL	Sacks	FF	FR	Int	PBU
Georgia Tech							
Murray State							
Indiana							
Boston College							
NC State							
Notre Dame							
Pitt							
Duke							
Virginia Tech							
Virginia							
Miami							
Kentucky							
Totals							

Kelly's Career Statistics

Year	GP	U-A-T	TFL	Sacks	FF	FR	Int	PBU
<u>2019*</u>	5	5-2-7	0	0	0	0	0	0
<u>2020*</u>	12	32-23-55	1.0	0	1	0	0	3
<u>2021*</u>	13	40-29-69	0.5	0	0	0	4	7
<u>2022*</u>	12	30-19-49	0.5	0	0	0	1	2
2023	0	0-0-0	0	0	0	0	0	0
Totals	42	107-73-180	2.0	0	1	0	5	12
* at North Carolina								

* at North Carolina



TE • 6-3 • 235 • So. Gonzaga Washington, D.C.

85 NATE KURISKY

• Did not see game action in 2022

2023 Game-By-Game

Opponent	No	Yards	TD	Avg	Long
Georgia Tech					
Murray State					
Indiana					
Boston College					
NC State					
Notre Dame					
Pitt					
Duke					
Virginia Tech					
Virginia					
Miami					
Kentucky					
Totals					

Kurisky's Career Statistics

Year	GP	No	Yards	TD	Avg	Long
2022	0	0	0	0	0	0
2023	0	0	0	0	0	0
Totals	0	0	0	0	0	0



DB • 6-2 • 200 • Jr. Ballard Louisville, Ky.

5 JOSH MINKINS

- Played in 30 games through three seasons at Louisville
- Has 78 career tackles and two interceptions

2023 Game-By-Game

Opponent U-A-T TFL Sacks FF FR Int PBU

Georgia Tech
Murray State
Indiana
Boston College
NC State
Notre Dame
Pitt
Duke
Virginia Tech
Virginia
Miami
Kentucky
Totals

Minkins' Career Statistics

 Year
 GP
 U-A-T
 TFL
 Sacks
 FF
 FR
 Int
 PBU

 2020
 6
 3-3-6
 0
 0
 0
 0
 0
 0

 2021
 11
 8-9-17
 0
 0
 0
 1
 1

 2022
 13
 39-16-55
 2.0
 1.0
 1
 0
 1
 4

 2023
 0
 0-0-0
 0
 0
 0
 0
 0
 0

 Totals
 30
 50-28-78
 2.0
 1.0
 1
 0
 2
 5



DB • 6-3 • 205 • R-So. Hillcrest Chicago, III.



• Played in 16 games in his first two seasons at UofL with 47 career tackles

2023 Game-By-Game

<u>Opponent</u>	U-A-T	TFL	Sacks	FF	FR	Int	PBU
Georgia Tech							
Murray State							
Indiana							
Boston College							
NC State							
Notre Dame							
Pitt							
Duke							
<u>Virginia Tech</u>							
<u>Virginia</u>							
Miami							
Kentucky							
Totals							

Perry's Career Statistics

Year	GP	U-A-T	TFL	Sacks	FF	FR	Int	PBU
2021	3	2-2-4	0	0	0	0	0	0
2022	13	31-12-43	1.0	0	0	0	0	3
2023	0	0-0-0	0	0	0	0	0	0
Totals	16	33-14-47	1.0	0	0	0	0	3



QB • 6-5 • 215 • Sr. Cal Gilbert, Ariz.

13 JACK Plummer

- 2023 Maxwell Award Preseason Watch List
- 2023 Senior Bowl Preseason Watch List
- Played three seasons at Purdue (2018-21) and one at Cal (2022)
- Enters 2023 with 6,524 career passing yards and 47 touchdowns

2023 Game-By-Game

Opponent	С	Α	Int	Yds	TD	Lg	Ru-Yds-TD
Georgia Tech							
Murray State							
Indiana							
Boston College							
NC State							
Notre Dame							
Pitt							
Duke							
Virginia Tech							
Virginia							
Miami							
Kentucky							
Totals							

Plummer's Career Statistics

Passing

Year	GP	Comp	Att	Int	Yds	TD	Pct	Long
<u>2018*</u>	0	0	0	0	0	0	0	0
<u>2019*</u>	9	144	241	8	1603	11	59.8	59
<u>2020*</u>	3	88	124	2	938	8	71.0	89
<u>2021*</u>	9	87	127	0	864	7	68.5	59
<u>2022^</u>	12	282	451	9	3119	21	62.5	58
2023	0	0	0	0	0	0	0	0
<u>Totals</u>	33	601	943	19	6524	47	63.7	89

Rushing

	0					
Year	GP	No	Yards	TD	Avg	Long
<u>2018*</u>	0	0	0	0	0	0
<u>2019*</u>	9	62	56	0	0.9	19
<u>2020*</u>	3	16	21	1	1.3	14
<u>2021*</u>	9	27	-3	0	-0.1	13
2022^	12	52	-126	1	-2.4	24
2023	0	0	0	0	0	0
Totals	33	157	-52	2	-0.3	24
* at Purd	ue					

^ at Cal



DL • 6-4 • 250 • Jr. Conant Hoffman Estates, III.

95 MASON Reiger

- Played in 23 games through three seasons at Louisville
- Racked up 11.5 TFLs and 3.0 sacks


2023 Game-By-Game

Opponent U-A-T TFL Sacks FF FR Int PBU

Georgia Tech
Murray State
Indiana
Boston College
NC State
Notre Dame
Pitt
Duke
Virginia Tech
Virginia
Miami
Kentucky
Totals

Reiger's Career Statistics

Year	GP	U-A-T	TFL	Sacks	FF	FR	Int	PBU
<u>2020</u>	1	0	0	0	0	0	0	0
2021	9	7-2-9	4.5	2.0	1	0	0	0
2022	13	11-7-18	7.0	1.0	2	1	0	1
2023	0	0-0-0	0	0	0	0	0	0
<u>Totals</u>	23	18-9-27	11.5	3.0	3	1	0	1



DB • 6-0 • 185 • R-Jr. Middle Tennessee Columbia, S.C.



- 2023 Senior Bowl Preseason Watch List
- Played in all 13 games in 2022, his first at Louisville
- Led the Cards with three interceptions in 2022

2023 Game-By-Game

Opponent	U-A-T	TFL	Sacks	FF	FR	Int	PBU
Georgia Tech							
Murray State							
Indiana							
Boston College							
NC State							
Notre Dame							
Pitt							
Duke							
Virginia Tech							
Virginia							
Miami							
Kentucky							
Totals							

Riley's Career Statistics

Year	GP	U-A-T	TFL	Sacks	FF	FR	Int	PBU
<u>2019*</u>	3	3-0-3	0	0	0	0	0	0
<u>2020*</u>	6	11-3-14	1.0	0	0	0	2	4
<u>2021*</u>	9	23-8-31	4.0	1.0	0	0	5	9
2022	13	24-3-27	1.0	1.0	0	0	3	5
2023	0	0-0-0	0	0	0	0	0	0
Totals	31	61-14-75	6.0	2.0	0	0	10	18
* at Middle Tennessee								



DL • 6-1 • 290 • Jr. Dutchtown Stockbridge, Ga.

99 DEZMOND TELL

- Played in 34 games through three seasons at UofL
- Started all 13 games in 2022, tallying 5.5 TFLs and three sacks

2023 Game-By-Game

Opponent	U-A-T	TFL	Sacks	FF	FR	Int	PBU
Georgia Tech							
Murray State							
Indiana							
Boston College							
NC State							
Notre Dame							
Pitt							
Duke							
Virginia Tech							
Virginia							
Miami							
Kentucky							
Totals							

Tell's Career Statistics

Year	GP	U-A-T	TFL	Sacks	FF	FR	Int	PBU
2020	8	2-3-5	1.0	0	0	0	0	0
2021	13	3-6-9	0.5	0	0	0	0	0
2022	13	11-16-27	5.5	3.0	1	1	0	0
2023	0	0-0-0	0	0	0	0	0	0
<u>Totals</u>	34	16-25-41	7.0	3.0	1	1	0	0



DL • 6-4 • 300 • So. Gaither Tampa, Fla.

91 TAWFIQ THOMAS

• Played in 11 games in his first season at Louisville with eight tackles

2023 Game-By-Game

 Opponent
 U-A-T
 TFL
 Sacks
 FF
 FR
 Int
 PBU

 Georgia Tech
 Indiana
 Indiana
 Indiana
 Indiana
 Indiana

 Boston College
 Notre Dame
 Indiana
 Indiana
 Indiana
 Indiana

 Notre Dame
 Indiana
 Indiana
 Indiana
 Indiana
 Indiana

 Notre Dame
 Indiana
 Indiana
 Indiana
 Indiana
 Indiana

 Notre Dame
 Indiana
 Indiana
 Indiana
 Indiana

 Vitt
 Duke
 Indiana
 Indiana

 Virginia Tech
 Indiana
 Indiana
 Indiana

 Miami
 Indiana
 Indiana
 Indiana

 Totals
 Indiana
 Indiana
 Indiana

Thomas' Career Statistics

Year	GP	U-A-T	TFL	Sacks	FF	FR	Int	PBU
2022	11	2-6-8	0	0	0	0	0	0
2023	0	0-0-0	0	0	0	0	0	0
<u>Totals</u>	11	2-6-8	0	0	0	0	0	0



WR • 6-2 • 190 • Jr. Cincinnati Chicago, III.



• Caught 46 passes for 649 yards in three seasons at Cincinnati

2023 Game-By-Game

Opponent	No	Yards	TD	Avg	Long
Georgia Tech					
Murray State					
Indiana					
Boston College					
NC State					
Notre Dame					
Pitt					
Duke					
Virginia Tech					
Virginia					
Miami					
Kentucky					
Totals					

Thompson's Career Statistics

Year	GP	No	Yards	TD	Avg	Long	
<u>2020*</u>	6	6	58	0	9.7	18	
<u>2021*</u>	12	14	208	0	14.9	47	
<u>2022*</u>	12	26	383	1	14.7	39	
2023	0	0	0	0	0	0	
Totals	30	46	649	1	14.1	47	
* at Cincinnati							



WR • 6-1 • 185 • R-Jr. Georgia State LaGrange, Ga.

1 JAMARI Thrash

- 2023 Phil Steele Preseason All-ACC 2nd Team
- 2023 Biletnikoff Award Preseason Watch List
- 2023 Senior Bowl Preseason Watch List
- Totaled 104 receptions for 1,752 yards and 12 touchdowns in four seasons at Georgia State
- 2022 Honorable Mention All-America (Phil Steele)
- 2022 All-Sun Belt Conference 1st Team
- Led the Sun Belt and ranked 13th nationally with 1,122 receiving yards in 2022

2023 Game-By-Game

Opponent	No	Yards	TD	Avg	Long
Georgia Tech					
Murray State					
Indiana					
Boston College					
NC State					
Notre Dame					
Pitt					
Duke					
Virginia Tech					
Virginia					
Miami					
Kentucky					
Totals					

Thrash's Career Statistics

Year	GP	No	Yards	TD	Avg	Long
<u>2019*</u>	3	2	17	0	8.5	16
<u>2020*</u>	9	9	161	2	17.9	57
<u>2021*</u>	13	32	452	3	14.1	38
<u>2022*</u>	12	61	1122	7	18.4	75
2023	0	0	0	0	0	0
<u>Totals</u>	37	104	1752	12	16.8	75

* at Georgia State



K • 6-1 • 205 • Jr. North Paulding Acworth, Ga.

40 BROCK TRAVELSTEAD

Handled kickoff duties through first three seasons

2023 Game-By-Game

Opponent	FGM	FGA	Long	PAT	PTS
Georgia Tech					
Murroy State					
Indiana					
Boston College					
NC State					
Notre Dame					
Pitt					
Duke					
Virginia Tech					
Vincinia					
Miami					
Kentucky					
T-4-1-					

Travelstead's Career Statistics

Year	GP	FGM-A	FG%	Long	PAT	PAT%	PTS
<u>2020</u>	11	0-0	0	0	0-0	0	0
2021	13	0-0	0	0	0-0	0	0
<u>2022</u>	13	0-0	0	0	0-0	0	0
<u>2023</u>	0	0-0	0	0	0-0	0	0
<u>Totals</u>	37	0-0	0	0	0-0	0	0

Field Goal Breakdown

Year	11-29	30-39	40-49	50+
2020	0-0	0-0	0-0	0-0
2021	0-0	0-0	0-0	0-0
2022	0-0	0-0	0-0	0-0
2023	0-0	0-0	0-0	0-0
<u>Totals</u>	0-0	0-0	0-0	0-0



RB • 5-10 • 190 • So. Coffee Nicholls, Ga.



• Rushed for 314 yards on 65 carries as a freshman

2023 Game-By-Game

Opponent	No	Yards	TD	Avg	Long
Georgia Tech					
Murray State					
Indiana					
Boston College					
NC State					
Notre Dame					
Pitt					
Duke					
Virginia Tech					
Virginia					
Miami					
Kentucky					
Totals					

Turner's Career Statistics

Rushing

Year	GP	No	Yards	TD	Avg	Long
2022	8	65	314	0	4.8	48
2023	0	0	0	0	0	0
<u>Totals</u>	8	65	314	0	4.8	48

Receiving

Year	GP	No	Yards	TD	Avg	Long
2022	8	12	72	0	6.0	24
2023	0	0	0	0	0	0
Totals	8	12	72	0	6.0	24



DL • 6-3 • 250 • So. Westfield Westfield, Ind.

12 POPEYE WILLIAMS

• Played in six games as a freshman, picking up three tackles

2023 Game-By-Game

Opponent	U-A-T	TFL	Sacks	FF	FR	Int	PBU
Georgia Tech							
Murray State							
Indiana							
Boston College							
NC State							
Notre Dame							
Pitt							
Duke							
Virginia Tech							
Virginia							
Miami							
Kentucky							
Totals							

Williams' Career Statistics

Year	GP	U-A-T	TFL	Sacks	FF	FR	Int	PBU
2022	6	3-0-3	0	0	0	0	0	0
<u>2023</u>	0	0-0-0	0	0	0	0	0	0
<u>Totals</u>	6	3-0-3	0	0	0	0	0	0