

Official Basketball Box Score - Final Georgia Tech at Wake Forest 02/11/23 LJVM Coliseum, Winston-Salem

1/23 LJVM Coliseum, Winston-Sale 2022-23 Men's Basketball

Officials: Jamie Luckie, AJ Desai, Justin Porterfield

Georg	Georgia Tech - 70 Record: 9-16 (2-13)																	
				FG	3P	FT	Re	bou	nds	Fo	uls	ΤР	AS	то	ST	Blo	cks	+/-
NO.	Name		Min	M-A	M-A	M-A	OR	DR	тот	PF	FD	IF	AS	10	51	BS	ва	+/-
4	Ja'von Franklin	F	36:47	6-11	0-0	2-2	8	7	15	3	З	14	2	2	2	0	0	4
0	Lance Terry	G	25:42	3-4	1-1	1-1	0	2	2	1	2	8	1	2	2	0	0	-13
1	Kyle Sturdivant	G	14:12	2-8	1-1	0-0	0	1	1	2	1	5	1	1	0	0	1	-20
3	Dallan "Deebo" Coleman	G	20:11	2-4	2-4	0-0	0	1	1	4	0	6	0	1	0	0	0	-15
13	Miles Kelly	G	34:26	3-12	2-7	1-1	1	6	7	2	1	9	0	0	0	0	0	11
24	Rodney Howard		01:50	1-2	0-0	0-0	1	0	1	1	0	2	0	0	0	0	0	-1
5	Deivon Smith		30:20	7-14	1-3	0-0	1	4	5	4	2	15	5	2	0	2	1	7
11	Tristan Maxwell		15:25	1-3	0-1	0-0	1	1	2	1	0	2	0	2	1	0	1	12
14	Jalon Moore		21:07	2-8	1-2	4-4	1	2	3	2	2	9	3	0	2	2	0	10
Team 2 0 2												0		1				
Tota	ls	27-66	8-19	8-8	15	24	39	20	11	70	12	11	7	4	3	-1		
	Technical Fouls::NONE																	

	Shooti	ng By Po	eriod
1 st	FG%	14-33	42.4%
	3PT%	5-10	50.0%
	FT%	5-5	100%
2 nd	FG%	13-33	39.4%
	3PT%	3-9	33.3%
	FT%	3-3	100%
GM	FG%	27-66	40.9%
	3PT%	8-19	42.1%
	FT%	8-8	100.0%

Dead Ball Rebounds: 0, 1

Wake	Forest - 71		Re	cord: 17	'-9 (9-6)												
				FG	3P	FT	Re	bou	nds	Fo	uls	ΤР	10	то	ет	Blo	cks	• /
NO.	Name		Min	M-A	M-A	M-A	OR	DR	тот	PF	FD	16	AS	10	51	BS	BA	+/-
11	Andrew Carr	F	27:45	3-7	0-2	3-4	1	4	5	2	2	9	2	0	2	0	2	1
1	Tyree Appleby	G	40:00	5-14	2-6	4-4	0	3	3	2	4	16	6	4	2	0	1	1
2	Cameron Hildreth	G	36:01	5-9	0-0	9-12	0	2	2	2	10	19	1	1	1	2	1	8
4	Daivien Williamson	G	23:59	1-3	1-3	0-0	0	1	1	1	1	3	2	1	0	0	0	1
30	Damari Monsanto	G	29:09	2-9	1-7	0-0	2	7	9	2	0	5	3	3	1	0	0	-2
20	Davion Bradford		04:25	0-0	0-0	0-0	1	0	1	1	0	0	0	1	0	0	0	4
34	Bobi Klintman		28:52	3-6	2-4	3-4	1	4	5	0	2	11	0	0	0	1	0	-1
33	Matthew Marsh		09:49	4-4	0-0	0-0	1	1	2	1	1	8	0	0	0	0	0	-7
Tean	า					1	2	3			0		0				•	
Tota	ls		23-52	6-22	19-24	7	24	31	11	20	71	14	10	6	3	4	1	

	Shooti	ng By Pe	eriod
1 st	FG%	14-30	46.7%
	3PT%	4-16	25.0%
	FT%	2-3	66.7%
2 nd	FG%	9-22	40.9%
	3PT%	2-6	33.3%
	FT%	17-21	81%
GM	FG%	23-52	44.2%
	3PT%	6-22	27.3%
	FT%	19-24	79.2%

Dead Ball Rebounds: 2, 0

	GaTech	WFU		
1	Garech	WFU	Points from	Ga
Biggest lead	7 (2 nd 13:01)	11 (1 st 13:17)	Turnovers	
Best Scoring Run	7(1 st 11:01)	9(1 st 16:18)	Paint	
Lead Changes	1	1	Second Chance	
Times Tied		9	Fast Breaks	
Time with Lead	21:58	14:02	Bench	

Technical Fouls::NONE

aTech	WFU	Period by	Peri	od So	coring
18	13		1st	2nd	TOT
28	32	O . T h	00	00	70
20	11	GaTech	38	32	70
11	5	WFU	34	37	71
28	19	WFU	34	3/	71





Official Basketball Play by Play - First Half **Georgia Tech at Wake Forest** 02/11/23 LJVM Coliseum, Winston-Salem

2022-23 Men's Basketball

Officials: Jamie Luckie, AJ Desai, Justin Porterfield

Period 1

WFU	1 Appleby T 2 H	ildreth C 4 Willia	amson D	11 Carr A	30 Monsanto D				
GaTech	0 Terry L 1 S	turdivant K 3 Cole	man D	4 Franklin J	13 Kelly M				
Game Time	WFU	Score	Diff	GaTech					
20:00	11 CARR A jumpball won			4 FRANKLIN J jumpball lo	ost				
19:35	30 MONSANTO D turnover bad pass (1)								
19:23				4 FRANKLIN J 2pt FG fror shot missed	n turnover in the paint, floating jum				
19:21				offensive rebound (1)					
19:10		0-3	-3	1 STURDIVANT K 3pt FG shot made (3)	from turnover second chance, jum				
19:10				4 FRANKLIN J assist (1)					
18:57	30 MONSANTO D 3pt FG , jump shot missed								
18:54				13 KELLY M defensive re	bound (1)				
18:50	2 HILDRETH C steal (1)			0 TERRY L turnover bad	bass (1)				
18:45	2 HILDRETH C 2pt FG fast break from turnover layup made (2)	in the paint, 2-3	-1						
18:45	2 HILDRETH C foul drawn (1)			1 STURDIVANT K foul she	ooting (1 - 1)				
18:45	2 HILDRETH C free throw 1 - 1 missed								
18:45				4 FRANKLIN J defensive	rebound (1)				
18:36				4 FRANKLIN J 2pt FG in t	he paint, dunk, missed				
18:33	2 HILDRETH C defensive rebound (1)								
18:30	4 WILLIAMSON D 3pt FG fast break, jump shot	made (3) 5-3	2						
18:30	30 MONSANTO D assist (1)								
18:10				13 KELLY M 3pt FG , jump	o shot missed				
18:06	30 MONSANTO D defensive rebound (1)								
17:53	11 CARR A 2pt FG in the paint, floating jump sh	ot made (2) 7-3	4						
17:53	1 APPLEBY T assist (1)								
17:31				1 STURDIVANT K 2pt FG	in the paint, pull up jump shot mis				
17:27	2 HILDRETH C defensive rebound (2)								
17:19	4 WILLIAMSON D 3pt FG , jump shot missed								
17:17				13 KELLY M defensive re	bound (2)				
16:52				13 KELLY M 3pt FG , jump	o shot missed				
16:48	30 MONSANTO D defensive rebound (2)								
16:38	4 WILLIAMSON D turnover bad pass (1)			0 TERRY L steal (1)					
16:35				0 TERRY L turnover bad	bass (2)				
16:34	11 CARR A substitution out								
16:34	20 BRADFORD D substitution in								
16:34				4 FRANKLIN J substitution	n out				
16:34				24 HOWARD R substitution	on in				
16:18	2 HILDRETH C 2pt FG from turnover in the pair made (4)	t, driving layup 9-3	6						
15:52				24 HOWARD R 2pt FG ou	tside the paint, hook shot missed				
15:50	30 MONSANTO D defensive rebound (3)								
15:43	1 APPLEBY T turnover bad pass (1)			0 TERRY L steal (2)					
15:38				13 KELLY M 3pt FG from	turnover, jump shot missed				
15:34				24 HOWARD R offensive	rebound (1)				
15:33		9-5	4	24 HOWARD R 2pt FG fro paint, layup made (2)	m turnover second chance in the				



02/11/23 LJVM Coliseum, Winston-Salem 2022-23 Men's Basketball

Game Time	WFU	Score	Diff	GaTech
15:05	4 WILLIAMSON D foul drawn (1)	Score		1 STURDIVANT K foul personal (2 - 2)
15:05		Timeou	t media	
15:05	4 WILLIAMSON D substitution out			
15:05	34 KLINTMAN B substitution in			
15:05				13 KELLY M substitution out
15:05				5 SMITH D substitution in
14:56	1 APPLEBY T 3pt FG , jump shot missed			
14:53	30 MONSANTO D offensive rebound (4)			
14:44	2 HILDRETH C foul drawn (2)			24 HOWARD R foul shooting (1 - 3)
14:44	2 HILDRETH C free throw 1 - 2 made (5)	10-5	5	
14:44				24 HOWARD R substitution out
14:44				4 FRANKLIN J substitution in
14:44	2 HILDRETH C free throw 2 - 2 made (6)	11-5	6	
14:19				3 COLEMAN D 3pt FG , jump shot missed
14:16	1 APPLEBY T defensive rebound (1)			
13:58	30 MONSANTO D 3pt FG , jump shot missed			
13:55	offensive rebound (8)			
13:49	1 APPLEBY T 3pt FG second chance, jump shot made (3)	14-5	9	
13:49	30 MONSANTO D assist (2)			
13:27				1 STURDIVANT K 2pt FG outside the paint, pull up jump shot missed
13:24	30 MONSANTO D defensive rebound (5)			
13:17	2 HILDRETH C 2pt FG in the paint, driving layup made (8)	16-5	11	
13:16		10-5		Timeout 30 Sec
13:16				0 TERRY L substitution out
13:16				1 STURDIVANT K substitution out
13:16				3 COLEMAN D substitution out
13:16				11 MAXWELL T substitution in
13:16				13 KELLY M substitution in
13:16				14 MOORE J substitution in
13:04				5 SMITH D 2pt FG outside the paint, jump shot missed
13:00	34 KLINTMAN B defensive rebound (1)			
12:55	30 MONSANTO D 3pt FG , jump shot missed			
12:52	20 BRADFORD D offensive rebound (1)			
12:47	34 KLINTMAN B 3pt FG second chance, jump shot missed			
12:47				4 FRANKLIN J defensive rebound (2)
12:47	20 BRADFORD D foul personal (1 - 1)			4 FRANKLIN J foul drawn (1)
12:31		16-8	8	14 MOORE J 3pt FG , jump shot made (3)
12:31				5 SMITH D assist (1)
12:09	jump ball situation			
12:09	20 BRADFORD D turnover lost ball (1)			4 FRANKLIN J steal (1)
12:09	20 BRADFORD D substitution out			
12:09	30 MONSANTO D substitution out			
12:09	4 WILLIAMSON D substitution in			
12:09	11 CARR A substitution in			
11:56				4 FRANKLIN J 2pt FG from turnover in the paint, hook shot missed
11:54				4 FRANKLIN J offensive rebound (3)
11:54	11 CARR A foul shooting (1 - 2)			4 FRANKLIN J foul drawn (2)
11:54		Timeou	t media	





Game Time	WFU	Score	Diff	GaTech
11:54		16-9	7	4 FRANKLIN J free throw 1 - 2 made (1)
11:54		16-10	6	4 FRANKLIN J free throw 2 - 2 made (2)
11:31	2 HILDRETH C 2pt FG in the paint, layup missed			
11:29				4 FRANKLIN J defensive rebound (4)
11:23				5 SMITH D turnover dribbling violation (1)
11:07	1 APPLEBY T 3pt FG from turnover, jump shot missed			
11:03				5 SMITH D defensive rebound (1)
11:01	2 HILDRETH C foul shooting (1 - 3)			14 MOORE J foul drawn (1)
11:01		16-11	5	14 MOORE J free throw 1 - 2 made (4)
11:01	2 HILDRETH C substitution out			
11:01	30 MONSANTO D substitution in			
11:01		16-12	4	14 MOORE J free throw 2 - 2 made (5)
10:38	30 MONSANTO D 3pt FG , jump shot missed			
10:36	11 CARR A offensive rebound (1)			
10:32	30 MONSANTO D 3pt FG second chance, jump shot made (3)	19-12	7	
10:32	4 WILLIAMSON D assist (1)			
10:15		19-14	5	5 SMITH D 2pt FG outside the paint, floating jump shot made (2)
09:59	30 MONSANTO D 3pt FG , jump shot missed			
09:56				5 SMITH D defensive rebound (2)
09:40		19-16	3	5 SMITH D 2pt FG outside the paint, pull up jump shot made (4)
09:09	11 CARR A 2pt FG in the paint, layup blocked			
09:09				14 MOORE J block (1)
09:06				5 SMITH D defensive rebound (3)
09:02				14 MOORE J 2pt FG in the paint, layup missed
09:01				4 FRANKLIN J offensive rebound (5)
09:01		19-18	1	4 FRANKLIN J 2pt FG second chance in the paint, dunk, made (4)
09:01	Timeout 30 Sec			
09:01	34 KLINTMAN B substitution out			
09:01	33 MARSH M substitution in			
08:35	33 MARSH M 2pt FG in the paint, alleyoop made (2)	21-18	3	
08:35	1 APPLEBY T assist (2)			
08:15				5 SMITH D 2pt FG outside the paint, step back jump shot missed
08:11	30 MONSANTO D defensive rebound (6)			
07:48	30 MONSANTO D 2pt FG outside the paint, pull up jump shot missed			
07:46				4 FRANKLIN J defensive rebound (6)
07:41		21-21	0	13 KELLY M 3pt FG fast break, jump shot made (3)
07:41				5 SMITH D assist (2)
07:28	11 CARR A 3pt FG , jump shot missed			
07:26				13 KELLY M defensive rebound (3)
07:18		21-23	-2	14 MOORE J 2pt FG in the paint, driving layup made (7)
07:02	1 APPLEBY T foul offensive (1 - 4)			5 SMITH D foul drawn (1)
07:02	1 APPLEBY T turnover offensive (2)			
07:02		Timeou	it media	
07:02	4 WILLIAMSON D substitution out			
07:02	11 CARR A substitution out			
07:02	2 HILDRETH C substitution in			
07:02	34 KLINTMAN B substitution in			





02/11/23 LJVM Coliseum, Winston-Salem 2022-23 Men's Basketball

Game Time	WFU	Score	Diff	GaTech
06:43	2 HILDRETH C foul drawn (3)			11 MAXWELL T foul offensive (1 - 4)
06:43				11 MAXWELL T turnover offensive (1)
06:31	33 MARSH M 2pt FG from turnover in the paint, alleyoop made (4)	23-23	0	
06:31	1 APPLEBY T assist (3)			
06:02		23-25	-2	13 KELLY M 2pt FG in the paint, layup made (5)
06:02				14 MOORE J assist (1)
06:02	33 MARSH M foul shooting (1 - 5)			13 KELLY M foul drawn (1)
06:02		23-26	-3	13 KELLY M free throw 1 - 1 made (6)
05:47	33 MARSH M 2pt FG in the paint, dunk, made (6)	25-26	-1	
05:47	30 MONSANTO D assist (3)			
05:25				4 FRANKLIN J 2pt FG in the paint, hook shot missed
05:23	defensive rebound (14)			
05:12	34 KLINTMAN B 3pt FG , jump shot missed			
05:09				11 MAXWELL T defensive rebound (1)
04:45				13 KELLY M 2pt FG in the paint, driving layup missed
04:42				4 FRANKLIN J offensive rebound (7)
04:39	30 MONSANTO D steal (1)			4 FRANKLIN J turnover bad pass (1)
04:35	30 MONSANTO D turnover lost ball (2)			
04:25		25-29	-4	5 SMITH D 3pt FG from turnover, jump shot made (7)
04:04	34 KLINTMAN B 3pt FG , jump shot made (3)	28-29	-1	
04:04	1 APPLEBY T assist (4)			
03:45				5 SMITH D 3pt FG , jump shot missed
03:42				14 MOORE J offensive rebound (1)
03:41		28-32	-4	13 KELLY M 3pt FG second chance, jump shot made (9)
03:41				14 MOORE J assist (2)
03:14		I Timeou	it media	
03:14	30 MONSANTO D substitution out			
03:14	4 WILLIAMSON D substitution in			
03:09	2 HILDRETH C turnover lost ball (1)			14 MOORE J steal (1)
03:03		28-34	-6	5 SMITH D 2pt FG fast break from turnover in the paint, layup made (9)
03:03				14 MOORE J assist (3)
02:45	2 HILDRETH C foul drawn (4)			5 SMITH D foul personal (1 - 5)
02:33	1 APPLEBY T 2pt FG in the paint, driving layup missed			
02:29	33 MARSH M offensive rebound (1)			
02:29	33 MARSH M 2pt FG second chance in the paint, dunk, made (8)	30-34	-4	
02:01				14 MOORE J 2pt FG in the paint, hook shot missed
01:58	33 MARSH M defensive rebound (2)			
01:53	1 APPLEBY T turnover lost ball (3)			11 MAXWELL T steal (1)
01:49				11 MAXWELL T 2pt FG from turnover in the paint, dunk, blocked
01:49	2 HILDRETH C block (1)			
01:44				11 MAXWELL T offensive rebound (2)
01:44		30-36	-6	11 MAXWELL T 2pt FG from turnover second chance in the paint, layup made (2)
01:26	33 MARSH M foul drawn (1)			13 KELLY M foul personal (1 - 6)
01:26	33 MARSH M substitution out			
01:26	11 CARR A substitution in			
01:25	34 KLINTMAN B 2pt FG in the paint, dunk, made (5)	32-36	-4	





02/11/23 LJVM Coliseum, Winston-Salem 2022-23 Men's Basketball

Game Time	WFU	Score	Diff	GaTech				
01:25	1 APPLEBY T assist (5)							
01:07				13 KELLY M substitution out				
01:07				0 TERRY L substitution in				
00:57		32-38	-6	4 FRANKLIN J 2pt FG in the paint, alleyoop made (6)				
00:57				5 SMITH D assist (3)				
00:43	11 CARR A 2pt FG in the paint, alleyoop made (4)	34-38	-4					
00:43	1 APPLEBY T assist (6)							
00:27				5 SMITH D 2pt FG outside the paint, floating jump shot missed				
00:24	11 CARR A defensive rebound (2)							
00:00	4 WILLIAMSON D 3pt FG , jump shot missed							
00:00				defensive dead ball rebound (1)				
	·	END OF PERIOD						
	WFU 34-38 GaTech							





Official Basketball Box Score - First Half **Georgia Tech at Wake Forest** 02/11/23 LJVM Coliseum, Winston-Salem

23 LJVM Coliseum, Winston-Salem 2022-23 Men's Basketball

Officials: Jamie Luckie, AJ Desai, Justin Porterfield

Georgia Tech - 38

				FG	3P	FT	Re	ebou	Inds	Fo	uls	ΤР	10	то	ет	Blo	cks	. /	
NO.	Name		Min	M-A	M-A	M-A	OR	DR	тот	PF	FD	16	AS	10	51	BS	ва	+/-	
4	Ja'von Franklin	F	18:10	2-6	0-0	2-2	3	4	7	0	2	6	1	1	1	0	0	5	
0	Lance Terry	G	07:51	0-0	0-0	0-0	0	0	0	0	0	0	0	2	2	0	0	-11	
1	Kyle Sturdivant	G	06:44	1-3	1-1	0-0	0	0	0	2	0	3	0	0	0	0	0	-11	
3	Dallan "Deebo" Coleman	G	06:44	0-1	0-1	0-0	0	0	0	0	0	0	0	0	0	0	0	-11	
13	Miles Kelly	G	17:04	3-7	2-5	1-1	0	3	3	1	1	9	0	0	0	0	0	11	
24	Rodney Howard		01:50	1-2	0-0	0-0	1	0	1	1	0	2	0	0	0	0	0	-1	
5	Deivon Smith		15:05	4-8	1-2	0-0	0	3	3	1	1	9	3	1	0	0	0	8	
11	Tristan Maxwell		13:16	1-2	0-0	0-0	1	1	2	1	0	2	0	1	1	0	1	15	
14	Jalon Moore		13:16	2-4	1-1	2-2	1	0	1	0	1	7	3	0	1	1	0	15	
Tear	n						1	0	1			0		0					
Tota	ls			14-33	5-10	5-5	7	11	18	6	5	38	7	5	5	1	1	4	
										•			-			Бан		ONIE	!

	Shooting By Period												
1 st	FG%	14-33	42.4%										
	3PT%	5-10	50.0%										
	FT%	5-5	100%										
GM	FG%	14-33	42.4%										
	3PT%	5-10	50.0%										
	FT%	5-5	100.0%										

Dead Ball Rebounds: 0, 1

Wake	Forest	- 34
		•••

Technical Fouls::NONE

				FG	3P	FT	Re	bou	nds	Fouls		ΤР	AS	то	ст	Blocks		. /
NO.	Name		Min	M-A	M-A	M-A	OR	DR	тот	PF	FD	16	AS	10	51	BS	BA	+/-
11	Andrew Carr	F	09:59	2-4	0-1	0-0	1	1	2	1	0	4	0	0	0	0	1	-4
1	Tyree Appleby	G	20:00	1-4	1-3	0-0	0	1	1	1	0	3	6	3	0	0	0	-4
2	Cameron Hildreth	G	16:01	3-4	0-0	2-3	0	2	2	1	4	8	0	1	1	1	0	3
4	Daivien Williamson	G	13:16	1-3	1-3	0-0	0	0	0	0	1	3	1	1	0	0	0	-6
30	Damari Monsanto	G	15:38	1-7	1-6	0-0	1	5	6	0	0	3	3	2	1	0	0	-1
20	Davion Bradford		04:25	0-0	0-0	0-0	1	0	1	1	0	0	0	1	0	0	0	4
34	Bobi Klintman		13:06	2-4	1-3	0-0	0	1	1	0	0	5	0	0	0	0	0	-5
33	Matthew Marsh		07:35	4-4	0-0	0-0	1	1	2	1	1	8	0	0	0	0	0	-7
Tean	n						1	1	2			0		0				
Tota	Totals 14-30 4-16 2-3					2-3	5	12	17	5	6	34	10	8	2	1	1	-4
													Т	echr	nical	Fou	ls::N	ONE

Shooti	ng By Pe	eriod
1 st FG%	14-30	46.7%
3PT%	4-16	25.0%
FT%	2-3	66.7%
GM FG%	14-30	46.7%
3PT%	4-16	25.0%
FT%	2-3	66.7%

Dead Ball Rebounds: 0, 0

	GaTech	WFU											
Biggest lead			Points from GaTech WFU Period by Period Scoring										
			Turnovers	14	6		1st	2nd	TOT				
Best Scoring Run	7(1 st 11:01)	9(1 st 16:18)	Paint	14	20	0.7.1			70				
Lead Changes		2	Second Chance	14	10	GaTech	38	32	70				
Times Tied		2	Fast Breaks	5	5	WFU	34	37	71				
Time with Lead	07:29	10:49	Bench	20	13	WFU	34	37	11				



Officials: Jamie Luckie, AJ Desai, Justin Porterfield

Period 2

	rs:					
WFU	1 Appleby T	2 Hildreth C	4 Willia	mson D	11 Carr A	30 Monsanto D
GaTech	4 Franklin J	5 Smith D	11 Max	well T	13 Kelly M	14 Moore J
Game Time	WFU		Score	Diff		GaTech
20:00	34 KLINTMAN B substitution out					
20:00	30 MONSANTO D substitution in					
20:00					0 TERRY L substitution o	ut
20:00					13 KELLY M substitution	in
19:36	2 HILDRETH C 2pt FG in the paint, layup	blocked				
19:36					14 MOORE J block (2)	
19:32					14 MOORE J defensive r	ebound (2)
19:29					11 MAXWELL T 3pt FG,	jump shot missed
19:26					4 FRANKLIN J offensive	rebound (8)
19:07					turnover shot clock (6)	
18:53	1 APPLEBY T 2pt FG from turnover outsic jump shot missed	e the paint, pull up				
18:47					4 FRANKLIN J defensive	rebound (9)
18:32	11 CARR A steal (1)				11 MAXWELL T turnover	lost ball (2)
18:24	1 APPLEBY T 3pt FG from turnover, jump	shot made (6)	37-38	-1		
18:24	4 WILLIAMSON D assist (2)					
17:53					14 MOORE J 2pt FG in th	e paint, floating jump shot missed
17:51					4 FRANKLIN J offensive	rebound (10)
17:51					4 FRANKLIN J turnover to	ravel (2)
17:51					11 MAXWELL T substitut	ion out
17:51					0 TERRY L substitution in	1
17:40	11 CARR A 3pt FG from turnover, jump sh	ot missed				
17:37					5 SMITH D defensive reb	ound (4)
17:30					13 KELLY M 3pt FG , jum	p shot missed
17:25					4 FRANKLIN J offensive	rebound (11)
17:24	1 APPLEBY T foul personal (2 - 1)				5 SMITH D foul drawn (2)	
17:05	30 MONSANTO D foul shooting (1 - 2)				14 MOORE J foul drawn	(2)
17:05			37-39	-2	14 MOORE J free throw 1	- 2 made (8)
17:05			37-40	-3	14 MOORE J free throw 2	2 - 2 made (9)
16:56	1 APPLEBY T 2pt FG in the paint, dunk, m	issed				
16:54					4 FRANKLIN J defensive	rebound (12)
16:51					14 MOORE J 2pt FG in th	e paint, dunk, missed
16:48	1 APPLEBY T defensive rebound (2)					
16:44	2 HILDRETH C 2pt FG in the paint, layup	missed				
16:42					0 TERRY L defensive ret	oound (1)
16:39					5 SMITH D 3pt FG , jump	shot missed
16:36	defensive rebound (19)					
16:28	30 MONSANTO D 2pt FG in the paint, lay	up made (5)	39-40	-1		
16:28	11 CARR A assist (1)					
16:01					13 KELLY M 2pt FG in the	e paint, jump shot missed
15:54					4 FRANKLIN J offensive	rebound (13)
15:54			39-42	-3	4 FRANKLIN J 2pt FG se (8)	cond chance in the paint, dunk, made
15:46	2 HILDRETH C foul drawn (5)				14 MOORE J foul person	al (1 - 1)



Official Basketball Play by Play - Second Half

Game Time: 5:00 PM

Game Time	WFU	Score	Diff	GaTech
15:46		Timeou	t media	•
15:46	4 WILLIAMSON D substitution out			
15:46	11 CARR A substitution out			
15:46	33 MARSH M substitution in			
15:46	34 KLINTMAN B substitution in			
15:41	2 HILDRETH C foul drawn (6)			14 MOORE J foul shooting (2 - 2)
15:41	2 HILDRETH C free throw 1 - 2 made (9)	40-42	-2	
15:41	2 HILDRETH C free throw 2 - 2 made (10)	41-42	-1	
15:17		41-44	-3	4 FRANKLIN J 2pt FG outside the paint, hook shot made (10)
15:00	30 MONSANTO D turnover bad pass (3)			14 MOORE J steal (2)
14:55		41-46	-5	5 SMITH D 2pt FG fast break from turnover in the paint, driving layup made (11)
14:29	2 HILDRETH C 2pt FG in the paint, driving layup made (12)	43-46	-3	
14:29	2 HILDRETH C foul drawn (7)			4 FRANKLIN J foul shooting (1 - 3)
14:29	2 HILDRETH C free throw 1 - 1 missed			
14:29	34 KLINTMAN B offensive rebound (2)			
14:08	2 HILDRETH C 2pt FG second chance outside the paint, turnaround jump shot missed			
14:06				13 KELLY M defensive rebound (4)
13:53				14 MOORE J 2pt FG in the paint, hook shot missed
13:50	30 MONSANTO D defensive rebound (7)			
13:46	1 APPLEBY T 3pt FG , pull up jump shot missed			
13:43				13 KELLY M defensive rebound (5)
13:35				13 KELLY M 3pt FG , pull up jump shot missed
13:33				5 SMITH D offensive rebound (5)
13:32				5 SMITH D 2pt FG second chance in the paint, layup blocked
13:32	34 KLINTMAN B block (1)			
13:32				offensive rebound (31)
13:32	33 MARSH M substitution out			
13:32	11 CARR A substitution in			
13:32				14 MOORE J substitution out
13:32				3 COLEMAN D substitution in
13:19		43-48	-5	4 FRANKLIN J 2pt FG second chance outside the paint, jump shot made (12)
13:19				0 TERRY L assist (1)
13:04	1 APPLEBY T turnover bad pass (4)			4 FRANKLIN J steal (2)
13:01		43-50	-7	4 FRANKLIN J 2pt FG fast break from turnover in the paint, layup made (14)
13:00	Timeout 30 Sec			
13:00		Timeou	t media	
12:50	1 APPLEBY T foul drawn (1)			5 SMITH D foul personal (2 - 4)
12:39	2 HILDRETH C 2pt FG in the paint, driving layup made (14)	45-50	-5	
12:09				13 KELLY M 2pt FG in the paint, layup missed
12:07	11 CARR A defensive rebound (3)			
12:02	1 APPLEBY T 2pt FG in the paint, layup blocked			
12:02				5 SMITH D block (1)
11:59	30 MONSANTO D offensive rebound (8)			
12:01	11 CARR A foul drawn (1)			4 FRANKLIN J foul shooting (2 - 5)
12:01	11 CARR A free throw 1 - 2 missed			
12:01	offensive dead ball rebound (1)			





2022-23 Men's Basketball

Officials: Jamie Luckie.	AJ Desai, Justin Porterfield

0	14/511	0	DIV	0-TI
Game Time 12:01	WFU	Score	Diff	GaTech 13 KELLY M substitution out
12:01	+ +			1 STURDIVANT K substitution in
12:01	11 CARR A free throw 2 - 2 made (5)	46-50	-4	
11:36		40-30	-4	0 TERRY L 2pt FG in the paint, driving layup missed
11:34	34 KLINTMAN B defensive rebound (3)			o return e zpri a in the paint, driving layup missed
11:20	1 APPLEBY T foul drawn (2)			3 COLEMAN D foul personal (1 - 6)
11:20		Timeou	lt media	
11:20	30 MONSANTO D substitution out	Timeoe		
11:20	4 WILLIAMSON D substitution in			
11:18	1 APPLEBY T foul drawn (3)			5 SMITH D foul personal (3 - 7)
11:18	1 APPLEBY T 1&1 free throw 1 made (7)	47-50	-3	
11:18	1 APPLEBY T 1&1 free throw 2 made (8)	48-50	-2	
11:02		48-53	-5	3 COLEMAN D 3pt FG , jump shot made (3)
11:02			•	4 FRANKLIN J assist (2)
10:37	34 KLINTMAN B 3pt FG , jump shot made (8)	51-53	-2	
10:37	11 CARR A assist (2)		-	
10:12				4 FRANKLIN J 2pt FG in the paint, layup missed
10:12				4 FRANKLIN J offensive rebound (14)
10.10				1 STURDIVANT K 2pt FG second chance outside the paint,
10:09				jump shot blocked
10:09	2 HILDRETH C block (2)			
10:05	11 CARR A defensive rebound (4)			
09:46	1 APPLEBY T 2pt FG in the paint, layup missed			
09:43				4 FRANKLIN J defensive rebound (15)
09:40	1 APPLEBY T steal (1)			5 SMITH D turnover lost ball (2)
09:36	2 HILDRETH C foul drawn (8)			3 COLEMAN D foul personal (2 - 8)
09:36				4 FRANKLIN J substitution out
09:36				5 SMITH D substitution out
09:36				13 KELLY M substitution in
09:36				14 MOORE J substitution in
09:36	2 HILDRETH C 1&1 free throw 1 made (15)	52-53	-1	
09:36	2 HILDRETH C 1&1 free throw 2 made (16)	53-53	0	
09:22	4 WILLIAMSON D foul personal (1 - 3)			0 TERRY L foul drawn (1)
09:14				1 STURDIVANT K 2pt FG outside the paint, jump shot missed
09:11	34 KLINTMAN B defensive rebound (4)			
09:01	34 KLINTMAN B foul drawn (1)			3 COLEMAN D foul shooting (3 - 9)
09:01	34 KLINTMAN B free throw 1 - 2 made (9)	54-53	1	
09:01	34 KLINTMAN B free throw 2 - 2 made (10)	55-53	2	
08:46				14 MOORE J 3pt FG , jump shot missed
08:43	1 APPLEBY T defensive rebound (3)			
08:27	1 APPLEBY T 3pt FG , jump shot missed			
08:24				14 MOORE J defensive rebound (3)
08:13				Timeout 30 Sec
08:13		Timeou	it media	
08:13				14 MOORE J substitution out
08:13				4 FRANKLIN J substitution in
07:55				1 STURDIVANT K 2pt FG in the paint, pull up jump shot missed
07:53	4 WILLIAMSON D defensive rebound (1)			
07:31	34 KLINTMAN B 2pt FG in the paint, driving layup missed			





Game Time	WFU	Secre	Diff	GaTech
07:28	WFU	Score		0 TERRY L defensive rebound (2)
07:20		55-55	0	0 TERRY L 2pt FG in the paint, driving layup made (2)
07:23	11 CARR A foul shooting (2 - 4)	00 00		0 TERRY L foul drawn (2)
07:23		55-56	-1	0 TERRY L free throw 1 - 1 made (3)
07:25	2 HILDRETH C foul drawn (9)	33-30	-1	0 TERRY L foul personal (1 - 10)
07:06	2 HILDRETH C free throw 1 - 2 made (17)	56-56	0	
07:06	2 HILDRETH C free throw 2 - 2 made (17)	57-56	1	
06:45		57-58	-1	0 TERRY L 2pt FG in the paint, layup made (5)
06:45		57-50	-1	1 STURDIVANT K assist (1)
06:26	34 KLINTMAN B foul drawn (2)			3 COLEMAN D foul shooting (4 - 11)
06:26	34 KLINTMAN B free throw 1 - 2 made (11)	58-58	0	
		56-56	0	
06:26	34 KLINTMAN B free throw 2 - 2 missed			
06:26				1 STURDIVANT K defensive rebound (1)
05:59		58-60	-2	1 STURDIVANT K 2pt FG in the paint, pull up jump shot made (5)
05:43	1 APPLEBY T 2pt FG in the paint, driving layup made (10)	60-60	0	
05:19				1 STURDIVANT K 2pt FG in the paint, floating jump shot missed
05:17	11 CARR A defensive rebound (5)			
04:53	11 CARR A 2pt FG in the paint, layup made (7)	62-60	2	
04:53	2 HILDRETH C assist (1)			
04:51	Timeout 30 Sec			
04:51	4 WILLIAMSON D substitution out			
04:51	30 MONSANTO D substitution in			
04:51				1 STURDIVANT K substitution out
04:51				5 SMITH D substitution in
04:27				13 KELLY M 2pt FG outside the paint, turnaround jump shot missed
04:25	30 MONSANTO D defensive rebound (9)			
03:58	11 CARR A 2pt FG in the paint, layup blocked			
03:58				5 SMITH D block (2)
03:55				3 COLEMAN D defensive rebound (1)
03:49		62-63	-1	0 TERRY L 3pt FG , jump shot made (8)
03:49				5 SMITH D assist (4)
03:26	2 HILDRETH C foul drawn (10)			13 KELLY M foul personal (2 - 12)
03:26		Timeou	l It media	
03:26	2 HILDRETH C free throw 1 - 2 missed			
03:26	offensive dead ball rebound (2)			
03:26	2 HILDRETH C free throw 2 - 2 made (19)	63-63	0	
03:00		63-66	-3	3 COLEMAN D 3pt FG , jump shot made (6)
03:00		00 00	Ū	5 SMITH D assist (5)
02:38	30 MONSANTO D 3pt FG , jump shot missed			
02:38	os monorar o b oper a , junip shormissed		+	13 KELLY M defensive rebound (6)
		62 69	-5	
02:07	1 APPLEBY T 2pt FG outside the paint, floating jump shot made (12)	63-68 65-68	-5 -3	5 SMITH D 2pt FG outside the paint, jump shot made (13)
01:11				3 COLEMAN D 3pt FG , jump shot missed
01:08				13 KELLY M offensive rebound (7)
01:59				Timeout 30 Sec
00.00			-	5 SMITH D 2pt FG second chance outside the paint, step back
00:52				jump shot missed





02/11/23 LJVM Coliseum, Winston-Salem 2022-23 Men's Basketball

Game Time	WFU	Score	Diff	GaTech
00:48	34 KLINTMAN B defensive rebound (5)			
00:31	11 CARR A foul drawn (2)			4 FRANKLIN J foul shooting (3 - 13)
00:31	11 CARR A free throw 1 - 2 made (8)	66-68	-2	
00:31	11 CARR A free throw 2 - 2 made (9)	67-68	-1	
00:31				13 KELLY M substitution out
00:31				1 STURDIVANT K substitution in
00:28	2 HILDRETH C foul personal (2 - 5)			1 STURDIVANT K foul drawn (1)
00:28	30 MONSANTO D foul personal (2 - 6)			4 FRANKLIN J foul drawn (3)
00:28				3 COLEMAN D substitution out
00:28				13 KELLY M substitution in
00:28				Timeout 60 Sec
00:22	11 CARR A steal (2)			1 STURDIVANT K turnover lost ball (1)
00:22	Timeout 60 Sec			
00:22				13 KELLY M substitution out
00:22				3 COLEMAN D substitution in
00:13	1 APPLEBY T 2pt FG from turnover in the paint, layup made (14)	69-68	1	
00:12				1 STURDIVANT K substitution out
00:12				13 KELLY M substitution in
00:06		69-70	-1	5 SMITH D 2pt FG fast break in the paint, layup made (15)
00:02	1 APPLEBY T foul drawn (4)			5 SMITH D foul shooting (4 - 14)
00:02	1 APPLEBY T free throw 1 - 2 made (15)	70-70	0	
00:02	1 APPLEBY T free throw 2 - 2 made (16)	71-70	1	
00:02	1 APPLEBY T steal (2)			3 COLEMAN D turnover bad pass (1)
	EN	D OF GAME		
	WFU	71-70 GaTec	h	





Official Basketball Box Score - Second Half **Georgia Tech at Wake Forest** 02/11/23 LJVM Coliseum, Winston-Salem

1/23 LJVM Coliseum, Winston-Sale 2022-23 Men's Basketball

Officials: Jamie Luckie, AJ Desai, Justin Porterfield

Georgia Tech - 32

				FG	3P	FT	Re	ebou	nds	Fouls		ΤР	٨C	то	ет	Blocks		+/-	
NO.	Name		Min	M-A	M-A	M-A	OR	DR	тот	PF	FD	IF	A3	10	31	BS	BA	+/-	
4	Ja'von Franklin	F	18:37	4-5	0-0	0-0	5	3	8	3	1	8	1	1	1	0	0	-1	
0	Lance Terry	G	17:51	3-4	1-1	1-1	0	2	2	1	2	8	1	0	0	0	0	-2	
1	Kyle Sturdivant	G	07:28	1-5	0-0	0-0	0	1	1	0	1	2	1	1	0	0	1	-9	
3	Dallan "Deebo" Coleman	G	13:27	2-3	2-3	0-0	0	1	1	4	0	6	0	1	0	0	0	-4	
13	Miles Kelly	G	17:22	0-5	0-2	0-0	1	3	4	1	0	0	0	0	0	0	0	0	
11	Tristan Maxwell		02:09	0-1	0-1	0-0	0	0	0	0	0	0	0	1	0	0	0	-3	
14	Jalon Moore		07:51	0-4	0-1	2-2	0	2	2	2	1	2	0	0	1	1	0	-5	
5	Deivon Smith		15:15	3-6	0-1	0-0	1	1	2	3	1	6	2	1	0	2	1	-1	
Tean	Team						1	0	1			0		1					
Tota	Totals				3-9	3-3	8	13	21	14	6	32	5	6	2	3	2	-5	

Shooti	ng By Po	eriod
2 nd FG%	13-33	39.4%
3PT%	3-9	33.3%
FT%	3-3	100%
GM FG%	13-33	39.4%
3PT%	3-9	33.3%
FT%	3-3	100.0%

Dead Ball Rebounds: 0, 0

Wake Forest - 37

Technical Fouls::NONE

			FG	3P	FT	Re	bou	nds	Fo	Fouls		AS	то	ST	Blo	cks	. /
NO.	Name	Min	M-A	M-A	M-A	OR	DR	тот	PF	FD	ΤР	AS	10	51	BS	BA	+/-
11	Andrew Carr F	17:46	1-3	0-1	3-4	0	3	3	1	2	5	2	0	2	0	1	5
1	Tyree Appleby G	20:00	4-10	1-3	4-4	0	2	2	1	4	13	0	1	2	0	1	5
2	Cameron Hildreth G	20:00	2-5	0-0	7-9	0	0	0	1	6	11	1	0	0	1	1	5
4	Daivien Williamson G	10:43	0-0	0-0	0-0	0	1	1	1	0	0	1	0	0	0	0	7
30	Damari Monsanto G	13:31	1-2	0-1	0-0	1	2	3	2	0	2	0	1	0	0	0	-1
33	Matthew Marsh	02:14	0-0	0-0	0-0	0	0	0	0	0	0	0	0	0	0	0	0
34	Bobi Klintman	15:46	1-2	1-1	3-4	1	3	4	0	2	6	0	0	0	1	0	4
Tear	n					0	1	1			0		0				
Tota	ls		9-22	2-6	17-21	2	12	14	6	14	37	4	2	4	2	3	5

	Shooti	ing By P	eriod
2 nd	FG%	9-22	40.9%
	3PT%	2-6	33.3%
	FT%	17-21	81%
GM	FG%	9-22	40.9%
	3PT%	2-6	33.3%
	FT%	17-21	81.0%

Dead Ball Rebounds: 2, 0

	GaTech WFU						
Biggest lead	7 (2 nd 13:01) 2 (2 nd 9:01)						
Best Scoring Run	5(2 nd 2:07)	7(2 nd 9:01)					
Lead Changes	9)					
Times Tied	7	,					
Time with Lead	14:05 03:13						

Points from GaTech WFU Period by Period Scoring Turnovers 4 7 1st 2nd TOT Paint 14 12 GaTech 38 32 70 Second Chance 6 1 Fast Breaks 6 0 WFU 34 37 71 Bench 8 6

Technical Fouls::NONE

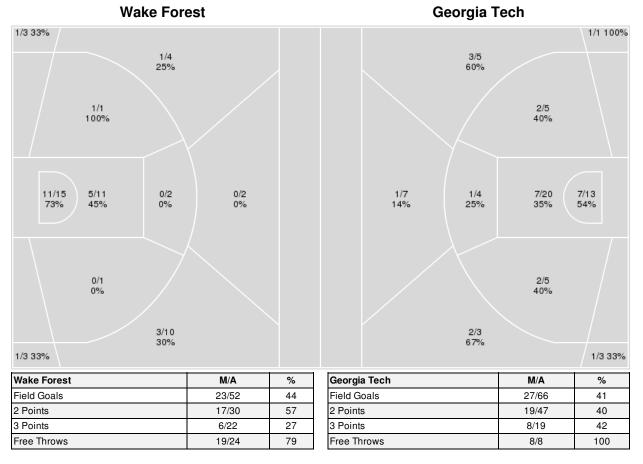




Officials: Jamie Luckie, AJ Desai, Justin Porterfield

} FG Types => All; Results => All;

Types => All; Results => All;







23 LJ VM Collseum, Winston-S 2022-23 Men's Basketball

Georgia Tech

Officials: Jamie Luckie, AJ Desai, Justin Porterfield

No	Name	Mi	ns	Sc	ore	Point	s Diff	Points	per Min	Ass	sists	Rebounds		Steals		Turn	overs
NO	Name	On	Off	On	Off	On	Off	On	Off	On	Off	On	Off	On	Off	On	Off
0	Lance Terry	25:42	14:18	39 - 52	31 - 19	-13	12	1.52	2.17	7	5	22	17	4	3	5	6
1	Kyle Sturdivant	14:12	25:48	15 - 35	55 - 36	-20	19	1.06	2.13	3	9	10	29	2	5	4	7
3	Dallan "Deebo" Coleman	20:11	19:49	29 - 44	41 - 27	-15	14	1.44	2.07	6	6	13	26	3	4	4	7
4	Ja'von Franklin	36:47	03:13	68 - 64	2 - 7	4	-5	1.85	0.62	12	0	37	2	6	1	11	0
5	Deivon Smith	30:20	09:40	58 - 51	12 - 20	7	-8	1.91	1.24	10	2	31	8	5	2	9	2
11	Tristan Maxwell	15:25	24:35	33 - 21	37 - 50	12	-13	2.14	1.51	6	6	17	22	3	4	6	5
13	Miles Kelly	34:26	05:34	65 - 54	5 - 17	11	-12	1.89	0.90	10	2	37	2	7	0	10	1
14	Jalon Moore	21:07	18:53	41 - 31	29 - 40	10	-11	1.94	1.54	6	6	27	12	4	3	6	5
24	Rodney Howard	01:50	38:10	2 - 3	68 - 68	-1	0	1.09	1.78	0	12	1	38	1	6	0	11

Wake Forest

No	Name	Mi	ns	Sco	ore	Points Diff		Points	per Min	Ass	sists	Rebounds		Steals		Turn	overs
NO	Name	On	Off	On	Off	On	Off	On	Off	On	Off	On	Off	On	Off	On	Off
1	Tyree Appleby	40:00	00:00	71 - 70	0 - 0	1	0	1.78	0.00	14	0	31	0	6	0	10	0
2	Cameron Hildreth	36:01	03:59	66 - 58	5 - 12	8	-7	1.83	1.26	12	2	29	2	6	0	9	1
4	Daivien Williamson	23:59	16:01	41 - 40	30 - 30	1	0	1.71	1.87	10	4	17	14	3	3	6	4
11	Andrew Carr	27:45	12:15	49 - 48	22 - 22	1	0	1.77	1.80	10	4	19	12	5	1	4	6
20	Davion Bradford	04:25	35:35	9 - 5	62 - 65	4	-3	2.04	1.74	1	13	7	24	0	6	2	8
30	Damari Monsanto	29:09	10:51	49 - 51	22 - 19	-2	3	1.68	2.03	10	4	23	8	5	1	8	2
33	Matthew Marsh	09:49	30:11	15 - 22	56 - 48	-7	8	1.53	1.86	4	10	6	25	1	5	5	5
34	Bobi Klintman	28:52	11:08	55 - 56	16 - 14	-1	2	1.91	1.44	9	5	23	8	4	2	6	4

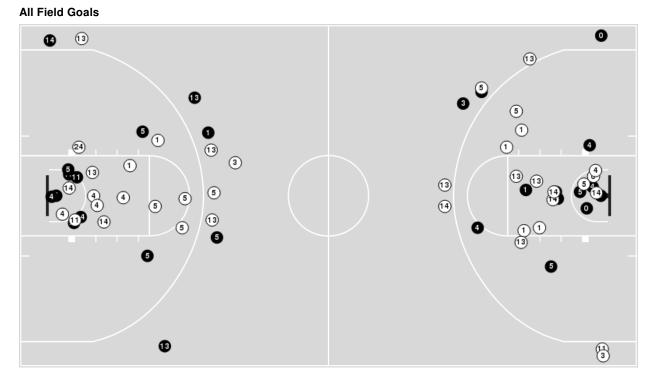




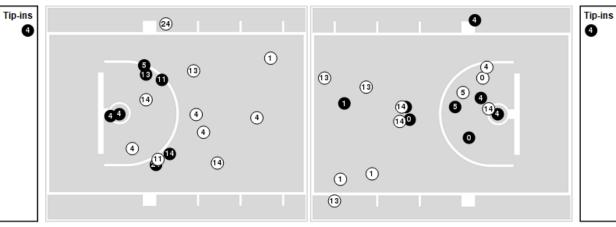
Officials: Jamie Luckie, AJ Desai, Justin Porterfield

$Players => 0, 1, 3, 4, 5, 10, 11, 12, 13, 14, 23, 24, 30, 33, 35, 43 FG \ Types => All Results => All Results$





Blow Up Chart



(N) Missed

N - Player Number

%

42

100

79

Georgia Tech	M/A	%	Georgia Tech	M/A
Field Goals	27/66	41	Points in the Paint	28 (14 / 33)
2 Points	19/47	40	Fast Break Points	11 (5/5)
3 Points	8/19	42	Second Chance Points	20 (11/14)
Free Throws	8/8	100	Effective FG%	47

N Made





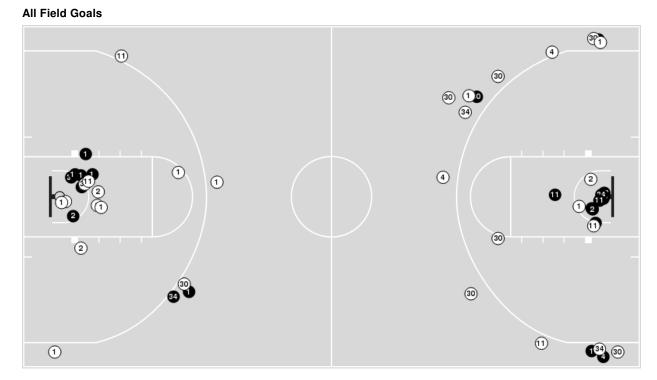
Official Basketball Shot Chart - Final Georgia Tech at Wake Forest

02/11/23 LJVM Coliseum, Winston-Salem 2022-23 Men's Basketball

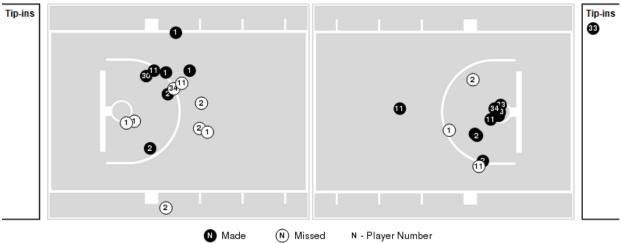
Officials: Jamie Luckie, AJ Desai, Justin Porterfield

Players => 0, 1, 2, 4, 10, 11, 13, 20, 25, 30, 33, 34, 40, 45, 51, 52, 55FG Types=>AllResults=>All

Wake Forest







Ð	Made	(N)	Missed

N - Player Number

Wake Forest	M/A	%	Wake Forest	M/A	%
Field Goals	23/52	44	Points in the Paint	32 (16 / 26)	62
2 Points	17/30	57	Fast Break Points	5 (2/2)	100
3 Points	6/22	27	Second Chance Points	11 (6/9)	67
Free Throws	19/24	79	Effective FG%	50	•





2022-23 Men's Basketball

Officials: Jamie Luckie, AJ Desai, Justin Porterfield

Georgia Tech

Lineup	Quarter On	Time On	Quarter Off	Time Off	Time on Court	Score	Score Diff	Reb	Stl	Τον	Ass	PPP
0- Terry L/ 1- Sturdivant K/ 3- Coleman D/ 4- Franklin J/ 13- Kelly M/	1	20:00	1	16:34	03:26	3-7	-4	4	1	2	1	0.4286
0- Terry L/1- Sturdivant K/3- Coleman D/13- Kelly M/24- Howard R/	1	16:34	1	15:05	01:29	2-2	0	1	1	0	0	1.0000
0- Terry L/ 1- Sturdivant K/ 3- Coleman D/ 5- Smith D/ 24- Howard R/	1	15:05	1	14:44	00:21	0-1	-1	0	0	0	0	0.0000
0- Terry L/1- Sturdivant K/3- Coleman D/4- Franklin J/5- Smith D/	1	14:44	1	13:16	01:28	0-6	-6	0	0	0	0	0.0000
4- Franklin J/ 5- Smith D/ 11- Maxwell T/ 13- Kelly M/ 14- Moore J/	1	13:16	1	01:07	12:09	31-16	15	13	3	3	5	1.5347
0- Terry L/ 4- Franklin J/ 5- Smith D/ 11- Maxwell T/ 14- Moore J/	1	01:07	2	20:00	01:07	2-2	0	0	0	0	1	1.0000
4- Franklin J/ 5- Smith D/ 11- Maxwell T/ 13- Kelly M/ 14- Moore J/	2	20:00	2	17:51	02:09	0-3	-3	4	0	3	0	0.0000
0- Terry L/ 4- Franklin J/ 5- Smith D/ 13- Kelly M/ 14- Moore J/	2	17:51	2	13:32	04:19	8-6	2	9	1	0	0	1.1628
0- Terry L/3- Coleman D/4- Franklin J/5- Smith D/13- Kelly M/	2	13:32	2	12:01	01:31	4-2	2	0	1	0	1	1.3333
0- Terry L/1- Sturdivant K/3- Coleman D/4- Franklin J/5- Smith D/	2	12:01	2	09:36	02:25	3-6	-3	2	0	1	1	0.7500
0- Terry L/ 1- Sturdivant K/ 3- Coleman D/ 13- Kelly M/ 14- Moore J/	2	09:36	2	08:13	01:23	0-4	-4	1	0	0	0	0.0000
0- Terry L/1- Sturdivant K/3- Coleman D/4- Franklin J/13- Kelly M/	2	08:13	2	04:51	03:22	7-7	0	2	0	0	1	1.2868
0- Terry L/3- Coleman D/4- Franklin J/5- Smith D/13- Kelly M/	2	04:51	2	00:31	04:20	8-5	3	3	0	0	2	1.6000
0- Terry L/1- Sturdivant K/3- Coleman D/4- Franklin J/5- Smith D/	2	00:31	2	00:28	00:03	0-0	0	0	0	0	0	0.0000
0- Terry L/ 1- Sturdivant K/ 4- Franklin J/ 5- Smith D/ 13- Kelly M/	2	00:28	2	00:22	00:05	0-0	0	0	0	1	0	0.0000
0- Terry L/1- Sturdivant K/3- Coleman D/4- Franklin J/5- Smith D/	2	00:22	2	00:12	00:10	0-2	-2	0	0	0	0	0.0000
0- Terry L/ 3- Coleman D/ 4- Franklin J/ 5- Smith D/ 13- Kelly M/	2	00:12	2	00:00	00:13	2-2	0	0	0	1	0	1.0000





Official Basketball Rotations Summary - Final Georgia Tech at Wake Forest

02/11/23 LJVM Coliseum, Winston-Salem 2022-23 Men's Basketball

Officials: Jamie Luckie, AJ Desai, Justin Porterfield

Wake Forest

Lineup	Quarter On	Time On	Quarter Off	Time Off	Time on Court	Score	Score Diff	Reb	Stl	Tov	Ass	PPP
1- Appleby T/ 2- Hildreth C/ 4- Williamson D/ 11- Carr A/ 30- Monsanto D/	1	20:00	1	16:34	03:26	7-3	4	4	1	2	2	0.9409
1- Appleby T/ 2- Hildreth C/ 4- Williamson D/ 20- Bradford D/ 30- Monsanto D/	1	16:34	1	15:05	01:29	2-2	0	1	0	1	0	1.0000
1- Appleby T/ 2- Hildreth C/ 20- Bradford D/ 30- Monsanto D/ 34- Klintman B/	1	15:05	1	12:09	02:56	7-3	4	6	0	1	1	1.4344
1- Appleby T/ 2- Hildreth C/ 4- Williamson D/ 11- Carr A/ 34- Klintman B/	1	12:09	1	11:01	01:08	0-3	-3	0	0	0	0	0.0000
1- Appleby T/ 4- Williamson D/ 11- Carr A/ 30- Monsanto D/ 34- Klintman B/	1	11:01	1	09:01	02:00	3-7	-4	1	0	0	1	1.0000
1- Appleby T/ 4- Williamson D/ 11- Carr A/ 30- Monsanto D/ 33- Marsh M/	1	09:01	1	07:02	01:59	2-5	-3	1	0	1	1	0.5000
1- Appleby T/ 2- Hildreth C/ 30- Monsanto D/ 33- Marsh M/ 34- Klintman B/	1	07:02	1	03:14	03:48	7-9	-2	1	1	1	3	1.4000
1- Appleby T/ 2- Hildreth C/ 4- Williamson D/ 33- Marsh M/ 34- Klintman B/	1	03:14	1	01:26	01:48	2-4	-2	2	0	2	0	0.6667
1- Appleby T/ 2- Hildreth C/ 4- Williamson D/ 11- Carr A/ 34- Klintman B/	1	01:26	2	20:00	01:26	4-2	2	1	0	0	2	1.3333
1- Appleby T/ 2- Hildreth C/ 4- Williamson D/ 11- Carr A/ 30- Monsanto D/	2	20:00	2	15:46	04:14	5-4	1	2	1	0	2	0.7143
1- Appleby T/ 2- Hildreth C/ 30- Monsanto D/ 33- Marsh M/ 34- Klintman B/	2	15:46	2	13:32	02:14	4-4	0	2	0	1	0	0.9259
1- Appleby T/ 2- Hildreth C/ 11- Carr A/ 30- Monsanto D/ 34- Klintman B/	2	13:32	2	11:20	02:12	3-4	-1	3	0	1	0	1.0417
1- Appleby T/ 2- Hildreth C/ 4- Williamson D/ 11- Carr A/ 34- Klintman B/	2	11:20	2	04:51	06:29	16-10	6	5	1	0	2	1.5385
1- Appleby T/2- Hildreth C/11- Carr A/30- Monsanto D/34- Klintman B/	2	04:51	2	00:00	04:51	9-10	-1	2	2	0	0	1.3554





2022-23 Men's Basketball

Officials: Jamie Luckie, AJ Desai, Justin Porterfield

Georgia Tech

Lineup	Time	Score	Score Diff	Pts/Min	Reb	Stl	Tov	Ass	PPP
4- Franklin J/ 5- Smith D/ 11- Maxwell T/ 13- Kelly M/ 14- Moore J/	14:18	31-19	12	2.1678	17	3	6	5	1.3362
0- Terry L/ 1- Sturdivant K/ 3- Coleman D/ 4- Franklin J/ 13- Kelly M/	06:48	10-14	-4	1.4706	6	1	2	2	0.8039
0- Terry L/ 3- Coleman D/ 4- Franklin J/ 5- Smith D/ 13- Kelly M/	06:04	14-9	5	2.3077	3	1	1	3	1.4000
0- Terry L/ 4- Franklin J/ 5- Smith D/ 13- Kelly M/ 14- Moore J/	04:19	8-6	2	1.8533	9	1	0	0	1.1628
0- Terry L/ 1- Sturdivant K/ 3- Coleman D/ 4- Franklin J/ 5- Smith D/	04:06	3-14	-11	0.7317	2	0	1	1	0.5000
0- Terry L/1- Sturdivant K/3- Coleman D/13- Kelly M/24- Howard R/	01:29	2-2	0	1.3483	1	1	0	0	1.0000
0- Terry L/ 1- Sturdivant K/ 3- Coleman D/ 13- Kelly M/ 14- Moore J/	01:23	0-4	-4	0.0000	1	0	0	0	0.0000
0- Terry L/ 4- Franklin J/ 5- Smith D/ 11- Maxwell T/ 14- Moore J/	01:07	2-2	0	1.7910	0	0	0	1	1.0000
0- Terry L/ 1- Sturdivant K/ 3- Coleman D/ 5- Smith D/ 24- Howard R/	00:21	0-1	-1	0.0000	0	0	0	0	0.0000
0- Terry L/ 1- Sturdivant K/ 4- Franklin J/ 5- Smith D/ 13- Kelly M/	00:05	0-0	0	0.0000	0	0	1	0	0.0000





Officials: Jamie Luckie, AJ Desai, Justin Porterfield

Wake Forest

Lineup	Time	Score	Score Diff	Pts/Min	Reb	Stl	Tov	Ass	PPP
1- Appleby T/2- Hildreth C/4- Williamson D/11- Carr A/34- Klintman B/	09:03	20-15	5	2.2099	6	1	0	4	1.2987
1- Appleby T/ 2- Hildreth C/ 4- Williamson D/ 11- Carr A/ 30- Monsanto D/	07:40	12-7	5	1.5652	6	2	2	4	0.8310
1- Appleby T/2- Hildreth C/11- Carr A/30- Monsanto D/34- Klintman B/	07:03	12-14	-2	1.7021	5	2	1	0	1.2605
1- Appleby T/2- Hildreth C/30- Monsanto D/33- Marsh M/34- Klintman B/	06:02	11-13	-2	1.8232	3	1	2	3	1.1803
1- Appleby T/2- Hildreth C/20- Bradford D/30- Monsanto D/34- Klintman B/	02:56	7-3	4	2.3864	6	0	1	1	1.4344
1- Appleby T/ 4- Williamson D/ 11- Carr A/ 30- Monsanto D/ 34- Klintman B/	02:00	3-7	-4	1.5000	1	0	0	1	1.0000
1- Appleby T/ 4- Williamson D/ 11- Carr A/ 30- Monsanto D/ 33- Marsh M/	01:59	2-5	-3	1.0084	1	0	1	1	0.5000
1- Appleby T/ 2- Hildreth C/ 4- Williamson D/ 33- Marsh M/ 34- Klintman B/	01:48	2-4	-2	1.1111	2	0	2	0	0.6667
1- Appleby T/2- Hildreth C/4- Williamson D/20- Bradford D/30- Monsanto D/	01:29	2-2	0	1.3483	1	0	1	0	1.0000

