

# GEORGIA TECH.

**WOMEN'S TENNIS** 

2023 INFORMATION GUIDE



# GEORGIA TECH ATHLETIC ASSOCIATION

150 Bobby Dodd Way NW
Atlanta, GA 30332
404-894-5400
www.RamblinWreck.com
Twitter: @GTAthletics
Facebook: GTAthletics
Instagram: @GTAthletics
YouTube: RamblinWreckTube

### **CREDITS**

### **EDITORS**

Liz Ryan

### **COMPILATION**

Liz Ryan

### **PHOTOGRAPHY**

Danny Karnik

© 2021, Georgia Tech Athletic Association



### **WOMEN'S TENNIS QUICK FACTS**

### **GENERAL**

Full Name: Georgia Institute of Technology

Location: Atlanta, Ga. Founded: 1885 Enrollment: 43,859

Nicknames: Ramblin' Wreck, Yellow Jackets

Colors: Old Gold and White Court: Ken Byers Tennis Complex President: Angel Cabrera Athletics Director: J Batt FAR: Dr. Jenna Jordan SWA: Joeleen Akin

Sport Administrator: Simit Shah

### **COACHING STAFF**

Head Coach: Rodney Harmon

Years at Tech: 11th

Career Record: 202-114/12 years Record at Tech: 180-91/10 seasons

Alma Mater: SMU, 1983

Associate Head Coach: Alexis Casati

Alma Mater: Illinois, 2017 Years at Tech: 3rd

### **TEAM INFORMATION**

2022 Overall Record: 20-11 2022 ACC Record: 8-5 2022 Home Record: 10-4 2022 Road Record: 5-3 2022 Neutral Record: 5-4 2022 ACC Tournament: 3-1 2022 NCAA Tournament: 2-1

### **HISTORY**

First Year: 1977 (44th season)
Overall Record: 633-444
ACC Record: 184-175
ACC Tournament Record: 32-29
NCAA Appearances/Last: 22/2022
NCAA Tournament Record: 37-20

### **COMMUNICATIONS & PR**

Communications & PR Contact: Liz Ryan Email: Iryan@athletics.gatech.edu Phone: 404-894-5445 Website: www.ramblinwreck.com Twitter:@GTAthletics; @GT\_WTEN Facebook:GTwomenstennis Instagram: @GT\_WTEN

### **TABLE OF CONTENTS**

Quick Facts	IFC
Communications & PR	3
MEET THE TEAM	
2022-23 Team Picture and Roster	4
Student-Athlete Profiles	5-9
Coaches Profiles	10-12
Adminstration	13-14
HISTORY	
2007 National Champions	15
ACC Championships	16-17
Series History	18-25
Year-by-Year Results	26-32
Post-season History	33-34
Honors & Awards	35-39
All-Time Letterwinners	40
RECORDS	
Career and Individual Records	41

## **COMMUNICATIONS & PUBLIC RELATIONS**



**MIKE FLYNN** Assistant AD Communications & Public Relations



**MIKE STAMUS** Associate Director Communications & Public Relations



**ANDREW CLAUSEN** Communications & Public Relations



LIZ RYAN Assistant Director Communications & Public Relations



**TJ STRICKLIN** Communications & Public Relations



**BECCA GADDY** Communications & Public Relations

### GEORGIA TECH COMMUNICATIONS & PUBLIC RELATIONS

Arthur B. Edge Jr. Intercollegiate Athletics Center 150 Bobby Dodd Way NW, Atlanta, GA 30332 Phone: 404-894-5445 | www.RamblinWreck.com

### **COMMUNICATIONS & PUBLIC RELATIONS**

MIKE FLYNN Assistant AD / Communications & Public Relations

Responsibilities: Football<sup>1</sup>

Alma Mater: Miami (Ohio), 2001 | Joined GTAA: June 2016

Office: 404-894-5445 | Cell: 828-964-6406 | Email: mflynn@athletics.gatech.edu | 💆 @MFlynnGT

MIKE STAMUS Associate Director

Responsibilities: Men's Basketball, Golf, Football Credentials Alma Mater: Virginia Tech, 1983 | Joined GTAA: August 1983

Office: 404-894-5445 | Cell: 404-218-9723 | Email: mstamus@athletics.gatech.edu | 💆 @BusterStamus

ANDREW CLAUSEN Assistant Director Responsibilities: Football<sup>2</sup>, Baseball, Swimming & Diving Alma Mater: Appalachian State, 2016 | Joined GTAA: July 2017

Office: 404-894-5445 | Cell: 704-301-2818 | Email: aclausen@athletics.gatech.edu

LIZ RYAN Associate Director

Responsibilities: Women's Basketball, Women's Tennis

Alma Mater: North Carolina, 2007 | Joined GTAA: August 2016

Office: 404-894-5445 | Cell: 404-431-9619 | Email: Iryan@athletics.gatech.edu

TJ STRICKLIN Assistant Director Responsibilities: Volleyball, Softball

**BECCA GADDY** Assistant

Responsibilities: Men's Tennis, Track & Field/Cross Country, Swimming and Diving<sup>2</sup>





## **2022-23 ROSTER**



L to R: Alejandra Cruz, Mahak Jain, Kylie Bilchev, Carol Lee, Kate Sharabura, Ava Hrastar, Rosie Garcia Gross, Monika Dedaj, Ruth Marsh

Name	HT	YR	<b>Hometown (Last School)</b>
Kylie Bilchev	5-6	So.	Ipswich, England (Kesgrave)
Alejandra Cruz	5-3	Fr.	Mexico City, Mexico (Tec de Monterrey)
Monika Dedaj	5-5	Sr.	Pula, Croatia (Juraj Dobrila)
Rosie Garcia Gross	5-6	Sr.	New York, N.Y. (West Rock Tennis Academy)
Ava Hrastar	5-11	Jr.	Duluth, Ga. (Johnson Ferry Christian Academy)
Mahak Jain	5-3	Jr.	Mumbai, India (Daly College, Indore)
Carol Lee	5-9	Jr.	Saipan, Northern Mariana Islands (Penn Foster)
Ruth Marsh	5-5	Jr.	Atlanta, Ga. (North Springs)
Kate Sharabura	6-1	So.	Atlanta, Ga. (Atlanta Classical Academy)

**Head Coach:** Rodney Harmon (SMU, 1983), 11th season at Georgia Tech **Associate Head Coach:** Alexis Casati (Illinois, 2017), 3rd season at Georgia Tech

**Volunteer Assistant Coach:** MaryAnn Aaron (Eckerd College, 2019), 1st season at Georgia Tech



## MONIKA DEDAJ

Sr. ● 5'5" Pula, Croatia Juraj Dobrila

### **Awards**

2022 ITA Scholar-Athlete 2021 ITA Scholar-Athlete 2021-22 ACC Academic Honor Roll 2020-21 ACC Academic Honor Roll 2019-20 ACC Academic Honor Roll

**2021-22 (Junior): Spring:** ITA Scholar-Athlete...Produced a 5-7 singles record and 4-3 doubles mark...Competed against two ACC opponents in singles — Florida State and Boston College...Partnered with Ava Hrastar for trio of doubles matches in dual play...Picked up doubles wins against Chattanooga and Mercer...**Fall:** Went 5-4 in singles play and 2-1 in doubles action...Pocketed pair of doubles wins with Mahak Jain to open the fall slate...Won three singles matches in Debbie Southern Furman Fall Classic.

**2020-21 (Sophomore):** ACC Academic Honor Roll...ITA Scholar-Athlete... Finished with a 4-4 record in singles action and 7-17 mark in doubles play...Picked up a pair of league wins against Miami and Boston College...Partnered mainly with Carol Lee in doubles, posting a 2-9 record...Also went 5-1 in doubles action with Ava Hrastar...Pair collected four straight wins to open dual play...Collected conference wins against Clemson with Hrastar and Louisville with Lee...Defeated Georgia Southern's duo of Elizabeth Goines and Sonja Keranen, 6-0, with Lee in the first round of NCAA Championships.

**2019-20 (Freshman): Spring:** Competed in six singles matches and posted a 2-3 record...Grabbed first collegiate singles win against Kennesaw State's (1/11) Aspen Jarrett 6-4, 6-0...Also proved victorious over Presbyterian's (1/18) Zeba Jamal, 6-1, 6-4...Partnered with Rosie Garcia Gross and Sophia Sassoli mainly in doubles action... Won three-straight doubles matches to open the season...Pocketed two wins with teammate Nami Otsuka to open the season...Cruised to 6-1 victory over Baker/Reilly of KSU for first doubles win...Picked up 6-3 win against Walker/Vines of Furman (1/18) with Otsuka...Captured a pair of doubles wins with Garcia Gross over Mercer (1/21). **Fall:** Joined Yellow Jackets in Jan. 2020.

**Juniors:** A native of Pula, Croatia...Ranked as high as a UTR of 12...Reached second round of qualifying at the ITF World Tennis Tour in Zagreb, Croatia in Sept. 2019...Played for German club team in Baden-Baden.

CAREER STATISTICS					
	Single	es	Double	es	
YEAR	Dual	<b>Overall</b>	Dual	<b>Overall</b>	
2019-20	2-3	2-3	4-8	4-8	
2020-21	3-4	4-4	7-16	7-17	
2021-22	0-3	5-7	2-2	4-3	
Career	5-10	11-14	13-26	15-28	



# ROSIE GARCIA GROSS

Sr. ● 5'6" New York, N.Y. West Rock Tennis Academy

### **Awards** 2021-22 ACC Academic Honor Roll

2020-21 ACC Academic Honor Roll

**2021-22 (Junior): Spring:** Went 13-12 overall in singles and 4-5 in doubles competition... Won three-straight singles matches against Northwestern, Chattanooga and Mercer...Collected ACC singles win over Virginia Tech...**Fall:** Pocketed pair of singles wins and doubles victories in Georgia Southern Fall Shootout...Closed out the fall season with five-straight singles wins to conclude an 8-4 singles mark...Went 4-5 in doubles with Sophia Sassoli and Gia Cohen.

**2020-21 (Sophomore):** ACC Academic Honor Roll...Compiled a 5-11 overall singles record and was 0-3 in doubles play...Topped Ali DeSpain of Clemson in two sets...Also defeated Boston College's Marion Conklin in straight sets...Picked up first win of the season against Kennesaw State's Soomin Kim, 6-1, 6-0...Pocketed wins against Oklahoma State in the ITA National Team Indoors and Vanderbilt in regular season action.

**2019-20 (Freshman): Spring:** Finished freshman season with a 14-10 overall singles ledger and 5-11 doubles mark...Went 10-6 in dual singles play and finished with a 4-3 ACC singles mark, competing mainly at the No. 5 seed... Swept Kennesaw State opponents to open the spring semester... Also picked up a pair of singles wins against Mercer, including a 6-0, 6-2 win at No. 3 over Mary Courville...Put the Jackets on the verge of victory against No. 13 South Carolina, defeating Kennedy Wicker at No. 5, 6-2, 6-3...Recorded Tech's first singles win over No. 7 Texas, edging Marta Perez Mur, 5-7, 6-3, 6-3... Closed season on a 4-1 win streak in singles... Picked up first ACC singles win at No. 49 Boston College, defeating Dasha Possohova, 6-1, 6-2, top open a three-match win streak...Downed Lana Sipek of Clemson, 6-4, 6-2, before picking up a 6-1, 7-6 (3) victory over Chandler Carter of No. 12 Wake Forest... Clinched the match against the Demon Deacons...Recorded a 6-2, 6-3 win over Erika Cheng at Virginia Tech to be the clinching match...In doubles action, partnered with Gia Cohen to collect first dual win against Thompson/Lacey of Presbyterian, 6-4...Teamed with Monika Dedaj to pocket a pair of doubles victories against Mercer. Fall: Went 4-4 in singles and 2-5 in doubles during inaugural collegiate season...Pocketed her first collegiate win at the Furman Fall Classic, defeating Mary Beth Hurley, 4-6, 6-1, 6-1... Advanced to the round of 32 at ITA Southeast Regional after upending Paula Boixader of Georgia Southern in the opening round, 6-0, 6-2... Picked up two singles wins, both in straight sets, in the final fall tournament, Rebel Invite... Topped Lillian Mould of Oregon, 6-4, 6-2, and Anya Lamoreaux of Utah, 7-6, 6-3... Partnered with teammates Nadia Gizdova and Sophia Sassoli mainly in doubles...Won first collegiate doubles match at the Rebel Invite, topping Lin/Lee of host UNLV, 8-5... Also defeated Derivan/Ecton of Colorado, 8-5.

**Juniors:** Rated a blue chip recruit by Tennis Recruiting Network...Attended the West Rock Tennis Academy in New York...Ranked as high as the No. 9 overall prospect by TennisRecruiting.net and No. 57 in the USTA Girls 18 rankings...Won the South Carolina ITF Juniors doubles title last October and the singles crown earlier in 2018 at the USTA National Level 3 event in May...Captured the doubles title and was runner-up in singles at the USTA National Level 2 tournament the same month.

CAREER	STATISTI	cs .		
	Single	es	Doubl	es
YEAR	Dual	<b>Overall</b>	Dual	Overall
2019-20	10-6	14-10	3-6	5-11
2020-21	5-11	5-11	0-3	0-3
2021-22	5-8	13-12	0-0	4-5
Career	20-25	32-33	3-9	9-19





AVA HRASTAR

Jr. • 5'11"

Duluth, Ga.

Johnson Ferry Christian Academy

### **Awards**

2022 ITA All-American - Doubles
2022 ITA Scholar-Athlete
2022 All-ACC Third Team
2022 All-ACC Academic Team
2021-22 ACC Academic Honor Roll
At-Large Big to 2022 NCAA Doubles Championship
At-Large Big to 2021 NCAA Doubles Championship
2021 ITA Scholar-Athlete
2021 All-ACC Academic Team
2020-21 ACC Academic Honor Roll

2021-22 (Sophomore): Spring: ITA Doubles All-American...all-ACC third team...all-ACC academic team...ITA Scholar-Athlete...NCAA Doubles Championship at-large participant...Went 19-14 overall in singles and 23-11 overall in doubles... Picked up first ACC singles win against Florida State...Won five-of-six doubles matches to open the spring slate...Defeated Boston College with Kylie Bilchev in the ACC Tournament...Helped Georgia Tech collect doubles point against Memphis and Auburn in NCAA Tournament...Advanced to NCAA Doubles Tournament quarterfinals with Bilchev, securing All-American status...Fall: Produced a 7-2 singles record and 9-2 doubles ledger in tournament action...Collected a pair of singles wins in the Debbie Southern Furman Fall Classic and ITA Southeast Regionals...Went undefeated in singles action, picking up three wins in the John Cade Invitational...Pairing with Kylie Bilchev in doubles, the team won flight title at the Furman Fall Classic...Also went unblemished in John Cade Invitational, taking home three wins.

**2020-21 (Freshman):** All-ACC Academic Team...ACC Academic Honor Roll... ITA Scholar-Athlete...NCAA Doubles Championship at-large participant...Posted a 13-9 singles record and 13-12 doubles mark in her inaugural season as a Yellow Jacket...Went 3-7 in singles play against league opponents...Compiled a 4-2 singles record at No. 2 position...Opened the season winning six of the first seven matches before being sidelined for majority of February...Clinched Tech's win over Duke in the ITA Kick-Off Weekend against Georgia Drummy in three sets to secure Tech's spot in the ITA National Team Indoor Championships...Went 3-1 in singles play in the ACC Tournament, upending opponents from Virginia Tech, NC State and Miami...Collected a straight set win over Georgia Southern's Mila Hartig in first round action of the NCAA Championships...Partnered with Gia Cohen to climb as high as No. 16 in doubles national ranking...Went 8-8 with Cohen... Pair upset then-No. 16 doubles pair in NC State's Jaeda Daniel and Adriana Reami in a tiebreak.

**JUNIORS:** Attended Johnson Ferry Christian Academy...Blue Chip recruit out of high school...Rated No. 18 recruit in class of 2020...No. 2 recruit in Georgia by TennisRecruiting.net...Reached the finals of the 2020 Atlanta City Open in June, defeating four opponents in straight sets en route to the final...In Oct. 2019, she reached the round of 16 in both singles and doubles of the Atlanta ITF...Advanced to the doubles semifinals at the ITF Nicholasville event in Kentucky in Oct. 2019... Reached singles semifinals in Haverford and Plantation ITF events in summer 2019.

CA	1:11	∃ii	SII	u	51	US

	Single	es Doubles		
YEAR	Dual	<b>Overall</b>	Dual	<b>Overall</b>
2020-21	11-9	13-9	13-9	13-12
2021-22	12-12	19-14	14-9	23-11
Career	23-21	32-23	27-18	36-23



## MAHAK JAIN

Jr. ◆ 5'3"

Mumbai, India

Daly College, Indore

Awards 2021-22 ACC Academic Honor Roll

**2021-22 (Sophomore): Spring:** Compiled a 23-9 overall singles record and 4-3 overall doubles mark...In dual play, produced a 17-7 singles record, including a 9-4 ACC mark...Competed mainly at the No. 4 position, going 14-6...Won seven-straight singles matches that included four ACC victories...Closed season going 5-1 with two ACC Tournament wins over Boston College and Miami...Also victorious over Memphis in NCAA Tournament action...**Fall:** Went 6-2 in singles and 4-2 in doubles during fall season...Won all three singles matches in the John Cade Invitational... Partnered with Ruth Marsh to go 2-1 in doubles in the Debbie Southern Furman Fall Classic...Collected two doubles wins with teammate Monika Dedaj in the John Cade Invitational.

**2020-21 (Freshman):** Compiled an 18-8 overall singles record and played three doubles matches in her first season at Georgia Tech... Went a combined 14-4 in dual play from the No. 5 and 6 positions in singles... Opened season winning first seven singles matches... Began a nine match win streak on March 12 against Duke, upending nine ACC opponents through a three-set win over Miami's Diana Khodan on April 24 in the ACC Tournament... Clinched all three ACC Tournament wins for Tech to secure a spot in the championship match... Put the Jackets in the ACC Tournament semifinals with 6-3, 5-7, 6-2 victory over NC State's Lexi Keberle at the six spot to clinch a 4-2 victory for GT... Following day, topped Miami's Khodan at No. 5 singles, 6-3, 3-6, 6-1, to clinch a 4-3 victory over the Hurricanes, securing a place in the title match against top-ranked North Carolina... Earlier in the season clinched Tech's win over No. 14 South Carolina in the opening match of the ITA Kick-Off Weekend... Edged Ana Cruz, 1-6, 6-3, 7-5, on court six to put the Jackets in the title match for the weekend and a potential berth to ITA National Team Indoors.

**JUNIORS:** Climbed as high as No. 29 in ITF Junior rankings... Claimed singles and doubles titles of ITF World Tennis Tour events in Nairobi, Kenya... Won five singles and four doubles matches en route to the titles in Aug. 2019... Reached second round of qualifying in ITF World Tennis Tour tournaments in Hong Kong and Canberra, Australia in spring 2019... Fell in semifinal round of ITF Women's Circuit in Navi Mumbai, India.

CAREER STATISTICS						
	Single	es	Doubles			
YEAR	Dual	<b>Overall</b>	Dual	<b>Overall</b>		
2020-21	16-8	18-8	1-2	1-2		
2021-22	17-7	23-9	0-1	4-3		
Career	33-15	41-17	1-3	5-5		



## **CAROL**

LEE

Jr. ● 5'9"

Saipan, Northern Mariana Islands Penn Foster

### Awards

2022 ITA All-American - Doubles 2022 ITA Scholar-Athlete 2022 All-ACC First Team 2022 All-ACC Academic Team At-Large Bid to 2022 NCAA Doubles Championship At-Large Bid to 2022 NCAA Singles Championship 2021-22 ACC Academic Honor Roll 2021 ITA Scholar-Athlete 2020-21 ACC Academic Honor Roll

2021-22 (Sophomore): Spring: ITA Doubles All-American...all-ACC first team...all-ACC academic team...ACC Academic Honor Roll...Climbed as high as No. 4 in ITA National doubles rankings with teammate Kate Sharabura...Rose as high as No. 22 in the ITA National singles rankings...Led Tech from the No. 1 position, going 25-8 overall in singles and 22-6 in doubles...Was 17-3 in dual match play in doubles and 18-5 in dual singles play...Opened spring going 12-of-13 singles matches, including six ACC wins...Won four-of-five final singles matches extending into NCAA Singles Championship...Won first 11 doubles matches of spring campaign with Sharabura, including first six ACC matches...Defeated No. 12 Morgan Coppoc and Ania Hertel of Georgia, 6-3...Topped Boston College and Miami with Sharabura in ACC Tournament action...Fall: Compiled an 8-5 singles and 9-3 doubles record in fall tournament action...Won first four singles matches extending into ITA Southeast Regionals... Captured doubles title with Kate Sharabura in Debbie Southern Furman Fall Classic... Went 2-1 in singles and 2-1 in doubles with Sharabura at John Cade Invitational to closeout fall.

**2020-21 (Freshman):** ACC Academic Honor Roll...ITA Scholar-Athlete... Put together a 14-12 overall singles record and 7-13 doubles mark her freshman season...Compiled a 12-12 dual singles record and was 7-4 against ACC opponents...Won first three singles matches to open collegiate campaign...Pocketed first ACC win over Miami's Nada Dimovska, 6-2, 6-3, from No. 6 singles...Topped NC State's Abigail Rencheli in three sets, 6-7 (3), 6-0, 6-4...Went 2-1 in ACC Tournament in singles play...Captured wins against Virginia Tech's Rita Pinto, 6-1, 6-2, and NC State's Rencheli, 6-2, 6-1...Cruised to a 6-1, 6-1 triumph over Makenna Jones of North Carolina in ACC Tournament title match...Partnered with Gia Cohen to go 3-3 in doubles play...Was 2-9 in doubles with Monika Dedaj...Cruised to a 6-0 win over Georgia Southern in the first round of the NCAA Tournament with Dedaj.

**JUNIORS:** Attended Penn Foster High School in Scranton, Penn....Has captured 12 ITF Junior singles and doubles titles...Reached highest ITF Jr. ranking of 114 in singles and doubles...Won title in ITF Jr. Grade 3 singles in Casablanca, Morocca in March 2019...Advanced to third round of singles in the JB1 Seogqipo tournament in Korea...In Aug. 2019, reached main draw quarterfinal of the J2 Tweed Heads tournament in Australia and semifinal of JB2 Lautoka in Fiji...Captured singles title in June 2019 at the J4 Lautoka tournament, pocketing five straight-set wins.

### CAREER STATISTICS

	Single	S	Doubles		
YEAR	Dual	<b>Overall</b>	Dual	<b>Overall</b>	
2020-21	12-12	14-12	6-12	7-13	
2021-22	18-5	25-8	17-3	22-6	
Career	30-17	39-20	23-15	29-19	



## RUTH MARSH

Jr. ● 5'5" Atlanta, Ga. North Springs

### **Awards**

2021-22 ACC Academic Honor Roll 2020-21 ACC Academic Honor Roll

**2021-22 (Sophomore): Spring:** Produced a 16-9 overall doubles mark, mainly with teammate Gia Cohen...Went 14-8 in dual doubles play...Won five of first six doubles matches to open spring slate...Picked up first conference win of the season at Boston College...Closed spring season with four doubles wins, including a win over Miami in the ACC Tournament and wins over Memphis and Auburn in the NCAA Tournament first and second rounds...**Fall:** Went 2-1 with Mahak Jain in the Debbie Southern Furman Fall Classic to conclude fall action.

**2020-21 (Freshman):** ACC Academic Honor Roll...Went 6-5 in doubles and 1-4 in singles before an injury sidelined her the remainder of the season...Partnered with Gia Cohen in doubles to produce a 6-3 overall ledger, mainly from the No. 2 position...Opened her freshman campaign collecting a 6-3, 6-4 win over Kelsey Mize of Ole Miss at the Bulldog Kickoff...Also collected a doubles victory at the Bulldog Kickoff with Cohen over Mississippi State...Won five of six straight doubles matches with Cohen, extending into the ITA National Team Indoor Championships...Pair pocketed three wins at ITA Indoors over Pepperdine, Ohio State and Oklahoma State.

**JUNIORS:** Attended North Springs High School in Atlanta...Five-star local recruit... Risen as high as UTR of 10...Reached semifinal round of J4 Atlanta tournament in Oct. 2019, defeating four opponents, including two in straight sets...Secured a spot in main draw of J1 College Park tournament in Maryland in Aug. 2019, advancing through qualifying to reach third round of main draw...Partnered with teammate Ava Hrastar to reach quarterfinal round of JB1 Nicholasville tournament and semifinals of J4 Atlanta tournament.

## CAREER STATISTICS

	Single	es	Doubles		
YEAR	Dual	<b>Overall</b>	Dual	<b>Overall</b>	
2020-21	0-3	1-4	5-4	6-5	
2021-22	0-1	0-1	14-8	16-9	
Career	0-4	1-5	19-12	22-14	



## KYLIE BILCHEV

So. ● 5'4"
Ipswich, England
Kesgrave

### **Awards**

2022 ITA All-American - Doubles 2022 ITA Scholar-Athlete 2022 All-ACC Third Team 2022 All-ACC Academic Team At-Large Bid to 2022 NCAA Doubles Championship 2021-22 ACC Academic Honor Roll

2021-22 (Freshman): Spring: ITA Doubles All-American...all-ACC third team...all-ACC academic team...ITA Scholar-Athlete...Compiled an overall record of 17-11 in singles and 21-10 in doubles her freshman season...In ACC action, went 8-5 in singles and 6-7 in doubles...Produced an 8-4 mark at the No. 3 position in singles...Won five-straight ACC singles matches...Pocketed straight-set win over Priska Nugroho of NC State at No. 3...Collected 6-0, 6-1 victory over Alisha Reayer of Memphis to open NCAA Tournament action...Partnered with Ava Hrastar in doubles... Pair made NCAA Tournament Individual run to quarterfinals...Opened conference play with a pair of wins over Miami and Florida State...Pair took home ACC Tournament win over Boston College...Collected two NCAA Tournament doubles wins over Memphis and Auburn in team play...Upended No. 23 doubles team from Florida in first round of NCAA Doubles Championships before outlasting Baylor in the round of 16, 1-6, 6-2, 15-13. Fall: Won first five singles matches to open the fall slate...Finished with a 7-2 singles record in tournament action...Took first four doubles matches to open fall slate...Went 9-2 in doubles play in fall tournament action.

**PREP:** Ranked a top 150 ITF Junior recruit...Brings wealth of international playing experience to Georgia Tech...Represented Great Britain in the European Winter and Summer Cups in U14, playing the No. 1 position...Won three Tennis Europes...2016 Eddie Herr doubles champion...2018 ITF G5 Dubai Champion...2019 British Tour (Frinton) Champion...Captured ITF G2 and G4 doubles championships in Belgium and Lithuania...Competed in 2021 Wimbledon Juniors, advancing to the round of 16 in singles...Attended Kesgrave High School.

Doubles

CAREER STATISTICS	5
Singles	

 YEAR
 Dual
 Overall
 Dual
 Overall

 2021-22
 10-9
 17-11
 12-8
 21-10

 Career
 10-9
 17-11
 12-8
 21-10



## KATE SHARABURA

So. • 5'7" Atlanta, Ga. Atlanta Classical Academy

### **Awards**

2022 ITA All-American - Doubles 2022 ITA Scholar-Athlete 2022 All-ACC Third Team 2022 All-ACC Academic Team At-Large Bid to 2022 NCAA Doubles Championship 2021-22 ACC Academic Honor Roll

2021-22 (Freshman): Spring: ITA Doubles All-American...all-ACC third team...all-ACC academic team...ITA Scholar-Athlete...ACC Academic Honor Roll... Rose as high as No. 4 in ITA National doubles rankings with teammate Carol Lee... Compiled a 16-11 overall singles and 24-6 overall doubles record...Was 8-8 in dual singles play and 17-3 in dual doubles action...Won first 11 doubles matches of the spring with Carol Lee, including six ACC matches...Topped in-state rival Georgia, 6-3, with Lee...Defeated Boston College and Miami in ACC Tournament...Pocketed first ACC singles win against Syracuse on March 4...Won back-to-back ACC singles matches against Notre Dame and Wake Forest...Fall: Produced an 8-3 singles and 9-3 doubles record in fall action...Won first six singles matches, collecting flight title at the Debbie Southern Furman Fall Classic...Picked up two singles wins at the Georgia Southern Fall Shootout...Partnered with teammate Carol Lee to take flight doubles title at Furman Fall Classic...Won first five doubles matches of the fall.

**PREP:** Ranked a top 50 recruit in the class of 2021 by TennisRecruiting.net... Five-star recruit by TennisRecruiting.net... Fourth-ranked recruit out of Georgia according to Tennis Recruiting... Won three gold ball tournaments including 2017 Winter Nationals Champion G14 Doubles title, 2018 Easter Bowl Champion G14 Doubles title and 2018 National Doubles G16 Championship... Three-time Southern Champion in 18's doubles... Attended Atlanta Classical Academy... Four-time honor roll recipient.

### CAREER STATISTICS

	Single	es	Doubl	es
YEAR	Dual	<b>Overall</b>	Dual	<b>Overall</b>
2021-22	8-8	16-11	17-3	24-6
Career	8-8	16-11	17-3	24-6



## **STUDENT-ATHLETE PROFILES - NEWCOMERS**



**ALEJANDRA** 

CRUZ

Fr. • 5'3"
Mexico City, Mexico
Tec de Monterrey

**PREP:** Brings wealth of international playing experience...Reached highest ITF Worldwide Junior ranking of No. 69 in 2020...Ranked No. 2 U18 recruit in Mexico... Represented Mexico on the 2020 Fed Cup Team...Captured J2 singles and doubles tournament in Guadalajara in August 2021...Took home singles championship title at a G5 Nicaragua event.

**PERSONAL:** Started playing tennis when her mother encouraged her at six years old...Lists most memorable athletic accomplishment as playing the US Open Juniors qualifying draw...Chose Georgia Tech because of the of the tennis program, academics and resources and opportunities the Institute provides.



## **HEAD COACH RODNEY HARMON**



## **RODNEY HARMON**

### **HEAD COACH**

SMU, 1983 11TH SEASON AT GEORGIA TECH

Georgia Tech hired Rodney Harmon July 3, 2012, as the seventh head women's tennis coach in school history. Harmon has gone 180-91 over the past 10 seasons as the head coach of the Yellow Jackets.

Georgia Tech made its 22nd consecutive NCAA Tournament appearance in 2022, earning an at-large bid to the tournament. Tech made the short trip to Auburn, Ala., for the first two rounds, defeating Memphis, 4-1, before falling narrowly to No. 14 Auburn, 4-3. Four Yellow Jackets - Carol Lee & Kate Sharabura and Kylie Bilchev & Ava Hrastar - earned individual bids to the NCAA Doubles Tournament. Bilchev and Hrastar made a run to the quarterfinals to earn All-American status after defeating two nationally-ranked opponents. Lee and Sharabura also earned All-American status, finishing the season ranked No. 5 nationally after earning the No. 4 seed in the NCAA Championship. All four Jackets earned all-ACC honors, led by first-team selection Lee. Tech finished the season at 15-11 overall and 8-5 in ACC play.

During the spring 2021 season, Harmon guided the Jackets to their 21st NCAA Tournament postseason appearance as Tech made a run to the round of 16 for the 11th time in program history. Tech finished the season ranked No. 10 in the final Oracle/ITA National Rankings after climbing as high as No. 6 during the season. Seniors Kenya Jones and Victoria Flores were named ITA All-Americans in both singles and doubles as the pair combined to rise as high as No. 1 in ITA doubles national rankings during the season. Tech was represented by both Jones and Flores in the NCAA Championship in singles action and had two doubles teams — Jones/Flores and Gia Cohen/Ava Hrastar — earn at-large bids into the doubles field. Both Jones and Flores picked up all-ACC honors as Jones was named to the first team and Flores the second team.

In ACC action, the Jackets earned the No. 6 -seed into the ACC Tournament and defeated three foes en route to making its seventh appearance in the title match. Freshman Carol Lee proved victorious against the Tar Heels, but Tech fell in the championship match, 4-1. After defeating South Carolina and Duke in ITA Kick-Off Weekend action, Tech secured a spot in the ITA National Team Indoor Championships in Stillwater, Okla. Tech finished the season with a 20-11 overall record and went 8-5 against ACC opponents.

Off the court, Tech capped the season collecting a trio of academic honors as freshman Hrastar was named to the All-ACC Academic Team, five Jackets were named ITA Scholar-Athletes and the program was tabbed an ITA All-Academic Team. Flores collected a pair of prestigious awards for her outstanding efforts off the court as the senior received the ITA Ann Lebedeff Leadership Award and was named the ITA Southeast Regional Arthur Ashe Leadership & Sportsmanship Award winner.

Harmon led the Yellow Jackets to a fifth place finish in the ACC during a shortened 2019-20 season due to Covid-19. Tech posted a 15-6 overall record and went 5-2 in league play before seasons were suspended due to the pandemic. During the 2020 season, the Jackets captured the ITA Kick-Off Weekend at South Carolina, defeating Wisconsin and USC to claim a spot in the ITA National Team Indoor Championships in February. Tech's No. 1 doubles duo of Kenya Jones and Victoria Flores were tabbed ITA All-Americans at the conclusion of the season. Jones and Flores went 20-2 overall, including a 15-1 dual record and 6-0 ACC ledger, and climbed as high as No. 6 in the ITA national polls. Additionally, Jones earned ITA All-America status in singles after leading the Jackets from the top singles spot, compiling a 17-9 overall record. Tabbed ACC Player of the Week three times during the season, Jones rose to No. 20 nationally in singles.

In 2018-19, the Yellow Jackets recorded their 20th consecutive NCAA Tournament appearance. Tech defeated No. 25 Ohio State in the round of 64, 4-3, before the Jackets fell to No. 8 Vanderbilt in the round of 32. Junior Kenya Jones was tabbed ITA All-American after going 29-12 overall from the No. 1 singles position. Jones rose as high as No. 8 in the national rankings and finished the campaign ranked No. 15. Additionally, Jones was tabbed all-ACC first team.

The 2017-18 women's tennis season was one for the record books as the Yellow Jackets recorded just the second trip in program history to the NCAA Semifinals. The Jackets capped the year with a 25-6 overall record and 12-2 ACC ledger, reaching the semifinals of the ACC Tournament. Tech climbed as high as No. 2 in the national rankings during the season and boasted the No. 1 doubles team in the country, Paige

## THE HARMON FILE

### **PERSONAL**

**Education** SMU, 1983 (B.A., Broadcast/Film)

### **COLLEGE COACHING EXPERIENCE**

1995-97 Head Coach, University of Miami Men's Tennis 2012-pres. Head Coach, Georgia Tech Women's Tennis

### **COLLEGE COACHING RECORD**

2013         Georgia Tech         15-10         5th         NCAA Regional 2nd Round           2014         Georgia Tech         14-10         6th         NCAA Regional 2nd Round           2015         Georgia Tech         17-10         6th         NCAA Regional 2nd Round           2016         Georgia Tech         19-9         3rd         NCAA Round of 16           2017         Georgia Tech         27-5         T-1st         NCAA Round of 16           2018         Georgia Tech         25-6         T-2nd         NCAA Semifinals           2019         Georgia Tech         13-13         8th         NCAA Round of 32           2020         Georgia Tech         15-6         5th         Canceled - Covid-19           2021         Georgia Tech         20-11         6th         NCAA Round of 16	YEAR	SCHOOL	RECORD	ACC FINISH	POSTSEASON
2013         Georgia Tech         15-10         5th         NCAA Regional 2nd Round           2014         Georgia Tech         14-10         6th         NCAA Regional 2nd Round           2015         Georgia Tech         17-10         6th         NCAA Regional 2nd Round           2016         Georgia Tech         19-9         3rd         NCAA Round of 16           2017         Georgia Tech         27-5         T-1st         NCAA Round of 16           2018         Georgia Tech         25-6         T-2nd         NCAA Semifinals           2019         Georgia Tech         13-13         8th         NCAA Round of 32           2020         Georgia Tech         15-6         5th         Canceled - Covid-19           2021         Georgia Tech         20-11         6th         NCAA Round of 16	1996	Miami (Men)	8-13		
2014         Georgia Tech         14-10         6th         NCAA Regional 2nd Round           2015         Georgia Tech         17-10         6th         NCAA Regional 2nd Round           2016         Georgia Tech         19-9         3rd         NCAA Round of 16           2017         Georgia Tech         27-5         T-1st         NCAA Round of 16           2018         Georgia Tech         25-6         T-2nd         NCAA Semifinals           2019         Georgia Tech         13-13         8th         NCAA Round of 32           2020         Georgia Tech         15-6         5th         Canceled - Covid-19           2021         Georgia Tech         20-11         6th         NCAA Round of 16	1997	Miami (Men)	14-10		NCAA Regional 2nd Round
2015         Georgia Tech         17-10         6th         NCAA Regional 2nd Round           2016         Georgia Tech         19-9         3rd         NCAA Round of 16           2017         Georgia Tech         27-5         T-1st         NCAA Round of 16           2018         Georgia Tech         25-6         T-2nd         NCAA Semifinals           2019         Georgia Tech         13-13         8th         NCAA Round of 32           2020         Georgia Tech         15-6         5th         Canceled - Covid-19           2021         Georgia Tech         20-11         6th         NCAA Round of 16	2013	Georgia Tech	15-10	5th	NCAA Regional 2nd Round
2016         Georgia Tech         19-9         3rd         NCAA Round of 16           2017         Georgia Tech         27-5         T-1st         NCAA Round of 16           2018         Georgia Tech         25-6         T-2nd         NCAA Semifinals           2019         Georgia Tech         13-13         8th         NCAA Round of 32           2020         Georgia Tech         15-6         5th         Canceled - Covid-19           2021         Georgia Tech         20-11         6th         NCAA Round of 16	2014	Georgia Tech	14-10	6th	NCAA Regional 2nd Round
2017         Georgia Tech         27-5         T-1st         NCAA Round of 16           2018         Georgia Tech         25-6         T-2nd         NCAA Semifinals           2019         Georgia Tech         13-13         8th         NCAA Round of 32           2020         Georgia Tech         15-6         5th         Canceled - Covid-19           2021         Georgia Tech         20-11         6th         NCAA Round of 16	2015	Georgia Tech	17-10	6th	NCAA Regional 2nd Round
2018         Georgia Tech         25-6         T-2nd         NCAA Semifinals           2019         Georgia Tech         13-13         8th         NCAA Round of 32           2020         Georgia Tech         15-6         5th         Canceled - Covid-19           2021         Georgia Tech         20-11         6th         NCAA Round of 16	2016	Georgia Tech	19-9	3rd	NCAA Round of 16
2019         Georgia Tech         13-13         8th         NCAA Round of 32           2020         Georgia Tech         15-6         5th         Canceled - Covid-19           2021         Georgia Tech         20-11         6th         NCAA Round of 16	2017	Georgia Tech	27-5	T-1st	NCAA Round of 16
2020         Georgia Tech         15-6         5th         Canceled - Covid-19           2021         Georgia Tech         20-11         6th         NCAA Round of 16	2018	Georgia Tech	25-6	T-2nd	NCAA Semifinals
2021 Georgia Tech 20-11 6th NCAA Round of 16	2019	Georgia Tech	13-13	8th	NCAA Round of 32
· · · · · · · · · · · · · · · · · · ·	2020	Georgia Tech	15-6	5th	Canceled - Covid-19
2022 Georgia Tech 15-11 6th NCAA Round of 32	2021	Georgia Tech	20-11	6th	NCAA Round of 16
	2022	Georgia Tech	15-11	6th	NCAA Round of 32

 12 SEASONS
 202-114 (.639)

 Miami
 22-23 (.489)

 Georgia Tech
 180-91 (.664)

Hourigan and Kenya Jones, for several weeks on the national polls. Three Jackets collected all-ACC honors at the end of the season: Hourigan (first team), Jones (second team) and Johnnise Renaud (third team). Hourigan and Jones also earned the ACC's automatic berth into the NCAA Championships as a doubles tandem. The pair, who were tabbed ITA All-Americans, reached the NCAA quarterfinals after helping the team advance to the semifinals.

After earning their 19th consecutive NCAA Tournament berth, the Jackets defeated Eastern Kentucky and Winthrop in the NCAA Regional to reach the round of 16 where they recorded a comeback win over Pepperdine to clinch a spot in the Elite Eight. In the quarterfinals, Tech posted another comeback win over No. 14 UCLA. After trailing the Bruins, 3-1, Nami Otsuka, Hourigan and Ida Jarlskog lifted the Jackets past the Bruins, 4-3, to the semifinals. Tech fell in the NCAA Semifinals to top-seeded and No. 2 Vanderbilt, 4-2.

In 2016-17, Harmon led the Jackets to a remarkable ledger of 27-5. Tech claimed a share of the ACC regular season championship, going 13-1 in league play and remained undefeated against league opponents until the final match of the regular season. On April 29, the Jackets avenged their only ACC loss of the season at Duke, with a 4-2 win over the Blue Devils in the ACC Championship semifinals. With the win, Tech made its sixth appearance in the ACC Championship match since 1986, but dropped a heartbreaker to UNC, 4-3. Four Jackets earned ACC recognition as Rasheeda McAdoo and Jonnise Renaud were named All-ACC first team, Paige Hourigan was tabbed All-ACC second team and freshman Nami Otsuka was listed on the All-ACC third team. For the second consecutive season, Harmon was named the ACC Coach of the Year, Additionally, Harmon was tabbed the 2017 Wilson/ITA Southeast Region Coach of the Year, becoming the second coach in program history to earn the honor.

Tech continued its postseason success in 2017, making its 18th straight NCAA Tournament appearance and hosted the first- and second-rounds at the Ken Byers Tennis Complex. The Jackets upended Alabama State and Northwestern to reach the Sweet 16 for the second straight year before falling to Oklahoma State in the Round of 16 in Athens. McAdoo and Renaud both earned individual NCAA singles bids in addition to earning a doubles bid to the NCAA Championships. The Tech duo of Hourigan/Kenya Jones also received a doubles bid and advanced to the second round. At the conclusion of the season, Harmon was named the Wilson/ITA Southeast Region Coach of the Year.

In his fourth season on The Flats, Harmon led the Jackets to a 19-9 overall record and 11-3 ACC ledger. Tech reached the semifinals of the ACC tournament, falling to Miami, but rebounded, earning an at-large bid into the NCAA Tournament for the 17th consecutive season. By way of winning the Columbia, S.C. regional, Tech advanced to the round of 16 in Tulsa, Oklahoma where they fell to Ohio State. Harmon was named the ACC Coach of the Year, while Johnnise Renaud was tabbed All-ACC first team and Paige Hourigan was named All-ACC third team. Renaud and Hourigan each earned NCAA singles bids, while the pair of Kendal Woodard/Hourigan earned a doubles bid as



## **HEAD COACH RODNEY HARMON**

well

During his third season on the Flats, Harmon led his team to a 17-10 overall record and a 9-5 mark in ACC play. The Yellow Jackets made their 16th consecutive trip to the NCAA Tournament, advancing to the second round, and finished the season ranked #20 in the ITA Rankings. During the ACC Tournament, the Jackets advanced to their fifth ACC Championship Title Match before falling to Virginia. Georgia Tech finished the ACC season in sixth and both freshmen Johnnise Renaud and Paige Hourigan were named to the All-ACC Second Team.

Harmon's second season at the helm of the Yellow Jackets started off with a bang after sophomores Megan Kurey and Kendal Woodard won the USTA/ITA National Indoor Intercollegiate Championships doubles title. The duo also captured the USTA/ITA Southeast Regional Doubles title during the fall. Kurey and Woodard were ranked as the number one doubles team in the country on February 11, 2014 and received the #6 seed in the 2014 NCAA doubles championships. Woodard garnered conference honors for the second season in a row after being named to the All-ACC First Team while Kurey was named to the All-ACC Second Team.

The Yellow Jackets went 14-10 overall and 9-5 in the ACC during Harmon's second year at the helm of the Jackets. Tech closed out the 2014 regular season with an exciting 4-3 win against No. 1 Duke. The win against the top-ranked team in the country was the first of Harmon's career and fourth in the history of the Yellow Jackets. The Jackets received the six seed in the 2014 ACC Tournament and advanced to the quarter finals before falling to Virginia.

In 2014, Tech received its 15th straight berth in the NCAA Tournament. The Yellow Jackets defeated Purdue in the first round, 4-0, before falling to overall nine seed Vanderbilt, 4-2, in the second round.

Harmon had quite the successful first season on the Flats, leading his team to a 15-10 record and a 7-4 mark in the ACC. The Jackets reached its highest ranking of the season in the ITA rankings at #19 during the week of April 9th. Tech defeated nine ranked teams, including four that were ranked in the top-25. Freshman Kendal Woodard was honored on the 2013 All-ACC Women's Tennis Team while Elizabeth Kilborn, Megan Kurey and Elizabeth Kurey were all named to the All-ACC Academic team during Harmon's first year.

Harmon brings 25 years of player development to the Yellow Jackets with prior experience in both junior and college tennis. Most recently he served as the director of tennis at the Deerwood Country Club in Jacksonville, Fla.


Harmon was the men's tennis head coach at the University of Miami from 1995 until 1997 where he brought in the No. 1 recruiting class in 1996, led by No. 1 recruit Michael Russell. Harmon was the 1996 and 1997 Big East Conference Coach of the Year during his time with the Hurricanes.

Harmon left the Hurricanes to re-join the United States Tennis Association training center headquarters in Boca Raton, Fla., where he advanced to director of men's tennis. During his tenure at the USTA, Harmon served as the head coach of the U.S. men's tennis team at the 2008 Olympic Games in Beijing, China.

Before joining Miami, Harmon spent four years as the USTA national coach where he coached future pros including Todd Martin, MaliVai Washington and Alex O'Brien. During his first stint with the USTA, Harmon served as the U.S. men's tennis head coach at the 1993 World University Games in Buffalo, N.Y.

Harmon began his collegiate career at the University of Tennessee before transferring to Southern Methodist University where he graduated from with a Bachelor of Arts in Broadcast/Film in May, 1983. He was the 1980 NCAA Doubles champion at Tennessee with Mel Purcell and advanced to the semifinals of the NCAA Singles Championship. Harmon and Purcell were the 1980 ITA Doubles Team of the Year and Harmon won the SEC No. 2 singles title.

After transferring to SMU, Harmon won the 1982 and 1983 Southwest Conference No. 1 singles title. He was inducted into the ITA Collegiate Tennis Hall of Fame in 2010.





## **ASSISTANT COACH ALEXIS CASATI**



## **ALEXIS CASATI**

ASSOCIATE COACH
ILLINOIS, 2017
THIRD SEASON AT GEORGIA TECH

Alexis Casati joined the Georgia Tech women's tennis program as assistant coach in September 2020. She arrived on The Flats after a stay at SMU.

Her second season on The Flats saw Georgia Tech make its 22nd consecutive NCAA Tournament appearance, reaching the second round. Four Yellow Jackets earned at-large bids to the NCAA Doubles Championship - doubles teams Carol Lee & Kate Sharabura, and Kylie Bilchev & Ava Hrasar - all earning ITA All-American status at the end of the season. Bilchev and Hrastar earned the honor by making a run to the NCAA Tournament quarterfinals, while Lee and Sharabura finished the season ranked No. 5. All four Jackets also earned all-ACC accolades, led by first-team selection Lee.

In her first season with the Yellow Jackets, Casati helped guide Tech to its 11th appearance in the NCAA Tournament round of 16. The Jackets reached the round of 16 defeating Georgia Southern and North Florida in regional action at the Ken Byers Tennis Complex. Two Jackets were named ITA All-Americans at the end of the season in seniors Kenya Jones and Victoria Flores. Additionally, Jones was tabbed an all-ACC first team selection, while Flores picked up all-ACC second team honors. Tech finished the season with a 20-11 overall record and went 8-5 against ACC opponents, earning the No. 6-seed in the ACC Tournament. Tech defeated Virginia Tech, NC State and Miami in tournament action to secure its seventh appearance in the ACC Championship title match.

Casati spent last season at SMU as a volunteer coach where she helped the Mustangs to a 9-5 record (2-1 American) before the season was shortened due to the Covid-19 pandemic. SMU opened the season with a six-match win streak under first-year head coach Jeff Nevolo and was capped with Jackie Nylander earning Texas Region Rookie of the Year honors.

Prior to arriving at SMU, Casati served as the assistant coach at Western Michigan for two seasons. During her stint with the Broncos, Casati tutored four student-athletes to all-MAC honors, and helped guide WMU to an impressive 2018-19 season, finishing third in the MAC after recording only two conference wins in 2017-18. WMU turned in a 12-11 overall record in 2018, its best mark since 2016, and went 11-3 at home.

Casati also helped recruit WMU's 2018 fall recruiting class, the best class since 2014 and the biggest in program history. During her first season with WMU, the Broncos went 11-13 overall, including a 9-3 home record, and had two players earn all-MAC second team honors. Additionally, Denise Azcui became the second Bronco in program history to be named the ITA Division I Midwest Regional Arthur Ashe Jr. Leadership & Sportsmanship Award recipient.

A native of Deerfield, Ill., Casati was a four-year letterwinner at the University of Illinois, finishing with a career singles mark of 67-47 playing mainly at No. 1 and No. 2. She earned all-Big Ten honors her sophomore season and was also a three-time Academic All-Big Ten recipient. Casati was named team captain twice and was a three-time MVP. She finished her freshman season with a 30-10 overall singles mark, tying the Illinois freshman record for singles win in a season.

Casati graduated from Illinois in May of 2017 with a degree in journalism. She earned a master's degree in sports management from Western Michigan in 2019.



## **MARYANN AARON**

### VOLUNTEER ASSISTANT COACH ECKERD COLLEGE, 2019 FIRST SEASON AT GEORGIA TECH

MaryAnn Aaron joined the Georgia Tech women's tennis team as a volunteer assistant coach in September 2022. Aaron arrived on The Flats after serving as an assistant coach at Georgia Gwinnett College last year.

Aaron helped oversee both the men's and women's tennis programs at GGC during the 2021 and 2022 seasons. During her time on the coaching staff, the Grizzlies won four NAIA national titles and three individual NAIA national titles.

As a member of the coaching staff, Aaron assisted the head coach in all aspects of practice planning and match preparation. The men's program extended its win streak to 157 consecutive matches, holding the longest collegiate winning streak, while the women's team hit a program milestone of 50 straight match victories.

Aaron arrived at GGC after serving as a graduate assistant at King's College (PA) during the 2019-20 seasons. During her stay, she assisted in recruiting, match scheduling and practice planning. She also helped tutor the women's MAC conference singles champion and men's MAC conference singles runner-up in fall 2019.

A four-year letterwinner in women's tennis at Eckerd College (Fla.) from 2015-19, Aaron was a team captain her final two seasons. She was also a NCAA Sunshine State Conference Scholar-Athlete of the Year nominee in 2019.

Aaron graduated from Eckerd College with a bachelor's of art in communication and a minor in marketing in 2019. She earned a master's of science in healthcare administration from King's College in 2020.

## G\_

## ADMINISTRATION



J BATT
DIRECTOR OF ATHLETICS
NORTH CAROLINA, 2003

Georgia Tech named J Batt director of athletics on Oct. 14, 2022. Batt comes to The Flats after departing the role of executive deputy director of athletics, chief operating officer, and chief revenue officer at the University of Alabama. He officially joined Georgia Tech on Oct. 24, 2022.

"We're excited to welcome J to Georgia Tech. His leadership experience at one of the most competitive programs in the nation and his extraordinary track record in fundraising and revenue generation will bring great value to Georgia Tech," said Georgia Tech President Ángel Cabrera. "As a former ACC student-athlete, J has a keen appreciation for what it takes for students to compete at the highest level while pursuing a degree at a top academic institution. He values and shares our culture of excellence and integrity and our commitment to student well-being and success. I look forward to working with him to secure and invest the resources necessary for a successful athletics program."

As athletic director at Georgia Tech, Batt will report directly to Cabrera and serve as a member of his cabinet. He will be responsible for planning, developing, administering, and advancing Georgia Tech's intercollegiate athletic programs, with a focus on building an environment that inspires and empowers student-athletes to be champions in academics, competition, and life.

"My family and I truly appreciate President Cabrera and his team for this opportunity, and we are incredibly excited to join the Georgia Tech family," said Batt. "I look forward to working with our student-athletes, coaches, staff, supporters, and fans to reach new heights, on and off the field, and to build on the rich tradition and history of this storied athletics department. We can't wait to become a part of the Atlanta community. Go Jackets!"

Batt was named the top candidate by Cabrera following a national search led by Parker Executive Search. The selection process included interviews with a committee comprised of a coach, senior athletics administrator, student-athlete, student-athlete alum, and faculty member who recommended a set of finalists for consideration by the president. The board of trustees of the Georgia Tech Athletic Association voted unanimously to approve Cabrera's proposal to appoint Batt.

According to Nick Saban, University of Alabama's head football coach, "Since arriving at Alabama, J has positively affected our program through the success of the Crimson Standard Initiative while being a trusted advisor to our athletic director, Greg Byrne, and an essential part of our administrative team. We set a vision for the future of Alabama Athletics and Alabama football through the Crimson Standard and J as well as his team delivered with impressive results."

University of Alabama President Stuart R. Bell added, "Georgia Tech has made an outstanding hire in J Batt. He is a rising leader within intercollegiate athletics and has made a great impact during his time at the University of Alabama. He is a proven administrator and fundraiser and will be a great ambassador for the Institute and the community."

Batt joined the University of Alabama Athletics team as senior associate athletic director in 2017. He was responsible for guiding revenue generating, including charitable giving, ticketing, Tide Pride, and other revenue sources. He was promoted to COO and senior deputy athletic director in 2021 and to executive deputy director, COO, and chief revenue officer in 2022. Batt oversaw the successful development, implementation, and launch of the Crimson Standard, Alabama Athletics' 10-year, \$600 million capital initiative. He also provided day-to-day leadership of the department as a member of the Athletics executive team and served as the sport administrator for men's basketball.

"J has been such a strong leader as part of our executive team at Alabama. He has incredible vision and has done an outstanding job overseeing many areas of the department, beginning with development when he arrived in 2017," said Byrne. "He has done a masterful job with the operations of the department. J has been involved in all of our major decisions and has provided constructive insight and feedback to make us better. His experience working directly with our student-athletes, our coaches and Athletics staff, university leadership, and fan base has prepared him well for this moment. We are thrilled for J, his wife, Leah, and boys, Fitz and Graham. Georgia Tech made a home-run hire with J."

Nate Oats, Alabama's head basketball coach, said, "I am extremely happy for J, Leah, and their boys for this opportunity. His work ethic, character, wisdom, and vision for the University of Alabama have been great assets to our men's basketball program, and we are thankful for everything he has done to help our team and staff. I think he is a perfect fit at Georgia Tech, and I'm excited to see what the future holds under his leadership."

Previously, Batt was senior associate athletic director at East Carolina University and executive director of the Pirate Club, a position he held from 2013 to 2017. As a member of the ECU athletics executive leadership team, Batt oversaw a development operation that increased total fundraising in 2016 by more than 60% over ECU's previous best year. He also served as an associate AD and executive director of the Terrapin Club for the University of Maryland from 2011 to 2013. He joined the Terrapin Club staff in 2009 and served as executive director beginning in September 2011. Before his tenure at Maryland, Batt worked in athletics fundraising at James Madison University, the College of William & Mary, and his alma mater, the University of North Carolina at Chapel Hill.

A member of the Tar Heels' 2001 NCAA champion men's soccer team, Batt graduated from UNC with a bachelor's degree in journalism and mass communications and a master's degree in sports administration.



## **ADMINISTRATION**



ÁNGEL CABRERA
INSTITUTE PRESIDENT

B.S./M.S., UNIVERSIDAD POLITÉCNICA DE MADRID M.S./PH.D., GEORGIA TECH

Ángel Cabrera is the 12th president of the Georgia Institute of Technology, a leading public research university that serves more than 44,000 students through top-ranked graduate and undergraduate programs in engineering, computing, science, business, design, and liberal arts.

As president during the Covid-19 pandemic, Cabrera led the Institute through one of the most critical times in its history to break records in student applications, enrollment, graduation rates, and research awards. A member of the Association of American Universities, Georgia Tech is one of the fastest-growing and most research-intensive universities in the United States, is the nation's No. 1 university for research and development funding among those without a medical school, and ranks among the top 20 overall.

Under Cabrera's leadership, the Institute launched Transforming Tomorrow: The Campaign for Georgia Tech in June 2022. A five-year, comprehensive campaign designed to bring Georgia Tech's new strategic plan to fruition, Transforming Tomorrow will seek to raise more than \$2 billion in an effort to bring unprecedented advancements to the Institute that will together have the power to shape the future. The strategic plan, which launched in November 2020 after an inclusive process involving thousands of community members, is grounded in a new mission statement to "develop leaders who advance technology and improve the human condition."

Cabrera came to Georgia Tech on Sept. 1, 2019, after serving for seven years as president of George Mason University (GMU) in Virginia. During his presidency, GMU doubled its research expenditures, joined the top tier of research universities in the Carnegie Classification, opened a campus in South Korea, and led the Commonwealth of Viriginia in enrollment growth. Before leading GMU, Cabrera was president of the Thunderbird School of Global Management, now part of Arizona State University, and dean of IE Business School in Madrid.

Cabrera serves on the boards of the National Geographic Society, Harvard College Visiting Committee, Atlanta Committee for Progress, Metro Atlanta Chamber, and Bankinter Innovation Foundation in Spain. He has served on the board of the Federal Reserve Bank of Richmond, the advisory boards of Georgia Tech and Instituto Tecnológico de Monterrey, and the boards of three publicly traded companies. He was named a "Young Global Leader" by the World Economic Forum, a "Henry Crown Fellow" by the Aspen Institute, and a "Great Immigrant" by the Carnegie Corporation of New York, and has received honorary degrees from Miami Dade College and Universidad Politécnica de Madrid.

Cabrera holds an M.S. and Ph.D. in cognitive psychology from Georgia Tech, which he attended as a Fulbright Scholar, and a B.S. and M.S. in computer and electrical engineering from Universidad Politécnica de Madrid. He is the first native of Spain to lead an American university and the second Georgia Tech alumnus to lead the Institute.

Cabrera met his wife, Beth, while both were graduate students at Georgia Tech. A former management professor at Carlos III University in Madrid and Arizona State University, Beth Fraser Cabrera currently delivers leadership development programs for business executives. Their son, Alex, is also a Georgia Tech graduate and is now a Ph.D. student at Carnegie Mellon University. Their daughter, Emilia, is a graduate of Harvard University.



# DR. JENNA JORDAN FACULTY ATHLETICS REPRESENTATIVE

B.A., MILLS COLLEGE M.A., STANFORD PH.D., CHICAGO

President Ángel Cabrera named Jenna Jordan, associate professor and associate chair in the Sam Nunn School of International Affairs, as faculty athletics representative (FAR) to the Georgia Tech Athletic Association (GTAA) in May 2022.

The FAR serves as the liaison between the Institute and the Athletic Association on issues regarding rules compliance activities, new developments at the NCAA, and activities related to Atlantic Coast Conference (ACC) membership. This is a part-time administrative position appointed for a term of three years. Jordan will replace Mechanical Engineering Professor Baratunde Cola, who is taking a leave of absence from faculty and university responsibilities to lead Carbice, the Georgia Tech spin-off company he founded, through its next phase of growth.

"Professor Jordan is not just an accomplished scholar but an exemplary educator who cares deeply about the growth and well-being of our students," said Cabrera. "She has made a difference these past years as a faculty guide with the Stamps President's Scholars, and I have no doubt she will have a similar impact in supporting the academic experience of our student-athletes and serving as an effective liaison between our faculty and our athletic program."

Jordan has been a Georgia Tech faculty member since 2012. Her research focuses on terrorism and political violence, international security, cybersecurity, wargaming, organizational theory, and statecraft. Her work has been published by Stanford University Press and in International Security, Security Studies, Conflict Management and Peace Science, the Journal of Cybersecurity, and International Trends as well as The New York Times, The Atlantic, the Chicago Tribune, Foreign Policy, and The Washington Quarterly. She holds a Ph.D. in political science from the University of Chicago, an M.A. in political science from Stanford University, and a B.A. in international relations from Mills College.

"Serving as faculty athletics representative is a unique opportunity to address the challenges facing student-athletes, and I am excited to be able to help guide their experience at Georgia Tech," she said. "I recognize the importance of building bridges across the Institute, and I hope to create new opportunities to facilitate meaningful student-athlete interaction, continuing the efforts of my FAR predecessors who fiercely advocated for and mentored our student-athletes. And I will continue to foster a culture of mentorship and support among the faculty and our student-athletes."

Jordan's three-year term as FAR began July 1, 2022.



## **2007 NATIONAL CHAMPIONS**

### **GEORGIA TECH WINS NCAA WOMEN'S TENNIS TITLE**

Jackets Defeat UCLA 4-2 in Championship Match

**Athens, Ga. --** Kristi Miller, Amanda McDowell and Christy Striplin won singles matches and then senior Alison Silverio provided the clinching victory at No. 2 singles to give Georgia Tech a 4-2 victory over UCLA in the NCAA championship match Tuesday at Henry Feild Stadium. The championship is the first NCAA title in any sport for Georgia Tech, which has also won four national championships in football via wire service polls.

"I just couldn't be happier," said Tech head coach Bryan Shelton, whose team won its 21st straight match to finish the season at 29-4. "We fought our tails off. For Ali (Silverio) to come through in the clutch one more time for us in the final match of her career is just unbelievable."

Tech fell behind by losing the doubles point and then trailed 2-1 before Miller and Striplin put the Jackets back on top 3-2 with Silverio just beginning her third set. Tech trailed in the remaining match on court six when Silverio finished off 40th-ranked Tracy Lin with a dominating 6-1 win in the third. Silverio had won the first 7-5 but dropped the second, also 7-5. Silverio, who also clinched the Jackets' quarterfinal win over Fresno State, was named the Most Valuable Player of the NCAA Tournament.


McDowell earned Tech's first singles win with a 6-1, 6-0 blitzing of Ashley Joelson at No. 4 singles. The freshman from Atlanta won her 10th straight match and her team-leading 39th of the season. She was undefeated in the NCAA matches to earn a spot on the all-tournament team.

One day after clinching Tech's semifinal win over California, Striplin again provided a key victory as she rallied for a three-set win over Alex McGoodwin at No. 5 singles. After losing the first set, Striplin won 12 of the final 14 games for a 4-6, 6-1, 6-2 victory and was also named to the all-tournament team.

Miller, ranked sixth in the nation, defeated No. 15 Riza Zalameda at No. 1 singles, 6-3, 7-6.

UCLA dominated in doubles winning 8-3 at both No. 1 and No. 2, although the Jackets led on court three when doubles ended. Zalameda and Yasmin Schnack defeated Tech's third-raked duo of Miller and Whitney McCray, and Joelson and Goodwin downed Silverio and Amanda Craddock.

The Bruins earned a singles win from Schnack, who defeated Craddock at No. 3, and Lumpkin was leading for UCLA at No. 6.



NCAA Championship Match, Henry Feild Stadium, Athens, Ga.

### SINGLES

- 1. (6) Kristi Miller (GT) d. (15) Riza Zalameda (UCLA), 6-3, 7-6 (3)
- 2. (93) Alison Silverio (GT) d. (40) Tracy Lin (UCLA), 7-5, 5-7, 6-1
- 3. (56) Yasmin Schnack (UCLA) d. (71) Amanda Craddock (GT), 6-3, 6-1
- 4. (94) Amanda McDowell (GT) d. (107) Ashley Joelson (UCLA), 6-1, 6-0
- 5. (62) Christy Striplin (GT) d. Alex McGoodwin (UCLA), 4-6, 6-1, 6-2, DNF 6. Elizabeth Lumpkin (UCLA) led (108) Tarryn Rudman (GT), 2-6, 6-3, 5-2
- Order of Finish: 4, 3, 1, 5, 2 Clinching Match: No. 2 singles

### DOLIBLES

- 1. (19) Riza Zalameda/Yasmin Schnack (UCLA) d. (3) Kristi Miller/Whitney McCray (GT), 8-3 2. (53) Ashley Joelson/Alex Goodwin (UCLA) d. (26) Alison Silverio/Amanda Craddock (GT),
- 2. (53) Ashley Joelson/Alex Goodwin (OCLA) d. (26) Alison Silveno/Amanda Craddock (GT), 8-3 3. Tarryn Rudman/Kirsten Flower (GT) led (41) Elizabeth Lumpkin/Stephaine Wetmore (UCLA),

6-2, DNF Order of Finish: 2.1

Records: Georgia Tech 29-4, UCLA 21-8







## **ACC CHAMPIONSHIPS**

### 2005 ACC CHAMPIONS



CARY, N.C. - Tournament MVP Alison Silverio came back after dropping her first set to win at No. 4 singles and lift sixth-ranked Georgia Tech to a 4-3 victory over No. 12 Miami in the finals of the ACC Championship.

It marks the first ACC Championship in Georgia Tech tennis history.

"I think it's so hard to win an ACC title and it's hard enough to get into the finals, much less complete the task by winning the tournament," said head coach Bryan Shelton. "In 1988, we [the men's team] came so close, just one match away from winning. Kenny [Thorne, head coach for Georgia Tech men's tennis] and I were out there in the end and couldn't quite get it done, so it has been a long time coming to have this opportunity again. It doesn't feel much different, being a coach or player, as it is just as satisfying to win now as a coach. The girls on the court are the ones that got it done though, they deserve all of the credit."

In the tournament, the Yellow Jackets went 11-4 in singles matches, including a perfect 3-0 mark by Silverio. She also teamed with Kristi Miller to clinch the doubles point against the Hurricanes earlier in the day.

The Yellow Jackets carried a 1-0 lead into singles play by earning wins at the No. 1 and 3 doubles positions. After the Hurricane duo of Megan Bradley and Staci Stevens defeated Lyndsay Shosho and Dasha Potapova, 8-5, at the No. 2 slot, the Yellow Jacket duo of Whitney McCray and Kelly Anderson downed Patricia Starzyk and Caren Seenauth, 8-5 at No. 3, setting up the top doubles slot for the clinching point.

No. 18 Miller and Silverio then stopped a comeback by Audrey Banada and Melissa Applebaum to clinch the doubles point for the Yellow Jackets with a 9-7 score at the No. 1 position.

Banada tied the match at 1-1 when she defeated Shosho, 6-1, 6-1, at the No. 5 singles position, and Miami took a 2-1 lead in the match when No. 99 Emily Mowery downed Tech's Kacie Anson, 6-2, 6-0, at the No. 6 position.

After Miami went up 3-1 with a 6-3, 6-4 win by the nation's top-ranked Bradley at No. 1 singles, the Yellow Jackets battled back with wins at the Nos. 2 and 3 positions.

At No. 2, Potapova battled the Hurricane's Stevens, winning 6-2, 7-5, and the Jackets' Anderson came back after winning a tiebreaker in the first set to defeat Applebaum, 7-6 (6), 6-1.

Silverio then came back to win her second set 6-4 after dropping the first by a 5-7 mark and then breezed through the final set, 6-2 against Starzyk, to give the Yellow Jackets their first ACC Championship.

Match Results • #6 Georgia Tech 4, #12 Miami 3 April 24, 2005 at Cary, NC • Order of finish: Doubles (2,3,1); Singles (5,6,1,2,3,4)

### Singles competition:

1. #1 Megan Bradley (UM) def. #19 Kristi Miller (GT) 6-3, 6-4

2. Dasha Potapova (GT) def. Staci Stevens (UM) 6-2, 7-5

3. Kelly Anderson (GT) def. Melissa Applebaum (UM) 7-6 (8-6), 6-1

4. Alison Silverio (GT) def. Patricia Starzyk (UM) 5-7, 6-4, 6-2

5. Audrey Banada (UM) def. Lyndsay Shosho (GT) 6-1, 6-1

6. #99 Emily Mowery (UM) def. Kacie Anson (GT) 6-2, 6-0

### Doubles competition:

1. #18 Miller/ Silverio (GT) def. #48 Banada/ Applebaum (UM) 9-7

2. Bradley/ Stevens (UM) def. Potapova/ Shosho (GT) 8-2

3. Whitney McCray/ Anderson (GT) def. Starzyk/Caren Seenauth (UM) 8-5

### Match Notes:

Miami 20-4; National ranking #12 Georgia Tech 19-3; National ranking #6

### **2006 ACC CHAMPIONS**



CARY, N.C. - With singles wins by Kelly Anderson, Kristi Miller and Christy Striplin, the 10th-ranked Georgia Tech women's tennis team captured its second ACC Championship in as many years with a 4-1 victory over No. 9 Miami Sunday afternoon at the Cary Tennis Center in Cary, NC.

With the win, the Yellow Jackets tied their previous season-high with their 21st win, moving to 21-5 on the season, while Miami dropped to 19-6.

"Our goal from the first day of practice in the fall was to come back and win the ACC Championship," said Georgia Tech head coach Bryan Shelton. "The girls have kept that goal in front of them all year, and for them to come out and keep that against a great Miami team is just a credit to the heart and discipline that they show every day."

Tech improved to 5-3 against the Hurricanes, and are a perfect 5-0 against Miami since Shelton began coaching on the Flats in 2000. After earning the first ACC Tennis Championship in school history a year ago, the Jackets are now back-to-back champions for the first time in history.

The Jackets took a 1-0 lead in the match with quick victories at the Nos. 2 and 3 doubles slots. The Tech duo of Kacie Anson and Alison Silverio dropped Caren Seenauth and Patricia Starzyk, 8-3, on court three before Anderson and Whitney McCray captured the deciding point with an 8-4 victory over Monika Dancevic and Audrey Banada at the No. 2 position.

"I think that our team stepped up in so many spots today," said Shelton. "It started with our best doubles effort of the year, and it culminated with players stepping up in singles."

Anderson, ranked No. 111 in singles, gave the Jackets a 2-0 edge with a 6-0, 6-3 victory over Starzyk on court five before No. 83 Melissa Applebaum pulled the 'Canes within one point with a 6-2, 6-4 win over No. 60 Lyndsay Shosho at No. 2 singles

ACC Tournament MVP Kristi Miller, the top-ranked singles player in the nation, then pushed the score to 3-0 with a hard-fought 6-4, 6-3 victory over the nation's No. 2 singles player, ACC Player of the Year Audra Cohen, before Striplin clinched the championship for the Jackets with a 6-1, 7-5 win against Seenauth at the No. 6 slot in the lineup.

"Up and down the lineup, I saw quality tennis all day long," added Shelton, "and at the end of the day, we were holding the trophy. I'm just really proud of this group of players."

Match Results • #10 Georgia Tech 4, #9 Miami 1 April 23, 2006 at Cary, NC • Order of finish: Doubles (3,2); Singles (5,2,1,6)

### Singles competition

1. #1 Kristi Miller (GT) def. #2 Audra Cohen (UM) 6-4, 6-3

2. #83 Melissa Applebaum (UM) def. #60 Lyndsay Shosho (GT) 6-2, 6-4

3. #71 Alison Silverio (GT) vs. Monika Dancevic (UM) 4-6, 6-4, 2-0, unfinished

4. #107 Tarryn Rudman (GT) vs. Audrey Banada (UM) 6-3, 6-6 (3-0), unfinished

5. #111 Kelly Anderson (GT) def. Patricia Starzyk (UM) 6-0, 6-3

6. Christy Striplin (GT) def. Caren Seenauth (UM) 6-1, 7-5

### Doubles competition

1. #9 Miller/ Shosho (GT) vs. #3 Applebaum/ Cohen (UM) 4-5, unfinished

2. Anderson/Whitney McCray (GT) def. Dancevic/ Banada (UM) 8-4

3. Kacie Anson/ Silverio (GT) def. Seenauth/ Starzyk (UM) 8-3

### Match Notes:

Miami 19-6; National ranking #9 Georgia Tech 21-5; National ranking #10

## G<sub>r</sub>

## **ACC CHAMPIONSHIPS**

### **2007 ACC CHAMPIONS**



CARY, N.C. - Christy Striplin won 12 of her last 13 games en route to a 2-6, 6-0, 6-1 victory at No. 5 singles to clinch match point as the fifth-ranked Georgia Tech Yellow Jackets (23-4) captured their third-straight ACC Women's Tennis Championship with a 4-1 win over No. 11 Miami in the title match Sunday afternoon at the Cary Tennis Complex.

"It never gets old," said an elated Bryan Shelton, head coach of the three-time ACC Champion women's tennis

For the third-straight day, the Yellow Jackets were led by freshman Amanda Craddock, who ended the tournament with a 3-0 record in singles and a 2-0 mark in doubles to earn MVP honors. Craddock posted a 6-3, 6-2 win over Miami's 50th-ranked Audrey Banada to tie the match at 1-1 after the Hurricanes won the doubles point to start the day.

"A.C. is well deserving (of MVP honors) after her play this weekend," said Shelton. "Not only did she win, but she won convincingly in all of her matches. She was the catalyst for this team all weekend, and the honor is just a tribute to what she's done all season. She has gotten better and better as the season has gone on."

Freshman Amanda McDowell gave the Yellow Jackets a 2-1 lead with a 6-1, 6-1 victory over Romy Farah at the No. 4 singles spot before Tech's eighth-ranked Kristi Miller stunned top-ranked Audra Cohen, 7-5, 6-2, at the top singles spot to push the score to 3-1. It was the second time in as many ACC Championship matches that Miller has bested Cohen.

"Kristi's win was huge," said Shelton. "Last year she got over the hump, beating Audra at ACC's, and she made shockwaves throughout the rankings. I think the same happened again today. She fell behind early (to Cohen), but got gritty and stuck in there. Once (Miller) got on top, she didn't relinquish the lead. I'm so proud of her effort, especially after losing doubles. She came back strong to lead this team to victory."

Miami began singles play with a 1-0 lead after winning at the Nos. 1 and 3 doubles positions. Banada and Gina Sabatino stopped the Yellow Jacket tandem of Tarryn Rudman and Kirsten Flower, 8-3, at the third doubles spot before Tech's 51st-ranked duo of Alison Silverio and Craddock handed Caren Seenauth and Farah an 8-6 loss at the second doubles position, setting up the top doubles line as the deciding match.

Miami's 33rd-ranked Cohen and Laura Vallverdu then outlasted Miller and Whitney McCray, the nation's thirdranked doubles team, 8-6, to give the Hurricanes the first point of the match.

Match Results • #5 Georgia Tech 4, #11 Miami 1 April 22, 2007 at Cary, NC • Order of finish: Doubles (3,2,1); Singles (3,4,1,5)

### Singles competition

- 1. #8 Kristi Miller (GT) def. #1 Audra Cohen (UM) 7-5, 6-2
- 2. #87 Alison Silverio (GT) vs. #20 Laura Vallverdu (UM) 6-1, 3-6, 5-4, unfinished
- 3. #74 Amanda Craddock (GT) def. #50 Audrey Banada (UM) 6-3, 6-2
- 4. Amanda McDowell (GT) def. Romy Farah (UM) 6-1, 6-1
- 5. #54 Christy Striplin (GT) def. Caren Seenauth (UM) 2-6, 6-0, 6-1
- 6. Tarryn Rudman (GT) vs. Gina Sabatino (UM) 3-6, 5-3, unfinished

### Doubles competition

- 1. #33 Cohen/ Vallverdu (UM) def. #3 Miller/Whitney McCray (GT) 8-6
- 2. #51 Amanda Craddock/Alison Silverio (GT) def. Farah/ Seenauth (UM) 8-6
- 3. Banada/ Sabatino (UM) def. Kirsten Flower/ Rudman (GT) 8-3

### Match Notes:

Miami 19-6; National ranking #11 Georgia Tech 23-4; National ranking #5

### **2010 ACC CHAMPIONS**



**CARY, N.C.** - Sophomore Irina Falconi pulled off a dramatic three-set victory to clinch seventh-seeded Georgia Tech team's 4-3 win over top-seeded and No. 1 ranked North Carolina in the finals of the 2010 ACC Tournament at the Carv Tennis Center.

The Yellow Jackets captured their fourth ACC Tournament title under head Bryan Shelton and first since 2007. 
"What an incredible weekend," Shelton said. "It is certainly one of the biggest highlights in our program's history. 
It was a really special weekend to be able to see our players believe and execute the game plans. We fought through a lot of adversity this weekend physically but just remained so mentally tough."

Falconi, the tournament MVP, split the first two sets with No. 22 Sanaz Marand before winning the match in the third set. 6-1, 3-6, 6-4.

"That was one of the gutsiest performances that I have seen," said Shelton about Falconi. "For her to be able to steady herself and get to the net on two of the biggest points of the match to clinch it for us was incredible for us."

The Yellow Jackets opened the day by taking two of three doubles matches to open up an early 1-0 lead over the Tar Heels. After Elizabeth Kilborn and Viet Ha Ngo fell on court three, the Jackets tandem of Hillary Davis and Lynn Blau picked up their teammates with an 8-6 victory over Sophie Grabinski and Jelena Durisic. With the point on the line, Tech's No. 1 duo of Falconi and Sasha Krupina came through with an 8-5 win over Marand and Katrina Tsang.

North Carolina pulled even with the Jackets when Jelena Durisic upended Krupina, 6-3, 6-2, at No. 3 singles. The Tar Heels Shinann Featherston followed with a 6-0, 6-2 win over Davis at the sixth position in the lineup to open a 2-1 advantage on Tech.

Kilborn evened the score at 2-2 with a 6-2, 7-5 victory over Grabinski on court five but the Tar Heels would answer right back when No. 51 Tsang finished off Ngo, 6-2, 6-4 at No. 2 singles.

Down 3-2, the Jackets Lynn Blau came from behind to win a huge 1-6, 6-3, 6-3 win over Gina Suarez-Malaguti on court four.

The match came down to Falconi, the nation's top-ranked player, and she did not disappoint. Falconi captured her school-record 26th dual-match victory of the season and has now won 20 straight matches to lead Tech to the title.

"We could not have done this without everyone on the team contributing," Shelton said. "This was truly a team effort this weekend. We got a lift from everyone on the team and it led us to this win."

Match Results • #20 Georgia Tech 4, #1 North Carolina 3 April 25, 2010 at Cary, NC • Order of finish: Doubles (3,2,1); Singles (3,6,5,2,4,1)

### Singles competition:

- 1. #1 Irina Falconi (GT) def. #22 Sanaz Marand (UNC) 6-1, 3-6, 6-4
- 2. #51 Katrina Tsang (UNC) def. Viet Ha Ngo (GT) 6-2, 6-4
- 3. Jelena Durisic (UNC) def. Sasha Krupina (GT) 6-3, 6-2
- 4. Lynn Blau (GT) def. Gina Suarez-Malaguti (UNC) 1-6, 6-3, 6-3
- 5. Elizabeth Kilborn (GT) def. Sophie Grabinski (UNC) 6-2, 7-5
- 6. Shinann Featherston (UNC) def. Hillary Davis (GT) 6-0, 6-2

### Doubles competition:

- 1. #21 Irina Falconi/Sasha Krupina (GT) def. Sanaz Marand/Katrina Tsang (UNC) 8-5
- 2. Lynn Blau/Hillary Davis (GT) def. Sophie Grabinski/Jelena Durisic (UNC) 8-6
- 3. Jocelyn Ffriend/Shinann Featherston (UNC) def. Elizabeth Kilbom/Viet Ha Ngo (GT) 8-2

### Match Notes:

Georgia Tech 18-9, 5-5 ACC; National ranking #20 North Carolina 26-4, 11-0 ACC; National ranking #1



## **ABRAHAM BALDWIN**

SERIES TIED 1-1				
DATE	H/A	RESULT	SCORE	
1982		W	5-4	
1983		L	3-6	

**SERIES** 

Home: --, Away:--, Neutral:--

AGNES SCOTT
-------------

GEORGIA TECH LEADS 1-1				
DATE	H/A	RESULT	SCORE	
1979		W	6-3	
1980		W	8-1	
1981		W	9-0	
1982		W	5-4	
10/19/83	h	W	9-0	
5/2/84	а	W	9-0	
10/16/84	h	W	9-0	

**SERIES** 

Home: 2-0, Away:1-0, Neutral:--

## ALABAMA

ALABAMA	LEADS	8-7	
DATE	H/A	RESULT	SCORE
2/26/84	а	L	0-9
11/17/84	h	W	5-4
11/8/86	h	L	2-7
2/6/87	а	L	1-6
2/20/88	а	L	0-9
4/29/89	h	W	5-4
2/18/90	а	L	1-5
2/10/96	а	L	2-7
2/2/97	h	L	(#21) 0-7
2/14/98	а	W	(#62) 8-1
2/13/99	h	L	(#65) 4-5
5/14/04	n	W	(#28) 4-0
2/16/05	h	W	(#37) 4-3
2/18/06	а	W	(#55) 5-2
5/12/12	а	W	(#8) 4-3

Home: 3-3, Away: 3-5, Neutral: 1-0

## **ALABAMA STATE**

<b>GT LEADS</b>	S 1-0		
DATE	H/A	RESULT	SCORE
5/13/17	h	W	4-0

**SERIES** 

Home: 1-0, Away: 0-0, Neutral: 0-0

## **ALCORN STATE**

GT LEADS 1-0			
DATE	H/A	RESULT	SCORE
5/9/08	h	W	4-0
CEDIEC			

SERIES

Home: 1-0, Away: 0-0 Neutral: 0-0

## APPALACHIAN ST.

GT LEADS	S 2-0		
DATE	H/A	RESULT	SCORE
3/9/85	h	W	9-0
1/30/10	h	W	(#29) 4-2

**SERIES** 

Home: 2-0, Away: 0-0, Neutral: 0-0

## **ARIZONA STATE**

GT LEADS	S 2-0		
DATE	H/A	RESULT	SCORE
2/1/09	h	W	(#21) 4-2
5/15/11	h	W	(#17) 4-1

**SERIES** 

Home: 2-0, Away: 0-0, Neutral: 0-0

## ARMSTRONG STATE

GT LEADS 5-1				
DATE	H/A	RESULT	SCORE	
1980		W	8-1	
1981		W	8-1	
1981		W	9-0	
1982		L	4-5	
1983		W	6-3	
5/5/84	h	W	9-0	

**SERIES** 

Home: 1-0, Away: --, Neutral:--

## AUBURN

	4111		
GT LEADS			
DATE	H/A	RESULT	SCORE
2/18/84	а	L	0-9
10/31/84	h	L	3-6
10/16/85	а	W	5-4
2/20/87	h	L	0-6
2/24/88	h	L	2-7
2/16/89	h	L	3-6
2/11/90	h	W	6-3
3/6/91	а	L	3-6
3/29/92	h	L	1-8
1/31/93	а	L	0-9
2/11/94	h	L	0-9
3/5/00	h	W	(#47) 6-3
2/16/01	а	W	(#68) 5-2
2/24/02	h	W	(#62) 6-1
2/2/03	а	W	(#32) 5-2
2/19/04	h	W	(#75) 5-2
2/19/06	а	W	7-0
2/17/07	h	W	(#68) 7-0
1/23/08	а	W	(#27) 7-0
1/28/09	h	W	(#27) 5-2
1/24/10	а	W	(#35) 7-0
2/13/11	h	W	(#61) 7-0
3/14/12	а	W	(#62) 5-2
2/12/17	n	L	(#14) 2-4
1/27/19	h	L	3-4
1/31/21	h	W	5-2
2/4/22	а	L	(#14) 5-2
5/7/22	а	L	(#14) 4-3

**SERIES** 

Home: 8-7 Away: 7-5, Neutral: 0-1

## **AUGUSTA**

ModolM				
GT LEAD	S 2-0			
DATE	H/A	RESULT	SCORE	
1979		W	5-4	
1982		W	8-1	

**SERIES** 

Home: --, Away: --, Neutral: --

## **AUGUSTANA**

AUGUST/	ANA LEA	DS 1-0	
DATE	H/A	RESULT	SCORE
1983		L	3-6

**SERIES** 

Home: --, Away: --, Neutral: --

### **AUSTIN PEAY**

GT LEADS 1-0				
DATE	H/A	RESULT	SCORE	
5/14/10	Н	W	4-0	

Home: --, Away: --, Neutral: --

## **BAYLOR**

<b>SERIES T</b>	<b>ED 3-3</b>	}	
DATE	H/A	RESULT	SCORE
10/14/83	h	W	6-3
3/13/87	h	L	4-5
3/8/88	h	W	9-0
1/29/05	h	W	(#41) 5-2
3/23/06	а	L	(#11) 1-6
3/1/09	h	L	(#7) 2-5

**SERIES** 

Home: 3-2, Away: 0-1, Neutral:0-0

### **BERRY**

GT LEAD			
DATE	H/A	RESULT	SCORE
1978		L	3-6
1978		L	4-5
1980		W	5-1
1981		W	9-0
1982		W	5-4
1983		W	7-2
3/31/84	h	W	6-0
4/26/84	h	W	9-0
3/8/86	n	W	6-0

**SERIES** 

Home: 2-0, Away: 0-0, Neutral:1-0

### **BIRMINGHAM SOUTHERN**

<b>BIRMINGHAM SOUTHERN LEADS 2-0</b>				
DATE	H/A	RESULT	SCORE	
1981		L	2-7	
1982		L	1-8	

**SERIES** 

Home: --, Away: -- Neutral:--

## **BOSTON COLLEGE**

GT LEADS	17-2		
DATE	H/A	RESULT	SCORE
2/24/91	h	L	4-5
3/26/06	h	W	(#61) 7-0
3/11/07	а	W	7-0
4/12/08	h	W	7-0
4/4/09	h	W	6-1
4/1/10	а	W	6-1
4/3/11	h	W	(#39) 7-0
3/24/12	а	W	(#62) 5-2
3/30/13	h	W	4-3
3/14/14	а	L	(#45) 3-4
4/10/15	h	W	(#49) 7-0
3/6/16	а	W	6-1
4/14/17	h	W	5-2
4/15/18	а	W	6-1
3/24/19	h	W	5-2
2/23/20	а	W	6-1
4/18/21	h	W	7-0
3/6/22	а	W	6-1
4/21/22	n	W	4-0

**SERIES** 

Home: 9-1, Away: 7-1, Neutral: 1-0

### **BRENAU** RESULT **SCORE** DATE 3-6 3-6 1981 W 8-1 1982 8-1 1982 6-3

W

W

W

2-7

7-2

9-0

8-1

9-0

2/2/90 **SERIES** 

1983

3/6/84

4/4/85

10/13/83

10/25/84

Home: 3-0, Away: 2-0, Neutral: 0-0

h

а

h

h

## **CALIFORNIA**

CAL LEAD	)S 6-1		
DATE	H/A	RESULT	SCORE
5/21/07	n	W	(#10) 4-2
2/14/09	n	L	(#2) 2-5
5/15/09	n	L	(#9) 0-5
2/12/10	n	L	(#3) 2-5
2/19/11	n	L	(#5) 1-4
5/17/12	n	L	(#9) 0-4
2/10/17	n	L	(#8) 0-4

**SERIES** 

Home: 0-0 Away: 0-0, Neutral: 1-6

## CAL POLY

GT LEAD			
DATE	H/A	RESULT	SCORE
5/9/03	n	W	(#54) 4-0

**SERIES** 

Home: 0-0 Away: 0-0, Neutral: 1-0

## **UC SANTA BARBARA**

**UC SANTA BARBARA LEADS 1-0** H/A RESULT 3/25/91 4-5 а L

**SERIES** 

Home: 0-0 Away: 0-1, Neutral: 0-0

## **CAL STATE FULLERTON**

**CAL STATE FULLERTON LEADS 1-0** DATE H/A RESULT SCORE 3/22/94 а 1 4-5

**SERIES** 

Home: 0-0 Away: 1-0, Neutral: 0-0

## **CALVIN**

GT LEADS 1-0				
DATE	H/A	RESULT	SCORE	
1982		W	5-4	

**SERIES** 

Home: -- Away: --, Neutral: --

## **CENTRAL FLORIDA**

GT LEADS 3-1				
DATE	H/A	RESULT	SCORE	
3/28/86	а	W	9-0	
3/22/89	а	W	9-0	
3/21/96	а	W	5-4	
2/9/97	а	L	4-5	

## - Gr

## **SERIES HISTORY**

**SERIES** 

Home: 0-0, Away: 3-1, Neutral: 0-0

**CHARLESTON SOUTHERN** 

GT LEADS 1-0

 DATE
 H/A
 RESULT
 SCORE

 3/26/22
 a
 W
 4-0

**SERIES** 

Home: 0-0 Away: 1-0, Neutral: 0-0

**CHARLOTTE** 

 GT LEADS 1-0
 RESULT
 SCORE

 4/10/94
 h
 W
 forfeit

**SERIES** 

Home: 1-0 Away: 0-0, Neutral: 0-0

## **CHATTANOOGA**

GT LEADS 9-1				
H/A	RESULT	SCORE		
n	L	0-9		
h	W	5-1		
h	W	6-1		
h	W	7-2		
h	W	8-1		
h	W	9-0		
h	W	7-0		
h	W	7-0		
h	W	7-0		
а	W	7-0		
	<b>H/A</b> n h h h h h h	H/A RESULT  n L  h W  h W  h W  h W  h W  h W  h W  h		

**SERIES** 

Home: 8-0 Away: 1-0, Neutral: 0-1

## **CLEMSON**

CLEMSON	LEVDO	30_15	
DATE	H/A	RESULT	SCORE
3/3/84	h	L	0-9
3/13/85	a	Ĺ	1-8
4/3/86	h	Ĺ	0-9
3/11/87	a	Ĺ	1-6
3/30/88	h	Ĺ	2-7
3/9/89	a	Ĺ	1-8
4/14/89	n	Ĺ	2-7
4/4/90	h	Ĺ	1-8
3/1/91	a	Ĺ	1-8
2/28/92	h	Ĺ	0-9
2/24/93	a	Ĺ	(#23) 0-9
4/23/93	n	Ĺ	(#13) 0-6
4/5/94	h	Ĺ	0-9
2/7/95	a	Ĺ	(#24) 0-9
4/9/96	h	ī	2-7
2/26/97	а	W	(#26) 5-4
4/8/98	h	Ĺ	(#56) 2-7
4/17/99	a	Ĺ	4-5
4/15/00	h	L	(#26) 3-6
4/10/01	а	W	5-2
4/4/02	h	L	(#44) 3-4
4/19/02	n	W	(#39) 4-3
4/3/03	а	L	(#23) 3-4
4/1/03	h	L	(#21) 3-4
3/3/05	а	W	(#18) 4-3
3/1/06	h	W	(#22) 4-3
4/22/06	n	W	(#17) 4-1
3/3/07	а	L	(#13) 3-4
2/27/08	h	W	(#24) 6-1
4/19/08	n	L	(#25) 1-4
2/25/09	а	L	(#14) 3-4
2/24/10	h	L	(#12) 2-5
4/24/10	n	W	(#8) 4-2
3/3/11	а	W	(#11) 5-2
3/7/12	h	L	(#26) 3-4
2/13/13	а	L	(#20) 1-6
3/28/14	h	L	(#17) 1-6
4/4/15	а	L	(#22) 3-4

3/25/16	h	W	(#25) 6-1
3/5/17	а	W	5-2
4/22/18	h	W	(#48) 4-0
4/7/19	а	W	4-3
2/28/20	h	W	5-2
2/27/21	а	W	4-3
4/2/22	h	W	5-2

**SERIES** 

Home: 6-14, Away: 7-12, Neutral: 3-3

## **COLLEGE OF CHARLESTON**

GT LEADS	S 6-3		
DATE	H/A	RESULT	SCORE
2/17/84	h	L	0-9
3/2/91	h	W	6-0
2/22/92	h	L	3-6
2/21/93	а	L	3-6
2/19/94	h	W	6-3
3/23/95	а	W	5-4
2/25/96	h	W	6-3
2/16/97	h	W	5-4
3/26/22	а	W	5-0

**SERIES** 

Home: 4-2, Away: 2-1, Neutral: 0-0

## COLORADO

GT LEADS	1-0		
DATE	H/A	RESULT	SCORE
3/24/89	h	W	7-1

**SERIES** 

Home: 1-0., Away: 0-0, Neutral: 0-0

## **COLUMBIA**

GT LEADS 1-0				
DATE	H/A	RESULT	SCORE	
1/24/15	h	W	(#38) 4-1	

**SERIES** 

Home: 1-0., Away: 0-0, Neutral: 0-0

## COLUMBUS

OOLUMDUS					
<b>SERIES TI</b>	ED 5-5	i			
DATE	H/A	RESULT	SCORE		
1979		L	3-6		
1979		W	5-4		
1980		L	0-9		
1980		L	2-7		
1981		L	0-9		
2/25/84	а	L	3-6		
3/10/86	n	W	5-1		
2/25/87	h	W	6-3		
4/8/88	h	W	6-3		
3/29/89	h	W	forfeit		

SERIES

Home: 3-0., Away: 0-1, Neutral:1-0

## CORNELL

<b>GT LEADS</b>	1-0		
DATE	H/A	RESULT	SCORE
3/17/18	n	W	7-0

SERIES

Home: 0-0., Away: 0-0, Neutral: 1-0

### DAVIDSON

GT LEADS 7-2					
DATE	H/A	RESULT	SCORE		
3/24/85	h	W	8-1		
4/28/89	h	W	9-0		
2/20/93	h	L	4-5		
3/4/94	h	L	1-8		

а	W	7-0
h	W	6-1
h	W	8-1
h	W	6-1
h	W	6-1
	h h h	h W h W h W

SERIES

Home: 6-2, Away: 1-0, Neutral: 0-0

### DENVER

GT LEADS 2-0				
DATE	H/A	RESULT	SCORE	
2/24/07	h	W	6-1	
1/28/18	h	W	4-1	

**SERIES** 

Home: 2-0., Away: 0-0, Neutral: 0-0

## DUKE

DUKE	LEADS 38	-11	
DATE	H/A	RESULT	SCORE
3/25/04	а	L	0-9
4/6/85	h	L	1-8
2/21/86	а	L	0-9
4/11/86		L	0-9
3/29/87	h	Ē	1-8
4/2/88	а	L	1-8
4/15/88	n	L	3-6
3/26/89	h	L	4-5
4/8/90	а	L	0-9
3/13/91	h	L	0-9
4/4/92	а	L	0-9
4/17/92	n	L	1-5
4/1/93	h	L	(#3) 1-8
4/17/94	а	L	0-9
4/22/94	n	L	0-6
3/12/95	h	L	(#10) 0-9
3/30/96	а	L	0-9
3/8/97	h	L	(#4) 0-9
3/8/98	а	L	(#3) 0-9
3/28/99	h	L	(#2) 1-8
4/23/99		L	(#4) 0-5
3/25/00	a	L	(#11) 0-9
4/14/01	h	L	(#2) 1-6
3/23/02		L	(#7) 2-5
4/20/02		L	(#4) 2-4
4/13/03		L	(#5) 2-5
4/10/04		L	(#4) 1-6
4/16/05		L	(#16) 3-4
4/9/06	а	L	(#14) 2-5
3/1/07	h	W	(#20) 4-3
4/20/07		W	(#22) 4-0
3/22/08		L	(#9) 3-4
4/11/09		L	(#5) 3-4
4/10/10		W	(#7) 4-3
4/10/11	a	L	(#4) 2-5
5/20/11	n	L	(#3) 3-4
4/1/12	h	L	(#3) 0-7
4/6/13	a	W	(#6) 4-0
4/19/14 3/29/15		W	(#1) 4-3
4/24/15		W	(#17) 4-3 (#23) 4-3
4/24/15		W	(#8) 4-3
4/13/10	a	L	(#15) 3-4
4/29/17	n a	W	(#12) 4-2
4/6/18	h	W	(#3) 4-2
3/1/19	a	L	(#3) 1-6
1/24/21	h	W	(#6) 4-3
3/12/21	h	W	(#6) 5-2
4/8/22	a	Ľ	(#10) 5-2
., 0/ LL	u	_	( 10) 0 2

### SERIES

Home: 7-12, Away: 2-18, Neutral: 3-7

## **EASTERN KENTUCKY**

GT LEADS 1-0

**DATE H/A RESULT SCORE** 5/11/18 h W 4-0

**SERIES** 

Home: 1-0., Away: 0-0, Neutral: 0-0

## **EAST TENNESSEE ST.**

**GT LEADS 2-0** 

DATE	H/A	RESULT	SCORE
4/15/95	h	W	7-2
4/4/96	h	W	6-1

SERIES

Home: 2-0., Away: 0-0, Neutral: 0-0

## **EMORY**

GT LEADS 18-8				
DATE	H/A	RESULT	SCORE	
1977		L	1-8	
1977		L	1-8	
1978		L	2-7	
1979		L	3-6	
1980		L	2-7	
1981		W	7-2	
1982		L	1-8	
1983		L	0-9	
10/6/83	а	W	8-1	
2/23/84	h	L	4-5	
10/23/84	а	W	8-1	
2/21/85	h	W	7-2	
3/3/85	h	W	6-0	
10/30/85	h	W	8-1	
4/1/86	h	W	6-3	
10/14/86	а	W	8-1	
4/14/87	h	W	5-0	
4/12/88	а	W	9-0	
2/25/89	h	W	9-0	
2/3/90	h	W	8-1	
2/9/91	h	W	9-0	
2/9/92	h	W	8-1	
2/6/93	h	W	7-2	
2/12/94	h	W	9-0	
2/28/95	h	W	7-0	
2/20/96	h	W	7-0	

SERIES

Home: 13-1., Away: 4-0, Neutral: 0-0

## **ERSKINE**

ERSKINE LEADS 1-0				
DATE	H/A	RESULT	SCORE	
1983		L	3-6	

SERIES

Home: 0-0., Away: 0-0, Neutral: 0-0

## **FLAGLER**

FLAGLER LEADS 2-0			
H/A	RESULT	SCORE	
	L	0-9	
а	L	2-5	
	H/A	H/A RESULT	

**SERIES** 

Home: 0-0., Away: 0-1, Neutral: 0-0



FLUKIDA				
FLORIDA LEADS 3-1				
DATE	H/A	RESULT	SCORE	
5/17/08	n	L	2-4	
5/12/13	n	L	(#1) 0-4	
5/9/15	n	L	(#5) 0-4	
2/11/18	n	W	(#3) 4-2	

**SERIES** 

Home: 0-0., Away: 0-0, Neutral: 1-3

## FLORIDA ATLANTIC

DATE H/A RESULT 2/12/89 W 9-0 а

**SERIES** 

Home: 0-0., Away: 1-0, Neutral: 0-0

### FLORIDA INTERNATIONAL

<b>FLORIDA</b>	INTERN	IATIONAL	LEADS 4-2
DATE	H/A	RESULT	SCORE
2/10/89	а	W	8-1
3/8/91	h	W	9-0
3/24/92	а	L	0-6
2/7/93	h	L	3-5
2/3/94	h	L	2-7
3/5/01	а	L	(#36) 3-4

**SERIES** 

Home: 1-2., Away: 1-2, Neutral: 0-0

## **FLORIDA JR. COLLEGE**

GT LEADS 1-0 RESULT **SCORE** DATE H/A 1981 W 5-4

**SERIES** 

Home: 0-0., Away: 0-0, Neutral: 0-0

## **FLORIDA STATE**

<b>FLORIDA</b>	STATE I	EADS 22-	17
DATE	H/A	RESULT	SCORE
11/16/84	а	L	1-6
3/26/86	а	L	2-7
2/26/90	а	L	1-5
3/27/92	а	L	1-8
1/24/93	h	L	1-8
2/5/94	а	L	0-9
4/11/95	a	L	0-6
4/13/96	а	L	1-8
2/22/97	a	L	(#52) 1-8
4/18/97	n	L	1-5
2/21/98	h	W	(#44) 5-4
4/10/99	h	L	(#18) 3-6
4/8/00	а	W	(#19) 5-4
4/21/00	n	L	(#22) 3-5
4/7/01	h	L	(#61) 1-6
4/20/01	n	L	(#47) 2-4
4/6/02	а	L	1-6
4/5/03	h	W	(#48) 5-2
4/3/04	а	L	(#30) 3-4
4/9/05	h	W	(#34) 5-2
4/22/05	n	W	(#36) 4-1
4/2/06	а	W	(#67) 5-2
3/25/07	h	W	(#15) 6-1
4/2/08	а	W	(#18) 4-3
3/8/09	h	W	(#17) 5-2
4/17/09	n	L	(#17) 3-4
2/26/11	h	L	(#20) 2-5
3/17/12	а	W	(#39) 5-2
3/10/13	h	W	(#16) 4-3
2/28/14	а	W	(#34) 5-2
3/17/15	h	L	(#67) 3-4
4/25/15	n	W	(#73) 4-3
3/18/16	а	W	(#6) 4-1

2/26/17	h	W	(#36) 5-2
2/25/18	а	W	(#19) 4-3
3/15/19	h	L	(#22) 3-4
2/9/20	n	L	(#9) 2-4
2/21/21	h	L	(#2-5)
2/27/22	а	W	(#44) 4-3

**SERIES** 

Home: 7-7, Away: 8-10, Neutral: 2-5

## FRESNO STATE

GT LEADS 2-0				
DATE	H/A	RESULT	SCORE	
5/18/07	n	W	(#14) 4-2	
2/13/09	n	W	(#13) 4-3	

Home: 0-0., Away: 0-0, Neutral: 2-0

### FURMAN

<b>GT LEADS</b>	19-5		
DATE	H/A	RESULT	SCORE
4/4/84	h	W	5-4
2/23/85	а	W	5-4
2/14/86	h	W	5-4
2/15/87	а	L	4-5
2/5/88	h	W	6-3
2/10/90	h	W	7-2
3/15/91	а	L	0-6
3/7/92	h	L	3-6
3/5/93	а	L	3-6
4/9/94	h	L	2-7
4/5/95	а	W	6-1
4/14/96	h	W	4-3
4/9/97	а	W	6-2
3/22/98	h	W	9-0
3/5/99	а	W	8-1
3/18/00	h	W	(#72) 5-4
3/24/01	а	W	6-1
3/10/02	h	W	(#75) 5-2
3/8/03	а	W	(#72) 6-1
3/20/04	h	W	6-1
3/15/06	а	W	7-0
4/11/07	h	W	7-0
5/12/07	h	W	4-0
1/18/20	а	W	4-3

**SERIES** 

Home: 11-2., Away: 8-3, Neutral: 2-0

### GEORGETOWN

GT LEADS 1-0				
DATE	H/A	RESULT	SCORE	
3/28/85	а	W	8-1	

**SERIES** 

Home: 0-0., Away: 1-0, Neutral: 0-0

GEORGIA				
GEORGIA	LEADS	28-6		
DATE	H/A	RESULT	SCORE	
4/2/84	h	L	0-6	
2/1/86	h	L	0-9	
4/8/87	а	L	0-9	
2/10/88	h	L	0-9	
4-11/89	а	L	0-9	
4/11/90	h	L	0-6	
4/9/91	а	L	0-6	
2/13/92	h	L	0-9	
2/18/93	а	L	(#7) 0-9	
2/11/99	а	L	(#3) 0-9	
3/21/00	h	L	(#3) 0-9	
3/27/01	а	L	(#3) 1-6	
2/23/02	h	L	(#1) 2-5	
3/11/04	h	L	(#2) 3-4	
5/15/04	а	L	(#5) 0-4	
3/16/05	а	W	(#2) 4-3	

2/25/06 2/28/07 2/8/08 2/23/08 3/19/09 3/20/10 2/5/11 1/21/12 2/23/13 2/23/14 2/21/15 2/20/16 2/24/17 2/23/18 2/23/19 1/30/20 2/11/21	h a n h a h a h a h a h a h a	W L L L L L L L L L L L L L L L L L L L	(#18) 6-1 (#12) 2-5 (#6) 7-0 (#4) 3-4 (#3) 1-6 (#12) 5-2 (#16) 2-5 (#7) 0-7 (#3) 1-4 (#13) 4-3 (#6) 4-2 (#1) 0-4 (#3) 1-4 (#3) 1-4
2/11/21 3/30/22	a h	L L	(#5) 1-4 (#10) 4-0

**SERIES** 

Home: 3-14, Away: 2-14, Neutral: 1-0

## **GEORGIA SOUTHERN**

alonam coomilin						
GT LEADS	GT LEADS 11-2					
DATE	H/A	RESULT	SCORE			
4/1/84	h	W	6-3			
3/4/85	h	W	6-3			
2/28/86	h	W	5-1			
3/9/86	n	W	6-0			
4/5/88	h	W	9-0			
3/3/95	h	L	2-5			
4/6/96	h	L	2-5			
2/28/97	h	W	7-2			
2/28/98	h	W	9-0			
2/27/99	а	W	7-2			
2/25/00	h	W	9-0			
2/18/17	h	W	7-0			
5/7/21	h	W	5-0			
5/7/21	h	W	5-0			

SERIES

Home: 9-2, Away: 1-0, Neutral: 1-0

## **GEORGIA SOUTHWESTERN**

GT LEADS 2-0				
DATE	H/A	RESULT	SCORE	
1981		W	9-0	
1982		W	9-0	

**SERIES** 

GT LEADS 23-4

Home: 0-0., Away: 0-0, Neutral: 0-0

## **GEORGIA STATE**

DATE	H/A	RESULT	SCORE
1978		W	5-4
1978		W	6-3
1980		L	1-8
1980		L	1-8
1981		W	5-3
1983		L	4-5
3/2/85	h	W	6-0
4/3/85	h	W	8-1
2/12/86	h	W	9-0
11/8/86	h	W	9-0
2/11/87	h	W	9-0
4/7/88	h	W	9-0
2/26/89	h	W	9-0
2/15/90	h	W	9-1
2/27/93	h	W	5-4
4/13/94	h	L	3-6
4/14/98	h	W	(#75) 7-2
1/31/99	h	W	4-3
2/18/00	h	W	9-0
2/9/01	h	W	7-0
1/27/02	h	W	6-1
1/29/03	h	W	7-0
2/22/04	h	W	5-2
1/19/05	h	W	7-0

1/27/12	h	W	(#54) 5-2
2/21/13	h	W	(#58) 5-2
2/15/19	h	W	7-0

**SERIES** 

Home: 20-1, Away: 0-0, Neutral: 2-0

### HARVARD **SERIES TIED 1-1** H/A RESULT DATE **SCORE** 2/17/02 n W (#39) 5-2 2/20/05 h (#18) 2-5

**SERIES** 

Home: 0-1, Away: 0-0, Neutral: 0-1

### HOPE GT LEADS 1-0 DATE H/A **RESULT SCORE** 5-4

**SERIES** 

Home: 0-0, Away: 0-0, Neutral: 0-0

HOUSTON				
SERIES T	IED 1-1 H/A	RESULT	SCORE	
3/25/98 2/20/05	a h	L W	(#71) 3-6 6-1	

**SERIES** 

Home: 1-0, Away: 0-1, Neutral: 0-0

## HUNTINGTON

GT LEADS 1-0 DATE H/A RESULT SCORE 1981 W

**SERIES** 

Home: 0-0, Away: 0-0, Neutral: 0-0

### ILLINOIS GT LEADS 1-0 H/A RESULT **SCORE** 2/11/07 W 7-0 а

Home: 0-0, Away: 1-0, Neutral: 0-0

### INDIANA **GT LEADS 2-0 RESULT SCORE** DATE H/A 2/19/99 W (#37) 5-4 а W (#55) 6-3 2/6/00 h

**SERIES** 

Home: 1-0, Away: 1-0, Neutral: 0-0

IOW	A		
SERIES T			
DATE	H/A	RESULT	SCORE
10/5/85	а	L	2-7
2/24/01	h	L	(#48) 3-4
2/8/02	h	W	(#43) 6-1
2/8/03	h	W	(#61) 6-2
2/14/04	а	L	(#68) 3-4
1/29/11	h	W	(#30) 5-2

**SERIES** 

Home: 3-1, Away: 0-2, Neutral: 0-0



## **JACKSON STATE**

**GT LEADS 1-0** RESULT DATE H/A **SCORE** 5/8/09 W 4-0

**SERIES** 

Home: 1-0, Away: 0-0, Neutral: 0-0

## **JACKSONVILLE STATE**

GT LEADS	S 1-0		
DATE	H/A	RESULT	SCORE
5/14/11	h	W	4-0
SERIES			

Home: 1-0, Away: 0-0, Neutral: 0-0

## **KANSAS**

SERIES TIED 1-1					
DATE	H/A	RESULT	SCORE		
3/10/89	h	W	6-3		
3/12/90	h	L	4-5		

**SERIES** 

Home: 1-1, Away: 0-0, Neutral: 0-0

## **KENNESAW STATE**

GT LEADS 6-0				
DATE	H/A	RESULT	SCORE	
1983		W	9-0	
2/28/84	h	W	8-0	
4/2/85	h	W	def.	
1/31/16	h	W	6-1	
1/11/20	h	W	4-0	
1/11/20	h	W	4-0	
1/29/21	h	W	5-2	

**SERIES** 

Home: 6-0, Away: 0-0, Neutral: 0-0

## **KENTUCKY**

GT LEADS	5-1		
DATE	H/A	RESULT	SCORE
5/11/02	n	L	(#17) 1-4
2/4/06	n	W	(#12) 6-1
5/13/07	h	W	(#33) 4-0
2/17/08	h	W	(#29) 6-1
DATE	H/A	RESULT	SCORE
1/31/10	h	W	(#34) 4-2
2/6/10	h	W	(#31) 7-0

**SERIES** 

Home: 4-0, Away: 0-0, Neutral: 1-1

## LAMAR

GT LEADS 1-0				
DATE	H/A	RESULT	SCORE	
3/23/93	h	W	8-1	

**SERIES** 

Home: 1-0., Away:0-0, Neutral: 0-0

## **LONG BEACH STATE**

GT LEADS 2-0				
DATE	H/A	RESULT	SCORE	
3/27/91	а	W	8-1	
3/21/94	а	W	6-3	

Home: 0-0., Away:2-0, Neutral: 0-0

## **LOUISIANA STATE**

LOUISIANA STATE LEADS 2-0					
DATE	H/A	RESULT	SCORE		
2/4/91	h	L	1-8		
1/24/16	h	L	(#21) 2-4		

**SERIES** 

Home: 0-2, Away:0-0, Neutral: 0-0

## LOUISVILLE

GT LEADS	7-0		
DATE	H/A	RESULT	SCORE
3/6/15	h	W	5-2
4/8/16	а	W	6-1
3/12/17	h	W	7-0
3/4/18	h	W	7-0
3/10/19	а	W	4-0
4/9/21	а	W	5-2
3/11/22	h	W	5-2

**SERIES** 

Home: 4-0, Away:3-0, Neutral: 0-0

## LOYOLA MARYMOUNT

GT LEADS 1-0				
DATE	H/A	RESULT	SCORE	
3/26/90	h	W	6-0	
CEDIEC				

Home: 1-0., Away:0-0, Neutral: 0-0

## **MARQUETTE**

GT LEADS	1-0		
DATE	H/A	RESULT	SCORE
2/20/99	n	W	(#35) 5-4

**SERIES** 

Home: 0-0., Away:0-0, Neutral: 1-0

## MARYLAND

GT LEADS	25-15		
DATE	H/A	RESULT	SCORE
4/12/84	h	L	2-7
3/27/85	а	Ĺ	1-8
4/6/86	h	W	5-4
4/13/86	n	L	2-7
2/27/87	а	L	3-6
4/12/87	n	L	4-5
3/27/88	h	L	4-5
4/1/89	а	L	3-6
4/15/89	n	L	3-6
3/18/90	h	W	7-2
4/12/91	а	W	6-3
3/14/92	h	W	5-4
4/16/92	n	W	5-4
4/10/93	а	W	5-1
3/13/94	h	W	6-3
4/21/94	n	W	5-2
4/2/95	а	L	3-6
4/20/95	n	L	2-5
3/18/96	h	L	1-8
3/28/97	а	L	4-5
4/19/98	h	L	(#51) 3-6
4/4/99	а	L	(#41) 4-5
4/2/00	h	W	(#60) 6-2
3/3101	а	W	4-3
3/31/02	h	W	(#43) 5-2
3/30/03	а	W	6-1
3/28/04	h	W	(#60) 4-3
4/3/05	а	W	(#59) 5-2
3/25/06	h	W	(#31) 7-0
3/9/07	а	W	(#67) 7-0
4/13/08	h	W	7-0
4/5/09	h	W	7-0
4/3/10	а	W	7-0
4/1/11	h	L	(#28) 3-4

4/21/11 3/23/12 4/19/12 3/31/13 4/25/13 3/16/14	n a n h n	W W W W	(#32) 4-1 (#73) 5-2 4-0 4-0 4-0 7-0
SERIES			

Home: 11-5., Away 9-6, Neutral: 5-4

## **MEMPHIS**

GT LEADS 5-0				
DATE	H/A	RESULT	SCORE	
11/2/85	h	W	6-3	
2/7/87	n	W	6-3	
1/22/12	h	W	(#68) 6-1	
1/18/21	n	W	7-0	
5/6/22	n	W	4-1	

**SERIES** 

Home: 2-0., Away:0-0, Neutral: 3-0

## MERCER

GT LEADS 7-0				
DATE	H/A	RESULT	SCORE	
1978		W	9-0	
1979		W	9-0	
1980		W	9-0	
1/31/16	h	W	5-1	
1/21/20	h	W	7-0	
1/21/20	h	W	4-0	
2/21/22	h	W	7-0	

**SERIES** 

Home: 4-0, Away:0-0, Neutral: 0-0

**MIAMI LEADS 17-14** 

## MIAMI (FLORIDA

DATE	H/A	RESULT	SCORE
3/14/85	h	L	def.
3/10/91	h	L	1-7
3/25/99	а	L	(#25) 2-7
3/6/01	а	W	(#38) 4-3
4/10/05	h	W	(#9) 4-3
4/24/05	n	W	(#12) 4-3
3/31/06	а	W	(#5) 4-3
4/23/06	n	W	(#9) 4-1
3/24/07	h	W	(#9) 5-2
4/22/07	n	W	(#11) 4-1
3/9/08	а	W	(#11) 6-1
3/7/09	h	W	(#6) 5-2
3/24/10	а	L	(#11) 2-5
4/23/10	n	W	(#11) 4-3
3/5/11	h	L	(#12) 3-4
3/21/12	а	L	(#6) 2-5
4/20/12	n	W	(#9) 4-3
3/9/13	h	L	(#13) 1-6
4/26/13	n	L	(#11) 1-4
3/2/14	а	L	(#20) 0-7
1/29/16	а	L	(#11) 0-7
4/23/16	n	L	(#7) 2-4
3/14/17	h	W	(#29) 5-2
3/14/18	h	L	(#31) 3-4
3/17/19	а	L	(#27) 1-6
2/14/20	h	L	2-5
2/20/21	h	W	4-3
4/24/21	n	W	(#24/20) 4-3
2/25/22	а	L	(#15) 4-3
4/22/22	n	L	4-3

SERIES

Home: 5-6, Away: 3-8, Neutral: 6-3

## MIAMI (OHIO)

GT LEADS 1-0				
DATE	H/A	RESULT	SCORE	
3/3/13	h	W	4-0	

**SERIES** 

Home: 1-0., Away:0-0, Neutral: 0-0

## MICHIGAN

SERIES T	IED 2-2	2	
DATE	H/A	RESULT	SCORE
5/10/02	n	W	(#34) 4-2
2/18/11	n	L	(#8) 1-4
2/9/18	n	W	(#10) 4-2
1/30/22	Н	L	(#14) 4-3

**SERIES** 

Home: 0-1, Away:0-0, Neutral: 2-1

## MIDDLE GEORGIA

GT LEADS 1-0				
<b>DATE</b> 1983	H/A	RESULT W	SCORE 6-3	

**SERIES** 

Home: 1-0., Away:0-0, Neutral: 0-0

## MIDDLE TENNESSEE ST.

GT LEAD	S 9-0		
DATE	H/A	RESULT	SCORE
2/4/95	h	W	8-1
2/2/96	h	W	8-1
2/1/97	h	W	5-4
1/31/98	h	W	5-2
2/7/99	h	W	7-0
1/30/00	h	W	7-2
2/18/01	h	W	(#56) 5-2
2/16/03	а	W	5-2
2/11/04	h	W	6-1

**SERIES** 

Home: 8-0., Away:1-0, Neutral: 0-0

## **MINNESOTA**

SERIES TIED 2-2					
H/A	RESULT	SCORE			
h	L	1-8			
а	L	1-8			
h	W	(#34) 5-2			
а	W	(#40) 6-1			
	H/A h a h	H/A RESULT h L a L h W			

**SERIES** 

Home: 1-1., Away: 1-1, Neutral: 0-0

## **MISSISSIPPI**

MISSISSIPPI LEADS 3-2				
DATE	H/A	RESULT	SCORE	
2/25/90	n	L	2-7	
3/9/91	h	L	0-7	
5/9/09	h	W	(#21) 4-1	
5/15/10	h	L	(#17) 0-4	
2/11/17	n	W	(#19) 5-2	

**SERIES** 

Home: 1-2., Away:0-0, Neutral: 1-1



## **MISSISSIPPI STATE**

**MISSISSIPPI STATE LEADS 2-0** H/A RESULT DATE **SCORE** 4/5/87 0-9 h L 4/7/91 4-5

**SERIES** 

Home: 0-2., Away:0-0, Neutral: 0-0

M	0	В	L	
---	---	---	---	--

**MOBILE LEADS 1-0** H/A RESULT **SCORE** DATE 2/25/95

**SERIES** 

Home: 0-1., Away: 0-0, Neutral: 0-0

### **MURRAY STATE**

GT LEADS 1-0

DATE H/A RESULT **SCORE** 3/3/90 W forfiet h

**SERIES** 

Home: 1-0., Away:0-0, Neutral: 0-0

## NEBRASKA

**GT LEADS 1-0** RESULT **SCORE** DATE H/A 1/25/14 а W (#25) 4-0

**SERIES** 

Home: 0-0., Away: 1-0, Neutral: 0-0

## **NORTH ALABAMA**

GT LEADS 2-0 RESULT **SCORE** DATE H/A 4/2/19 W 4-0 а 4/2/19 W

Home: 0-0, Away: 2-0, Neutral: 0-0

## **NORTH CAROLINA**

UNC LEAD	S 40-1	2	
DATE	H/A	RESULT	SCORE
3/23/04	а	L	0-9
4/5/85	h	L	0-9
2/8/86	а	L	0-9
4/3/87	h	L	0-9
4/10/87	n	L	2-7
2/26/88	а	L	0-9
4/16/88	n	L	4-5
3/4/89	h	L	2-7
4/7/90	а	L	1-8
4/6/91	h	W	5-4
4/12/92	а	L	0-9
4/17/93	h	L	3-6
4/16/94	а	L	0-9
4/8/95	h	L	2-7
3/31/96	а	L	0-9
4/5/97	h	L	3-6
4/5/98	а	W	5-4
3/27/99	h	L	(#27) 4-5
3/26/00	а	L	(#51) 4-5
4/15/01	h	L	(#20) 3-4
3/24/02	а	L	(#8) 2-5
4/12/03	h	L	(#12) 2-5
4/9/04	а	L	(#12) 2-5
4/15/04	n	L	(#14) 1-4
4/17/05	h	W	(#13) 5-2
4/23/05	n	W	(#13) 4-2
4/8/06	а	L	(#5) 3-4
2/2/07	n	W	(#7) 4-3
3/31/07	h	W	(#13) 4-3
4/21/07	n	W	(#10) 4-2

3/21/08	а	W	(#13) 5-2
4/10/09	а	W	(#19) 5-2
4/11/10	h	L	(#2) 2-5
4/25/10	n	W	(#1) 4-3
4/9/11	а	L	(#3) 2-5
4/22/11	n	L	(#5) 1-4
2/12/12	n	L	(#8) 2-4
3/30/12	h	L	(#8) 3-4
4/21/12	n	L	(#8) 3-4
4/5/13	а	L	(#1) 0-4
4/17/14	h	L	(#7) 6-1
4/17/16	h	L	(#2) 3-4
4/1/17	a	W	(#4) 4-3
4/30/17	n	L	(#5) 3-4
3/24/18	а	W	(#1) 4-3
4/28/18	n	L	(#2) 3-4
4/12/19	h	L	(#1) 1-4
3/6/20	a	L	(#1) 1-6
3/14/21	h	L	(#1) 1-6
4/25/21	n	L	(#1) 1-4
4/10/22	а	L	(#1) 7-0

**SERIES** 

Home: 3-15, Away: 5-16, Neutral: 4-9

## **NC STATE GT LEADS 33-14**

DATE	H/A	RESULT	SCORE
3/26/84	а	L	3-6
4/1/85	h	L	2-7
2/22/86	а	L	1-8
3/4/87	h	L	1-8
4/11/87	n	L	2-7
2/27/88	а	L	3-6
4/17/88	n	W	7-2
4/9/89	h	W	5-3
4/16/89	n	W	8-1
4/1/90	а	W	9-0
4/5/91	h	W	8-1
4/11/92	а	L	4-5
3/4/93	h	W	6-3
2/27/94	а	L	0-9
3/11/95	h	L	(#45) 2-7
3/2/96	а	L	1-8
4/18/96	n	L	3-6
2/15/97	h	W	(#62) 7-2
3/7/98	а	L	(#57) 4-5
3/12/99	h	W	(#61) 7-2
4/22/99	n	W	(#t64) 6-2
3/11/00	а	W	8-1
3/18/01	h	W	7-0
3/16/02	а	W	6-1
3/9/03	h	W	5-2
3/7/04	h	W	(#75) 4-3
3/13/05	а	W	(#71) 7-0
4/16/06	h	W	(#36) 7-0
4/21/06	n	W	(#38) 4-0
4/8/07	а	W	(#45) 6-1
3/29/08	h	W	(#42) 7-0
4/18/08	n	W	(#36) 4-0
3/29/09	а	W	6-1
3/28/10	h	W	(#26) 4-3
3/26/11	a	W	(#20) 4-3
4/14/12	h	W	(#75) 6-1
4/21/13	a	W	(#44) 4-3
3/30/14	h	W	(#64) 5-2
2/26/16	h	W	(#44) 6-1
4/21/17	a	W	(#28) 7-0
3/25/18	а	W	(#42) 6-1
4/14/19	h	L	(#9) 3-4
3/7/21	а	W	(#11) 4-3
4/23/21	n	W	(#4) 4-2
3/20/22	h	L	(#2) 5-2

**SERIES** 

Home: 14-5, Away: 12-7, Neutral: 7-2

## NORTH FLORIDA

**GT LEADS 3-2** H/A **RESULT SCORE** 

3/23/87	а	L	0-7
4/9/88	h	W	5-4
3/20/89	a	L	4-5
3/4/90	h	W	5-4
5/8/21	h	W	4-0

**SERIES** 

Home: 3-0, Away: 0-2, Neutral: 0-0

### **NORTH GEORGIA**

GT LEAD	S 3-0		
DATE	H/A	RESULT	SCORE
1981		W	9-0
1982		W	7-2
1983		W	6-3

SERIES

Home: 0-0., Away: 0-0, Neutral: 0-0

## **NORTH TEXAS**

GT LEADS 2-0				
DATE	H/A	RESULT	SCORE	
3/13/12	h	W	6-1	
3/1/13	h	W	(#47) 4-0	

**SERIES** 

Home: 2-0, Away: 0-0, Neutral: 0-0

### **NORTHEAST LOUISIANA**

SERIES TIED 1-1					
DATE	H/A	RESULT	SCORE		
4/1/91	h	W	6-3		
3/1/92	h	L	3-6		

**SERIES** 

Home: 1-1. Away: 0-0, Neutral: 0-0

### **NORTHWESTERN**

GT LEADS 11-9				
DATE	H/A	RESULT	SCORE	
3/25/94	h	L	0-5	
3/4/06	h	L	(#6) 3-4	
5/18/06	n	L	(#9) 0-4	
2/12/07	а	W	(#6) 4-3	
2/2/08	h	L	(#7) 1-6	
2/10/08	n	W	(#3) 4-2	
2/22/09	h	L	(#1) 2-5	
2/28/10	а	L	(#2) 1-6	
1/23/11	h	W	(#9) 5-2	
2/24/12	а	W	(#9) 5-2	
3/27/13	h	W	(#11) 4-3	
3/21/14	а	L	(#9) 0-7	
4/8/15	h	W	(#23) 5-2	
2/28/16	а	L	(#53) 3-4	
3/22/17	h	W	(#47) 7-0	
5/14/17	h	W	(#39) 4-0	
3/9/18	а	L	(#8) 2-4	
2/16/19	h	W	(#11) 5-2	
2/16/20	а	W	4-2	
2/6/22	h	W	4-3	

**SERIES** 

Home: 7-4, Away: 3-4, Neutral: 1-1

## **NOTRE DAME**

GT LEADS	14-4		
DATE	H/A	RESULT	SCORE
2/4/07	n	W	(#4) 4-2
5/20/07	n	W	(#7) 4-2
3/1/08	а	W	(#16) 5-2
3/14/09	h	W	(#4) 4-3
2/27/10	а	L	(#7) 3-4
3/24/11	h	W	(#19) 5-2
2/26/12	а	L	(#23) 3-4
1/26/13	n	L	(#26) 3-4
3/16/13	h	L	(#19) 2-5

2/21/14	а	W	(#22) 4-3
3/22/15	h	W	(#32) 4-3
4/10/16	а	W	(#45) 4-3
4/22/16	n	W	(#47) 4-0
4/15/17	h	W	(#28) 7-0
3/30/18	h	W	5-2
3/29/19	а	W	(#42) 5-2
4/11/21	а	W	(#46) 4-3
3/13/22	h	W	(#35) 6-1

**SERIES** 

Home: 6-1, Away: 5-2, Neutral: 3-1

## **OGLETHORPE**

GT LEADS 8-0				
DATE	H/A	RESULT	SCORE	
1977		W	6-3	
1978		W	9-0	
1980		W	9-0	
1980		W	9-0	
1981		W	8-1	
1983		W	9-0	
1983		W	9-0	
5/1/84	h	W	9-0	

**SERIES** 

Home: 1-0, Away: 0-0, Neutral: 0-0

## OHIO STATE

<b>SERIES T</b>	IED 5-5	j	
DATE	H/A	RESULT	SCORE
3/22/99	n	W	(#46) 5-4
3/14/04	h	W	(#39) 7-0
2/13/05	а	W	(#65) 5-2
2/14/15	h	L	(#27) 3-4
2/14/16	а	L	(#6) 1-6
5/19/16	n	L	(#4) 2-4
1/26/19	h	L	0-4
5/3/19	n	W	(#25) 4-3
2/7/20	n	W	(#12) 4-1
2/6/21	n	L	(#9) 3-4

**SERIES** 

Home: 1-2, Away: 1-1, Neutral: 3-2

### **OLD DOMINION**

GT LEADS 5-1				
DATE	H/A	RESULT	SCORE	
3/8/95	h	W	5-2	
3/6/96	h	W	5-2	
3/13/97	h	W	7-2	
3/12/98	h	W	9-0	
2/1/14	h	W	4-0	
1/29/22	h	L	4-3	

**SERIES** 

Home: 5-1, Away: 0-0, Neutral: 0-0

## **OKLAHOMA STATE**

SERIES TIED LEADS 2-2				
DATE	H/A	RESULT	SCORE	
5/11/12	n	W	(#38) 4-1	
1/25/15	h	L	(#19) 3-4	
5/22/17	n	L	(#9) 3-4	
2/7/21	n	W	(#10) 4-3	

**SERIES** 

Home: 0-1, Away: 0-0, Neutral: 2-1

OREGON			
GT LEADS 2-0			
DATE	H/A	RESULT	
1/15/17	а	W	

h

**SCORE** 

6-1

5-2

Home: 1-0, Away: 1-0, Neutral: 0-0

JE				
PEACE LEADS 1-0				
H/A	RESULT	SCORE		
h	L	4-5		
	ADS 1- H/A	EADS 1-0 H/A RESULT		

**SERIES** 

Home: 0-1., Away: 0-0, Neutral: 0-0

PENN			
GT LEADS	S 3-0		
DATE	H/A	RESULT	SCORE
2/26/00	h	W	9-0
5/13/06	h	W	(#45) 4-0
1/28/17	h	W	4-0
CEDIEC			

Home: 3-0., Away: 0-0, Neutral: 0-0

PEPPEKDINE				
SERIES TIED 3-3				
DATE	H/A	RESULT	SCORE	
3/2/04	a	L	(#26) 3-4	
5/14/05	h	W	(#40) 4-0	
2/1/07	n	W	(#13) 7-0	
2/10/18	n	L	(#6) 2-4	
5/18/18	n	W	(#12) 4-3	
2/5/21	n	L	(#5) 2-4	

**SERIES** 

Home: 2-0., Away: 0-1, Neutral: 1-2

PITTSBURGH					
	GT LEADS 6-0				
DATE	H/A	RESULT	SCORE		
4/11/14	h	W	7-0		
4/17/15	а	W	7-0		
3/27/16	h	W	6-1		
3/24/17	а	W	4-0		
4/13/18	а	W	6-1		
2/24/19	h	W	7-0		
SERIES					
Home: 3-0, /	4way: 3-0	), Neutral: 0-0			

## PORTLAND

GT LEADS 1-0				
DATE	H/A	RESULT	SCORE	
1/14/17	n	W	7-0	

**SERIES** 

Home: 0-0, Away: 0-0, Neutral: 1-0

## PRESBYTERIAN

GT LEADS 2-1				
DATE	H/A	RESULT	SCORE	
1983		L	7-0	
3/1/86	а	W	9-0	
1/18/20	n	W	4-0	
SERIES				
Home: 1-0.,	Away: 0-1	O, Neutral: 1-0		

## **PRINCETON**

GT LEADS 2-0				
DATE	H/A	RESULT	SCORE	
2/3/12	h	W	(#51) 5-2	
5/13/16	n	W	(#39) 4-1	

**SERIES** 

Home: 1-0., Away: 0-0, Neutral: 1-0

PURDUE			
GT LEADS DATE 5/9/14	5 1-0 H/A	RESULT W	<b>SCORE</b> (#39) 4-0
SERIES			

Home: 0-0., Away: 0-0, Neutral: 1-0

RICE GT LEADS				
DATE	H/A	RESULT	SCORE	
3/22/93	а	L	3-6	
2/17/05	h	W	(#39) 5-2	
2/23/06	h	W	(#58) 7-0	
SERIES				
Home: 2-0,	Away: 0-1	, Neutral: 0-0		

RICHMOND			
GT LEADS DATE 2/29/88	S 1-0 H/A h	RESULT W	SCORE 5-4
SERIES Home: 1-0,	Away: 0-C	), Neutral: 0-0	

<b>KULLINS</b>				
GT LEADS 3-1				
DATE	H/A	RESULT	SCORE	
3/27/86	а	L	4-5	
3/24/88	а	W	6-3	
3/21/89	а	W	6-3	
2/9/90	h	W	7-2	

DOLL INO

SAMFORD			
GT LEADS DATE	6 2-1 H/A	RESULT	SCORE
2/24/89	h	W	9-0
3/8/90	h	W	6-0
2/18/96	h	L	4-5

**SERIES** 

**SERIES** 

Home: 2-1, Away: 0-0, Neutral: 0-0

Home: 1-0, Away: 2-1, Neutral: 0-0

SAN DIEGO				
GT LEAD	S 1-0			
DATE	H/A	RESULT	SCORE	
3/3/02	а	W	6-1	
SERIES				
Home: 0-0.	, Away: 1-0	0, Neutral: 0-0		

<b>SAN DIEG</b>	О СТАТЕ
<b>-</b> 741/1	

GT LEADS 2-0				
DATE	H/A	RESULT	SCORE	
3/4/02	a	W	(#44) 4-3	
2/29/04	а	W\	(#34) 6-1	
SERIES				

Home: 0-0., Away: 2-0, Neutral: 0-0

SHORTER SHORTER LEADS 7-3				
1978		W	6-3	
1979		L	2-7	
1979		W	5-4	
1980		L	3-6	
1981		1	4-5	

1981		L	4-5
1982		L	1-8
1982		L	1-8
1983		L	2-7
3/8/84	h	W	6-3

**SERIES** 

Home: 1-0., Away: 0-0, Neutral: 0-0

## **SIENNA HEIGHTS**

GT LEAD	S 1-0		
DATE	H/A	RESULT	SCORE
3/7/84	h	W	9-0
SERIES			
Home: 1-0,	Away: 0-0	), Neutral: 0-0	

### **SOUTH ALABAMA**

GT LEAD	S 4-3		
DATE	H/A	RESULT	SCORE
3/6/88	h	W	5-4
2/19/89	h	L	1-5
3/30/90	h	W	5-3
2/23/01	а	L	(#13) 2-5
2/10/02	h	W	(#25) 6-1
2/1/03	а	L	(#27) 3-4
3/6/05	h	W	(#47) 5-2

**SERIES** 

Home: 4-1, Away: 0-2, Neutral: 0-0

## SOUTH CAROLINA

GT LEADS 6-4				
DATE	H/A	RESULT	SCORE	
2/24/85	а	L	1-8	
3/16/91	a	L	2-7	
2/13/00	а	L	(#13) 2-6	
3/11/01	h	L	(#20) 1-6	
2/16/02	a	W	(#39) 5-2	
3/12/03	h	W	(#24) 7-0	
1/28/12	h	W	(#27) 4-0	
5/14/16	n	W	(#13) 4-0	
1/26/20	а	W	(#13) 4-1	
1/23/21	h	W	(#14) 4-3	
SERIES			. ,	

## **SOUTH FLORIDA**

Home: 3-1, Away: 2-3, Neutral: 1-0

<b>GEORGIA</b>	TECH L	EADS 5-4	
DATE	H/A	RESULT	SCORE
1/18/84	h	L	0-9
3/23/88	а	L	3-6
3/3/91	h	L	0-6
2/8/97	а	L	(#35) 1-8
3/21/07	а	W	(#39) 5-2
1/26/08	h	W	(#29) 7-0
1/30/11	h	W	(#28) 4-2
1/31/15	h	W	#59 (6-1)
1/27/18	h	W	4-1
SERIES			

Home: 4-2, Away: 1-2, Neutral: 0-0

SOUT	HEAS	TERN LO	UISIANA
GT LEADS	S 1-0		
DATE	H/A	RESULT	SCORE

W

4-0

5/12/06 **SERIES** 

Home: 1-0., Away: 0-0, Neutral: 0-0

SOUTHER	V CALI	FORNIA LE	ADS 1-0
DATE	H/A	RESULT	SCORE
5/10/03	n	1	(#5) O-A

**SERIES** 

**SERIES** 

Home: 0-0, Away: 0-0, Neutral: 1-0

SMU			
GT LEADS			
DATE	H/A	RESULT	SCORE
3/27/98	а	W	7-2

**SOUTHERN MISS** 

Home: 0-0., Away: 1-0, Neutral: 0-0

GT LEADS 1-0				
H/A	RESULT	SCORE		
n	W	6-0		
	S 1-0 H/A	S 1-0 H/A RESULT		

SERIES

Home: 0-0., Away: 0-0, Neutral:1-0

## **SOUTHWEST LOUISIANA**

SW LOUISIANA LEADS 1-0			
DATE	H/A	RESULT	SCORE
3/30/94	h	L	1-8

**SERIES** Home: 0-1., Away: 0-0, Neutral: 0-0

### **SPELMAN** GT LEADS 3-1 DATE RESULT **SCORE** 1977 4-5 W 7-2 1977 1980 W 9-0

W

6-0

3/31/84 **SERIES** 

Home: 1-0., Away: 0-0, Neutral: 0-0

h

STANFORD GT LEADS 2-1				
DATE	H/A	RESULT	SCORE	
2/3/07 2/9/08	n n	W	(#1) 4-3 (#1) 4-3	
2/8/20	n	L	(#1) 1-4	

**SERIES** 

Home: 0-0., Away: 0-0, Neutral: 2-1

STETSON				
GT LEADS	6 1-0 H/A	RESULT	SCORE	
3/22/96	а	W	9-0	

**SERIES** 

Home: 0-0., Away: 1-0, Neutral: 0-0

## **SYRACUSE**

GT LEADS 8-3				
DATE	H/A	RESULT	SCORE	
1/17/13	h	W	(#72) 4-3	
4/13/14	h	W	(#68) 7-0	
4/19/15	а	W	5-2	
3/11/16	h	W	(#30) 7-0	
3/26/17	а	W	4-3	
4/1/18	а	L	(#34) 3-4	
4/27/18	n	W	(#27) 4-2	
3/3/19	h	W	(#27) 4-3	
4/18/19	n	L	(#30) 4-3	
4/2/21	h	L	3-4	
3/4/22	а	W	5-2	

**SERIES** 

Home: 4-1, Away: 3-1, Neutral: 1-1

TAM	PA		
GT LEADS	S 1-0		
DATE	H/A	RESULT	SCORE
3/22/88	а	W	forfeit

Home: 0-0., Away: 1-0, Neutral: 0-0

TENNESSEE				
GT LEADS		DECULT	COOPE	
<b>DATE</b> 4/10/88	H/A	RESULT	SCORE 2-7	
5/10/08	h	W	(#25) 4-0	
2/13/10	n	L	(#13) 3-4	
1/27/13	n	W	(#23) 4-2	
2/15/14	а	W	(#27) 5-2	
2/15/15	h	W	(#31) 5-2	
2/12/16	а	W	(#59) 5-2	
2/5/17	h	W	7-0	
SERIES				

Home: 3-0., Away: 2-0, Neutral: 1-1

TEXAS					
<b>TEXAS LE</b>	EADS 3-	-1			
DATE	H/A	RESULT	SCORE		
5/17/05	n	L	(#10) 3-4		
2/2/06	n	L	(#15) 2-5		
5/16/08	n	W	(#19) 4-2		
2/1/20	h	L	(#7) 2-5		
CEBIEC					

i
Γ
A
S
A
8
Į
V
1

Home: 0-1, Away: 1-0, Neutral: 1-2

GT LEADS	S 2-0		
DATE	H/A	RESULT	SCORE
3/17/03	h	W	(#30) 5-2
3/21/06	а	W	(#57) 4-3

**SERIES** 

Home: 0-1, Away: 0-1, Neutral: 0-0

|--|

SERIES TIED 1-1				
DATE	H/A	RESULT	SCORE	
3/18/18	а	W	(#9) 4-3	
1/30/19	h	L	(#20) 1-4	

**SERIES** 

TOIL

Home: 0-1, Away: 1-0, Neutral: 0-0

IGU			
GT LEADS	S 2-0		
DATE	H/A	RESULT	SCORE
3/14/99	h	W	(#51) 5-4
1/30/00	h	\//	(#25) 5-2

**SERIES** 

Home: 2-0., Away: 0-0, Neutral: 0-0

TIFT COLLEGE				
GT LEAD	S 5-0			
DATE	H/A	RESULT	SCORE	
1978		W	9-0	
1980		W	8-1	
1981		W	8-1	
1982		W	8-1	
1983		W	8-1	

Home: 0-0., Away: 0-0, Neutral: 0-0

TULANE			
GT LEADS DATE 3/26/93	S 2-0 H/A	RESULT	SCORE 5-4
2/8/98 SERIES	h	W	6-1

Home: 2-0., Away: 0-0, Neutral: 0-0

UAB			
GT LEADS	10-3 H/A	RESULT	SCORE
4/25/84	п/A h	RESULI	2-7
11/1/85	а	W	7-2
2/14/87	h	W	8-1
2/21/88	а	W	6-3
4/7/89	h	W	6-3
3/16/90	h	W	6-0
4/9/92	h	W	6-0
2/28/93	а	L	4-5
2/11/96	а	L	2-5
3/2/97	h	W	9-0
2/15/98	а	W	(#71) 6-3
1/10/16	h	W	7-0
1/29/21	h	W	5-2

**SERIES** 

Home: 7-1, Away: 3-2, Neutral: 0-0

### UCLA **SERIES TIED 4-4** DATE H/A RESULT **SCORE** (#9) 0-6 5/13/00 n 5/12/01 (#30) 3-4 5/22/07 n W (#12) 4-2 2/15/09 W (#3) 4-3 2/10/12 (#4) 2-4 n 1/29/17 W (#24) 4-2 h 5/19/18 (#14) 4-3 n W 5/16/21 n (#4) 0-4

Home: 1-0, Away: 0-0, Neutral: 3-4

UNLV LEA			
<b>DATE</b> 3/27/90	H/A a	<b>RESULT</b>	SCORE 4-5
SERIES			

Home: 0-0., Away: 0-1, Neutral: 0-0

## UNIVERSITY OF THE SOUTH

GT LEAD	S 1-0		
DATE	H/A	RESULT	SCORE
1983		W	6-2

**SERIES** 

Home: 0-0., Away: 0-0, Neutral: 0-0

## **VALDOSTA STATE**

<b>SERIES T</b>	SERIES TIED 2-2					
DATE	H/A	RESULT	SCORE			
1979		L	2-7			
1982		L	4-5			
1983		W	7-2			
2/16/85	h	W	9-0			
CEDIEC	SERIES					
2EKIE2						
Home: 1-0.,	Away: 0-1	0.0 Neutral: 0				

VANDERBILT LEADS 15-6				
DATE	H/A	RESULT	SCORE	
3/18/84	h	L	4-5	
3/3/86	h	L	4-5	
3/3/89	h	W	6-3	
2/20/94	h	L	0-6	
1/28/01	а	L	(#11) 1-6	
1/25/02	h	L	(#4) 1-6	
2/15/03	а	L	(#10) 1-6	
3/19/04	h	L	(#4) 1-6	
2/26/05	а	L	(#6) 0-7	
3/7/06	h	W	(#12) 7-0	
2/22/07	а	L	(#25) 2-5	
5/5/08	h	L	(#20) 3-4	
3/25/09	а	W	(#26) 4-3	
3/21/10	h	W	(#17) 4-3	
3/19/11	а	W	(#16) 4-3	
2/2/13	h	L	(#21) 1-6	
1/26/14	n	L	(#16) 3-4	
5/10/14	а	L	(#10) 2-4	
5/21/18	а	L	(#2) 2-4	
5/4/19	а	L	(#8) 0-4	
2/14/21	h	L	(#15) 2-4	

**SERIES** 

Home: 3-8, Away:2-6, Neutral: 0-2

## **VIRGINIA**

VIRGINIA	LEADS	27-17	
DATE	H/A	RESULT	SCORE
3/24/84	n	L	1-8
3/30/85	а	L	0-9
4/5/86	h	L	0-9
4/12/86	n	L	2-7
2/28/87	а	L	1-8
3/26/88	h	W	6-3
4/2/89	а	L	4-5
4/13/90	h	W	8-1
2/29/92	h	L	2-7
4/9/93	а	L	(#22) 1-8
3/12/94	h	L	0-9
4/1/95	а	L	3-6
2/24/96	h	L	4-5
3/26/97	а	L	2-7
4/18/98	h	L	(#34) 4-5
4/3/99	a	W	(#43) 5-4
4/18/99	h	L	(#34) 4-5
4/1/00	h	W	(#55) 8-1
4/1/01	а	W	(#54) 5-2
3/30/02	h	W	(#48) 5-1
3/28/03	а	W	(#22) 4-3
4/18/03	n	L	(#34) 3-4
3/27/04	h	W	(#62) 7-0
4/2/05	a	W	(#69) 4-1
3/12/06	h	W	(#64) 4-3
4/15/07	a h	W	(#46) 5-2
4/5/08 3/21/09	h	W	(#40) 7-0 (#20) 5-2
4/17/10	а	L	(#20) 5-2
4/17/10	a h	L	(#17) 1-6
2/11/12	а	L	(#9) 1-4
4/6/12	a	L	(#13) 1-4
4/13/13	a h	L	(#17) 3-4
4/5/14	a	Ĺ	(#9) 2-4
4/25/14	n	Ĺ	(#7) 4-1
4/12/15	h	Ĺ	(#12) 2-5
4/26/15	n	Ĺ	(#10) 0-4
4/3/16	a	W	(312) 4-3
4/9/17	h	W	(#33) 4-0
3/2/18	h	W	(#24) 4-3
3/31/19	a	Ľ	(#27) 0-7
2/21/20	h	W	(#9) 4-3
3/21/21	a	Ľ	(#15) 2-5
4/17/22	h	Ĺ	(#8) 5-2
,, 11/22	""	_	(110) 0 2

Home: 11-10, Away: 6-12, Neutral: 0-5

VCU			
VCU LEAI	DS 1-0		
DATE	H/A	RESULT	SCORE
3/14/02	h	L	(#25) 2-5

**SERIES** 

Home: 0-0, Away: 0-1, Neutral: 0-0

GT LEADS	22-3		
DATE	H/A	RESULT	SCORE
3/25/86	h	L	4-5
3/22/87	h	L	2-5
3/5/88	h	W	7-2
3/8/01	h	W	(#54) 5-2
3/10/05	h	W	6-1
3/11/06	h	W	(#71) 7-0
4/14/07	а	W	(#55) 7-0
4/6/08	h	W	(#51) 6-1
3/22/09	h	W	(#51) 7-0
4/18/10	а	W	7-0
4/22/10	n	W	4-1
4/16/11	h	W	(#52) 7-0
4/7/12	а	W	(#66) 7-0
4/14/13	h	W	4-0
4/6/14	а	W	(#66) 6-1
4/24/14	n	W	(#59) 4-0
4/3/15	h	W	(#34) 7-0
4/1/16	а	L	(#31) 3-4
3/3/17	h	W	(#48) 6-1
4/20/18	а	W	4-1
3/22/19	h	W	7-0
3/8/20	а	W	(#41) 6-1
3/20/21	а	W	6-1
4/22/21	n	W	4-0
4/15/22	h	W	7-0

**SERIES** 

Home: 12-2, Away: 7-1, Neutral: 3-0

## **WAKE FOREST**

		EADS 23-2	-
DATE	H/A	RESULT	SCORE
3/22/04	a	L	0-9
3/8/85	h	L	2-7
2/9/86	а	L	2-7
2/22/87	h	L	1-8
4/3/88	а	L	1-8
3/12/89	h	W	5-4
3/31/90	а	W	6-3
4/20/90	n	L	2-5
3/29/91	h	L	4-5
4/19/91	n	L	1-5
4/3/92	а	L	0-9
4/4/93	h	L	2-7
2/26/94	а	L	0-9
4/9/95	h	L	(#9) 1-8
3/3/96	а	L	0-9
4/6/97	h	L	(#9) 0-9
4/4/98	а	L	(#10) 2-7
4/24/98	n	L	(#13) 1-5
4/11/99	h	L	(#19) 2-7
3/12/00	а	L	(#3) 3-6
3/17/01	h	L	(#19) 1-6
3/17/02	а	L	(#5) 2-5
3/15/03	h	W	(#66) 6-1
3/6/04	h	W	(#29) 6-1
3/12/05	а	W	(#32) 4-3
3/15/06	h	W	(#16) 7-0
4/7/07	а	W	(#15) 5-2
3/30/08	h	W	(#30) 7-0
3/28/09	а	W	(#34) 7-0
3/27/10	h	L	(#62) 3-4
3/27/11	а	W	(#48) 6-1
4/15/12	h	W	7-0
4/20/13	a	W	4-3
3/7/14	h	W	(#46) 5-2
3/27/15	а	W	7-0

**SERIES** 

4-0

(#35) 4-3



## **SERIES HISTORY**

**SERIES** 

Home: 11-9, Away: 8-11, Neutral: 1-3

## **WASHINGTON**

GT LEADS 2-1				
DATE	H/A	RESULT	SCORE	
3/24/91	h	L	3-6	
5/12/00	n	W	(#25) 5-3	
2/20/11	n	W	(#18) 4-2	

**SERIES** 

Home: 0-1, Away: 0-0, Neutral: 2-0

### **WEST GEORGIA**

GT LEADS	1-0	
DATE	H/A	R

DATE	H/A	RESULT	SCORE
1982		W	5-4

Home: 0-0, Away: 0-1, Neutral: 0-0

### **WEST VIRGINIA**

### GT LEADS 2-0

DATE	H/A	RESULT	SCORE
3/6/95	h	W	7-0
3/7/97	h	W	7-2

**SERIES** 

Home: 2-0, Away: 0-0, Neutral: 0-0

## **WESTERN MICHIGAN**

### GT LEADS 3-0

DATE	H/A	RESULT	SCORE
2/27/95	h	W	5-4
3/23/97	h	W	(#65) 7-2
3/23/00	h	W	9-0

**SERIES** 

Home: 3-0, Away: 0-0, Neutral: 0-0

## **WICHITA STATE**

GT LEADS 1-0

DATE	H/A	RESULT	SCORE
5/8/15	n	W	4-3

**SERIES** 

Home: 0-0, Away: 0-0, Neutral: 1-0

## **WILLIAM & MARY**

WILLIAM & MARY LEADS 4-1				
DATE	H/A	RESULT	SCORE	
3/10/87	h	L	0-6	
3/10/92	h	L	0-9	
1/31/04	n	L	(#14) 3-4	
2/10/07	n	L	(#25) 3-4	
1/23/16	h	W	(#46) 4-1	

**SERIES** 

Home: 1-2, Away: 0-0, Neutral: 0-2

## **WINTHROP**

GT I	LEAI	DS	3-0

DATE	H/A	RESULT	SCORE
5/13/05	h	W	(#71) 4-0
5/12/18	h	W	4-0

2/2/19	h	W	4-3
2/2/10	11	v v	7 0

### **SERIES**

Home: 3-0, Away: 0-0, Neutral: 0-0

## **WISCONSIN**

GT LEADS 4-0				
DATE	H/A	RESULT	SCORE	
2/3/06	n	W	(#52) 7-0	
2/7/08	n	W	(#75) 4-0	
2/14/10	а	W	6-1	

W

W

### 1/25/20 **SERIES**

Home: 0-0, Away: 1-0, Neutral: 3-0

### YALE GT LEADS 1-0 DATE H/A RESULT **SCORE**

5/11/13 **SERIES** 

Home: 0-0, Away: 0-0, Neutral: 1-0

n

## **YOUNG HARRIS**

GT	LEADS	2-0
DΛ	TE .	Н/Λ

DATE	H/A	RESULT	SCORE
1980		W	5-1
1980		W	6-3

**SERIES** 

Home: 0-0, Away: 0-0, Neutral: 0-0



## **HOYLENE NOBLE**

**Head Coach:** 1977-78

**Seasons:** 2 **Record:** 8-6 (.571)

1977 (2-3, AIAW III)				
DATE	RESULT	SCORE	OPPONENT	
	L	4-5	Spelman	
	L	1-8	Emory	
	L	1-8	Emory	
	W	6-3	Oglethorpe	
	W	7-2	Spelman	

1978 (6	-3, AIAW I	II)	
DATE	RESULT	SCORE	OPPONENT
	W	5-4	Georgia State
	L	3-6	Berry
	W	9-0	Oglethorpe
	W	9-0	Mercer-Atlanta
	L	4-5	Berry
	W	6-3	Georgia State
	W	9-0	Tift College
	W	6-3	Shorter
	L	2-7	Emory

## **JULIE WREGE**

Head Coach: 1979-85, 1992

Seasons: 8

**Record:** 86-75 (.534)

### 1979 (5-6, AIAW III)

#6 in Georgia; Carol Berger & Kathy Seger participated in AIAW Region III Championships

DATE	RESULT	SCORE	OPPONENT
	L	2-7	Shorter
	L	3-6	Brenau
	L	3-6	Columbus
	W	5-4	Shorter
	W	5-4	Augusta
	W	9-0	Mercer-Atlanta
	L	3-6	Emory
	L	2-7	Valdosta State
	W	6-3	Agnes Scott
	W	5-4	Columbus
	L	3-6	Brenau

### 1980 (11-6, AIAW III)

#2 in Georgia, #3 in AIAW Region III; Kathy Seger qualified for the AIAW Nationals, placed sixth

ONENT
olumbus
ng Harris
Spelman
Shorter
gia State
Hope
College
Emory
es Scott
ng State
ng Harris
olumbus
r-Atlanta
Berry
lethorpe
gia State
lethorpe
ng olu r-/ gia

### 1981 (13-4, AIAW III)

#1 in Georgia, #1 in AIAW Region III,; #15 in the nation

# 1 111 UC	uryia, π r iir	uzavi i iegivii iii,	, # 10 111 1116 HallOH
DATE	RESULT	SCORE	OPPONENT
	W	8-1	Brenau
	W	8-1	Armstrong State

W	5-4	Florida Jr. College
W	8-1	Tift
W	5-4	Huntingdon
W	9-0	Armstrong State
L	4-5	Shorter
W	5-3	Georgia State
W	8-1	Oglethorpe
W	9-0	Berry
L	0-9	Columbus
W	9-0	North Georgia
W	9-0	Georgia Southwestern
W	9-0	Agnes Scott
L	4-5	Shorter
W	7-2	Emory
L	2-7	Birmingham Southern

### 1982 (10-6, AIAW III)

#2 in Georgia; #3 in AIAW Region III DATE RESULT SCORE OPPONENT Valdosta State 4-5 W 5-4 Abraham Baldwin 1-8 Shorter W 8-1 Brenau Emory Armstrong State W 5-4 Calvin North Georgia W 7-2 W 8-1 Augusta W 9-0 Georgia Southwestern W Brenau 1-8 Shorter W Tift College 8-1 Birmingham So. 1-8 W 5-4 Agnes Scott W 5-4 Berry College

1983 (11-9, NCAA	II)	
DATE RESULT	SCORE	OPPONENT
W	7-2	Valdosta State
L	3-6	Abraham Baldwin
W	6-3	Middle Georgia
W	9-0	Oglethorpe
L	0-9	Presbyterian
L	0-9	Flagler
W	9-0	Kennesaw
L	3-6	Augustana
W	9-0	Oglethorpe
L	4-5	Georgia State
W	6-3	North Georgia
L	2-7	Brenau
W	8-1	Tift College
W	6-3	Armstrong State
W	5-4	West Georgia
L	2-7	Shorter
L	3-6	Erskine
L	0-9	Emory
W	7-2	Berry
W	6-2	Univ. of the South

1984 (16-16, 0-7 ACC)			
DATE	RESULT	SCORE	OPPONENT
0.6	W	8-1	at Emory
0.13	W	9-0	at Brenau
0.14	W	6-3	Baylor
0.19	W	9-0	Agnes Scott
F. 17	L	0-9	Coll. of Charleston
F. 18	L	0-9	at Auburn@
F. 19	L	0-9	Chattanooga@
F. 23	L	4-5	Emory
F. 25	L	3-6	at Columbus
F. 26	L	0-9	at Alabama
F. 28	W	8-0	Kennesaw
M. 3	L	0-9	Clemson
M. 6	W	7-2	Brenau
M. 7	W	9-0	Sienna Heights
M. 8	W	6-3	Shorter
M. 18	L	4-5	Vanderbilt
M. 22	L	0-9	at Wake Forest
M. 23	L	0-9	at North Carolina
M. 24	L	1-8	vs. Virginia#
M. 25	L	0-9	at Duke

M. 26	L	3-6	at NC State
M. 31	W	6-0	Berry^
M. 31	W	6-0	Spelman^
A. 1	W	6-3	Georgia Southern
A. 2	L	0-6	Georgia ^
A. 4	W	5-4	Furman
A. 12	L	2-7	vs. Maryland%
A. 13			ACC Championships (8th)
A. 25	L	2-7	UAB
A. 26	W	9-0	Berry
M. 1	W	9-0	Oglethorpe
M. 2	W	9-0	at Agnes Scott
M. 5	W	9-0	Armstrong State
@at Auburn Spring Invitational # at Durham, N.C. ^ doubles not played			

1985	(16-13, 0-7	ACC)
DATE	RESULT	SC0
0 40	147	

% at Winston-Salem, N.C.

DATE	RESULT	SCORE	OPPONENT
0.16	W	9-0	Agnes Scott
0. 23	W	8-1	at Emory
0. 25	W	9-0	at Brenau
0.31	L	3-6	Auburn
N. 16	L	1-6	at Florida State
N. 17	W	5-4	Alabama
N. 18	L	0-9	South Florida
F. 16	W	9-0	Valdosta State
F. 21	W	7-2	Emory
F. 23	W	5-4	at Furman
F. 24	L	1-8	at South Carolina
M. 2	W	6-0	Georgia State
M. 3	W	6-0	Emory
M. 4	W	6-3	Georgia Southern
M. 8	L	2-7	Wake Forest
M. 9	W	9-0	Appalachian St.
M. 13	L	1-8	at Clemson
M. 14	L	def.	Miami (Fla.)
M. 24	W	8-1	Davidson
M. 25	L	1-8	Minnesota
M. 27	L	1-8	at Maryland
M. 28	W	8-1	at Georgetown
M. 30	L	0-9	at Virginia
A. 1	L	2-7	NC State
A. 2	W	def.	Kennesaw
A. 3	W	8-1	Georgia State
A. 4	W	8-1	Brenau
A. 5	L	0-9	North Carolina
A. 6	L	1-8	Duke

## **RICK DAVISON**

**Head Coach:** 1986-91

Seasons: 6

M. 27

**Record:** 79-88 (.473)

	4-16, 1-6		
DATE	RESULT	SCORE	OPPONENT
0.4	L	1-8	at Minnesota
0. 5	L	2-7	at Iowa
0.16	W	5-4	at Auburn
0.30	W	8-1	Emory
N. 1	W	7-2	at UAB
N. 2	W	6-3	Memphis State
F. 1	L	0-9	Georgia
F. 8	L	0-9	at North Carolina
F. 9	L	2-7	at Wake Forest
F. 12	W	9-0	Georgia State
F.14	W	5-4	Furman
F. 21	L	0-9	at Duke
F. 22	L	1-8	at NC State
F. 28	W	5-1	Georgia Southern
M. 1	W	9-0	Presbyterian
M. 3	L	4-5	Vanderbilt
M. 8	W	6-0	vs. Berry^
M. 9	W	6-0	vs. Georgia Southern^
M. 10	W	5-1	Columbus^
M. 25	L	4-5	Virginia Tech
M. 26	L	2-7	at Florida State

at Rollins



M. 28	W	9-0	at Central Fla.
A. 1	W	6-3	Emory
A. 3	L	0-9	Clemson
A. 5	L	0-9	VirginiaA.
6	W	5-4	Maryland
A. 11	L	0-9	vs. Duke*
A. 12	L	2-7	vs. Virginia*
A. 13	L	2-7	vs. Maryland*
^Georgia C	Collegiates		
*ACC Cham	nnionshins		

1987 (8	-22, 0-7 A	CC)	
DATE	RESULT	SCORE	OPPONENT
0.14	W	8-1	at Emory
N. 8	W	9-0	Georgia State
N. 8	L	2-7	Alabama
N. 9	L	4-5	Peace College
F. 6	L	1-6	at Alabama^
F. 7	W	6-0	vs. Southern Miss^
F. 7	W	5-2	vs. Memphis State^
F. 11	W	9-0	Georgia State
F. 14	W	8-1	UAB
F. 15	L	4-5	at Furman
F. 20	L	0-6	Auburn
F. 22	L	1-8	Wake Forest
F. 25	W	6-3	Columbus College
F. 27	L	3-6	at Maryland
F. 28	L	1-8	at Virginia
M. 4	L	1-8	NC State
M. 10	L	0-6	William & Mary
M. 11	L	1-6	at Clemson
M. 13	L	4-5	Baylor
M. 22	L	2-5	Virginia Tech
M. 23	L	0-7	at North Florida
M. 26	L	2-5	at Flagler
M. 29	L	1-8	Duke
A. 3	L	0-9	North Carolina
A. 5	L	0-9	Mississippi State
A. 8	L	0-9	at Georgia
A. 10	L	2-7	vs. North Carolina*
A. 11	L	2-7	vs. NC State*
A. 12	L	4-5	vs. Maryland*
A. 14	W	5-0	Emory
^University	of Alabama Q	uad Meet	

1988 (1	5-13, 1-6	ACC/7th)			
DATE	RESULT	SCORE	OPPONENT		
F. 5	W	6-3	Furman		
F. 10	L	0-9	Georgia		
F. 20	L	0-9	at Alabama		
F. 21	W	6-3	at UAB		
F. 24	L	2-7	Auburn		
F. 26	L	0-9	at North Carolina		
F. 27	L	3-6	at NC State		
F. 29	W	5-4	Richmond		
M. 5	W	7-2	Virginia Tech		
M. 6	W	5-4	South Alabama		
M. 8	W	9-0	Baylor		
M. 22	W	forfeit	at Tampa		
M. 23	L	3-6	at South Florida		
M. 24	W	6-3	at Rollins		
M. 26	W	6-3	Virginia		
M. 27	L	4-5	Maryland		
M. 30	L	2-7	Clemson		
A. 2	L	1-8	at Duke		
A. 3	L	1-8	at Wake Forest		
A. 5	W	9-0	Georgia Southern		
A. 7	W	9-0	Georgia State		
A. 8	W	6-3	Columbus College		
A. 9	W	5-4	North Florida		
A. 10	L	2-7	Tennessee		
A. 12	W	9-0	at Emory		
A. 15	L	3-6	vs. Duke*		
A. 16	L	4-5	vs. North Carolina*		
A. 17	W	7-2	vs. NC State*		
* ACC Cha	* ACC Championships, Durham, N.C.				

OPPONENT

Davidson

Alabama

\*ACC Championships, Raleigh, N.C.

1989 (17-11, 2-5 ACC/7th)

RESULT

W

W

SCORE

9-0

DATE

F. 28

F. 29

F. 10	W	8-1	at Florida International
F. 12	W	9-0	at Florida Atlantic
F. 16	Ĺ	3-6	Auburn
F. 19		1-5	South Alabama
F. 24	W	9-0	Samford
F. 25	W	9-0	Emory
F. 26	W	9-0	Georgia State
M. 3	W	6-3	Vanderbilt
M. 4	L	2-7	North Carolina
M. 9	L	1-8	at Clemson
M. 10	W	6-3	Kansas
M. 12	W	5-4	Wake Forest
M. 20	L	4-5	at North Florida
M. 21	W	6-3	at Rollins
M. 22	W	9-0	at Central Florida
M. 24	W	7-1	Colorado
M. 26	L	4-5	Duke
M. 29	W	forfeit	Columbus
A. 1	L	3-6	at Maryland
A. 2	L	4-5	at Virginia
A. 7	W	6-3	UAB
A. 9	W	5-3	NC State
A. 11	L	0-9	at Georgia
A. 14	L	2-7	vs. Clemson*
A. 15	L	3-6	vs. Maryland*
A. 16	W	8-1	vs. NC State*
* ACC Tour	nament, Atlant	a, Ga.	

	7-10, 4-3		
DATE	RESULT	SCORE	OPPONENT
F. 2	W	9-0	Brenau
F. 3	W	8-1	Emory
F. 9	W	7-2	Rollins
F. 10	W	7-2	Furman
F. 11	W	6-3	AubumF
15	W	9-1	Georgia State
F. 18	L	1-5	at Alabama
F. 25	L	2-7	vs. Mississippi#
F. 26	L	1-5	at Florida State#
M. 2	W	5-1	Chattanooga
M. 3	W	forfeit	Murray State
M. 4	W	5-4	North Florida
M. 8	W	6-0	Samford
M. 12	L	4-5	Kansas
M. 16	W	6-0	UAB
M. 18	W	7-2	Maryland
M. 26	W	6-0	Loyola Marymount
M. 27	L	4-5	at UNLV
M. 30	W	5-3	South Alabama
M. 31	W	6-3	at Wake Forest
A. 1	W	9-0	at NC State
A. 4	L	1-8	Clemson
A. 7	L	1-8	at North Carolina
A. 8	L	0-9	at Duke
A. 11	L	0-6	Georgia
A. 13	W	8-1	Virginia
A. 20	Ĺ	2-5	vs. Wake Forest*
	minole Invitation	nal, Tallahassee, Fla.	
		ollege Park, Md.	

	1991 (8-16, 3-3 ACC/5th)			
OPPONENT	SCORE	RESULT	DATE	
LSU	1-8	L	F. 4	
Emory	9-0	W	F. 9	
Boston College	4-5	L	F. 24	
at Clemson	1-8	L	M. 1	
Coll. of Charleston	6-0	W	M. 2	
South Florida	0-6	L	M. 3	
at Auburn	3-6	L	M. 6	
Florida Int.'I	9-0	W	M. 8	
Mississippi	0-7	L	M. 9	
Miami	1-7	L	M. 10	
Duke	0-9	L	M. 13	
at Furman	0-6	L	M. 15	
at South Carolina	2-7	L	M. 16	
Washington	3-6	L	M. 24	
at UC Santa Barbara	4-5	L	M. 25	
at Long Beach St.	8-1	W	M. 27	
Wake Forest	4-5	L	M. 29	
NE Louisiana	6-3	W	A. 1	
NC State	8-1	W	A. 5	
Name Oscalisa	F 4	14/	A C	

North Carolina

A. 7	L	4-5	Mississippi St.	
A. 9	L	0-6	at Georgia	
A. 12	W	6-3	at Maryland	
A. 19	L	1-5	vs. Wake Forest*	
* ACC Championships, Chapel Hill, N.C.				

## **JULIE WREGE**

**Head Coach:** 1979-85, 1992

Seasons: 8

**Record:** 86-75 (.534)

	-15, 1-7 A				
DATE	RESULT	SCORE	OPPONENT		
F. 9	W	8-1	Emory		
F. 13	L	0-9	Georgia		
F. 22	L	3-6	College of Charleston		
F. 28	L	0-9	Clemson		
F. 29	L	2-7	Virginia		
M. 1	L	3-6	NE Louisiana		
M. 7	L	3-6	Furman		
M. 10	L	0-9	William & Mary		
M. 14	W	5-4	Maryland		
M. 24	L	0-6	at Florida International		
M. 27	L	1-8	at Florida State		
M. 29	L	1-8	Auburn		
A. 3	L	0-9	at Wake Forest		
A. 4	L	0-9	at Duke		
A. 9	W	6-0	UAB		
A. 11	L	4-5	at NC State		
A. 12	L	0-9	at North Carolina		
A. 16	W	5-4	vs. Maryland*		
A. 17	L	1-5	vs. Ďuke*		
* ACC Championships, Charlotte, N.C.					

## JANEY STRAUSE

**Head Coach:** 1993-94

Seasons: 2

**Record:** 12-35 (.255)

1993 (6-15, 2-6 ACC/7th)			
DATE	RESULT	SCORE	OPPONENT
J. 24	L	1-8	Florida State
J. 31	L	0-9	at Auburn
F. 6	W	7-2	Emory
F. 7	L	3-5	Florida International
F. 18	L	0-9	at #7 Georgia
F. 20	L	4-5	Davidson
F. 21	L	3-6	at College of Charleston
F. 24	L	0-9	at #23 Clemson
F. 27	W	5-4	Georgia State
F. 28	L	4-5	UAB
M. 4	W	6-3	NC State
M. 5	L	3-6	at Furman
M. 22	L	3-6	at Rice
M. 23	W	8-1	at Lamar
M. 26	W	5-4	at Tulane
A. 1	L	1-8	#3 Duke
A. 4	L	2-7	Wake Forest
A. 9	L	1-8	at #22 Virginia
A. 10	W	5-1	at Maryland
A. 17	L	3-6	North Carolina
A. 23	L	0-6	vs. #13 Clemson*
* ACC Cha	impionships, Ch	arlotte, N.C.	

1994 (6-17, 1-7 ACC/8th)					
DATE	RESULT	SCORE	OPPONENT		
F. 3	L	2-7	Florida International		
F. 5	L	0-9	at Florida State		
F. 11	L	0-9	Auburn		
F. 12	W	9-0	Emory		
F. 19	W	6-3	Coll. of Charleston		
F. 20	L	0-6	Vanderbilt		
F. 26	L	0-9	at Wake Forest		
F. 27	L	0-9	at NC State		
M. 4	L	1-8	Davidson		
M. 12	L	0-9	Virginia		



M. 13 M. 21 M. 22 M. 25 M. 30 A. 5 A. 9 A. 10 A. 13 A. 16 A. 17 A. 21	W W L L L L W L W L W W	6-3 6-3 4-5 0-5 1-8 0-9 2-7 forfeit 3-6 0-9 0-9 5-2	Maryland at Long Beach State at Cal State Fullerton Northwestern SW Louisiana Clemson Furman Charlotte Georgia State at North Carolina at Duke vs. Maryland*
A. 21 A. 22 * ACC Cham	L	0-6	vs. Maryland* vs. Duke*

## **SUE HUTCHINSON**

**Head Coach:** 1995-99

Seasons: 5

**Record:** 56-53 (.541)

	0-11, 0-8		
DATE	RESULT	SCORE	OPPONENT
F. 4	W	8-1	Middle Tenn. State
F. 7	L	0-9	at #24 Clemson
F. 25	L	2-7	Mobile
F. 27	W	5-4	W. Michigan
F. 28	W	7-0	Emory
M. 3	L	2-5	Georgia Southern
M. 6	W	7-0	West Virginia
M. 8	W	5-2	Old Dominion
M. 11	L	2-7	#45 NC State
M. 12	L	0-9	#10 Duke
M. 23	W	5-4	at College of Charleston
M. 24	W	7-0	at Davidson
M. 28	W	6-1	Chattanooga
A. 1	L	3-6	at Virginia
A. 2	L	3-6	at Maryland
A.5	W	6-1	at Furman
A. 8	L	2-7	North Carolina
A. 9	L	1-8	#9 Wake Forest
A. 11	L	0-6	at Florida State
A. 15	W	7-2	East Tenn. State
A. 20	L	2-5	vs. Maryland*
* ACC Cha	mpionships, G	ireenwood, S.C.	·

1996 (9	-13, 0-8 A		
DATE `	RESULT	SCORE	OPPONENT
F. 2	W	8-1	Middle Tenn. State
F. 10	L	2-7	at Alabama
F. 11	L	2-5	at UAB
F. 18	L	4-5	Samford
F. 20	W	7-0	Emory
F. 23	W	6-1	Davidson
F. 24	L	4-5	Virginia
F. 25	W	6-3	College of Charleston
M. 2	L	1-8	at NC State
M. 3	L	0-9	at Wake Forest
M. 6	W	5-2	Old Dominion
M. 18	L	1-8	Maryland
M. 21	W	5-4	at Central Florida
M. 22	W	9-0	at Stetson
M. 30	L	0-9	at Duke
M. 31	L	0-9	at North Carolina
A. 4	W	6-1	East Tenn. State
A. 6	L	2-5	Georgia Southern
A. 9	L	2-7	Clemson
A. 13	L	1-8	at Florida State
A. 14	W	4-3	Furman
A. 18	L	3-6	vs. NC State*
* ACC Char	mpionships, G	reenwood, S.C.	

### 1997 (12-10, 2-6 ACC/6th)

Final ITA National Rank: 65

FIIIdI IIA	Nauviai naiir		
DATE	RESULT	SCORE	OPPONENT
F. 1	W	5-4	Middle Tenn. State
F. 2	L	0-7	#21 Alabama
F. 8	L	1-8	at #35 South Florida
F. 9	L	4-5	at Central Florida
F. 15	W	7-2	#62 NC State

F. 16	W	5-4	College of Charleston
F. 22	L	1-8	at #52 Florida State
F. 26	W	5-4	at #26 Clemson
F. 28	W	7-2	Georgia Southern
M. 2	W	9-0	UAB
M. 7	W	7-2	West Virginia
M. 8	L	0-9	#4 Duke
M. 13	W	7-2	Old Dominion
M. 23	W	7-2	#65 W. Michigan
M. 26	L	2-7	at Virginia
M. 28	L	4-5	at Maryland
A. 2	W	7-2	Chattanooga
A. 5	L	3-6	North Carolina
A. 6	L	0-9	#9 Wake Forest
A. 9	W	6-2	at Furman
A. 11	W	8-1	Davidson
A. 18	L	1-5	vs. Florida State*
* ACC Char	mpionships. No	orcross. Ga.	

### 1998 (13-8, 2-6 ACC/7th)

Final ITA National Rank: 62

		0_	
DATE	RESULT	SCORE	OPPONENT
J. 31	W	5-2	Middle Tenn. State
F. 6	W	6-1	Davidson
F. 8	W	6-1	Tulane
F. 14	W	8-1	at #62 Alabama
F15	W	6-3	at #71 UAB
F. 21	W	5-4	#44 Florida State
F. 24	W	8-1	Chattanooga
F. 28	W	9-0	Georgia Southern
M. 7	L	4-5	at #57 NC State
M. 8	L	0-9	at #3 Duke
M. 12	W	9-0	Old Dominion
M. 22	W	9-0	Furman
M. 25	L	3-6	at #71 Houston
M. 27	W	7-2	at SMU
A. 4	L	2-7	at #10 Wake Forest
A. 5	W	5-4	at North Carolina
A. 8	L	2-7	#56 Clemson
A. 14	W	7-2	#75 Georgia State
A. 18	L	4-5	#34 Virginia
A. 19	L	3-6	#51 Maryland
A. 24	L	1-5	vs. #13 Wake Fores <b>t*</b>
* ACC Char	npionships, No	rcross, Ga.	

### 1999 (12-11, 2-6 ACC/t-7th)

\* ACC Championships, Norcross, Ga.

Final ITA National Rank: 43

DATE	RESULT	SCORE	OPPONENT
J. 31	W	4-3	Georgia State
F. 5	W	6-1	Davidson
F. 7	W	7-0	Middle Tenn. State
F. 11	L	0-9	at #3 Georgia
F. 13	L	4-5	#65 Alabama
F. 19	W	5-4	at #37 Indiana
F. 20	W	5-4	#35 Marquette^
F. 27	W	7-2	at Georgia Southern
M. 5	W	8-1	at Furman
M. 12	W	7-2	#61 NC State
M. 14	W	5-4	#51 TCU
M. 22	W	5-4	#46 Ohio State%
M. 25	L	2-7	at #25 Miami
M. 27	L	4-5	#27 North Carolina
M. 28	L	1-8	#2 Duke
A. 3	W	5-4	at #43 Virginia
A. 4	L	4-5	at #41 Maryland
A. 10	L	3-6	#18 Florida State
A. 11	L	2-7	#19 Wake Forest
A. 17	L	4-5	at Clemson
A. 18	L	4-5	#34 Virginia
A. 22	W	6-2	vs. #t64 NC State*
A. 23	L	0-5	vs. #4 Duke*
^ Bloomin	gton, Ind.		
% Miami. F	la.		

## **BRYAN SHELTON**

**Head Coach:** 2000-12

Seasons: 13

**Record:** 229-109 (.678)

### 2000 (14-8, 4-4 ACC/T-4th)

NCAA Tournament Second Round Final ITA National Rank: 29

Final IIA .	Nationai Kani	(; 29	
DATE	RESULT	SCORE	OPPONENT
J. 30	W	7-2	Middle Tenn. State
F. 6	W	6-3	#55 Indiana
F. 13	L	2-6	at #13 South Carolina
F. 18	W	9-0	Georgia State
F. 25	W	9-0	Georgia Southern
F. 26	W	9-0	Penn
M. 5	W	6-3	#47 Auburn
M. 6	W	9-0	Chattanooga
M. 11	W	8-1	at NC State
M. 12	L	3-6	at #3 Wake Forest
M. 18	W	5-4	#72 Furman
M. 21	L	0-9	#3 Georgia
M. 23	W	9-0	W. Michigan
M. 25	L	0-9	at #11 Duke
M. 26	L	4-5	at #51 North Carolina
A. 1	W	8-1	#55 Virginia
A. 2	W	6-2	#60 Maryland
A. 8	W	5-4	at #19 Florida State
A. 15	L	3-6	#26 Clemson
A. 21	L	3-5	vs. #22 Florida State*
M. 12	W	5-3	vs. #25 Washington\$
M. 13	L	0-6	at #9 UCLA\$
	mpionships, No		
\$ NCAA R	egion Champio	nships, Los Ange	les, Calif.

### 2001 (11-12, 4-4 ACC/5th)

NCAA Tournament First Round Final ITA National Rank: 46

DATE RESULT SCORE OPPONENT J. 28 1-6 at #11 Vanderbilt F. 9 W 7-0 Georgia State F. 16 5-2 at #68 Auburn W F. 18 #56 Midd. Tenn. St. W 5-2 F. 23 2-5 at #13 So. Alabama F. 24 3-4 #48 lowa M. 5 at #36 Florida Int'l 3-4 M. 6 W 4-3 at #38 Miami M. 8 W 5-2 #54 Virginia Tech M. 11 1-6 #20 So. Carolina M. 14 W 6-1 Houston M. 17 #19 Wake Forest M. 18 W 7-0 NC State M 24 W 6-1 at Furman M. 27 at #3 Georgia 1-6 M. 31 W 4-3 at Maryland A. 1 W at #54 Virginia A. 7 1-6 #61 Florida State A. 10 at Clemson W 5-2 A. 14 1-6 #2 Duke L #20 North Carolina A. 15 L 3-4 A. 20 2-4 #47 Florida St.\* #30 UCLA\$ \* ACC Championships, Orlando, Fla. \$ NCAA Region Championships, Fresno, Calif.

### 2002 (15-10, 3-5 ACC/5th)

NCAA Tournament Second Round Final ITA National Rank; 21

Jaime Wong participated in the NCAA Singles Championships

Jaiiie	vvuriy pariicipa	LEU III LITE INCH	A SITIGIES CHAITIPIUTISHIPS
DATE	RESULT	SCORE	OPPONENT
J. 25	L	1-6	#4 Vanderbilt
J. 27	W	6-1	Georgia State
J. 27	W	7-0	Chattanooga
F. 8	W	6-1	#43 lowa
F. 10	W	6-1	#25 South Alabama
F. 16	W	5-2	at # 39 South Carolina
F. 17	W	5-2	vs. #39 Harvard^
F. 23	L	2-5	#1 Georgia
F. 24	W	6-1	#62 Auburn



M. 3	W	6-1	at San Diego
M. 4	W	4-3	at #44 SDSU
M. 10	W	5-2	#75 Furman
M. 14	L	2-5	#25 VCU
M. 16	W	6-1	at NC State
M. 17	L	2-5	at #5 Wake Forest
M. 23	L	2-5	at #7 Duke
M. 24	L	2-5	at #8 North Carolina
M. 30	W	5-1	#48 Virginia
M. 31	W	5-2	#43 Maryland
A. 4	L	3-4	#44 Clemson
A. 6	L	1-6	at Florida State
A. 19	W	4-3	vs. #39 Clemson*
A. 20	L	2-4	vs. #4 Duke*
M. 10	W	4-2	vs. #34 Michigan\$
M. 11	L	1-4	at #17 Kentucky\$
A at Courth	Carolina		

<sup>^</sup> at South Carolina

### 2003 (14-7, 5-3 ACC/4th)

NCAA Tournament Second Round Final ITA National Rank: 31

Jaime Wong participated in the NCAA Singles Championships

oanno vvo	пу рапиора	cu iii uic ivor	vi onigios oriampionismps		
DATE	RESULT	SCORE	OPPONENT		
J. 29	W	7-0	Georgia State		
F. 1	L	3-4	at #27 South Alabama		
F. 2	W	5-2	at #32 Auburn		
F. 8	W	6-2	#61 lowa		
F. 15	L	1-6	at #10 Vanderbilt		
F. 16	W	5-2	at MTSU		
M. 8	W	6-1	at #72 Furman		
M. 9	W	5-2	NC State		
M. 12	W	7-0	#24 South Carolina		
M. 15	W	6-1	#66 Wake Forest		
M. 17	W	5-2	#30 Texas A&M		
M. 22	W	5-2	#34 Minnesota		
M. 28	W	4-3	at #22 Virginia		
M. 30	W	6-1	at Maryland		
A. 3	L	3-4	at #23 Clemson		
A. 5	W	5-2	#48 Florida State		
A. 12	L	2-5	#12 North Carolina		
A. 13	L	2-5	#5 Duke		
A. 18	L	3-4	vs. #34 Virginia*		
M. 9	W	4-0	vs. #54 Cal Poly\$		
M. 10	L	0-4	vs. #5 So. California\$		
* ACC Championships, Raleigh, N.C					

<sup>2004 (12-11, 4-4</sup> ACC/t-4th)

NCAA Tournament Second Round Final ITA National Rank: 40

Lyndsay Shosho participated in the NCAA Singles

\$ NCAA Region Championships, Los Angeles, Calif.

Championships

DATE	RESULT	SCORE	OPPONENT
J. 31	L	3-4	vs. #14 William & Mary#
F. 1	W	6-1	at #40 Minnesota#
F. 11	W	6-1	Middle Tenn. State
F. 14	L	3-4	at #68 Iowa
F. 19	W	5-2	#75 Auburn
F. 22	W	5-2	Georgia State
F. 29	W	6-1	at #34 San Diego State
M. 2	L	3-4	at #26 Pepperdine
M. 6	W	6-1	#29 Wake Forest
M. 7	W	4-3	#75 NC State
M. 11	L	3-4	#2 Georgia
M. 14	W	7-0	#39 Ohio State
M. 19	L	1-6	#4 Vanderbilt
M. 20	W	6-1	Furman
M. 27	W	7-0	#62 Virginia
M. 28	W	4-3	#60 Maryland
A. 1	L	3-4	#21 Clemson
A. 3	L	3-4	at #30 Florida State
A. 9	L	2-5	at #12 North Carolina
A. 10	L	1-6	at #4 Duke
A. 15	L	1-4	vs. #14 North Carolina*
M. 14	W	4-0	vs. #28 Alabama\$
M. 15	L	0-4	at #5 Georgia\$
# Minneso	ta Court Classic	)	

### 2005 (21-4, 9-1 ACC/1st) ACC Champions NCAA Tournament Sweet 16

Final ITA National Rank: 6

Kristi Miller participated in the NCAA Singles Championships Miller & Alison Silverio participated in the NCAA Doubles Chamnionehine

Unampio	insnips		
DATE	RESULT	SCORE	OPPONENT
J. 19	W	7-0	Georgia State
J. 29	W	5-2	#41 Baylor
F. 13	W	5-2	at #65 Ohio State
F. 16	W	4-3	#37 Alabama
F. 17	W	5-2	#39 Rice
F. 20	L	2-5	#18 Harvard
F. 26	L	0-7	at #6 Vanderbilt
M. 3	W	4-3	at #18 Clemson
M. 6	W	5-2	#47 South Alabama
M. 10	W	6-1	Virginia Tech
M. 12	W	4-3	at #32 Wake Forest
M. 13	W	7-0	at #71 NC State
M. 16	W	4-3	at #2 Georgia
A. 2	W	4-1	at #69 Virginia
А. З	W	5-2	at #59 Maryland
A. 9	W	5-2	#34 Florida State
A. 10	W	4-3	#9 Miami
A. 16	L	3-4	#16 Duke
A. 17	W	5-2	#13 North Carolina
A. 22	W	4-1	vs. #36 Florida State*
A. 23	W	4-2	vs. #13 North Carolina*
A. 24	W	4-3	vs. #12 Miami*
M. 13	W	4-0	#71 Winthrop\$
M. 14	W	4-0	#40 Pepperdine\$
M. 17	L	3-4	vs. #10 Texas!
* ACC Ch	ampionships, Ca	ary, N.C	

### 2006 (23-6, 9-2 ACC/1st) **ACC Champions**

### NCAA Tournament Sweet 16

Final ITA National Rank: 7

Kristi Miller & Lyndsay Shosho participated in the NCAA Singles Championships

Miller & Shosho participated in the NCAA Doubles

Championships

NATE RESULT

DATE	RESULT	SCORE	OPPONENT
F. 2	L	2-5	vs. #15 Texas%
F. 3	W	7-0	at #52 Wisconsin%
F. 4	W	6-1	vs. #12 Kentucky%
F. 18	W	5-2	at #55 Alabama
F. 19	W	7-0	at Auburn
F. 23	W	7-0	#58 Rice
F. 25	W	6-1	#18 Georgia
M. 1	W	4-3	#22 Clemson
M. 4	L	3-4	#6 Northwestern
M. 7	W	7-0	#12 Vanderbilt
M. 11	W	7-0	#71 Virginia Tech
M. 12	W	4-3	#64 Virginia
M. 15	W	7-0	at Furman
M. 21	W	4-3	at #57 Texas A&M
M. 23	L	1-6	at #11 Baylor
M. 25	W	7-0	#31 Maryland
M. 26	W	7-0	#61 Boston College
M. 31	W	4-3	at #5 Miami
A. 2	W	5-2	at #67 Florida State
A. 8	L	3-4	at #5 North Carolina
A. 9	L	2-5	at #14 Duke
A. 15	W	7-0	#16 Wake Forest
A. 16	W	7-0	#36 NC State
A. 21	W	4-0	vs. #38 NC State*
A. 22	W	4-1	vs. #17 Clemson*
A. 23	W	4-1	vs. #9 Miami*
M. 12	W	4-0	SE Louisiana \$
M. 13	W	4-0	#45 Penn \$
M. 18	L	0-4	vs. #9 Northwestern!
% ITA Tea	m Indoor Cham	pionships, Madiso	on, Wisc.

### 2007 (29-4, 10-1 ACC/1st) National Champions ACC Champions ITA Indoor Team Champions

Final ITA National Rank: 1

Kristi Miller & Whitney McCray participated in the NCAA Singles Championships

Miller & McCray and Alison Silverio & Amanda Craddock participated in the NCAA Doubles Championships

DATE	RESULT	SCORE	OPPONENT
F. 1	W	7-0	vs. #13 Pepperdine%
F. 2	W	4-3	vs. #7 North Carolina%
F. 3	W	4-3	vs. #1 Stanford%
F. 4	W	4-2	vs. #4 Notre Dame%
F. 10	L	3-4	vs. #25 William & Mary#
F. 11	W	7-0	at Illinois
F. 12	W	4-3	at #6 Northwestern
F. 17	W	7-0	#68 Auburn
F. 22	L	2-5	at #25 Vanderbilt
F. 24	W	6-1	#51 Denver
F. 28	L	2-5	at #12 Georgia
M. 3	L	3-4	at #13 Clemson
M. 9	W	7-0	at #67 Maryland
M. 11	W	7-0	at Boston College
M. 21	W	5-2	at #39 South Florida
M. 24	W	5-2	#9 Miami
M. 25	W	6-1	#15 Florida State
M. 31	W	4-3	#13 North Carolina
A. 1	W	4-3	#20 Duke
A. 7	W	5-2	at #15 Wake Forest
A. 8	W	6-1	at #45 NC State
A. 11	W	7-0	Furman
A. 14	W	7-0	at #55 Virginia Tech
A. 15	W	5-2	at #46 Virginia
A. 20	W	4-0	vs. #22 Duke*
A. 21	W	4-2	vs. #10 North Carolina*
A. 22	W	4-1	vs. #11 Miami*
M. 12	W	4-0	Furman\$
M. 13	W	4-0	#33 Kentucky\$
M. 18	W	4-2	vs. #14 Fresno State!
M. 20	W	6-0	vs. #7 Notre Dame!
M. 21	W	4-2	vs. #10 California!
M. 22	W	4-2	vs. #12 UCLA!
% ITA Tear	n Indoor Cham	nionehine N	Aadison Wisc

% ITA Team Indoor Championships, Madison, Wisc.

- \* ACC Championships, Cary, N.C
- \$ NCAA Region Championships, Atlanta, Ga.
- ! NCAA Championships, Athens, Ga.

### 2008 (22-6, 10-1 ACC/1st) ACC Regular Season Champions NCAA Tournament Elite Eight ITA Indoor Team Champions Amanda McDowell - NCAA Singles Champion

Final ITA National Rank: 6

Amanda McDowell, Kristi Miller , Kristen Flower, Maya Johansson and Whitney McCray participated in the NCAA Singles Championships

Miller & McCray participated in the NCAA Doubles

Championships				
DATE	RESULT	SCORE	OPPONENT	
J. 23	W	7-0	at #27 Auburn	
J. 26	W	7-0	#29 South Florida	
F. 2	L	1-6	#7 Northwestern	
F. 7	W	4-0	at #75 Wisconsin%	
F. 8	W	7-0	vs #6 Georgia%	
F. 9	W	4-3	vs. #1 Stanford%	
F. 10	W	4-2	vs. #3 Northwestern%	
F. 17	W	6-1	#29 Kentucky	
F. 23	L	3-4	#4 Georgia	
F. 27	W	6-1	#24 Clemson	
M. 1	W	5-2	at #16 Notre Dame	
M. 5	L	3-4	#20 Vanderbilt	
M. 9	W	6-1	at #11 Miami	
M. 21	W	5-2	at #13 North Carolina	
M. 22	L	3-4	at #9 Duke	
M. 29	W	7-0	#42 NC State	
M. 30	W	7-0	#30 Wake Forest	
A. 2	W	4-3	at #18 Florida State	
A. 5	W	7-0	#40 Virginia	

<sup>\*</sup> ACC Championships, Raleigh, N.C

<sup>\$</sup> NCAA Region Championships, Lexington, Ky

<sup>\*</sup> ACC Championships, Raleigh, N.C

<sup>\$</sup> NCAA Region Championships, Athens, Ga.

<sup>\$</sup> NCAA Region Championships, Atlanta, Ga.

<sup>!</sup> NCAA Championships, Athens, Ga.

<sup>\*</sup> ACC Championships, Cary, N.C.

<sup>\$</sup> NCAA Region Championships, Atlanta, Ga.

<sup>!</sup> NCAA Championships, Athens, Ga.

<sup>#</sup> at University of Illinois



A. 6	W	6-1	#51 Virginia Tech
A. 12	W	7-0	Boston College
A. 13	W	7-0	Maryland
A. 18	W	4-0	vs. #36 NC State*
A. 19	L	1-4	vs. #25 Clemson*
M. 9	W	4-0	vs. Alcorn State\$
M. 10	W	4-0	vs. #25 Tennessee\$
M.16	W	4-2	vs. #19 Texas!
M. 17	L	2-4	vs. Florida!
0/ ITA Toom	Indoor Char	nionabina Madia	on Mico

- % ITA Team Indoor Championships, Madison, Wisc.
- \* ACC Championships, Altamonte Springs, Fla.
- \$ NCAA Region Championships, Atlanta, Ga.
- ! NCAA Championships, Tulsa, Okla.

### 2009 (18-8, 9-2 ACC/4th) NCAA Tournament Sweet 16

Final ITA National Rank: 8

Amanda McDowell, Irina Falconi, Christy Striplin and Noelle Hickey participated in the NCAA Singles Championships McDowell, Falconi, Striplin & Hickey participated in the NCAA Doubles Championships

DOUDIES C	л ан прийны пр		
DATE	RESULT	SCORE	OPPONENT
J. 28	W	5-2	#27 Auburn
J. 30	W	5-2	#25 TCU
F. 1	W	4-2	#21 Arizona State
F. 13	W	4-3	vs. #13 Fresno State%
F. 14	L	2-5	vs #2 California%
F. 15	W	4-3	vs. #3 UCLA%
F. 22	L	2-5	#1 Northwestern%
F. 25	L	3-4	at #14 Clemson
M. 1	L	2-5	#7 Baylor
M. 7	W	5-2	#6 Miami
M. 8	W	5-2	#17 Florida State
M. 14	W	4-3	#4 Notre Dame
M. 19	L	1-6	at #3 Georgia
M. 21	W	5-2	#20 Virginia
M. 22	W	7-0	#51 Virginia Tech
M. 25	W	4-3	at #26 Vanderbilt
M. 28	W	7-0	at #34 Wake Forest
M. 29	W	6-1	at NC State
A. 4	W	6-1	Boston College
A. 5	W	7-0	Maryland
A. 10	W	5-2	vs. #19 North Carolina
A. 11	L	3-4	at #5 Duke
A. 17	L	3-4	vs. #17 Florida State*
M. 8	W	4-0	Jackson State\$
M. 9	W	4-1	#21 Ole Miss\$
M. 15	L	0-5	vs. #9 California!
O/ ITA T	1 1 01	2 12 NA P	14.6

- % ITA Team Indoor Championships, Madison, Wisc.
- \* ACC Championships, Altamonte Springs, Fla.
- \$ NCAA Region Championships, Atlanta, Ga.
- ! NCAA Championships, College Station, Texas

### 2010 (19-10, 5-5 ACC/7th) ACC Tournament Champions NCAA Tournament Second Round

Final ITA National Rank: 15

Irina Falconi participated in the NCAA Singles Championships Falconi & Sasha Krupina participated in the NCAA Doubles

Si iips		
RESULT	SCORE	OPPONENT
W	7-0	Chattanooga
W	7-0	at #35 Auburn
W	4-2	#29 Arizona State^
W	4-2	#34 Kentucky^
W	7-0	#31 Kentucky
L	2-5	vs. #3 California%
L	3-4	vs. #13 Tennessee%
W	6-1	at Wisconsin%
L	2-5	#12 Clemson
L	3-4	at #7 Notre Dame
L	1-6	at #2 Northwestern
W	6-1	North Texas
W	5-2	#12 Georgia
W	4-3	#17 Vanderbilt
L	2-5	at #11 Miami
L	3-4	#62 Wake Forest
W	4-3	#26 NC State
W	6-1	at Boston College
W	7-0	at Maryland
W	4-3	#7 Duke
	RESULT W W W W U L L W L L W W U L L W W W W W	RESULT         SCORE           W         7-0           W         7-0           W         4-2           W         4-2           W         7-0           L         2-5           L         3-4           W         6-1           L         3-4           L         1-6           W         6-1           W         5-2           W         4-3           L         2-5           L         3-4           W         4-3           W         6-1           W         6-1           W         7-0

#2 North Carolina	2-5	L	A. 11
at #31 Virginia	2-5	L	A. 17
at Virginia Tech	7-0	W	A. 18
vs. Virginia Tech*	4-1	W	A. 22
vs. #11 Miami*	4-3	W	A. 23
vs. #8 Clemson*	4-2	W	A. 24
vs. #1 North Carolina*	4-3	W	A. 25
Austin Peay\$	4-0	W	M. 14
#17 Mississinni\$	0-4	1	M 15

- % ITA Team Indoor Championships, Madison, Wisc.
- \* ACC Championships, Cary, N.C.
- \$ NCAA Region Championships, Atlanta, Ga.

### 2011 (15-11, 5-6 ACC/t-7th) NCAA Tournament Sweet 16

Final ITA National Rank: 13

IJillian O'Neill participated in the NCAA Singles Championships

DATE	RESULT	SCORE	OPPONENT
J. 23	W	5-2	#9 Northwestern
J. 29	W	5-2	#30 lowa
J. 30	W	4-2	#28 South Carolina
F. 5	L	2-5	at #16 Georgia
F. 13	W	7-0	#61 Auburn
F. 18	L	2-4	vs. #8 Michigan%
F. 19	L	1-4	vs. #5 California%
F. 20	W	4-2	vs. #18 Washington%
F. 26	L	2-5	#20 Florida State
M. 3	W	5-2	at #11 Clemson
M. 5	L	3-4	#12 Miami
M.19	W	4-3	at #16 Vanderbilt
M. 24	W	5-2	#19 Notre Dame
M. 26	W	4-3	at #20 NC State
M. 27	W	6-1	at #48 Wake Forest
A. 1	L	3-4	#28 Maryland
A. 3	W	7-0	#39 Boston College
A. 9	L	2-5	at #3 North Carolina
A. 10	L	2-5	at #4 Duke
A. 16	W	7-0	#52 Virginia Tech
A. 17	L	1-6	#17 Virginia
A. 21	W	4-1	vs. #32 Maryland*
A. 22	L	1-4	vs. #5 North Carolina*
M. 14	W	4-0	Jacksonville State^
M. 15	W	4-1	#17 Arizona State^
M. 20	L	3-4	vs. #3 Duke\$
O/ ITA To	om Indoor Cha	mnianabina Cha	rlotton illo Va

- % ITA Team Indoor Championships, Charlottesville, Va.
- \* ACC Championships, Cary, N.C.
- ^ NCAA 1st/2nd Rounds, Atlanta, Ga.
- \$ NCAA Sweet 16 Stanford, Calif.

### 2012 (16-12, 6-5 ACC/6th) **NCAA Tournament Sweet 16**

Final ITA National Rank: 20

Jillian O'Neill participated in the NCAA Singles Championships O'Neill & Alex Anghelescu participated in the NCAA Doubles

SCORE

Championships RESULT

DATE

J. 21	L	3-4	#7 Georgia
J. 22	W	6-1	#68 Memphis
J. 27	W	5-2	#54 Georgia State
J. 28	W	4-0	#27 South Carolina
F. 3	W	5-2	#51 Princeton
F. 10	L	2-4	vs. #4 UCLA%
F. 11	L	1-4	at #9 Virginia%
F. 12	L	2-4	vs. #8 North Carolina%
F. 24	W	5-2	at #9 Northwestern
F. 26	L	3-4	at #23 Notre Dame
M. 7	L	3-4	#26 Clemson
M. 14	W	5-2	at #62 Auburn
M. 17	W	5-2	at #39 Florida State
M. 21	L	2-5	at #6 Miami
M. 23	W	5-2	at #73 Maryland
M. 24	W	5-2	at #62 Boston College
M. 30	L	3-4	#8 North Carolina
A. 1	L	0-7	#3 Duke
A. 6	L	1-6	at #13 Virginia
A. 7	W	7-0	at #66 Virginia Tech
A. 14	W	6-1	#75 NC State
A. 15	W	7-0	Wake Forest
A. 19	W	4-0	vs. Maryland*
A. 20	W	4-3	vs. #9 Miami*
A. 21	L	3-4	vs. #8 North Carolina*
M. 11	W	4-1	vs. #38 Oklahoma State^

- 4-3 at #8 Alabama^ M. 17 0-4 vs. #9 California\$
- % ITA Team Indoor Championships, Charlottesville, Va.
- \* ACC Championships, Cary, N.C.
- ^ NCAA 1st/2nd Rounds, Tuscaloosa, Ala.
- \$ NCAA Sweet 16, Athens, Ga.

### **RODNEY HARMON**

Head Coach: 2013-pres.

Seasons: 10

**Record:** 180-91 (.664)

### 2013 (15-10, 7-4 ACC/5th) **NCAA Tournament Second Round**

Final ITA National Rank: 21

I II ICII I I I	iauoriai	I ICIIII. Z	. /	
DATE	RESU	JLT :	SCORE	OPPONENT
J. 17	W	4-3		#72 Syracuse
J. 26	L	3-4		vs. #18 Notre Dame%
J. 27	W	4-2		vs. #23 Tennessee%
F. 2	L	1-6		#21 Vanderbilt
F. 13	L	1-6		at #20 Clemson
F. 21	W	5-2		#58 Georgia State
F. 23	L	3-4		at #5 Georgia
M. 1	W	4-0		North Texas
M. 3	W	4-0		Miami (Oh)
M. 9	L	1-6		#13 Miami
M. 10	W	4-3		#16 Florida State
M. 16	L	2-5		#19 Notre Dame
M. 27	W	4-3		#11 Northwestern
M. 30	W	4-3		Boston College
M. 31	W	4-0		Maryland
A. 5	L	0-4		at #1 North Carolina
A. 6	W	4-0		at #6 Duke
A. 13	W	4-3		#17 Virginia
A. 14	W	4-0		Virginia Tech
A. 20	W	4-3		at Wake Forest
A. 21	W	4-3		at #44 NC State
A. 25	W	4-0		vs. Maryland*
A. 26	L	1-4		vs. 11 Miami*
M. 11	W	4-3		vs. #35 Yale^
M. 12	L	0-4		vs. #1 Florida^

- % ITA Kick-Off Weekend, Lincoln, Neb.
- \* ACC Championships, Cary, N.C.
- ^ NCAA 1st/2nd Rounds, Gainesville, Fla.

### 2014 (14-10, 9-5 ACC/6th) NCAA Tournament Second Round

Final ITA National Rank: 18

Megan Kurey & Kendal Woodard participated in the NCAA

Doubles Championships

OPPONENT

Doubles (	латри	risriips	
DATE	RESU	LT SCOR	RE OPPONENT
J. 25	W	4-0	at #25 Nebraska%
J. 26	L	3-4	vs. #16 Vanderbilt%
F. 1	W	4-0	Old Dominion
F. 15	W	5-2	at #27 Tennessee
F. 21	W	4-3	at #22 Notre Dame
F. 23	L	0-7	#7 Georgia
F. 28	W	5-2	at #34 Florida State
M. 2	L	0-7	at #20 Miami
M. 7	W	5-2	#46 Wake Forest
M. 14	L	3-4	at #45 Boston College
M. 16	W	7-0	at Maryland
M. 21	L	0-7	at #9 Northwestern
M. 28	L	1-6	#17 Clemson
M. 30	W	5-2	#64 NC State
A. 5	L	2-4	at #9 Virginia
A. 6	W	6-1	at #66 Virginia Tech
A. 11	W	7-0	Pittsburgh
A. 13	W	7-0	#68 Syracuse
A. 17	L	1-6	#7 North Carolina
A. 19	W	4-3	#1 Duke
A. 24	W	4-0	vs. #59 Virginia Tech*
A. 25	L	1-4	vs. #7 Virginia*
M. 9	W	4-0	vs. #39 Purdue^
M. 10	L	2-4	at #10 Vanderbilt^
% - ITA Kin	k-Off We	ekend Lincoln	Neh

- % ITA Kick-Off Weekend, Lincoln, Neb.
- \* ACC Championships, Cary, N.C.
- ^ NCAA 1st/2nd Rounds, Nashville, Tenn.



### 2015 (17-10, 9-5 ACC/6th)

### NCAA Tournament Second Round

Final ITA National Rank: 18

Paige Hourigan participated in the NCAA Singles Championships Hourigan & Kendal Woodard participated in the NCAA Doubles Championships

Champion	SHIPS		
DATE	RESULT	SCORE	OPPONENT
J. 24	W	4-1	#38 Columbia^
J. 25	L	3-4	#19 Oklahoma State^
J. 31	W	6-1	#59 USF
F. 14	L	3-4	#27 Ohio State
F. 15	W	5-2	#31 Tennessee
F. 21	L	1-4	at #3 Georgia
F. 27	L	2-5	at #1 North Carolina
M. 1	W	4-1	at NC State
M. 6	W	5-2	Louisville
M. 15	L	1-6	#14 Miami
M. 17	L	3-4	#67 Florida State
M. 22	W	4-3	#32 Notre Dame
M. 27	W	7-0	at Wake Forest
M. 29	W	4-3	at #17 Duke
A. 3	W	7-0	#37 Virginia Tech
A. 4	L	3-4	at #22 Clemson
A. 8	W	5-2	#23 Northwestern
A. 10	W	7-0	#49 Boston College
A. 12	L	2-5	#12 Virginia
A. 17	W	7-0	at Pitt
A. 19	W	5-2	at Syracuse
A. 23	W	4-0	vs. NC State*
A. 24	W	4-3	vs. #23 Duke*
A. 25	W	4-3	vs. #73 Florida State*
A. 26	L	0-4	vs. #10 Virginia*
M. 8	W	4-3	vs. #36 Wichita State &
M. 9	L	0-4	at #5 Florida &

- ^ ITA Kick-Off Weekend, Atlanta, Ga.
- \*- ACC Championships, Cary, N.C.
- & NCAA 1st/2nd Rounds, Gainesville, Fla.

## 2016 (19-9, 11-3 ACC/3rd) NCAA Tournament Round of 16

Final ITA National Rank: 16

Paige Hourigan and Johnnise Renaud participated in the NCAA Singles Championships

Singles C	nampionsnips		
DATE	RESULT	SCORE	OPPONENT
J. 10	W	7-0	UAB
J.23	W	4-1	#46 William & Mary^
J.24	L	4-2	#21 LSU^
J.29	L	0-7	at #11 Miami
J.31	W	5-1	Mercer
J.31	W	6-1	Kennesaw State
F.12	W	5-2	at #59 Tennessee
F.14	L	6-1	at #6 Ohio State
F.20	L	4-1	#4 Georgia
F.26	W	6-1	#44 NC State
F.28	L	4-3	at #53 Northwestern
M.6	W	6-1	at Boston College
M.11	W	7-0	#30 Syracuse
M.13	W	5-2	#22 Wake Forest
M.18	W	4-1	at #60 Florida State
M.25	W	6-1	#25 Clemson
M.27	W	6-1	Pittsburgh
A.1	L	4-3	at #31 Virginia Tech
A.3	W	4-3	at #12 Virginia
A.8	W	6-1	at Louisville
A.10	W	4-3	at #45 Notre Dame
A.15	W	4-3	#8 Duke
A.17	L	4-3	#2 North Carolina
A.22	W	4-0	vs. #47 Notre Dame*
A.23	L	4-2	vs. #7 Miami*
May13	W	4-1	vs. #39 Princeton&
May14	W	4-0	vs. #13 South Carolina&
May19	L	4-2	vs. #4 Ohio State!

- ^ ITA Kick-Off Weekend, Atlanta, Ga.
- \*- ACC Championships, Cary, N.C.
- & NCAA 1st/2nd Rounds, Columbia, S.C.
- ! NCAA Round of 16, Tulsa, Okla.

# 2017 (27-5, 13-1 ACC/T-1st) *NCAA Tournament Round of 16*

Final ITA National Rank: 9

Rasheeda McAdoo and Johnnise Renaud participated in the NCAA Singles Championships and NCAA Doubles Championships

Paige Hourigan and Kenya Jones participated in the NCAA Doubles Championships

DUUDIGS	υπαι πρισπωπιρε	)	
DATE	RESULT	SCORE	OPPONENT
J. 14	W	7-0	Portland%
J 15	W	6-1	at Oregon
J. 28	W	4-0	Penn^
J. 29	W	4-2	#24 UCLA^
F. 5	W	7-0	Tennessee
F. 10	L	0-4	#8 California#
F. 11	W	5-2	#19 Ole Miss#
F. 12	L	2-4	#14 Auburn#
F. 18	W	7-0	Chattanooga
F. 18	W	7-0	Georgia Southern
F. 24	W	4-3	at #13 Georgia
F. 26	W	5-2	#36 Florida State*
M. 3	W	6-1	#48 Virginia Tech*
M. 5	W	5-2	at Clemson*
M. 12	W	7-0	Louisville*
M. 14	W	5-2	#29 Miami*
M. 22	W	7-0	#47 Northwestern
M. 24	W	4-0	at Pitt*
M. 26	W	4-3	at Syracuse*
A. 1	W	4-3	at #4 North Carolina*
A. 2	W	6-1	at #29 Wake Forest*
A. 9	W	4-0	#33 Virginia*
A. 14	W	5-2	Boston College*
A. 15	W	7-0	#28 Notre Dame*
A. 21	W	7-0	at #28 NC State*
A. 22	L	3-4	at #15 Duke*
A. 28	W	4-0	vs. Wake Forest@
A. 29	W	4-2	vs. #12 Duke@
A. 30	L	3-4	vs. #5 North Carolina@
M. 13	W	4-0	Alabama State&
M. 14	W	4-0	#39 Northwestern&
M. 22	L	3-4	vs. #9 Oklahoma State!

- % Played at Oregon
- ^ ITA Kick-Off Weekend, Atlanta, Ga.
- # ITA National Team Indoor Championships New Haven, Conn.
- \*- ACC Conference Match
- @ ACC Championships Rome, Ga.
- & NCAA 1st/2nd Rounds, Atlanta, Ga.
- ! NCAA Round of 16, Athens, Ga.

## 2018 (25-6, 12-2 ACC/T-2nd) *NCAA Tournament Semifinals*

Final ITA National Rank: 5

Paige Hourigan and Kenya Jones participated in the NCAA Singles Championships and NCAA Doubles Championships

<i>Tarripionsnips</i>	and NCAA L	Joubles Championships
RESULT	SCORE	OPPONENT
W	4-1	USF^
W	4-1	Denver^
W	5-2	Oregon
W	4-2	vs. #10 Michigan#
L	2-4	vs. #6 Pepperdine#
W	4-2	vs. #3 Florida#
W	4-2	#6 Georgia
W	4-3	at #19 Florida State*
W	4-3	#24 Virginia*
W	7-0	Louisville*
L	2-4	at #8 Northwestern
L	3-4	#31 Miami*
W	7-0	vs. Cornell%
W	4-3	at #9 Texas Tech
W	4-3	at #1 North Carolina*
W	6-1	at #42 NC State*
W	5-2	Notre Dame*
L	3-4	at #34 Syracuse*
W	4-2	#3 Duke*
W	6-1	#27 Wake Forest*
W	6-1	at Pitt*
W	6-1	at Boston College*
W	4-1	at Virginia Tech*
W	4-0	#48 Clemson*
W	4-2	vs. #27 Syracuse@
	RESULT W W W W W W W W W W W W W W U L U W W W W	W 4-1 W 4-1 W 5-2 W 4-2 L 2-4 W 4-2 W 4-3 W 4-3 W 7-0 L 2-4 L 3-4 W 7-0 W 4-3 W 5-2 L 3-4 W 6-1 W 6-1 W 6-1 W 6-1 W 4-1 W 4-0

- vs. #2 North Carolina@ 3-4 M11 W 4-0 Eastern Kentucky& M12 4-0 Winthrop& M17 vs. #12 Pepperdine! W 4-3 M19 W vs. #14 UCI A! 4-3 M21 2-4 vs. #2 Vanderbilt!
- %-Played at Texas Tech (Lubbock, Texas)
- ^ ITA Kick-Off Weekend, Atlanta, Ga.
- # ITA National Team Indoor Championships Madison, Wisc.
- \* ACC Conference Match
- @ ACC Championships Cary, N.C.
- & NCAA 1st/2nd Rounds, Atlanta, Ga.
- ! NCAA Round of 16, Round of 8, Semifinals Winston-Salem, N.C.

## 2019 (13-13, 7-7 ACC/8th) *NCAA Tournament Round of 16*

Final ITA National Rank: 35

DATE	RESULT	SCORE	OPPONENT
J.26	L	0-4	Ohio State^
J.27	L	3-4	Auburn^
J.30	L	1-4	#20 Texas Tech
F.2	W	4-3	Winthrop
F.15	W	7-0	Georgia State
F.16	W	5-2	#11 Northwestern
F.23	L	0-4	at #1 Georgia
F.24	W	7-0	Pitt*
M.1	L	1-6	at #3 Duke*
M.3	W	4-3	#27 Syracuse*
M.8	L	0-7	at #19 Wake Forest*
M.10	W	4-0	at Louisville*
M.15	L	3-4	#22 Florida State*
M.17	L	1-6	at #27 Miami*
M.22	W	7-0	Virginia Tech*
M.24	W	5-2	Boston College*
M.29	W	5-2	at #42 Notre Dame*
M.31	L	0-7	at #27 Virginia*
A.2	W	4-0	at North Alabama
A.2	W	4-0	at North Alabama
A.7	W	4-3	at Clemson*
A.12	L	1-4	#1 North Carolina*
A.14	L	3-4	#9 NC State*
A.18	L	3-4	vs. #30 Syracuse@
M.3	W	4-3	vs. #25 Ohio State&
M.4	L	0-4	at #8 Vanderbilt&

- ^ ITA Kick-Off Weekend, Atlanta, Ga.
- \* ACC Conference Match
- @ ACC Championships Cary, N.C.
- & NCAA 1st/2nd Rounds, Nasvhille, Tenn.

### 2020 (15-6, 5-2 ACC/5th) \*Season canceled March 17, 2020 due to COVID-19

Final ITA National Rank: 9

FINAL LIA IN	iationai Kank:	9	
DATE	RESULT	SCORE	OPPONENT
J.11	W	4-0	Kennesaw State
J.11	W	4-0	Kennesaw State
J.18	W	4-3	at Furman
J.18	W	4-0	vs. Presbyterian!
J.21	W	7-0	Mercer
J.21	W	4-0	Mercer
J.25	W	4-0	vs. # Wisconsin^
J.26	W	4-1	at #13 South Carolina^
J.30	L	1-4	#3 Georgia
F.1	L	2-5	#7 Texas
F.7	W	4-1	vs. #12 Ohio State&
F.8	L	1-4	vs. #1 Stanford&
F.9	L	2-4	vs. #9 Florida State&
F.14	L	2-5	Miami*
F.16	W	4-2	at Northwestern
F.21	W	4-3	#9 Virginia*
F.23	W	6-1	at #49 Boston College*
F.28	W	5-2	#42 Clemson*
M.1	W	6-1	#12 Wake Forest*
M.6	L	1-6	at #1 North Carolina*
M.8	W	6-1	at #41 Virginia Tech*

- ! Played at Furman University
- ^ ITA Kick-Off Weekend, Columbia, S.C.
- & ITA National Team Indoor Championships Chicago, III.
- \* ACC Conference Match



### 2021 (20-11, 8-5 ACC/6th) NCAA Tournament Sweet 16

Final ITA National Rank: 10

FINAI IIA	Nauonai Rank:	10	
DATE	RESULT	SCORE	OPPONENT
J.18	W	7-0	vs. Memphis!
J. 23	W	4-3	#14 South Carolina^
J. 24	W	4-3	#6 Duke ^
J. 29	W	5-2	UAB
J. 29	W	5-2	Kennesaw State
J. 31	W	5-2	Auburn
F. 5	L	2-4	#5 Pepperdine&
F. 6	L	3-4	#9 Ohio State&
F. 7	W	4-3	#10 Oklahoma State&
F. 11	L	1-4	at #5 Georgia
F. 14	L	2-4	#15 Vanderbilt
F. 20	W	4-3	Miami*
F. 21	L	2-5	#6 Florida State*
F. 27	W	4-3	at Clemson*
M. 6	L	0-7	at #32 Wake Forest*
M. 7	W	4-3	at #11 NC State*
M. 12	W	5-2	#6 Duke*
M. 14	L	1-6	#1 North Carolina*
M. 20	W	6-1	at Virginia Tech*
M. 21	L	2-5	at #15 Virginia*
A. 2	L	3-4	Syracuse*
A. 9	W	5-2	at Louisville*
A. 11	W	4-3	at #46 Notre Dame*
A. 18	W	7-0	Boston College*
A. 22	W	4-0	vs. Virginia Tech@
A. 23	W	4-2	vs. #4 NC State@
A. 24	W	4-3	vs. #24/20 Miami@
A. 25	L	1-4	vs. #1 North Carolina@
M. 7	W	5-0	vs. Georgia Southern&
M. 8	W	4-0	vs. North Florida&
M. 16	L	0-4	vs. #4 UCLA%

### 2022 (15-11, 8-5 ACC/6th)

### NCAA Tournament Second Round

Final ITA National Rank: 32

Carol Lee participated in the NCAA Singles Championships Carol Lee & Kate Sharabura; Ava Hrastar & Kylie Bilchev

participated in the NCAA Doubles Championships RESULT SCORE

participated in the NOAA Doubles Championships					
DATE	RESULT	SCORE	OPPONENT		
J. 29	L	4-3	Old Dominion^		
J. 30	L	4-3	#14 Michigan^		
F. 4	L	5-2	at #14 Auburn		
F. 6	W	4-3	Northwestern		
F. 17	W	7-0	at Chattanooga		
F. 21	W	7-0	Mercer		
F. 25	L	4-3	at #15 Miami*		
F. 27	W	4-3	at #44 Florida State*		
M. 4	W	5-2	at Syracuse*		
M. 6	W	6-1	at Boston College*		
M. 11	W	5-2	Louisville*		
M. 13	W	6-1	#35 Notre Dame*		
M. 18	W	5-2	#21 Wake Forest*		
M. 20	L	5-2	#2 NC State*		
M. 26	W	5-0	at College of Charleston		
M. 26	W	4-0	at Charleston Southern		
M. 30	L	4-0	#10 Georgia		
A. 2	W	5-2	Clemson*		
A. 8	L	5-2	at #10 Duke*		
A. 10	L	7-0	at #1 North Carolina*		
A. 15	W	7-0	Virginia Tech*		
A. 17	L	5-2	#8 Virginia*		
A. 21	W	4-0	vs. Boston College@		
A. 22	L	4-3	vs. Miami@		
M. 6	W	4-1	vs. Memphis&		
M. 7	L	4-3	vs. #14 Auburn&		

 $<sup>\</sup>wedge$  - ITA Kick-Off Weekend, Atlanta, Ga.

<sup>\* -</sup> ACC Conference Match

<sup>@ -</sup> ACC Championships - Rome, Ga.

<sup>&</sup>amp; - NCAA 1st/2nd Rounds, Auburn, Ala.



# **POST SEASON HISTORY**

ACC		
	R SEASON A	
Year	Record	Place
1984 1985	0-7 0-7	8th 8th
1986	1-6	7th
1987	0-7	8th
1988	1-6	T-7th
1989	2-5	7th
1990	4-3	4th
1991	3-3	5th
1992	1-7	8th
1993	2-6	7th
1994	1-7	8th
1995	0-8	9th
1996	0-8	9th T 6th
1997 1998	2-6 2-6	T-6th T-7th
1999	2-6	T-9th
2000	4-4	T-4th
2001	4-4	5th
2002	3-5	5th
2003	5-3	4th
2004	4-4	T-4th
2005	9-1	1st
2006	9-2	1st
2007	10-1	1st
2008	10-1	1st
2009	9-2	4th
2010 2011	5-5	7th T-7th
2011	5-6 6-5	1-7 (1) 6th
2012	7-4	5th
2014	9-5	6th
2015	9-5	6th
2016	11-3	3rd
2017	13-1	T-1st
2018	12-2	T-2nd
2019	7-7	8th
2020	5-2	5th
2021 2022	8-5 8-5	6th 6th
2022	0-3	Out
	h's ACC Tournamen	t Results
1984:	8th	
1985:	8th	
1986:	7th	
1987: 1988:	7th 7th	
1989:	7th	
	al match format beg	an in 1990)
1990:	I. Wake Forest, 2-	
1991:	I. Wake Forest, 1-	5
1992:	d. Maryland 5-2; I	. Duke 1-5
1993:	I. Clemson 0-6	Dules O. C
1994:	d. Maryland 5-2; I	. DUKE U-0
1995: 1996:	I. Maryland 2-5 I. NC State 3-6	
1996:	I. Florida State 1-5	-
1997.	I. Wake Forest 1-5	
1999:	d. NC State 6-2; I	
2000:	I. Florida State 3-5	
2001:	I. Florida Sate 2-4	
2002:	d. Clemson 4-3; I	. Duke 2-4
2003:	I. Virginia, 3-4	
2004:	I. North Carolina, 1	
2005:		UNC, 4-2, d. Miami, 4-3
2006:	d. NGSU, 4-0, d d. Miami, 4-1	l. Clemson, 4-1,
2007:	d. Duke. 4-0. d	. UNC, 4-2, d. Miami, 4-1
2008:	d. NC State, 4-0,	
2009:	I. FSU,3-4	
2010:	d. VT 4-1, d. M	iami 4-3, d. Clemson 4-2,
2011:	<b>d. UNC 4-3</b> d. Maryland 4-1, I	LINC 4-1
	ar resultation of 1,1	

2012: 2013: 2014: 2015: 2016: 2017: 2018: 2019: 2020: 2021: (Bold in	d. M d. Vi d. N I. Vir d. N d. S I. Sy Tour d. Vi d. N	laryland 4-0, d. Miami 4-3, I. UNC laryland-, I. Miami 4-1 rginia Tech, 4-0, I. Virginia, 4-1 C State, 4-0, d. Duke, 4-3, d. Flori ginia, 4-0 otre Dame, 4-0; I. Miami 4-2 fake Forest, 4-0; d. Duke, 4-2; I. I. yracuse, 4-2; I. UNC 4-3 racuse 4-3 nament canceled (COVID-19) rginia Tech, 4-0, d. NC State 4-2 C State 4-3, I. UNC 4-1 oston College, 4-0, I. Miami 4-3 s ACC Tournament Champic	da State, 4-3, UNC 4-3
champion tourname 1985 the both regulac accounted the remain champion match to eight. Sire by a sin	n was deent with pee conferer ular-season of for appro- aining 60 n was de urnament nce 1990 gle-elimina	Notes: From 1977 to 1982 the termined solely on the basis of a cloth awarded on individual play. Fince champion was based on point in and tournament play. The regular eximately 40 percent of the total and the percent. From 1986 to 1989, the termined by a three-day, single-ele with a playback to determine place the conference champion has been to the conference champion has been the conference	a post-season from 1983 to s awarded for season results ne tournament, ne conference limination dual s one through en determined
2000: Los Ango Date M12 M13	eles, Calif. Rd 64 32	Opponent vs. #25 Washington at #9 UCLA	Result W, 5-3 L, 0-6
<b>2001:</b> Fresno, (M12	Calif. 64	vs. #30 UCLA	L, 3-4
2002: Lexingto M10 M11	n, Ky. 64 32	vs. #34 Michigan at #17 Kentucky	W, 4-2 L, 1-4
<b>2003:</b> Los Ango M9 M10	eles, Calif. 64 32	vs. #54 Cal Poly at #5 USC	W, 4-0 L, 0-4
<b>2004:</b> Athens, (M14 M15	Ga. 64 32	vs. #28 Alabama at #5 Georgia	W, 4-0 L, 0-4
2005: Atlanta, ( M13 M14 Athens, ( M17	64 32	#71 Winthrop #40 Pepperdine vs. #10 Texas	W, 4-0 W, 4-0 L, 3-4
<b>2006:</b> Atlanta, (M12 M13 Athens, (M18	64 32	SE Louisiana #45 Penn vs. #9 Northwestern	W, 4-0 W, 4-0 L, 0-4
2007: Atlanta, (M12 M13 Athens, (M18 M20 M21 M22	64 32	Furman #33 Kentucky vs. #14 Fresno State vs. #7 Notre Dame vs. #10 California vs. #12 UCLA	W, 4-0 W, 4-0 W, 4-2 W, 6-0 W, 4-2 W, 4-2

	64 32 :la.	Alcorn State #25 Tennessee vs. #19 Texas vs. #6 Florida	W, 4-0 W, 4-0 W, 4-2 L, 2-4
	64 32 Station, Te	Jackson State #21 Ole Miss xxas vs. #9 California	W, 4-0 W, 4-1 L, 0-5
<b>2010:</b> Atlanta, 6 M14 M15	64	Austin Peay #17 Ole Miss	W, 4-0 L, 0-4
2011: Atlanta, 6 M14 M15 Stanford, M20	64 32	Jacksonville State #17 Arizona State vs. #3 Duke	W, 4-0 W, 4-1 L, 3-4
Z012: Tuscaloo M11 M12 Athens, G M17	64 32 3a.	#38 Oklahoma State at #8 Alabama vs. #9 California	W, 4-1 W, 4-3 L, 0-4
<b>2013:</b> Gainsevill M11 M12	le, Fla. 64 32	#35 Yale at #1 Florida	W, 4-3 L, 0-4
<b>2014:</b> Nashville, M9 M10	, Tenn. 64 32	#39 Purdue at #10 Vanderbilt	W, 4-0 L, 2-4
2015: Gainesvill M8 M9	le, Fla. 64 32	#36 Wichita State at #5 Florida	W, 4-3 L, 0-4
2016: Columbia M13 M14 Tulsa, Ok M19	64 32	#39 Princeton #13 South Carolina #4 Ohio State	W, 4-1 W, 4-0 L, 4-2
2017: Atlanta, 6 M13 M14 Athens, 6 M19	64 32	Alabama State #39 Northwestern #9 Oklahoma State	W, 4-0 W, 4-0 L, 4-3
2018: Atlanta, 6 M11 M12 Winston- M17 M19 M21	Ga. 64 32 Salem, N 16 8	Eastern Kentucky Winthrop .C. #12 Pepperdine #14 UCLA #2 Vanderbilt	W, 4-0 W, 4-0 W, 4-3 W, 4-3 L, 4-2
2019: Nashville, M3		#25 Ohio State	L, 4-2 W, 4-3



## **POST SEASON HISTORY**

M4 32 at #8 Vanderbilt L, 0-4

2020:

Tournament canceled (COVID-19)

<u>2021:</u>

Atlanta, Ga.

M7 64 Georgia Southern W, 5-0

M8 32 North Florida W, 4-0

Orlando, Fla.

M16 16 #4 UCLA L, 0-4

2022:

Auburn, Ala.

M6 64 vs. Memphis W, 4-1 M7 32 vs. Auburm L, 3-4

Records

Round of 64: 22-1 Round of 32: 12-8 Sweet 16: 3-8 Quarterfinals: 2-1 Semifinals: 1-1 Finals: 1-0


## **ALL-AMERICANS**

**KRISTI MILLER** 

2005 - SINGLES

2006 - SINGLES & DOUBLES 2007 - SINGLES & DOUBLES

2008 - SINGLES



Kristi Miller became Georgia Tech's first women's tennis All-American when she earned All-American honors in singles as a freshman. The Marysville, Mich., native went on to become the most decorated student-athlete in school history, as she own's Tech's career marks in singles victories (152) and doubles wins (110). A six-time All-American (four-times singles, two-times doubles), Miller has also earned the prestigious Honda Award for Women's Tennis (2006) and is a four-time all-Atlantic Coast Conference honoree. Miller's accolades include being named the 2008 ACC Player of the Year, the ITA National Player to Watch and ACC Tour-ament MVP in 2006 and the ACC Rookie of the Year in 2005. Miller is a three-time CoSIDA/ESPN the Magazine Academic All-American and finished her four-year degree with a perfect 4.0 grade point average at Georgia Tech.

### LYNDSAY SHOSHO 2006 - DOUBLES



Lyndsay Shosho became the Yellow Jackets' second women's tennis All-American when she teamed with Kristi Miller to advance to the quarterfinals of the NCAA Doubles Championships in her senior season (2006). The same year, Shosho set the then school record for singles wins in a season with 35 while breaking the mark for doubles victories at Tech. She currently stands fourth in Tech's record books with 83 career doubles wins and eighth with 84 career singles wins. In addition to earning All-America honors, Shosho was twice named All-Atlantic Coast Conference and helped lead Tech to its first two Atlantic Coast Conference Championships.

### WHITNEY MCCRAY 2007 - DOUBLES



Whitney McCray earned All-American accolades in doubles during the 2007 season when she teamed with Kristi Miller to earn the No. 3 seed in the NCAA Doubles Championships. The Yellow Jacket duo, which reached as high as No. 3 before finishing the season at No. 7 in the national rankings, were ranked in the top-10 for the last three months of the season. McCray ranks second all-time in the Yellow Jacket record books with 101 career doubles wins. She was part of all three ACC Championships and was a key member of Tech's NCAA Championship team in 2007.

### **AMANDA MCDOWELL**

2008 - SINGLES



Amanda McDowell became the first Georgia Tech women's tennis player to win an individual national title when she captured the 2008 NCAA Singles Championship. Only the second Yellow Jacket to earn All-America accolades in singles, McDowell finished her sophomore season with a school record 45 singles wins. She was named the 2008 ITA National Player of the Year and was the 2008 Honda Award recipient for women's tennis.

### IRINA FALCONIA 2009 - SINGLES 2010 - SINGLES



Irina Falconi became the fifth Yellow Jacket women to earn All-America honors and just the second freshman to be nationally recognized. Falconi won 30 matches including 18 over nationally-ranked players. She closed out her rookie campaign ranked No. 12 in the nation. In her sophomore, and final campaign on The Flats, by setting a school record for dual match wins, finishing 26-1. She posted a 40-3 overall singles mark, good for fourth all-time in the Tech annals. She posted a 30-3 mark against ranked foes and her .930 winning percentage is by far the best in school history. Falconi was the No. 1 seed in the 2010 NCAA Singles Tournament and advanced to the quarterfinals.

### JILLIAN O'NEILL 2012 - SINGLES



Jillian O'Neill became the sixth Jacket to earn All-America honors when she finished the season ranked No. 12 in the ITA rankings. The Montreal, Quebec, native finished the year with a team-best 30 singles wins and a 17-9 mark from the No. 1 spot in Tech's dual lineup. O'Neill claimed 16 wins over ranked foes. She advanced to the NCAA Singles Championship for the second time in 2012 and finished her two-year Tech career with a 54-29 singles record.



### **MEGAN KUREY**

2014 - DOUBLES



Megan Kurey earned All-American accolades in doubles during the 2014 season when she teamed with Kendal Woodard to earn a 5-8 seed in the NCAA Doubles Championships. The duo finished out the season ranked as the #7 doubles team in the nation. Kurey and Woodard finished the 2014 season with a 13-7 record. The tandem won the 2013 ITA/USTA Southeast Doubles Title and the 2013 USTA/ITA National Indoor Intercollegiate Championships doubles title. Kurey was named to the All-ACC second team in 2014.

### KENDAL WOODARD 2014 - DOUBLES



Kendal Woodard earned All-American accolades in doubles during the 2014 season when she teamed with Megan Kurey to earn a 5-8 seed in the NCAA Doubles Championships. The duo finished out the season ranked as the #7 doubles team in the nation. Kurey and Woodard finished the 2014 season with a 13-7 record. The tandem won the 2013 ITA/USTA Southeast Doubles Title and the 2013 USTA/ITA National Indoor Intercollegiate Championships doubles title. Woodard was named to the All-ACC first team in 2014 and was named All-ACC in 2013.

### PAIGE HOURIGAN 2018 - SINGLES & DOUBLES



Paige Hourigan earned All-American accolades in both singles and doubles her senior season on The Flats. In singles play, Hourigan posted a 24-13 overall recordand went 16-10 in dual action. A four-time all-ACC selection, Hourigan was named to the first team to cap her collegiate career. Ranked as high as No. 12 in the ITA rankings during the season where she finished the year, Hourigan reached the NCAA Tournament round of 16 in singles action before fallling to eventual national champion Arianne Hartono of Ole Miss. Hourigan received at-large bids to the NCAA Singles Championship all four years as a Yellow Jacket. With doubles partner, Kenya Jones, the tandem finished the season ranked No. 1 in the country in the final ITA rankings. The pair went 27-8 overall and 18-5 in dual competition. Earning the ACC's automatic NCAA Tournament bid, the tandem capped their season in the NCAA quarterfinals. They spent the entire season ranked in the top five in the country and both were named all-ACC.

KENYA JONES
2018 - DOUBLES
2019 - SINGLES
2020 - SINGLES & DOUBLES
2021 - SINGLES & DOUBLES



Kenya Jones earned All-American accolades with doubles partner Paige Hourigan in 2017-18. The tandem finished the season ranked No. 1 in the country in the final ITA rankings. The pair went 27-8 overall and 18-5 in dual competition. Earning the ACC's automatic NCAA Tournament bid, the tandem capped their season in the NCAA quarterfinals. They spent the entire season ranked in the top five in the country and both were named all-ACC. Jones was then tabbed an All-American in singles her junior season, in 2018-19. She finished with a 29-12 overall mark and rose as high as No. 8 in the national rankings. She capped the campaign ranked No. 15 nationally. After a shortened 2019-20 season due to Covid-19, Jones capped her collegiate season earning ITA All-American status in both singles and doubles. She led the Jackets from the top singles and doubles positions all season, compiling an overall 17-9 record in singles, including a 12-4 mark in dual play. Jones posted a 5-2 record against ACC opponents, was named ACC Player of the Week three times and defeated three top-10 players during the spring season. She rose to No. 20 nationally in singles rankings. In doubles with partner Victoria Flores,

the tandem went 20-2 overall, including a 15-1 dual record and 6-0 ACC ledger, all from the No. 1 spot. They went 7-0 against nationall ranked opponents and rose to No. 6 nationally in doubles rankings. Jones returned for her Covid year and fifth year on The Flats in 2021, earning ITA All-America honors in both singles and doubles. She climbed as high as No. 2 nationally in singles rankings and was one half of the No. 1 doubles team in the country with Flores.

# VICTORIA FLORES 2020 - DOUBLES 2021 - SINGLES & DOUBLES



In doubles with partner Kenya Jones, Victoria Flores earned her first ITA All-America status following the shortened 2019-20 season due to Covid-19. The tandem went 20-2 overall, including a 15-1 dual record and 6-0 ACC ledger, all from the No. 1 spot. They went 7-0 against nationall ranked opponents and rose to No. 6 nationally in doubles rankings. Jones and Flores finished the season on an eight-match win streak. Flores earned ITA All-America honors in both singles and doubles her senior year in 2021. She climbed as high as No. 13 in singles and was one half of the top ranked doubles tandem in the country with Jones.

### CAROL LEE 2022 - DOUBLES



Carol Lee earned All-American status with doubles partner Kate Sharabura in 2021-22 after the doubles team earned the No. 4 seed in the NCAA Championship and finished the season ranked No. 5 nationally. The pair compiled a 22-6 overall record during the season, including a 17-3 dual mark, and went 9-3 in ACC action. The Jackets led Georgia Tech from the No. 1 position all season and broke into the ITA national rankings in February, becoming a top-10 team at No. 9 on March 23.

KATE SHARABURA 2022 - DOUBLES



Kate Sharabura earned All-American status as a freshman with doubles partner Carol Lee in 2021-22 after the doubles team earned the No. 4 seed in the NCAA Championship and finished the season ranked No. 5 nationally. The pair compiled a 22-6 overall record during the season, including a 17-3 dual mark, and went 9-3 in ACC action. The Jackets led Georgia Tech from the No. 1 position all season and broke into the ITA national rankings in February, becoming a top-10 team at No. 9 on March 23. Sharbura was named the ITA Southeast Region Rookie of the Year to conclude her inaugural collegiate campaign.

### KYLIE BILCHEV 2022 - DOUBLES



Kylie Bilchev became a freshman All-American when she earned the status with doubles partner Ava Hrastar in 2021-22. The pair went 21-10 overall, 12-8 in dual play and rose as high as No. 13 in the ITA polls. The tandem earned an at-large bid to the NCAA Doubles Championship and defeated two nationally-ranked opponents to reach the quarterfinals, garnering All-American status with their run. Bilchev and Hrastar capped the season ranked No. 21.

### AVA HRASTAR 2022 - DOUBLES



Ava Hrastar eaned All-American status with doubles partner Kylie Bilchev when the pair made a run to the quarterfinals of the 2022 NCAA Doubles Championship. wThe pair went 21-10 overall, 12-8 in dual play and rose as high as No. 13 in the ITA polls. The

tandem earned an at-large bid to the NCAA Doubles Championship and defeated two nationally-ranked opponents to reach the quarterfinals, garnering All-American status with their run. Bilchev and Hrastar capped the season ranked No. 21.

### **ACC AWARDS**

AUU A	WAIIDO
<b>ALL-ACC</b>	
1988	Leigh Roberts
1989	Kristy Kottich
	Leigh Roberts
1991	Kristy Kottich
1998	Bobbi Guthrie
1999	Mason Miller
2000	Jaime Wong
2001	Jaime Wong
2003	Jaime Wong
2004	Kelly Anderson
	Lyndsay Shosho
2005	Kristi Miller
2000	Dasha Potapova
	Alison Silverio
2006	Kristi Miller
2000	Lyndsay Shosho
2007	Amanda Craddock
2001	Kristi Miller
	Alison Silverio
2008	Whitney McCray
2000	Amanda McDowell
	Kristi Miller
	Christy Striplin
2009	Irina Falconi
2003	Noelle Hickey
	Amanda McDowell
2010	Irina Falconi
2010	Jillian O'Neill
2012	Jillian O'Neill
2012	Kendal Woodard
2013	Kendal Woodard (1st Team)
2014	Megan Kurey (2nd Team)
2015	Paige Hourigan (2nd Team)
2010	Johnnise Renaud (2nd Team)
2016	Johnnise Renaud (1st Team)
2010	Paige Hourigan (3rd Team)
2017	Rasheeda McAdoo (1st Team)
2017	Johnnise Renaud (1st Team)
	Paige Hourigan (2nd Team)
	Nami Otuska (3rd Team)
2010	
2018	Paige Hourigan (1st Team)
	Kenya Jones (2nd Team)
0010	Johnnise Renaud (3rd Team)
2019	Kenya Jones (1st Team)
2021	Kenya Jones (1st Team)
0000	Victoria Flores (2nd Team)
2022	Carol Lee (1st Team)
	Kylie Bilchev (3rd Team)
	Ava Hrastar (3rd Team)

### **ACC TEAM CHAMPIONSHIPS**

Kate Sharabura (3rd Team)

2005	MVP: Alis	on Silverio	
2006	MVP: Kris	sti Miller	
2007	MVP: Am	anda Craddo	ck
2010	MVP: Irina	a Falconi	

### **ACC SINGLES CHAMPIONS**

Kristy Kottich	(No. 3) 1989
Bobbi Guthrie	(No. 3) 1998
Jaime Wong	(No. 4) 2000
Laura Ozolins	(No. 6) 2001

### **ACC DOUBLES CHAMPIONS**

Leigh Roberts/Kim Tatum	(No. 1) 1988
Bobbi Guthrie/Tamarra Jenkin	(No. 2) 1999

### ACC SINGLES RUNNER-UP

Autumn	Richards	(No.	3)	1997
Autumn	Richards	(No.	6)	1999

### **ACC PLAYER OF THE YEAR**

Irina Falconi	2010
Kristi Miller	2008

### **ACC ROOKIE OF THE YEAR**

Kelly Anderson	2003
Kristi Miller	2005

### **ACC COACH OF THE YEAR**

Bryan Shelton	2002, 2005, 2007, 2008
Rodney Harmon	2016, 2017

### **ACC TOURNAMENT MVP**

Amanda Craddock	2007
Irina Falconi	2010
Kristi Miller	2006
Alison Silverio	2005

### **ACC SPORTSMANSHIP AWARD**

Under Bryan Shelton 2004, 200

### GEORGIA TECH HALL OF FAME

GEUNGIA TEUN NALL	UF FAIVIE
Kim Lash	(Inducted) 1992
Bryan Shelton	(Played) 1984-87 (Inducted) 1993 (Played) 1985-88
Julie Wrege	(Inducted) 1997 (Coached) 1979-85, 1992
Jaime Wong	(Inducted) 2016 (Played) 2000-03
Kristi Miller-North	(Inducted) 2005-03 (Inducted) 2018 (Played) 2005-08
Amanda McDowell	(Inducted) 2020
Irina Falconi	(Played) 2007-10 (Inducted) 2021 (Played) 2008-10

### **NATIONAL AWARDS**

### **NCAA CHAMPIONSHIP**

2007 MVP: Alison Silverio

All-Tournament Team: Alison Silverio, Christy Striplin, Amanda McDowell

2009

### **NCAA INDIVIDUAL CHAMPIONSHIPS**

Amanda McDowell (Singles) 200

### NCAA TOP VIII

Kristi Miller

### **HONDA AWARD FOR TENNIS**

Kristi Miller 20 Amanda McDowell

### ITA NATIONAL INDOOR TEAM CHAMPIONS

2007 2008

# ITA NATIONAL INDOOR INDIVIDUAL CHAMPIONSHIPS

Megan Kurey & Kendal Woodard 2013 (Doubles)

### **ITA NATIONAL PLAYER OF THE YEAR**

Irina Falconi	2010
Amanda McDowell	2008

### **USTA/ITA NATIONAL COACH OF THE YEAR**

Bryan Shelton 20

### ITA NATIONAL PLAYER TO WATCH

Kristi Miller 20

### ITA ALL-AMERICA

IIA ALL-AMILIMA	
Irina Falconi	(Singles) 2009
	(Singles) 2010
Megan Kurey	(Doubles) 2014
Whitney McCray	(Doubles) 2007
Amanda McDowell	(Singles) 2008
Kristi Miller	(Singles) 2005
	(Singles) 2006, (Doubles) 2006
	(Singles) 2007, (Doubles) 2007
	(Singles) 2008
Jillian O'Neill	(Singles) 2012
Lyndsay Shosho	(Doubles) 2006
Kendal Woodard	(Doubles) 2014
Paige Hourigan	(Singles) 2018, (Doubles) 2018
Kenya Jones	(Doubles) 2018
. ,	(Singles) 2019
	(Singles) 2020, (Doubles) 2020
	(Singles) 2021, (Doubles) 2021
Victoria Flores	(Doubles) 2020
1.0.00	(Singles) 2021, (Doubles) 2021
Kylie Bilchev	(Doubles) 2022
Ava Hrastar	(Doubles) 2022
Carol Lee	(Doubles) 2022
Kate Sharabura	(Doubles) 2022
i aco oria abara	(2000.00) 2022

# ITA/ARTHUR ASHE AWARD FOR LEADERSHIP AND SPORTSMANSHIP

risti Miller 2008

### ITA ANN LEBEDEFF LEADERSHIP AWARD

ctoria Flores 2021

## **REGION HONORS**

### ITA REGION COACH OF THE YEAR

Bryan Shelton	(South) 2005
Bryan Shelton	(South) 2006
Bryan Shelton	(At-Large) 2007
Rodney Harmson	(South) 2017

# ITA REGION ASSISTANT COACH OF THE YEAR

Nannie de Villiers (South) 2005 Christy Lynch (South) 2017

### ITA REGION ROOKIE OF THE YEAR

Kristi Miller (South) 2005 Kate Sharabura (Southeast) 2022

### ITA REGION SENIOR PLAYER OF THE YEAR

Kristi Miller (South) 2008

### **ITA REGION PLAYER TO WATCH**

Victoria Flores (Southeast) 2020

# ITA REGION ARTHUR ASHE AWARD FOR LEADERSHIP AND SPORTSMANSHIP

Alison Silverio (South) 2007 Victoria Flores (Southeast) 2021

# ITA REGION CISSIE LEARY AWARD FOR SPORTSMANSHIP

Alison Silverio (South) 2006 Tarryn Rudman (South) 2007 Whitney McCray (South) 2008

### **ACADEMIC HONORS**

# COSIDA/ESPN THE MAGAZINE ACADEMIC ALL-AMERICA OF THE YEAR

Kristi Miller 2008



Kristi Miller (First Team) 2006 (First Team) 2007 (First Team) 2008 (Second Team) 1998 Tamarra Jenkin (Second Team) 1999 Laura Ozolins (Third Team) 2002

### **GTE/COSIDA/ESPN THE MAGAZINE ACADEMIC ALL-DISTRICT**

(Second Team) 2004 Kelly Anderson (Second Team) 2005 (Second Team) 2006 (First Team) 1998 Tamarra Jenkin (First Team) 1999 Amanda McDowell (Second Team) 2009 (First Team) 2006 Kristi Miller (First Team) 2007 (First Team) 2008 Laura Ozolins (First Team) 2000 (First Team) 2001 (First Team) 2002

### ITA ALL-ACADEMIC TEAMS

2004, 2005, 2010, 2012 Under Bryan Shelton 2014, 2020, 2021, 2022 Under Rodney Harmon

### ITA SCHOLAR-ATHLETES

2004, 2005 Kelly Anderson Lynn Blau 2011, 2012 Hilary Davis 2010 Kirsten Flower 2007 Sekita Grant 2004 Elizabeth Kilborn 2012 Sasha Krupina 2011 Caroline Lilley 2011, 2012 Amanda McDowell 2007 Kristi Miller 2005, 2006, 2007, 2008 Jasmine Minor 2012 Viet Ha Ngo 2010, 2011, 2012 Maria Nieto 2004 2013, 2014 Natasha Proknevska Alison Silverio 2004 Muriel Wacker 2011, 2012, 2013, 2014 Jeanette Lin 2019, 2020, 2021 2019, 2020 Nami Otsuka Nadia Gizdova 2020 Gabriela Gonzalez 2020 Monika Dedaj 2021, 2022 Ava Hrastar 2021, 2022 Carol Lee 2021 Sophia Sassoli 2021, 2022 Kylie Bilchev 2022 Kate Sharabura 2022

### **ACC SCHOLAR-ATHLETE OF THE YEAR**

Kristi Miller Jillian O'Neill 2012

### **ACADEMIC ALL-ACC**

Kelly Anderson Kylie Bilchev 2022 Lynn Blau 2010, 2011, 2012 Kirsten Flower 2008 Ava Hrastar 2021, 2022 2010, 2012, 2013 Elizabeth Kilborn Megan Kurey 2013, 2014, 2015 Carol Lee 2022 Caroline Lilley 2011, 2012 Jeanette Lin 2019 2007, 2008, 2009 Amanda McDowell 2006, 2007, 2008 Kristi Miller Jasmine Minor 2012 Jillian O'Neill 2012 Natasha Prokhnevska 2015 Alexis Prokopuik 2015

Viet Ha Ngo 2011 Kate Sharabura 2022 Alison Silverio 2006, 2007 Lyndsay Shosho 2006 Muriel Wacker 2013, 2014

### **ACC WEAVER-JAMES-CORRIGAN POSTGRADUATE SCHOLARSHIP**

Tamarra Jenkin 1993 Frika Lewis Amanda McDowell 2010 Kristi Miller 2008 Alison Silverio 2007 Jaime Wong 2003 Viet Ha Ngo 2012 Nami Otsuka 2021

### ACC HONOR ROLL

Kelly Anderson	2004, 2005, 2006
Alex Anghelescu	2013
Kacie Anson	2006
Alexa Anton-Ohlmeyer	2014
Kylie Bilchev	2022
Lynn Blau	2009, 2010, 2011, 2012
Lynne Borowsky	1993, 1996
Camey Craig	1986
Hillary Davis	2009, 2010
Monika Dedaj	2020, 2021, 2022
Irina Falconi	2010
Kirsten Flower	2007, 2008
Nadia Gizdova	2019, 2020
Gabriela Gonzalez	2020
Sekita Grant	2003, 2004
Rosie Garcia Gross	2021, 2022
Cristy Guardado	1989, 1990
Catherine Gunn	2002, 2003
Bobbi Guthrie	1998, 2000, 2001
Pierrette Harshaw	1993
Ava Hrastar	2021, 2022
Mahak Jain	2022
Ida Jarlskog	2018
Tamarra Jenkin	1997, 1998, 1999, 2000
Elizabeth Jones	1983, 1984, 1985
Kenya Jones	2018
Elizabeth Kilborn	2010, 2011, 2012, 2013
Brandy Kirchner	1994
Sasha Krupina	2009, 2011
Megan Kurey	2013, 2015
Carol Lee	2021, 2022
Caroline Lilley	2011, 2012
Jeanette Lin	2019
Erika Lewis	1990, 1991, 1992
Leah McClesky	1984
Amanda McDowell	2007, 2008, 2009
Ruth Marsh	2021, 2022
Kristi Miller	2005, 2006, 2007, 2008
Mason Miller	1999, 2000, 2002
Jasmine Minor	2012, 2013
Mysti Morris	2000
Maria Nieto	2003, 2004
Viet Ha Ngo	2009, 2010, 2011, 2012
Jillian O'Neill	2012
Nami Otsuka	2018, 2019, 2020
Debbie Reynolds	2001
Leigh Roberts	1989,1990
Crissy Rodriguez	1992
Priti Naik	1992, 1993, 1994, 1995
Laura Ozolins	1999, 2000, 2001, 2002
Charlotte Pernet	2000
Natasha Prokhnevska	2013, 2014, 2015
Alexis Prokopuik	2015
Debbie Reynolds	2001
Tarryn Rudman	2007
Sophia Sassoli	2020, 2021, 2022
Sabah Sattar	1997
Kate Sharabura	2022
Lyndsay Shosho	2003, 2004, 2005, 2006
Alison Silverio	2004, 2005, 2006, 2007
Christy Striplin	2004, 2003, 2000, 2007
Ornoty Outpill	2000

Terri Stripling 1993, 1996 Pam Tatum 1992 1984 Elizabeth Taylor Barbara Tomai 2011 Xenia Uy 1997, 1999 2011, 2012, 2013, 2014 Muriel Wacker Donna Williams 1993 Betsy Wolf 1997 Jaime Wong 2000, 2001, 2002, 2003

### **MISCELLANEOUS**

### **GEORGIA TECH TOTAL PERSON AWARD**

Erika Lewis Jaime Wong 2003

### **GEORGIA TECH BOBBY DODD SCHOLARSHIP**

Kelly Anderson Erika Lewis 1992 Amanda McDowell 2009 Kristi Miller 2006 Laura Ozolins 2000, 2001 Jaime Wong 2002

### **GEORGIA TECH ROBERT CUP AWARD**

### **GEORGIA TECH CAPTAIN'S CAPTAIN AWARD**

Alison Silverio

### **GEORGIA TECH'S GRAND SLAM PARTICIPANTS**

### **US OPEN**

Kristi Miller 2005 (Doubles-1R) Amanda McDowell 2008 (Singles-Q) Irina Falconi 2010 (Singles-1R) 2011 (Singles-3R, Doubles-1R) 2012 (Singles-1R, Doubles-2R) 2014 (Doubles-1R)

### **AUSTRALIAN OPEN**

Irina Falconi 2011 (Singles-1R)

2012 (Singles-1R) 2012 (Doubles-1R) 2013 (Doubles - 2R) 2014 (Singles-2R)

2015 (Singles-2R, Doubles-1R)

### **FRENCH OPEN**

Irina Falconi 2011 (Singles-1R) 2012 (Singles-2R) 2013 (Doubles - 1R)

2015 (Singles - 3R)

### WIMBLEDON

Irina Falconi 2011 (Singles-1R)

2012 (Singles-1R) 2012 (Doubles-2R) 2013 (Doubles - 1R)

2015 (Singles - 1R, Doubles-1R)

Falconi, Irina Flores, Victoria Flower, Kirsten

# **ALL-TIME LETTERWINNERS AND CAPTAINS**



A	
Alsobrook, Amy	1984-86
Anderson, Kelly	2003-06
Anson, Kacie	2003-06
Andrews, Helen	1995
Anghelescu, Alex	2011-13
Anton-Ohlmeyer, Alexa	2014-17

В	
Berger, Carol	1980-81
Blau, Lynn	2009-12
Borowsky, Lynne	1995-96
Braunstein, Stacy	1994-95
Browning, Lica	1983

C	
Chamdani, Emilia	1992-94
Cohen, Gia	2019-22
Cohen, Leslie	1985-86
Craig, Camey	1983-85
Craddock, Amanda	2007
Crittenden, Julie	1980-82
Cruz, Alejandra	2022-pres.

D	
Davis, Hillary	2009-10
Dedaj, Monika	2020-pres.
Denton, Delisa	1985, 87
Deminova, Valeriya	2018-19
F	
Fabian, Luca	2016-17
Falconi, Irina	2009-10
Flores, Victoria	2018-21
Flancer Mirakan	0007.00

2007-08

G	
Garcia Gross, Rosie	2020-pres.
Gilbert, Angie	1981-82
Gillham, Gina	1981-82
Gizdova, Nadia	2016- 20
Gonzalez, Gabriela	2020
Gottret Murillo, Nicole	2014
Grant, Sekita	2002-04
Griffin, Sara	1998
Guardado, Cristy	1987-90
Gunn, Catherine	2002-03
Gust, Caroline	1984-85
Guthrie, Bobbi	1997-01



Harshaw, Pierrette	1991-94
Haskin, Pam	1984-86
Herman, Mary Lou	1981
Hickey, Noelle	2008-09
Hrastar, Ava	2021-pres
Hourigan, Paige	2014-18

J	
Jain, Mahak	2021-pres.
Jarlskog, Ida	2017-18
Jenkin, Tamarra	1997-99
Johansson, Maya	2008
Jones, Betsy	1983-85
Jones, Kenya	2017-21

K	
Karlsson, Susanna	1991
Kilborn, Elizabeth	2010-2013
Kirchner, Elizabeth	1994-97
Klein, Sandi	1986
Knox, Lyn	1985
Koon, Fallon	2001-02
Kottich, Kristy	1988-91
Krog, Carolyn	1980-81
Krupina, Sasha	2008-11
Kurey, Megan	2013-16
,	

Landskoener, Amy	1980-83
Lash, Allyne Kim	1984-87
Lee, Carol	2021-pres.
Lewis, Erika	1990-93
Lilley, Carolina	2011-12
Lin, Jeanette	2019-22
Lopez, Rocio Alberca	2011

M	
Manseur, Jennifer	1989
Marsh, Ruth	2021-pres.
McAdoo, Rasheeda	2014-17
McClesky, Leah	1984-85
McCray, Whitney	2005-08
McDowell, Amanda	2007-10
McMahan, Kimberly	1980
McRobert, Sally	1980-82
Miller, Kristi	2005-08
Miller, Lea	2001
Miller, Mason	1999-02
Minor, Jasmine	2012-13
Mize, Sue	1984, 86
Morris, Mysti	2000-03
Myers, Jamie	1986-88
-	
A.	

1992-95

2003-04

Naik, Priti

Nieto, Maria



Ngo, Viet Ha	2009-12
0	
Ollar, Carrie	1986-89
O'Neill, Jillian	2011-12
Otuska, Nami	2017-20
Ozolins, Laura	1999-02

P	
Pardo, Sabrina	1999-00
Parichabutr, Margaret	1990
Parish, Donna	1984
Parker, Ann	1980, 82-83
Parker, Sybi	1996-99
Pernet, Charlotte	2000
Potapova, Dasha	2005
Pradhan, Leila	1998
Prokhnevska, Natasha	2013-16
Prokopuik, Alexis	2015-16

R	
Renaud, Johnnise	2014-18
Reynolds, Debbie	2001
Richards, Autumn	1996-99
Roberson, Kristen	2001
Roberts, Leigh	1987-90
Rodriguez, Crissy	1992
Ross, Danielle	1998
Rudman, Tarryn	2006-07

3	
Said, Dalila	2018-19
Sassoli, Sophia	2020-22
Sattar, Sabah	1997
Schlink, Maria	1983
Schwartz, Tiffany	1993-96
Seger, Kathryn	1980-81
Shosho, Lyndsay	2003-06
Silverio, Alison	2004-07
Siska, Amy	1984-85
Smith, Christina	1992
Stauss, Lindsey	2004
Striplin, Christy	2006-09
Stripling, Terri	1993, 1996

T	
Tatum, Kim	1988-91
Tatum, Pam	1990-93
Taylor, Elizabeth	1984
Thibadeau, Wendy	1991
Thomas, Amy	1988-90
Thomas, Laura	1980-82
Thompson, Kelly	1983

U	
Urslet, Christelle	1998



Uy, Xenia	1996-99
V	
van Londen, Esther	2005
Vega, Mariali	1991-94

W	
Wacker, Muriel	2011-2014
Whitaker, Mary	1980, 82
Williams, Donna	1993
Wimberley, Heather	1994-96
Wolf, Elizabeth	1997
Wong, Jaime	2000-03
Woodard, Kendal	2013-16

Y	
Yarbrough, Dede	1980

## **ALL-TIME CAPTAINS**

1977-80	Not Available
1981	Sally McRobert, Kathryn Segel
1982	Sally McRobert, Ann Parke
1983	Ann Parke
1984	Amy Alsobrook, Lica Browning
1985	Amy Alsobrook, Pam Haskir
1986	Pam Haskin, Sue Mize
1987	Kim Lash
1988	Jamie Myers
1989	Leigh Roberts
1990	Kristy Kottich
1991	Kristy Kottich
1992	Erika Lewis, Pam Tatum
1993	Erika Lewis, Pam Tatum
1994	Pierrette Harshaw, Mariali Vega
1995	Tiffany Schwartz
1996	Tiffany Schwart
1997	Brandy Kirchne
1998	Tamarra Jenkin, Autumn Richards
1999	Autumn Richards, Xenia Uy
2000	Sabrina Pardo
2001	Bobbi Guthrie
2002	Mysti Morris
2003	Mysti Morris, Jaime Wong
2004	Sekita Grant, Maria Nieto
2005	Dasha Potapova
2006	Lyndsay Shosho
2007	Alison Silverio
2008	Kristi Miller, Whitney McCray
2009	Amanda McDowel
2010	Amanda McDowel
2011	Sasha Krupina
2012	Viet Ha Ngo
2013	Elizabeth Kilborr
2014	Muriel Wacke
2015	Megan Kurey

## **RECORDS**

# **SEASON RECORDS**

## **SINGLES WINS IN A SEASON**

ALL	MATCHES	
Rk.	Name (Years)	Wins
1.	Amanda McDowell (2007-08)	45
2.	Kristi Miller (2004-05)	42
3.	Kristi Miller (2005-06)	41
4.	Irina Falconi (2009-11)	40
5.	Amanda McDowell (2006-07)	39
6.	Christy Striplin (2006-07)	35
	Amanda Craddock (2006-07)	35
	Kristi Miller (2007-08)	35
9.	Kristi Miller (2006-07)	34
10.	Kelly Anderson (2005-06)	32
	Kenya Jones (2016-17)	32

### **DUAL MATCHES**

Rk.	Name (Years)	Wins	
1.	Irina Falconi (2009-10)	26	
2.	Amanda McDowell (2006-07)	25	
	Nami Otsuka (2016-17)	25	
4.	Amy Alsobrook (1984-85)	24	
	Kristi Miller (2005-06)	24	
	Amanda Craddock (2006-07)	24	
7.	Kenya Jones (2016-17)	23	
	Nami Otsuka (2017-18)	23	
9.	Johnnise Renaud (2016-17)	22	
10.	Sandi Klein (1985-86)	21	
	Kristy Kottich (1989-90)	21	
	Kristi Miller (2006-07)	21	
	Kristi Miller (2007-08)	21	
14.	Christy Striplin (2006-07)	20	
	Kristy Kottich (1988-89)	20	
	Alison Silverio (2005-06)	20	
	Paige Hourigan (2016-17)	20	
	lda Jarlskog (2017-18)	20	
	Kenya Jones (2017-18)	20	

### **SEASON SINGLES WINNING PERCENTAGE** (ALL MATCHES - MIN. 15 MATCHES PLAYED)

1			,
Rk.	Name (Years)	Record	Pct.
1.	Irina Falconi (2009-10)	40-3	.930
2.	Bobbi Guthrie (1997-98)	30-5	.857
3.	Kristi Miller (2005-06)	41-7	.854
4.	Amanda McDowell (2007-08)	45-8	.849
5.	Christy Striplin (2005-06)	27-6	.818
6.	Kristy Kottich (1989-90)	21-5	.808
7.	Kristy Kottich (1988-89)	20-5	.800
8.	Amanda McDowell (2006-07)	39-10	.796
9.	Kristi Miller (2004-05)	42-11	.792
10.	Nami Otsuka (2016-17)	30-8	.789
11.	Maya Johansson (2007-08)	29-8	.784

Noelle Hickey (2007-08)

DOUBLES WINS IN A SEASON			
ALL	MATCHES		
Rk.	Name (Years)	Wins	
1.	Lyndsay Shosho (2005-06)	35	
2.	Amanda Craddock (2006-07)	32	
3.	Whitney McCray (2007-08)	31	
4.	Kendal Woodard (2013-14)	30	
	Kenya Jones (2016-17)	30	
	Paige Hourigan (2017-18)	30	
7.	Kristi Miller (2004-05)	29	
	Alison Silverio (2004-05)	29	
	Alison Silverio (2005-06)	29	
	Kenya Jones (2017-18)	29	
11.	Lynn Blau (2011-12)	28	
	Elizabeth Kilborn (2011-12)	28	
	Kelly Anderson (2005-06)	28	

	Kendal Woodard (2012-13)	28
16.	Kristi Miller (2005-06)	27
	Kristi Miller (2006-07)	27
	Whitney McCray (2006-07)	27
	Kristi Miller (2007-08)	27
	Megan Kurey (2013-14)	27
	Paige Hourigan (2016-17)	27

### **SEASON DOUBLES WINNING PERCENTAGE** (ALL MATCHES - MIN 15 MATCHES PLAYED)

(ALL MAICHES - MIN. 15 MAICHES PLAYED)			
Rk.	Name (Years)	Record	Pct.
1.	Kenya Jones (2019-20)	20-2	.909
2.	Paige Hourigan (2016-17)	27-4	.871
3.	Victoria Flores (2019-20)	20-3	.870
4.	Victoria Flores (2019-20)	20-3	.869
5.	Victoria Flores (2020-21)	24-4	.857
6.	Kenya Jones (2020-21)	23-4	.852
7.	Johnnise Renaud (2015-16)	27-5	.844
8.	Kenya Jones (2016-17)	30-7	.811
9.	Whitney McCray (2004-05)	17-4	.810
10.	Johnnise Renaud (2016-17)	24-6	.800
	Kate Sharabura (2021-22)	24-6	.800
12.	Kim Tatum (1987-88)	19-5	.792
13.	Paige Hourigan (2017-18)	30-8	.789
14.	Rasheeda McAdoo (2015-16)	26-7	.788
15.	Carol Lee (2021-22)	22-6	.786
16.	Paige Hourigan (2014-15)	25-7	.781
17.	Alison Silverio (2005-06)	29-9	.763
18.	Johnnise Renaud (2014-15)	25-8	.758
19.	Kristy Kottich (1989-90)	12-4	.750
20.	Kendal Woodard (2015-16)	26-9	.743
	Kenya Jones (2017-18)	29-10	.743
22.	Kendal Woodard (2012-13)	28-10	.737
23.	Paige Hourgian (2015-16)	25-9	.735
24.	Kristi Miller (2005-06)	27-10	.730
25.	Kacie Anson (2004-05)	16-6	.727
	Megan Kurey (2012-13)	24-9	.727
27.	Jaime Wong (2002-03)	23-9	.719

## CAREER RECORDS

## **SINGLES WINS IN A CAREER**

SINULLS WINS IN A VAILLIN			
ALL	MATCHES		
Rk.	Name (Years)	Wins	
1.	Kristi Miller (2005-08)	152	
2.	Kenya Jones (2016-21)	122	
3.	Christy Striplin (2006-09)	117	
4.	Amanda McDowell (2007-10)	116	
5.	Alison Silverio (2004-07)	106	
6.	Jaime Wong (2000-03)	101	
7.	Autumn Richards (1996-99)	95	
8.	Paige Hourigan (2014-18)	93	
9.	Kelly Anderson (2003-06)	92	
	Rasheeda McAdoo (2013-17)	92	
11.	Johnnise Renaud (2014-18)	91	
12.	Bobbi Guthrie (1997-01)	89	
13.	Lynn Blau (2009-12)	87	
14.	Lyndsay Shosho (2003-06)	84	
15.	Nami Otsuka (2016-present)	83	

### **CAREER SINGLES WINNING PERCENTAGE** (ALL MATCHES - MIN. TWO SEASONS PLAYED)

82

16. Elizabeth Kilborn (2009-13)

17. Christina Ngo (2009-12)

V			,
Rk.	Name (Years)	Record	Pct.
1.	Irina Falconi (2008-09)	70-15	.824
2.	Kristi Miller (2005-08)	152-39	.796
3.	Amanda McDowell (2007-10)	116-38	.753
4.	Christy Striplin (2006-09)	117-42	.736
5.	Tarryn Rudman (2006-07)	47-18	.723
6.	Alison Silverio (2004-07)	106-43	.711

7.	Mahak Jain (2020-pres.)	41-17	.707
8.	Kenya Jones (2016-21)	122-53	.697
9.	Jaime Wong (2000-03)	101-46	.687
10.	Noelle Hickey (2008-09)	52-25	.675
11.	Jillian O'Neill (2011-12)	54-27	.667
12.	Autumn Richards (1996-99)	95-48	.664
13.	Carol Lee (2020-pres.)	39-20	.661
14.	Kirsten Flower (2007-08)	48-25	.658
15.	Rasheeda McAdoo (2013-17)	92-48	.657

### **DOUBLES WINS IN A CAREER ALL MATCHES**

Rk.	Name (Years)	Wins
1.	Kenya Jones (2016-21)	122
2.	Kristi Miller (2005-08)	110
3.	Paige Hourigan (2014-18)	107
4.	Whitney McCray (2005-08)	101
5.	Johnnise Renaud (2014-18)	99
6.	Alison Silverio (2004-07)	98
7.	Rasheeda McAdoo (2013-17)	90
8.	Lyndsay Shosho (2003-06)	83
9.	Jaime Wong (2000-03)	82
10.	Kelly Anderson (2003-06)	81
11.	Lynn Blau (2009-12)	79
	Elizabeth Kilborn (2009-13)	79
13.	Kendal Woodard (2013-16)	77
14.	Sasha Krupina (2008-11)	76
15.	Bobbi Guthrie (1997-01)	74
16.	Christy Striplin (2006-09)	68
	Nami Otsuka (2016-pres.)	68

## **CAREER DOUBLES WINNING PERCENTAGE**

(ALL MATCHES - MIN. TWO SEASONS PLAYED)				
Řk.	Name (Years)	Record	Pct.	
1.	Paige Hourigan (2014-18)	107-28	.793	
2.	Johnnise Renaud (2014-18)	99-34	.744	
3.	Kenya Jones (2016-21)	122-36	.722	
4.	Victoria Flores (2017-21)	81-34	.704	
5.	Whitney McCray (2005-08)	101-44	.697	
6.	Caroline Lilley (2011-12)	38-17	.691	
7.	Kendal Woodard (2013-pres.)	77-35	.688	
8.	Rasheeda McAdoo (2013-17)	90-41	.687	
9.	Christy Striplin (2006-09)	68-34	.667	
	Noelle Hickey (2008-09)	54-27	.667	
	Megan Kurey (2013-pres.)	56-28	.667	
12.	Kristi Miller (2005-08)	110-57	.659	
13.	Pam Haskin (1983-86)	28-15	.651	
14.	Irina Falconi (2008-09)	47-26	.644	
15.	Alison Silverio (2004-07)	98-56	.636	
16.	Kristy Kotich (1987-91)	36-22	.621	
17.	Ruth Marsh (2020-pres.)	22-14	.611	
18.	Kacie Anson (2003-06)	47-30	.610	
	Ava Hrastar (2020-pres.)	36-23	.610	