

# **GEORGIA TECH BASKETBALL 2022-23**

ACC Champions 1985, 1990, 1993, 2021 · Final Four 1990, 2004 · 17 NCAA Tournament appearances

# 2022-23 Schedule/Results

	LL-LU JUIIG	dulo/ Hos	aito		
Date	Opponent	TV	Time		
N7	CLAYTON STATE	ACCNX	W, 93-63		
N12	at Georgia State	ESPN+	W, 59-57		
N17	NORTHERN ILLINOIS	ACC Network	W, 68-50		
N21	vs. Utah#	FS1	L, 64-68		
N23	Marquette#	FS1	L, 60-84		
N26	NORTH ALABAMA	ACCNX	W, 80-61		
N29	at lowa*	ESPN2	L, 65-81		
D2	NORTHEASTERN	ACCNX	W, 81-63		
D6	GEORGIA	ESPN2	W, 79-77		
D10	at North Carolina	ESPN	L, 59-75		
D17	ALABAMA STATE	ACCNX	W, 96-60		
D21	CLEMSON	ESPN2	L, 66-79		
D31	VIRGINIA (13/12)	ACC Network	L, 56-74		
J4	MIAMI (12/12)	RSN	W, 76-70		
J7	at Florida State	RSN	L, 64-75		
<u>J10</u>	at Notre Dame	ACC Network	L, 72-73 (ot)		
J14	PITTSBURGH	ACC Network	L, 60-71		
<u>J17</u>	NC STATE	ACC Network	7 p.m.		
J21	SYRACUSE	RSN	12 p.m.		
J24	at Clemson	ACC Network	9 p.m.		
J28	DUKE (24/21)	ACC Network	3 p.m.		
<u>F1</u>	at Louisville	RSN	7 p.m.		
F4	at NC State	ACC Network	1 p.m.		
F8	NOTRE DAME	RSN	7 p.m.		
F11	at Wake Forest	ACC Network	5 p.m.		
F15	VIRGINIA TECH	ACC Network	7 p.m.		
F18	FLORIDA TECH	ACCNX	2 p.m.		
F21	at Pittsburgh	ESPN/2/U/ACCN	7 p.m.		
F25	LOUISVILLE	RSN	2 p.m.		
F28	at Syracuse	RSN	7 p.m.		
M4	at Boston College	ESPNU	2:30 p.m.		
M7-11	ACC Tournament (G	reensboro, N.C.)%			
*ACC/Rig Ten Challenge: #Fort Myers Tin_Off /Suncoast Credit Union					

M/-11 ACC lournament (Greensboro, N.C.)%

\*ACC/Big Ten Challenge, #Fort Myers Tip-Off (Suncoast Credit Union Arena, Fort Myers, Fla.); %ACC Tournament (Greensboro, N.C.)

All times Eastern; home games in ALL CAPS

(AP/USA) - rankings in AP/coaches polls at time of game, current rankings for upcoming games (rv=receiving votes)

#### RADIO: Georgia Tech Sports Network by Legends Sports

Announcers	Andy I	Demetra, Randy Waters
Engineer		Miller Pope
Flagship statio	n in Atlanta	680 AM, 93.7 FM
Satellite Radio	SiriusX	M ch. 383, SXM app 973
Online	GT Gameday A	pp, Ramblinwreck.com
Tuneln		buzz.gt/LiveTuneIn

# TelevisionACC NetworkAnnouncersCory Alexander, Debbie Antonelli

#### **COMMUNICATIONS**

GTMBB	contact	Mike Stamus
Phone	404-894-5445 (of	c), 404-218-9723 (cell)
E-mail	mstamı	s@athletics.gatech.edu

#### **SOCIAL MEDIA: #TogetherWeSwarm**

Official Twitter	@GTMBB / @GTJoshPastner
Facebook	gtmensbasketball
Instagram	gtmensbasketball

# **GEORGIA TECH** (8-9, 1-6 ACC) vs. **NC STATE** (14-4, 4-3 ACC) **Game 18 • January 17, 2023 • 7 p.m. EST**

#### **Tech Continues Homestand vs NC State**

Looking to snap a three-game slide in Atlantic Coast Conference play, Georgia Tech continues its three-game homestand Tuesday night with a 7 p.m. contest against NC State at McCamish Pavilion.

Tech (8-9, 1-6 ACC) has lost its last three games to Florida State (75-64) and Notre Dame (73-72, OT) on the road and Pittsburgh (71-60) at home to fall a game out of last place in the ACC standings. All three of the Yellow Jackets home losses this season have come to conference foes, Clemson, Virginia and Pitt, all by double digits, while Tech's only win came over No. 12 Miami, 76-70, on Jan. 4.

After finishing in last place in the ACC in 2012-22, NC State (14-4, 4-3 ACC) has rebounded this season, currently occupying seventh place in the standings. The Wolfpack have won their last three games over Duke, Virginia Tech and Miami, the latter coming in overtime Saturday. NC State, 1-2 on the road this season, lost at Miami and Clemson prior to defeating the Hokies.

Tuesday's game will be televised live on the ACC Network, with a live stream available on the ESPN app. Radio coverage is on the Georgia Tech Sports Network by Legends Sports and flagship station 680 the Fan (680 AM/93.7 FM), and also on satellite radio (SiriusXM channel 383, SXM app 973.

Venue/Site	McCamish Pavilion, Atlanta, Ga.
Tech vs. NC State	Tech trails, 44-58!
At home	Tech leads, 24-19
Last year	2/15/2022 - NC State won 76-61 in Atlanta
GEORGIA TECI	H YELLOW JACKETS
Rankings (AP/coach	nes/KenPom/NET) nr l nr l 140 l 155
Record breakdown	7-3 home   1-4 road   0-2 neutral
Head coach	Josh Pastner (Arizona, 1997)
Career record/at GT	269-178! (14th yr)   102-105! (7th yr)
Pastner vs. NC State	6-2!
! On-court record - 22 wir	ns and 1 loss vacated by NCAA Committee on Infractions
NC STATE WO	LFPACK
Rankings (AP/coach	nes/KenPom/NET) nr l nr l 36 l 29
Record breakdown	10-1 home   1-2 road   3-1 neutral
Head coach	Kevin Keatts (Marshall, 2011)
Career record/at NC S	State 176-100 (9th yr)   104-72 (6th yr)
Keatts vs. Tech	1-4

12	Freds Pauls Bagatskis F
<b>30</b>	Coleman Boyd
3	Dallan "Deebo" Coleman#. G 6-6218 So Memphis, Tenn
33	Brayden Daniels
4	Ja'von Franklin F 6-7214 Sr Little Rock, Ark
<del>13</del>	Jermontae Hill
24	Rodney Howard#
13	Miles Kelly# G 6-6175 So Stone Mountain, Ga13.9 ppg3.3 rpg > No. 4 in ACC 3pt pct. (40.4%), 6th in 3pt FG per game; averaging 5.0 ppg,43.4% from 3 in ACC games
10	Cyril Martynov
11	Tristan Maxwell
23	Jordan Meka
14	Jalon Moore#
35	Emmer Nichols
5	Deivon Smith
1	Kyle Sturdivant
N	Lance Terry# G 6-2200 Sr College Park, Ga 8.2 ppg 2.6 rpc > Tech's 4th-leading scorer, 35.7% 3pt FG, 86.4% FT (9.3 ppg, 37.0% 3pt FG in ACC games)



Tech Team S	tatisti	CS	
	2022-23	ACC	NCAA
Scoring offense	70.5	10	207
Scoring defense	69.5	9	189
Scoring margin	+1.0	11	220
Field goal pct.	.427	13	266
Effective FG pct.	.485	13	281
Field goal pct. def.	.420	7	125
3-pt FG pct.	.337	10	195
3-pt FG per game	7.2	9	205
3-pt FG att. per game	21.3	7	201
3-pt FG pct. def.	.285	2	18
3-pt FG allowed	5.9	-	-
Free throw pct.	.715	11	160
FT made per game	11.1	13	280
FT attempts per game	15.5	13	298
Rebounds per game	37.0	5	101
Rebound margin	-0.1	10	221
O-Reb per game	11.2	3	107
D-Reb per game	25.8	8	135
Assists per game	13.3	10	190
Assist/TO ratio	1.2	8	94
Turnover margin	-0.2	10	210
Turnovers per game	11.5	7	53
Turnovers forced per gar	me 11.3	14	307
Blocks per game	4.2	5	66
Steals per game	6.1	8	234
Fouls per game	16.1	9	127
Bench points per game	23.2	1	100
Fast break points per ga	me 11.5	4	87
Rankings through games of Jan	. 15		

#### **Games Started/Finished**

Player	2022-23	Career	Conf.	*Finished
Freds Pauls Baga	tskis -	-	-	4
Deebo Coleman	15	20	10	9
Ja'von Franklin	7	38	17	6
Rodney Howard	9	40	19	5
Miles Kelly	11	12	7	12
Cyril Martynov	-	-	-	4
Tristan Maxwell	2	2	1	1
Jordan Meka	-	4	4	2
Jalon Moore	11	12	7	6
Deivon Smith	10	23	6	6
Kyle Sturdivant	8	36	22	7
Lance Terry	10	47	21	11
Includes starts at previous school and in conference tournaments				
Gampe finished include	e only 2022-2	23 cosenn		

#### Non-Conference Breakdown

Team	Conf.	Record	Conf.	KP	NET
Alabama State	SWAC	4-13	2-2	345	343
Clayton State	DII/PBC	2-12	0-4		
Florida Tech	DII/SSC	13-4	6-3		
Georgia	SEC	13-4	3-1	83	93
Georgia State	Sun Belt	9-9	2-4	228	244
lowa	Big Ten	12-6	4-3	32	35
Marquette	Big East	14-5	6-2	11	18
North Alabama	A-Sun	9-10	1-5	319	305
Northeastern	CAA	6-10	2-3	265	281
Northern Illinois	MAC	5-12	1-3	310	303
Utah	Pac-12	12-7	5-3	66	63
GT strength of	ank		45	69	
GT NC strength	of schedul	le rank		223	157
vs. Quad 1: 0-4 vs. Quad 2: 1-3					
vs. Quad 3: 1-2 vs. Quad 4: 5-0					
KP - KenPom.com, NET - NCAA NET rankings					
Rankings through	h games of a	Jan. 15			

# The Tip-Off

- Georgia Tech is on the midst of a three-game homestand at McCamish Pavilion, where it is 7-3 this season.
   The Yellow Jackets conclude by entertaining Syracuse Saturday.
- The Wolfpack have won four of six games against Tech at McCamish Pavilion, including last year's 76-61 victory.
- Tech is 6-2 against NC State under Josh Pastner, and has won four of five games against Wolfpack teams coached by Kevin Keatts.
- Tech is the No. 2 team in the ACC in three-point defense, allowing 28.5 percent from distance this season in all games.
- Tech leads the ACC in bench scoring, its reserves contributing 23,2 points per game this season. The bench has provided 30 or more points six times this season, and has outscored its opponents' reserves in 11 of 17 games.
- Tech has used seven different starting lineups this season. Nine Yellow Jackets have started at least two games, and eight of them have started a minimum of seven times.

#### Series vs. NC State

- NC State has a 58-44 lead in the overall series which dates back to 1925. Georgia Tech has won six of the last eight meetings, although the Wolfpack defeated Tech, 76-61, in the teams' only scheduled meeting of the 2021-22 season. The teams did not play during the 2020-21 season due to COVID issues.
- Twenty-three of the last 28 meetings in the series have been decided by 10 points or less, with four of those decided in overtime
- Tech is 24-19 against the Wolfpack in Atlanta, including one home-court meeting that was played at the Omni in 1986 and one at Philips Arena in 2012. NC State is 4-2 against the Yellow Jackets at McCamish Pavilion.
- Since it joined the ACC, Tech is 36-44 against NC State, including regular-season and tournament.
- Tech has won six of eight games (one win was vacated by the NCAA Committee on Infractions) against the Pack under head coach Josh Pastner, and is 4-1 vs. NC State coach Kevin Keatts
- The Jackets are 14-31 against NC State in Raleigh, including a 7-11 mark at PNC Arena (one win vacated by NCAA Committee on Infractions).
- Tech is 3-3 against NC State in ACC Tournament games, the last meeting occurring in 2003 in a 71-65 Wolfpack victory in Greensboro. The Jackets won first-round games in 1996 in Greensboro (88-73) and 1990 in Charlotte (76-67).

#### **Last Year vs. NC State**

**February 15 in Atlanta** - Georgia Tech fell into an early 10-0 hole and never recovered in a 76-61 Atlantic Coast Conference loss to visiting NC State at McCamish Pavilion.

After racing out to the 10-0 lead just three minutes into the game, NC State led 51-26 at halftime and extended the advantage to as many as 30 points early in the second half. The Wolfpack shot a blistering 59.4 percent (19-of-32) in the first half, including 57.1 percent (8-of-14) from 3-point range.

Tech, which had lost three straight games, cut the deficit to 17 points on three occasions midway through the second half and clawed within 14 late in the contest, but couldn't pull any closer in the defeat. The Yellow Jackets made just 37.5 percent of their shots in the game (24-of-64), including 22.7 percent (5-of-22) on 3-pointers.

Center Rodney Howard was a bright spot for Georgia Tech (10-15, 3-11 ACC), posting his second double-double of the season with a career-high 14 points and 11 rebounds. Michael Devoe led Tech with 18 points and Kyle Sturdivant rounded out three Jackets in double-figures with 10.

Terquavion Smith had a game-high 26 points on 9-of-13 shooting (6-of-8 3-pointers) to lead NC State (11-16, 4-12 ACC)

#### Series vs. NC State (44-58!)

#### Home: 24-19, Away: 14-31!, Neutral: 6-8

All Home Games: 24-19
At McCamish Pavilion: 2-4
At Alexander Memorial Coliseum: 19-14
At The Omni: 1-0
At Philips Arena: 0-1
In Atlanta: 24-19
All Road Games: 14-31!
At Reynolds Coliseum: 7-18
At PNC Arena: 7-11!
As ACC members: 36-44!
In the ACC Tournament: 3-3
All Neutral Games: 6-8
As SIC members: 1-2
Under Whack Hyder: 5-7
Under Dwane Morrison: 1-7
Under Bobby Cremins: 20-22
Under Paul Hewitt: 8-12
Under Brian Gregory: 2-5
Under Josh Pastner: 6-2!
Vs. Kevin Keatts: 4-1
!Win in 2017 vacated by NCAA Committee on Infractions

#### **Recent Series Results**

1-16-2001	a L	60-72
2-17-2001h10	) W	69-54
1-19-2002	a L	71-84
2-20-2002h10	) W	65-59
1-11-2003h10	) W	85-61
2-12-2003	a L	57-63
3-14-2003n3		65-71
1-24-2004 11/13		72-76
2-25-2004 18/20 14/19h10		69- 79
1-16-20058/8		68-76
2-13-2005h10		51-53
1-14-2006		78-87
2-12-2006h10		71-68
2-6-2007h10		74-65
1-23-2008		77-74
1-17-2009 (ot)		71-76
2-14-2009h10		65-86
2-6-20101/19h10		73-71
3-13-2010n3		57-54
2-26-2011		74- 79
1-11-2012		82-71
2-9-2012h13		52-61
1-9-2013		70-83
3-3-2013h15		57-70
1-26-2014 (ot)		78-80
1-31-2015 (ot)h15		80-81
1-27-2016		90-83
1-15-2017		86-76
2-21-2017h15		69-71
3-1-2018h15	-	78-75
3-6-2019		63-61
11-5-2019 (ot)		82-81
1-25-2020h15		64-58
2-15-2022h15		61-76
n1-North-South Doubleheader (Charlotte [N.C.] Colise	, ∟ :um); n2	
Tournament (Charlotte [N.C.] Coliseum); n3-ACC Tourn	nament (	'Greensbord
[N.C.] Coliseum); h10-The Omni, Atlanta, Ga.		

#### **Just Georgia Tech, please...**

The Georgia Institute of Technology is the official title, but Georgia Tech will work fine, or just Tech (unless you're in Virginia or Texas). We would appreciate it if you would use our name in those ways. Georgia Tech University is incorrect. Thank you.

# **Georgia Tech Quick Facts**

Official Name: Georgia Institute of Technology
Location: Atlanta, Ga.
Enrollment: 45,296
Founded: 1885
Colors: Old Gold and White
Nickname: Yellow Jackets, Ramblin' Wreck
Mascot: Buzz (Yellow Jacket)
Fight Songs: Ramblin' Wreck, White and Gold
Conference: Atlantic Coast (ACC)
Home Arena: McCamish Pavilion (capacity 8,600)
President: Dr. Angel Cabrera
Director of Athletics: J Batt
Faculty Rep. for Athletics: Dr. Jenna Jordan
Head Coach: Josh Pastner (Arizona, 1997)
Record at Tech: 102-104! (7th season)
Overall: 269-177! (14th season)
ACC Regular Season: 48-67!
ACC Tournament: 2-4

Associate Head Coach: Anthony Wilkins (Kent State, 2013), 4th season
Assistant Coach: Julian Swartz (Carroll College, 2005), 7th season
Assistant Coach: Brian Eskildsen (Tennessee, 2009), 1st season
Assoc. Dir. of Player Personnel: B.J. Elder (Georgia Tech, 2014)
Director of Operations: Tyler Benson (St. Bonaventure, 2009)
Director of Scouting: Hayden Sheridan (Arizona, 2016)
Player Development Coach: Eddie Dimas (Grand Cannon, 2015)

NCAA Tournament: 2-5

Player Development Coach: Eddie Dimas (Grand Canyon, 2015)
Athletic Trainer: Richard Stewart (Salisbury, 2005)

! On-court record (Georgia Tech had 22 wins and one loss during the 2016-17 and 2017-18 seasons vacated by the NCAA's Committee on Infractions.)

<b>Basketball History</b>
108th season: 1st game, Feb. 17, 1906 vs. Auburn
All-time Record: 1.430-1.296!
Winning/Losing/.500 Seasons: 55 / 48 / 4
NCAA Appearances (17): 23-17 record
1960, 1985, 1986, 1987, 1988, 1989, 1990, 1991,
1992, 1993, 1996, 2001, 2004, 2005, 2007, 2010, 2021
Final Fours (2): 1990, 2004
NIT Appearances (8): 10-8 record
1970, 1971, 1984, 1994, 1998, 1999, 2003, 2016
ACC Championships (4): 1985, 1990, 1993, 2021
ACC Regular-Season Titles (2): 1985 (tie), 1996
ACC Regular-Season Record (44th season): 282-412!
ACC Tournament Record: 28-38
SEC Championships (1): 1938
SEC Regular-Season Titles (1): 1937
SEC Regular-Season Record (1932-64): 201-207
Metro Conference Regular-Season Record (1975-78): 9-10
Metro Conference Tournament Record: 4-3
Record at McCamish Pavilion: 119-65! (11th season)
Record at Alexander Memorial Coliseum:
556-194 (55 seasons, 1956-2011)
Record at State Farm Arena: 8-12
Record at Gas South Arena: 4-1
Record at Georgia Dome: 9-5
All-Time Head Coaches: 14
ACC Head Coaches: 5
All-America Selections: 14 (12 players)
Consensus All-Americans: 2
First-Team All-Americans: 5
National Players of the Year: 1
All-ACC Selections: 57 times (34 players)
ACC Players of the Year: 2
ACC Rookies of the Year: 11
ACC Coaches of the Year: 5 (3 coaches)

ACC Tournament MVPs: 4

ACC All-Freshman Team: 15

#### **Last Time Out**

**Deivon Smith** recorded his second-straight double-double, but a 17-5 mid-game run by Pitt proved to be the difference in Georgia Tech men's basketball's 71-60 loss to the visiting Panthers on Saturday afternoon at McCamish Pavilion.

A 6-foot-1 guard, Smith scored 15 points and grabbed a career-high-tying 11 rebounds for his second double-double of the week (he had 16 points and 10 rebounds in Tuesday's overtime loss at Notre Dame). However, Smith's performance couldn't overcome the Yellow Jackets' mid-game lull, which saw Tech's 31-29 lead with 3:21 to go in first half turn into a 46-36 deficit with less than 15 minutes to go in the game.

The other defining stat in Tech's 11-point loss was a 17-point differential at the free-throw line, as Pitt made 17-of-20 free throws while the Jackets went 0-for-3.

In addition to Smith's double-double, Deebo Coleman scored 13 points and Rodney Howard pulled down 10 rebounds to help lead the Yellow Jackets (8-9, 1-6 ACC). As a team, Tech made 12 3-pointers, three more than it had previously made in an Atlantic Coast Conference game this season. However, the Jackets made just 12 shots inside the arc and was outscored 30-16 in the paint.

Four players scored in double-figures for Pitt, led by Nike Sibande's 21 points.

#### **Team Trends**

- Georgia Tech's 12 three-point field goals against Pitt were three more than it had made in an ACC game previously this season (previous - 9 vs. North Carolina, Miami, Florida State) and one off its season high of 13 vs. Alabama State. The last time the Yellow Jackets made more threes in ACC game was Jan. 20, 2021 against Clemson (16).
- Tech was 12-of-29 from three-point range (41.4 pct.) against the Panthers, its second-highest percentage of the season after the 43.8 percent (7-of-16) is logged against Virginia.
- Tech is 45-of-120 (37.5 percent) from three-point range over its last five games, and are at 33.7 percent for all games this season, 34.9 percent in ACC games.
- Conversely, Tech's 47.3-percent rate on two-point field goals ranks No. 283 nationally
- Tech has averaged 24.1 three-point attempts in ACC games, trying at least 20 in every game except Virginia (16).
- Despite the high percentage from distance, the Yellow Jackets posted their third-lowest overall field goal percentage (36.4) of the season against Pitt. Only against Utah (34.8) and Marquette (33.8) did they miss a higher percentage.
- Tech is 1-9 this season when the opponent makes a higher percentage of its field goal attempts, 7-0 when it has a better percentage.
- Tech is 6-1 this season when scoring 70 or more points (1-0 in the ACC), 2-8 when failing to reach 70.
- Tech's bench has outscored that of its opponent 11 times in 17 games this season, getting 30 points from its reserves to Pitt's 21. It was the sixth time this season Tech's bench has provided 30 or more points. The Jackets entered this weekend's games No. 1 in the ACC in bench scoring (22.8 png)
- Nine or more Yellow Jackets have taken the court in 13 of 17 games. Tech ranks No. 138 in the nation this season in bench minutes (32.5 pct. entering the game), and only one other Josh Pastner Tech team has seen its reserves play more.
- Tech ranks No. 2 in the ACC and in the top 20 in the nation in three-point defense (28.5 pct.) Pitt hit 6-of-20 (30 pct.) against the Jackets. Notre Dame, Virginia and FSU combined to hit 29-of-71 (40.8 pct.) against the Jackets, while North Carolina, Clemson, Miami and Pitt were 19-for-83 combined (22.8 pct.).
- Tech went 0-for-3 from the foul line against Pitt, the first time it did not make a free throw since Jan. 7, 104 (0for-6 at Duke). Tech had been 36-of-43 (83.7 pct.) from the

# **Georgia Tech By the Numbers**

1	SEC Championships
1	NCAA Post-Graduate Scholar
1	Naismith Award winner
$ \begin{array}{c} 1 \\ 1 \\ 2 \\ 2 \\ 2 \\ 2 \\ 3 \\ 4 \\ 5 \\ 6 \\ 6 \\ 7 \\ 8 \\ 8 \\ 12 \end{array} $	Final Four appearances
2	ACC regular-season titles
2	ACC Players of the Year
2	National Freshmen of the Year
3	Years a Member of the Metro Conference
4	ACC Championships
5	First-team All-America players
6	Jersey numbers retired
6	Academic All-Americans
7	NCAA Sweet 16 appearances
8	Wins over teams ranked No. 1
8	NBA lottery picks
	ACC Rookie of the Year honorees
14	Head coaches in program history
17	NCAA Tournament berths
19	NBA first-round draft picks
25	Total postseason berths (NCAA and NIT)
32	Years a Member of the SEC
43	Years a Member of the ACC
47	Players taken in the NBA Draft
51	Players selected All-ACC
228	Weeks ranked in either AP or Coaches Poll

foul line combined in its three games and has connected on 72.9 percent from the stripe in ACC games. Tech ranks No. 302 nationally in percentage of its scoring from the free throw line (15.6), and its ratio of free throw attempts to field goal attempts (24.7 pct.) ranks No 331.

#### **Player Updates**

- Tech's sophomore trio of Deebo Coleman, Miles Kelly and Jalon Moore have accounted for 45.5 percent of the Yellow Jackets' total points this season and have taken 42.5 percent of the shots from the floor.
- Tech's starting guard trio of Kelly, Coleman and Lance Terry have taken two thirds of the Yellow Jackets' three-point attempts and collectively have made 36.2 percent of them.
- Deivon Smith has posted point-rebound double-doubles in two consecutive games, and recorded his third double-digit rebound game as a Yellow Jacket with his 15 points and 11 rebounds against Pitt. The 11 rebounds matched his career-best of 11 last season against Wisconsin.
- Smith has scored 31 points in Tech's last two games after tallying just 17 in the six games before that.
- Over his last four games, Smith has 35 rebounds (8.75 per game).
- Deebo Coleman has reached double-figure points in three of his last four games (11.0 ppg), and has 14 rebounds and nine assists over that stretch.
- Coleman's three 3-point field goals matched his season high (3-5 Dec. 10 at North Carolina, 3-6 on Nov. 17 vs. NIU).
- Tristan Maxwell's eight points were his most in an ACC game since his career-high 22-point effort last Jan. 12 at Boston College.
- Miles Kelly (6 points vs, Pitt) snapped an 11-game streak of scoring in double digits. Entering the weekend, he held the second highest scoring average improvement over last year (9.4 points-per-game) behind Virginia Tech's Sean Pedulla (plus-11.4 ppg).
- Kelly hit 2-of-5 from three-point range against the Panthers and is 36-of-81 (44.4 percent) over his last 12 games.
  - Kelly has hit his last 23 free throw attempts dating back



	2022-23	CJ
At home	7-3	76-3
On the road	1-4	21-5
At neutral sites	0-2	5-1:
Vs. top-10 opponents	0-0	3-1
Vs. top-25 opponents	1-1	12-3
Vs. teams over .500	4-7	60-8
Vs. teams under .500	3-1	33-1
Vs. teams at .500 While in the top 25	1-1 0-0	8-0
	1.0	00.1
In November In December	4-3 3-3	23-1
In January	1-3	24-2
In February	0-0	17-3
In March/April	0-0	15-
Wearing white uniforms	5-5	69-4
Wearing gold uniforms	3-2	22-3
Wearing navy uniforms	0-0	12-2
Wearing gray uniforms	0-2	0-:
Game is decided by 5 pts./fewer or OT	2-2	27-2
Game is decided by 10/fewer or OT	3-2	49-5
Leading at the half	5-0	75-2
Trailing at the half	2-9	24-7
Tied at the half	1-0	3-
Leading with 5:00 to play	6-1	87-1
Trailing with 5:00 to play	1-7	11-9
Tied with 5:00 to play	1-1	3-
In overtime games	0-1	4-
After a bye in the ACC schedule	0-0	3-
Tech scores 100 or more points	0-0	0-
Tech scores 70 or more points	6-1	73-1
Tech scores fewer than 70 points	2-8	30-8
Opponent scores 100 or more points	0-0	0-:
Opponent scores 70 or more	2-8	21-6
Opponent scores fewer than 70	6-1	83-3
Opponent scores fewer than 50	0-0	4-
Tech shoots 50 pct. or better	2-0	40-
Opponent shoots 50 pct. or better	1-1	7-2
Opponent shoots under 40 pct.	6-0	60-2
Tech has a higher FG% than opponent	7-0	94-2
Tech has a lower FG% than opponent	1-9	5-7
FG percentage is even	0-0	0-
Tech has more 3-point FGs	5-2	43-2
Tech has fewer 3-point FGs	1-5	44-6
3-point FGs are even	2-2	15-1:
Tech attempts more FT than opponent	5-2	69-2
Tech attempts fewer FT than opponent	3-7	27-7
Free throw attempts are even	0-0	6-
Tech outrebounds opponent	5-2	54-2
Opponent outrebounds Tech	3-7	42-7
Rebounds are even	0-0	6-
Tech has fewer turnovers than opponent	7-1	55-3
Tech has more turnovers than opponent	1-5	43-5
Turnovers are even	0-3	5-
Tech has more assists than turnovers	6-3	68-3
	1 7	20 6
Committing more fouls	1-7	28-6
	4-1	63-2
Committing fewer fouls	3-1	
Committing more fouls Committing fewer fouls Fouls are even		-2.5
Committing fewer fouls Fouls are even  4/more Jackets score in double figures	7-2	
Committing fewer fouls Fouls are even  4/more Jackets score in double figures A Jacket scores 20 or more	7-2 0-2	58-4
Committing fewer fouls Fouls are even  4/more Jackets score in double figures	7-2	51-2 58-4 7-
Committing fewer fouls Fouls are even  4/more Jackets score in double figures A Jacket scores 20 or more	7-2 0-2	58-4

to the lowa game on Nov. 28, when he made the second of his two attempts. He did not attempt a free throw against Pitt and is 16-for-16 in ACC games.

- Rodney Howard played a season-high 33:38 against Pitt and collected 10 rebounds for the third time this season.
- Howard has connected on 30-of-45 shots from the floor (66.7 pct.) dating back to Nov. 23 vs. Marquette, covering 12 games. That includes a streak of 13 consecutive makes from his last two attempts of the Northeastern game through his first four of the Alabama State game. For the season he has connected on 610.3 percent of his field goal tries, 57.7 percent in ACC games.

#### **General Storylines**

- 108th season Georgia Tech is playing its 108th season of basketball in 2022-23, having compiled an all-time on-court record of 1,430-1,296 (22 wins and one loss from the 2016-17 and 2017-18 seasons were vacated by the NCAA Committee on Infractions).
- Tech in the ACC Tech is playing its 44th season as a member of the Atlantic Coast Conference, having won the conference championship in 1985, 1990, 1993 and 2021. Prior to that, Tech competed in the Metro Conference for three seasons from 1975-78, was an independent from 1964-75, and was a member of the Southeastern Conference for 32 years from 1932-64, winning one title in 1938.
- Tech is playing its seventh season under head coach Josh Pastner, who has built the Tech program based on a "get old and stay old" philosophy, elevating the talent level incrementally through ever-improving high school recruiting and attracting transfers who went to high school in the Atlanta area.
- Tech was projected to finish last in the ACC standings by a vote of the conference's official media panel before the season. Last season, Tech was projected to finish 10th and wound up 14th, the first time under Pastner that the Yellow Jackets finished below projections. In the prior three seasons, the Jackets surpassed expectations, having been picked to finish 13th, 12th and ninth, respectively, before eventually finishing 10th, fifth and fourth in the regular season.
- Tech's eight returning scholarship players from 2021-22 combined to start 100 games in 2021-22, and logged 53.8 percent of the minutes played.
- Four seniors, all rotation players, completed their Tech careers in 2021-22 and graduated in May. Michael Devoe (Ontario c/lippers/G League) and Jordan Usher (Turkey) are playing professional basketball. Khalid Moore (Fordham) and Bubba Parham (Samford) elected to pursue graduate transfer opportunities for their final season of eligibility.

#### **Jackets At-A-Glance**

Georgia Tech returned eight players who logged significant playing time during 2021-22, as it looked to replace the scoring punch of of **Michael Devoe** and **Jordan Usher**, who combined to average more than 32 points per game in the Yellow Jackets' 12-20 campaign.

Among the eight key letterwinners returning are two starters from the 2021-22 squad, both seniors in 6-3 point guard **Kyle Sturdivant** (7.6 ppg, 2.3 apg) and 6-11 center **Rodney Howard** (6.5 ppg, 5.1 rpg), as well as the backup point guard, 6-1 junior **Deivon Smith** (5.7 ppg, 2.0 apg) and a rising trio of sophomore perimeter players in 6-6 **Dallan "Deebo" Coleman** (6.2 ppg), 6-6 **Miles Kelly** (4.5 ppg) and 6-7 **Jalon Moore** (2.8 ppg). Junior 6-2 guard **Tristan Maxwell** and 6-8 junior forward **Jordan Meka** return to provide additional depth.

Pastner and his staff have augmented the eight returnees with a pair of transfers in 6-2 guard **Lance Terry** (14.3 ppg at Gardner-Webb) and 6-7 forward **Ja'von Franklin** (12.2 ppg, 7.8 rpg at South Alabama), and over the summer signed a pair of international players - 6-8 forward **Freds Pauls Bagatskis** from Latvia and 7-foot center **Cyril Martynov** of Canada.

### A Make-or-Miss Game

Georgia Tech's offensive rankings vs. the ACC under Josh Pastner (ACC regular season games only)

Year	PPG	FG Pct.	3pt FG Pct.
2022-23	64.7 (14)	.408 (14)	.349 (5)
2021-22	66.0 (12)	.428 (10)	.325 (11)
2020-21	71.8 (6)	.482 (2)	.360 (3)
2019-20	69.9 (9)	.462 (2)	.341 (6)
2018-19	60.7 (15)	.426 (8)	.306 (12)
2017-18	63.6 (14)	.419 (12)	.312 (15)
2016-17	65.1 (14)	.434 (14)	.309 (15)

#### **Program Trends**

- Less experienced According to KenPom.com, Tech ranks No. 263 nationally in Division I experience (average 1.52 years per player) and No. 155 in minutes contunuity (46.0 percent), a measure of playing minutes from 2021-22 carrying over to 2022-23. That's significantly lower than last season No. 162 (average 1.99 years per player) and No. 149 in minutes continuity (52.3 percent), and far below the ACC Championship team of 2021 No. 4 (2.54 years) and 10 (75.2), respectively.
- Two fouls in the first half? No problem. Georgia Tech ranks No. 14 in the nation in two-foul participation at 54.8 percent, a measure of percentage of available minutes played by players with two fouls. Only Notre Dame (52.0 percent) ranks higher among power conference teams. The national average is 21.6 percent. Tech has ranked No. 6 in the or higher each of the last five years, leading the nation in this category in 2020 and 2021.
- Bench minutes Josh Pastner has expanded his rotation in the last two seasons, ranking No. 239 in minutes played by its reserves (28.4 percent) in 2021-22, and No. 137 (32.5 percent) so far this year. Tech's minutes have been spread more evenly than at anytime in Pastner's tenure, with only one player averaging 30 minutes, and nine averaging 11 or more minutes per game.

#### **Pastner's Key Metrics**

- Assists to made field goals: The Jackets have assisted on 50.9 percent of their field goals this season (54.2 percent in ACC games), and ranked No. 197 in the nation, according to KenPom.com, entering the weekend. Tech has been as high as 50 percent in 10 games. Tech's nightly goal is to assist on 60 percent of its made field goals, which Tech has met twice this season.
- Free throws made to opponents' attempts: Tech went 0-for-3 from the free throw line to Pitt's 17-of-20. Tech's goal each night is to make more free throws than the opponent attempts, which it has done in four games. This season, Tech has scored 11.1 points per game from the foul line (8.9 in ACC games), and has been outscored at the stripe by 4.4 points per ACC game. The Yellow Jackets have scored 15.6 percent of their points at the stripe, a slight improvement over its 14.6-percent rate last season, and 13.6 percent in ACC games
- Turnovers: Tech has a minus-0.2 turnover margin this season, and has won the turnover battle eight times in 17 games (three ties), but the Jackets are minus-4.4 in ACC games. ACC foes have turned the ball over just 9.4 times per game. Tech's target is 11 or fewer each night, which it has met 10 times this season, 13 times last season. Under Pastner, when Tech has committed fewer turnovers than its opponent, it is 56-35. When it has committed more, it is 43-59.
- Guard rebounding: Tech's perimeter players grabbed 20 of its 26 defensive rebounds against Pitt and has taken 296 of 440 for the season (67.2 percent), compared to 77.1 percent of the total defensive rebounds last season.

# **Tech Highs and Lows Under Josh Pastner**

Longest winning streak: 8 games (2020-21)

Longest ACC winning streak: 8 games (2020-21)
Longest ACC home winning streak: 11 games (last 6 home games of 019-20, first 5 of 2020-21, program record)

Longest losing streak: 7 games (2017-18, 2018-19)
Longest ACC losing streak: 7 games (2017-18, 2018-19)
Most points scored in a game: 120 vs. Georgia State (401), 11/25/20

Most points scored in a game (regulation): 103 vs. Clayton State,

Most points scored - ACC game: 96 at North Carolina, 1/4/2020 Fewest points scored in a game: 42 vs. Clemson, 2/6/2019

Fewest points scored - ACC game: 42 vs. Clemson, 2/6/2019 Most points allowed in a game: 123 vs. Georgia State (4ot),

Most points allowed in a game (regulation): 110 at Duke, 1/4/2017

Most points allowed - ACC game: 110 at Duke, 1/4/201 Fewest points allowed in a game: 40 vs. Florida A&M, 12/9/2018

Fewest points allowed - ACC game: 51 vs. Syracuse, 1/31/2018 Largest margin of victory: 50 vs. Clayton State (103-53), 1/23/2022 Largest margin of victory - ACC game: 27 at Miami (87-60),

Largest margin of victory - road game: 27 at Miami (87-60),

Largest margin of victory - ACC road game: 27 at Miami (87-60), 2/20/2021 (program record)

Largest losing margin: 53 (110-57) at Duke, 1/4/2017

Largest losing margin at home: 34 (97-63) vs. Syracuse, 12/18/2019 Largest losing margin - ACC game: 53 at Duke, 1/4/2017

Most points allowed in a win: 83 at North Carolina (96-83), 1/4/2020

Most points scored in a loss: 120 vs. Georgia State (4 ot), 11/25/2020 Most points scored in a loss (regulation): 81 vs. Wright State,

Fewest points scored in a win: 52 vs. Northwestern (52-51),

Fewest points allowed in a loss: 52 vs. Virginia Tech (52-49),

Largest deficit overcome to win a game: 17 vs. Notre Dame (1stH-

Largest 2nd-half deficit overcome to win a game: 10 vs. Georgia Southern (19:42), 11/26/2021

Largest deficit overcome to win a road game: 15 (4:01-1st) at NC

Largest lead given up in a loss: 16 (15:06-2nd half) vs. St. John's,

Largest 2nd-half lead given up in a loss: 16 (15:06-2nd half) vs. St.

John's, 12/1/2018 **Highest FG pct.**: 60.7 (34-56) at Georgia, 11/19/2021

Highest FG pct. - ACC game: 59.5 (25-42) at Syracuse, 1/12/2019

Lowest FG pct.: 27.1 (16-59) vs. Florida State, 2/16/2019 Lowest FG pct. - ACC game: 27.1 (16-59) vs. Florida State, 2/16/2019 Highest 3-pt pct.: 62.5 (10-16) at NC State, 1/15/2017; (15-24) vs. Clayton State, 1/23/2022

Highest 3-pt pct. - ACC game: 62.5 (10-16) at NC State, 1/15/2017

Most 3-pt FG: 16 vs. Clemson, 1/20/2021 Most 3-pt FG - ACC game: 16 vs. Clemson, 1/20/202 Lowest 3-pt pct.: 10.0 (1-10) vs. Miami, 1/3/18, (1-10) vs. Louisville,

Lowest 3-pt pct. - ACC game: 10.0 (1-10) vs. Miami, 1/3/2018,

Highest FG pct. allowed: 59.3 (32-54) at Florida State, 1/24/2018; (32-54) Notre Dame, 2/6/2021

Highest F6 pct. allowed - ACC game: 59.3 (32-54) at Florida State, 1/24/2018; (32-54) Notre Dame, 2/6/2021

Lowest F6 pct. allowed: 21.6 (16-74) vs. Elon, 11/11/2019

Lowest FG pct. allowed - ACC game: 28.2 (20-71) vs. Florida State,

Highest 3-pt pct. allowed: 60.0 (12-20) at Louisville, 2/8/2018 Highest 3-pt pct. allowed - ACC game: 60.0 (12-20) at Louisville,

Lowest 3-pt pct. allowed: 6.7 (1-15) at Hawai'i, 11/25/2019 Lowest 3-pt pct. allowed - ACC game: 9.5 (2-21) vs. Duke,

Highest FT pct.: 95.2 (20-21) vs. Coppin State, 12/27/2017 Highest FT pct. - ACC game: 91.3 (21-23) vs. Pittsburgh, 2/14/2021

Lowest FT pct.: 0.0 (0-3) vs. Pittsburgh, 1/14/2023 Most free throws made: 41 vs. Georgia State, 11/25, Most free throws attempted: 59 vs. Georgia State, 11/25/2020

Fewest free throws made: 0 (3 attempts) vs. Pittsburgh, 1/14/2023 Most assists: 29 vs. Kennesaw State, 12/28/2018

Fewest assists: 5 at Georgia, 12/19/17, at Tennessee, 11/13/2018

at Florida State, 2/2/2019, vs. Boise State, 12/22/2019; vs. USC,

Most turnovers: 24 vs. Arkansas, 11/25/2019; Ball State, 12/18/2019;

Fewest turnovers: 5 at Notre Dame, 2/1/2020; vs. Utah, 11/21/2022; Alabama State, 12/17/2022

Most blocked shots: 16 vs. Southern, 11/14/2016 (Tech record)
Most steals: 15 vs. North Carolina, 12/31/2016; at Syracuse, 1/13/2019; vs. Kentucky, 12/6/2020; vs. Florida State, 3/13/2021

#### **Early Development**

The 2021-22 season represented the most extensive college experience that most of the players on Georgia Tech's roster had accumulated. Of the 12 players who saw rotation minutes for Georgia Tech, only seniors Michael Devoe, Jordan Usher, Khalid Moore and Bubba Parham had extensive experience entering the season, and all have graduated.

Tech ranks No. 263 in the nation in Division-I experience (1.52 years on average) according to KenPom. com, a metric that takes into account the players' class weighted by minutes played in previous seasons. That ranks 11th in the ACC; that is, only four conference teams have less experience.

Tech's top eight returning players combined to start 69 games last season, Kyle Sturdivant and Rodney Howard combined for 53 of those starts after having started a total of 12 games previously.

Incoming transfers Ja'von Franklin and Lance Terry started 31 games each last season at South Alabama and Gardner-Webb, respectively, but only six combined before that. They represent the top two career scorers on the Yellow Jackets roster - Terry beginning the season with 598 points and Franklin with 419. Sturdivant was next at 376.

#### Sophomore Boost

Georgia Tech's sophomore class - Miles Kelly, Deebo Coleman and Jalon Moore - who comprised a 2021 signing class ranked 28th in the nation, are expectedly developing into the core group for the Yellow Jackets.

They currently occupy the top three spots in scoring on the Jackets' stat sheet, accounting for 45.5 percent of the team's points through 17 games, 49 percent in ACC games. They have combined for 42.5 percent of the shots taken from the floor, 45 percent in ACC games.

Coleman, a Memphis native who was named Mr. Basketball in the state of Florida following his senior year at West Nassau HS, is the highest rated prospect (No. 48) to sign with the Yellow Jackets under Josh Pastner. Kelly, a Stone Mountain, Ga., native who attended Hargrave Military Academy in Virginia followng high school, was rated No. 87. Moore was a 3-star prospect out of Birmingham, Ala., ranked No. 120.

#### Kelly's Leap

The player who has taken the biggest leap from one year to the next this season for Georgia Tech is undoubtedly sophomore Miles Kelly. The 6-6 guard has emerged as one of the ACC's better scorers and one of its top three-point shooters.

Only three players in Tech history have managed to increase their scoring averages by 10 or more points year-overvear, and Kelly is on the threshold of becoming the fourth, having raised his norm by 9.4 points from his freshman season.

Kelly's 9.4 points-per-game improvement in his scoring average is the second-best in the ACC this season behind Virginia Tech's Sean Pedulla (plus-11.4 ppg)

He also currently has the third-highest scoring increase among sophomores from their freshman seasons.

#### DOUBLE-DIGIT SCORING IMPROVEMENT?

Player	+PPG	From	To
Brook Steppe	12.4	6.5 (1978-79)	18.9 (1979-80)
Ben Lammers	10.3	3.6 (2015-16)	14.2 (2016-17)
Anthony Morrow	10.3	5.7 (2004-05)	16.0 (2005-06)
Miles Kelly	9.4	4.5 (2001-02)	13.9 (2022-23)
*from one season to next			

#### **Scoring Improvement** Freshman year to sophomore year Player +PPG From Tο 18.9 (1979-80) 6.5 (1978-79) Brook Steppe 12.4

16.0 (2005-06) Anthony Morrow 13.9 (2022-23) 4.5 (2001-02) Miles Kelly 14.7 (1958-59) 22.8 (1959-60) Roger Kaiser' 7.3 (1989-90) 15.3 (1990-91) Malcolm Mackey 8.0 7.2 (2007-08) 15.1 (2008-09) Gani Lawal 7.9 12.1 (1994-95) 18.6 (1995-96) Matt Harpring 6.5 9.7 (2018-19) 16.0 (2019-20) Michael Devoe 6.3 13.3 (1991-92) 19.5 (1992-93) James Forrest 6.2 11.6 (1950-51) 17.8 (1951-52) Pete Silas\* 6.2 24.1 (1968-69) 30.1 (1969-70) Rich Yunkus\* 6.0 6.8 (1997-98) 12.7 (1998-99) Alvin Jones 5.9 7.1 (1986-87) 12.6 (1987-88) Brian Oliver 5.3 9.9 (2001-02) 15.0 (2002-03) B.J. Flder 5.1 \*Sophomore to junior year (ineligible as freshman)

#### Two-point (guard) conversion

Kyle Sturdivant and Deivon Smith split the point guard duties nearly evenly in 2021-22 in the wake of the departure of Jose Alvarado, with Sturdivant making 28 starts. Both started together in the first five games this season, but have split minutes over the last eight games.

They have combined for 103 assists against 53 turnovers, nearly 2-to-1, and have combined to score 14.7 points and record 6.1 assists per game.

Last season, seldom playing together, they combined to average 11.9 points and 3.8 assists over 32 games, while compiling a 121:80 assist/turnover ratio. Sturdivant started 28 games, while Smith started five.

Smith missed the last six games of the 2021-22 season under concussion protocols. Sturdivant averaged more than 32 minutes in in Smith's absence.

#### **Build the Wall**

Due to its ability to play creative versions of both zone and man-to-man to keep opponents off-balance, Georgia Tech has been able to rely on its mixture of defenses to win games over Josh Pastner's tenure at Tech.

Tech has begun this season at No. 101 (99.1 points per 100 possessions), according to KenPom.com. Tech continues to play a smaller lineup for significant periods of each game when 6-7 senior Ja'von Franklin plays the "5" position; Franklin ranks No. 4 in the ACC in blocked shots (No. 51 nationally), and the Yellow Jackets rank No. 4 as a team (57th nationally).

Tech also ranks No. 1 in the ACC in three-point percentage defense and ranked No. 14 nationally,

#### ACC ALL DEFENCIVE TEAM DI AVEDO LINDED DACTNED

ACC A	LL-DEFENSIVE TEAM PLAYERS UNDER PASTNER
2017	Ben Lammers, C (Defensive Player of the Year)
2018	Ben Lammers, C
2019	James Banks III, C
2020	James Banks III, C
2021	Jose Alvarado, G; Moses Wright, C (Defensive POY)



#### The Last Time a Jacket...

Scored 30 or more points:

ordan Usher, 30 vs. Boston College, 3/5/2022

Led Tech in scoring off the bench:

Sturdivant, 18 at Notre Dame, 1/10.2023

Grabbed 15 or more rebounds: Moses Wright, 16 vs. Syracuse, 2/27/2021

Had 10 or more assists:

eath, 10 vs. NC State, 1/15/2017

Had a double-double:

eivon Smith (15 pts/11 reb) vs. Pittsburgh, 1/14/2023

Played 40 minutes in regulation: Lance Terry vs. Miami, 1/4/2023

Played every minute of an overtime game:

Jose Alvarado (45 minutes/1 OT) vs. Duke, 3/2/2021

Played every minute of a multiple-OT game:

Matt Harpring (50 minutes/2 OT) vs. North Carolina, 2/9/1998

#### The Last Time the Jackets...

Scored 100 or more points:

Scored 100 or more points in regulation vs. Clayton State (103-53) on 1/23/2022

Scored 100 or more points in consecutive games:

vs. Jackson State (100-70) on 11/13/2006, Georgia State (103-74) on 11/16/2006

Scored 100 or more points twice in one season: vs. Cornell (116-81), 11/13/2015, Green Bay (107-77) on 11/19/2015

Allowed 100 or more points:

Allowed 100 or more points in regulation:

Shot 60 percent or better: .607 (34-56) at Georgia, 11/19/2021

Failed to make a three-point basket:

Did not allow a three-point basket:

Failed to make a free throw:

Grabbed 50 or more rebounds:

Multiple players had a double-double:
Ja'von Franklin (12 pts/12 reb) and Deivon Smith (16 pts/10 reb) at Notre
Dame, 1/10.2023

Multiple players had 10 or more rebounds:

Rodney Howard (10) and Jordan Usher (13) at Syracuse, 2/21/2022 Had 25 or more assists:

5 vs. Alabama State, 12/17/2022

Blocked 10 or more shots:

Had 15 or more steals:

Had fewer than 10 turnovers:

Had sewer than 10 tulinovers.

5 vs. Alabama State, 12/17/2022

Had 5 or more players in double-figures in points:

Tristan Maxwell (18), Jalon Moore (15), Kyle Sturdivant (13), Lance
Terry (13), Rodney Howard (11), Miles Kelly (10) vs. Alabama State,

Had 6 players in double-figures in points: Tristan Maxwell (18), Jalon Moore (15), Kyle Sturdivant (13), Lance Terry (13), Rodney Howard (11), Miles Kelly (10) vs. Alabama State,

Had two or more players score 20 points:

Had three or more players score 20 points:

Michael Devoe (22), Jordan Usher (21) and Moses Wright (21) vs. Clemson, 1/20/2021

Had no player score 10+ points:

Allowed no player to score 10+ points:

Had no player play 30 minutes:

vs. Alabama State (96-60 win), 12/17/2022

Won by 30 or more points:

Won by 40 or more points:

Kentucky State (98-50), 1/30/2010

Won by 50 or more points:

Lost by 30 or more points:

at Notre Dame (90-56), 2/26/2022

Played an overtime game:

Defeated a Top 10 team:

Defeated a Top 25 team:

Florida State (80-75), 3/13/2021

Defeated a Top 10 team on the road:

Defeated a Top 25 team on the road: £16/15 Virginia Tech (69-53), 2/23/201

Had a game postponed (subsequently rescheduled and played):

racuse, 12/29/2021 (COVID), played on 2/21/2022

Had a game cancelled:

Alabama A&M, 12/23/2021 (COVID)

#### Wire-to-Wire

Though he employed a tight playing rotation in his first five seasons at Georgia Tech, reminiscent of the way Bobby Cremins coached the Yellow Jackets over his 19 seasons, head coach Josh Pastner has expanded his rotation since the beginning of last season, utilizing nine players on a regular basis, sometimes 10, reflecting deeper talent on the Tech roster.

Only one of Pastner's Tech teams has ranked higher in bench minutes than this year's squad - No. 135 nationally at 32.7 percent, and Tech's rate is above the national average for the first time in Pastner's tenure.

Tech's minutes have been spread more evenly this season than at anytime in Pastner's term; only one player averages as many as 30 minutes per game, and nine average more than 11.

Also, Tech's bench has contributed more points than its opponent in 11 of 17 games this season, and ranks No. 1 in the ACC in that stat at 23.2 points per game.

#### BENCH MINUTES UNDER PASTNER

DENOTI WING TEO GIVEEN TAO TIVEN			
Year	Pct.	Nat'l Rank	Natl Avg.
2022-23	32.7	135	31.1
2021-22	28.4	239	30.7
2020-21	20.1	336	31.0
2019-20	26.5	267	30.3
2018-19	33.5	89	30.3
2017-18	30.1	210	31.5
2016-17	24.6	323	31.9

#### **Extending its Range**

Georgia Tech has lived and succeeded by playing excellent defense during its time under Josh Pastner, and also has steadily improved offensively over that time as the Yellow Jackets acquired better outside shooters.

Tech has posted its highest national rankings the last twoplus seasons in both percentage of field goal attempts taken from beyond the three-point arc and in percentage of points scored on three-pointers.

# 3-POINT RELIANCE UNDER PASTNER

Percentage of 3FA/FGA according to KenPom.com and percentage of points scored from 3-point FG

Year	3PA/FGA	Rank	%Points	Rank
2022-23	35.3	251	31.2	172
2021-22	34.6	251	30.5	204
2020-21	36.4	202	29.6	205
2019-20	29.6	324	22.5	336
2018-19	33.4	303	25.3	326
2017-18	27.7	335	22.3	336
2016-17	24.6	349	20.1	345

#### **Assisted Living**

Georgia Tech coach Josh Pastner preached and prodded his Yellow Jackets on ball and player movement and hard cutting from the first time he got his team on the practice court. His primary measuring stick on how well the Jackets perform offensively is their ratio of assists to made field goals.

Until the current season, Tech has consistently been above the national average and maintained a high rate in ACC games. The Yellow Jackets finished the 2021-22 season ranked No. 122 at 53.1 percent. The Jackets finished the 2020-21 season No. 53 nationally at 57.1 percent and held the secondhighest mark in ACC games only (58.8 pct.).

Tech's top assists-to-made field goals ratios: 1987-88 - 68.3; 1988-89 - 65.9; 1986-87 - 65.8; 1992-93 -65.0; 1985-86 - 64.8; 2000-01 - 62.9; 1999-00 - 62.9; 2016-17 - 62.6.

#### ASSISTS TO MADE FG UNDER PASTNER

Year	A/FGM	Nat'l Rank	Natl Avg.	Vs. ACC
2022-23	51.1	172	51.4	54.2
2021-22	53.1	122	50.9	53.1
2020-21	57.1	53	51.8	58.8
2019-20	53.3	139	51.5	58.0
2018-19	57.4	46	51.9	56.4
2017-18	54.3	119	52.3	53.9
2016-17	62.4	13	52.4	63.2

#### **Building Depth**

The upward progress of Georgia Tech's program is evident in the development of its recruiting classes under head coach Josh Pastner, each of whom has played significant minutes and made significant contributions on the ACC level. Though not highly-rated in terms of rankings, the players have a wide range of skills and have developed into consistent conference-level performers for the next couple of years.

Evidence of that is apparent in the fact that Pastner has consistently played eight to 10 players in his rotation during the 2021-22 season after generally keeping Tech's rotation to no more than seven or eight in his first five seasons. Eight Yellow Jackets averaged double-digit minutes in ACC play this season.

a. The 2017-18 class of Jose Alvarado, Evan Cole and Moses Wright combined to start 205 games (Cole graduated and transferred after the 2020-21 season). Alvarado and Wright started every game of the 2020-21 season (except for the NCAA Tournament game against Loyola which Wright missed) and were the Jackets' top two scorers and played the most minutes. Wright became Georgia Tech's first ACC Player of the Year since 1990, and Alvarado was named the ACC's Defensive Player of the Year.

b. The 2018-19 class of Michael Devoe. Khalid Moore and Kristian Sjolund combined to start 213 games (Sjolund redshirted before transferring to UTEP after the 2019-20 season). Devoe started 106 games over his four seasons, was the Jackets' No. 3 scorer in 2020-21 and No. 1 in 2021-22, was named the ACC Tournament MVP in 2021 and third-team All-ACC in 2021-22. Moore started 63 games in his career and was a key contributor in ways that don't always show up in the box score.

c. James Banks III, who transferred from Texas, and Jordan Usher, a transfer from Southern California, started 54 games, contributed 17.7 points, 12.0 rebounds and played 56.2 minutes per game in 2019-20. Banks moved on to play professionally and is in the G League with the Dallas Mavericks affiliate in Texas, while Usher started all but one game over two-plus seasons and was the Jackets' No. 2 scorer in 2021-22

d. Next up - Tech's 2021 signing class of Deebo Coleman, Miles Kelly and Jalon Moore, a class ranked as high at No. 28 nationally, served notice as the core of the team the next few years, They combined to average 40 minutes and 8.3 points per game in 2021-22, and are averaging 83 minutes and 33.7 points per game combined this season.

#### **Five-Star Player Development**

Notable player development successes over the past four seasons include Josh Okogie, Ben Lammers, Tadric Jackson, Abdoulaye Gueye, James Banks III, Jose Alvarado, Moses Wright and Michael Devoe, who maximized their skill sets and their production under the current coaching staff.

Josh Okogie went from being ranked 11th in the state as a HS senior to a first-round NBA draft pick. Gueye, a 6-9 forward, developed from a project player into an ACC-level contributor in the first two seasons with the current staff, and is now in his fourth season with the Minnesota Timberwolves. Graduate transfer Brandon Alston had similar statistical numbers at the ACC level as he compiled in two seasons at Lehigh, and is now playing professionally overseas.

James Banks III, a 6-10 center, made the ACC's All-

# **Tech in the NBA / G League**

Player (years at Tech)	Team	
Jose Alvarado (2017-21)	New Orleans Pelicans	
James Banks III (2018-20)	Texas Legends	
Michael Devoe (2018-22)	Ontario Clippers	
Derrick Favors (2009-10)	Atlanta Hawks (10-day contract)	
Josh Okogie (2016-18)	Phoenix Suns	
Thaddeus Young (2006-07)	Toronto Raptors	
*waived by Houston prior to the beginning of the season		

#### **Tech Alumni Elsewhere**

Player (years at Tech)	Current/Most Recent Team
Tony Akins (1998-2002)	SK Knights (South Korea)
Brandon Alston (2017-19)	Batumi (Georgian Superleague)
Alade Aminu (2005-09)	Gigantes de Carolina (Puerto Rican BSN)
Will Bynum (2004-06)	Bivouac/Big 3 (USA)
Demarco Cox (2014-15)	Quimper (France)
Mouhammad Faye (2006-08)	Promithias (Greece)
Marcus Georges-Hunt (2012-	16) Kuwait (Kuwait D!)
Dion Glover (1997-99)	Bivouac/Big 3 (USA)
Trae Golden (2013-14)	Bahcesehir Koleji Istanbul (Turkey)
Abdoulaye Gueye (2014-19)	Samsunspor (Turkish BTL)
Josh Heath (2014-17)	Leuven Bears (Belgium)
Evan Jester (2018-20)	Team Miami (Eurobasket S League)
Tadric Jackson (2014-18)	Sentjur (Slovenia)
Ben Lammers (2014-18)	ALBA Berlin (Germany)
Gani Lawal (2007-10)	Rina Basket (Russia Superleagie I)
Anthony McHenry (2001-05)	Shinshu BW (Japan)
Daniel Miller (2009-14)	Levanga Hokkaido Sapporo (Japan)
Charles Mitchell (2014-16)	Obera (Argentinian La Liga)
Anthony Morrow (2004-08)	Bivouac/Big3 (USA)
Zachery Peacock (2006-10)	FOS Provence (France)
Shembari Phillips (2018-20)	Baskets Koblenz (Germany)
Glen Rice, Jr. (2009-12)	Power (Big3)
Robert Sampson (2013-15)	Tokyo HT (Japan B3 League)
Avi Schafer (2017-19)	Mikawa Sea Horses (Japan)
Adam Smith (2015-16)	Bilbao (Spain)
Jeremis Smith (2004-08)	Biqua (Uruguay)
Jordan Usher (2019-22)	Besiktas Basketbol (Turkey)
James White (2015-16)	Mauricio Baez (Dominican Republic)
Moses Wright (2017-21)	Zhejiang Golden Bulls (China)

# **Former Tech Players in Coaching**

Current Position
Fisk University HC
Wofford AC
Howard AC
Knightdale (N.C.) HS HC
L.A. Clippers AC
Phoenix Suns AC
Columbia State (Tenn.) HC
New Orleans Pelicans AC
College Park (G League) AC

#### **Former Tech Coaches in Coaching**

Coach (years at Tech)	Current Position
Amir Abdur-Rahim (2011-12)	Kennesaw State HC
Sherman Dillard (1988-94)	Iowa AC
Chad Dollar (2011-16)	Cincinnati AC
Bruce Evans (2012-16)	North Florida AC
Brian Gregory (2011-16)	South Florida HC
Tavaras Hardy (2016-18)	Loyola-Maryland HC
Paul Hewitt (2000-11)	Ontario (G League) HC
Chris Kreider (2007-09)	SMU AC
Darryl LaBarrie (2010-11, 2016-18)	Ontario (G League) AC
Robert McCullum (2010-11)	Florida A&M HC
Mamadou N'Diaye (2014-16)	Central Florida AC
Billy Schmidt (2011-14)	Chicago Bulls AC
Cliff Warren (2000-05)	SMU AC
Charlton Young (2005-09)	Florida State AC

Defensive team twice in two years and finished his career No. 8 in blocked shots at Tech. Wright blossomed at the end of the 2018-19 season and doubled his scoring and rebounding averages in 2019-20 over his sophomore year, doubled again his senior year and was named the ACC Player of the Year. Devoe added more than six points to his scoring average and ranked among the top five in the ACC in field goal and three-point percentage.

Jose Alvarado, a three-star guard out of Brooklyn, N.Y., who started as a freshman, improved his scoring, shooting and ballhandling every year as a Yellow Jacket, finishing his career with 1,429 points and ranking among the top 10 in Tech history in assists, steals and three-point field goals. He became the ACC's Defensive Player of the Year and a second-team All-ACC choice in 2021, and is now on the roster of the NBA's New Orleans Pelicans.

Moses Wright, an unheralded and unrated prospect from Raleigh, N.C., became a stalwart in the Tech lineup as a junior and the ACC Player of the Year as a senior. The 6-9 forward was Tech's leading scorer and rebounder on an ACC Championship squad and also made the conference all-defensive team. He was signed to the Los Angeles Clippers G League affiliate as a free agent, then signed a two-way contract with the Dallas Mavericks midway through the 2021-22 season.

**Michael Devoe**, a four-star prospect out of Orlando, Fla., came to Tech as a heralded scorer and outside shooter, but developed into a much more rounded player by his senior year, when he led the Jackets in scoring and assists and was the team's third-leading rebounder and second-leading steal artist. He was one of only nine players in Division I to average 17.9 points, 4.9 rebounds, 3.1 assists and 1.4 steals. Devoe played in the L.A. Clippers' summer league team and went to training camp with its G League team.

#### **Winning Starts at Home**

Georgia Tech and head coach Josh Pastner have worked to make McCamish Pavilion a real homecourt advantage for the program, and the Yellow Jackets made a good start on that by setting a program record for wins at home (17) in 2017-18, including a 7-2 ACC record and two NIT victories.

Tech is 34-26 against ACC teams at home under Pastner, and that includes a 9-10 mark against ranked opponents.

Tech is 76-39 at McCamish Pavilion under Pastner, 119-65 since the building opened for the 2012-13 season.

#### **Welcome to The Hank**

Georgia Tech has played 10 seasons in McCamish Pavilion, which was essentially brand new when it opened for the 2012-13 season. The only physical elements of McCamish Pavilion that remain from the venerable Alexander Memorial Coliseum are the roof and the 32 steel ribs that support it.

The capacity of McCamish Pavilion is 8,600, including

#### **Offense/Defense Under Pastner**

	Source: KenPom.com (Nat'l rank in parentheses)				
Tempo	Off. Eff.	Def. Eff.			
67.6 (189)	103.5 (184)	100.8 (107)			
68.0 (117)	100.4 (225)	99.2 (110)			
67.3 (223)	113.7 (22)	96.2 (68)			
70.0 (88)	103.0 (171)	91.8 (16)			
66.8 (225)	101.7 (228)	96.5 (43)			
66.1 (227)	103.6 (197)	98.7 (61)			
68.2 (179)	100.0 (259)	91.0 (6)			
	67.6 (189) 68.0 (117) 67.3 (223) 70.0 (88) 66.8 (225) 66.1 (227)	67.6 (189) 103.5 (184) 68.0 (117) 100.4 (225) 67.3 (223) 113.7 (22) 70.0 (88) 103.0 (171) 66.8 (225) 101.7 (228) 66.1 (227) 103.6 (197)			

1,665 seats in the new balcony level and 6,935 seats in the lower seating bowl. There are no suites, but there is a club area that seats 500. Alexander Memorial Coliseum seated 9,191 spectators in its final configuration.

The most impressive features of McCamish Pavilion are its grand entrance, which fronts 10th and Fowler Streets, the ability for patrons to view the court from the main concourse all the way around, and the theatrical lighting system, which concentrates light on the court while leaving the seating areas dark, modeled after the Staples Center in Los Angeles and Madison Square Garden in New York.

Tech played 55 seasons in Alexander Memorial Coliseum, compiling a record of 556-194 (.741). Miami was the last team to play Tech in Alexander Memorial Coliseum, a game Tech won, and was the first ACC team to play in McCamish Pavilion on Jan. 5, which Miami won. For the 2011-12 season, Tech played its home games at Philips Arena and the Arena at Gwinnett.

#### **Four Tech Alumni on NBA Rosters**

Since 1982, Georgia Tech has produced 19 first-round NBA draft picks and 46 draft picks overall. A total of 42 Georgia Tech alumni have played in the NBA.

Three former Georgia tech players opened the 2022-23 season on NBA rosters - Jose Alvarado in his second season with the New Orleans Pelicans, Josh Okogie in his first season with the Phoenix Suns after playing four years in Minnesota, and Thaddeus Young, a 15-year NBA veteran beginning his first full season with the Toronto Raptors. Derrick Favors, a 10-year NBA veteran who found himself a free agent at the beginning os the 2022-23 season, signed a 10-day contract with the Atlanta Hawks on Jan. 11.

Moses Wright, who was on the Dallas Mavericks roster last season, signed a contract to play in China and is enjoying a successful season there.

Two other former Yellow Jackets are on G League rosters. Former center James Banks III is a member of the Texas Legends, the Mavericks' affiliate. while Michael Devoe, who graduated from Tech last spring, plays for the Ontario (Calif.) Clippers.

Opponent	Overall	in ACC	Tourney	In McCamish Pavilion	In Opponent Current Venue	Current Streak
Boston College	18-12	14-11	1-3	4-1	5-6	Won 4
Clemson	67-76	39-53	4-1	6-5	9-41	Lost 2
Duke	24-76	20-64	3-7	1-4	5-38	Lost 1
Florida State	32-45	22-31	1-2	3-3	9-18	Lost 1
Louisville	14-25	1-9	0-1	1-4	0-4	Lost 3
Miami	13-16	11-15	1-1	3-4	4-7	Won 1
North Carolina	27-72	25-58	5-4	1-5	5-27	Lost 3
NC State	44-58	36-44	3-3	2-4	7-11	Lost 1
Notre Dame	12-15	6-13	0-1	6-3	1-10	Lost 3
Pittsburgh	12-6	7-6	0-1	5-2	2-3	Lost 1
Syracuse	7-8	5-5		4-2	2-5	Lost 1
Virginia	40-47	38-46	5-5	2-5	1-10	Lost 10
Virginia Tech	8-22	6-18	1-3	2-5	2-11	Lost 2
Wake Forest	46-41	45-39	0-4	6-1	10-20	Lost 1



#### **Media Guidelines**

The Yellow Jackets' student-athletes and coaches are generally available to the media prior to each game during the season, typically before a practice. The practice schedule varies once the season begins, and media sessions will be scheduled and announced weekly.

#### Georgia Tech's practices are closed to the public and the media.

Interview requests with student-athletes that need to be conducted at other times must be made through Mike Stamus in the communications office at least 24 hours in advance. These interviews will be scheduled around the student-athletes' availability and class schedule.

Media are asked not to contact student-athletes directly either by phone, text, social media or e-mail; they are instructed to refer media to the communications office. Every effort will be made to make players available when requested. Players are not available on game days until after the game.

# **Interviewing Coach Pastner**

Media wishing to speak with Coach Pastner at times other than scheduled media availabilities must notify Mike Stamus in the communications office in advance to make or confirm arrangements. He also is available each Monday on the ACC Teleconference.

#### **Post-Game Protocol**

Post-game press conferences for home games will be held in person in the Shah Media Room across from the press box on the upper concourse of McCamish Pavilion

Georgia Tech head coach and selected players will appear in the room following a cooling off period. the visiting team's head coach will also appear if that institution chooses to. If not, the visiting team coach will conduct his press conference virtually, and links will be provided to the media.

#### **Josh Pastner Radio Show**

Head coach Josh Pastner's weekly radio show airs each Monday from 7-8 p.m. on "680 the Fan" and 93.7 FM, beginning in December.

# **ACC Coaches Weekly Teleconference**

The 15 ACC head basketball coaches will be featured on weekly Monday virtual teleconferences during the 2022-23 season, beginning Jan. 9 and continuing through the last Monday in February. Each coach will have 10 minutes to make an opening statement and answer questions. There will be an instant replay of each teleconference on the Conference's internet site TheACC. com each Monday afternoon.

Coaches whose teams play on Monday in January and February are not required to participate in that day's call. Coaches who do not have a Monday game - Georgia Tech is one - will be on every Monday at the same time. The teleconference schedule for each Monday will differ for the other head coaches, depending on what teams play that Monday night.

Contact Andy Fledderjohann at the ACC media relations office (afledder@theacc.org) for the call-in number and for questions on the schedule.

#### **Arts and Letters**

Beginning with Moe Miller and Lance Storrs in the summer of 2011, every four-year senior in the Georgia Tech program has graduated, with the exception 2019 senior Ben Lammers, who is playing pro ball overseas and needs to complete one course, and 2021 senior Jose Alvarado, who likewise needs to complete one course

Eleven different Georgia Tech players have made the ACC All-Academic team since it was established in 2011, with Marcus Georges-Hunt and Tadric Jackson making it twice.

Tech's men's basketball team has recorded the highest Academic Progress Report scores the last five years since the NCAA began tracking academic performance in 2004-05. The Jackets scored a perfect team single year APR score of 1000 three straight years from 2011-13.

BASKETBALL GRADUATES
2012 - Derek Craig, Nick Foreman
2013 - Mfon Udofia, Pierre Jordan (Master's), Brandon Reed
2014 - Kammeon Holsey, Daniel Miller, Jason Morris
2015 - Robert Sampson
2016 - Marcus George-Hunt, Travis Jorgenson
2017 - Josh Heath, Corey Heyward, Kellen McCormick
(Master's), Jodan Price (Master's). Rand Rowland, Quinton
Stephens
2018 - Tadric Jackson, Ben Lammers
2019 - Abdoulaye Gueye, Sylvester Ogbonda, Brandon Alston
(Master's)
2020 - Evan Cole
2021 - Shembari Phillips, Malachi Rice, Moses Wright
2022 - Michael Devoe, Khalid Moore, Bubba Parham

# Career Games With ...

Led Tech in Points	2022-23	Career
Deebo Coleman	1	2
Ja'von Franklin	2	2
Miles Kelly	6	7
Tristan Maxwell	1	2
Jalon Moore	2	2
Deivon Smith	3	3
Kyle Sturdivant	1	2
Lance Terry	3	3

Led Tech in Rebounds	2022-23	Career
Rodney Howard	3	10
Ja'von Franklin	6	6
Jalon Moore	6	6
Deivon Smith	3	3

Double-Figure Points	2022-23	Career
Deebo Coleman	9	16
Ja'von Franklin	6	+28
Rodney Howard	3	14
Miles Kelly	14	17
Tristan Maxwell	1	2
Jalon Moore	9	10
Deivon Smith	8	19
Kyle Sturdivant	5	17
Lance Terry	6	#39
+includes 22 at South Alabama; #incl	udes 33 at Gardner-W	lebb .

20-plus Points	2022-23	Career
Ja'von Franklin	-	+3
Miles Kelly	3	3
Tristan Maxwell	-	1
Lance Terry	1	#6
+includes 3 at South Alabama; #includes	5 at Gardner-Webb	

30-plus Points	2022-23	Career
none		
10-plus Rebounds	2022-23	Career
		4.0

10-plus Rebounds	2022-23	Career
Ja'von Franklin	3	+12
Rodney Howard	3	6
Deivon Smith	2	3
+includes 9 at South Alabama		

Double-Doubles	2022-23	Career
Rodney Howard	2	5
Ja'von Franklin	3	+11
Deivon Smith	2	2
+includes 8 at South Alahama		

#### **Tech Among ACC Leaders**

All Games	Player	#	Rank
Assist/TO ratio	Deivon Smith	2.19	5
Blocks per game	Ja'von Franklin	1.62	5
Off. rebs. per game	Ja'von Franklin	2.67	7
	Rodney Howard	2.00	9
	Jalon Moore	2.00	9
3pt FG pct'	Miles Kelly	.404	4
3pt FG per game	Miles Kelly	2.47	6
3-pt FG attempts	Miles Kelly	104	8

### **McCamish Pavilion 411**

Name: McCamish Pavilion (mc-CAM-ish), named for Atlanta insurance executive Hank McCamish who gave the lead gift for the facility

Capacity: approximately 8,600 (6935 court level, 1665 balcony level)

Cost: \$50 million

Contractor: Whiting-Turner

Architect: Populous

**Cremins Court:** the court remains named for the former Tech head coach

Alexander Courtyard: located at the Fowler Street entrance, honors the former Tech director of athletics and the history of the former Tech home arena named

Grand entrance: 10th and Fowler Streets, fover includes graphic representations of retired jerseys and Tech's two Final Four appearances

Other entrances: West entrance off Fowler Street (students and media), East entrance from main arena parking (for club patrons)

Features: center-hung scoreboard and video boards, mezzanine fascia ribbon boards, theatrical lighting, primarily chairback seating, club area

#### **Facts and Dates**

- · 2,500 cubic yards of concrete removed
- 3,000 cubic yards of concrete installed
- 500 tons of new steel installed
- Over 1 mile of new railing installed
- 20,000 gallons of paint used
- 2,000 feet of new mechanical piping
- 2.500 feet of new ductwork
- \$4M in new audio-visual and scoreboards
- 50 TV's throughout the concourse and Callaway Club
- · Farthest distance material has traveled to get on site: 4,835 miles
- Shortest distance material has traveled to get on site: 1 mile
- Number of Tech alumni involved in the project: over 100
- Number of days construction took: 520
- Number of 1950's old style Coke bottles found while installing the underground foundations: 11
- Number of new staircases: 13
- Number of new sports lights for the competition floor: Over 300
- · 270-degree court view from concourse

Groundbreaking: May 5, 2011

Opening: October, 2012

First public event: Oct. 21, 2012 - Jacket Jam (men's and women's scrimmages)

First men's game: Nov. 9, 2012 vs. Tulane

Head coaches: Brian Gregory of Georgia Tech, Ed Conroy of Tulane

Officiating crew: Karl Hess, Gary Maxwell, Raymond Styons

TV announce crew: Tom Werme, Cory Alexander (ACC Network, syndicated over-the-air iteration)

First Tech points: Marcus Georges-Hunt (2 FT, 18:13, 1st half)

First basket: Tulane's Josh Davis (18:44, 1st half)

Attendance: 8,600 (sellout)

First women's game: Nov. 11, 2012 vs. Tennessee

Tech played 55 seasons in Alexander Memorial Coliseum, compiling a record of 556-194 (.741). Miami was the last team to play Tech there, a game Tech won, and was the first ACC team to play in McCamish Pavilion, which Miami won. For the 2011-12 season, Tech played its home games at Philips Arena and the Arena at Gwinnett.

#### **Tech's NCAA Tournament History**

Georgia Tech has played in the NCAA Tournament 17 times in its history. Sixteen of those appearances have occurred from 1985 to the present, 10 under Bobby Cremins and five under Paul Hewitt.

The most recent was 2021, when the Yellow Jackets won the ACC Championship and earned an automatic bid, then fell 71-60 to Loyola Chicago in the opening round of the

That ended an 11-year hiatus from the NCAA Tournament that dated back to 2010, when the Yellow Jackets defeated Oklahoma State in the first round before losing to Ohio State in the round of 32 of the Midwest Regional.

Tech has a record of 23-17 in NCAA Tournament play, highlighted by its 2004 trip to the NCAA title game as well as a Final Four berth in 1990. The Yellow Jackets have reached the NCAA Sweet 16 seven times (1960, 1985, 1986, 1990, 1992, 1996, 2004).

The 2004 and 2005 appearances were Tech's' first back-to-back appearances since Bobby Cremins led the Institute to the Big Dance nine straight years from 1985-93.

Georgia Tech has won at least one game in 11 of its 17 previous NCAA Tournament appearances.

#### **Tech's ACC Tournament History**

Georgia Tech has played in 42 ACC Tournaments, and has a 28-38 all-time record in the event. The Yellow Jackets have won four championships, in 1985 (Atlanta), 1990 (Charlotte), 1993 (Charlotte) and 2021 (Greensboro).

Tech has been a runner-up four times (1986, 1996, 2005, 2010). The 1986, 1996 and 2010 runs to the finals occurred in Greensboro. Tech also made the finals in 2005 at the Verizon Center in Washington, D.C.

Tech was 0-2 in the ACC Tournament under coach Dwane Morrison, 15-16 under Bobby Cremins (including all three titles), 9-11 under Paul Hewitt (runner-up in 2005 and 2010), 2-5 under Brian Gregory. and 1-3 under Josh Pastner.

Tech did not play in the 2020 tournament while serving an NCAA postseason ban.1





# **BIO UPDATES**

#### **Head Coach Josh Pastner • 7th season at Tech**

After leading Memphis to five post-season berths in seven seasons as the Tigers' head coach, Josh Pastner became Georgia Tech's 14th head basketball coach on April 8, 2016 and within a five-year period, returned the Yellow Jackets to the NCAA Tournament and coached the program to its first Atlantic Coast Conference championship in 28 years.

Implementing a high-energy style of play and creative offensive and defensive schemes, and building the Jackets' talent base for the future, Pastner has established the Yellow Jackets as one of the top defensive teams in the nation year-in and year-out, while he and his staff have steadily improved the team's offense to be ranked in the top half of the ACC. Those efforts, as well as improving efforts in recruiting, produced Georgia Tech's first ACC Championship since 1993 and its first berth in the NCAA Tournament in 11 years in the 2020-21 season.

Pastner has tirelessly promoted the program on campus and throughout the city of Atlanta in an effort to re-create the major homecourt atmosphere that surrounded the Yellow Jackets throughout the 1980s, 1990s and into the middle of the 2000s. The result has been numerous wins, high excitement and 13 sellouts in four pre-pandemic seasons at McCamish Pavilion, and a school-record 11 consecutive home ACC wins over the 2019-20 and 2020-21 seasons.

Six of his players — guards Josh Okogie, Jose Alvarado and Michael Devoe, as well as frontcourt players Ben Lammers, James Banks III and Moses Wright — have earned ACC honors during his tenure. Wright was named the ACC Player of the Year, Tech's first since 1990, and Alvarado the ACC's Defensive Player of the Year in the 2020-21 season. Okogie, in particular, developed from an under-the-radar high school prospect into a highly-regarded NBA prospect, having played three years in the league, while Lammers and Banks have gone on to play professionally overseas. Alvarado and Wright, though undrafted following their senior seasons, wound up on NBA rosters in the 2021-22 season.

In his fifth year at the helm in 2020-21, Pastner guided Georgia Tech to the ACC Championship, the Yellow Jackets' first since 1993, and a berth in the NCAA Tournament, the first since 2010. The Jackets also earned their highest regular-season ACC finish and tournament seed (4th for both) since the program's national-runner-up team in 2004. Tech's 17-9 overall record was its best by winning percentage since 2004, and its 11-6 ACC record was the fourth-highest by winning percentage in the program's 42-year history in the conference. Tech achieved its highest rankings under Pastner in such categories as offensive efficiency, scoring, field goal percentage, three-point percentage and fewest turnovers, while maintaining its high level of play on the defensive end of the court.

That came on the heels of a successful 2019-20 campaign, in which the Yellow Jackets posted a 17-14 record, winning nine of its last 12 games, including six of the last seven. Tech finished with the program's first winning ACC record since 2004, its highest ACC finish since 2005 (fifth) and its most conference victories (11-9 record) since 1996.

Pastner, 45, compiled a 167-73 record over seven seasons as the head coach at Memphis, where the Tigers earned bids to the NCAA Tournament four times. Pastner's Memphis teams averaged 23.9 wins per season and compiled a conference regular-season record of 82-36, including a conference winning streak of 28 games. The Tigers went 11-4 in Conference USA and American Athletic Conference tournaments, including three championships.

He guided Memphis to five post-season berths, the NIT in 2010 and the NCAA Tournament in 2011, 2012, 2013 and 2014. Pastner twice won Conference USA Coach of the Year honors (2010, 2013) by various organizations and news media.

Pastner was born in Glen Dale, W.Va., and grew up in Kingwood, Texas. He earned his bachelor's degree in family studies in December of 1998, in just two and a half years, from Arizona and his master's degree in teaching and teacher education from Arizona in December of 1999, all while lettering four years in basketball under head coach Lute Olson.

He married the former Kerri Lamas of Sierra Vista, Ariz., in 2009. He has a stepson (Ethan), three daughters, Payten, Kamryn and Harper, and a newborn son, Cason.

#### Pastner as a Head Coach

Season	School	Overall	Conference	Postseason
2009-10	Memphis	24-10	13-3/2nd	NIT second round
2010-11	Memphis	25-10	10-6/4th	NCAA Tournament
2011-12	Memphis	26-9	13-3/1st	NCAA Tournament
2012-13	Memphis	31-5	16-0/1st	NCAA Tournament, round of 32
2013-14	Memphis	24-10	12-6/t-3rd	NCAA Tournament, round of 32
2014-15	Memphis	18-14	10-8/t-5th	
2015-16	Memphis	19-15	8-10/7th	
at Memphis	7 years	167-73	82-36	
2016-17	Georgia Tech	! 21-16	! 8-10/11th	NIT finals!
2017-18	Georgia Tech	! 13-19	6-12/13th	
2018-19	Georgia Tech	14-18	6-12/10th	
2019-20	Georgia Tech	17-14	11-9/5th	
2020-21	Georgia Tech	17-9	11-6/5th	ACC Champions, NCAA Tournament
2021-22	Georgia Tech	12-20	5-15/14th	
2022-23	Georgia Tech	8-9	1-6	
at Georgia Tech	7th year	! 102-105	! 48-70	
Career	14th year	! 269-178	! 130-106	<u> </u>

! On-court record (22 wins and one loss from 2016-17 and 2017-18 seasons, as well as Tech's NIT appearance, vacated by the NCAA Committee on Infractions)

#### **Pastner Resume**

- · Head coach, Georgia Tech (2016-present)
- Head coach, Memphis (2009-16) 4 NCAA Tournaments, 1 NIT, 4 Conference USA titles
- Assistant coach under John Calipari, Memphis (2008-09) NCAA Sweet 16, C-USA champions
   Assistant coach under Lute Olson, Arizona (2002-08) 6 NCAA Tournaments, 2 Pac-10 titles
- Basketball staff assistant under Lute Olson, Arizona (2000-02) Pac-10 champions in 2002
- Played collegiately for Lute Olson, Arizona (1996-2000) 4 NCAA Tournaments, 1997 National Champions, 2 Pac-10 titles

### **Coaching Staff**

#### **ANTHONY WILKINS**

#### Associate Head Coach • 5th season at Tech

Anthony Wilkins, an Atlanta native who spent the past five seasons on the coaching staff at Tulane University, joined Georgia Tech's basketball staff in June of 2018.

Wilkins, 43, served as an assistant coach for four seasons at Tulane after serving as director of basketball operations during his first year with the Green Wave. At Tulane, Wilkins handled game strategy and scout prep responsibilities along with player development and recruiting duties. He also had six years of professional playing experience prior to entering the coaching world

Focusing his on-court efforts with Tech's offense, the Yellow Jackets have made significant strides in his three seasons on The Flats, helping elevate the Jackets into the top half of the ACC in scoring, field goal percentage, three-point shooting and ballhandling. In 2020-21, Tech achieved its highest national ranking on offensive efficiency (23rd according to KenPom. com), and its highest ACC rankings in scoring (6th), field goal percentage (2nd), three-point percentage (3rd) and fewest turnovers (3rd). He helped develop Tech's guard tandem of Jose Alvarado and Michael Devoe into two of the ACC's top 10 scorers, and is credited with developing the perimeter skills of Moses Wright, the ACC Player of the year in 2021.

#### **JULIAN SWARTZ**

#### **Assistant Coach • 7th season at Tech**

A 21-year coaching veteran, including 13 years on the NCAA Division I level, Julian Swartz was named an assistant coach on Josh Pastner's staff in August of 2018.

Swartz, 43, is responsible for on-court development of Tech players and focuses his efforts on the Yellow Jackets' defensive schemes as well as handle recruiting responsibilities. He helped guide Tech's defense to a national ranking of No. 37 in efficiency in 2018-19 and No. 17 in 2019-20, according to KenPom. com, and the Yellow Jackets also ranked among the top 15 in effective field goal percentage and three-point defense. In 2020-21, Tech used its trademark defenses in a completely different way, becoming the top team in the ACC and one of the best in the nation in forcing turnovers and steals to boost its offense.

Swartz's recruiting efforts have been central to the Jackets' last two recruiting classes, and he has been ranked No. 6 among college basketball recruiters by 247Sports. Tech's 2021 class of guards Dallan "Deebo" Coleman and Miles Kelly and forward Jalon Moore was ranked the 15th-best in the nation.

#### **BRIAN ESKILDSEN**

#### Assistant Coach • 1st season at Tech

Brian Eskildsen, who helped Harvard to three lvy League championships, a trip to the NCAA tournament in 2015 and NIT berths in 2018 and 2019, joined Georgia Tech's men's basketball staff as assistant coach in June. 2022.

A 13-year veteran in Division I basketball, Eskildsen has spent his entire career working at high-level academic institutions that enjoyed success, including Rice and Stanford before landing at Harvard

Eskildsen, 34, spent eight seasons at the lvy League institution under head coach Tommy Amaker, helping the Crimson capture conference championships in 2015, 2018 and 2019. Harvard was in position to win another Ancient Eight title and a potential NCAA Tournament bid in 2020, compiling a 21-8 record and a runner-up finish in the lvy regular season before COVID-19 abruptly ended that season.

During his time in Cambridge, eight Harvard players earned All-lvy League recognition, three of them more than once, and the Crimson scored power conference wins over Auburn, Brigham Young, California, Georgetown and Texas A&M. Harvard averaged nearly 18 wins per season (not counting the cancelled 2020-21 season), winning 18 or more games five times and winning 10 or more lvy games five times.

#### @GTMBB • @GTJOSHPASTNER

# **BIO UPDATES** (see game-by-game stats and career highs in stat pack)

# 12 • Freds Pauls Bagatskis • F • 6-8 • 180 • Fr.

- Name pronounced "Fred Paul buh-GOT-skis" (no S when speaking first two names)
- Played in four games (Clayton State, Marquette, North Alabama, Alabama State) ... Played the final 3:03 of Tech's game against Marquette and scored his first college points on a three-point basket with one second on the clock
- Reputation is an excellent shooter with length and athletic ability, and has a wealth of international basketball experience ... Joined the Yellow Jackets as a freshman for the fall semester
- Family background is in basketball ... His father, Ainars, was the head coach of the Latvian Senior National Team from 2011-17 before becoming the head coach of the Ukranian National Team
- Native of Latvia who moved to Valencia, Spain at age 14 to play and go to school
- Played for the Valencia Basket Club team in Spain's LEB Silver League during the 2021-22 season, appearing in three games
- Played for Valencia's U18 team the two seasons prior to that, averaging 22 minutes, 8.9 points,
   2.5 rebounds and 0.8 assists
- Averaged 8.9 points, 1.4 rebounds and 0.6 assists for Latvia in the 2019 FIBA U16 European Championship

# 3 • Dallan "Deebo" Coleman • G • 6-6 • 218 • So.

- First name pronounced "DELL-un," but goes by "Deebo" (DEE-bo)
- Wing guard who has started a team-high 15 games this season (limited vs. Alabama State and Clemson due to achilles issue), reaching double-figure points in nine
- No. 2 on the Tech stat chart in scoring (9.8 ppg), minutes per game (29.2), three-point attempts (83) and free throw attempts (46), fourth in three-point percentage (31.3 pct.)
- Has taken 83 of his 134 field goal attempts from behind the three-point arc, but has improved as a scorer inside (28-of-51 FG inside 3pt line)
- Three-point success rate is 10 percent down from freshman year, but overall percantage is up ... Has already surpassed his freshman total in free throws made and attempted and is nearly equal in rebounds
- In ACC games, has averaged 9.7 points per game while hitting 39 percent from the floor, 12-of-40 on threes
- Scored season-high 16 points in win at Georgia State, hitting career highs for free throws made and attempted (9-of-13) ... Season high in ACC games is 14 vs. Miami on Jan. 4
- Solid contributor as a freshman averaging 6.2 points, Tech's fifth-leading scorer overall and in ACC games ... Averaged 23.7 minutes per game and started five games, including Clemson on March 2 and Louisville in the ACC Tournament
- Connected on 41.3 percent (43-of-104) of his three-point attempts, 36.0 percent in ACC games (27-of-75)
- Four-star wing guard who was the highest-rated high school prospect to sign with the Yellow Jackets ... Consensus four-star prospect, rated at No. 48 in the class of 2021 according to the 247Sports Composite rankings
- Named Florida's Mr. Basketball as well as the Florida Class 4A Player of the Year as a senior
- Born and raised in Memphis, Tenn., spent his high school years in Jacksovnille, Fla., area, where his father, Ran, is a high school head coach

#### 4 • Ja'von Franklin • F • 6-7 • 214 • Sr.

- First name pronounced "JAY-von" ... Graduate treansfer with one year of eligibility at Tech
- Solid contributor who began the season and currently is Tech's backup "5" ... Has started seven games, two of them in ACC play
- Notched third double-double of the season at Notre Dame (12 points, 12 rebounds, 3 assists, four blocks, no turnovers) ... Played all but three seconds of the overtime game
- Tech's top rebounder (5.8 rpg) and sixth-leading scorer (7.6 ppg) ... Has hit 56.0 percent from the floor (No. 2 behind Howard), 73 percent from the free throw line (No. 3)
- Fifth in the ACC in blocked shots (1.62 per game) ... Surpassed Tech's team-leading total from 2021-22 (20 by Rodney Howard) on Dec. 21 against Clemson but has not had a block in Tech's last four games
- Third on the team in assists and steals
- In ACC games, averages 5.4 points and 3.9 rebounds per game, hit 56.7 percent from the floor
- Made the all-tournament team at the Fort Myers Tip-Off after getting 28 points and 22 rebounds combined against Utah and Marquette ... Added five assists, four steals, three blocked shots ... Hit 10-of-12 FT and 9-of-16 FG
- Missed the Alabama State game due to a groin injury suffered Dec, 10 at UNC (played just six minutes), and played just 14 minutes against Clemson ... Returned to full strength against Virginia, just missing a double-double (11 points, 9 rebounds) ... Illness limited im to six minutes vs. Pitt
- Also scored double-doubles against Northern Illinois (14 points, 11 rebounds) and Marquette (17 points, 14 rebounds)
- Had a strong 7-game stretch prior to injury at UNC 10.4 ppg, 8.3 rpg, 26-45 FG, 21-25 FT, 16 blocked shots, 18 assists, 11 steals, seven turnovers in 197 minutes
- All-Sun Belt Conference and NABC All-District forward at South Alabama who transferred to Georgia Tech and enrolled for the 2022 summer term ... Also played two seasons at Auburn after spending two years in community college in Mississippi
- Appeared in 32 games, making 31 starts in 2021-22 at South Alabama . . . Averaged 12.2 points and 7.8 rebounds per game
- Notched eight double-doubles, nine games of 10 or more rebounds, 22 games with 10 or more points

#### 24 • Rodney Howard • C/F • 6-11 • 256 • Sr.

- In his third season as Tech after transferring from Georgia, won the starting center job in the preseason of 2021-22 and held it through Tech's first four games of this season
- Averaging 5.2 points and 4.9 rebounds for the season while having connected on a team-leading 60.3 percent of his shots from the floor
- Rebounded from a slump to play well in Tech's last 10 games (6.2 ppg, 5.7 rpg, 28-of-43 FG, 65.1 pct.) ... Two double-figure scoring games in that stretch 12 points and seven rebounds vs. Northeastern, 11 points and 11 boards vs. Alabama State, 10 boards vs. Pitt
- Returned to the starting lineup for Tech's last seven games (5.4 ppg, 6.7 rpg, 17-for-29 FG)
- In ACC games, has averaged 4.4 points and 5.4 rebounds, connected on team-high 57.7 percent of his shots from the floor
- Two double-doubles this season, five for his career ... Got 11 points and 11 rebounds in just 18 minutes vs. Alabama State ... Had 15 points and 13 boards in season opener vs. Clayton State
- Struggled in the team's five games after Clayton State (DNP at Iowa), tallying just six total points (3-7 FG) and nine total rebounds, played no more than 15 minutes in either game
- Good passer for his position, 60 assists over 43 games since beginning of 2021-22 season
- Averaged 6.5 points last season, fourth-best on the team, and 5.1 rebounds, second-highest, over 27 games, hitting 56.1 percent of his field goals ... Missed five games mid-season with an ankle injury ... Started 14 of Tech's final 16 games, 25 overall
- Played his best basketball of the season in Tech's final nine games 10.2 points and 6.3 rebounds per game, 63.5 percent from the floor, more than 30 minutes per game
- Started Tech's first two games in the post in 2020-21, with highs of six points and four rebounds against Mercer, but played limited minutes thereafter as Tech went to a smaller lineup with ACC Player of the Year Moses Wright at the "5" position



# **BIO UPDATES** (see game-by-game stats and career highs in stat pack)

#### 13 • Miles Kelly • G • 6-6 • 175 • So.

- Accurate shooter from long range who also plays some point and has developed into a consistently productive scorer for the Yellow Jackets
- Leading scorer for the Jackets (13.9 ppg) overall and in conference games (15.0 ppg)
- Kelly's 9.4 points-per-game improvement in his scoring average is the second-best in the ACC this season behind Virginia Tech's Sean Pedulla (plus-11.4 ppg)
- Tech's top three-point shooter, leading in percentage (40.4), makes (42) and attempts (104) ... Ranks No. 6 in the ACC in three-pointers made (2.47), sixth in attempts
- Has hit 37.5 percent overall and 43.4 percent from three in ACC games
- Leads Tech in free throw percentage (88.9 pct. on 36 attempts), but does not have enough attempts to qualify for ACC rankings ... Is a perfect 16-for-16 in ACC games and had made his last 23 in a row overall
- Broke a streak of 11 double-digit scoring games against Pitt (6 points) ... Had averaged 15.9 points over the streak, 3.6 rebounds, while hitting 44.3 percent from the floor (58-for-131) and 44.7 (34-of-76) on threes
- Started out this season hitting 6-for-23 from three-point range over Tech's first six games, and is 36-of-81 (44.4 pct.) since ... Similarly, went 5-for-30 over 16 games to start his freshman season, and hit 21-of-45 (46.7 pct.) over his final 14 games.
- Led Tech in scoring in six games (21 vs. Iowa, 16 vs. Northeastern, 17 vs. Georgia, 15 at North Carolina, 17 vs. Clemson, 20 vs. Virginia)
- Came off the bench in Tech's first five games before getting his first start against North Alabama ... Averages team-high 30.3 minutes per game (32.4 in ACC games)
- Reached double figures in 14 games total, missing against Utah (9), Marquette (8) and Pitt (6)
- Scored 15 points and knocked down the winning basket with 4.1 seconds left in 59-57 win at Georgia State ... Scored a big three-pointer and then the go-ahead points on a floater in the lane in the final 1:04 of Tech's 79-77 win over Georgia
- Has connected on 55-of-120 three-pointers (45.8 percent) over his last 23 games, dating back to the last six games of the 2021-22 season ... Started his career 13-for-50 on threes before that ... Has hit three or more triples in a game 14 times, nine times this season
- Played in all but two games as a freshman, averaging 14.5 minutes per game (14.0 vs. ACC)
- Played more than 30 minutes in each of Tech's final two games against Boston College and Louisville, making his first career start against the Cardinals in the ACC Tournament ... Scored 16 and 19 points, respectively, in those two games, hitting 11-of-17 from the floor and 6-of-9 from three-point range combined
- Averaged nearly 24 minutes over Tech's final six games, tallying 9.8 points and 2.5 rebounds per game over that stretch, did not turn the ball over, and hit 46.1 percent of his field goal tries (13-of-25 on threes)
- Atlanta-area native who spent his senior year of high school at Hargrave Military Academy in Virginia, after prepping at Parkview High School in Lilburn ... Consensus four-star No. 87 in the 247Sports composite rankings

#### 10 • Cyril Martynov • C/F • 7-0 • 229 • Fr.

- Name pronounced "KEER-ul MAR-tin-off"
- Highly-sought developmental big from Canada who committed to Georgia Tech in early August after reclassifying to the 2022 class
- Played briefly in four games (Clayton State, North Alabama, Northeastern and Alabama State)
- Enrolled for the fall semester as a freshman
- Chose the Yellow Jackets over Missouri, Northwestern and Wisconsin
- Rated a three-star prospect by On3 and 247Sports
- Attended The Lawrenceville (N.J.) School in Lawrenceville, N.J., in 2021-22 ... Prior to that, attended and played basketball at Innisdale Secondary School for three years, and graduated from that school
- Member of the UPlay Canada team on the Nike EYBL circuit in the spring and summer of 2022, averaging 14.0 points and 9.4 rebounds over the length of the schedule
- Scored in double figures across five games, with a personal tournament-high of 27 against Vegas Elite, and averaged 17.2 points and 10.4 rebounds on the final weekend in Kansas City
- Invited to play with the Canadian Junior National Team and is part of the Canadian Junior National program

#### 11 • Tristan Maxwell • G • 6-3 • 205 • Jr.

- High-scoring and record-setting guard on the high-school level who was named the North Carolina state player of the year by the Charlotte Observer and MaxPreps following his senior year
- Has played in 19 games at Tech, including 13 this season, averaging 11.8 minutes ... Started two
  games (Alabama State, Clemson)
- Got his first career start against Alabama State and made the most of it, scoring a game-high 18 points while hitting 6-of-11 from the floor, 5-of-8 from three-point range, and added career-best four assists ... Scored 28 points (10-of-53 FG) in his other 12 games
- Previous scoring high for the season was nine points against Utah (4-of-7 FG) ... ACC high game against Pitt (8 points, 3-6 FG, 2-2 3pt FG)
- Alabama State was his best game since his career breakout game last Jan. 12 at Boston College, when he scored 22 points after scoring just nine in three games previously in his career ... Hit seven three-point baskets in 11 attempts
- Scored 10 total points in his other four games (3-21 FG) in 2021-22
- Played in just five games last season due to a combination of injury, illness and family matters
- A consensus three-star rating with a ranking as high as No. 198 nationally, and No. 37 at his position
- Son of Vernon Maxwell, a former University of Florida All-American and longtime NBA veteran and champion with the Houston Rockets
- All-time leading scorer at North Mecklenberg High School (finished with 2,253 points, 20th-most all-time in the state) and set the school mark for three-point field goals (finished with 331) by the end of his junior year

#### 23 • Jordan Meka • C/F • 6-8 • 219 • Jr.

- Last name pronounced "MECK-uh" ... Athletic post player with length who can make a difference on the defensive end
- No. 3 post player who has seen action in just three games due to a combination of injuries and illness (DNP last five games)
- Played a season-high 16 minutes against Alabama State in which he scored his first points of the season and grabbed a season-best four rebounds
- Played in 15 games last season, 10 ACC games, most of those minutes when Rodney Howard was sidelined due to injury or in foul trouble ... Active on the boards and on defense, but is limited offensively
- Made a difference with his activity in Tech's win over Clemson, grabbing five rebounds and taking three steals in a season-high 27:17
- Started against Louisville, Duke and Notre Dame in place of Howard ... Scored four points with 17 rebounds and six blocks in those three games ... Made fourth start at Virginia
- As a freshman, played in just one game before undergoing back surgery
- Multiple all-state and all-Atlanta Metro performer at Mount Bethel Christian Academy, with a 7-foot-1 wingspan
- Ranked as high as No. 129 nationally and No. 26 at his position by 247 Sports (power forward)
- High-level student academically, originally from Yaoundé, Cameroon, moved to the United States in 2016
- Set career school records for points with 1,670 (surpassing current Tech teammate Coleman Boyd), rebounds (920) and blocked shots (>400)

#### @GTMBB • @GTJOSHPASTNER

# **BIO UPDATES** (see game-by-game stats and career highs in stat pack)

#### 14 • Jalon Moore • F • 6-7 • 209 • So.

- First name prnounced "JAY-lun"
- Long and athletic player who is developing into a dependable scorer, rebounder and defender ... Can get to the rim, is comfortable in transition and guard multiple positions
- Started 10 of Tech's last 11 games (DNP-Inj at Notre Dame) after averaging double-digit minutes off the bench in the first five ... Averaged 11.2 points and 6.0 rebounds in the 10-game stretch, reaching double figures in eight, hitting 50 percent from the floor (39-of-78)
- For the season, averages 8.9 points (third on team) and 5.5 rebounds, while hitting 47.2 percent from the floor ... Also No. 2 on the team in blocked shots (18)
- Scored season-high 16 points with nine rebounds against Northeastern in a career-high 38:11 ... Went 10-for-10 from the free throw line, becoming the 23rd Tech player to have a perfect night with 10 or more attempts
- Scored 12 points in Tech's 79-77 win over Georgia and made a key shot-block and steal on the Bulldog's final offensive sequence
- Averaging 8.2 points and 4.7 rebounds in ACC games, hitting 47.2 percent from the floor
- Has missed a double-double by one rebound three times this season Clayton State (11 points, nine rebounds), Northeastern (16 points, 9 boards) and Ckemson (12 and 9)
- Played short minutes in 13 games last season (nine ACC games) ... Started and played 13 minutes in Tech's ACC Tournament game against Louisville
- Consensus three-star prospect, from Gardendale (Ala.) High School, where he earned all-state honors as a junior in 2019-20
- Ranked No. 120 overall in the 247 composite rankings in the class of 2021 (No. 27 among small forwards), and No. 146 by Rivals (35th at his position)

### 5 • Deivon Smith • G • 6-1 • 176 • Jr.

- First name pronounced "DAY-von"
- Former four-star high school prospect from Georgia who played his freshman year at Mississippi State and transferred to Georgia Tech in summer of 2021
- Explosive playmaker with dynamic court vision who excels in transition and is an exceptional finisher with both hands at the rim ... Excellent rebounder for his position
- fourth on the team in scoring (8.2 ppg) and tied for the lead in rebound average (5.8 per game) ... Has five or more rebounds in 10 games
- Started 10 games this season, averaging 24.1 minutes and leading the team in assists (3.4 per game) and steals (1.0 per game), ranking among the ACC top 10 in both
- His 2.19-1 assist/turnover ratio ranks No. 5 in the ACC (1.1-1 ratio last season) ... Has five zero-turnover games this season
- Notched double-doubles in each of Tech's last two games 16 points/10 rebounds at Notre Dame (with 7 assists), 15 points/11 rebounds vs. Pitt ... Went 13-of-26 from the floor in the two games, 5-of-10 from three-point range
- Key figure off the bench in Tech's win over No. 12 Miami with four points, seven rebounds and five assists with no turnovers in 21 minutes ... Scored the go-ahead basket, took three rebounds and had an assist during Tech's closing 12-0 run
- Limited to 40 minutes in Tech's three games prior to Miami after sustaining an ankle injury late in the game at North Carolina
- Scored in double figures in eight games, with a season-high of 16 against North Alabama and a team-high 15 against Utah in the Fort Myers Tip-Off
- Came up one rebound shy of a double-double against Northern Illinois (11 points, 9 rebounds) while matching his Tech high in assists (6)
- Scored 10 points with six assists and took a key charge on Georgia's final offensive possession to help preserve a 79-77 win over the Bulldogs
- Played in 24 games and started five times last season, averaging 19.7 minutes (17.2 in ACC games) ... Scored season high of 16 points twice vs. North Carolina and Clemson ... Did not play in Tech's last six games (concussion protocol from fall in Pitt game)
- Scored 5.7 points with 2.0 assists per game (48:42 assist/turnover ratio) for the season ... Three or more assists in nine games
- Started eight games as a freshman at Mississippi State ... Averaged 5.2 points, 3.6 rebounds and 2.9 assists across 33 games ... Better in SEC games, averaging 5.6 points, 3.6 rebounds and 3.0 assists in helping MSU go 8-10 in conference
- Was invited to participate in the USA Basketball U19 Team Trials for the FIBA World Cup for Men, made the initial cut to 17 players, but did not make the final 12-man roster

#### 1 • Kyle Sturdivant • G • 6-3 • 196 • Sr.

- In his third season at Tech after transferring from Southern California ... Has played in 96 games in his career, most among the Yellow Jackets
- Started eight games, two ACC games, this season
- One of two point guards on the Tech roster along with Deivon Smith ... Started Tech's first five games this season (21.1 minutes per game), came off the bench in nine of the last 12 ... Played just 13 minutes against Miami and Florida State (0 pts, 3 FGA) due to injury
- Rebounded from that to score career-high 18 points in 18 minutes at Notre Dame, all of them after halftime ... Scored all seven Tech points in overtime in the loss
- Averaged 9.9 pints and 5.0 assists in a three-game stretch (all starts) prior to Miami, hitting 12-of-24 from the floor, 4-of-10 on threes ... Solid 20 minutes off the bench against Pitt (5 points, 5 assists, 1 turnover)
- Averaging 6.5 points per game for the season (seventh on the team) ... No. 2 on the team in assists (2.6 per game) and assist/turnover ratio (1.7-1) ... Has shot 38 percent from the floor and 33.3 percent from distance (14-of-42)
- In ACC games, averaging 5.7 points and 2.7 assists per game
- Produced his best overall game of the season against Alabama State, scoring a season-high 13 points, including 3-of-4 from three-point range, with career highs of eight rebounds and seven assists ... Surpassed his assist high with eight against Virginia
- Scored 10 points each against Clayton State and Marquette, his only other double-figure games this season
- Started 28 games in 2021-22, including the last 20 beginning Jan. 4 at Duke
- Averaged 32.6 minutes in six games that Deivon Smith was sidelined at the end of the season, including a career-high 38:17 against BC ... Averaged 8.7 points, 2.3 assists, 3.0 rebounds over across those six games (37.7 pct. FG, 6-of-22 on threes)
- Averaged 25.2 minutes overall, 7.6 points (third on Tech's team) and 2.3 assists for the season ... Team-best 73:38 assist/turnover ratio
- Scored in double digits seven times in ACC games, averaging 8.0 points (40.4 pct. FG, 34.0 pct. 3pt), 2.3 assists and a 47:21 assist/turnover ratio against the conference
- Played in every game off the bench his first year at Tech in 2020-21, averaging 3.5 points while posting a solid 27:17 assist/turnover ratio ... Hit for a season-high 15 points (5-6 FG, 4-4 FT) with three assists against Kentucky
- Key factor off the bench in the ACC Tournament ... Scored five points each against Miami and FSU ... Did not turn the ball over in either game in 28 total minutes

#### 0 • Lance Terry • G • 6-2 • 200 • Sr.

- Atlanta-area high school product who played three seasons at Gardner-Webb University, then transferred to Georgia Tech and enrolled for the summer term ... Good shooter who can also drive to the baskt, and is excellent in transition
- Fourth on the team at 8.2 points per game while hitting 41.3 percent of his shots from the floor and 35.7 from three-point range (second-best)
- Scored 41 points in Tech's in back-to-back games against Miami (season-high 24) and Florida State (17) ... Hit 14-of-28 FG, 7-11 3-point FG and 6-of-8 FT, with 11 rebounds, in those two games
- Played all 40 minutes of that game, a first for a Tech player this season, hitting 8-of-13 from the floor, 4-of-5 from three-point range and 4-of-6 from the foul line ... Scored nine of his points in Tech's closing 12-0 run
- Averaging 9.3 points in ACC games, third on the team, connecting on 36.7 percent from the floor and 37 from three-point distance
- Started Tech's first five games this season, averaging 26.8 minutes, came off the bench in the next seven (21 mpg) before returning to the starting five against Virginia (7 points) ... Started Tech's last three games
- Has just nine turnovers in 447 minutes (0.8 per 40 minutes), best rate on the team
- Has the most career points (735) of any player on the Tech roster
- Six double-figure scoring games altogether this season ... Led Tech with 16 points (4-of-8 3-point FG) against Clayton State in his Yellow Jacket debut ... Scored 12 off the bench against North Alabama, 11 against Northeastern and 13 vs. Alabama State
- Honorable mention All-Big South conference choice who has another of eligibility remaining after 2022-23 ... No. 2 for the Runnin' Bulldogs in scoring in 2021-22 and helped his team to 11 Big South wins, a program high as a member of that conference
- Showed ability to be a high-scorer against top-level competition, reaching double figures against power-conference foes four times
- Averaged 14.3 points per game, and also averaged 3.4 rebounds, 1.2 assists and 1.0 steals per game in 2021-22 ... His 45.9-percent shooting overall ranked seventh-highest in the league for the regular season, while his 35.0-percent hit rate from beyond the arc was fifth-best
- Started all 31 games and averaged 31.4 minutes
- Posted double figures in 14 of 16 league games and eclipsed 20 points three times on the season while finishing as GWU's leading scoring in seven contests

# **BIO UPDATES** (see game-by-game stats and career highs in stat pack)

#### 30 • Coleman Boyd • G • 6-1 • 178 • Sr.

- Non-scholarship guard who enrolled at Tech for the summer term in 2019 ... Played in 11 games in his career, four this season
- Scored his first points of the season on a three-pointer against Alabama State
- Played in four games as a freshman, scoring five points with two assists and a steal ... Drove for a layup against Hawaii for his first collegiate points, and hit a three-pointer against Morehouse
- All-state point guard from Georgia private school powerhouse Mt. Bethel Christian Academy
- Four-year letterwinner and captain at Mt. Bethel, which won state Georgia Independent Christian Athletic Association (GICAA) championships in 2017 and 2019, and reached the final four in 2016 and 2019 ... Team went 97-26 in his four years
- Earned all-region and honorable mention all-state honors in 2019 by the Georgia High School
- Played at Mt. Bethel for his father, Cal, a longtime successful high school coach in the Atlanta area and a standout basketball player at Wake Forest following a legendary high school career at Campbell High School in Smyrna

#### 33 • Brayden Daniels • G • 6-4 • 188 • So.

- Non-scholarship guard who joined the Yellow Jackets' program for the fall 2021 semester ... Played in four games this season
- Son of former Georgia Tech football player Condrad Daniels (1995-99)
- Nephew of former Georgia Tech Hall of Fame track star Lynn Houston Moore (1994-98) and former Tech basketball star Clarence Moore (1999-2004)
- Also nephew to former Tennessee and NBA basketball star Allan Houston
- Attended and lettered four years in basketball the Christian Academy of Louisville (Ky.)
- Named to the All-Seventh Region team in Kentucky by the Louisville Courier-Journal as a senior
- Scored over 1,000 points in his high school career

#### 43 • Jermontae Hill • G • 6-6 • 206 • r-Fr.

- First name pronounced "jer-MON-tay"
- Non-scholarship player who red-shirted in 2021-22 and has played in four games this season
- Skilled big guard who turned down scholarship offers from Boston College and St. John's to walk-on at Georgia Tech (also East Carolina, Florida, Florida State and Kansas State according to 247Sports)g
- Ranked as high as the No. 22 player in the state of Georgia according to 247Sports and the No. 67 small forward in the nation ... Ranked among 247's top 100 at one time
- Playmaking wing who can defend various positions and bring toughness to the perimeter
- Prepped following high school at DME Sports Academy in Daytona, Fla.
- Before that, he attended Tucker High School, where he earned first-team all-state honors in Class AAAAAA by the Atlanta Journal-Constitution as a senior in 2020, second-team all-state choice by
- · Also named player of the year in the Class AAAAAA South by the Georgia Athletic Coaches Association.

#### 35 • Emmer Nichols • F • 6-6 • 219 • Fr.

- Non-scholarship player who joined the Tech program for the fall, 2022 semester
- Versatile player and left-handed shooter who is skilled in all facets of the game
- No. 42-ranked player in the state of California according to Max Preps
- · Played four years at Sacred Heart Preparatory School, serving two years as team captain
- Helped Sacred Heart to a pair of league championships, including a Central Coast Section title
- As a senior, led SHP to a 25-5 record overall as a senior and 14-0 mark in its league
- Earned second-team Central Coast Section WBAL all-league, first-team all-league in 2020 and 2022 (MVP and defensive player of the year in 2022)

# **2022-23 SEASON STATISTICS AND RESULTS**

# **Game Records**

Record Overall Home Away Neutral 8-9 1-6 1-4 0-3 ALL GAMES 7-3 0-2 CONFERENCE NON-CONFERENCE 1-3 0-0 7-3 6-0 1-1 0-2

#### Score by Periods

Team	1st	2nd	ОТ	тот
Georgia Tech	576	615	7	1198
Opponents	563	610	8	1181

#### **Team Box Score**

	Icali box Score																					
No	Player				Total		3-Poir	nt	F-Thro	ow		Rebo	ounds									
NO.	riayei	GP-GS	MIN	AVG	FG-FGA	FG%	3FG-3FGA	3FG%	FT-FTA	FT%	OFF	DEF	TOT	AVG	PF	DQ	Α	то	BLK	STL	PTS	AVG
13	KELLY, Miles	17-11	515:40	30.3	81-200	.405	42-104	.404	32-36	.889	7	49	56	3.3	33	0	20	31	1	15	236	13.9
3	COLEMAN, Dallan "Deebo"	17-15	497:06	29.2	54-134	.403	26-83	.313	32-46	.696	9	41	50	2.9	36	0	18	23	3	9	166	9.8
14	MOORE, Jalon	16-11	370:51	23.2	51-108	.472	2-17	.118	39-52	.750	32	56	88	5.5	31	0	12	24	18	15	143	8.9
5	SMITH, Deivon	17-10	410:12	24.1	60-145	.414	7-26	.269	12-23	.522	23	76	99	5.8	26	0	59	27	9	17	139	8.2
0	TERRY, Lance	17-10	447:14	26.3	50-121	.413	20-56	.357	19-22	.864	5	39	44	2.6	31	0	16	9	3	11	139	8.2
4	FRANKLIN, Ja'von	16-7	355:24	22.2	47-84	.560	0-2	.000	27-37	.730	41	51	92	5.8	31	0	25	12	26	15	121	7.6
1	STURDIVANT, Kyle	17-8	301:20	17.7	41-108	.380	14-42	.333	14-25	.560	2	28	30	1.8	24	0	44	26	2	10	110	6.5
24	HOWARD, Rodney	16-11	301:30	18.8	38-63	.603	0-0	.000	7-11	.636	32	47	79	4.9	34	0	20	24	6	7	83	5.2
11	MAXWELL, Tristan	13-2	153:31	11.8	16-62	.258	9-28	.321	5-7	.714	2	12	14	1.1	13	0	12	3	1	4	46	3.5
10	MARTYNOV, Cyril	4-0	13:28	3.4	2-5	.400	0-0	.000	1-2	.500	2	4	6	1.5	1	0	0	4	0	0	5	1.3
23	MEKA, Jordan	5-0	33:17	6.7	2-6	.333	0-0	.000	0-0	.000	3	5	8	1.6	10	1	0	0	3	1	4	0.8
30	BOYD, Coleman	4-0	04:37	1.2	1-3	.333	1-2	.500	0-0	.000	0	0	0	0.0	0	0	0	1	0	0	3	0.8
12	BAGATSKIS, Freds Pauls	4-0	12:20	3.1	1-2	.500	1-2	.500	0-0	.000	0	0	0	0.0	1	0	0	0	0	0	3	0.8
33	DANIELS, Brayden	4-0	04:37	1.2	0-0	.000	0-0	.000	0-2	.000	1	1	2	0.5	1	0	0	0	0	0	0	0.0
43	HILL, Jermontae	4-0	03:53	1.0	0-0	.000	0-0	.000	0-0	.000	0	0	0	0.0	2	0	0	1	0	0	0	0.0
Tea	m										31	30	61					11				
Tot	al	17	3425		444-1041	.427	122-362	.337	188-263	.715	190	439	629	37.0	274	1	226	196	72	104	1198	70.5
Op	ponents	17	3425		435-1035	.420	101-355	.285	210-316	.665	203	427	630	37.1	266	3	240	192	55	102	1181	69.5

#### **Team Statistics**

	GATECH	OPP
Scoring	1198	1181
Points per game	70.5	69.5
Scoring margin	+1.0	-
Field goals-att	444-1041	435-1035
Field goal pct	.427	.420
3 point fg-att	122-362	101-355
3-point FG pct	.337	.285
3-pt FG made per game	7.2	5.9
Free throws-att	188-263	210-316
Free throw pct	.715	.665
F-Throws made per game	11.1	12.4
Rebounds	629	630
Rebounds per game	37.0	37.1
Rebounding margin	-0.1	-
Assists	226	240
Assists per game	13.3	14.1
Turnovers	196	192
Turnovers per game	11.5	11.3
Turnover margin	-0.2	-
Assist/turnover ratio	1.2	1.3
Steals	104	102
Steals per game	6.1	6.0
Blocks	72	55
Blocks per game	4.2	3.2
Winning streak	0	-
Home win streak	0	-
Attendance	42484	43981
Home games-Avg/Game	10-4248	5-8796
Neutral site-Avg/Game	-	2-1440

#### **Team Results**

Date	Opponent		Score	Att.
11/07/2022	Clayton St.	W	93-63	3072
11/12/2022	at Georgia St.	W	59-57	4083
11/17/2022	NIU	W	68-50	3269
11/21/2022	vs Utah	L	64-68	1188
11/23/2022	vs Marquette	L	60-84	1691
11/26/2022	North Ala.	W	80-61	3379
11/29/2022	at Iowa	L	65-81	10450
12/02/2022	Northeastern	W	81-63	3494
12/06/2022	Georgia	w	79-77	5810
12/10/2022	at North Carolina	L	59-75	19410
12/17/2022	Alabama St.	w	96-60	3798
12/21/2022	Clemson	L	66-79	4763
12/31/2022	Virginia	L	56-74	5371
01/04/2023	Miami (FL)	W	76-70	4203
01/07/2023	at Florida St.	L	64-75	5536
01/10/2023	at Notre Dame	Lot	72-73	4502
01/14/2023	Pittsburgh	L	60-71	5325



# **2022-23 SEASON STATISTICS AND RESULTS - ACC ONLY**

**Game Records** 

Record	Overall	Home	Away	Neutral
ALL GAMES	1-6	1-3	0-3	0-0
CONFERENCE	1-6	1-3	0-3	0-0
NON-CONFERENCE	0-0	0-0	0-0	0-0

Score by Periods

Score by Ferrous				
Team	1st	2nd	ОТ	тот
Georgia Tech	215	231	7	453
Opponents	257	252	8	517

#### **Team Box Score**

Na	Diavas				Tota	ı	3-Poir	nt	F-Thi	ow		Rebo	ounds	5								
NO.	Player	GP-GS	MIN	AVG	FG-FGA	FG%	3FG-3FGA	3FG%	FT-FTA	FT%	OFF	DEF	TOT	AVG	PF	DQ	Α	то	BLK	STL	PTS	AVG
13	KELLY, Miles	7-6	226:60	32.4	33-88	.375	23-53	.434	16-16	1.000	2	20	22	3.1	15	0	8	18	1	8	105	15.0
3	COLEMAN, Dallan "Deebo"	7-6	215:07	30.7	23-59	.390	12-40	.300	10-14	.714	3	19	22	3.1	19	0	10	13	1	2	68	9.7
0	TERRY, Lance	7-5	209:28	29.9	22-60	.367	10-27	.370	11-14	.786	3	16	19	2.7	18	0	6	4	2	5	65	9.3
14	MOORE, Jalon	6-6	134:13	22.4	17-36	.472	2-7	.286	13-17	.765	9	19	28	4.7	11	0	7	12	4	5	49	8.2
5	SMITH, Deivon	7-1	159:16	22.8	19-49	.388	5-14	.357	3-5	.600	8	36	44	6.3	10	0	24	13	3	2	46	6.6
1	STURDIVANT, Kyle	7-2	118:45	17.0	16-42	.381	4-19	.211	4-6	.667	1	9	10	1.4	9	0	19	12	0	2	40	5.7
4	FRANKLIN, Ja'von	7-2	126:28	18.1	17-30	.567	0-1	.000	4-9	.444	14	13	27	3.9	10	0	5	4	6	4	38	5.4
24	HOWARD, Rodney	7-6	181:43	26.0	15-26	.577	0-0	.000	1-3	.333	14	24	38	5.4	16	0	8	14	3	3	31	4.4
11	MAXWELL, Tristan	5-1	44:50	9.0	4-17	.235	3-8	.375	0-1	.000	0	6	6	1.2	4	0	3	2	0	2	11	2.2
23	MEKA, Jordan	1-0	08:09	8.2	0-0	.000	0-0	.000	0-0	.000	0	1	1	1.0	4	0	0	0	1	1	0	0.0
Tea	im										11	12	23					5				
Tot	tal	7	1425		166-407	.408	59-169	.349	62-85	.729	65	175	240	34.3	116	0	90	97	21	34	453	64.7
Op	ponents	7	1425		188-420	.448	48-154	.312	93-125	.744	68	184	252	36.0	102	1	108	66	20	53	517	73.9

#### **Team Statistics**

	GATECH	OP
Scoring	453	517
Points per game	64.7	73.9
Scoring margin	-9.1	
Field goals-att	166-407	188-420
Field goal pct	.408	.448
3 point fg-att	59-169	48-154
3-point FG pct	.349	.312
3-pt FG made per game	8.4	6.9
Free throws-att	62-85	93-125
Free throw pct	.729	.744
F-Throws made per game	8.9	13.3
Rebounds	240	252
Rebounds per game	34.3	36.0
Rebounding margin	-1.7	
Assists	90	108
Assists per game	12.9	15.4
Turnovers	97	66
Turnovers per game	13.9	9.4
Turnover margin	-4.4	
Assist/turnover ratio	0.9	1.6
Steals	34	53
Steals per game	4.9	7.6
Blocks	21	20
Blocks per game	3.0	2.9
Winning streak	0	
Home win streak	0	
Attendance	19662	29448
Home games-Avg/Game	4-4916	3-9816
Neutral site-Avg/Game	-	0-0

#### **Team Results**

Date	Opponent		Score	Att.
12/10/2022	at North Carolina	L	59-75	19410
12/21/2022	Clemson	L	66-79	4763
12/31/2022	Virginia	L	56-74	5371
01/04/2023	Miami (FL)	W	76-70	4203
01/07/2023	at Florida St.	L	64-75	5536
01/10/2023	at Notre Dame	Lot	72-73	4502
01/14/2023	Pittsburgh	L	60-71	5325



# 2022-23 Georgia Tech Men's Basketball Points-rebounds-assists All games

Page 1/1 as of Jan 14, 2023

O	Data	C		0	1	3	4	5	10	11	12	13	14	23
Opponent	Date	Score		TERRY,LANC	STURDIVANT	COLEMAN,DA	FRANKLIN,	SMITH, DEIV	MARTYNOV,C	MAXWELL,TR	BAGATSKIS,	KELLY, MILE	MOORE,JALO	MEKA,JORDA
Clayton St.	11/07/2022	93-63	W	16-0-1	10-2-5	9-4-1	7-5-2	10-7-1	1-1-0	4-1-2	0-0-0	10-3-2	11-9-0	DNP
at Georgia St.	11/12/2022	59-57	W	4-5-1	5-3-0	16-5-1	3-2-0	7-4-2	DNP	2-2-0	DNP	15-1-0	7-7-0	0-0-0
NIU	11/17/2022	68-50	W	2-4-1	6-2-4	12-6-1	14-11-2	11-9-6	DNP	2-2-0	DNP	13-2-0	6-6-0	DNP
vs Utah	11/21/2022	64-68	L	0-2-0	7-1-3	11-3-0	11-8-3	15-6-4	DNP	9-0-2	DNP	9-4-0	2-2-0	DNP
vs Marquette	11/23/2022	60-84	L	6-0-0	10-2-2	6-2-0	17-14-2	6-6-2	DNP	0-2-0	3-0-0	8-3-1	2-2-0	DNP
North Ala.	11/26/2022	80-61	W	12-4-3	5-0-0	14-0-0	4-4-3	16-4-4	2-1-0	DNP	0-0-0	12-6-3	13-8-1	DNP
at Iowa	11/29/2022	65-81	L	2-2-2	3-1-1	12-0-0	7-7-4	10-8-4	DNP	0-0-1	DNP	21-4-1	10-8-0	0-0-0
Northeastern	12/02/2022	81-63	W	11-5-0	7-0-2	6-2-0	7-5-3	6-4-3	0-2-0	0-1-0	DNP	16-4-0	16-9-2	0-3-0
Georgia	12/06/2022	79-77	W	8-0-1	4-1-1	7-2-3	13-9-1	10-5-6	DNP	DNP	DNP	17-5-2	12-2-0	DNP
at North Carolina	12/10/2022	59-75	L	9-2-1	1-2-3	13-1-0	0-0-1	0-4-3	DNP	0-1-0	DNP	15-4-0	15-5-1	0-1-0
Alabama St.	12/17/2022	96-60	W	13-3-1	13-8-7	5-4-2	DNP	2-2-3	2-2-0	18-0-4	0-0-0	10-2-3	15-7-2	4-4-0
Clemson	12/21/2022	66-79	L	2-0-2	14-1-0	5-3-0	7-0-0	4-4-2	DNP	0-0-1	DNP	17-5-1	12-9-4	DNP
Virginia	12/31/2022	56-74	L	7-2-1	2-2-8	6-4-1	11-9-0	0-1-0	DNP	DNP	DNP	20-1-0	2-1-0	DNP
Miami (FL)	01/04/2023	76-70	W	24-6-0	0-1-0	14-6-3	0-2-1	4-7-5	DNP	DNP	DNP	20-4-1	10-6-2	DNP
at Florida St.	01/07/2023	64-75	L	17-5-0	0-0-2	11-3-3	6-3-0	7-7-6	DNP	0-2-0	DNP	16-2-2	7-5-0	DNP
at Notre Dame	01/10/2023	72-73	Lot	4-2-1	18-2-1	6-4-1	12-12-3	16-10-7	DNP	3-2-0	DNP	11-3-1	DNP	DNP
Pittsburgh	01/14/2023	60-71	L	2-2-1	5-2-5	13-1-2	2-1-0	15-11-1	DNP	8-1-2	DNP	6-3-3	3-2-0	DNP

Onnonont	Date	Score		24	30	33	43
Opponent	Date	Score		HOWARD,ROD	BOYD,COLEM	DANIELS,BR	HILL,JERMO
Clayton St.	11/07/2022	93-63	W	15-13-3	0-0-0	0-1-0	0-0-0
at Georgia St.	11/12/2022	59-57	W	0-3-3	DNP	DNP	DNP
NIU	11/17/2022	68-50	W	2-0-0	DNP	DNP	DNP
vs Utah	11/21/2022	64-68	L	0-2-0	DNP	DNP	DNP
vs Marquette	11/23/2022	60-84	L	2-2-0	DNP	DNP	DNP
North Ala.	11/26/2022	80-61	W	2-2-2	0-0-0	0-0-0	0-0-0
at Iowa	11/29/2022	65-81	L	DNP	DNP	DNP	DNP
Northeastern	12/02/2022	81-63	W	12-7-1	0-0-0	0-1-0	0-0-0
Georgia	12/06/2022	79-77	W	8-1-0	DNP	DNP	DNP
at North Carolina	12/10/2022	59-75	L	6-2-1	DNP	DNP	DNP
Alabama St.	12/17/2022	96-60	W	11-11-3	3-0-0	0-0-0	0-0-0
Clemson	12/21/2022	66-79	L	5-6-0	DNP	DNP	DNP
Virginia	12/31/2022	56-74	L	8-5-1	DNP	DNP	DNP
Miami (FL)	01/04/2023	76-70	W	4-8-3	DNP	DNP	DNP
at Florida St.	01/07/2023	64-75	L	0-4-2	DNP	DNP	DNP
at Notre Dame	01/10/2023	72-73	Lot	2-3-0	DNP	DNP	DNP
Pittsburgh	01/14/2023	60-71	L	6-10-1	DNP	DNP	DNP





Page 1/1 as of Jan 14, 2023

				Total		3-Point	ers	Free the	ows		Rebo	unds	;							
Opponent	Date	Score		FG-FGA	PCT	3FG-3FGA	PCT	FT-FTA	PCT	OFF	DEF	тот	AVG	PF	Α	то	BLK	STL	PTS	AVG
Clayton St.	11/07/2022	93-63	W	35-73	.479	7-20	.350	16-24	.667	21	31	52	52.0	15	17	11	6	8	93	93.0
at Georgia St.	11/12/2022	59-57	W	19-48	.396	3-8	.375	18-27	.667	7	26	33	42.5	18	7	13	3	7	59	76.0
NIU	11/17/2022	68-50	W	27-69	.391	5-18	.278	9-13	.692	13	35	48	44.3	16	14	11	10	7	68	73.3
vs Utah	11/21/2022	64-68	L	24-69	.348	5-23	.217	11-20	.550	18	17	35	42.0	17	12	5	4	13	64	71.0
vs Marquette	11/23/2022	60-84	L	22-65	.338	7-23	.304	9-10	.900	12	25	37	41.0	17	7	13	5	4	60	68.8
North Ala.	11/26/2022	80-61	W	31-52	.596	6-19	.316	12-16	.750	6	23	29	39.0	9	16	14	5	8	80	70.7
at Iowa	11/29/2022	65-81	L	25-64	.391	7-23	.304	8-10	.800	15	20	35	38.4	21	13	11	1	6	65	69.9
Northeastern	12/02/2022	81-63	W	28-63	.444	5-16	.313	20-26	.769	15	31	46	39.4	17	11	9	4	5	81	71.3
Georgia	12/06/2022	79-77	W	30-63	.476	5-19	.263	14-19	.737	11	18	29	38.2	11	14	7	5	7	79	72.1
at North Carolina	12/10/2022	59-75	L	22-54	.407	9-26	.346	6-8	.750	1	21	22	36.6	20	10	11	5	8	59	70.8
Alabama St.	12/17/2022	96-60	W	37-68	.544	13-24	.542	9-13	.692	7	38	45	37.4	17	25	5	8	5	96	73.1
Clemson	12/21/2022	66-79	L	25-58	.431	5-23	.217	11-18	.611	5	23	28	36.6	17	10	11	5	4	66	72.5
Virginia	12/31/2022	56-74	L	20-45	.444	7-16	.438	9-13	.692	8	22	30	36.1	16	11	23	1	6	56	71.2
Miami (FL)	01/04/2023	76-70	W	25-61	.410	9-24	.375	17-19	.895	14	32	46	36.8	17	15	15	2	3	76	71.6
at Florida St.	01/07/2023	64-75	L	23-57	.404	9-24	.375	9-12	.750	9	23	32	36.5	12	15	13	1	6	64	71.1
at Notre Dame	01/10/2023	72-73	Lot	27-66	.409	8-27	.296	10-12	.833	14	28	42	36.8	18	14	14	5	7	72	71.1
Pittsburgh	01/14/2023	60-71	L	24-66	.364	12-29	.414	0-3	.000	14	26	40	37.0	16	15	10	2	0	60	70.5
Total		1198		444-1041	.427	122-362	.337	188-263	.715	190	439	629	37.0	274	226	196	72	104	1198	70.5
Opponents		1181		435-1035	.420	101-355	.285	210-316	.665	203	427	630	37.1	266	240	192	55	102	1181	69.5

# **Georgia Tech Averages**

Games Played	Points/ game	FG Pct	3FG Pct	FT Pct	Rebounds/ game	Assists/ game	Turnovers/ game	Assist/Turnover ratio	Steals/ game	Blocks/ game
17	70.5	42.7	33.7	71.5	37.0	13.3	11.5	1.2	6.1	4.2





# 2022-23 Georgia Tech Men's Basketball Opponents Game-by-Game All games

Page 1/1 as of Jan 14, 2023

				Total		3-Point	ers	Free thr	ows		Rebo	unds	;							
Opponent	Date	Score		FG-FGA	PCT	3FG-3FGA	PCT	FT-FTA	PCT	OFF	DEF	тот	AVG	PF	Α	то	BLK	STL	PTS	AVG
Clayton St.	11/07/2022	93-63	W	26-70	.371	4-22	.182	7-11	.636	14	18	32	32.0	18	13	13	2	6	63	63.0
at Georgia St.	11/12/2022	59-57	W	21-57	.368	2-14	.143	13-21	.619	14	22	36	34.0	26	11	15	2	8	57	60.0
NIU	11/17/2022	68-50	W	18-67	.269	5-24	.208	9-21	.429	20	27	47	38.3	16	11	14	3	5	50	56.7
vs Utah	11/21/2022	64-68	L	24-52	.462	5-16	.313	15-21	.714	14	31	45	40.0	17	9	19	5	2	68	59.5
vs Marquette	11/23/2022	60-84	L	29-61	.475	9-23	.391	17-22	.773	10	31	41	40.2	15	14	11	6	7	84	64.4
North Ala.	11/26/2022	80-61	W	26-62	.419	4-18	.222	5-11	.455	15	17	32	38.8	14	14	16	0	7	61	63.8
at Iowa	11/29/2022	65-81	L	27-60	.450	9-26	.346	18-31	.581	19	25	44	39.6	11	21	9	6	5	81	66.3
Northeastern	12/02/2022	81-63	W	22-62	.355	5-25	.200	14-22	.636	13	23	36	39.1	17	14	11	6	4	63	65.9
Georgia	12/06/2022	79-77	W	31-58	.534	6-13	.462	9-16	.563	9	22	31	38.2	16	15	11	3	2	77	67.1
at North Carolina	12/10/2022	59-75	L	27-57	.474	3-13	.231	18-24	.750	12	31	43	38.7	11	15	11	1	5	75	67.9
Alabama St.	12/17/2022	96-60	W	23-66	.348	4-20	.200	10-15	.667	7	27	34	38.3	14	10	7	2	3	60	67.2
Clemson	12/21/2022	66-79	L	31-62	.500	5-18	.278	12-13	.923	8	32	40	38.4	22	20	11	3	3	79	68.2
Virginia	12/31/2022	56-74	L	27-57	.474	10-22	.455	10-16	.625	11	20	31	37.8	14	21	11	3	14	74	68.6
Miami (FL)	01/04/2023	76-70	W	24-68	.353	5-32	.156	17-25	.680	16	20	36	37.7	17	12	7	3	13	70	68.7
at Florida St.	01/07/2023	64-75	L	30-61	.492	10-25	.400	5-8	.625	8	26	34	37.5	11	23	9	0	5	75	69.1
at Notre Dame	01/10/2023	72-73	Lot	25-59	.424	9-24	.375	14-19	.737	7	26	33	37.2	15	12	14	6	7	73	69.4
Pittsburgh	01/14/2023	60-71	L	24-56	.429	6-20	.300	17-20	.850	6	29	35	37.1	12	5	3	4	6	71	69.5
Total		1181		435-1035	.420	101-355	.285	210-316	.665	203	427	630	37.1	266	240	192	55	102	1181	69.5
Georgia Tech		1198		444-1041	.427	122-362	.337	188-263	.715	190	439	629	37.0	274	226	196	72	104	1198	70.5

# **Opponents Averages**

Games Played	d game FG Pct Pct FT Pc		FT Pct	Rebounds/ game	Assists/ game	Turnovers/ game	Assist/Turnover ratio	Steals/ game	Blocks/ game	
17	69.5	42.0	28.5	66.5	37.1	14.1	11.3	1.3	6.0	3.2





Page 1/15 as of Jan 14, 2023

# #0 TERRY, Lance

				Tota	al	3-Pointe	ers	Free tl	hrows		Rebo	und	5							
Opponent	Date	GS	MIN	FG-FGA	PCT	3FG-3FGA	PCT	FT-FTA	PCT	OFF	DEF	тот	AVG	PF	Α	TO I	BLK	STL	PTS	AVG
Clayton St.	11/07/2022	*	23:54	5-10	.500	4-8	.500	2-2	1.000	0	0	0	0.0	1	1	0	0	1	16	16.0
at Georgia St.	11/12/2022	*	30:22	2-4	.500	0-0	.000	0-0	.000	0	5	5	2.5	1	1	2	0	0	4	10.0
NIU	11/17/2022	*	26:52	1-5	.200	0-1	.000	0-0	.000	0	4	4	3.0	1	1	0	0	2	2	7.3
vs Utah	11/21/2022	*	26:41	0-5	.000	0-2	.000	0-0	.000	0	2	2	2.8	2	0	0	0	1	0	5.5
vs Marquette	11/23/2022	*	26:25	2-7	.286	2-4	.500	0-0	.000	0	0	0	2.2	2	0	0	0	0	6	5.6
North Ala.	11/26/2022		24:03	4-6	.667	2-4	.500	2-2	1.000	1	3	4	2.5	3	3	1	0	1	12	6.7
at Iowa	11/29/2022		18:05	1-6	.167	0-4	.000	0-0	.000	0	2	2	2.4	1	2	0	0	0	2	6.0
Northeastern	12/02/2022		19:52	5-6	.833	0-1	.000	1-1	1.000	1	4	5	2.8	1	0	1	0	1	11	6.6
Georgia	12/06/2022		20:25	3-6	.500	0-2	.000	2-2	1.000	0	0	0	2.4	0	1	0	1	0	8	6.8
at North Carolina	12/10/2022		24:32	3-8	.375	2-6	.333	1-2	.500	0	2	2	2.4	2	1	0	1	0	9	7.0
Alabama St.	12/17/2022		21:07	5-6	.833	2-3	.667	1-1	1.000	0	3	3	2.5	1	1	1	0	0	13	7.5
Clemson	12/21/2022		18:25	1-4	.250	0-2	.000	0-0	.000	0	0	0	2.3	2	2	0	0	0	2	7.1
Virginia	12/31/2022	*	27:38	2-5	.400	1-2	.500	2-2	1.000	1	1	2	2.2	3	1	2	0	0	7	7.1
Miami (FL)	01/04/2023	*	40:00	8-13	.615	4-5	.800	4-6	.667	2	4	6	2.5	2	0	2	1	1	24	8.3
at Florida St.	01/07/2023	*	37:42	6-15	.400	3-6	.500	2-2	1.000	0	5	5	2.7	2	0	0	0	3	17	8.9
at Notre Dame	01/10/2023	*	34:55	1-9	.111	0-4	.000	2-2	1.000	0	2	2	2.6	3	1	0	0	1	4	8.6
Pittsburgh	01/14/2023	*	26:16	1-6	.167	0-2	.000	0-0	.000	0	2	2	2.6	4	1	0	0	0	2	8.2
Totals		10	447:14	50-121	.413	20-56	.357	19-22	.864	5	39	44	2.6	31	16	9	3	11	139	8.2

	Games Played	Minutes/ game	Points/ game	FG Pct	3FG Pct	FT Pct	Rebounds/ game	Assists/ game	Turnovers/ game	Assist/Turnover ratio	Steals/ game	Blocks/ game
ſ	17	26.3	8.2	41.3	35.7	86.4	2.6	0.9	0.5	1.8	0.6	0.2





Page 2/15 **as of Jan 14, 2023** 

# **#1 STURDIVANT, Kyle**

				Tota	al	3-Point	ers	Free th	rows	ı	Rebo	unds	5							
Opponent	Date	GS	MIN	FG-FGA	PCT	3FG-3FGA	PCT	FT-FTA	PCT	OFF	DEF	тот	AVG	PF	A	то	BLK	STL	PTS	AVG
Clayton St.	11/07/2022	*	26:05	2-6	.333	0-0	.000	6-8	.750	1	1	2	2.0	2	5	2	0	2	10	10.0
at Georgia St.	11/12/2022	*	17:38	2-5	.400	0-0	.000	1-4	.250	0	3	3	2.5	1	0	2	0	1	5	7.5
NIU	11/17/2022	*	20:41	2-6	.333	1-1	1.000	1-2	.500	0	2	2	2.3	1	4	3	0	1	6	7.0
vs Utah	11/21/2022	*	16:10	3-6	.500	1-3	.333	0-0	.000	0	1	1	2.0	2	3	0	0	1	7	7.0
vs Marquette	11/23/2022	*	24:45	4-8	.500	2-4	.500	0-0	.000	0	2	2	2.0	2	2	1	1	1	10	7.6
North Ala.	11/26/2022		18:21	2-6	.333	1-4	.250	0-1	.000	0	0	0	1.7	0	0	4	0	1	5	7.2
at Iowa	11/29/2022		13:18	1-5	.200	1-2	.500	0-0	.000	0	1	1	1.6	3	1	0	0	1	3	6.6
Northeastern	12/02/2022		14:20	2-9	.222	1-3	.333	2-4	.500	0	0	0	1.4	2	2	1	0	0	7	6.6
Georgia	12/06/2022		07:14	2-5	.400	0-2	.000	0-0	.000	0	1	1	1.3	0	1	0	0	0	4	6.3
at North Carolina	12/10/2022		15:51	0-6	.000	0-3	.000	1-2	.500	0	2	2	1.4	0	3	1	0	0	1	5.8
Alabama St.	12/17/2022	*	24:03	5-10	.500	3-4	.750	0-0	.000	0	8	8	2.0	2	7	1	1	0	13	6.5
Clemson	12/21/2022	*	21:32	6-10	.600	1-4	.250	1-2	.500	0	1	1	1.9	3	0	2	0	0	14	7.1
Virginia	12/31/2022	*	29:40	1-4	.250	0-2	.000	0-0	.000	0	2	2	1.9	2	8	5	0	1	2	6.7
Miami (FL)	01/04/2023		08:03	0-2	.000	0-2	.000	0-0	.000	0	1	1	1.9	2	0	1	0	0	0	6.2
at Florida St.	01/07/2023		04:50	0-1	.000	0-1	.000	0-0	.000	0	0	0	1.7	0	2	2	0	0	0	5.8
at Notre Dame	01/10/2023		18:39	7-12	.583	2-3	.667	2-2	1.000	0	2	2	1.8	2	1	0	0	1	18	6.6
Pittsburgh	01/14/2023		20:11	2-7	.286	1-4	.250	0-0	.000	1	1	2	1.8	0	5	1	0	0	5	6.5
Totals		8	301:20	41-108	.380	14-42	.333	14-25	.560	2	28	30	1.8	24	44	26	2	10	110	6.5

Games Played	Minutes/ game	Points/ game	FG Pct	3FG Pct	FT Pct	Rebounds/ game	Assists/ game	Turnovers/ game	Assist/Turnover ratio	Steals/ game	Blocks/ game
17	17.7	6.5	38.0	33.3	56.0	1.8	2.6	1.5	1.7	0.6	0.1





Page 3/15 as of Jan 14, 2023

# #3 COLEMAN, Dallan "Deebo"

				Tota	ıl	3-Pointe	ers	Free tl	hrows	l	Rebo	unds	5							
Opponent	Date	GS	MIN	FG-FGA	PCT	3FG-3FGA	PCT	FT-FTA	PCT	OFF	DEF	тот	AVG	PF	Α	то	BLK	STL	PTS	AVG
Clayton St.	11/07/2022	*	27:31	4-6	.667	1-2	.500	0-0	.000	0	4	4	4.0	0	1	1	1	1	9	9.0
at Georgia St.	11/12/2022	*	36:59	3-7	.429	1-2	.500	9-13	.692	2	3	5	4.5	1	1	0	0	0	16	12.5
NIU	11/17/2022	*	29:00	4-8	.500	3-6	.500	1-2	.500	1	5	6	5.0	2	1	1	0	0	12	12.3
vs Utah	11/21/2022	*	34:18	3-11	.273	2-8	.250	3-4	.750	1	2	3	4.5	2	0	2	1	2	11	12.0
vs Marquette	11/23/2022	*	25:31	2-8	.250	2-7	.286	0-0	.000	1	1	2	4.0	3	0	3	0	0	6	10.8
North Ala.	11/26/2022	*	24:38	3-5	.600	2-4	.500	6-6	1.000	0	0	0	3.3	0	0	0	0	0	14	11.3
at Iowa	11/29/2022	*	30:27	4-10	.400	2-6	.333	2-3	.667	0	0	0	2.9	4	0	1	0	0	12	11.4
Northeastern	12/02/2022	*	23:11	3-7	.429	0-3	.000	0-0	.000	0	2	2	2.8	2	0	1	0	0	6	10.8
Georgia	12/06/2022	*	35:06	3-8	.375	1-4	.250	0-2	.000	1	1	2	2.7	3	3	1	0	2	7	10.3
at North Carolina	12/10/2022	*	29:24	4-7	.571	3-5	.600	2-2	1.000	0	1	1	2.5	1	0	1	1	0	13	10.6
Alabama St.	12/17/2022		15:18	2-5	.400	0-1	.000	1-2	.500	0	4	4	2.6	0	2	0	0	2	5	10.1
Clemson	12/21/2022		26:44	2-6	.333	1-5	.200	0-2	.000	0	3	3	2.7	3	0	2	0	0	5	9.7
Virginia	12/31/2022	*	33:54	2-6	.333	1-3	.333	1-2	.500	0	4	4	2.8	3	1	4	0	0	6	9.4
Miami (FL)	01/04/2023	*	36:07	4-13	.308	2-8	.250	4-4	1.000	2	4	6	3.0	4	3	2	0	1	14	9.7
at Florida St.	01/07/2023	*	28:12	4-7	.571	2-5	.400	1-2	.500	1	2	3	3.0	2	3	2	0	1	11	9.8
at Notre Dame	01/10/2023	*	27:11	2-8	.250	0-6	.000	2-2	1.000	0	4	4	3.1	2	1	1	0	0	6	9.6
Pittsburgh	01/14/2023	*	33:36	5-12	.417	3-8	.375	0-0	.000	0	1	1	2.9	4	2	1	0	0	13	9.8
Totals		15	497:06	54-134	.403	26-83	.313	32-46	.696	9	41	50	2.9	36	18	23	3	9	166	9.8

Games Played	Minutes/ game	Points/ game	FG Pct	3FG Pct	FT Pct	Rebounds/ game	Assists/ game	Turnovers/ game	Assist/Turnover ratio	Steals/ game	Blocks/ game
17	29.2	9.8	40.3	31.3	69.6	2.9	1.1	1.4	0.8	0.5	0.2





Page 4/15 as of Jan 14, 2023

# #4 FRANKLIN, Ja'von

	-			Tot	al	3-Point	ers	Free tl	nrows	ı	Rebo	und	5							
Opponent	Date	GS	MIN	FG-FGA	PCT	3FG-3FGA	PCT	FT-FTA	PCT	OFF	DEF	тот	AVG	PF	A	то	BLK	STL	PTS	AVG
Clayton St.	11/07/2022		18:30	3-5	.600	0-1	.000	1-1	1.000	1	4	5	5.0	1	2	0	2	0	7	7.0
at Georgia St.	11/12/2022		11:27	1-4	.250	0-0	.000	1-2	.500	1	1	2	3.5	3	0	1	2	0	3	5.0
NIU	11/17/2022		30:09	6-9	.667	0-0	.000	2-2	1.000	5	6	11	6.0	4	2	0	5	0	14	8.0
vs Utah	11/21/2022		31:31	3-7	.429	0-0	.000	5-6	.833	6	2	8	6.5	2	3	0	1	3	11	8.8
vs Marquette	11/23/2022	*	35:23	6-9	.667	0-0	.000	5-6	.833	5	9	14	8.0	3	2	0	2	1	17	10.4
North Ala.	11/26/2022	*	22:39	2-2	1.000	0-0	.000	0-0	.000	1	3	4	7.3	2	3	2	4	1	4	9.3
at Iowa	11/29/2022	*	29:18	2-6	.333	0-0	.000	3-3	1.000	2	5	7	7.3	3	4	2	1	1	7	9.0
Northeastern	12/02/2022	*	22:48	3-6	.500	0-0	.000	1-2	.500	2	3	5	7.0	1	3	2	1	3	7	8.8
Georgia	12/06/2022	*	27:11	4-6	.667	0-0	.000	5-6	.833	4	5	9	7.2	2	1	1	2	2	13	9.2
at North Carolina	12/10/2022	*	06:26	0-1	.000	0-0	.000	0-0	.000	0	0	0	6.5	1	1	0	0	0	0	8.3
Clemson	12/21/2022		14:25	3-6	.500	0-1	.000	1-1	1.000	0	0	0	5.9	2	0	1	2	1	7	8.2
Virginia	12/31/2022		22:20	5-9	.556	0-0	.000	1-4	.250	5	4	9	6.2	2	0	1	0	1	11	8.4
Miami (FL)	01/04/2023		13:51	0-1	.000	0-0	.000	0-0	.000	1	1	2	5.8	2	1	2	0	0	0	7.8
at Florida St.	01/07/2023		18:07	3-4	.750	0-0	.000	0-0	.000	1	2	3	5.6	1	0	0	0	1	6	7.6
at Notre Dame	01/10/2023	*	44:57	5-7	.714	0-0	.000	2-4	.500	6	6	12	6.1	1	3	0	4	1	12	7.9
Pittsburgh	01/14/2023		06:22	1-2	.500	0-0	.000	0-0	.000	1	0	1	5.8	1	0	0	0	0	2	7.6
Totals		7	355:24	47-84	.560	0-2	.000	27-37	.730	41	51	92	5.8	31	25	12	26	15	121	7.6

Games Played	Minutes/ game	Points/ game	FG Pct	3FG Pct	FT Pct	Rebounds/ game	Assists/ game	Turnovers/ game	Assist/Turnover ratio	Steals/ game	Blocks/ game
16	22.2	7.6	56.0	0.0	73.0	5.8	1.6	0.8	2.1	0.9	1.6





Page 5/15 as of Jan 14, 2023

# #5 SMITH, Deivon

				Tota	al	3-Pointe	ers	Free th	nrows		Rebo	unds	5							
Opponent	Date	GS	MIN	FG-FGA	PCT	3FG-3FGA	PCT	FT-FTA	PCT	OFF	DEF	тот	AVG	PF	A	то	BLK	STL	PTS	AVG
Clayton St.	11/07/2022	*	24:52	5-12	.417	0-0	.000	0-0	.000	0	7	7	7.0	1	1	2	0	2	10	10.0
at Georgia St.	11/12/2022	*	22:40	3-7	.429	0-1	.000	1-1	1.000	1	3	4	5.5	2	2	1	0	3	7	8.5
NIU	11/17/2022	*	25:04	4-10	.400	0-1	.000	3-5	.600	2	7	9	6.7	0	6	1	3	1	11	9.3
vs Utah	11/21/2022	*	31:27	6-13	.462	0-1	.000	3-7	.429	5	1	6	6.5	3	4	1	0	2	15	10.8
vs Marquette	11/23/2022	*	25:52	3-9	.333	0-1	.000	0-0	.000	1	5	6	6.4	4	2	3	1	2	6	9.8
North Ala.	11/26/2022	*	25:56	7-12	.583	1-3	.333	1-3	.333	1	3	4	6.0	0	4	1	1	2	16	10.8
at Iowa	11/29/2022	*	33:05	5-13	.385	0-1	.000	0-0	.000	3	5	8	6.3	3	4	2	0	1	10	10.7
Northeastern	12/02/2022	*	19:25	3-5	.600	0-1	.000	0-1	.000	0	4	4	6.0	1	3	0	0	1	6	10.1
Georgia	12/06/2022	*	28:26	4-10	.400	1-3	.333	1-1	1.000	2	3	5	5.9	1	6	3	1	1	10	10.1
at North Carolina	12/10/2022	*	22:52	0-5	.000	0-2	.000	0-0	.000	0	4	4	5.7	0	3	0	1	1	0	9.1
Alabama St.	12/17/2022		14:09	1-5	.200	0-0	.000	0-0	.000	0	2	2	5.4	1	3	0	0	0	2	8.5
Clemson	12/21/2022		17:07	1-5	.200	0-0	.000	2-2	1.000	0	4	4	5.3	0	2	0	0	1	4	8.1
Virginia	12/31/2022		08:26	0-0	.000	0-0	.000	0-0	.000	0	1	1	4.9	3	0	3	1	0	0	7.5
Miami (FL)	01/04/2023		21:06	2-5	.400	0-0	.000	0-0	.000	2	5	7	5.1	0	5	0	0	0	4	7.2
at Florida St.	01/07/2023		22:41	3-8	.375	0-2	.000	1-2	.500	1	6	7	5.2	2	6	3	0	0	7	7.2
at Notre Dame	01/10/2023		36:10	7-12	.583	2-4	.500	0-0	.000	2	8	10	5.5	4	7	4	1	0	16	7.8
Pittsburgh	01/14/2023		30:54	6-14	.429	3-6	.500	0-1	.000	3	8	11	5.8	1	1	3	0	0	15	8.2
Totals		10	410:12	60-145	.414	7-26	.269	12-23	.522	23	76	99	5.8	26	59	27	9	17	139	8.2

Games Played	Minutes/ game	Points/ game	FG Pct	3FG Pct	FT Pct	Rebounds/ game	Assists/ game	Turnovers/ game	Assist/Turnover ratio	Steals/ game	Blocks/ game
17	24.1	8.2	41.4	26.9	52.2	5.8	3.5	1.6	2.2	1.0	0.5





Page 6/15 as of Jan 14, 2023

# **#10 MARTYNOV, Cyril**

				Tot	al	3-Pointe	ers	Free th	rows		Rebo	unds						
Opponent	Date	GS	MIN	FG-FGA	PCT	3FG-3FGA	PCT	FT-FTA	PCT	OFF	DEF	TOT A	٩VG	PF A	A TC	BLK	STL	PTS AV
Clayton St.	11/07/2022		01:59	0-0	.000	0-0	.000	1-2	.500	1	0	1	1.0	0	0 1	0	0	1 1.0
North Ala.	11/26/2022		02:15	1-1	1.000	0-0	.000	0-0	.000	0	1	1	1.0	0	0 1	0	0	2 1.5
Northeastern	12/02/2022		01:33	0-1	.000	0-0	.000	0-0	.000	1	1	2	1.3	0	0 0	0	0	0 1.0
Alabama St.	12/17/2022		07:41	1-3	.333	0-0	.000	0-0	.000	0	2	2	1.5	1	0 2	0	0	2 1.3
Totals		0	13:28	2-5	.400	0-0	.000	1-2	.500	2	4	6	1.5	1 (	0 4	0	0	5 1.3

Games Played	Minutes/ game	Points/ game	FG Pct	3FG Pct	FT Pct	Rebounds/ game	Assists/ game	Turnovers/ game	Assist/Turnover ratio	Steals/ game	Blocks/ game
4	3.4	1.3	40.0	0.0	50.0	1.5	0.0	1.0	0.0	0.0	0.0





Page 7/15 **as of Jan 14, 2023** 

# **#11 MAXWELL, Tristan**

				Tota	al	3-Point	ers	Free th	irows		Rebo	unds	5							
Opponent	Date	GS	MIN	FG-FGA	PCT	3FG-3FGA	PCT	FT-FTA	PCT	OFF	DEF	TOT	AVG	PF	A	то	BLK	STL	PTS	AVG
Clayton St.	11/07/2022		16:21	1-6	.167	0-3	.000	2-2	1.000	0	1	1	1.0	2	2	0	0	0	4	4.0
at Georgia St.	11/12/2022		08:46	0-3	.000	0-2	.000	2-2	1.000	1	1	2	1.5	1	0	0	0	0	2	3.0
NIU	11/17/2022		11:40	1-6	.167	0-2	.000	0-0	.000	0	2	2	1.7	1	0	0	0	1	2	2.7
vs Utah	11/21/2022		13:55	4-7	.571	1-2	.500	0-0	.000	0	0	0	1.3	1	2	0	0	1	9	4.3
vs Marquette	11/23/2022		16:17	0-7	.000	0-1	.000	0-0	.000	1	1	2	1.4	2	0	0	0	0	0	3.4
at Iowa	11/29/2022		08:33	0-4	.000	0-2	.000	0-0	.000	0	0	0	1.2	1	1	0	0	0	0	2.8
Northeastern	12/02/2022		09:29	0-1	.000	0-0	.000	0-0	.000	0	1	1	1.1	0	0	0	0	0	0	2.4
at North Carolina	12/10/2022		06:18	0-2	.000	0-0	.000	0-0	.000	0	1	1	1.1	2	0	0	0	1	0	2.1
Alabama St.	12/17/2022	*	23:40	6-11	.545	5-8	.625	1-2	.500	0	0	0	1.0	1	4	1	1	0	18	3.9
Clemson	12/21/2022	*	12:29	0-2	.000	0-2	.000	0-0	.000	0	0	0	0.9	0	1	0	0	1	0	3.5
at Florida St.	01/07/2023		03:36	0-2	.000	0-1	.000	0-0	.000	0	2	2	1.0	0	0	1	0	0	0	3.2
at Notre Dame	01/10/2023		11:01	1-5	.200	1-3	.333	0-0	.000	0	2	2	1.1	2	0	1	0	0	3	3.2
Pittsburgh	01/14/2023		11:26	3-6	.500	2-2	1.000	0-1	.000	0	1	1	1.1	0	2	0	0	0	8	3.5
Totals		2	153:31	16-62	.258	9-28	.321	5-7	.714	2	12	14	1.1	13	12	3	1	4	46	3.5

Games Played	Minutes/ game	Points/ game	FG Pct	3FG Pct	FT Pct	Rebounds/ game	Assists/ game	Turnovers/ game	Assist/Turnover ratio	Steals/ game	Blocks/ game
13	11.8	3.5	25.8	32.1	71.4	1.1	0.9	0.2	4.0	0.3	0.1





Page 8/15 as of Jan 14, 2023

# **#12 BAGATSKIS, Freds Pauls**

				Tota	al	3-Point	ers	Free th	rows		Rebound	ds						
Opponent	Date	GS	MIN	FG-FGA	PCT	3FG-3FGA	PCT	FT-FTA	PCT	OFF	DEF TO	T AVG	PF	Α	TO I	BLK	STL F	TS AVG
Clayton St.	11/07/2022		01:59	0-0	.000	0-0	.000	0-0	.000	0	0 (	0.0	0	0	0	0	0	0.0
vs Marquette	11/23/2022		03:03	1-1	1.000	1-1	1.000	0-0	.000	0	0 (	0.0	0	0	0	0	0	3 1.5
North Ala.	11/26/2022		02:15	0-0	.000	0-0	.000	0-0	.000	0	0 (	0.0	0	0	0	0	0	0 1.0
Alabama St.	12/17/2022		05:03	0-1	.000	0-1	.000	0-0	.000	0	0 (	0.0	1	0	0	0	0	0 0.8
Totals		0	12:20	1-2	.500	1-2	.500	0-0	.000	0	0 (	0.0	1	0	0	0	0	3 0.8

Games Played	Minutes/ game	Points/ game	FG Pct	3FG Pct	FT Pct	Rebounds/ game	Assists/ game	Turnovers/ game	Assist/Turnover ratio	Steals/ game	Blocks/ game
4	3.1	0.8	50.0	50.0	0.0	0.0	0.0	0.0	0.0	0.0	0.0





Page 9/15 as of Jan 14, 2023

# **#13 KELLY, Miles**

				Tota	al	3-Point	ers	Free t	hrows	F	Rebo	unds	5							
Opponent	Date	GS	MIN	FG-FGA	PCT	3FG-3FGA	PCT	FT-FTA	PCT	OFF	DEF	тот	AVG	PF	Α	то	BLK	STL	PTS	AVG
Clayton St.	11/07/2022		20:02	4-7	.571	2-3	.667	0-2	.000	0	3	3	3.0	4	2	0	0	0	10	10.0
at Georgia St.	11/12/2022		29:03	6-13	.462	2-3	.667	1-1	1.000	0	1	1	2.0	1	0	1	0	0	15	12.5
NIU	11/17/2022		30:18	5-15	.333	1-7	.143	2-2	1.000	0	2	2	2.0	2	0	1	0	1	13	12.7
vs Utah	11/21/2022		27:00	4-14	.286	1-7	.143	0-1	.000	1	3	4	2.5	1	0	0	0	2	9	11.8
vs Marquette	11/23/2022		25:06	2-10	.200	0-3	.000	4-4	1.000	1	2	3	2.6	0	1	3	0	0	8	11.0
North Ala.	11/26/2022	*	29:36	5-8	.625	0-2	.000	2-2	1.000	0	6	6	3.2	3	3	3	0	2	12	11.2
at Iowa	11/29/2022	*	35:15	8-14	.571	4-8	.500	1-2	.500	1	3	4	3.3	2	1	3	0	0	21	12.6
Northeastern	12/02/2022	*	30:05	5-9	.556	4-5	.800	2-2	1.000	1	3	4	3.4	2	0	2	0	0	16	13.0
Georgia	12/06/2022	*	37:34	5-13	.385	3-7	.429	4-4	1.000	1	4	5	3.6	2	2	0	0	1	17	13.4
at North Carolina	12/10/2022	*	32:58	6-12	.500	3-8	.375	0-0	.000	0	4	4	3.6	2	0	2	0	3	15	13.6
Alabama St.	12/17/2022	*	24:42	4-9	.444	2-6	.333	0-0	.000	0	2	2	3.5	1	3	0	0	1	10	13.3
Clemson	12/21/2022	*	31:39	5-12	.417	3-7	.429	4-4	1.000	0	5	5	3.6	2	1	1	1	0	17	13.6
Virginia	12/31/2022		28:19	6-13	.462	5-9	.556	3-3	1.000	0	1	1	3.4	2	0	3	0	2	20	14.1
Miami (FL)	01/04/2023	*	35:08	5-17	.294	3-9	.333	7-7	1.000	0	4	4	3.4	2	1	2	0	0	20	14.5
at Florida St.	01/07/2023	*	32:29	6-14	.429	4-8	.500	0-0	.000	0	2	2	3.3	2	2	4	0	0	16	14.6
at Notre Dame	01/10/2023	*	39:06	3-10	.300	3-7	.429	2-2	1.000	1	2	3	3.3	2	1	4	0	3	11	14.4
Pittsburgh	01/14/2023	*	27:21	2-10	.200	2-5	.400	0-0	.000	1	2	3	3.3	3	3	2	0	0	6	13.9
Totals		11	515:40	81-200	.405	42-104	.404	32-36	.889	7	49	56	3.3	33	20	31	1	15	236	13.9

Games Played	Minutes/ game	Points/ game	FG Pct	3FG Pct	FT Pct	Rebounds/ game	Assists/ game	Turnovers/ game	Assist/Turnover ratio	Steals/ game	Blocks/ game
17	30.3	13.9	40.5	40.4	88.9	3.3	1.2	1.8	0.6	0.9	0.1





Page 10/15 as of Jan 14, 2023

# #14 MOORE, Jalon

				Tota	al	3-Point	ers	Free t	hrows	ı	Rebou	unds	5							
Opponent	Date	GS	MIN	FG-FGA	PCT	3FG-3FGA	PCT	FT-FTA	PCT	OFF	DEF 1	гот	AVG	PF	A	то	BLK	STL	PTS	AVG
Clayton St.	11/07/2022		17:19	4-6	.667	0-2	.000	3-5	.600	3	6	9	9.0	2	0	2	2	0	11	11.0
at Georgia St.	11/12/2022		18:36	2-4	.500	0-0	.000	3-4	.750	2	5	7	8.0	4	0	1	1	2	7	9.0
NIU	11/17/2022		17:25	3-8	.375	0-0	.000	0-0	.000	2	4	6	7.3	2	0	3	2	0	6	8.0
vs Utah	11/21/2022		13:19	1-4	.250	0-0	.000	0-2	.000	1	1	2	6.0	3	0	1	1	1	2	6.5
vs Marquette	11/23/2022		13:01	1-5	.200	0-2	.000	0-0	.000	0	2	2	5.2	1	0	1	1	0	2	5.6
North Ala.	11/26/2022	*	31:55	6-11	.545	0-2	.000	1-2	.500	2	6	8	5.7	1	1	1	0	1	13	6.8
at Iowa	11/29/2022	*	28:57	4-5	.800	0-0	.000	2-2	1.000	4	4	8	6.0	3	0	2	0	3	10	7.3
Northeastern	12/02/2022	*	38:11	3-10	.300	0-3	.000	10-10	1.000	4	5	9	6.4	3	2	0	3	0	16	8.4
Georgia	12/06/2022	*	32:30	5-11	.455	0-1	.000	2-4	.500	1	1	2	5.9	1	0	1	1	1	12	8.8
at North Carolina	12/10/2022	*	28:05	6-10	.600	1-2	.500	2-2	1.000	0	5	5	5.8	4	1	2	1	2	15	9.4
Alabama St.	12/17/2022	*	25:24	5-8	.625	0-0	.000	5-6	.833	4	3	7	5.9	0	2	0	3	2	15	9.9
Clemson	12/21/2022	*	32:06	5-10	.500	0-2	.000	2-5	.400	5	4	9	6.2	3	4	3	2	1	12	10.1
Virginia	12/31/2022	*	21:49	0-2	.000	0-0	.000	2-2	1.000	0	1	1	5.8	0	0	1	0	1	2	9.5
Miami (FL)	01/04/2023	*	19:36	4-7	.571	0-0	.000	2-2	1.000	2	4	6	5.8	2	2	3	0	1	10	9.5
at Florida St.	01/07/2023	*	22:21	1-4	.250	0-1	.000	5-6	.833	2	3	5	5.7	1	0	1	0	0	7	9.3
Pittsburgh	01/14/2023	*	10:16	1-3	.333	1-2	.500	0-0	.000	0	2	2	5.5	1	0	2	1	0	3	8.9
Totals		11	370:51	51-108	.472	2-17	.118	39-52	.750	32	56	88	5.5	31	12	24	18	15	143	8.9

Games Played	Minutes/ game	Points/ game	FG Pct	3FG Pct	FT Pct	Rebounds/ game	Assists/ game	Turnovers/ game	Assist/Turnover ratio	Steals/ game	Blocks/ game
16	23.2	8.9	47.2	11.8	75.0	5.5	0.8	1.5	0.5	0.9	1.1





Page 11/15 as of Jan 14, 2023

# #23 MEKA, Jordan

					al	3-Pointe	ers	Free th	rows	ı	Rebo	unds	5							
Opponent	Date	GS	MIN	FG-FGA	PCT	3FG-3FGA	PCT	FT-FTA	PCT	OFF	DEF	TOT	AVG	PF	A	TO BL	K S	TL P	TS A	١٧G
at Georgia St.	11/12/2022		00:25	0-0	.000	0-0	.000	0-0	.000	0	0	0	0.0	0	0	0	0	0	0	0.0
at Iowa	11/29/2022		03:02	0-1	.000	0-0	.000	0-0	.000	0	0	0	0.0	1	0	0	0	0	0	0.0
Northeastern	12/02/2022		05:06	0-2	.000	0-0	.000	0-0	.000	2	1	3	1.0	0	0	0	0	0	0	0.0
at North Carolina	12/10/2022		08:09	0-0	.000	0-0	.000	0-0	.000	0	1	1	1.0	4	0	0	1	1	0	0.0
Alabama St.	12/17/2022		16:35	2-3	.667	0-0	.000	0-0	.000	1	3	4	1.6	5	0	0	2	0	4	8.0
Totals		0	33:17	2-6	.333	0-0	.000	0-0	.000	3	5	8	1.6	10	0	0	3	1	4	0.8

Games Played	Minutes/ game	Points/ game	FG Pct	3FG Pct	FT Pct	Rebounds/ game	Assists/ game	Turnovers/ game	Assist/Turnover ratio	Steals/ game	Blocks/ game
5	6.7	0.8	33.3	0.0	0.0	1.6	0.0	0.0	0.0	0.2	0.6





Page 12/15 as of Jan 14, 2023

# #24 HOWARD, Rodney

					al	3-Point	ers	Free t	hrows		Rebo	und	S							
Opponent	Date	GS	MIN	FG-FGA	PCT	3FG-3FGA	PCT	FT-FTA	PCT	OFF	DEF	тот	AVG	PF	Α	то	BLK	STL	PTS	AVG
Clayton St.	11/07/2022	*	19:31	7-13	.538	0-0	.000	1-2	.500	10	3	13	13.0	2	3	3	1	2	15	15.0
at Georgia St.	11/12/2022	*	24:04	0-1	.000	0-0	.000	0-0	.000	0	3	3	8.0	4	3	5	0	1	0	7.5
NIU	11/17/2022	*	08:51	1-2	.500	0-0	.000	0-0	.000	0	0	0	5.3	3	0	0	0	1	2	5.7
vs Utah	11/21/2022	*	05:39	0-2	.000	0-0	.000	0-0	.000	1	1	2	4.5	1	0	0	1	0	0	4.3
vs Marquette	11/23/2022		04:37	1-1	1.000	0-0	.000	0-0	.000	1	1	2	4.0	0	0	1	0	0	2	3.8
North Ala.	11/26/2022		15:06	1-1	1.000	0-0	.000	0-0	.000	1	1	2	3.7	0	2	0	0	0	2	3.5
Northeastern	12/02/2022		12:06	4-7	.571	0-0	.000	4-4	1.000	4	3	7	4.1	2	1	1	0	0	12	4.7
Georgia	12/06/2022		11:35	4-4	1.000	0-0	.000	0-0	.000	0	1	1	3.8	2	0	0	0	0	8	5.1
at North Carolina	12/10/2022		25:25	3-3	1.000	0-0	.000	0-0	.000	1	1	2	3.6	4	1	4	0	0	6	5.2
Alabama St.	12/17/2022	*	18:18	5-6	.833	0-0	.000	1-2	.500	1	10	11	4.3	4	3	0	1	0	11	5.8
Clemson	12/21/2022	*	25:33	2-3	.667	0-0	.000	1-2	.500	0	6	6	4.5	2	0	1	0	0	5	5.7
Virginia	12/31/2022	*	27:54	4-6	.667	0-0	.000	0-0	.000	1	4	5	4.5	1	1	4	0	1	8	5.9
Miami (FL)	01/04/2023	*	26:09	2-3	.667	0-0	.000	0-0	.000	2	6	8	4.8	3	3	3	1	0	4	5.8
at Florida St.	01/07/2023	*	30:02	0-2	.000	0-0	.000	0-0	.000	4	0	4	4.7	2	2	0	1	1	0	5.4
at Notre Dame	01/10/2023	*	13:02	1-3	.333	0-0	.000	0-0	.000	2	1	3	4.6	2	0	1	0	1	2	5.1
Pittsburgh	01/14/2023	*	33:38	3-6	.500	0-0	.000	0-1	.000	4	6	10	4.9	2	1	1	1	0	6	5.2
Totals		11	301:30	38-63	.603	0-0	.000	7-11	.636	32	47	79	4.9	34	20	24	6	7	83	5.2

Games Played	Minutes/ game	Points/ game	FG Pct	3FG Pct	FT Pct	Rebounds/ game	Assists/ game	Turnovers/ game	Assist/Turnover ratio	Steals/ game	Blocks/ game
16	18.8	5.2	60.3	0.0	63.6	4.9	1.3	1.5	0.8	0.4	0.4





# 2022-23 Georgia Tech Men's Basketball Player Highs Analysis All games

Page 1/3 **as of Jan 14, 2023** 

**Georgia Tech - Individual Game Highs** 

Georgia Tech - Individual Game Highs			
POINTS	24		Lance Terry vs Miami (FL) (01/04/2023)
	21		Miles Kelly at Iowa (11/29/2022)
	20		Miles Kelly vs Miami (FL) (01/04/2023)
	20		Miles Kelly vs Virginia (12/31/2022)
	18		Kyle Sturdivant at Notre Dame (01/10/2023)
	18		Tristan Maxwell vs Alabama St. (12/17/2022)
FIELD GOALS MADE	8		Lance Terry vs Miami (FL) (01/04/2023)
	8		Miles Kelly at Iowa (11/29/2022)
FIELD GOAL ATTEMPTS	17		Miles Kelly vs Miami (FL) (01/04/2023)
	15		Lance Terry at Florida St. (01/07/2023)
	15		Miles Kelly vs NIU (11/17/2022)
FIELD GOAL PERCENTAGE (min 5 made)	.833	(5-6)	Rodney Howard vs Alabama St. (12/17/2022)
	.833	(5-6)	Lance Terry vs Alabama St. (12/17/2022)
	.833	(5-6)	Lance Terry vs Northeastern (12/02/2022)
3 PT FG MADE	5		Miles Kelly vs Virginia (12/31/2022)
	5		Tristan Maxwell vs Alabama St. (12/17/2022)
3 PT FG ATTEMPTS	9		Miles Kelly vs Miami (FL) (01/04/2023)
	9		Miles Kelly vs Virginia (12/31/2022)
3 PT FG PERCENTAGE (min 2 made)	1.000	(2-2)	Tristan Maxwell vs Pittsburgh (01/14/2023)
	.800	(4-5)	Lance Terry vs Miami (FL) (01/04/2023)
	.800	(4-5)	Miles Kelly vs Northeastern (12/02/2022)
FREE THROWS MADE	10	( - /	Jalon Moore vs Northeastern (12/02/2022)
	9		Dallan "Deebo" Coleman at Georgia St. (11/12/2022)
FREE THROW ATTEMPTS	13		Dallan "Deebo" Coleman at Georgia St. (11/12/2022)
1	10		Jalon Moore vs Northeastern (12/02/2022)
FREE THROW PERCENTAGE (min 3 made)	1.000	(10-10)	Jalon Moore vs Northeastern (12/02/2022)
· ·····   · ·····   · ·····   · ······	1.000	(7-7)	Miles Kelly vs Miami (FL) (01/04/2023)
	1.000	(6-6)	Dallan "Deebo" Coleman vs North Ala. (11/26/2022)
	1.000	(4-4)	Dallan "Deebo" Coleman vs Miami (FL) (01/04/2023)
	1.000	(4-4)	Miles Kelly vs Clemson (12/21/2022)
	1.000	(4-4)	Miles Kelly vs Georgia (12/06/2022)
	1.000	(4-4)	Rodney Howard vs Northeastern (12/02/2022)
	1.000	(4-4)	Miles Kelly vs Marquette (N) (11/23/2022)
	1.000	(3-3)	Miles Kelly vs Virginia (12/31/2022)
	1.000	(3-3)	Ja'von Franklin at Iowa (11/29/2022)
REBOUNDS	14	(0 0)	Ja'von Franklin vs Marquette (N) (11/23/2022)
	13		Rodney Howard vs Clayton St. (11/07/2022)
ASSISTS	8		Kyle Sturdivant vs Virginia (12/31/2022)
	7		Deivon Smith at Notre Dame (01/10/2023)
	7		Kyle Sturdivant vs Alabama St. (12/17/2022)
STEALS	3		Miles Kelly at Notre Dame (01/10/2023)
0.220	3		Lance Terry at Florida St. (01/07/2023)
	3		Miles Kelly at North Carolina (12/10/2022)
	3		Ja'von Franklin vs Northeastern (12/02/2022)
	3		Jalon Moore at Iowa (11/29/2022)
	3		Ja'von Franklin vs Utah (N) (11/21/2022)
	3		Deivon Smith at Georgia St. (11/12/2022)
BLOCKED SHOTS	5		Ja'von Franklin vs NIU (11/17/2022)
	4		Ja'von Franklin at Notre Dame (01/10/2023)
	4		Ja'von Franklin vs North Ala. (11/26/2022)
TURNOVERS	5		Kyle Sturdivant vs Virginia (12/31/2022)
IOMIGIENG	5		Rodney Howard at Georgia St. (11/12/2022)
	<u> </u>		Trouncy Howard at Octorgia St. (11/12/2022)





# 2022-23 Georgia Tech Men's Basketball Player Highs Analysis All games

Page 3/3 as of Jan 14, 2023

**Opponent - Individual Game Highs** 

Opponent - Individual Game Highs			·
POINTS	31		Kris Murray at Iowa (11/29/2022)
	25		PJ Hall vs Clemson (12/21/2022)
	23		Ja'Heim Hudson at Georgia St. (11/12/2022)
	22		RJ Davis at North Carolina (12/10/2022)
	21		Nike Sibande vs Pittsburgh (01/14/2023)
	21		Matthew Cleveland at Florida St. (01/07/2023)
	21		Armando Bacot at North Carolina (12/10/2022)
FIELD GOALS MADE	12		PJ Hall vs Clemson (12/21/2022)
	11		Kris Murray at Iowa (11/29/2022)
FIELD GOAL ATTEMPTS	19		Brian Coffey II vs Clayton St. (11/07/2022)
	18		PJ Hall vs Clemson (12/21/2022)
	18		Kris Murray at Iowa (11/29/2022)
FIELD GOAL PERCENTAGE (min 5 made)	1.000	(5-5)	Bryson Dawkins vs North Ala. (11/26/2022)
· · ·	.833	(5-6)	Matthew-Alexander Moncrieffe vs Georgia (12/06/2022)
3 PT FG MADE	4	. ,	Darin Green Jr. at Florida St. (01/07/2023)
	4		Kris Murray at Iowa (11/29/2022)
	4		Kam Jones vs Marquette (N) (11/23/2022)
3 PT FG ATTEMPTS	12		Nijel Pack vs Miami (FL) (01/04/2023)
- · · · · · · · · · · · · · · · · · ·	11		Darin Green Jr. at Florida St. (01/07/2023)
3 PT FG PERCENTAGE (min 2 made)	1.000	(2-2)	Jailyn Ingram vs Georgia (12/06/2022)
STITE TERESTINATE (IIIII E III dae)	1.000	(2-2)	Mardrez McBride vs Georgia (12/06/2022)
	1.000	(2-2)	Branden Carlson vs Utah (N) (11/21/2022)
FREE THROWS MADE	8	(2 2)	Masai Troutman vs Northeastern (12/02/2022)
THE THOUS PADE	7		Jamarius Burton vs Pittsburgh (01/14/2023)
FREE THROW ATTEMPTS	12		Masai Troutman vs Northeastern (12/02/2022)
THEE THROW ATTEM TO	10		Filip Rebraca at Iowa (11/29/2022)
FREE THROW PERCENTAGE (min 3 made)	1.000	(7-7)	Jamarius Burton vs Pittsburgh (01/14/2023)
TREE TIROW PERCENTAGE (IIIII 3 IIIade)	1.000	(5-5)	Kadin Shedrick vs Virginia (12/31/2022)
	1.000	(5-5)	Marco Anthony vs Utah (N) (11/21/2022)
	1.000	(4-4)	Nike Sibande vs Pittsburgh (01/14/2023)
	1.000	(4-4)	Pete Nance at North Carolina (12/10/2022)
	1.000	(4-4)	Chase Ross vs Marquette (N) (11/23/2022)
	1.000	(3-3)	Brevin Galloway vs Clemson (12/21/2022)
	1.000	(3-3)	Kam Jones vs Marquette (N) (11/23/2022)
REBOUNDS	20	(3 3)	Kris Murray at Iowa (11/29/2022)
NEDGONDS	15		Zarique Nutter vs NIU (11/17/2022)
ASSISTS	8		Kihei Clark vs Virginia (12/31/2022)
A331313	7		Caleb Mills at Florida St. (01/07/2023)
	7		Terry Roberts vs Georgia (12/06/2022)
STEALS	6		Wooga Poplar vs Miami (FL) (01/04/2023)
STEALS	5		Armaan Franklin vs Virginia (12/31/2022)
BLOCKED SHOTS	5		Oso Ighodaro vs Marquette (N) (11/23/2022)
DECORED SHOTS	3		Federiko Federiko vs Pittsburgh (01/14/2023)
TURNOVERS	5		Terry Roberts vs Georgia (12/06/2022)
IOMIOTENS	5		Filip Rebraca at Iowa (11/29/2022)
	5		David Coit vs NIU (11/17/2022)
	5		Brian Coffey II vs Clayton St. (11/07/2022)
FOULS			Norchad Omier vs Miami (FL) (01/04/2023)
FUULS	5		:
	5		Olivier-Maxence Prosper vs Marquette (N) (11/23/2022)
	5		Rollie Worster vs Utah (N) (11/21/2022)





# Georgia Tech Men's Basketball Individual Career Summaries All games

# **BAGATSKIS, Freds pauls**

			Field (	Goals	3-Poir	nt	F-Thr	ows	F	Rebo	unds					Sco	ring
SEASON TEAM	GP-GS	MIN/AVG	FG-FGA	FG%	3FG-3FGA	3FG%	FT-FTA	FT%	OFF	DEF	TOT AVG	PF-FO A	\ T(	) BLK	STL	PTS	AVG
2022-23 GaTec	h 4-0	12/3.1	1-2	.500	1-2	.500	0-0	.000	0	0	0.0	1-0 (	) (	0 0	0	3	0.8
TOTAL	4-0	12/3.1	1-2	.500	1-2	.500	0-0	.000	0	0	0.0	1-0 (	) (	) 0	0	3	0.8

#### **Single Game Highs**

Statistic	Value	
Points	3	vs Marquette 11/23/22
FG Made	1	vs Marquette 11/23/22
FG Attempts	1	vs Alabama St. 12/17/22, vs Marquette 11/23/22
3FG Made	1	vs Marquette 11/23/22
3FG Attempts	1	vs Alabama St. 12/17/22, vs Marquette 11/23/22

# **BOYD**, Coleman

				Field G	ioals	3-Poir	nt	F-Thr	ows		Rebo	und	5						Sco	ring
SEASON	TEAM	GP-GS	MIN/AVG	FG-FGA	FG%	3FG-3FGA	3FG%	FT-FTA	FT%	OFF	DEF	TOT	AVG	PF-FO	Α	TO I	BLK	STL	PTS	AVG
2019-20	GaTech	4-0	7/1.8	2-5	.400	1-4	.250	0-0	.000	0	2	2	0.5	1-0	3	0	0	1	5	1.3
2020-21	GaTech	2-0	2/1.0	0-0	.000	0-0	.000	0-0	.000	0	0	0	0.0	0-0	0	0	0	0	0	0.0
2021-22	GaTech	1-0	1/1.3	0-0	.000	0-0	.000	0-0	.000	0	0	0	0.0	0-0	1	0	0	0	0	0.0
2022-23	GaTech	4-0	5/1.2	1-3	.333	1-2	.500	0-0	.000	0	0	0	0.0	0-0	0	1	0	0	3	0.8
ТОТ	AL	11-0	15/1.4	3-8	.375	2-6	.333	0-0	.000	0	2	2	0.2	1-0	4	1	0	1	8	0.7

#### **Single Game Highs**

Statistic	Value	
Points	3	vs Morehouse 01/28/20, vs Alabama St. 12/17/22
Rebounds	1	vs Elon 11/11/19, vs Virginia Tech 02/04/20
Assists	2	vs Morehouse 01/28/20
Steals	1	vs Morehouse 01/28/20
FG Made	1	vs Morehouse 01/28/20, at Hawaii 12/25/19, vs Alabama St. 12/17/22
FG Attempts	3	vs Morehouse 01/28/20
3FG Made	1	vs Morehouse 01/28/20, vs Alabama St. 12/17/22
3FG Attempts	3	vs Morehouse 01/28/20





# Georgia Tech Men's Basketball Individual Career Summaries All games

# COLEMAN, Dallan "deebo"

				Field G	oals	3-Poi	nt	F-Thr	ows		Rebo	unds	3						Sco	ring
SEASON	TEAM	GP-GS	MIN/AVG	FG-FGA	FG%	3FG-3FGA	3FG%	FT-FTA	FT%	OFF	DEF	TOT	AVG	PF-FO	Α	то	BLK	STL	PTS	AVG
2021-22	GaTech	31-5	734/23.7	63-161	.391	43-104	.413	23-32	.719	12	46	58	1.9	70-1	19	21	3	28	192	6.2
2022-23	GaTech	17-15	497/29.2	54-134	.403	26-83	.313	32-46	.696	9	41	50	2.9	36-0	18	23	3	9	166	9.8
TOT	ΓAL	48-20	1232/25.7	117-295	.397	69-187	.369	55-78	.705	21	87	108	2.3	106-1	37	44	6	37	358	7.5

#### **Single Game Highs**

Single Gaine Highs		
Statistic	Value	
Points	19	vs Lamar University 11/15/21
Rebounds	6	vs NIU 11/17/22, vs Miami (FL) 01/04/23
Assists	3	4 times
Steals	3	6 times
Blocks	1	6 times
FG Made	6	vs Lamar University 11/15/21, at Miami (FL) 02/09/22
FG Attempts	13	vs Miami (FL) 01/04/23
3FG Made	5	vs Lamar University 11/15/21
3FG Attempts	8	vs Utah 11/21/22, vs Miami (FL) 01/04/23, vs Pittsburgh 01/14/23
FT Made	9	at Georgia St. 11/12/22
FT Attempts	13	at Georgia St. 11/12/22

# **DANIELS, Brayden**

			Field G	ioals	3-Poi	nt	F-Thr	ows	l	Rebo	unds	5						Scoring	
SEASON	TEAM	GP-GS	MIN/AVG	FG-FGA	FG%	3FG-3FGA	3FG%	FT-FTA	FT%	OFF	DEF	TOT	AVG	PF-FO	Α	ТΟ	BLK	STL	PTS AVG
2021-22	GaTech	1-0	1/1.3	0-0	.000	0-0	.000	0-0	.000	0	0	0	0.0	0-0	0	0	0	0	0.0
2022-23	GaTech	4-0	5/1.2	0-0	.000	0-0	.000	0-2	.000	1	1	2	0.5	1-0	0	0	0	0	0.0
ТОТ	ΓAL	5-0	6/1.2	0-0	.000	0-0	.000	0-2	.000	1	1	2	0.4	1-0	0	0	0	0	0.0

#### **Single Game Highs**

Statistic	Value	
Rebounds	1	vs Clayton St. 11/07/22, vs Northeastern 12/02/22
FT Attempts	2	vs Northeastern 12/02/22





# Georgia Tech Men's Basketball Individual Career Summaries All games

Page 3/9 as of Jan 14, 2023

# FRANKLIN, Ja'von

				Field G	oals	3-Poi	nt	F-Thro	ws		Rebo	unds							Sco	ring
SEASON	TEAM	GP-GS	MIN/AVG	FG-FGA	FG%	3FG-3FGA	3FG%	FT-FTA	FT%	OFF	DEF	TOT	AVG	PF-FO	Α	то	BLK	STL	PTS	AVG
2019-20	AUB	5-0	6/1.2	0-0	.000	0-0	.000	0-0	.000	0	1	1	0.2	0-0	1	1	0	0	0	0.0
2020-21	AUB	23-0	123/5.4	11-29	.379	2-8	.250	5-10	.500	15	22	37	1.6	8-0	4	9	11	3	29	1.3
2021-22	USA	32-31	896/28.0	156-238	.655	0-2	.000	78-122	.639	94	157	251	7.8	77-1	32	43	43	40	390	12.2
2022-23	GaTech	16-7	355/22.2	47-84	.560	0-2	.000	27-37	.730	41	51	92	5.8	31-0	25	12	26	15	121	7.6
TOTAL FO	R GaTech	16-7	355/22.2	47-84	.560	0-2	.000	27-37	.730	41	51	92	5.8	31-0	25	12	26	15	121	7.6
TOTAL		76-38	1381/18.2	214-351	.610	2-12	.167	110-169	.651	150	231	381	5.0	116-1	62	65	80	58	540	7.1

# **Single Game Highs**

Single Game rights									
Statistic	Value								
Points	28	vs USC Upstate 03/21/22							
Rebounds	15	at UT Arlington 12/30/21							
Assists	4	vs Southeastern La. 03/16/22, vs Coastal Carolina 03/28/22, at Iowa 11/29/22							
Steals	4	at Alabama 11/16/21, vs Southern Miss. 12/01/21, vs Little Rock 03/03/22							
Blocks	5	vs NIU 11/17/22							
FG Made	10	vs Southern Miss. 12/01/21, vs USC Upstate 03/21/22							
FG Attempts	18	vs Coastal Carolina 03/28/22							
3FG Made	2	at Arkansas 01/20/21							
3FG Attempts	2	at Arkansas 01/20/21							
FT Made	8	vs USC Upstate 03/21/22							
FT Attempts	10	vs Ga. Southern 01/15/22, vs USC Upstate 03/21/22							

# HILL, Jermontae

				Field C	oals	3-Poii	nt	F-Thr	ows	l	Rebo	unds	5						Scoring
SEASON	TEAM	GP-GS	MIN/AVG	FG-FGA	FG%	3FG-3FGA	3FG%	FT-FTA	FT%	OFF	DEF	тот	AVG	PF-FO	Α	TO E	3LK	STL	PTS AVG
2022-23	GaTech	4-0	4/1.0	0-0	.000	0-0	.000	0-0	.000	0	0	0	0.0	2-0	0	1	0	0	0.0
TOTAL		4-0	4/1.0	0-0	.000	0-0	.000	0-0	.000	0	0	0	0.0	2-0	0	1	0	0	0.0



# **HOWARD**, Rodney

				Field G	oals	3-Poi	nt	F-Thr	ows		Rebo	unds							Scor	ring
SEASON	TEAM	GP-GS	MIN/AVG	FG-FGA	FG%	3FG-3FGA	3FG%	FT-FTA	FT%	OFF	DEF	TOT	AVG	PF-FO	Α	то	BLK	STL	PTS	AVG
2019-20	UGa	24-2	174/7.2	13-23	.565	0-0	.000	5-18	.278	15	20	35	1.5	31-0	3	10	15	2	31	1.3
2020-21	GaTech	19-2	143/7.6	13-25	.520	0-0	.000	5-7	.714	5	21	26	1.4	28-0	3	4	8	3	31	1.6
2021-22	GaTech	27-25	668/24.7	74-132	.561	0-0	.000	27-44	.614	56	82	138	5.1	83-6	40	40	20	11	175	6.5
2022-23	GaTech	16-11	301/18.8	38-63	.603	0-0	.000	7-11	.636	32	47	79	4.9	34-0	20	24	6	7	83	5.2
TOTAL FO	R GaTech	62-38	1113/18.0	125-220	.568	0-0	.000	39-62	.629	93	150	243	3.9	145-6	63	68	34	21	289	4.7
ТОТ	TAL .	86-40	1287/15.0	138-243	.568	0-0	.000	44-80	.550	108	170	278	3.2	176-6	66	78	49	23	320	3.7

**Single Game Highs** 

Single Game nig	giis	
Statistic	Value	
Points	19	at Syracuse 02/21/22
Rebounds	14	vs Miami (OH) 11/09/21
Assists	4	at Georgia 11/19/21
Steals	2	vs Ga. Southern 11/26/21, at Virginia Tech 02/02/22, vs Clayton St. 11/07/22
Blocks	4	vs N.C. Central 12/04/19, vs LSU 12/11/21
FG Made	7	at Syracuse 02/21/22, vs NC State 02/15/22, vs Clayton St. 11/07/22
FG Attempts	13	vs Clayton St. 11/07/22
FT Made	5	vs Wisconsin 12/01/21, at Syracuse 02/21/22
FT Attempts	8	vs Wisconsin 12/01/21

## **KELLY, Miles**

				Field G	oals	3-Poi	nt	F-Thr	ows		Rebo	und	5						Sco	ring
SEASON	TEAM	GP-GS	MIN/AVG	FG-FGA	FG%	3FG-3FGA	3FG%	FT-FTA	FT%	OFF	DEF	тот	AVG	PF-FO	Α	то	BLK	STL	PTS	AVG
2021-22	GaTech	30-1	434/14.5	48-118	.407	26-75	.347	13-18	.722	7	36	43	1.4	30-0	15	19	3	15	135	4.5
2022-23	GaTech	17-11	516/30.3	81-200	.405	42-104	.404	32-36	.889	7	49	56	3.3	33-0	20	31	1	15	236	13.9
TO.	TAL	47-12	949/20.2	129-318	.406	68-179	.380	45-54	.833	14	85	99	2.1	63-0	35	50	4	30	371	7.9

Statistic	Value	
Points	21	at Iowa 11/29/22
Rebounds	6	vs North Ala. 11/26/22
Assists	3	vs North Ala. 11/26/22, vs Alabama St. 12/17/22, vs Pittsburgh 01/14/23
Steals	3	at North Carolina 12/10/22, at Notre Dame 01/10/23
Blocks	1	4 times
FG Made	8	at Iowa 11/29/22
FG Attempts	17	vs Miami (FL) 01/04/23
3FG Made	5	vs Virginia 12/31/22
3FG Attempts	9	vs Virginia 12/31/22, vs Miami (FL) 01/04/23
FT Made	7	vs Miami (FL) 01/04/23
FT Attempts	7	vs Miami (FL) 01/04/23





Page 5/9 **as of Jan 14, 2023** 

# **MARTYNOV**, Cyril

				Field C	Goals	3-Poir	nt	F-Thr	ows	R	lebou	ınds						Scoring
SEASON	TEAM	GP-GS	MIN/AVG	FG-FGA	FG%	3FG-3FGA	3FG%	FT-FTA	FT%	OFF I	DEF 1	ΓΟΤ ΑV	G PF	-FO A	то	BLK	STL	PTS AVG
2022-23	GaTech	4-0	13/3.4	2-5	.400	0-0	.000	1-2	.500	2	4	6 1.	5	1-0 0	4	0	0	5 1.3
тот	AL	4-0	13/3.4	2-5	.400	0-0	.000	1-2	.500	2	4	6 1.	5	1-0 0	4	0	0	5 1.3

## **Single Game Highs**

Statistic	Value	
Points	2	vs North Ala. 11/26/22, vs Alabama St. 12/17/22
Rebounds	2	vs Northeastern 12/02/22, vs Alabama St. 12/17/22
FG Made	1	vs North Ala. 11/26/22, vs Alabama St. 12/17/22
FG Attempts	3	vs Alabama St. 12/17/22
FT Made	1	vs Clayton St. 11/07/22
FT Attempts	2	vs Clayton St. 11/07/22

## **MAXWELL, Tristan**

				Field G	ioals	3-Poi	nt	F-Thr	ows	l	Rebo	und	5						Scoring	
SEASON	TEAM	GP-GS	MIN/AVG	FG-FGA	FG%	3FG-3FGA	3FG%	FT-FTA	FT%	OFF	DEF	тот	AVG	PF-FO	Α	то	BLK	STL	PTS	AVG
2020-21	GaTech	1-0	8/8.2	0-2	.000	0-2	.000	3-3	1.000	0	0	0	0.0	0-0	0	0	0	0	3	3.0
2021-22	GaTech	5-0	78/15.6	11-32	.344	8-20	.400	2-4	.500	2	6	8	1.6	5-0	2	3	0	1	32	6.4
2022-23	GaTech	13-2	154/11.8	16-62	.258	9-28	.321	5-7	.714	2	12	14	1.1	13-0	12	3	1	4	46	3.5
TO	ΓAL	19-2	240/12.6	27-96	.281	17-50	.340	10-14	.714	4	18	22	1.2	18-0	14	6	1	5	81	4.3

Statistic	Value	
Points	22	at Boston College 01/12/22
Rebounds	4	vs Wake Forest 01/19/22
Assists	4	vs Alabama St. 12/17/22
Steals	1	5 times
Blocks	1	vs Alabama St. 12/17/22
FG Made	7	at Boston College 01/12/22
FG Attempts	11	at Boston College 01/12/22, vs Alabama St. 12/17/22
3FG Made	7	at Boston College 01/12/22
3FG Attempts	11	at Boston College 01/12/22
FT Made	3	vs Delaware St. 12/20/20
FT Attempts	3	vs Delaware St. 12/20/20



# MEKA, Jordan

				Field G	ioals	3-Poir	nt	F-Thr	ows	Rebounds			5					Scoring	
SEASON	TEAM	GP-GS	MIN/AVG	FG-FGA	FG%	3FG-3FGA	3FG%	FT-FTA	FT%	OFF	DEF	TOT	AVG	PF-FO	Α	тοι	BLK	STL	PTS AVG
2020-21	GaTech	1-0	8/8.1	0-1	.000	0-0	.000	0-0	.000	0	1	1	1.0	0-0	0	0	0	0	0.0
2021-22	GaTech	15-4	188/12.5	6-27	.222	0-0	.000	0-0	.000	14	30	44	2.9	35-1	10	6	11	6	12 0.8
2022-23	GaTech	5-0	33/6.7	2-6	.333	0-0	.000	0-0	.000	3	5	8	1.6	10-1	0	0	3	1	4 0.8
ТОТ	ΓAL	21-4	229/10.9	8-34	.235	0-0	.000	0-0	.000	17	36	53	2.5	45-2	10	6	14	7	16 0.8

**Single Game Highs** 

Statistic	Value	
Points	4	vs Clayton St. 01/23/22, vs Alabama St. 12/17/22
Rebounds	8	at Duke 01/04/22
Assists	3	vs Clayton St. 01/23/22
Steals	3	vs Clemson 02/05/22
Blocks	3	at Duke 01/04/22
FG Made	2	vs Clayton St. 01/23/22, vs Alabama St. 12/17/22
FG Attempts	6	at Duke 01/04/22

# **MOORE, Jalon**

				Field G	ioals	3-Poir	nt	F-Thr	ows		Rebo	unds							Sco	ring
SEASON	TEAM	GP-GS	MIN/AVG	FG-FGA	FG%	3FG-3FGA	3FG%	FT-FTA	FT%	OFF	DEF	тот	AVG	PF-FO	Α	то	BLK	STL	PTS	AVG
2021-22	GaTech	13-1	111/8.6	14-31	.452	3-5	.600	6-12	.500	8	17	25	1.9	15-0	3	9	8	2	37	2.8
2022-23	GaTech	16-11	371/23.2	51-108	.472	2-17	.118	39-52	.750	32	56	88	5.5	31-0	12	24	18	15	143	8.9
тот	AL	29-12	482/16.6	65-139	.468	5-22	.227	45-64	.703	40	73	113	3.9	46-0	15	33	26	17	180	6.2

Single Game riigh		
Statistic	Value	
Points	16	vs Northeastern 12/02/22
Rebounds	9	vs Clayton St. 11/07/22, vs Northeastern 12/02/22, vs Clemson 12/21/22
Assists	4	vs Clemson 12/21/22
Steals	3	at Iowa 11/29/22
Blocks	3	vs Northeastern 12/02/22, vs Alabama St. 12/17/22
FG Made	6	vs North Ala. 11/26/22, at North Carolina 12/10/22
FG Attempts	11	vs North Ala. 11/26/22, vs Georgia 12/06/22
3FG Made	1	5 times
3FG Attempts	3	vs Northeastern 12/02/22
FT Made	10	vs Northeastern 12/02/22
FT Attempts	10	vs Northeastern 12/02/22





Page 7/9 as of Jan 14, 2023

# **SMITH, Deivon**

				Field G	oals	3-Poi	nt	F-Thr	ows		Rebo	unds							Scor	ring
SEASON	TEAM	GP-GS	MIN/AVG	FG-FGA	FG%	3FG-3FGA	3FG%	FT-FTA	FT%	OFF	DEF	TOT	AVG	PF-FO	Α	то	BLK	STL	PTS	AVG
2020-21	MSU	33-8	749/22.7	65-192	.339	19-68	.279	24-39	.615	13	106	119	3.6	52-1	97	56	9	29	173	5.2
2021-22	GaTech	24-5	472/19.7	58-144	.403	5-18	.278	16-27	.593	25	56	81	3.4	44-0	48	42	5	25	137	5.7
2022-23	GaTech	17-10	410/24.1	60-145	.414	7-26	.269	12-23	.522	23	76	99	5.8	26-0	59	27	9	17	139	8.2
TOTAL FO	R GaTech	41-15	882/21.5	118-289	.408	12-44	.273	28-50	.560	48	132	180	4.4	70-0	107	69	14	42	276	6.7
тот	AL	74-23	1631/22.0	183-481	.380	31-112	.277	52-89	.584	61	238	299	4.0	122-1	204	125	23	71	449	6.1

Single Game Highs		
Statistic	Value	
Points	17	vs Memphis 03/28/21
Rebounds	11	vs Wisconsin 12/01/21, vs Pittsburgh 01/14/23
Assists	9	vs Iowa St. 01/30/21
Steals	3	vs NC State 02/15/22, at Georgia St. 11/12/22
Blocks	3	vs NIU 11/17/22
FG Made	7	4 times
FG Attempts	16	vs Memphis 03/28/21
3FG Made	3	at Georgia 12/30/20, vs Pittsburgh 01/14/23
3FG Attempts	6	vs Pittsburgh 01/14/23
FT Made	4	vs Clemson 02/05/22
FT Attempts	7	vs Utah 11/21/22





Page 8/9 as of Jan 14, 2023

## STURDIVANT, Kyle

				Field G	oals	3-Poi	nt	F-Thre	ows		Rebo	unds							Sco	ring
SEASON	TEAM	GP-GS	MIN/AVG	FG-FGA	FG%	3FG-3FGA	3FG%	FT-FTA	FT%	OFF	DEF	TOT	AVG	PF-FO	Α	то	BLK	STL	PTS	AVG
2019-20	USC	21-0	175/8.3	16-46	.348	3-14	.214	8-9	.889	4	20	24	1.1	10-0	25	22	1	5	43	2.0
2020-21	GaTech	26-0	308/11.8	32-74	.432	8-22	.364	18-23	.783	2	22	24	0.9	27-0	27	17	2	6	90	3.5
2021-22	GaTech	32-28	808/25.2	89-216	.412	26-78	.333	39-50	.780	7	74	81	2.5	55-2	73	38	2	30	243	7.6
2022-23	GaTech	17-8	301/17.7	41-108	.380	14-42	.333	14-25	.560	2	28	30	1.8	24-0	44	26	2	10	110	6.5
TOTAL FO	R GaTech	75-36	1416/18.9	162-398	.407	48-142	.338	71-98	.724	11	124	135	1.8	106-2	144	81	6	46	443	5.9
TOT	ΓAL	96-36	1591/16.6	178-444	.401	51-156	.327	79-107	.738	15	144	159	1.7	116-2	169	103	7	51	486	5.1

Siligle Gaille Highs		
Statistic	Value	
Points	18	at Notre Dame 01/10/23
Rebounds	8	vs Alabama St. 12/17/22
Assists	8	vs Virginia 12/31/22
Steals	4	at Clemson 03/02/22
Blocks	1	7 times
FG Made	7	vs Charleston So. 11/22/21, at Notre Dame 01/10/23
FG Attempts	13	vs Charleston So. 11/22/21, vs Louisville 01/02/22, at Clemson 03/02/22
3FG Made	3	vs Alabama St. 12/17/22
3FG Attempts	8	at Clemson 03/02/22
FT Made	6	vs Clayton St. 11/07/22
FT Attempts	8	vs Clayton St. 11/07/22





Page 9/9 as of Jan 14, 2023

## **TERRY, Lance**

				Field G	oals	3-Poi	nt	F-Thro	ws		Rebo	unds							Sco	ring
SEASON	TEAM	GP-GS	MIN/AVG	FG-FGA	FG%	3FG-3FGA	3FG%	FT-FTA	FT%	OFF	DEF	тот	AVG	PF-FO	Α	то	BLK	STL	PTS	AVG
2019-20	GW	15-0	161/10.7	18-49	.367	13-38	.342	4-7	.571	0	22	22	1.5	21-0	5	13	3	7	53	3.5
2020-21	GW	9-6	201/22.4	31-64	.484	18-41	.439	23-25	.920	3	15	18	2.0	22-0	5	8	1	5	103	11.4
2021-22	GW	31-31	972/31.4	158-344	.459	57-163	.350	69-85	.812	26	80	106	3.4	69-1	37	44	12	32	442	14.3
2022-23	GaTech	17-10	447/26.3	50-121	.413	20-56	.357	19-22	.864	5	39	44	2.6	31-0	16	9	3	11	139	8.2
TOTAL FO	R GaTech	17-10	447/26.3	50-121	.413	20-56	.357	19-22	.864	5	39	44	2.6	31-0	16	9	3	11	139	8.2
тот	AL	72-47	1781/24.7	257-578	.445	108-298	.362	115-139	.827	34	156	190	2.6	143-1	63	74	19	55	737	10.2

Siligle Gaille Highs	·	
Statistic	Value	
Points	26	at Hampton 12/30/20
Rebounds	7	at VMI 12/11/21, vs USC Upstate 01/19/22, vs UNC Asheville 02/23/22
Assists	4	at USC Upstate 02/26/22
Steals	3	at East Carolina 12/04/21, at Florida St. 01/07/23
Blocks	2	at UNLV 11/10/21, at N.C. Central 12/15/21, at Longwood 01/15/22
FG Made	8	5 times
FG Attempts	19	at Florida St. 12/21/20
3FG Made	6	vs Charleston So. 02/12/22
3FG Attempts	10	vs Charleston So. 02/12/22
FT Made	9	at Hampton 12/30/20
FT Attempts	9	at Hampton 12/30/20, at Campbell 02/09/22



# **2022-23 BOX SCORES**

Clayton St. at Georgia Tech 11/07/22 McCamish Pavilion, Alfanta 2022-23 Men's Basketbal

NC44

Clayt	on St 63	не	cora: U-I															
			FG	3P	FT	Re	ebou	nds	Fo	uls	TP	40	то	ет	Blo	cks	+/-	ιГ
NO.	Name	Min	M-A	M-A	M-A	OR	DR	TOT	PF	FD	11	AS	10	31	BS	BA	+/-	15
3	Brian Coffey II G	33:14	8-19	1-6	0-0	0	1	1	3	5	17	3	5	1	0	1	-17	ı
5	Bryce Weinmunson G	25:02	1-5	0-2	1-2	1	1	2	3	1	3	1	1	0	0	1	-28	ı
11	Travis Harper II G	24:56	3-8	0-3	1-2	4	0	4	3	1	7	3	2	2	0	1	-19	2r
25	Baqi Lecky G	23:49	3-8	0-1	0-0	1	3	4	3	0	6	0	0	1	0	1	-27	ı
44	Ricardo Saams Jr. G	35:27	5-13	0-1	2-2	4	4	8	2	2	12	3	2	1	2	2	-33	ı
2	Kobie Johnson	15:57	1-3	1-2	1-2	1	3	4	2	0	4	1	1	0	0	0	-6	G
23	Wes Williams	27:36	2-5	2-5	0-0	1	1	2	2	1	6	1	0	0	0	0	-18	ıl
24	Christian Chambers	13:59	3-9	0-2	2-3	2	1	3	0	5	8	1	1	1	0	0	-2	ıl
Tear	n					0	4	4			0		1					_
Tota	ıls		26-70	4-22	7-11	14	18	32	18	15	63	13	13	6	2	6	-30	

Shooti	ng By Pe	riod								
1st FG%	14-35	40.0%								
3PT%	3-10	30.0%								
FT%	3-5	60%								
2 <sup>nd</sup> FG%	12-35	34.3%								
3PT%	1-12	8.3%								
FT%	4-6	66.7%								
GM FG% 26-70 37.1%										
3PT%	4-22	18.2%								
FT%	7-11	63.6%								

	1			-		01:5	
	- 1	ecnr	ncai	rou	IS::IN	ONE	

Georg	gia Tech - 93		Re	cord: 1-	0										-	-		
				FG	3P	FT	Re	bοι	ınds	Fo	uls	ΤP	AS	то	ST	Blo	cks	+
NO.	Name		Min	M-A	M-A	M-A	OR	DR	TOT	PF	FD		70		٥.	BS	BA	ľ
24	Rodney Howard	С	19:31	7-13	0-0	1-2	10	3	13	2	1	15	3	3	2	1	1	2
0	Lance Terry	G	23:54	5-10	4-8	2-2	0	0	0	1	2	16	1	0	1	0	0	2
1	Kyle Sturdivant	G	26:05	2-6	0-0	6-8	1	1	2	2	4	10	5	2	2	0	0	3
3	Dallan Coleman	G	27:31	4-6	1-2	0-0	0	4	4	0	2	9	1	1	1	1	0	2
5	Deivon Smith	G	24:52	5-12	0-0	0-0	0	7	7	1	1	10	1	2	2	0	0	
4	Ja'von Franklin		18:30	3-5	0-1	1-1	1	4	5	1	1	7	2	0	0	2	0	1
13	Miles Kelly		20:02	4-7	2-3	0-2	0	3	3	4	2	10	2	0	0	0	1	1
11	Tristan Maxwell		16:21	1-6	0-3	2-2	0	1	-1	2	1	4	2	0	0	0	0	1
14	Jalon Moore		17:19	4-6	0-2	3-5	3	6	9	2	3	11	0	2	0	2	0	
10	Cyril Martynov		01:59	0-0	0-0	1-2	1	0	1	0	1	1	0	1	0	0	0	-
12	Freds Pauls Bagatskis		01:59	0-0	0-0	0-0	0	0	0	0	0	0	0	0	0	0	0	-
30	Coleman Boyd		00:39	0-2	0-1	0-0	0	0	0	0	0	0	0	0	0	0	0	-
33	Brayden Daniels		00:39	0-0	0-0	0-0	1	0	1	0	0	0	0	0	0	0	0	-
43	Jermontae Hill		00:39	0-0	0-0	0-0	0	0	0	0	0	0	0	0	0	0	0	
Tear	n		•	•		•	4	2	6			0		0				_
Tota	ls			35-73	7-20	16-24	21	31	52	15	18	93	17	11	8	6	2	3

ر. د	SI	hooti	ng By Pe	eriod
-	1 <sup>st</sup> F	G%	14-39	35.9%
3	31	PT%	2-9	22.2%
9	F	Г%	4-7	57.1%
1	2 <sup>nd</sup> F	G%	21-34	61.8%
3	31	PT%	5-11	45.5%
Т	F	Г%	12-17	70.6%
2	GM F	<b>G</b> %	35-73	47.9%
3	31	PT%	7-20	35.0%
)	F	Г%	16-24	66.7%
		Dead	Ball Rebo	ounds: 5, 0

-				s::N	ONE
7	11	8	6	2	30
	U				

	CST	GaTech	Points from	ОСТ	GaTech				
Biggest lead	0 (48) 0 50)	37 (2 <sup>nd</sup> 2:29)				Period by	Peri	od S	coring
Diggest lead	2 (10:53)	37 (2 2:29)	Turnovers	14	16		1st	2nd	TOT
Best Scoring Run	6(1 <sup>st</sup> 14:40)	13(2 <sup>nd</sup> 2:29)	Paint	34	52				
Lead Changes		2	Second Chance	13	15	CST	34	29	63
Times Tied		3	Fast Breaks	10	25	GaTech	34	59	93
Time with Lead	01:22	34:37	Bench	18	33	Garech	5	ກ	93



0 La 1 Ky 3 Da 5 Da																					
24 R 0 La 1 K 3 D 5 D				FG	3P	FT		bour		Fo		TP	AS	то	ST		cks	+/-		ng By P	
0 La 1 Ky 3 Da 5 Da			Min	M-A	M-A	M-A	_		TOT	PF	_					BS	BA		1 <sup>st</sup> FG%	8-23	34.8
1 K	lodney Howa			0-1	0-0	0-0	0	3	3	4	0	0	3	5	1	0	0	8	3PT%	1-6	16.7
3 D	ance Terry	G	30:22	2-4	0-0	0-0	0	5	5	1	2	4	1	2	0	0	1	1	FT%	8-12	66.7
5 D	yle Sturdivar	nt G	17:38	2-5	0-0	1-4	0	3	3	1	3	5	0	2	1	0	0	-16	2 <sup>nd</sup> FG%	11-25	44.0
	allan Colema	an G	36:59	3-7	1-2	9-13	2	3	5	1	9	16	1	0	0	0	0	10	3PT%	2-2	100.0
A 15	eivon Smith	G	22:40	3-7	0-1	1-1	1	3	4	2	3	7	2	1	3	0	0	3	FT%	10-15	66.7
	a'von Frankli	n	11:27	1-4	0-0	1-2	1	1	2	3	1	3	0	1	0	2	0	-6	GM FG%	19-48	39.6
13 M	files Kelly		29:03	6-13	2-3	1-1	0	1	1	1	1	15	0	1	0	0	0	7	3PT%	3-8	37.
	alon Moore		18:36		0-0	3-4	2	5	7	4	5	7	0	1	2	1	1	3	FT%	18-27	66.
	ristan Maxw	ell	08:46		0-2	2-2	1	1	2	1	2	2	0	0	0	0	0	2		Ball Rebi	
	ordan Meka	OII.	00:25		0-0	0-0	0	0	0	0	0	0	0	0	0	0	0	-2	Deau	Dali Nebi	Julius.
eam	ordan weka		00.23	0.0	0-0	0.0	0	1	1	U	U	0	U	0	٥	U	U	*2			
				10.10	3-8	40.07	-	_	_	40	00	59	-	_	-	^	^	2			
otals				19-48	3-8	18-27	7	26	33	18	26	59	7	13	7	3	2				
													T	echr	nical	Fou	ls::N	ONE			
eorgia	St 57		Re	cord: 1																	
				FG	3P	FT	Re	ebou	ınds	Fo	uls	TP	AS	то	ST	Ble	ocks	+/-	Shooti	ng By P	eriod
NO. N	lame		Min	M-A	M-A	M-A	OR	DR	TOT	PF	FD	IP	AS	lio	51	BS	BA	+/-	1st FG%	8-26	30.
4 F	dward Nnam	noko C	19:46	0-2	0-0	2-3	1	3	4	4	3	2	0	3	0	0	0	-7	3PT%	1-8	12.
0 F	van Johnson	1 6	32:35	1-8	1-5	2-5	0	2	2	2	2	5	3	1	3	0	0	-4	FT%	9-12	7
	won Odom			5-16	0-0	0-0	2	4	6	2	0	10	5	4	1	1	0	-5	2nd FG%	13-31	41.
	amaine Mani			4-11	1-6	4-5	1	2	3	3	3	13	2	1	2	0	2	4	3PT%	1-6	16.
	renden Tuck			1-4	0-0	1-1	0	2	2	4	1	3	1	0	0	0	0	5	5P1% FT%	4-9	44.
	a'Heim Huds		32:22			3-5	6	5	11	4	6	23	0	4	0	1	1	1	GM FG%	21-57	36.
	anny Stubbs		08:44	0-2	0-2	0-0	0	0	0	3	1	0	0	1	0	0	0	-1	GM FG% 3PT%		
		i				0-0			1											2-14	14.
	aleb Scott		07:56	0-0	0-0		1	0		2	0	0	0	0	0	0	0	2	FT%	13-21	61.5
	alik Brooks		15:53	0-1	0-0	1-2	1	1	2	2	2	1	0	0	2	0	0	-5	Dead	Ball Reb	ounds:
eam							2	3	5			0		1							
otals				21-57	2-14	13-21	14	22	36	26	18	57	11	15	8	2	3	-2			
													T	echr	nical	Fou	ls::N	ONE			
		GT	GSI	1						_											
						s from		GT			Pe	riod	by F	Perio	od S	corii	ng				
	st lead		9 (1 <sup>st</sup> 1		Turno	overs		16	- 6	6	Г		1st	2	nd	TO	Г				
est S	coring Run	11(2 <sup>nd</sup> 2:50)	13(1 <sup>st</sup> 1	1:07)	Paint			22	3	8	Ε.	_	١	1							
ead C	Changes		3		Seco	nd Cha	nce	9	1	3		ЭT	25	3	34	59					
imes		8	t		Fast	Breaks		8	-	4	Н		+	+			-				
	vith Lead	13:29	21:0	5	Benc			27		4	G	SU	26	- 3	31	57					
iiie w	VIIII Leau	13.29	21.0	0	Delic	"		21	- 1 -	.44	ш										

Official Basketball Box Score - Final

Rebounds Fouls
OR DR TOT PF FD

Utah at Georgia Tech Suncoast Credit Union Arena, Fort Myers, Fla. 2022-23 Men's Basketball

AS TO ST Blocks BS BA +/-

Georgia Tech at Georgia St.

	C NU.	500		Re	ecord: 1	1-3		11/	17/22 202	at Go ! MbCar !2-23 N	eor mish fen's	gia Pavili Bask	Tec on, Atl etball	<b>h</b> anta				ficials	: Lee C	Cassell, Tommy !	Game D Atten	ime: 8:00 P uration: 1:5 dance: 3,26 Jeb Hartnes
A Oluwasegun Durosimii   F 18:16   1-4   0-0   1-2   1   2   3   3   3   3   0   0   1   1   2   -1								Re	bou	ınds	Fo	uls	ΤP	AS	то	ST	Blo		+/-			
So Arthory Crump F 26:21 1-2 0-0 0-5 3 4 7 3 4 2 3 2 1 0 0 0 -10 FF% 4-11 36:4% O Keshawn Williams G 35:37 4-14 1-6 0-0 1 2 3 2 0 9 2 1 1 1 0 1 -18 Jeshawn Williams G 36:37 4-14 1-6 0-0 1 2 3 2 0 9 2 1 1 1 0 1 -18 Jeshawn Williams G 36:37 4-14 1-6 0-0 1 2 3 2 0 9 2 1 1 1 0 0 1 -18 Jeshawn Williams G 36:37 4-14 1-6 0-0 1 2 3 2 0 9 2 1 1 1 0 0 1 -18 Jeshawn Williams G 36:37 4-14 1-6 0-0 1 2 0 15 1 6 18 1 4 0 0 0 2 -14 Jeshawn Williams G 36:37 4-14 1-6 0-0 1 2 0 1 5 0 15 1 6 18 1 0 0 0 0 0 0 0 0 1 1 1 0 0 0 0 0 1 1 0 0 0 0 0 0 1 1 0	NO.	Name		Min	M-A	M-A	M-A	OR	DR	TOT	PF	FD	••		. •	٠.	BS	BA	-,	1st FG%	7-35	20.0%
50 Arthony Crump	4	Oluwasegun Durosinmi	F	18:16	1-4	0-0	1-2	1	2	3	3	3	3	0	0	1	1	2	-1	3PT%	2-13	15.4%
0. Keshawn Williams G 35:37 4-14 5-6 0-0 1 2 3 2 0 9 9 2 1 1 1 0 1 1-81 2 34-4% 1 1 David Cott G 36:28 6-16 1-4 5-9 5 10 15 1 6 18 1 4 0 0 0 2 1-14 1 1 David Cott G 34:05 4-16 2-10 0-1 2 2 4 2 1 1 10 3 5 2 0 0 0 2 1-14 1 27.3% 1 1 David Cott G 34:05 4-16 2-10 0-1 2 2 4 2 1 1 10 3 5 2 0 0 0 2 1-14 1 27.3% 1 1 David Cott G 34:05 4-16 2-10 0-1 2 2 4 2 1 1 10 3 5 2 0 0 0 2 1-14 1 27.3% 1 1 David Cott G 34:05 4-16 2-10 0-1 2 2 4 2 1 1 10 0 0 0 0 0 1 1 0 0 0 0 0 0 1 1 0	50				1-2	0-0	0-5	3	4	7	3	4	2	3	2	1	0	0	-10	FT%	4-11	36.4%
2 Zarique Nutter G 36:28 6-16 1.4 5-9 5 10 15 1 6 18 1 1 4 0 0 2 2 -14 11 David Coit G 34:05 4-16 2-10 0-1 12 2 4 2 1 1 0 3 5 2 0 0 0 -14 1								1	2	3	2	0	9		1	1	0	1		2nd FG%	11-32	34.4%
State   Thomston   State   S	2	Zarique Nutter			6-16	1-4	5-9	5	10	15		6	18	1	4	0	0	2	-14	3PT%	3-11	27.3%
State   Training	11	David Coit	G	34:05	4-16	2-10	0-1	2	2	4	2	1	10	3	5	2	0	0	-14	FT%	5-10	50%
5 Asilver Amos 1948   1-5   0-2   3-4   4   8   1   2   5   2   0   0   2   2   14   14   2   3   2   0   0   2   2   14   14   2   3   2   0   0   2   2   14   14   2   3   2   0   0   2   2   14   14   2   3   2   14   14   2   3   2   14   14   2   3   2   14   14   2   3   2   14   14   2   3   2   14   14   2   3   2   14   2   3   2   14   2   3   2   14   2   3   2   3   2   3   2   3   2   3   3	3	Kaleb Thornton	i	05:13	1-2	1-1	0-0	0	1	1	0	0	3	0	0	0	0	1	2			
23 Harvin barguen 07:25   0-1   0-0   0-0   0   1   1   0   0   1   0   0   0	5	Xavier Amos		19:48	1-5	0-2	3-4	4	4	8	1	2	5	2	0	0	2	2	-14			
10 Zion Russeil 11:04 0-6 0-1 0-0 0 0 0 0 0 0 0 0 0 0 0 0 0 2 -14 24 Daweshi Hunter 04:43 0-1 0-0 0-0 0 1 1 0 0 0 0 0 0 0 0 0 0 0	23	Harvin Ibarquen		07:25	0-1	0-0	0-0	0	1	1	1	0	0	0	1	0	0	0	-3	, .		
1 Taku Youngblood 01:00 0-0 0-0 0-0 0 0 0 0 0 0 1 0 0 0 0 3  Team 4 0 4 0 0 0	10				0-6	0-1	0-0	0	0	0	3	0	0	0	0	0	0	2	-14	Dead E	all Rebo	unds: 6, 0
Team 4 0 4 0 0	24	Darweshi Hunter		04:43	0-1	0-0	0-0	0	1	1	0	0	0	0	0	0	0	0	-7			
Team 4 0 4 0 0	1	Taku Youngblood		01:00	0-0	0-0	0-0	0	0	0	0	0	0	0	1	0	0	0	3			
Totals 18-67 5-24 9-21 20 27 47 16 16 50 11 14 5 3 10 -18	Tea							4	0	4			0		0							
	Tot	als			18-67	5-24	9-21	20	27	47	16	16	50	11	14	5	3	10	-18			

Ge	or	gia Tech - 68		R	ecord: 3	3-0																
Г					FG	3P	FT	Re	bοι	nds	Fo	uls	ŦD	40	то	СТ	Blo	cks	+/-	Shootii	ng By Po	eriod
N	Ο.	Name		Min	M-A	M-A	M-A	OR	DR	TOT	PF	FD	11	AS	10	31	BS	BA	T/-	1st FG%	19-41	46.3%
2	4	Rodney Howard	С	08:51	1-2	0-0	0-0	0	0	0	3	0	2	0	0	1	0	1	-3	3PT%	4-12	33.3%
	0	Lance Terry	G	26:52	1-5	0-1	0-0	0	4	4	1	2	2	1	0	2	0	1	8	FT%	1-2	50%
	1	Kyle Sturdivant	G	20:41	2-6	1-1	1-2	0	2	2	1	1	6	4	3	1	0	0	8	2nd FG%	8-28	28.6%
	3	Dallan Coleman	G	29:00	4-8	3-6	1-2	1	5	6	2	1	12	1	1	0	0	1	-1	3PT%	1-6	16.7%
	5	Deivon Smith	G	25:04	4-10	0-1	3-5	2	7	9	0	4	11	6	1	1	3	0	7	FT%	8-11	72.7%
	4	Ja'von Franklin		30:09	6-9	0-0	2-2	5	6	11	4	7	14	2	0	0	5	0	24	GMFG%	27-69	39.1%
-	3	Miles Kelly		30:18	5-15	1-7	2-2	0	2	2	2	1	13	0	1	1	0	0	14	3PT%	5-18	27.8%
-	1	Tristan Maxwell		11:40	1-6	0-2	0-0	0	2	2	1	0	2	0	0	1	0	0	14	FT%	9-13	69.2%
-	4	Jalon Moore		17:25	3-8	0-0	0-0	2	4	6	2	0	6	0	3	0	2	0	19	Dead E	all Rebo	unds: 6, 0
Te	ear	n						3	3	6			0		2							
T	ota	als			27-69	5-18	9-13	13	35	48	16	16	68	14	11	7	10	3	18			
_					•	•		•			•			Τe	chn	ical	Foul	s: N	ONE			

	NIU	GaTech
Biggest lead	0 (1 st 20:00)	26 (1 st 1:00)
Best Scoring Run	10 (2 <sup>nd</sup> 17:16)	15 (1 st 6:58)
Lead Changes	0	
Times Tied	0	
Time with Lead	00:00	38:50

			recillical rouls. NONE
Points from	NIU	GaTech	Period by Period Scoring
Turnovers	10	16	1st 2nd TOT
Paint	24	42	
Second Chance	6	17	NIU 20 30 50
Fast Breaks	14	17	GaTech 43 25 68
Bench	8	35	Galecii 43 25 66

41	g By Pe	and and	Georg	ia Tech - 64		R
3%	19-41	46.3%	NO.	Name		Min
Τ% %	4-12 1-2	33.3% 50%		Rodney Howard	С	05:39
3%	8-28	28.6%	0	Lance Terry Kyle Sturdivant	G G	26:41
τ% %	1-6 8-11	16.7% 72.7%	3	Dallan Coleman Deivon Smith		34:18
	27-69 5-18	39.1% 27.8%	-	Miles Kelly	G	27:00
%	9-13	69.2%	4	Ja'von Franklin Tristan Maxwell		31:31
ad B	all Rebo	unds: 6, 0		Jalon Moore		13:19
			Tear	n		
			Tota	le		

NC44 Utah - 68

NO. Name

1 Ben Carlson
35 Branden Carlson
25 Branden Carlson
26 Branden Carlson
27 Rollie Worster
36 Gabe Mactsen
10 Marco Anthory
21 Luka Tarlson
21 Luka Tarlson
21 Lika Tarlson
32 Eli Ballstaedt
13 Koba Kelta

			FG	3P	FT	Re	bou	nds	Fo	uls					Bloc	ck
NO. Name		Min	M-A	M-A	M-A	OR	DR	тот	PF	FD	TP	AS	то	ST	BS	В
24 Rodney How	ard C	05:39	0-2	0-0	0-0	1	1	2	1	0	0	0	0	0	1	
0 Lance Terry	G	26:41	0-5	0-2	0-0	0	2	2	2	1	0	0	0	1	0	
<ol> <li>Kyle Sturdiva</li> </ol>	nt G	16:10	3-6	1-3	0-0	0	1	1	2	0	7	3	0	1	0	
3 Dallan Colem	ian G	34:18	3-11	2-8	3-4	1	2	3	2	4	11	0	2	2	1	
5 Deivon Smith	ı G	31:27	6-13	0-1	3-7	5	1	6	3	5	15	4	1	2	0	
13 Miles Kelly		27:00	4-14	1-7	0-1	1	3	4	1	2	9	0	0	2	0	
4 Ja'von Frank	lin	31:31	3-7	0-0	5-6	6	2	8	2	4	11	3	0	3	1	
11 Tristan Maxv	/ell	13:55	4-7	1-2	0-0	0	0	0	1	0	9	2	0	1	0	
14 Jalon Moore		13:19	1-4	0-0	0-2	1	1	2	3	1	2	0	1	1	1	
Team						3	4	7			0		1			
Totals			24-69	5-23	11-20	18	17	35	17	17	64	12	5	13	4	
						•			•			Te	echn	ical	Foul	s:
	Utah	G	Т	Doi	nts from		1	tah	GT	1 6			_			_
Biggest lead	19 (1 <sup>st</sup> 10:43)	nd		POIL	no mor		ΙU	tail	uI	I IF	eric	od by	/ Per	iod :	Scori	ın

FT M-A
1-2
0-1
2-2
1-2
5-7
1-2
5-5
0-0
0-0
0-0
0-0
0-0

	Utah	GT	T						
			Points from	Utah	GT	Period	by P	eriod S	coring
	, ,	4 (2 <sup>nd</sup> 10:35)	Turriovers	6	24		1st	2nd	TOT
Best Scoring Run	12(1st 14:21)	11(2 <sup>nd</sup> 11:58)	Paint	34	32				
Lead Changes		2	Second Chance	13	9	Utah	36	32	68
Times Tied		4	Fast Breaks	7	16	GT	28		
Time with Lead	31:31	06:10	Bench	16	31	GI	28	36	64

Sho	oting By P	eriod
1 <sup>st</sup> FG%	12-25	48.0%
3PT	% 4-9	44.4%
FT%	8-10	80%
2 <sup>nd</sup> FG%	12-27	44.4%
3PT <sup>c</sup>	% 1-7	14.3%
FT%	7-11	63.6%
GM FG%	24-52	46.2%
3PT	% 5-16	
FT%	15-21	71.4%
Sho	otina By P	eriod
Shootst FG%		eriod 30.0%
1 <sup>st</sup> FG%		30.0%
1 <sup>st</sup> FG% 3PT	12-40	30.0%
1 <sup>st</sup> FG% 3PT	12-40 % 2-13 2-6	30.0% 15.4% 33.3%
1 <sup>st</sup> FG% 3PT% FT% 2 <sup>nd</sup> FG%	12-40 % 2-13 2-6	30.0% 15.4% 33.3% 41.4%
1 <sup>st</sup> FG% 3PT% FT% 2 <sup>nd</sup> FG%	12-40 % 2-13 2-6 12-29 % 3-10	30.0% 15.4% 33.3% 41.4%
1 <sup>st</sup> FG% 3PT° FT% 2 <sup>nd</sup> FG% 3PT° FT%	12-40 % 2-13 2-6 12-29 % 3-10	30.0% 15.4% 33.3% 41.4% 30.0% 64.3%
1 <sup>st</sup> FG% 3PT* FT% 2 <sup>nd</sup> FG% 3PT* FT% GM FG%	12-40 % 2-13 2-6 12-29 % 3-10 9-14	30.0% 15.4% 33.3% 41.4% 30.0% 64.3% 34.8%

Lead Changes Times Tied Time with Lead



# **2022-23 BOX SCORES**

M	744				M 11/23/22	Sunci	oast C		lnion A	Arens	, Fort		s, Fla.							ration: 1:58 ance: 1,691
A.	*						2022-	23 Mer	n's Ba	skett	all									
		_		_												Officia	als: Bria	n Dorsey, Patri	k Evans, N	Mark Schnur
Marq	uette - 84	_	ecord: 4			р.			le-		_				DI-	-1	_	21		
ll			FG	3P	FT			ınds			TP	AS	то	ST		cks	+/-		ng By Pe	
	. Name	Mir		M-A	M-A	OR	DR	TOT	PF				-	-	BS	BA		1 <sup>st</sup> FG%	16-32	50.0%
12	о	F 17:2		0-1	1-3	1	0	1	5	2	5	0	1	0	0	0	23	3PT%	4-13	30.8%
13	Oso Ighodaro	F 30:5	5 4-7	0-0	2-2	0	10	10	0	3	10	1	1	0	5	0	24	FT%	5-7	71.4%
1	Kam Jones	G 25:1	7 6-12	4-8	3-3	0	2	2	1	1	19	1	1	0	0	0	15	2 <sup>nd</sup> FG%	13-29	44.8%
4	Stevie Mitchell	G 21:4	3-9	1-2	0-0	2	3	5	1	1	7	2	0	2	0	2	5	3PT%	5-10	50.0%
11	Tyler Kolek	G 28:1	5-9	1-3	3-4	0	5	5	0	2	14	6	2	1	0	0	25	FT%	12-15	80%
5	Chase Ross	19:4	7 2-5	0-2	4-4	0	3	3	2	2	8	0	1	2	0	0	5	GM FG%	29-61	47.5%
23	David Joplin	20:3	7 3-6	2-4	0-0	2	0	2	1	1	8	1	2	2	1	1	10	3PT%	9-23	39.1%
22	Sean Jones	23:2	1 3-5	1-1	4-6	1	2	3	1	3	11	1	1	0	0	2	11	FT%	17-22	77.3%
21	Ben Gold	07:2	3 0-2	0-2	0-0	1	2	3	3	1	0	2	1	0	0	0	0	Dead	Ball Rebo	unds: 2. 0
40	Keeyan Itejere	05:0	3 1-1	0-0	0-0	1	0	-1	1	0	2	0	0	0	0	0	2			
Tea	m					2	4	6			0		1							
Tota	als		29-61	9-23	17-22	10	31	41	15	16	84	14	11	7	6	5	24			
												Te	echn	ical	Fou	s::N	ONE			

Official Baskethall Box Score - Final

				FG	3P	FT	Re	bou	ınds	Fo	uls	TP	40	то	СТ	Blo	cks	+/-
NO.	Name		Min	M-A	M-A	M-A	OR	DR	тот	PF	FD	IP	AS	10	51	BS	BA	+/-
4	Ja'von Franklin	F	35:23	6-9	0-0	5-6	5	9	14	3	4	17	2	0	1	2	0	-22
0	Lance Terry	G	26:25	2-7	2-4	0-0	0	0	0	2	1	6	0	0	0	0	0	-15
1	Kyle Sturdivant	G	24:45	4-8	2-4	0-0	0	2	2	2	4	10	2	1	1	1	0	-16
3	Dallan Coleman	G	25:31	2-8	2-7	0-0	1	1	2	3	1	6	0	3	0	0	0	-17
5	Deivon Smith	G	25:52	3-9	0-1	0-0	1	5	6	4	0	6	2	3	2	1	2	-19
11	Tristan Maxwell		16:17	0-7	0-1	0-0	1	1	2	2	1	0	0	0	0	0	2	-2
13	Miles Kelly		25:06	2-10	0-3	4-4	1	2	3	0	3	8	1	3	0	0	1	-18
14	Jalon Moore		13:01	1-5	0-2	0-0	0	2	2	1	0	2	0	1	0	1	1	-12
24	Rodney Howard		04:37	1-1	0-0	0-0	1	1	2	0	1	2	0	1	0	0	0	-2
12	Freds Pauls Bagatskis		03:03	1-1	1-1	0-0	0	0	0	0	0	3	0	0	0	0	0	3
Tear	n						2	2	4			0		1				
Tota	ls			22-65	7-23	9-10	12	25	37	17	15	60	7	13	4	5	6	-24

1	Shooti	ng By Pe	riod
ı	1st FG%	11-32	34.4%
1	3PT%	2-10	20.0%
	FT%	4-4	100%
ı	2 <sup>nd</sup> FG%	11-33	33.3%
	3PT%	5-13	38.5%
ı	FT%	5-6	83.3%
	GM FG%	22-65	33.8%
ı	3PT%	7-23	30.4%
	FT%	9-10	90.0%

Totals			22-65	7-23	9-10	12	25 3	7	17	15	60	7	13	4	5	6
											Tech	nica	Fo	uls:	Smith	ı 2
	MAR	GT		Points	from		MAR	G	Т	Pe	riod	bv F	erio	od S	corir	na
Biggest lead	29 (2 <sup>nd</sup> 1:41)	0 (1 <sup>st</sup> 20	:00)	Turno	vers		24	12	2	т		1s1	2	nd	TO	Ť
Best Scoring Run	9(2 <sup>nd</sup> 4:40)	6(1st 11:	13)	Paint			38	28	3	t			+			$\dashv$
Lead Changes	(	)		Secon	d Cha	nce	12	16	ŝ	N	IAR	41	1	13	84	
Times Tied	(	)		Fast B	reaks		17	2	:	Τ.	GT	28	١,	32	60	
Time with Lead	38:23	00:00	) [	Bench	1		29	15	5	1	ui	28	1	32	60	1
																_

							Nor		la. a	t Ge		jia 1									Game D	dance: 3
ربك	Ľ						11/		McCar 2-23 N				anta			0	fficial	le · Rn	nor Avor	s Terny	Oglesby,	
North Ala	- 61		R	ecord:														15.10				
NO. Name	e		Min	FG M-A	3P M-A	FT M-A		bou DR		Fo		TP	AS	то	ST	Blo BS	CKS BA	+/-		Shootir FG%	11-33	33.39
33 Dami	ian Forrest	F		1-6	0-0	2-4	1	3	4	3	2	4	0	1	0	0	1	-17	П.	3PT%	2-9	22.29
34 Dallas	s Howell	F	21:36	3-6	2-4	0-0	0	1	1	2	1	8	2	2	0	0	0	-23		FT%	0-2	09
0 Will S	Soucie	G	16:38	2-8	0-1	0-0	0	1	1	2	0	4	2	3	0	0	3	-15		FG%	15-29	51.79
	el Ortiz	G	15:06	0-3	0-2	0-0	0	2	2	0	0	0	1	2	1	0	0	-11		3PT%	2-9	22.2
	hnson	G	23:21	4-7	1-1	1-3	1	1	2	1	2	10	2	1	0	0	1	-15		FT% FG%	5-9 26-62	55.6
	lian Brown		20:18	4-8	0-4	0-0	1	0	1	0	2	8	1	2	2	0	0	-6		3PT%	4-18	41.99
	ri Lane		24:36	2-7	0-2	0-0	0	1	1	0	0	4	5	3	1	0	0	-6		FT%	5-11	45.59
25 Danie			21:14	5-9	1-1	0-0	3	6	9	4		11	0	0	1	0	0	-6			all Rebo	unds: 3
22 Eoin I			07:55	0-1	0-1	0-2	0	1	1	1	1	0	0	0	0	0	0	-8				
	on Dawkins		13:23	5-5	0-0	2-2	5	0	5	0		12	0	2	2	0	0	4				
	je Agbaosi		04:56	0-0	0-0	0-0	0	1	1	1	0	0	1	0	0	0	0	6				
11 Aidan	i Kuni		03:48	0-2	0-2	0-0	0	0	0	0	U	0	U	0	0	0	0	2				
Team								_	_			-		_	_	_	_					
otals				26-62	4-18	5-11	15	17	32	14	9	61	14 Te	16 echn	7 ical	0 Foul	5 <b>s:</b> N	-19 ONE	1			
eorgia Te	ch - 80		R	ecord:		_	-	_		-	_		_	_			_					
NO. Name	e.		Min	FG M-A	3P M-A	FT M-A	1		unds TOT	1	uls FD	ΤP	AS	то	ST	Blo	cks BA	+/-		Shootir FG%	18-31	58.19
					101-74	181-74		·	101	100	10											35.7
			22-20	2.2	0.0	0.0	1	2	- 1	2	1	4	2	2	1	4		17			5.14	
4 Ja'vor	n Franklin	F	22:39	2-2	0-0	0-0	1	3	4	2	1 7	4	3	2	1	4	0	17	11	3PT% FT%	5-14 2-2	
4 Ja'vor 14 Jalon	n Franklin Moore	F	31:55	6-11	0-2	1-2	2	6	8	1	3	13	1	1	1	0	0	16		3PT%		1009
4 Ja'vor 14 Jalon 3 Dallar	n Franklin		31:55 24:38				2	6		1		13 14			1	0	0	16 10	2 <sup>nd</sup>	3PT% FT%	2-2	1009 61.99
4 Ja'vor 14 Jalon 3 Dallar	n Franklin Moore n Coleman on Smith	F G	31:55 24:38	6-11 3-5	0-2 2-4	1-2 6-6	2	6 0 3	8	1	3	13	1	1	1	0	0 0	16	2 <sup>nd</sup>	3PT% FT% FG% 3PT% FT%	2-2 13-21 1-5 10-14	1009 61.99 20.09 71.49
4 Ja'vor 14 Jalon 3 Dallar 5 Deivo 13 Miles	n Franklin Moore n Coleman on Smith	F G G	31:55 24:38 25:56	6-11 3-5 7-12	0-2 2-4 1-3	1-2 6-6 1-3	0 1	6 0 3 6	8 0 4	1 0 0	3 3 1	13 14 16	1 0 4	1 0 1	1 0 2	0 0 1	0 0 0	16 10 13	2 <sup>nd</sup> GM	3PT% FT% FG% 3PT% FT% FG%	2-2 13-21 1-5 10-14 31-52	1009 61.99 20.09 71.49 59.69
4 Ja'vor 14 Jalon 3 Dallar 5 Deivo 13 Miles 0 Lance	n Franklin Moore n Coleman on Smith Kelly	F G G	31:55 24:38 25:56 29:36	6-11 3-5 7-12 5-8	0-2 2-4 1-3 0-2	1-2 6-6 1-3 2-2	2 0 1 0	6 0 3 6 3	8 0 4 6	1 0 0 3	3 1 2	13 14 16 12	1 0 4 3	1 0 1 3	1 0 2 2	0 0 1 0	0 0 0 0	16 10 13 23	2 <sup>nd</sup> GM	3PT% FT% FG% 3PT% FT% FG% 3PT%	2-2 13-21 1-5 10-14 31-52 6-19	1009 61.99 20.09 71.49 59.69 31.69
4 Ja'vor 14 Jalon 3 Dallar 5 Deivo 13 Miles 0 Lance 1 Kyle S	n Franklin Moore n Coleman on Smith Kelly e Terry	F G G	31:55 24:38 25:56 29:36 24:03	6-11 3-5 7-12 5-8 4-6	0-2 2-4 1-3 0-2 2-4	1-2 6-6 1-3 2-2 2-2	2 0 1 0	6 0 3 6 3	8 0 4 6 4	1 0 0 3 3	3 1 2 2	13 14 16 12 12	1 0 4 3	1 0 1 3	1 0 2 2	0 0 1 0	0 0 0 0 0	16 10 13 23 24	2 <sup>nd</sup> GM	3PT% FT% FG% 3PT% FT% FG% 3PT% FT%	2-2 13-21 1-5 10-14 31-52 6-19 12-16	1009 61.99 20.09 71.49 59.69 31.69 75.09
4 Ja'vor 14 Jalon 3 Dallar 5 Deivo 13 Miles 0 Lance 1 Kyle S	n Franklin Moore n Coleman on Smith Kelly e Terry Sturdivant ney Howard	F G G	31:55 24:38 25:56 29:36 24:03 18:21	6-11 3-5 7-12 5-8 4-6 2-6	0-2 2-4 1-3 0-2 2-4 1-4	1-2 6-6 1-3 2-2 2-2 0-1	0 1 0 1 0	6 0 3 6 3 0	8 0 4 6 4 0	1 0 0 3 3	3 1 2 2	13 14 16 12 12 5	1 0 4 3 3	1 0 1 3 1 4	1 0 2 2 1 1	0 0 1 0 0	0 0 0 0 0	16 10 13 23 24 2	2 <sup>nd</sup> GM	3PT% FT% FG% 3PT% FT% FG% 3PT% FT%	2-2 13-21 1-5 10-14 31-52 6-19	100° 61.9° 20.0° 71.4° 59.6° 31.6° 75.0°
4 Ja'vor 14 Jalon 3 Dallar 5 Deivor 13 Miles 0 Lance 1 Kyle S 24 Rodn 10 Cyril I	n Franklin Moore n Coleman on Smith Kelly e Terry Sturdivant ney Howard	F G G	31:55 24:38 25:56 29:36 24:03 18:21 15:06	6-11 3-5 7-12 5-8 4-6 2-6 1-1	0-2 2-4 1-3 0-2 2-4 1-4 0-0	1-2 6-6 1-3 2-2 2-2 0-1 0-0	2 0 1 0 1 0	6 0 3 6 3 0 1	8 0 4 6 4 0 2	1 0 0 3 3 0	3 1 2 2 1	13 14 16 12 12 5 2	1 0 4 3 3 0 2	1 0 1 3 1 4	1 0 2 2 1 1 0	0 0 1 0 0 0	0 0 0 0 0 0	16 10 13 23 24 2 6	2 <sup>nd</sup> GM	3PT% FT% FG% 3PT% FT% FG% 3PT% FT%	2-2 13-21 1-5 10-14 31-52 6-19 12-16	100° 61.9° 20.0° 71.4° 59.6° 31.6° 75.0°
4 Ja'vor 14 Jalon 3 Dallar 5 Deivo 13 Miles 0 Lance 1 Kyle S 24 Rodn 10 Cyril I 12 Freds 43 Jermo	n Franklin Moore n Coleman on Smith Kelly e Terry Sturdivant ney Howard Martynov	F G G	31:55 24:38 25:56 29:36 24:03 18:21 15:06 02:15 02:15 01:32	6-11 3-5 7-12 5-8 4-6 2-6 1-1 1-1 0-0 0-0	0-2 2-4 1-3 0-2 2-4 1-4 0-0 0-0	1-2 6-6 1-3 2-2 2-2 0-1 0-0 0-0 0-0	2 0 1 0 1 0 1 0 0	6 0 3 6 3 0 1 1 0 0	8 0 4 6 4 0 2 1 0	1 0 3 3 0 0 0 0	3 1 2 2 1 1	13 14 16 12 12 5 2 0 0	1 0 4 3 3 0 2 0 0	1 0 1 3 1 4 0 1 0 0	1 0 2 2 1 1 0 0	0 0 1 0 0 0 0	0 0 0 0 0 0 0 0	16 10 13 23 24 2 6 -4 -4	2 <sup>nd</sup> GM	3PT% FT% FG% 3PT% FT% FG% 3PT% FT%	2-2 13-21 1-5 10-14 31-52 6-19 12-16	1009 61.99 20.09 71.49 59.69 31.69 75.09
4 Ja'vor 14 Jalon 3 Dallar 5 Deivo 13 Miles 0 Lance 1 Kyle S 24 Rodn 10 Cyril I 12 Freds 43 Jermo 30 Colen	n Franklin Moore n Coleman on Smith Kelly e Terry Sturdivant eey Howard Martynov s Pauls Baga ontae Hill man Boyd	F G G	31:55 24:38 25:56 29:36 24:03 18:21 15:06 02:15 02:15 01:32 00:52	6-11 3-5 7-12 5-8 4-6 2-6 1-1 1-1 0-0 0-0	0-2 2-4 1-3 0-2 2-4 1-4 0-0 0-0 0-0 0-0	1-2 6-6 1-3 2-2 2-2 0-1 0-0 0-0 0-0 0-0	2 0 1 0 1 0 1 0 0 0	6 0 3 6 3 0 1 1 0 0	8 0 4 6 4 0 2 1	1 0 3 3 0 0 0 0	3 1 2 2 1 1 0 0	13 14 16 12 12 5 2 0 0	1 0 4 3 3 0 2 0 0 0	1 0 1 3 1 4 0 1 0 0 1	1 0 2 2 1 1 0 0 0	0 0 1 0 0 0 0 0 0	0 0 0 0 0 0 0 0 0	16 10 13 23 24 2 6 -4 -4 -4	2 <sup>nd</sup> GM	3PT% FT% FG% 3PT% FT% FG% 3PT% FT%	2-2 13-21 1-5 10-14 31-52 6-19 12-16	100° 61.9° 20.0° 71.4° 59.6° 31.6° 75.0°
4 Ja'vor 14 Jalon 3 Dallar 5 Deivo 13 Miles 0 Lance 1 Kyle S 24 Rodn 10 Cyril I 12 Freds 43 Jermo 30 Colen	n Franklin Moore n Coleman on Smith Kelly e Terry Sturdivant ney Howard Martynov s Pauls Baga ontae Hill	F G G	31:55 24:38 25:56 29:36 24:03 18:21 15:06 02:15 02:15 01:32	6-11 3-5 7-12 5-8 4-6 2-6 1-1 1-1 0-0 0-0	0-2 2-4 1-3 0-2 2-4 1-4 0-0 0-0 0-0	1-2 6-6 1-3 2-2 2-2 0-1 0-0 0-0 0-0	2 0 1 0 1 0 1 0 0	6 0 3 6 3 0 1 1 0 0	8 0 4 6 4 0 2 1 0	1 0 3 3 0 0 0 0	3 1 2 2 1 1 0 0	13 14 16 12 12 5 2 2 0 0 0	1 0 4 3 3 0 2 0 0	1 0 1 3 1 4 0 1 0 0 1	1 0 2 2 1 1 0 0	0 0 1 0 0 0 0 0	0 0 0 0 0 0 0 0	16 10 13 23 24 2 6 -4 -4	2 <sup>nd</sup>	3PT% FT% FG% 3PT% FT% FG% 3PT% FT%	2-2 13-21 1-5 10-14 31-52 6-19 12-16	1009 61.99 20.09 71.49 59.69 31.69 75.09
4 Ja'vor 14 Jalon 3 Dallar 5 Deivo 13 Miles 0 Lance 1 Kyle S 24 Rodn 10 Cyril I 12 Freds 43 Jerme 30 Colen 33 Brayd	n Franklin Moore n Coleman on Smith Kelly e Terry Sturdivant eey Howard Martynov s Pauls Baga ontae Hill man Boyd	F G G	31:55 24:38 25:56 29:36 24:03 18:21 15:06 02:15 02:15 01:32 00:52	6-11 3-5 7-12 5-8 4-6 2-6 1-1 1-1 0-0 0-0 0-0	0-2 2-4 1-3 0-2 2-4 1-4 0-0 0-0 0-0 0-0 0-0	1-2 6-6 1-3 2-2 2-2 0-1 0-0 0-0 0-0 0-0 0-0	2 0 1 0 1 0 0 0 0 0 0 0 0 0 0	6 0 3 6 3 0 1 1 0 0 0	8 0 4 6 4 0 2 1 0 0 0	1 0 0 3 3 0 0 0 0 0 0	3 3 1 2 2 1 1 0 0 0 0	13 14 16 12 12 5 2 2 0 0 0 0	1 0 4 3 0 2 0 0 0 0	1 0 1 3 1 4 0 1 0 0 1 0 0	1 0 2 2 1 1 0 0 0	0 0 1 0 0 0 0 0 0	0 0 0 0 0 0 0 0 0	16 10 13 23 24 2 6 -4 -4 -4 -2 -2	2 <sup>nd</sup>	3PT% FT% FG% 3PT% FT% FG% 3PT% FT%	2-2 13-21 1-5 10-14 31-52 6-19 12-16	1009 61.99 20.09 71.49 59.69 31.69 75.09
4 Ja'vor 14 Jalon 3 Dallar 5 Deivo 13 Miles 0 Lance 1 Kyle S 24 Rodn 10 Cyril I 12 Freds 43 Jerme 30 Colen 33 Brayd	n Franklin Moore n Coleman on Smith Kelly e Terry Sturdivant eey Howard Martynov s Pauls Baga ontae Hill man Boyd	F G G	31:55 24:38 25:56 29:36 24:03 18:21 15:06 02:15 02:15 01:32 00:52	6-11 3-5 7-12 5-8 4-6 2-6 1-1 1-1 0-0 0-0	0-2 2-4 1-3 0-2 2-4 1-4 0-0 0-0 0-0 0-0 0-0	1-2 6-6 1-3 2-2 2-2 0-1 0-0 0-0 0-0 0-0	2 0 1 0 1 0 0 0 0 0 0 0 0 0 0	6 0 3 6 3 0 1 1 0 0 0	8 0 4 6 4 0 2 1 0 0 0	1 0 3 3 0 0 0 0	3 1 2 2 1 1 0 0	13 14 16 12 12 5 2 2 0 0 0	1 0 4 3 3 0 2 0 0 0 0 0	1 0 1 3 1 4 0 1 0 0 1 0 0	1 0 2 2 1 1 0 0 0 0 0	0 0 1 0 0 0 0 0 0 0 0	0 0 0 0 0 0 0 0 0 0 0	16 10 13 23 24 2 6 -4 -4 -4 -2 -2	2 <sup>nd</sup> GM	3PT% FT% FG% 3PT% FT% FG% 3PT% FT%	2-2 13-21 1-5 10-14 31-52 6-19 12-16	1009 61.99 20.09 71.49 59.69 31.69 75.09
4 Ja'vor 14 Jalon 3 Dallar 5 Deivo 13 Miles 0 Lance 1 Kyle S 24 Rodn 10 Cyril I 12 Freds 43 Jerme 30 Colen 33 Brayd	n Franklin Moore n Coleman on Smith Kelly e Terry Sturdivant eey Howard Martynov s Pauls Baga ontae Hill man Boyd	F G G G	31:55 24:38 25:56 29:36 24:03 18:21 15:06 02:15 02:15 01:32 00:52	6-11 3-5 7-12 5-8 4-6 2-6 1-1 1-1 0-0 0-0 0-0 0-0	0-2 2-4 1-3 0-2 2-4 1-4 0-0 0-0 0-0 0-0 0-0	1-2 6-6 1-3 2-2 2-2 0-1 0-0 0-0 0-0 0-0 0-0	2 0 1 0 1 0 0 0 0 0 0 0 0 0 0	6 0 3 6 3 0 1 1 0 0 0	8 0 4 6 4 0 2 1 0 0 0	1 0 0 3 3 0 0 0 0 0 0	3 3 1 2 2 1 1 0 0 0 0	13 14 16 12 12 5 2 2 0 0 0 0	1 0 4 3 3 0 2 0 0 0 0 0	1 0 1 3 1 4 0 1 0 0 1 0 0	1 0 2 2 1 1 0 0 0 0 0	0 0 1 0 0 0 0 0 0 0 0	0 0 0 0 0 0 0 0 0 0 0	16 10 13 23 24 2 6 -4 -4 -4 -2 -2	2 <sup>nd</sup> GM	3PT% FT% FG% 3PT% FT% FG% 3PT% FT%	2-2 13-21 1-5 10-14 31-52 6-19 12-16	1009 61.99 20.09 71.49 59.69 31.69 75.09
4 Ja'vor 14 Jalon 3 Dallar 5 Deivo 13 Miles 0 Lance 1 Kyle 3 24 Rodn 10 Cyril 11 12 Freds 43 Jermo 30 Colen 33 Brayo Team	n Franklin i Moore n Coleman on Smith Kelly e Terry Sturdivant tely Howard Martynov Pauls Bags ontae Hill man Boyd den Daniels	F G G G	31:55 24:38 25:56 29:36 24:03 18:21 15:06 02:15 02:15 01:32 00:52	6-11 3-5 7-12 5-8 4-6 2-6 1-1 1-1 0-0 0-0 0-0 31-52	0-2 2-4 1-3 0-2 2-4 1-4 0-0 0-0 0-0 0-0 0-0 0-0	1-2 6-6 1-3 2-2 2-2 0-1 0-0 0-0 0-0 0-0 12-16	2 0 1 0 1 0 0 0 0 0 0 0 0 0 0 0 0 0 0 0	6 0 3 6 3 0 1 1 0 0 0 0 0	8 0 4 6 4 0 2 1 0 0 0 0	1 0 0 3 3 0 0 0 0 0 0 0	3 1 2 2 1 1 0 0 0 0 0	13 14 16 12 12 5 2 0 0 0 0 0 80	1 0 4 3 3 0 2 0 0 0 0 0 T6	1 0 1 3 1 4 0 1 0 0 1 0 0 1 0 0	1 0 2 2 1 1 0 0 0 0 0 0	0 0 1 0 0 0 0 0 0 0 0 0 5 Foul	0 0 0 0 0 0 0 0 0 0 0 0	16 10 13 23 24 2 6 -4 -4 -4 -2 -2	2 <sup>nd</sup> GM	3PT% FT% FG% 3PT% FT% FG% 3PT% FT%	2-2 13-21 1-5 10-14 31-52 6-19 12-16	1009 61.99 20.09 71.49 59.69 31.69 75.09
4 Ja'vor 14 Jalon 3 Dallar 3 Dallar 5 Deivo 13 Miles 0 Lance 1 Kyle 3 24 Rodn 10 Cyril 12 Frieds 43 Jerme 30 Colen 37 Colen 5 Protals	n Franklin i Moore n Coleman on Smith Kelly e Terry Sturdivant tey Howard Martynov s Pauls Bags ontae Hill man Boyd den Daniels	F G G G G Attackis	31:55 24:38 25:56 29:36 24:03 18:21 15:06 02:15 02:15 01:32 00:52 00:52	6-11 3-5 7-12 5-8 4-6 2-6 1-1 1-1 0-0 0-0 0-0 31-52	0-2 2-4 1-3 0-2 2-4 1-4 0-0 0-0 0-0 0-0 0-0 0-0	1-2 6-6 1-3 2-2 2-2 0-1 0-0 0-0 0-0 0-0 0-0 12-16	2 0 1 0 1 1 0 0 0 0 0 0 0 0 0 0 0 0 0 0	6 0 3 6 3 0 1 1 0 0 0 0 0	8 0 4 6 4 0 2 1 0 0 0 0	1 0 0 3 3 0 0 0 0 0 0 0 0 9	3 1 2 2 1 1 0 0 0 0 0	13 14 16 12 12 5 2 2 0 0 0 0 0 80	1 0 4 3 3 0 2 0 0 0 0 0 T6	1 0 1 3 1 4 0 1 0 0 1 0 0 1 0 0	1 0 2 2 1 1 0 0 0 0 0 0	0 0 1 0 0 0 0 0 0 0 0	0 0 0 0 0 0 0 0 0 0 0 0	16 10 13 23 24 2 6 -4 -4 -4 -2 -2	2 <sup>nd</sup>	3PT% FT% FG% 3PT% FT% FG% 3PT% FT%	2-2 13-21 1-5 10-14 31-52 6-19 12-16	1009 61.99 20.09 71.49 59.69 31.69 75.09
4 Ja'vor 14 Jalon 13 Dallar 5 Deivova 13 Miles 0 Lanct 14 Rodn 10 Cyril 11 Freds 43 Jerms 30 Colen 33 Brayd Team Totals	n Franklin i Moore n Coleman on Smith Kelly e Terry Sturdivant hey Howard Martynov s Pauls Bags ontae Hill man Boyd den Daniels	F G G G G Attackis	31:55 24:38 25:56 29:36 24:03 18:21 15:06 02:15 02:15 01:32 00:52 00:52	6-11 3-5 7-12 5-8 4-6 2-6 1-1 1-1 0-0 0-0 0-0 31-52	0-2 2-4 1-3 0-2 2-4 1-4 0-0 0-0 0-0 0-0 0-0 0-0	1-2 6-6 1-3 2-2 2-2 0-1 0-0 0-0 0-0 0-0 12-16 Point	2 0 1 0 1 0 0 0 0 0 0 0 0 0 0 0 0 0 0 0	6 0 3 6 3 0 1 1 0 0 0 0 0 0	8 0 4 6 4 0 2 1 0 0 0 0 0 0 2 9	1 0 0 3 3 0 0 0 0 0 0 0 0 0 0 0 1 7	3 1 2 2 1 1 0 0 0 0 0	13 14 16 12 5 2 2 0 0 0 0 0 80	1 0 4 3 3 0 2 0 0 0 0 0 T6	1 0 1 3 1 4 0 0 1 1 0 0 1 1 4 echn	1 0 2 2 1 1 0 0 0 0 0 0	0 0 1 0 0 0 0 0 0 0 0 0 0 0 0	0 0 0 0 0 0 0 0 0 0 0 0 0 0 0 0 0 0 0	16 10 13 23 24 2 6 -4 -4 -4 -2 -2	2 <sup>nd</sup>	3PT% FT% FG% 3PT% FT% FG% 3PT% FT%	2-2 13-21 1-5 10-14 31-52 6-19 12-16	1009 61.99 20.09 71.49 59.69 31.69 75.09
4 Ja'vor 14 Jalon 3 Dallar 3 Dallar 5 Deivo 13 Miles 0 Lance 1 Kyle 3 24 Rodn 10 Cyril 12 Frieds 43 Jerme 30 Colen 37 Colen 5 Protals	n Franklin i Moore n Coleman on Smith Kelly e Terry Sturdivant sy Howard Martynov s Pauls Bage ontae Hill man Boyd den Daniels	F G G G G Attackis	31:55 24:38 25:56 29:36 24:03 18:21 15:06 02:15 02:15 01:32 00:52 00:52	6-11 3-5 7-12 5-8 4-6 2-6 1-1 1-1 0-0 0-0 0-0 31-52	0-2 2-4 1-3 0-2 2-4 1-4 0-0 0-0 0-0 0-0 0-0 0-0 0-0 0-0	1-2 6-6 1-3 2-2 2-2 0-1 0-0 0-0 0-0 0-0 0-0 12-16	2 0 1 0 1 0 0 0 0 0 0 0 0 6 6 6	6 0 3 6 3 0 1 1 1 0 0 0 0 0 23	8 0 4 6 4 0 2 1 0 0 0 0 0 0 2 9	1 0 0 3 3 0 0 0 0 0 0 0 0 9	3 3 1 2 2 1 1 0 0 0 0 0	13 14 16 12 12 5 2 2 0 0 0 0 0 80	1 0 4 3 3 0 2 0 0 0 0 0 T6	1 0 1 3 1 4 0 0 1 1 0 0 0 1 4 echn	1 0 2 2 2 1 1 1 0 0 0 0 0 0 0 8 ical	0 0 1 0 0 0 0 0 0 0 0 0 0 0 0 1 0 0 0 0	0 0 0 0 0 0 0 0 0 0 0 0 0 0 0 0 0 0 0	16 10 13 23 24 2 6 -4 -4 -4 -2 -2	gM GM	3PT% FT% FG% 3PT% FT% FG% 3PT% FT%	2-2 13-21 1-5 10-14 31-52 6-19 12-16	1009 61.99 20.09 71.49 59.69 31.69 75.09

	-			EG	3D	FT	-		unde	_	-				_		neke	_		ing By P	
owa	- 81		Re	cord: 6-									Т	echr	nical	Fou	ls::N	IONE			
Tota	ıls			25-64	7-23	8-10	15	20	35	21	11	65	13	11	6	1	6	-16			
Tear	n						5	0	5			0		1							
23	Jordan Meka		03:02	0-1	0-0	0-0	0	0	0	1	0	0	0	0	0	0	0	1	Dead	Ball Reb	ounds: 1,
11	Tristan Maxwell		08:33	0-4	0-2	0-0	0	0	0	1	0	0	1	0	0	0	1	-2	FT%	8-10	80.09
1	Kyle Sturdivant		13:18	1-5	1-2	0-0	0	1	1	3	0	3	1	0	1	0	0	-4	3PT%	7-23	30.49
0	Lance Terry		18:05	1-6	0-4	0-0	0	2	2	1	0	2	2	0	0	0	1	-10	GM FG%	25-64	39.19
13	Miles Kelly	G	35:15	8-14	4-8	1-2	1	3	4	2	3	21	1	3	0	0	0	-12	FT%	8-10	809
5	Deivon Smith	G	33:05	5-13	0-1	0-0	3	5	8	3	0	10	4	2	1	0	3	-15	3PT%	4-12	33.39
3	Dallan Coleman	G	30:27	4-10	2-6	2-3	0	0	0	4	3	12	0	1	0	0	0	-16	2nd FG%	12-31	38.79
14	Jalon Moore	F	28:57	4-5	0-0	2-2	4	4	8	3	2	10	0	2	3	0	0	-8	FT%	0-0	09
4	Ja'von Franklin	F	29:18	2-6	0-0	3-3	2	5	7	3	3	7	4	2	1	1	1	-14	3PT%	3-11	27.39
NO.	Name		Min	M-A	M-A	M-A			тот		FD	TP	AS	то	ST	BS	BA	+/-	1 <sup>st</sup> FG%	13-33	39.49
				FG	3P	FT	Re	bou	ınds	Fo	uls					Blo	cks		Shoot	ing By P	eriod
Georg	gia Tech - 65		Re	cord: 4-3	3																
	· ·							2022	2-23 M	en's E	laske	tball					Offic	ials: Br	ian Dorsey, Chr	is Reaver I	Brooks W
W	24					11	/29/22		ver-Ha				wa Cit	,							
							G	eor	gia T	ect	ı at	low	а							Game Du	ration:
							Offici	al Ba	sketba	all Bo	x Sc	ore - F	inal							Game Ti	

													16	CIIII	licai	roui	5IV	OINE
lowa -	- 81		Re	cord: 6	-1													
				FG	3P	FT	Re	ebou	nds	Fo	uls	ΤP	AS	τ0	СТ	Blo	cks	+/-
NO.	Name		Min	M-A	M-A	M-A	OR	DR	TOT	PF	FD	IP	AS	10	51	BS	ВА	+/-
0	Filip Rebraca		29:51	4-8	0-0	5-10	5	2	7	3	7	13	2	5	2	1	1	19
22	Patrick McCa	ffery I	26:10	2-8	1-5	4-5	0	3	3	0	3	9	0	1	0	1	0	8
24	Kris Murray		38:34	11-18	4-8	5-8	8	12	20	1	5	31	4	2	0	2	0	15
1	Ahron Ulis	(	21:39	0-4	0-1	0-0	0	0	0	1	0	0	5	0	2	0	0	4
11	Tony Perkins		32:37	4-9	0-3	3-6	1	1	2	2	3	11	3	1	0	1	0	9
20	Payton Sandfe	ort	14:26	2-8	1-5	0-0	1	1	2	2	0	5	2	0	0	0	0	6
30	Connor McCa	iffery	30:39	3-4	3-4	1-2	4	6	10	2	3	10	3	0	1	0	0	13
5	Dasonte Bow	en	06:04	1-1	0-0	0-0	0	0	0	0	0	2	2	0	0	1	0	6
Tear	n						0	0	0			0		0				
Tota	ıls			27-60	9-26	18-31	19	25	44	11	21	81	21	9	5	6	1	16
													Τe	chn	ical	Foul	s::N	ONE
		GT	IOW	Α	D-i-A	s from		GT	- 10	WA								
Biaa	est lead	2 (1st 19:15)	17 (2nd	5:06)							P	erio				cori		
-		,	- 1	/	Turno	vers		13		6	· L		1	st	2nd	TO	T	
Best	Scoring Run	9(2 <sup>rid</sup> 18:19)	9(2111 10	0:17)	Paint			34	. 3	86	.	ОТ		00	26	ec.		

Shooti	ng By Pe	riod
1 <sup>st</sup> FG%	14-35	40.0%
3PT%	4-18	22.2%
FT%	8-16	50%
2 <sup>nd</sup> FG%	13-25	52.0%
3PT%	5-8	62.5%
FT%	10-15	66.7%
GM FG%	27-60	45.0%
3PT%	9-26	34.6%
FT%	18-31	58.1%
Dead	Ball Rebo	unds: 7, 0
l		

						recn	nicai	Fours:
GT	IOWA	Points from	GT	IOWA	h	_		
2 (1st 19:15)	17 (2 <sup>nd</sup> 5:06)	Turnovers	13	16	Period b	1st		TOT
9(2 <sup>nd</sup> 18:19)	9(2 <sup>nd</sup> 10:17)		34	36	-			
,	1	Second Chance	15	27	GT	29	36	65
	2	Fast Breaks	5	5	IOWA	40	44	04
00:30	36:29	Bench	5	17	IOWA	40	41	81
					•			

North	eastern - 63			ecord: 1																			
<b>W</b> OI UI	easem - 05		- 10	FG.	3P	FT	P۵	hou	nds	For	ıle					Bloc	·ke		1 6	Shoo	tina B	v Po	riod
NΩ	Name		Min	M-A	M-A	M-A		DR		PF		TP	AS	TO	ST		BA	+/-	Ш	st FG%		•	29.79
	Alexander Nwa	agha F	21:05	3-5	0-0	2-2	3	4	7	4	1	8	2	2	1	1	0	-7	H	3PT			11.89
	Coleman Stuc		16:32	1-7	0-3	0-1	0	1	1	1	2	2	1	1	0	0	1	-6	н	FT%	2-		66.79
3	Chase Cormie			1-4	1-4	0-0	1	1	2	3	0	3	3	1	0	0	0	-14	Ш	nd FG%	11-	25	44 09
10	Harold Woods	i G	16:26	0-4	0-2	0-0	0	2	2	3	1	0	1	1	1	0	2	-14	1 11	3PT		B	37.5
11	Jahmyl Telfort	_	26:47	5-11	0-2	1-2	2	1	3	1	2	11	4	2	0	0	0	-22		FT%	12-		63.2
		G	15:59	4-10	0-2	1-2	1	3	4	1	1	9	1	2	0	0	0	-14		SMFG%			35.5
23	Joe Pridgen		15:33	0-3				3	3	0		-	1			2	0		П	3PT°		5	20.0
4	Rashad King				0-1	1-2	0				1	1		1	0			-1	н	FT%	14-3		63.6
2	Glen McClintoo	ck	12:41	1-3	1-3	0-0	0	1	1	0	0	3	1	0	1	0	0	-5	١-	Dead	Ball R	ebou	ınds: 3
13	Jared Turner		24:12	3-6	3-5	1-1	0	5	5	2	3	10	0	0	0	0	0	-7					
	Collin Metcalf		11:27	1-1	0-0	0-0	2	0	2	2	0	2	0	1	1	2	0	-1					
1	Masai Troutma		11:59	1-3	0-2	8-12	0	0	0	0	6	10	0	0	0	0	0	0					
	To Randriasala	ama	04:12	2-5	0-2	0-0	0	0	0	0	0	4	0	0	0	1	1	1					
Tear	n						4	2	6			0		0									
Tota	ıls			22-62	5-25	14-22	13	23	36	17	17	63	14	11	4	6	4	-18					
													Te	chni	cal	Foul	s: N	ONE	=				
Seor	gia Tech - 81		R	ecord: 5	5-3																		
	,			FG	3P	FT	Re	bou	nds	Fo	uls					Blo	cks		1 Г	Shoo	ting B	v Pe	riod
NO.	Name		Min	M-A	M-A	M-A	OR	DR	TOT	PF	FD	TP	AS	то	ST	BS	ВА	+/-	11	st FG%	16-	34	47.19
														_		_							30.0
4	.la'von Franklin	F	22:48	3-6	0-0	1-2	2	3	5	1	1	7	3	2	3	1	1	15	11	3PT	6 3-1	U	
	Ja'von Franklin		22:48	3-6	0-0	1-2	2	3	5	1	1	7	3	2	3	1	1	15		3PT%	6 3-1 7-i		
14	Jalon Moore	F	38:11	3-10	0-3	10-10	4	5	9	3	6	16	2	0	0	3	2	22	П,		7-	В	87.5
		F							-				0					22 18	П,	FT%	7-	B 29	87.5° 41.4°
14	Jalon Moore	F " Coleman G	38:11 23:11 19:25	3-10	0-3 0-3 0-1	10-10 0-0 0-1	4	5 2 4	9	3 2 1	6	16 6 6	0 3	0 1 0	0	3 0	2	22 18 5	1	FT%	7-1 12-1 6 2-1	8 29 6	87.5° 41.4° 33.3°
14	Jalon Moore Dallan "Deebo	F " Coleman G	38:11 23:11 19:25	3-10 3-7	0-3 0-3	10-10 0-0	4 0	5	9	3	6	16 6	0	0	0	3	2	22 18	1	FT% and FG% 3PT% FT% GMFG%	7-1 12-1 6 2-1 13-1 28-1	8 29 6 18	87.59 41.49 33.39 72.29
14 3 5	Jalon Moore Dallan "Deebo Deivon Smith	F " Coleman G G	38:11 23:11 19:25	3-10 3-7 3-5	0-3 0-3 0-1	10-10 0-0 0-1	4 0 0	5 2 4	9 2 4	3 2 1	6 0 2	16 6 6	0 3	0 1 0	0 0 1	3 0	1 0	22 18 5	1	FT% 3PT% FT% GMFG% 3PT%	7-1 12-1 6 2-1 13-1 28-1 6 5-1	8 29 6 18 63 6	87.5° 41.4° 33.3° 72.2° 44.4° 31.3°
14 3 5 13	Jalon Moore Dallan "Deebo Deivon Smith Miles Kelly	F Coleman G G G	38:11 23:11 19:25 30:05	3-10 3-7 3-5 5-9	0-3 0-3 0-1 4-5	10-10 0-0 0-1 2-2	4 0 0 1	5 2 4 3	9 2 4 4	3 2 1 2	6 0 2 1	16 6 6 16	2 0 3 0	0 1 0 2	0 0 1 0	3 0 0 0	2 1 0 0	18 5 19	1	FT% 3PT% FT% GMFG% 3PT%	7-1 12-1 6 2-1 13- 28-1 6 5-1 20-1	8 29 6 18 63 6 26	87.5° 41.4° 33.3° 72.2° 44.4° 31.3° 76.9°
14 3 5 13 0 1	Jalon Moore Dallan "Deebo Deivon Smith Miles Kelly Lance Terry	F "Coleman G G G	38:11 23:11 19:25 30:05 19:52	3-10 3-7 3-5 5-9 5-6	0-3 0-3 0-1 4-5 0-1	10-10 0-0 0-1 2-2 1-1	4 0 0 1 1	5 2 4 3 4	9 2 4 4 5	3 2 1 2	6 0 2 1 2	16 6 6 16 11	2 0 3 0	0 1 0 2 1	0 0 1 0	3 0 0 0	2 1 0 0	18 5 19	1	FT% 3PT% FT% GMFG% 3PT%	7-1 12-1 6 2-1 13- 28-1 6 5-1 20-1	8 29 6 18 63 6 26	87.5° 41.4° 33.3° 72.2° 44.4° 31.3° 76.9°
14 3 5 13 0 1	Jalon Moore Dallan "Deebo Deivon Smith Miles Kelly Lance Terry Kyle Sturdivan	F "Coleman G G G	38:11 23:11 19:25 30:05 19:52 14:20	3-10 3-7 3-5 5-9 5-6 2-9	0-3 0-3 0-1 4-5 0-1 1-3	10-10 0-0 0-1 2-2 1-1 2-4	4 0 0 1 1 0	5 2 4 3 4 0	9 2 4 4 5 0	3 2 1 2 1 2	6 0 2 1 2 2	16 6 6 16 11 7	2 0 3 0 0 2	0 1 0 2 1 1	0 0 1 0 1 0	3 0 0 0 0 0 0	2 1 0 0 0	18 5 19 10 9	1	FT% 3PT% FT% GMFG% 3PT%	7-1 12-1 6 2-1 13- 28-1 6 5-1 20-1	8 29 6 18 63 6 26	87.55 41.45 33.35 72.25 44.45 31.35 76.95
14 3 5 13 0 1 11 23	Jalon Moore Dallan "Deebo Deivon Smith Miles Kelly Lance Terry Kyle Sturdivan Tristan Maxwe	F " Coleman G G G	38:11 23:11 19:25 30:05 19:52 14:20 09:29	3-10 3-7 3-5 5-9 5-6 2-9 0-1	0-3 0-3 0-1 4-5 0-1 1-3 0-0	10-10 0-0 0-1 2-2 1-1 2-4 0-0	4 0 0 1 1 0 0	5 2 4 3 4 0 1	9 2 4 4 5 0	3 2 1 2 1 2 0	6 0 2 1 2 2 0	16 6 16 11 7 0	2 0 3 0 0 2 0	0 1 0 2 1 1 0	0 0 1 0 1 0 0	3 0 0 0 0 0 0 0 0	2 1 0 0 0 0	18 5 19 10 9 -3	1	FT% 3PT% FT% GMFG% 3PT%	7-1 12-1 6 2-1 13- 28-1 6 5-1 20-1	8 29 6 18 63 6 26	87.55 41.45 33.35 72.25 44.45 31.35 76.95
14 3 5 13 0 1 11 23	Jalon Moore Dallan "Deebo Deivon Smith Miles Kelly Lance Terry Kyle Sturdivan Tristan Maxwe Jordan Meka	F " Coleman G G G	38:11 23:11 19:25 30:05 19:52 14:20 09:29 05:06	3-10 3-7 3-5 5-9 5-6 2-9 0-1 0-2	0-3 0-3 0-1 4-5 0-1 1-3 0-0 0-0	10-10 0-0 0-1 2-2 1-1 2-4 0-0 0-0	4 0 0 1 1 0 0 2	5 2 4 3 4 0 1	9 2 4 4 5 0 1 3	3 2 1 2 1 2 0 0	6 0 2 1 2 2 0 0	16 6 16 11 7 0	2 0 3 0 0 2 0 0	0 1 0 2 1 1 0 0	0 0 1 0 1 0 0	3 0 0 0 0 0 0 0 0	2 1 0 0 0 0 0	18 5 19 10 9 -3 -1	1	FT% 3PT% FT% GMFG% 3PT%	7-1 12-1 6 2-1 13- 28-1 6 5-1 20-1	8 29 6 18 63 6 26	87.55 41.45 33.35 72.25 44.45 31.35 76.95
14 3 5 13 0 1 11 23 24	Jalon Moore Dallan "Deebo Deivon Smith Miles Kelly Lance Terry Kyle Sturdivan Tristan Maxwe Jordan Meka Rodney Howai	F Coleman G G G G	38:11 23:11 19:25 30:05 19:52 14:20 09:29 05:06 12:06	3-10 3-7 3-5 5-9 5-6 2-9 0-1 0-2 4-7	0-3 0-3 0-1 4-5 0-1 1-3 0-0 0-0	10-10 0-0 0-1 2-2 1-1 2-4 0-0 0-0 4-4	4 0 0 1 1 0 0 2 4	5 2 4 3 4 0 1 1 3	9 2 4 4 5 0 1 3 7	3 2 1 2 1 2 0 0	6 0 2 1 2 2 0 0 2	16 6 16 11 7 0 0	2 0 3 0 0 2 0 0 1	0 1 0 2 1 1 0 0	0 0 1 0 1 0 0 0	3 0 0 0 0 0 0 0 0 0 0	2 1 0 0 0 0 0 1 1	18 5 19 10 9 -3 -1 4	1	FT% 3PT% FT% GMFG% 3PT%	7-1 12-1 6 2-1 13- 28-1 6 5-1 20-1	8 29 6 18 63 6 26	87.55 41.45 33.35 72.25 44.45 31.35 76.95
14 3 5 13 0 1 11 23 24 10	Jalon Moore Dallan "Deebo Deivon Smith Miles Kelly Lance Terry Kyle Sturdivan Tristan Maxwe Jordan Meka Rodney Howai Cyril Martynov Coleman Boyc	F Coleman G G G G	38:11 23:11 19:25 30:05 19:52 14:20 09:29 05:06 12:06 01:33	3-10 3-7 3-5 5-9 5-6 2-9 0-1 0-2 4-7 0-1	0-3 0-3 0-1 4-5 0-1 1-3 0-0 0-0 0-0	10-10 0-0 0-1 2-2 1-1 2-4 0-0 0-0 4-4 0-0	4 0 0 1 1 0 0 2 4 1	5 2 4 3 4 0 1 1 3 1	9 2 4 4 5 0 1 3 7 2	3 2 1 2 1 2 0 0 2 0	6 0 2 1 2 2 0 0 2 0	16 6 16 11 7 0 0 12 0	2 0 3 0 0 2 0 0 1	0 1 0 2 1 1 0 0 1	0 0 1 0 1 0 0 0 0	3 0 0 0 0 0 0 0 0 0 0 0 0	2 1 0 0 0 0 0 1 1 0	22 18 5 19 10 9 -3 -1 4 -2	1	FT% 3PT% FT% GMFG% 3PT%	7-1 12-1 6 2-1 13- 28-1 6 5-1 20-1	8 29 6 18 63 6 26	87.55 41.45 33.35 72.25 44.45 31.35 76.95
14 3 5 13 0 1 11 23 24 10 30 33	Jalon Moore Dallan "Deebo Deivon Smith Miles Kelly Lance Terry Kyle Sturdivan Tristan Maxwe Jordan Meka Rodney Howar Cyril Martynov	F Coleman G G G G	38:11 23:11 19:25 30:05 19:52 14:20 09:29 05:06 12:06 01:33 01:18	3-10 3-7 3-5 5-9 5-6 2-9 0-1 0-2 4-7 0-1 0-0	0-3 0-3 0-1 4-5 0-1 1-3 0-0 0-0 0-0 0-0 0-0	10-10 0-0 0-1 2-2 1-1 2-4 0-0 0-0 4-4 0-0 0-0	4 0 0 1 1 0 0 2 4 1 0	5 2 4 3 4 0 1 1 3 1	9 2 4 4 5 0 1 3 7 2	3 2 1 2 1 2 0 0 2 0 0	6 0 2 1 2 2 0 0 2 0 0	16 6 16 11 7 0 12 0	2 0 3 0 0 2 0 0 1 0	0 1 0 2 1 1 0 0 1 0	0 0 1 0 1 0 0 0 0 0	3 0 0 0 0 0 0 0 0 0 0 0 0 0	2 1 0 0 0 0 0 1 1 1 0	22 18 5 19 10 9 -3 -1 4 -2 -2	1	FT% 3PT% FT% GMFG% 3PT%	7-1 12-1 6 2-1 13- 28-1 6 5-1 20-1	8 29 6 18 63 6 26	87.55 41.45 33.35 72.25 44.45 31.35 76.95
14 3 5 13 0 1 11 23 24 10 30 33 43	Jalon Moore Dallan "Deebo Deivon Smith Miles Kelly Lance Terry Kyle Sturdivan Tristan Maxwe Jordan Meka Rodney Howai Cyril Martynov Brayden Danie Jermontae Hill	F Coleman G G G G	38:11 23:11 19:25 30:05 19:52 14:20 09:29 05:06 12:06 01:33 01:18 01:18	3-10 3-7 3-5 5-9 5-6 2-9 0-1 0-2 4-7 0-1 0-0 0-0	0-3 0-3 0-1 4-5 0-1 1-3 0-0 0-0 0-0 0-0 0-0	10-10 0-0 0-1 2-2 1-1 2-4 0-0 0-0 4-4 0-0 0-0 0-2	4 0 0 1 1 0 0 2 4 1 0 0	5 2 4 3 4 0 1 1 1 3 1 0 1 0	9 2 4 4 5 0 1 3 7 2 0 1	3 2 1 2 1 2 0 0 2 0 0 1	6 0 2 1 2 2 0 0 2 0 0 1	16 6 16 11 7 0 0 12 0 0	2 0 3 0 0 2 0 0 1 0 0 0	0 1 0 2 1 1 0 0 1 0 0	0 0 1 0 1 0 0 0 0 0	3 0 0 0 0 0 0 0 0 0 0 0 0	2 1 0 0 0 0 0 1 1 1 0 0	22 18 5 19 10 9 -3 -1 4 -2 -2 -2	1	FT% 3PT% FT% GMFG% 3PT%	7-1 12-1 6 2-1 13- 28-1 6 5-1 20-1	8 29 6 18 63 6 26	87.59 41.49 33.39 72.29 44.49 31.39 76.99
14 3 5 13 0 1 11 23 24 10 30 33 43	Jalon Moore Dallan "Deebo Deivon Smith Miles Kelly Lance Terry Kyle Sturdivan Tristan Maxwe Jordan Meka Rodney Howan Cyril Martynov Coleman Boyc Brayden Danie Jermontae Hill n	F Coleman G G G G	38:11 23:11 19:25 30:05 19:52 14:20 09:29 05:06 12:06 01:33 01:18 01:18	3-10 3-7 3-5 5-9 5-6 2-9 0-1 0-2 4-7 0-1 0-0 0-0	0-3 0-3 0-1 4-5 0-1 1-3 0-0 0-0 0-0 0-0 0-0 0-0	10-10 0-0 0-1 2-2 1-1 2-4 0-0 0-0 4-4 0-0 0-0 0-2 0-0	4 0 0 1 1 0 0 2 4 1 0 0 0 0	5 2 4 3 4 0 1 1 1 3 1 0 1 0 1 0 3	9 2 4 4 5 0 1 3 7 2 0 1 0 1 0 1	3 2 1 2 1 2 0 0 2 0 0 1 2	6 0 2 1 2 2 0 0 2 0 0 1 0	16 6 16 11 7 0 0 12 0 0 0	2 0 3 0 0 2 0 0 1 0 0 0 0	0 1 0 2 1 1 0 0 1 0 0 0 1	0 0 1 0 1 0 0 0 0 0 0	3 0 0 0 0 0 0 0 0 0 0	2 1 0 0 0 0 0 1 1 0 0 0 0	22 18 5 19 10 9 -3 -1 4 -2 -2 -2 -2		FT% 3PT% FT% GMFG% 3PT%	7-1 12-1 6 2-1 13- 28-1 6 5-1 20-1	8 29 6 18 63 6 26	87.59 41.49 33.39 72.29 44.49 31.39 76.99 ands: 3,
14 3 5 13 0 1 11 23 24 10 30 33 43	Jalon Moore Dallan "Deebo Deivon Smith Miles Kelly Lance Terry Kyle Sturdivan Tristan Maxwe Jordan Meka Rodney Howan Cyril Martynov Coleman Boyc Brayden Danie Jermontae Hill n	F Coleman G G G G	38:11 23:11 19:25 30:05 19:52 14:20 09:29 05:06 12:06 01:33 01:18 01:18	3-10 3-7 3-5 5-9 5-6 2-9 0-1 0-2 4-7 0-1 0-0 0-0	0-3 0-3 0-1 4-5 0-1 1-3 0-0 0-0 0-0 0-0 0-0	10-10 0-0 0-1 2-2 1-1 2-4 0-0 0-0 4-4 0-0 0-0 0-2 0-0	4 0 0 1 1 0 0 2 4 1 0 0 0	5 2 4 3 4 0 1 1 1 3 1 0 1 0	9 2 4 4 5 0 1 3 7 2 0 1 0	3 2 1 2 1 2 0 0 2 0 0 1 2	6 0 2 1 2 2 0 0 2 0 0 1	16 6 16 11 7 0 0 12 0 0 0	2 0 3 0 0 2 0 0 1 0 0 0 0	0 1 0 2 1 1 0 0 1 0 0 1 0 0 1 0 0 1 0 0 0 0	0 0 1 0 1 0 0 0 0 0 0 0	3 0 0 0 0 0 0 0 0 0 0 0 0 0	2 1 0 0 0 0 0 1 1 1 0 0 0 0	22 18 5 19 10 9 -3 -1 4 -2 -2 -2 -2		FT% 3PT% FT% GMFG% 3PT%	7-1 12-1 6 2-1 13- 28-1 6 5-1 20-1	8 29 6 18 63 6 26	87.59 41.49 33.39 72.29 44.49 31.39 76.99
14 3 5 13 0 1 11 23 24 10 30 33 43	Jalon Moore Dallan "Deebo Deivon Smith Miles Kelly Lance Terry Kyle Sturdivan Tristan Maxwe Jordan Meka Rodney Howan Cyril Martynov Coleman Boyc Brayden Danie Jermontae Hill n	F" Coleman G G G G	38:11 23:11 19:25 30:05 19:52 14:20 09:29 05:06 12:06 01:33 01:18 01:18	3-10 3-7 3-5 5-9 5-6 2-9 0-1 0-2 4-7 0-1 0-0 0-0 0-0	0-3 0-3 0-1 4-5 0-1 1-3 0-0 0-0 0-0 0-0 0-0 0-0	10-10 0-0 0-1 2-2 1-1 2-4 0-0 0-0 4-4 0-0 0-0 0-2 0-0	4 0 0 1 1 0 0 2 4 1 0 0 0 0	5 2 4 3 4 0 1 1 1 3 1 0 1 0 1 0 3	9 2 4 4 5 0 1 3 7 2 0 1 0 1 0 1	3 2 1 2 1 2 0 0 2 0 0 1 2	6 0 2 1 2 2 0 0 2 0 0 1 0	16 6 16 11 7 0 0 12 0 0 0	2 0 3 0 0 2 0 0 1 0 0 0 0	0 1 0 2 1 1 0 0 1 0 0 1 0 0 1 0 0 1 0 0 0 0	0 0 1 0 1 0 0 0 0 0 0 0	3 0 0 0 0 0 0 0 0 0 0	2 1 0 0 0 0 0 1 1 1 0 0 0 0	22 18 5 19 10 9 -3 -1 4 -2 -2 -2 -2		FT% 3PT% FT% GMFG% 3PT%	7-1 12-1 6 2-1 13- 28-1 6 5-1 20-1	8 29 6 18 63 6 26	87.59 41.49 33.39 72.29 44.49 31.39 76.99
14 3 5 13 0 1 11 23 24 10 30 33 43 Tear	Jalon Moore Dallan "Deebo Deivon Smith Miles Kelly Lance Terry Kyle Sturdivan Tristan Maxwe Jordan Meka Rodney Howan Coleman Boyc Brayden Danie Jermontae Hill n	F" Coleman G G G G H H H H H H H H H H H H H H H	38:11 19:25 30:05 19:52 14:20 09:29 05:06 12:06 01:33 01:18 01:18	3-10 3-7 3-5 5-9 5-6 2-9 0-1 0-2 4-7 0-1 0-0 0-0 28-63	0-3 0-3 0-1 4-5 0-1 1-3 0-0 0-0 0-0 0-0 0-0 0-0 0-0	10-10 0-0 0-1 2-2 1-1 2-4 0-0 0-0 4-4 0-0 0-0 0-2 0-0	4 0 0 1 1 0 0 2 4 1 0 0 0 0 1 1 1 0 0 0 1 1 1 0 0 0 0 0	5 2 4 3 4 0 1 1 1 3 1 0 1 0 3 3 3 3 1	9 2 4 4 5 0 1 3 7 2 0 1 0 1 0 1	3 2 1 2 1 2 0 0 2 0 0 1 2	6 0 2 1 2 2 0 0 2 0 0 1 0	16 6 16 11 7 0 0 12 0 0 0	2 0 3 0 0 2 0 0 0 0 0 0 0 0 0 T	0 1 0 2 1 1 0 0 1 0 0 1 0 0 0 1 0 0 0 0	0 0 1 0 1 0 0 0 0 0 0 0	3 0 0 0 0 0 0 0 0 0 0 0 0 0 0 0	2 1 0 0 0 0 0 1 1 0 0 0 0 0	22 18 5 19 10 9 -3 -1 4 -2 -2 -2 -2 -2		FT% and FG% 3PT* FT% SGM FG% 3PT* FT% Deac	7-1 12-1 6 2-1 13- 28-1 6 5-1 20-1	8 29 6 18 63 6 26	87.59 41.49 33.39 72.29 44.49 31.39 76.99
14 3 5 13 0 1 11 23 24 10 30 33 43 Tear	Jalon Moore Dallan "Deebo Deivon Smith Miles Kelly Lance Terry Kyle Sturdivan Tristan Maxwe Jordan Meka Rodney Howar Coleman Boyc Brayden Danie Jermontae Hill n	F" Coleman G G G G	38:11 19:25 30:05 19:52 14:20 09:29 05:06 12:06 01:33 01:18 01:18	3-10 3-7 3-5 5-9 5-6 2-9 0-1 0-2 4-7 0-1 0-0 0-0 28-63	0-3 0-3 0-1 4-5 0-1 1-3 0-0 0-0 0-0 0-0 0-0 0-0 0-0	10-10 0-0 0-1 2-2 1-1 2-4 0-0 0-0 4-4 0-0 0-2 0-0	4 0 0 1 1 0 0 2 4 1 0 0 0 0 1 1 1 0 0 0 1 1 1 0 0 0 0 0	5 2 4 3 4 0 1 1 1 3 1 0 1 0 3 3 3 3 1	9 2 4 4 5 0 1 3 7 2 0 1 0 1 0 1 0 1 0 4 6	3 2 1 2 1 2 0 0 2 0 0 1 2	6 0 2 1 2 2 0 0 2 0 1 0 1 7	16 6 6 16 11 7 0 0 12 0 0 0 0 81	2 0 3 0 0 2 0 0 0 0 0 0 0 0 0 T	0 1 0 2 1 1 0 0 1 0 0 1 0 0 0 1 0 0 0 0	0 0 1 0 1 0 0 0 0 0 0 0	3 0 0 0 0 0 0 0 0 0 0 0 0 0 0 0 0 0 0 0	2 1 0 0 0 0 0 1 1 0 0 0 0 0 0 0 0 0 0 0	22 18 5 19 10 9 -3 -1 4 -2 -2 -2 -2 -2 -2	orin	FT% and FG% 3PT* FT% GMFG% 3PT* FT% Deac	7-1 12-1 6 2-1 13- 28-1 6 5-1 20-1	8 29 6 18 63 6 26	87.55 41.45 33.35 72.25 44.45 31.35 76.95
14 3 5 13 0 1 11 23 24 10 30 33 43 Tear Tota	Jalon Moore Dallan "Deebo Deivon Smith Miles Kelly Lance Terry Kyle Sturdivan Tristan Maxwe Jordan Meka Rodney Howar Coleman Boyc Brayden Danie Jermontae Hill n	F" Coleman G G G G G t III	38:11 23:11 19:25 30:05 19:52 14:20 09:29 05:06 12:06 01:33 01:18 01:18	3-10 3-7 3-5 5-9 5-6 2-9 0-1 0-2 4-7 0-1 0-0 0-0 28-63	0-3 0-3 0-1 4-5 0-1 1-3 0-0 0-0 0-0 0-0 0-0 0-0 0-0 0-0	10-10 0-0 0-1 2-2 1-1 2-4 0-0 0-0 4-4 0-0 0-2 0-0	4 0 0 1 1 0 0 2 4 1 0 0 0 0 1 1 1 0 0 0 1 1 1 0 0 0 0 0	5 2 4 3 4 0 1 1 1 3 1 0 1 0 3 3 3 3 1	9 2 4 4 5 0 1 3 7 2 0 1 0 3 46	3 2 1 2 1 2 0 0 2 0 0 1 2	6 0 2 1 2 2 0 0 2 0 1 0 1 7	16 6 6 11 7 0 0 12 0 0 0 0 81	2 0 3 0 0 2 0 0 0 0 0 0 0 0 0 T	0 1 0 2 1 1 0 0 1 0 0 1 0 0 0 1 0 0 0 0	0 0 1 0 0 0 0 0 0 0 0 0 0	3 0 0 0 0 0 0 0 0 0 0 0 0 0 0 0	2 1 0 0 0 0 0 1 1 0 0 0 0 0 0 0 0 0 0 0	22 18 5 19 10 9 -3 -1 4 -2 -2 -2 -2 -2 -2		FT% and FG% 3PT* FT% GMFG% 3PT* FT% Deac	7-1 12-1 6 2-1 13- 28-1 6 5-1 20-1	8 29 6 18 63 6 26	87.55 41.45 33.35 72.25 44.45 31.35 76.95
14 3 5 13 0 1 11 23 24 10 30 33 43 Tear Tota	Jalon Moore Dallan Toebob Dallan Toebob Dallan Toebob Dallan Toebob Dallan Toebob Dallan Toebob Jarah Meka Rodney Howan Cyril Martynov Coleman Boyc Brayden Danie Jermontae Hill Jermontae Hill Is Jest lead Scoring Run	F" Coleman G G G G H H H H H H H H H H H H H H H	38:11 23:11 19:25 30:05 30:05 14:20 09:29 05:06 12:06 01:33 01:18 01:18 Gaz 02:02 9 (1:19 05:06 01:06 01:06 01:06 01:06 01:06 01:06 01:07 01:07 01:07 01:08	3-10 3-7 3-5 5-9 5-6 2-9 0-1 0-2 4-7 0-1 0-0 0-0 28-63	0-3 0-3 0-1 4-5 0-1 1-3 0-0 0-0 0-0 0-0 0-0 0-0 0-0 0	10-10 0-0 0-1 2-2 1-1 2-4 0-0 0-0 4-4 0-0 0-2 0-0	4 0 0 1 1 0 0 2 4 1 0 0 0 0 1 1 5 7	5 2 4 3 4 0 1 1 1 3 1 0 1 0 3 3 3 3 1	9 2 4 4 5 0 1 3 7 2 0 1 0 3 46	3 2 1 2 1 2 0 0 2 0 0 1 2 1 7	6 0 2 1 2 2 0 0 2 0 0 1 0 17 17 1 4	16 6 6 11 7 0 0 12 0 0 0 0 81	2 0 3 0 0 2 0 0 0 0 0 0 0 0 0 T	0 1 0 2 1 1 0 0 1 0 0 1 0 0 0 1 0 0 0 0	0 0 1 0 0 0 0 0 0 0 0 0 0	3 0 0 0 0 0 0 0 0 0 0 0 0 0 0 0 0 0 0 0	2 1 0 0 0 0 0 1 1 0 0 0 0 0 0 0 0 0 0 0	22 18 5 19 10 9 -3 -1 4 -2 -2 -2 -2 -2 -2	orin	FT% and FG% 3PT* FT% GMFG% 3PT* FT% Deac	7-1 12-1 6 2-1 13- 28-1 6 5-1 20-1	8 29 6 18 63 6 26	87.55 41.45 33.35 72.25 44.45 31.35 76.95
14 3 5 13 0 1 11 23 24 10 30 33 43 Tear Tota	Jalon Moore Dallan "Deebo Dallan "Deebo Dallan "Deebo Deivon Smith Mies Kelly Lance Terry Kyle Sturdivan Tristan Maxwe Jordan Meka Rodney Howa Coleman Boyc Cryil Martynov Coleman Boyc Brayden Danie Jermontae Hill n Is Jest lead	F" Coleman G G G G G t III	38:11 23:11 19:25 30:05 19:52 14:20 09:29 05:06 12:06 01:33 01:18 01:18	3-10 3-7 3-5 5-9 5-6 2-9 0-1 0-2 4-7 0-1 0-0 0-0 28-63	0-3 0-3 0-1 4-5 0-1 1-3 0-0 0-0 0-0 0-0 0-0 5-16	10-10 0-0 0-1 2-2 1-1 2-4 0-0 0-0 4-4 0-0 0-2 0-0 20-26	4 0 0 1 1 0 0 2 4 1 0 0 0 0 1 5 1 1 0 0 0 0 0 0 0 0 0 0 0	5 2 4 3 4 0 1 1 1 3 1 0 1 0 3 3 3 3 1	9 2 4 4 5 0 1 3 7 2 0 1 0 3 46	3 2 1 2 1 2 0 0 2 0 0 1 2 1 7 2 4	6 0 2 1 2 2 0 0 0 1 1 7 1 4 2 2	16 6 6 11 7 0 0 12 0 0 0 0 81	2 0 3 0 0 0 0 0 0 0 0 0 T	0 1 0 2 1 1 0 0 1 0 0 1 0 0 0 1 0 0 0 0	0 0 1 0 0 0 0 0 0 0 0 0 call	3 0 0 0 0 0 0 0 0 0 0 0 0 0 0 0 0 0 0 0	2 1 0 0 0 0 0 1 1 1 0 0 0 0 0 0 0 0 0 0	22 18 5 19 10 9 -3 -1 4 -2 -2 -2 -2 -2 -2 -7	orin TO	FT% and FG% 3PT* FT% GMFG% 3PT* FT% Deac	7-1 12-1 6 2-1 13- 28-1 6 5-1 20-1	8 29 6 18 63 6 26	87.55 41.45 33.35 72.25 44.45 31.35 76.95

Official Basketball Box Score - Final Northeastern at Georgia Tech 12/02/22 McCarrish Pavilion, Atlanta 2022-23 Man's Basketball

Officials: Jeff Clark, Brent Hampton, Jeremy Mo

# **2022-23 BOX SCORES**

Georgia at Georgia Tech 12/06/22 McCarrish Pavilion, Atlanta 2022-23 Men's Basketball FG 3P FT Rebounds Fouls TP AS TO ST Blocks BA OR DR TOT PF FD TP NO. Name 16-29 3-6 4-5 1st Fo% 16-29 55.2% 3PT% 3-6 50.0% FT% 4-5 80% 2nd Fo% 15-29 51.7% 3PT% 5-11 45.5% GMFO% 31-58 53.4% 3PT% 6-13 46.2% FT% 9-16 56.3% Dead Ball Rebounds: 7,0 12 Matthew-Alexander Moncrieffe 5-6 1-4 2 2 0-0 - 26:51 1 5 6 0 0 2 2 111 1 1 0 0 0 0 1 1 7 0 1 0 1 0 1 0 2 15 1 0 0 0 0 1 3 1 16 7 5 1 0 1 0 2 15 1 0 0 0 0 1 2 3 2 1 2 1 2 0 0 2 0 1 7 4 0 1 1 1 0 3 1 9 0 1 0 0 0 2 0 8 0 0 0 1 0 23 Braelen Bridges 23 Braelen Bridges
0 Terry Roberts
3 Kario Oquendo
11 Justin Hill
13 Mardrez McBride
15 Jailyn Ingram
1 Jabri Abdur-Rahim
5 Frank Anselem 3 0 3 0 0 0 0 3 1-58 6-13 9-16 9 22 31 16 11 77 15 11 2 3 5 -2

											16	CHILI	ICai	roui	S: 140	DINE			
gia Tech - 79	R	ecord:	6-3																
		FG	3P	FT	Re	bou	nds	Fo	uls	ΤD	40	то	ет	Blo	cks	.,	Shootii	ng By P	eriod
. Name	Min	M-A	M-A	M-A	OR	DR	TOT	PF	FD	11	AS	10	31	BS	BA	<del>-</del> /-	1st FG%	15-37	40.5%
Ja'von Franklin F	27:11	4-6	0-0	5-6	4	5	9	2	5	13	1	1	2	2	0	-1	3PT%	2-13	15.4%
Jalon Moore F	32:30	5-11	0-1	2-4	1	1	2	1	4	12	0	1	1	1	0	4	FT%	2-3	66.7%
Dallan "Deebo" Coleman	35:06	3.8	1-4	0-2	1	1	2	2	1	7	2	1	2	n	n	2	2 <sup>nd</sup> FG%	15-26	57.7%
	,				٠.		_	0		′	_		-	Ü	٠	_	3PT%	3-6	50.0%
Deivon Smith G	28:26	4-10	1-3	1-1	2	3	5	1	3	10	6	3	1	1	1	5	FT%	12-16	75%
Miles Kelly G	37:34	5-13	3-7	4-4	1	4	5	2	2	17	2	0	1	0	1	5	GM FG%	30-63	47.6%
Lance Terry	20:25	3-6	0-2	2-2	0	0	0	0	1	8	1	0	0	1	0	0	3PT%	5-19	26.3%
Kyle Sturdivant	07:14	2-5	0-2	0-0	0	1	1	0	0	4	1	0	0	0	1	-5	FT%	14-19	73.7%
Rodney Howard	11:35	4-4	0-0	0-0	0	1	1	2	0	8	0	0	0	0	0	0	Dead E	Ball Rebo	unds: 5,
m					2	2	4			0		1							
als		30-63	5-19	14-19	11	18	29	11	16	79	14	7	7	5	3	2			
											Te	chn	ical	Foul	s: No	ONE			
	Jalon Moore F Dallan "Deebo" Coleman Deivon Smith Miles Kelly G	Name   Min   Ja'von Franklin   F   27:11   Jalon Moore   F   32:30   Dallan "Deebo" Coleman   G   50:60   Deivon Smith   G   28:26   Mies Kelly   G   37:34   Lance Terry   20:25   Kyle Sturdivant   07:14   Rodiney Howard   11:35 m	Name	Name   Min   M-A   M-A     Ja'von Franklin   F   Z7:11   4-6   0.0     Jalon Moore   F   32:30   5:11   0:1     Dallan 'Deebo' Coleman   35:06   3-8   1:4     Deivon Smith   G   28:26   4:10   1:3     Mies Kelly   G   37:34   5:13   3-7     Lance Terry   20:25   3-6   0:2     Kyle Sturdivant   07:14   2:5   0:2     Rodney Howard   11:35   4-4   0:0	Name	Name   Min   Ma   M-A   M-A	Name   Min	Name   Min   Ma   M-A   M-A	Name	Name   Min   Min   Max   Max	Name	Name	gla Tech - 79	Name	Name	Name   Min   Mi	Name   Min   FG   P   FT   Rebounds   Fouls   Foul   Fr   Fr   Fr   Fr   Fr   Fr   Fr   F	Name	Name   Min   Min

	UGA	GaTech	
Biggest lead	5 (1 st 0:37)	8 (1 st 9:30)	
Best Scoring Run	7 (1 st 8:24)	9 (2 <sup>nd</sup> 18:07)	
Lead Changes		18	
Times Tied		11	
Time with Lead	14:17	17:07	

nts from	UGA	GaTech	Period by	Peri	od Sc	orin
novers	5	8		1st	2nd	TOT
nt	48	44				
cond Chance	13	13	UGA	39	38	77
t Breaks	9	12	GaTech	24	4E	79
nch	26	20	Garecn	34	45	79

Official Basketball Box Score - Final	Game Time: 2:00 PM
Alabama St. at Georgia Tech 12/17/22 McCarrish Pavilion, Atlanta 2022-23 Men's Baskethall	Game Duration: 1:55 Attendance: 3,798
ZUZZ*ZJ Wel 16 Dashetuali	Officials: Jamie Luckie, Jeff Pon, J.W. Lucas

Alab	ıma St 60		R	ecord:	1-9																
				FG	3P	FT	Re	bou	ınds	Fo	uls		40	τ0	от.	Blo	cks	+/-	Shootin	ng By P	eriod
NO.	Name		Min	M-A	M-A	M-A	OR	DR	TOT	PF	FD	IP	AS	10	51	BS	BA	+/-	1st FG%	8-33	24.2
4	Duane Posey	F	14:53	1-9	0-0	2-2	1	1	2	4	1	4	0	0	0	1	3	-25	3PT%	1-9	11.1
30	Eric Coleman	F	23:13	2-6	0-3	2-4	0	1	1	4	3	6	1	2	0	0	0	-26	FT%	3-6	50
1	Amarr Knox	G	23:43	2-6	1-3	0-0	0	2	2	0	0	5	3	1	0	1	1	-19	2 <sup>nd</sup> FG%	15-33	45.5
20	Antonio "TJ" Madlock	G	35:03	4-12	0-4	0-0	2	9	11	2	4	8	4	1	2	0	0	-32	3PT%	3-11	27.3
24	Isaiah Range	G	34:28	4-11	1-6	0-1	2	3	5	0	2	9	1	3	0	0	2	-38	FT%	7-9	77.8
0	Alex Anderson		30:48	4-10	0-0	4-5	0	5	5	4	4	12	1	0	1	0	1	-19	GMFG%	23-66	34.8
22	Darrell Reed		15:38	3-5	0-0	2-3	0	3	3	0	2	8	0	0	0	0	1	-2	3PT%	4-20	20.0
14	Roland McCoy		20:24	3-6	2-4	0-0	0	2	2	0	0	8	0	0	0	0	0	-13	FT%	10-15	66.7
3	Christian McCray		01:50	0-1	0-0	0-0	0	0	0	0	0	0	0	0	0	0	0	-6	Dead B	all Rebo	unds: 2
Tea	n		•	•	•		2	1	3			0		0							
Tota	als			23-66	4-20	10-15	7	27	34	14	16	60	10	7	3	2	8	-36			

i														•	-		-				
										Te	chn	ical	Fou	ls: A	nde	son	2 nd	4:18			
Geor	gia Tech - 96		Re	cord:																	
				FG	3P	FT	Re	bοι	ınds	Fo	uls	тр	Δς.	то	ст	Blo	cks	+/-		ng By P	
NO.	Name	- 1	Min	M-A	M-A	M-A	OR	DR	TOT	PF	FD	•••	~		٠.	BS	BA	.,-	1st FG%	21-36	58.3%
14	Jalon Moore	F 2	25:24	5-8	0-0	5-6	4	3	7	0	6	15	2	0	2	3	0	39	3PT%		46.7%
24	Rodney Howard	C 1	18:18	5-6	0-0	1-2	1	10	11	4	3	11	3	0	0	1	0	37	FT%	6-8	75%
1	Kyle Sturdivant	G 2	24:03	5-10	3-4	0-0	0	8	8	2	0	13	7	1	0	1	1	35	2 <sup>nd</sup> FG%	16-32	50.0%
11	Tristan Maxwell	G 2	23:40	6-11	5-8	1-2	0	0	0	1	2	18	4	1	0	1	0	33	3PT%		66.7%
13	Miles Kelly	G 2	24:42	4-9	2-6	0-0	0	2	2	1	0	10	3	0	1	0	0	9	FT%	3-5	60%
0	Lance Terry	2	21:07	5-6	2-3	1-1	0	3	3	1	1	13	1	1	0	0	0	35	GMFG%	37-68	54.4%
3	Dallan "Deebo" Coleman	1	15:18	2-5	0-1	1-2	0	4	4	0	1	5	2	0	2	0	0	8	3PT%	13-24 9-13	54.2%
5	Deivon Smith	1	14:09	1-5	0-0	0-0	0	2	2	1	0	2	3	0	0	0	0	6	FT%		69.2%
23	Jordan Meka	1	16:35	2-3	0-0	0-0	1	3	4	5	0	4	0	0	0	2	0	3	Dead E	Ball Rebo	unds: 1,
10	Cyril Martynov	0	7:41	1-3	0-0	0-0	0	2	2	1	0	2	0	2	0	0	1	-6			
12	Freds Pauls Bagatskis	0	05:03	0-1	0-1	0-0	0	0	0	1	0	0	0	0	0	0	0	-8			
30	Coleman Boyd	0	1:48	1-1	1-1	0-0	0	0	0	0	0	3	0	0	0	0	0	-5			
33	Brayden Daniels	0	1:48	0-0	0-0	0-0	0	0	0	0	0	0	0	0	0	0	0	-5			
43	Jermontae Hill	0	00:24	0-0	0-0	0-0	0	0	0	0	0	0	0	0	0	0	0	-1			
Tea	m						1	1	2			0		0							
Tota	als			37-68	13-24	9-13	7	38	45	17	13	96	25	5	5	8	2	36			
						•				_	_				_		e nd				

	ASU	GaTech
Biggest lead	0 (1 st 20:00)	42 (2 <sup>nd</sup> 10:08)
Best Scoring Run	5 (2 <sup>nd</sup> 17:06)	17 (1 st 3:06)
Lead Changes		0
Times Tied		0
Time with Lead	00:00	39:43

Points from	ASU	GaTech	Period
Turnovers	9	10	
Paint	30	38	
Second Chance	6	11	ASI
Fast Breaks	16	21	GaTe
Bench	28	29	Gale

Period by			
	1st	2nd	TOT
ASU	20	40	60
GaTech	55	41	96

Technical Fouls: Smith 2 nd 4:18

NC	744					Ge	org	ia T	ech 2 Smith 2-23 M	at N	orth er, Ch	Ca	rolin	ia			Off	icials: I	Roger Ayers, Bo	Game Tin Game Du Attenda ert Smith, Ki	ration: nce: 19
ieorg	gia Tech - 59		Rei	ord: 6-	4 (0-1) 3P	FT	Dal	bou	ndo	For	ıla İ	- 1			_	Blo	aka.		Chasti	ng By Pe	
NO.	Name		Min	M-A	M-A	M-A		DR		PF		TP	AS	то	ST	BS	BA	+/-	1st FG%	10-30	33.3
4	Ja'von Franklin	F	06:26	0-1	0-0	0-0	0	0	0	1	0	0	1	0	0	0	0	-10	3PT%	5-16	31.3
14	Jalon Moore	F	28:05	6-10	1-2	2-2	0	5	5	4	2	15	1	2	2	1	0	-5	FT%	1-2	50
3	Dallan "Deebo" Coleman	G	29:24	4-7	3-5	2-2	0	1	1	1	2	13	0	1	0	1	0	-14	ond FG%	12-24	50.0
5	Deivon Smith	G	22:52	0-5	0-2	0-0	0	4	4	0	0	0	3	0	1	1	1	-8	3PT%	4-10	40.0
13	Miles Kelly	G	32:58	6-12	3-8	0-0	0	4	4	2	0	15	0	2	3	0	0	-19	FT%	5-6	83.
0	Lance Terry		24:32	3-8	2-6	1-2	0	2	2	2	3	9	1	0	0	1	0	-12	GM FG%	22-54	40.
23	Jordan Meka		08:09	0-0	0-0	0-0	0	1	1	4	0	0	0	0	1	1	0	6	3PT%	9-26	34.6
1	Kyle Sturdivant		15:51	0-6	0-3	1-2	0	2	2	0	2	1	3	1	0	0	0	-7	FT%	6-8	75.0
24	Rodney Howard		25:25	3-3	0-0	0-0	1	1	2	4	0	6	1	4	0	0	0	-12	Dead	Ball Rebo	unds:
11	Tristan Maxwell		06:18	0-2	0-0	0-0	0	1	1	2	2	0	0	0	1	0	0	1			
Tear	n						0	0	0			0		1							
Γota	ls			22-54	9-26	6-8	1	21	22	20	11	59	10	11	8	5	1	-16			
	Is Carolina - 75		Rec	22-54 cord: 6-		6-8	1	21	22	20	11	59				-		-16 ONE			
			Rec			6-8 FT			22 unds		11 ouls		Te	echn	ical	Foul		ONE	Shooti	ing By Pe	eriod
orth	Carolina - 75		Min	FG M-A	1 (1-1)		R	lebo	unds	S F	ouls	TP	Te		ical	Foul	s::N		Shooti	ing By Pe	eriod 45.
orth	Carolina - 75	F	Min 33:44	ord: 6-	3P M-A 0-1	FT	В	lebo	unds	S F	ouls		Te	echn	ical	Foul	s::N	+/-			
orth	Carolina - 75  Name  Armando Bacot Pete Nance	F	Min 33:44 30:33	FG M-A 8-16 3-4	3P M-A 0-1 1-2	FT M-A 5-9 4-4	R	R DE	unds 13	F PF	ouls 7 3	TP 21 11	AS	TO	ST 0 0	Blo BS 1	s::N	+/- 17 22	1 <sup>st</sup> FG%	14-31	45.
NO.	Carolina - 75  Name  Armando Bacot Pete Nance Leaky Black	F	Min 33:44 30:33 35:00	FG M-A 8-16 3-4 0-4	3P M-A 0-1 1-2 0-1	FT M-A 5-9 4-4 1-2	FI OI	R DE 6	13 6	F PF 1 1 2 2	7 3 2	TP 21 11	1 2 1	TO 0	ST 0 0 3	Blo BS 1 0 0	bcks BA 0 0	+/-	1 <sup>st</sup> FG% 3PT%	14-31 2-6	45. 33.
NO. 5 32	Carolina - 75  Name  Armando Bacot  Pete Nance  Leaky Black  Caleb Love	F G G	Min 33:44 30:33 35:00 31:16	FG M-A 8-16 3-4 0-4 4-12	3P M-A 0-1 1-2 0-1 1-6	FT M-A 5-9 4-4 1-2 1-1	7 0 1	R DE 7 6 6 4 4 3 3 3 3 3 3 3 3 3 3 3 3 3 3 3 3	13 6 5	F PF 1 1 2 2 0	7 3 2	TP 21 11 1	AS 1 2 1 5	TO 0 1 1 4	ST 0 0 3	Blo BS 1 0 0	ocks BA 0 0 1	+/- 17 22 15	1 <sup>st</sup> FG% 3PT% FT%	14-31 2-6 9-11	45. 33. 81. 50.
5 32 1 2 4	Carolina - 75  Name  Armando Bacot  Pete Nance  Leaky Black  Caleb Love  RJ Davis	F	Min 33:44 30:33 35:00 31:16 34:39	FG M-A 8-16 3-4 0-4 4-12 8-13	3P M-A 0-1 1-2 0-1 1-6 1-2	FT M-A 5-9 4-4 1-2 1-1 5-6	7 0 1 0 2	R Di 7 6 9 6 4 4	13 6 5 3	5 Fr FF 1 1 2 2 0	7 3 2 2 5	TP 21 11 1 10 22	1 2 1 5 3	TO 0 1 1 4 4	ST 0 0 3 0 1	Blo BS 1 0 0 0	0 0 1 2 2	+/- 17 22 15 1 20	1 <sup>st</sup> FG% 3PT% FT% 2 <sup>nd</sup> FG%	14-31 2-6 9-11 13-26	45. 33. 81. 50. 14.
5 32 1 2 4	Carolina - 75  Name  Armando Bacot Pete Nance Leaky Black Caleb Love RJ Davis Seth Trimble	F G G	Min 33:44 30:33 35:00 31:16 34:39 14:51	8-16 3-4 0-4 4-12 8-13 1-5	3P M-A 0-1 1-2 0-1 1-6 1-2 0-1	FT M-A 5-9 4-4 1-2 1-1 5-6 2-2	7 0 1 0 2	R DR 7 6 6 4 4 9 3 8 9 2 8 9 2	13 6 5 3 10 2	F PF 2 2 0 0 3 1	7 3 2 2 5	TP 21 11 1 10 22 4	1 2 1 5 3 3	TO 0 1 1 4 4 0 0	ST 0 0 3 0 1 1	Blc BS 1 0 0 0 0 0 0 0	0 0 1 2 0	+/- 17 22 15 1 20 15	1 <sup>st</sup> FG% 3PT% FT% 2 <sup>nd</sup> FG% 3PT%	14-31 2-6 9-11 13-26 1-7	45. 33. 81. 50. 14. 69.
NO. 5 32 1 2 4 0	Carolina - 75  Name  Armando Bacot Pete Nance Leaky Black Caleb Love RJ Davis Seth Trimble Putf Johnson	F G G	Min 33:44 30:33 35:00 31:16 34:39 14:51 12:17	8-16 3-4 0-4 4-12 8-13 1-5	4 (1-1) 3P M-A 0-1 1-2 0-1 1-6 1-2 0-1 0-0	FT M-A 5-9 4-4 1-2 1-1 5-6 2-2 0-0	7 0 1 0 2 0	R DR DR DR 4	13 6 5 3 10 2 2	5 Fr T PF 1 1 2 2 0 1 3 1 2	7 3 2 2 5 1	TP 21 11 1 10 22 4 2	AS 1 2 1 5 3 3 0	TO 0 1 1 4 4 0 1	ST 0 0 3 0 1 1 0	Blo BS 1 0 0 0 0 0 0 0 0 0	0 0 1 2 0 0	+/- 17 22 15 1 20 15 -3	1st FG% 3PT% FT% 2nd FG% 3PT% FT% GM FG% 3PT%	14-31 2-6 9-11 13-26 1-7 9-13 27-57 3-13	45. 33. 81. 50. 14. 69. 47.
5 32 1 2 4 0 14 24	Carolina - 75  Name  Armando Bacot Pete Nance Leaky Black Caleb Love RJ Davis Seth Trimble Puff Johnson Tyler Nickel	F G G	Min 33:44 30:33 35:00 31:16 34:39 14:51 12:17 05:18	FG M-A 8-16 3-4 0-4 4-12 8-13 1-5 1-1	M-A 0-1 1-2 0-1 1-6 1-2 0-1 0-0 0-0	FT M-A 5-9 4-4 1-2 1-1 5-6 2-2 0-0 0-0	77 00 11 00 22 00 11	R DR	13 6 5 3 10 2 2	5 Fr T PF 1 1 2 2 0 1 3 1 2 0	7 3 2 2 5 1 0 0	TP 21 11 1 10 22 4 2 2	1 2 1 5 3 3 0 0	TO 0 1 1 4 4 0 1 0 0	ST 0 0 3 0 1 1 0 0	Blc BS 1 0 0 0 0 0 0 0 0 0 0	0 0 1 2 0 0	+/- 17 22 15 1 20 15 -3 -3	1st FG% 3PT% FT% 2 <sup>nd</sup> FG% 3PT% FT% GM FG%	14-31 2-6 9-11 13-26 1-7 9-13 27-57	45. 33. 81. 50. 14. 69.
5 32 1 2 4 0 14 24 13	Carolina - 75  Name Armando Bacot Pete Nance Leaky Black Caleb Love RJ Davis Seth Trimble Puff Johnson Tyler Nickel Jalien Washington	F G G	Min 33:44 30:33 35:00 31:16 34:39 14:51 12:17	8-16 3-4 0-4 4-12 8-13 1-5	4 (1-1) 3P M-A 0-1 1-2 0-1 1-6 1-2 0-1 0-0	FT M-A 5-9 4-4 1-2 1-1 5-6 2-2 0-0	7 0 1 0 2 0	R DR	13 6 5 3 10 2 2 0	5 Fr T PF 1 1 2 2 0 1 3 1 2	7 3 2 2 5 1 0 0	TP 21 11 1 10 22 4 2 2 2	AS 1 2 1 5 3 3 0	TO 0 1 1 4 4 0 0 1 0 0 0	ST 0 0 3 0 1 1 0	Blo BS 1 0 0 0 0 0 0 0 0 0	0 0 1 2 0 0	+/- 17 22 15 1 20 15 -3	1st FG% 3PT% FT% 2nd FG% 3PT% FT% GM FG% 3PT% FT%	14-31 2-6 9-11 13-26 1-7 9-13 27-57 3-13	45. 33. 81. 50. 14. 69. 47. 23. 75.
NO. 5 32 1 2 4 0 14 24	Carolina - 75  Name Armando Bacot Pete Nance Leaky Black Caleb Love RJ Davis Seth Trimble Puff Johnson Tyler Nickel Jalien Washington	F G G	Min 33:44 30:33 35:00 31:16 34:39 14:51 12:17 05:18	FG M-A 8-16 3-4 0-4 4-12 8-13 1-5 1-1	4 (1-1) 3P M-A 0-1 1-2 0-1 1-6 1-2 0-1 0-0 0-0	FT M-A 5-9 4-4 1-2 1-1 5-6 2-2 0-0 0-0	F or 77 00 11 00 00 11 00 00 11	R DR	13 13 6 5 10 2 2 0 0	8 Fr PFF 1 1 1 2 2 2 0 0 0 0	7 3 2 2 5 1 0 0	TP 21 11 1 10 22 4 2 2	1 2 1 5 3 3 0 0	TO 0 1 1 4 4 0 1 0 0	ST 0 0 3 0 1 1 0 0	Blc BS 1 0 0 0 0 0 0 0 0 0 0	0 0 1 2 0 0	+/- 17 22 15 1 20 15 -3 -3	1st FG% 3PT% FT% 2nd FG% 3PT% FT% GM FG% 3PT% FT%	14-31 2-6 9-11 13-26 1-7 9-13 27-57 3-13 18-24	45. 33. 81. 50. 14. 69. 47. 23. 75.

Official Baskethall Box Score - Final Clemson at Georgia Tech 122/128 Moznish Ravilon Allanta	Game Time: 7:30 Game Duration: Attendance: 4

**GT** 26 33

UNC 39 36

| Turnovers | 13 | 13 | Paint | 22 | 36 | Second Chance | 0 | 7 | Fast Breaks | 3 | 17 | Bench | 16 | 10 |

	<u>کال</u> -						12/2		2-23 M				a ILCI		Off	icials:	Ron C	3
Clem	ison - 79		Re	cord: 1	10-3 (2	-0)												
				FG	3P	FT	Re	bor	ınds	Fo	uls	Ŧ	40	то	ет	Blo	cks	Ī
NO.	Name		Min	M-A	M-A	M-A	OR	DR	TOT	PF	FD	115	AS	10	31	BS	BA	ĺ
4	lan Schieffelin	F	15:02	2-3	0-0	0-0	0	2	2	2	0	4	1	0	0	0	1	ī
5	Hunter Tyson	F	39:02	6-12	2-6	0-0	2	11	13	1	2	14	2	0	0	0	2	ı
24	PJ Hall	F	27:34	12-18	0-0	1-1	5	5	10	4	3	25	3	2	0	1	1	ı
1	Chase Hunter (	3	35:39	4-13	0-3	6-7	1	2	3	2	6	14	4	4	1	1	1	ı
11	Brevin Galloway (	3	34:58	4-8	3-6	3-3	0	4	4	2	3	14	5	2	1	0	0	ı
10	Ben Middlebrooks		06:57	1-1	0-0	0-0	0	1	1	3	0	2	0	1	0	0	0	ı
2	Dillon Hunter		23:19	0-3	0-2	2-2	0	2	2	3	2	2	4	0	1	0	0	ı

GT UNC

Best Scoring Run 6(2<sup>nd</sup> 1:44) 11(1<sup>st</sup> 0:29)

Time with Lead 00:32

1 (1<sup>st</sup> 18:21) 20 (2<sup>nd</sup> 2:22)

37:00

Biggest lead

Lead Changes Times Tied

													TO				+/-
NO.	Name	Min	M-A	M-A	M-A	OR	DR	TOT	PF	FD	115	AS	10	31	BS	BA	-/-
4	lan Schieffelin F	15:02	2-3	0-0	0-0	0	2	2	2	0	4	1	0	0	0	1	0
5	Hunter Tyson F	39:02	6-12	2-6	0-0	2	11	13	1	2	14	2	0	0	0	2	12
24	PJ Hall F	27:34	12-18	0-0	1-1	5	5	10	4	3	25	3	2	0	1	1	8
1	Chase Hunter G	35:39	4-13	0-3	6-7	1	2	3	2	6	14	4	4	1	1	1	4
11	Brevin Galloway G	34:58	4-8	3-6	3-3	0	4	4	2	3	14	5	2	1	0	0	9
10	Ben Middlebrooks	06:57	1-1	0-0	0-0	0	1	1	3	0	2	0	1	0	0	0	5
2	Dillon Hunter	23:19	0-3	0-2	2-2	0	2	2	3	2	2	4	0	1	0	0	10
22	RJ Godfrey	10:37	2-3	0-0	0-0	0	2	2	3	0	4	0	1	0	1	0	11
0	Josh Beadle	06:52	0-1	0-1	0-0	0	1	1	2	1	0	1	0	0	0	0	6
Tea	m					0	2	2			0		1				
Tota	als		31-62	5-18	12-13	8	32	40	22	17	79	20	11	3	3	5	13
												Tο	chni	ool I	Eaul	c: N/	ONE

	gia Tech - 66		ecord: 7			-			-						ъ.	-	_
			FG	3P	FT	Re	bou	ınds	ŀο	uls	TP	24	то	٩т	Blo	CKS	+/-
NO.	Name	Min	M-A	M-A	M-A	OR	DR	TOT	PF	FD	٠	~		٠.	BS	BA	.,
14	Jalon Moore F	32:06	5-10	0-2	2-5	5	4	9	3	3	12	4	3	1	2	0	-3
24	Rodney Howard C	25:33	2-3	0-0	1-2	0	6	6	2	2	5	0	1	0	0	0	-2
1	Kyle Sturdivant G	21:32	6-10	1-4	1-2	0	1	1	3	3	14	0	2	0	0	0	1
11	Tristan Maxwell G	12:29	0-2	0-2	0-0	0	0	0	0	0	0	1	0	1	0	0	-6
13	Miles Kelly G	31:39	5-12	3-7	4-4	0	5	5	2	5	17	1	1	0	1	0	-3
0	Lance Terry	18:25	1-4	0-2	0-0	0	0	0	2	2	2	2	0	0	0	1	-14
3	Dallan "Deebo" Coleman	26:44	2-6	1-5	0-2	0	3	3	3	2	5	0	2	0	0	0	-16
4	Ja'von Franklin	14:25	3-6	0-1	1-1	0	0	0	2	3	7	0	1	1	2	0	-11
5	Deivon Smith	17:07	1-5	0-0	2-2	0	4	4	0	2	4	2	0	1	0	2	-11
Tear	n					0	0	0			0		1				
Γota	ıls		25-58	5-23	11-18	5	23	28	17	22	66	10	11	4	5	3	-13

						i eci il ilcai i	Ouis	. IVOIV	
	Clem	GaTech	Points from	Clem	GaTech	Period by	Davi	-4 C	
Biggest lead	23 (2 nd 5:49)	4 (1 <sup>st</sup> 18:14)	Turnovers	9	18	Period by		2nd	_
Best Scoring Run	10 (1 st7:38)	7 (2 nd 4:28)	Paint	48	34	Clem			
Lead Changes	4		Second Chance	11	9	Clem	40	39	79
Times Tied	1		Fast Breaks	5	10	GaTech	26	40	66
Time with Lead	33:20	06:01	Bench	8	18	Garecii	20	40	00

Shootin	ng By P	eriod
1st FG%	9-26	34.6%
3PT%	2-11	18.2%
FT%	6-10	60%
2 <sup>nd</sup> FG%	16-32	50.0%
3PT%	3-12	25.0%
FT%	5-8	62.5%
GM FG%	25-58	43.1%
3PT%	5-23	21.7%
FT%	11-18	61.1%

Shooting By Period
st FG% 17-31 54.8%
3PT% 29 22.2%
FT% 44 100%
nd FG% 14-31 45.2%
3PT% 8-9 88.9%
SMFG% 31-62 50.0%
3PT% 5-18 27.8%
FT% 12-13 92.3%
Dead Pall Rebounds: 0.0

	Clem	GaTech	Period by	Peri	od Sc	oring
	9	18		1st	2nd	TOT
	48	34	٥.			
ance	11	9	Clem	40	39	79
3	5	10	O-TI	2	•	9

Miami (FL) - 70

NO. Name

15 Norchad Omier
2 Isaiah Wong
11 Jordan Miller
24 Nijel Pack
55 Wooga Poplar
0 AJ Casey
4 Bensley Joseph
1 Anthony Walker
5 Harlond Beverly
12 Favour Aire
Team

NO. Name

Totals



NC44

# **2022-23 BOX SCORES**

Virginia at Georgia Tech 12/31/22 M:Carrish Pavilion, Atlanta 2022-23 Men's Basketball Virginia - 74 Rebounds Fouls OR DR TOT PF FD TP NO. Name 0-0 5-5 1-3 0-0 Jayden Gardner
 Kadin Shedrick F 22:01 F 16:53 G 30:34 G 26:45 G 31:28 24:28 21:04 05:46 11:44 04:09 02:34 7-12 3-4 6-9 3-6 3-12 3-5 1-3 0-1 1-1 0-1 0-0 0-0 0-0 2-3 2-3 3-9 3-5 0-1 0-0 0-1 0-0 0-0 0 Kihei Clark
2 Reece Beekman
4 Armaan Franklin 2-2 0-0 1-2 0-0 0-0 0-0 1-2 0-2 11 Isaac McKneelv 5 Ben Vander Plas 22 Francisco Caffar 13 Ryan Dunn 10 Taine Murray 12 Chase Coleman 24 Tristan How

Geor	gia Tech - 56	R	ecord:	7-6 (0-3	3)															
			FG	3P	FT	Re	bou	ınds	Fo	uls	TD	40	то	СТ	Blo	cks	+/-	Shootin	ng By P	eriod
NO.	Name	Min	M-A	M-A	M-A	OR	DR	TOT	PF	FD	112	AS	10	31	BS	BA	<del>-</del> /-	1st FG%	9-20	45.09
14	Jalon Moore F	21:49	0-2	0-0	2-2	0	1	1	0	1	2	0	1	1	0	0	-23	3PT%	3-7	42.9%
24	Rodney Howard C	27:54	4-6	0-0	0-0	1	4	5	1	0	8	1	4	1	0	0	-18	FT%	4-5	80%
0	Lance Terry G	27:38	2-5	1-2	2-2	1	1	2	3	2	7	1	2	0	0	0	-11	2 <sup>nd</sup> FG%	11-25	44.09
1	Kyle Sturdivant G	29:40	1-4	0-2	0-0	0	2	2	2	1	2	8	5	1	0	0	0	3PT%	4-9	44.49
3	Dallan "Deebo" Coleman	33:54	2-6	1-3	1-2	0	4	4	3	2	6	1	4	0	0	0	-18	FT% GMFG%	5-8 20-45	62.59
4	Ja'von Franklin	22:20	5-9	0-0	1-4	5	4	9	2	5	11	0	1	1	0	2	3	3PT%	7-16	43.8%
5	Deivon Smith	08:26	0-0	0-0	0-0	0	1	1	3	0	0	0	3	0	1	0	-15	FT%	9-13	69.2%
13	Miles Kelly	28:19	6-13	5-9	3-3	0	1	1	2	3	20	0	3	2	0	1	-8	Dead B	all Rebo	unds: 1,
Tear	n		•			1	4	5			0		0							
Tota	als		20-45	7-16	9-13	8	22	30	16	14	56	11	23	6	1	3	-18			
												T	ochr	ical	Fou	le: N	ONE			

	UVA	GaTech
Biggest lead	27 (2 <sup>nd</sup> 14:41)	0 (1 st 20:00)
Best Scoring Run	25 (2 nd 14:41)	6 (1 st 7:07)
Lead Changes	0	
Times Tied	1	
Time with Lead	39:17	00:00

Points from	UVA	GaTech
Turnovers	30	17
Paint	28	24
Second Chance	10	4
Fast Breaks	14	15
Bench	15	31

٠	Cillical i C	uio.	INCINE	-
	Period by			
		1st	2nd	TOT
	UVA	36	38	74
	GaTech	25	31	56

Official Basketball Box Score - Fina Georgia Tech at Florida State

Technical Fouls::NONE

12-27 44.49

7-14 5-6

15-29 6-14 3-5 15-32

3PT% 4-11 FT% 2-3 GM FG% 30-61 3PT% 10-25 FT% 5-8

51.7% 42.9% 60% 46.9%

36.4% 66.7% 49.2% 40.0% 62.5%

50.0% 83.3% 36.7% 20.0% 66.7% 40.4% 37.5% 75.0% 11-30 2-10 4-6 23-57 9-24 9-12

3PT% FT% ad FG% 3PT% FT% M FG% 3PT% FT%

Geor	gia Tech - 64		Re	cord: 8-7	7 (1-4)													
				FG	3P	FT	Re	bou	nds	Fo	uls	ΤP	AS	то	ст	Blo	cks	+/-
NO.	Name		Min	M-A	M-A	M-A	OR	DR	TOT	PF	FD	11-	AS	10	31	BS	BA	+/-
14	Jalon Moore	F	22:21	1-4	0-1	5-6	2	3	5	1	4	7	0	1	0	0	0	-16
24	Rodney Howard	C	30:02	0-2	0-0	0-0	4	0	4	2	1	0	2	0	1	1	0	4
0	Lance Terry	G	37:42	6-15	3-6	2-2	0	5	5	2	3	17	0	0	3	0	0	-12
3	Dallan "Deebo" Coleman	G	28:12	4-7	2-5	1-2	1	2	3	2	1	11	3	2	1	0	0	-12
13	Miles Kelly	G	32:29	6-14	4-8	0-0	0	2	2	2	0	16	2	4	0	0	0	-2
4	Ja'von Franklin		18:07	3-4	0-0	0-0	1	2	3	1	0	6	0	0	1	0	0	-6
5	Deivon Smith		22:41	3-8	0-2	1-2	1	6	7	2	2	7	6	3	0	0	0	-3
11	Tristan Maxwell		03:36	0-2	0-1	0-0	0	2	2	0	0	0	0	1	0	0	0	-1
1	Kyle Sturdivant		04:50	0-1	0-1	0-0	0	0	0	0	0	0	2	2	0	0	0	-7
Tear	n			•	•	•	0	1	1			0		0				
Tota	is			23-57	9-24	9-12	q	23	32	12	11	64	15	13	6	1	Λ	-11

Floric	a State - 75		Re	cord: 5-1	11 (3-2)													
				FG	3P	FT	Re	bou	ınds	Fo	uls	TP	AS	τ0	ОТ.	Blo	cks	+/-
NO.	Name		Min	M-A	M-A	M-A	OR	DR	TOT	PF	FD	IP	AS	10	31	BS	BA	+/-
3	Cameron Corhen	П	17:48	3-8	1-2	1-2	3	1	4	3	1	8	0	0	0	0	1	-2
1	Jalen Warley	G	31:41	3-6	1-3	1-1	1	3	4	2	1	8	5	2	0	0	0	16
4	Caleb Mills	G	35:49	5-11	3-6	0-0	0	1	1	3	2	13	7	3	1	0	0	10
22	Darin Green Jr.	G	40:00	7-15	4-11	0-0	0	7	7	1	1	18	4	0	2	0	0	11
35	Matthew Cleveland	G	38:24	9-16	1-2	2-4	2	10	12	1	3	21	2	2	2	0	0	9
24	Naheem McLeod		22:12	3-4	0-0	1-1	1	3	4	1	4	7	0	0	0	0	0	13
12	Tom House		05:47	0-1	0-1	0-0	0	0	0	0	0	0	2	1	0	0	0	3
0	Chandler Jackson		08:19	0-0	0-0	0-0	0	0	0	0	0	0	3	1	0	0	0	-5
Tear	n						1	1	2			0		0				
Tota	ls			30-61	10-25	5-8	8	26	34	11	12	75	23	9	5	0	1	11

	GT	FSU							
B:			Points from	GT	FSU	Period	by P	eriod S	corina
	- , ,	22 (2 <sup>nd</sup> 5:34)	Turnovers	12	18		1st	2nd	TOT
Best Scoring Run	10(1 <sup>st</sup> 15:48)	11(1 <sup>st</sup> 0:35)	Paint	24	36				
Lead Changes		c)	Second Chance	7	6	GT	36	28	64
Times Tied	(	)	Fast Breaks	8	11	FSU	39	36	75
Time with Lead	16:33	22:58	Bench	13	7	F50	39	36	/5

Geo	rgia Tech - 76		R	ecord:																		
	. N			FG	3P	FT			ınds	Fo		ΤP	AS	то	ST		cks	+/-		Shootin		
_	). Name		Min	M-A	M-A	M-A	_		TOT	PF						BS	BA		15	st FG% 3PT%	15-32 6-12	46.9% 50.0%
14	oulott ittooro	F		4-7	0-0	2-2	2	4	6	2	1	10	2	3	1	0	1	0		FT%	3-3	100%
0	Rodney Howar Lance Terry	d C		2-3 8-13	0-0 4-5	0-0 4-6	2	6	8	2	6	4 24	3	3	0	1	0	9	21	nd FG%	10-29	34.5%
	Dallan "Deebo												_						-	3PT%	3-12	25.0%
3	Dallall Deebo	Coleman	36:07	4-13	2-8	4-4	2	4	6	4	3	14	3	2	1	0	0	8		FT%	14-16	87.5%
13	Miles Kelly		35:08	5-17	3-9	7-7	0	4	4	2	5	20	1	2	0	0	0	8	G	MFG%	25-61	41.0%
4	Ja'von Franklin		13:51	0-1	0-0	0-0	1	1	2	2	2	0	1	2	0	0	0	-3		3PT%	9-24	37.5%
1	Kyle Sturdivan	t	08:03	0-2	0-2	0-0	0	1	1	2	0	0	0	1	0	0	0	-2	L	FT%	17-19	89.5%
5	Deivon Smith		21:06	2-5	0-0	0-0	2	5	7	0	0	4	5	0	0	0	0	4		Dead B	all Rebou	inds: 4, 0
Tea	am						3	3	6			0		0								
To	tals			25-61	9-24	17-19	14	32	46	17	17	76	15	15	3	2	3	6				
					_								Te	chni	cal	Foul	s: N	ONE				
		Miami	G	aTech	_ I ii	Points	fror	m	М	iami	G	Tec	h	Dor	hoi	hı, D	orio	d Sc	orin			
Big	gest lead	6 (2 nd 6:44	4) 12 (	1 st 4:3		Turnov				13	-	6	-	rei	iou	-	_	2nd	TO	_		
Be	st Scoring Run	6 (2 <sup>nd</sup> 18:1	2) 12 (	2 nd 0:1		Paint			_	32	Н	30	1			-+'	<b>3ι</b> .	ZIIU	10	-		
Lea	ad Changes		9			Second	d Ch	hand		26	t	15	1	M	iami	i  :	35	35	70	)		
	nes Tied		7			Fast Br				8	t	13	1		_	. +		_	_	$\dashv$		
	ne with Lead	10:04		26:50	7 1	Bench			_	8	T	4	1	Ga	Tec	h	39	37	76	i		
									ketbal ech												Game D	me: 7:00 PM uration: 2:17
NC	74.7				0	1/10/23 Pi	urcell	Pavil	ion at ti	ne Jo	/ce C	enter,			e						Atten	dance: 4,502
	•								23 Mer								- 01					
Georg	ia Tech - 72		Red	ord: 8-1	3 (1-5)										Of	ricials	: Clar	ence A	rmstr	ong, John C	samey, Li	m Clougherty
				FG	3P	FT	Re	bou	nds	Fo	uls	TP	AS	то	ST	Blo	cks	+/-	lΓ		ng By P	eriod
	Name		Min	M-A	M-A	M-A		DR		_	FD		_	-	-	BS	ВА		1	st FG%	12-32	37.5%
4	Ja'von Franklin	F	44:57	5-7	0-0	2-4	6	6	12	1	ω	12	3	0	1	4	0	2	П	3PT%	4-15	26.7%
	Rodney Howard		13:02	1-3	0-0	0-0	2	1	3	2	0	2	0	1	1	0	0	-12	H	FT%	1-2	50%
0	Lance Terry	G	34:55	1-9	0-4	2-2	0	2	2	3	3	4	1	0	1	0	3	-13	2	nd FG%	13-27	48.1%
3	Dallan "Deebo" (		27:11	2-8	0-6	2-2	0	4	4	2	3	6	1	1	0	0	0	-3	Ш	3PT%	3-9	33.3%
13	Miles Kelly Deivon Smith	G	39:06	3-10 7-12	3-7 2-4	2-2 0-0	1	8	10	2	1	11	7	4	0	0	0	7	П.	FT%	7-8	87.5%
	Tristan Maxwell		36:10	1-5	1-3	0-0	0	2	2	2	0	3	0	1	0	0	0	11	H	OT FG% 3PT%	2-7 1-3	28.6% 33.3%
1	Kyle Sturdivant		18:38	7-12	2-3	2-2	0	2	2	2	1	18	1	0	1	0	1	1	П	3P1% FT%	2-2	100%
Tear	,		.0.00				3	1	4	Ť	-	0	_	3	Ė	·		٠.	1	M FG%	27-66	40.9%
Tota				27-66	8-27	10-12	14	28	42	18	15	72	14	14	7	5	6	-1	Ιľ	3PT%	8-27	29.6%
. 0.0				_, 00	J 2/	.0 .2				.0	.0				ical	_		ONE	1	FT%	10-12	83.3%
														OCITI	ıvaı	· Ju	101	VOINE		Deed	Ball Reb	

Miami (FL) at Georgia Tech 01/04/23 McCamish Pavilion, Atlanta 2022-23 Men's Basketball

3PT% 4-15 FT% 3-4 nd FG% 10-32 3PT% 1-17 FT% 14-21 IM FG% 24-68 3PT% 5-32 FT% 17-25

26.7% 75% 31.3% 5.9% 66.7% 35.3% 15.6% 68.0%

F 21:02 G 36:09 G 37:10 G 34:01 G 20:49

Notre	Dame - 73		Re	cord: 9	-8 (1-5)													
				FG	3P	FT	Re	bou	ınds	Fo	uls	TP	40	τ0	ST	Blo	cks	+/-
NO.	Name		Min	M-A	M-A	M-A	OR	DR	TOT	PF	FD	IP	AS	10	51	BS	BA	+/-
14	Nate Laszews	ski	41:41	4-8	1-4	5-6	0	7	7	3	6	14	1	2	2	1	1	-2
3	Trey Wertz	(	36:31	2-7	2-4	0-2	0	4	4	3	1	6	3	0	1	1	0	7
5	Cormac Ryan	. (	39:39	5-12	1-4	0-0	1	1	2	1	2	11	3	1	2	2	2	7
10	Marcus Hamr	mond (	19:55	2-6	2-5	1-1	0	0	0	1	1	7	0	2	0	1	0	-14
23	Dane Goodwi	n (	41:34	6-11	1-3	6-7	2	10	12	2	5	19	2	3	1	1	1	-3
1	JJ Starling		38:22	6-12	2-4	2-3	1	2	3	4	3	16	3	4	1	0	0	8
25	Matt Zona		03:11	0-0	0-0	0-0	0	0	0	1	0	0	0	1	0	0	0	4
13	Dom Campbe	ell .	04:07	0-3	0-0	0-0	2	1	3	0	0	0	0	0	0	0	1	-2
Tear	n						1	1	2			0		1				
Tota	ils			25-59	9-24	14-19	7	26	33	15	18	73	12	14	7	6	5	1
													Te	echi	nical	Fou	ls::N	ONE
_		GT	ND	_	Point	s from		G	ΓΝ	D	Do	riod	hy I	Dari	od S	corir	200	
Bigg	jest lead	7 (1st 17:02)	9 (2 <sup>nd</sup> 1	6:06)	Turno	vers		17	1	8	10	18			OT1			
Best	Scoring Run	8(2 <sup>nd</sup> 10:31)	11(1 <sup>st</sup> 1	2:55)	Paint			32	2 2	8	$\vdash$	+	+	-	_	1	_	
	l Changes		3	/	Seco	nd Cha	nce	14		6	G	29	9 3	16	7	72	2	
Time	s Tied	1	0		Fast I	Breaks		6	١.	4	NI	30		5	8	73	,	
Time	with Lead	20:00	16:3	17	Benc	h		37	1	6	IN	, 31	, 3	13	0	13	'	

Points from	GT	ND	Pe	ri	od b	y Per	iod S	coring
Turnovers	17	18	Г		1st	2nd	OT1	TOT
Paint	32	28		_	29	36	-	72
Second Chance	14	6	G	•	29	36	/	/2
Fast Breaks	6	4	N	_	20	35	8	73
Bench	37	16	14	_	30	33	٥	13

9-25 4-9 8-12

3PT% FT%

FT% 3PT% FT% DT FG% 3PT% FT% 8-12 14-30 3-13 4-5 2-4 2-2 2-2


M FG% 3PT% FT%


36.0% 44.4% 66.7% 46.7% 23.1% 80% 50.0% 100.0%

42.4% 37.5% 73.7% 25-59 9-24

# **2022-23 BOX SCORES**

							II Box :									Game	Time: 3:00 PN Duration: 1:5
NCAA							nish Pav			"						Atte	ndance: 5,32
WC THE					202	2-23 M	en's Bas	ketbal	I								
Pittsburgh - 71	Po	cord: 12-6	6 (E-2)											Officials	: Jamie Lucki	e, A.J. De	sai, Matt Potte
- ittsburgii - 71	- 110			FT	Rebo	ounds	Fou	ls	Т			E	locks		Shoo	ting By	Period
NO. Name	Min					R TO			TP A	S	o s		S BA	+/-	1st FG%	13-33	
2 Blake Hinson	F 29:36		2-7	3-5	1 3	3 4	1			)	0 :			8	3PT%	5-12	41.7%
33 Federiko Federiko	C 34:46			1-2	3 4							2 :		14	FT%	7-7	100%
Nelly Cummings	G 23:44			0-0	0 5						0			11	2 <sup>nd</sup> FG%	11-23	
3 Greg Elliott 11 Jamarius Burton	G 24:41			2-2 7-7	0 5		-				0			5	3PT%		12.5%
11 Jamanus Burton 22 Nike Sibande	G 36:54 34:41			4-4	0 6						1 1			11	FT% GM FG%	10-13	
5 Nate Santos	10:24			0-0	0 1						0			3	GM FG% 3PT%	24-56	42.9% 30.0%
25 Guillermo Diaz Grahan				0-0	1 (								0 0	-3	FT%	17-20	
Team				-	0 3		Ė		0		1						bounds: 1, 1
Totals		24-56	6-20 1	7-20	6 2	9 35	12	16	71	5	3	3 4	1 2	11			
										Tec	hnic	al Fo	uls::N	ONE			
Georgia Tech - 60	Re	cord: 8-9															
NO. Name	Min	FG M-A			Rebo		Foul PF F		РΑ	з	o s		OCKS BA	+/-		ting By	
14 Jalon Moore	F 10:16	M-A 1-3			0 2	2	1 1		3 0	2	2 0		1 1	-9	1 <sup>st</sup> FG% 3PT%	13-35	37.1% 42.1%
24 Rodney Howard	C 33:38	3-6			4 6	10	2 2							-7	FT%	0-0	42.1%
Lance Terry	G 26:16	1-6			0 2	2	4 3							-15	2nd FG%	11-31	35.5%
3 Dallan "Deebo" Colema	n G 33:36	5-12	3-8	0-0	0 1	- 1	4 2					0	0	-13	3PT%	4-10	40.0%
13 Miles Kelly	G 27:21	2-10			1 2	3	3 2							-5	FT%	0-3	0%
5 Deivon Smith	30:54	6-14			3 8	11	1 1							-1	GM FG%	24-66	
Kyle Sturdivant     Ja'von Franklin	20:11	2-7		0 0	1 1	2	0 (							1	3PT%		
Ja'von Franklin     Tristan Maxwell	11:26	1-2 3-6			1 0	1	0							-4 -2	FT%	0-3	0.0%
	11.20	3.0	2.2		4 3	7	U	-				0	U	٠.2	Dea	а ван не	bounds: 1, 2
		24-66	12-29		14 26		16 1	_	_	_		2	4	-11			
Team								- 0	- 1 .	_	_	_		ONE			
		24-00								Tec	hnic		uis::N				
Team	GaTe	ch				I								_			
Team Totals Pitt		ch P	oints f				aTech	P	erioc		Peri	od S	coring	_			
Team Totals  Pitt  Biggest lead 12 (2 <sup>nd</sup> 1	:47) 3 (1 <sup>st</sup> 19	ch 9:02)	urnove			В	0	P	erioc		Peri			_			
Team   Totals     Pitt	:47) 3 (1 <sup>st</sup> 19 03) 5(1 <sup>st</sup> 9	ch 9:02) 7:42)	urnove aint	ers	3	B 10	0	P	eriod	by	Peri	od S	coring	_			
Team   Totals   Pitt	:47) 3 (1 <sup>st</sup> 19 33) 5(1 <sup>st</sup> 9 11	ch 9:02) Ti 42) P	urnove aint second	ers I Chan	ice	B 90 6	0 16 19	P		by	Perio 1st 38	d S 2nd	TOT	_			
Team   Totals     Pitt	3 (1 <sup>st</sup> 19) 3 (1 <sup>st</sup> 9) 5(1 <sup>st</sup> 9)	ch P. (9:02) Ti (42) P. (S. (F. (F. (F. (F. (F. (F. (F. (F. (F. (F	urnove aint	ers I Chan	ice	B 10	0			by	Perio	d S 2nd	TOT	_			









^	•	ъ	01770	0 101	FD .	
Game		Paint	0ffT0	2ndCh	FBreak	Bench
N7	CLAYTON STATE	52/34	16/14	15/13	25/10	33/18
N12	at Georgia State	22/38	16/6	9/13	8/4	27/24
N17	NORTHERN ILLINOIS	42/24	16/10	17/6	17/14	35/8
N21	vs. Utah#	32/34	24/6	9/13	15/7	31/16
N23	Marquette#	28/38	12/24	16/12	2/17	15/29
N26	NORTH ALABAMA	48/40	19/17	10/10	14/10	21/35
N29	at lowa	34/36	13/16	15/27	5/5	5/17
D2	NORTHEASTERN	42/32	10/7	22/14	11/0	30/39
D6	GEORGIA	44/48	8/5	13/13	12/9	20/26
D10	at North Carolina	22/36	13/13	0/7	3/17	16/10
D17	ALABAMA STATE	38/30	10/9	11/6	21/16	29/28
D21	CLEMSON	34/48	18/9	9/11	10/5	18/8
D31	VIRGINIA	24/28	17/30	4/10	15/14	31/15
J4	MIAMI	30/32	6/13	15/26	13/8	4/8
J7	at Florida State	24/36	12/18	7/6	8/11	13/7
J10	at Notre Dame	32/28	17/18	14/6	6/4	37/16
J14	PITTSBURGH	16/30	0/8	19/6	10/19	30/21
J17	NC STATE					
J21	SYRACUSE					
J24	at Clemson					
J28	DUKE					
F1	at Louisville					
F4	at NC State					
F8	NOTRE DAME					
F11	at Wake Forest					
F15	VIRGINIA TECH					
F18	FLORIDA TECH					
F21	at Pittsburgh					
F25	LOUISVILLE					
F28	at Syracuse					
M4	at Boston College					
M7	ACC Tournament					

	Uniform		Large	Large		Lead	GT	Opp	Game		
Opponent	Color	Tip	Lead	Deficit	Ties	Changes	Led	Led	Tied	1st GT Subs	On the Floor at the End
7 CLAYTON STATE	White	CST	37	2	3	2	34:37	1:22	4:01	Kelly, Franklin > Terry, Howard - 14:29-1H	Boyd, Daniels, Hill, Bagatskis, Martynov
12 at Georgia State	Gold	GT	8	9	8	8	13:29	21:05	5:26	Franklin > Howard - 15:53-1H	Terry, Coleman, Kelly, Moore, Howard
17 NORTHERN ILLINOIS	White	GT	26	-	-	-	38:50	-	1:10	Franklin > Howard - 16:17-1H	Sturdivant, Franklin, Maxwell, Kelly, Moore
21 vs. Utah#	White	Utah	4	19	4	2	6:10	31;30	2:19	Kelly > Sturdivant - 16:18-1H	Terry, Coleman, Smith, Moore, Franklin
23 Marquette#	White	Marq	-	29	-	-	-	38:21	1:37	Kelly/Maxwell/Moore > Terry/Sturdivant/Coleman - 15:16-1H	Terry, Sturdivant, Kelly, Bagatskis, Franklin
26 NORTH ALABAMA	Gold	GT	25	-	-	-	39:11	-	0:49	Sturdivant, Terry, Howard > Smith, Kelly, Franklin - 14:25-1H	Boyd, Daniels, Hill, Bagatskis, Martynov
29 at Iowa	Gray	lowa	2	17	2	1	0:30	36:29	3:01	Terry, Sturdivant, Maxwell, Meka > Smith, Kelly, Moore, Franklin - 13:47-1	H Terry, Sturdivant, Coleman, Kelly, Moore
2 NORTHEASTERN	White	NE	23	2	1	3	35:04	3:04	1:52	Terry > Moore - 12:14-1H	Boyd, Daniels, Hill, Meka, Martynov
6 GEORGIA	White	GT	8	5	11	18	17:07	14:17	8:36	Terry > Moore - 14:18-1H	Terry, Coleman, Smith, Kelly, Moore
10 at North Carolina	Gold	NC	1	20	3	4	0:32	37:00	2:28	Terry, Meka > Moore, Franklin - 15:43-1H	Terry, Sturdivant, Coleman, Kelly, Meka
17 ALABAMA STATE	Gold	GT	42	-	-	-	39:43	-	0:17	Terry, Coleman, Smith > Kelly, Moore, Sturdivant - 12:47-1H	Boyd, Daniels, Hill, Bagatskis, Martynov
21 CLEMSON	White	CL	23	4	1	4	6:01	33:20	0:39	Terry, Coleman, Smith, Franklin > Sturdivant, Maxwell, Moore, Howard - 13:25-1H	Terry, Sturdivant, Kelly, Moore, Howard
31 VIRGINIA	White	VA	-	27	1	-	-	39:17	0:43	Smith, Kelly, Franklin > Terry, Sturdivant, Howard - 11:52-1H	Terry, Sturdivant, Coleman, Kelly, Franklin
1 MIAMI	White	MIA	6	12	7	9	26:50	10:04	3:06	Franklin > Howard - 11:52-1H	Terry, Coleman, Smith, Kelly, Howard
at Florida State	Gold	FSU	9	22	-	6	16:33	22:58	0:29	Frankin > Howard - 10:43-1H	Terry, Smith, Kelly, Franklin, Howard
0 at Notre Dame	Gray	ND	7	9	10	13	20:00	16:37	3:23	Smith > Coleman - 13:28-1H	Sturdivant, Smith, Coleman, Kelly, Franklin
4 PITTSBURGH	White	Pitt	3	12	4	11	4:20	31:37	4:03	Smith > Moore - 15:34-1H	Terry, Coleman, Smith, Kelly, Howard
7 NC STATE											
21 SYRACUSE											
24 at Clemson											
28 DUKE											
at Louisville											
at NC State											
NOTRE DAME											
1 at Wake Forest											
5 VIRGINIA TECH											
18 FLORIDA TECH											
21 at Pittsburgh											
25 LOUISVILLE											
28 at Syracuse											
4 at Boston College											
7 ACC Tournament											
Iternate gold or white unifor	m										



# **ROSTER AT-A-GLANCE**

#### **NUMERICAL**

No.	Name	Pos.	Ht.	Wt.	CI.	Exp.	Hometown	High School/College
0	Lance Terry	G	6-2	200	Sr.	TR	College Park, Ga.	The Heritage School/Gardner-Webb
1	Kyle Sturdivant	G	6-3	196	Sr.	2VL	Norcross, Ga.	Norcross HS/Southern California
3	Dallan "Deebo" Coleman	G	6-6	218	So.	1VL	Memphis, Tenn.	West Nassau HS [Callahan, Fla.]
4	Ja'von Franklin	F	6-7	214	Sr.	TR*	Little Rock, Ark.	Parkview Magnet/Holmes CAuburn/South Alabama
5	Deivon Smith	G	6-1	176	Jr.	1VL	Loganville, Ga.	Grayson HS/Mississippi State
10	Cyril Martynov	C/F	7-0	229	Fr.	HS	Barrie, Ontario	Innisdale Secondary School/Lawrenceville [N.J.] School
11	Tristan Maxwell	G	6-3	205	Jr.	2VL	Huntersville, N.C.	North Mecklenburg HS
12	Freds Pauls Bagatskis	F	6-8	180	Fr.	HS	Riga, Latvia	Mas Camarena/Valencia [Spain] Basketball Club
13	Miles Kelly	G	6-6	175	So.	1VL	Stone Mountain, Ga.	Parkview HS/Hargrave Military Academy [Chatham, Va.]
14	Jalon Moore	F	6-7	209	So.	1VL	Birmingham, Ala.	Gardendale HS
23	Jordan Meka	C/F	6-8	219	Jr.	2VL	Yaoundé, Cameroon	Mt. Bethel Christian Academy [Marietta, Ga.]
24	Rodney Howard	C/F	6-11	256	Sr.	2VL	Ypsilanti, Mich.	Legacy Charter School [Greenville, S.C.]/Georgia
30	Coleman Boyd	G	6-1	178	Sr.	3VL	Smyrna, Ga.	Mt. Bethel Christian Academy
33	Brayden Daniels	G	6-4	188	So.	1VL	Louisville, Ky.	Christian Academy of Louisville
35	Emmer Nichols	F	6-6	219	Fr.	HS	Woodside, Calif.	Sacred Heart Preparatory School
43	Jermontae Hill	G	6-6	206	r-Fr.	HS	Atlanta, Ga.	Tucker HS/DME Academy (Daytona, Fla.)

#### **ALPHABETICAL**

No.	Name	Pos.	Ht.	Wt.	CI.	Ехр.	Hometown	High School/College
12	Freds Pauls Bagatskis	F	6-8	180	Fr.	HS	Riga, Latvia	Mas Camarena/Valencia [Spain] Basketball Club
30	Coleman Boyd	G	6-1	178	Sr.	3VL	Smyrna, Ga.	Mt. Bethel Christian Academy
3	Dallan "Deebo" Coleman	G	6-6	218	So.	1VL	Memphis, Tenn.	West Nassau HS [Callahan, Fla.]
33	Brayden Daniels	G	6-4	188	So.	1VL	Louisville, Ky.	Christian Academy of Louisville
4	Ja'von Franklin	F	6-7	214	Sr.	TR*	Little Rock, Ark.	Parkview Magnet/Holmes CC/Auburn/South Alabama
43	Jermontae Hill	G	6-6	206	r-Fr.	HS	Atlanta, Ga.	Tucker HS/DME Academy (Daytona, Fla.)
24	Rodney Howard	C/F	6-11	256	Sr.	2VL	Ypsilanti, Mich.	Legacy Charter School [Greenville, S.C.]/Georgia
13	Miles Kelly	G	6-6	175	So.	1VL	Stone Mountain, Ga.	Parkview HS/Hargrave Military Academy [Chatham, Va.]
10	Cyril Martynov	C/F	7-0	229	Fr.	HS	Barrie, Ontario	Innisdale Secondary School/Lawrenceville [N.J.] School
11	Tristan Maxwell	G	6-3	205	Jr.	2VL	Huntersville, N.C.	North Mecklenburg HS
23	Jordan Meka	C/F	6-8	219	Jr.	2VL	Yaoundé, Cameroon	Mt. Bethel Christian Academy [Marietta, Ga.]
14	Jalon Moore	F	6-7	209	So.	1VL	Birmingham, Ala.	Gardendale HS
35	Emmer Nichols	F	6-6	219	Fr.	HS	Woodside, Calif.	Sacred Heart Preparatory School
5	Deivon Smith	G	6-1	176	Jr.	1VL	Loganville, Ga.	Grayson HS/Mississippi State
1	Kyle Sturdivant	G	6-3	196	Sr.	2VL	Norcross, Ga.	Norcross HS/Southern California
0	Lance Terry	G	6-2	200	Sr.	TR	College Park, Ga.	The Heritage School/Gardner-Webb
14 35 5 1	Jalon Moore Emmer Nichols Deivon Smith Kyle Sturdivant	F F G	6-7 6-6 6-1 6-3	209 219 176 196	So. Fr. Jr. Sr.	1VL HS 1VL 2VL	Birmingham, Ala.  Woodside, Calif.  Loganville, Ga.  Norcross, Ga.	Gardendale HS Sacred Heart Preparatory School Grayson HS/Mississippi State Norcross HS/Southern California

\*graduate transfer

Head Coach: Josh Pastner (Arizona, 1997), 7th season

Associate Head Coach: Anthony Wilkins (Kent State, 2013), 5th season

Assistant Coach: Julian Swartz (Carroll College, 2005), 7th season

Assistant Coach: Brian Eskildsen (Tennessee, 2009), 1st season

Director of Operations: Tyler Benson (St. Bonaventure, 2009), 7th season

Director of Player Personnel: B.J. Elder (Georgia Tech, 2014), 4th season

Director of Scouting: Hayden Sheridan (Arizona, 2016), 5th season

Player Development Coach: Eddie Dimas (Grand Canyon, 2015), 2nd season

Athletic Trainer: Richard Stewart (Salisbury, 2005), 16th season

Analytics and Assistant Video Coordinator: Justin Wrenn (Georgia Tech, 2020), 1st season

#### **Pronunciations**

McCamish Pavilion	Mc-CAM-ish (like CAM Newton)
Freds Pauls Bagatskis	fred paul buh-GAT-skis (no S in first two names)
Dallan "Deebo" Coleman	DELL-un, DEE-bo
Brian Eskildsen	ESS-killed-sun
Ja'von Franklin	JAY-vonn
Cyril Martynov	KEER-ul MAR-tin-off
Jordan Meka	MECK-uh
Jalon Moore	JAY-lun
Deivon Smith	DAY-vonn
Kyle Sturdivant	STIR-de-vunt

#### RY CLASS

Seniors: Coleman Boyd, Ja'von Franklin (grad transfer), Rodney Howard, Kyle Sturdivant, Lance Terry

Juniors: Tristan Maxwell, Jordan Meka, Deivon

Sophomores: Dallan "Deebo" Coleman, Brayden Daniels, Miles Kelly, Jalon Moore

Freshman: Freds Pauls Bagatskis, Jermontae Hill (RS), Cyril Martynov, Emmer Nichols

#### BY STATE/COUNTRY

Alabama: Jalon Moore
Arkansas: Ja'von Franklin
California: Emmer Nichols
Cameroon: Jordan Meka
Canada: Cyril Martynov
Georgia: Coleman Boyd, Jermonatae Hill, Miles
Kelly. Delvon Smith, Kyle Sturdivant, Lance Terry
Kentucky: Brayden Daniels
Latvia: Freds Pauls Bagatskis
Michigan: Rodney Howard

#### **BY MAJOR**

North Carolina: Tristan Maxwell
Tennessee: Dallan "Deebo" Coleman

Business Administration: Coleman Boyd, Dallan "Deebo" Coleman, Miles Kelly, Jermontae Hill, Rodney Howard, Cyril Martynov, Jordan Meka, Jalon Moore, Kyle Sturdivant

Computer Science: Freds Pauls Bagatskis
Economics/International Affairs: Emmer Nichols
History, Technology & Society: Ja'von Franklin,
Lance Terry

Industrial Engineering: Brayden Daniels
Literature, Media & Communication: Tristan
Maxwell, Deivon Smith

#### BY HEIGHT

6-1	Coleman Boyd, Deivon Smith
6-2	Lance Terry
6-3	Tristan Maxwell, Kyle Sturdivant
6-4	Brayden Daniels
6-6	Dallan "Deebo" Coleman, Jermontae Hill,
	Miles Kelly, Emmer Nichols
6-7	Ja'von Franklin, Jalon Moore
6-8	Freds Pauls Bagatskis, Jordan Meka
6-11	Rodney Howard
7-0	Cyril Martynov

# GAMIE NOTIES

# **RADIO/TV ROSTER**



Freds Pauls
Bagatskis
F • 6-8 • Fr.



**Coleman Boyd**G • 6-1 • Sr.



Dallan "Deebo"
Coleman
G • 6-6 • So.




**Brayden Daniels**G • 6-4 • So.



Ja'von Franklin F • 6-7 • Sr.



Jermontae Hill G • 6-6 • rFr.



**Rodney Howard** C/F • 6-11 • Sr.



Miles Kelly G • 6-6 • So.



Cyril Martynov C/F • 7-0 • Fr.



**Tristan Maxwell**G • 6-3 • Jr.



**Jordan Meka**C/F • 6-8 • Jr.



**Jaion Moore**F • 6-7 • So.



Emmer Nichols F • 6-6 • Fr.



**Deivon Smith**G • 6-1 • Jr.



Kyle Sturdivant G • 6-3 • Sr.



**Lance Terry**G • 6-2 • Sr.



Josh Pastner Head Coach



**Anthony Wilkins**Associate Head Coach



**Julian Swartz** Assistant Coach



**Brian Eskildsen** Assistant Coach



**Tyler Benson**Director of Operations



**B.J. Elder**Director of Player Personnel



**Hayden Sheridan**Director of Scouting



# RADIO/TV CHEAT SHEET



## **LANCE TERRY**

Guard • 6-2 • 200 • Senior • College Park, Ga.									
Year	GP/GS	PPG	RPG	APG	FG%	3FG%	FT%		
2022-23	17/10	8.2	2.6	0.9	.413	.357	.864		
Season High	s P	ts: 24	Reb:	6	Ast: 3	Min:	40:00		
Career Highs	P	<b>ts</b> : 26	Reb:	7	Ast: 4	Min:	40:00		



Guard • 6-2	Guard • 6-2 • 200 • Senior • College Park, Ga.											
Year	GP/GS	PPG	RPG	APG	FG%	3FG%	FT%					
2022-23	17/10	8.2	2.6	0.9	.413	.357	.864					
Season Highs	<b>i</b>	Pts: 24	Reb:	6	Ast: 3	Min:	40:00					
Career Highs		Pts: 26	Reb:	7	Ast: 4	Min:	40:00					

### **KYLE STURDIVANT**

PG APG	FG%	OFO0/	
	1 4 70	3FG%	FT%
.8 2.6	.380	.333	.560
Reb: 8	Ast: 8	Min:	29:40
Reb: 8	Ast: 8	Min:	38:17
	Reb: 8		Reb: 8 Ast: 8 Min:

#### **DALLAN "DEEBO" COLEMAN**

Guard • 6-6 • 218 • Sophomore • Memphis, Tenn.										
Year	GP/GS	PPG	RPG	APG	FG%	3FG%	FT%			
2022-23	17/15	9.8	2.9	1.1	.403	.313	.696			
Season High	ns P	<b>ts</b> : 16	Reb:	6	Ast: 3	Min:	36:59			
Career High	s P	<b>ts</b> : 19	Reb:	6	Ast: 3	Min:	36:59			



### **JA'VON FRANKLIN**

Forward •	Forward • 6-7 • 214 • Senior • Little Rock, Ark.										
Year	GP/GS	PPG	RPG	BPG	FG%	3FG%	FT%				
2022-23	16/7	7.6	5.8	1.6	.560	.000	.730				
Season High	hs Pt	s: 17	Reb:	14	Blk: 5	Min:	44:57				
Career High	is Pi	s: 28	Reb:	15	Blk: 5	Min:	44:57				




#### **DEIVON SMITH**

Guard • 6-1 • 176 • Junior • Loganville, Ga.										
Year	GP/GS	PPG	RPG	APG	FG%	3FG%	FT%			
2022-23	17/10	8.2	5.8	3.5	.414	.269	.522			
Season Hig	hs P	ts: 16	Reb:	11	Ast: 7	Min:	36:10			
Career High	is P	ts: 17	Reb:	11	Ast: 9	Min:	36:10			



# **CYRIL MARTYNOV**

Center • 1	7-0 • 229	<ul> <li>Fresh</li> </ul>	ıman •	Barrie,	Ontario	
Year	GP/GS	PPG	RPG	BPG	FG%	Ī
2022-23	4/0	1.3	1.5	0.0	.400	I
Spacon Hir	nhe	Pte- 2	Roh	. 2	Δet· ∩	i







#### TRISTAN MAXWELL

Guard • 6-3 • 205 • Sophomore • Huntersville, N.C.									
Year	GP/GS	PPG	RPG	APG	FG%	3FG%	FT%		
2022-23	13/2	3.5	1.1	0.9	.258	.321	.714		
Season High	s P	<b>ts</b> : 18	Reb:	2	Ast: 4	Min:	23:40		
Career Highs	P	ts: 22	Reb:	4	Ast: 4	Min:	25:56		





#### FREDS PAULS BAGATSKIS

roi wai u •	0-0 - 10	O . LIES	omman •	nıya,	Latvia		
Year	GP/GS	PPG	RPG	APG	FG%	3FG%	FT%
2022-23	4/0	0.8	0.0	0.0	.500	.500	.000
Season High	18	Pts: 3	Reb:	0	Ast: 0	Min:	5:03
Career High	S	Pts: 3	Reb:	0	Ast: 0	Min:	5:03



#### **MILES KELLY**

Guard • 6-6 • 175 • Sophomore • Stone Mountain, Ga.								
Year	GP/GS	PPG	RPG	APG	FG%	3FG%	FT%	
2022-23	17/11	13.9	3.3	1.2	.405	.404	.889	
Season Highs	s F	ts: 21	Reb:	6	Ast: 3	Min:	39:06	
Career Highs	F	ts: 21	Reb:	6	Ast: 3	Min:	39:06	





#### **JALON MOORE**

Forward • 6-7 • 209 • Sophomore • Birmingham, Ala.									
Year	GP/GS	PPG	RPG	BPG	FG%	3FG%	FT%		
2022-23	16/11	8.9	5.5	1.1	.472	.118	.750		
Season High	ns P	ts: 16	Reb:	9	Blk: 3	Min:	38:11		
Career High	s P	ts: 16	Reb:	9	Blk: 3	Min:	38:11		



#### **JORDAN MEKA**

Center/Forw	ard • 6	-8 • 219	• Junio	or • Ya	oundé,	Camero	on
Year	GP/GS	PPG	RPG	BPG	FG%	3FG%	FT%
2022-23	5/0	0.8	1.6	0.6	.333	.000	.000
Season Highs	i	Pts: 4	Reb:	4	Blk: 2	Min:	16:35
Career Highs		Pts: 4	Reb:	8	Blk: 3	Min:	27:17



#### RODNEY HOWARD

Center/Forward • 6-11 • 256 • Senior • Ypsilanti, Mich.									
Year	GP/GS	PPG	RPG	APG	FG%	3FG%	FT%		
2022-23	16/11	5.2	4.9	1.3	.603	.000	.636		
Season High	ns P	ts: 15	Reb:	13	Ast: 3	Min:	33:38		
Career High	s P	ts: 19	Reb:	14	Ast: 4	Min:	36:22		

- Scored 41 points in consecutive games vs, Mlami (24) and FSU (17), 15-37 FG, 7-for-15 3pt, 8-10 FT
- Tech's No. 9 scorer in ACC games 9.3 ppg, 36.7% FG, 37% 3pt
- Just 9 turnovers in 447 minutes (0.8/40 min), best rate on the team
- Has most career points (737) of any player on the current the Georgia Tech roster

- Five double-digit scoring games, career-high 18 vs. Notre Dame (7-12 FG, 2-3 3pt FG)
- 44:26 assist/turnover ratio this season (1.69/1)
- Started 3 games before Miami (9.6 ppg, 12-24 FG, 4-10 3pt FG, 3.7 rpg, 5.0 apg), only 13 min vs. Miami/FSU
- In ACC games 5.7 ppg, 2.1 apg

#### **Notes**

- Double figures in 9 games this season, hitting 31.3% of his 3pt attempts
- No. 2 on team in 3pt attempts (26-of-83) and free throw attempts (32-of-46)
- In ACC games averaging 9.7 ppg, hitting 39% FG, 12-40 (30 pct.) on 3pt FG
- Has hit at least one 3-point FG in 14 of 17 games

- Tech's top player in Fort Myers Tip-Off 17 pts/14 rebs vs. Marquette, 11 and 8 vs. Utah, 9-16 FG, 10-12 FT
- In ACC games 5.4 ppg, 3.9 rpg, 56.7% FG, 6 blocks (limited min vs. UNC, CL, Pitt due to injury or illness)
- Three double-doubles this season, scored 12 pts with 12 rebs, 3 ast, 4 blk at Notre Dame
- 56.0% FG No. 2 on team, 73% FT No. 3 on team, No. 6 in ACC in blocks (1.62 per game)

#### **Notes**

- Team leader in assists (3.4 pg) and steals (1.0 pg), No. 5 in ACC in assist/turnover ratio (2.19-1)
- Double-digit points in 8 games; double-doubles last 2 games (16pts/10reb at ND, 15pts/11reb vs. Pitt)
- 5 or more rebounds in 10 games, tied for team lead in rebound average
- · 4 or more assists in 8 games

- Signed in early August after re-classifying to the 2022 class, played in 4 games
- Ontario native who attended The Lawrenceville (N.J.) School in 2021-22, name pronounced "KEER-ul MAR-tin-off"
- Member of the UPlay Canada team on the Nike EYBL circuit in the spring/summer of 2022
- Scored in double figures in all five games, averaging 17.2 ppg and 10.4 rpg, on the final weekend in Kansas City

- Played 6 games first 2 seasons, 13 this season with 2 starts
- Season-high 18 pts (6-11 FG, 5-8 3pt) vs. Alabama State, ACC high of 8 pts (3-6 FG, 2-2 3pt) vs. Pitt
- 20 points, 7-45 FG, 2-18 3pt other games combined
- Career-high 22 points at BC (7-11 3pt FG) last season

#### **Notes**

- Played in 4 games, scored first points on a last-second 3-pointer vs. Marquette
- Latvia native who developed his game and attended high school in Valencia, Spain the last three years
- Played for Latvia U16 team in 2019 FIBA European Championship, was on U20 team this summer
- Name is pronounced "fred paul buh-GAT-skis" (without the S in first two names)

#### **Notes**

- Tech's scoring and 3pt FG leader, double figures in 14 of 17 games including last 11 straight before Pitt (6 pts)
- Team-high 15.0 ppg in ACC games, 43.4% 3pt FG, 39.0% FG, 16-16 FT
- Improved scoring average 9.4 ppg over freshman year, 2nd best improvement in ACC
- · Scored game-winning baskets against Georgia State and Georgia

#### **Notes**

- Started 1o of last 11 games games DNP-Inj at ND): 11.2 ppg, 6.0 rpg, 50.6% FG, double figures 8 times
- In ACC games 8.2 ppg, 4.7 rpg, 47.2% FG
- Team's No. 3 rebounder, No. 2 in blocked shots (1.1 pg) and steals (0.9 pg)
- Near double-doubles 3 times Clayton State (11 pts, 9 reb), Northeastern (16/9), North Carolina (15/9)

- Played in just one of 1st 6 games due to early groin injury, played in 4 of last 8 for a total of 32 min (16 vs. ASU)
- Played in 15 games last season (4 starts, all in ACC games); 3.0 rpg, 9 blks, 4 stl in 10 ACC games
- Career-high 8 rebounds at Duke last 1/4
- . Played only 1 game as a freshman before having back surgery and missing the remainder

- Leads Tech in FG% in all games (60.3%) and ACC games (57.7%)
- 28-of-43 FG (65.1%), 6.2 ppg last 10 games, 13-for-13 streak included
- Went for 15 pts, 13 rebs in opener vs. Clayton State; 11 pts, 11 reb vs. Alabama State
- · Started first 4 games and the last 6 games (23.5 min per game)