

# **GEORGIA TECH BASKETBALL 2022-23**

ACC Champions 1985, 1990, 1993, 2021 · Final Four 1990, 2004 · 17 NCAA Tournament appearances

### 2022-23 Schedule/Results

Date	Opponent	TV	Tim
N7	CLAYTON STATE	ACCNX	W, 93-6
N12	at Georgia State	ESPN+	W, 59-57
N17	NORTHERN ILLINOIS	ACC Network	W, 68-50
N21	vs. Utah#	FS1	L, 64-68
N23	Marquette#	FS1	L, 60-84
N26	NORTH ALABAMA	ACCNX	W, 80-6
N29	at lowa*	ESPN2	L, 65-8
D2	NORTHEASTERN	ACCNX	W, 81-6
D6	GEORGIA	ESPN2	W, 79-7
D10	at North Carolina	ESPN	L, 59-7
D17	ALABAMA STATE	ACCNX	W, 96-6
D21	CLEMSON	ESPN2	L, 66-7
D31	VIRGINIA (13/12)	ACC Network	L, 56-7
J4	MIAMI (12/12)	RSN	W, 76-7
J7	at Florida State	RSN	1 p.m
J10	at Notre Dame	ACC Network	7 p.m
J14	PITTSBURGH	ACC Network	3 p.n
J17	NC STATE	ACC Network	7 p.n
J21	SYRACUSE	RSN	12 p.n
J24	at Clemson	ACC Network	9 p.n
J28	DUKE (16/14)	ACC Network	3 p.n
F1	at Louisville	RSN	7 p.n
F4	at NC State	ACC Network	1 p.n
F8	NOTRE DAME	RSN	7 p.m
F11	at Wake Forest	ACC Network	5 p.n
F15	VIRGINIA TECH (rv/rv)	ACC Network	7 p.n
F18	FLORIDA TECH	ACCNX	2 p.n
F21	at Pittsburgh	ESPN/2/U/ACCN	7 p.n
F25	LOUISVILLE	RSN	2 p.n
F28	at Syracuse	RSN	7 p.n
M4	at Boston College	ESPNU	2:30 p.n
M7-11	ACC Tournament (Gi	reensboro, N.C.)%	

NIT - I ACC TOUTIAITHEIT (GREETISDOID, N.C.) 76

\*ACC/Big Ten Challenge; #Fort Myers Tip-Off (Suncoast Credit Union Arena, Fort Myers, Fla.); \*ACC Tournament (Greensboro, N.C.)

All times Eastern; home games in ALL CAPS

(AP/USA) - rankings in AP/coaches polls at time of game, current rankings for upcoming games (rv=receiving votes)

#### **RADIO: Georgia Tech Sports Network by Legends Sports**

Announcers	Andy [	Demetra, Randy Waters
Engineer		Miller Pope
Flagship statio	n in Atlanta	680 AM, 93.7 FM
Satellite Radio	SiriusX	M ch. 386, SXM app 976
Online	GT Gameday A	pp, Ramblinwreck.com
Tuneln		buzz.gt/LiveTuneIn

#### Television ACC Regional Sports Network

Announcers Tom Werme, Mike Gminski

#### COMMUNICATIONS

<u>GTMBB</u>	contact	Mike Stamus
Phone	404-894-5445 (ofc),	404-218-9723 (cell)
E-mail	mstamus@	athletics.gatech.edu

#### **SOCIAL MEDIA: #TogetherWeSwarm**

Official Twitter	@GTMBB / @GTJoshPastner
Facebook	gtmensbasketball
Instagram	gtmensbasketball

# **GEORGIA TECH** (8-6, 1-3 ACC) vs. **FLORIDA STATE** (4-11, 2-2 ACC) **Game 15 • January 7, 2023 • 1 p.m. EST**

#### **Tech Plays 1st Road Game in a Month**

Playing its first road game in nearly a month, Georgia Tech sets out for Tallahassee, Fla., Saturday to face Florida State in a 1 p.m. contest at the Donald L. Tucker Center.

Tech (8-6, 1-3 ACC) looks to continue digging out of an 0-3 start to conference play after upending the league's first-place team, Miami, 76-70 on Wednesday night at home. The Yellow Jackets had lost to North Carolina, Clemson and Virginia, all by double digits, to begin their ACC schedule. Tech is 1-2 in true road games this season, defeating Georgia State in the season's second game and dropping decisions at lowa in the ACC-Big Ten Challenge and North Carolina in its league opener.

Florida State (4-11, 2-2 ACC), losers of nine of its first 10 games this season, has begun to right the ship by winning three of its last five and splitting its first four ACC games. The Seminoles lost a close game at Virginia in its conference opener before defeating Louisville and Notre Dame at home, then dropping an 86-67 decision at Duke on New Year's Eve.

Saturday's game will be televised live on the ACC's Regional Sports Network (Bally Sports South in Georgia), with a live stream available on the ESPN app. Radio coverage is on the Georgia Tech Sports Network by Legends Sports and flagship station 680 the Fan (680 AM/93.7 FM), and also on satellite radio (SiriusXM channel 386, SXM app 976.

<b>GAME INFORMA</b>	TION
Venue/Site	Donald L. Tucker Center, Tallahassee, Fla.
Tech vs. Florida State	Tech trails, 32-44
On the road	Tech trails, 11-24
Last year	1/262022 - Tech won 75-61 in Atlanta
GEORGIA TECH	YELLOW JACKETS
Rankings (AP/coaches	/KenPom/NET) nr l nr l 116 l 147
Record breakdown	7-2 home   1-2 road   0-2 neutral
Head coach	Josh Pastner (Arizona, 1997)
Career record/at GT	269-175! (14th yr)   102-102! (7th yr)
Pastner vs. FSU	4-5!
! On-court record - 22 wins a	nd 1 loss vacated by NCAA Committee on Infractions
FLORIDA STATE	SEMINOLES
Rankings (AP/coaches	/KenPom/NET) nr l nr l 165 l 243
Record breakdown	4-4 home   0-3 road   0-4 neutral
Head coach	Leonard Hamilton (UT-Martin, 1971)
Career record/at FSU	599-463 (35th vr)   399-253 (21st vr)

12-18 (11-18! at FSU)

Hamilton vs. Tech

Non-scholarship pla Ilan "Deebo" Cole Tech's No. 2 scorer, Non-scholarship pla von Franklin Grad transfer from S rmontae Hill Non-scholarship pla dney Howard# ast 7 games: 7.7 j es Kelly#	eman#. G	at Tech, pla 6-6 double figu 6-4 at Tech, p 6-7 6-6 at Tech, re at Tech, re 6-11 . 24-32 FG	ayed in 11218188layed in 5214206206256	games  So % FG, 32  So games of game	Smyrna, Ga career, 4 this season Memphis, Tenn. 2.8% 3pt FG, 69% F Louisville, Ky career, 4 this season Little Rock, Ark. 5% FG, 75.8% FT, N Atlanta, Ga on, played in 4 game Ypsilanti, Mich.		j3.0 r j0.5 r j5.8 r j5.8 (1.69) j0.0 r
Tech's No. 2 scorer,  Nyden Daniels  Non-scholarship pla  von Franklin  Grad transfer from S  montae Hill  Non-scholarship pla  dney Howard#  ast 7 games: 7.7,  es Kelly#	7 games in a	double figu 6-4 at Tech, p 6-7 a; team's t 6-6 at Tech, re 6-11 . 24-32 FG	188	% FG, 32 So games c Sr nder, 53 r-Fr	2.8% 3pt FG, 69% F Louisville, Ky career, 4 this season Little Rock, Ark. 5% FG, 75.8% FT, N Atlanta, Ga on, played in 4 game.	7.8 ppg7.8 ppg	j5.8 r j5.8 r cks (1.69 j0.0 r
Von-scholarship pla von Franklin Grad transfer from S rmontae Hill Von-scholarship pla dney Howard# .ast 7 games: 7.7 j es Kelly#	yer, 2nd year F South Alabama yer, 2nd year C/F ppg, 5.7 rpg,	at Tech, p 6-7 a; team's t 6-6 at Tech, re 6-11 . 24-32 FC	layed in 5 214 top rebour 206 edshirted la 256	games of sames of sam	career, 4 this season Little Rock, Ark. 5% FG, 75.8% FT, N Atlanta, Ga on, played in 4 game.	7.8 ppg lo. 3 in ACC in bloo 0.0 ppg	j5.8 r cks (1.69 j0.0 r
Grad transfer from S montae Hill Non-scholarship pla dney Howard# ast 7 games: 7.7 j es Kelly#	South Alabama G yer, 2nd year C/F ppg, 5.7 rpg,	a; team's t 6-6 at Tech, re 6-11 . 24-32 FG	top rebour 206 edshirted la 256	nder, 53. r-Fr ast seasc	5% FG, 75.8% FT, N Atlanta, Ga on, played in 4 game	lo. 3 in ACC in bloc 0.0 ppg es	oks (1.69) J0.0 r
Non-scholarship pla dney Howard# .ast 7 games: 7.7 <sub>l</sub> es Kelly#	yer, 2nd year 	at Tech, re 6-11 . 24-32 FG	edshirted la 256	ast seaso	on, played in 4 game	S	,
ast 7 games: 7.7 pes Kelly#	opg, 5.7 rpg,	24-32 FG		Sr	Ypsilanti, Mich	5.9 nnc	
•	G		, illuliy U	5.4% fro	om the floor for seaso	110	,
ecris leading score					Stone Mountain O ppg and shot 42.4		•
,					Barrie, Ontario. Bayed in 4 games	1.3 ppg	J1.5 r
					·		•
							J1.6 r
					•		J5.8 r
							j3.2 a
e Sturdivant	G	6-3	196	Sr	Norcross, Ga	6.2 ppg	j2.6 a
	stan Maxwell Played 6 games las dan Meka Played in 5 games on Moore# Team's No. 2 rebou umer Nichols Non-scholarship pla tivon Smith Backup PG started e Sturdivant Started 8 games, for	stan Maxwell	stan Maxwell	stan Maxwell	stan Maxwell	Played 6 games last 2 yrs, 10 this season; season-high 18 points (6-11 FG, 5-8 dan Meka C/F 6-8 219 Jr. Yaoundé, Came Played in 5 games this season (groin injury early), missed last 2 games with illness on Moore# F. 6-7 209 So. Birmingham, Al Team's No. 2 rebounder, 3rd-leading scorer, started last 9 games (11.7 ppg, 6.1 r) mer Nichols F. 6-6 219 Fr. Woodside, Califi Non-scholarship player in 1st year in the program, has not yet played in a game invon Smith G. 6-1 176 Jr. Loganville, Ga. Backup PG started 10 games this season; 2.65 assist/TO ratio No. 2 in ACC, team e Sturdivant G. 6-3 196 Sr. Norcross, Ga. Started 8 games, four games in double-figures, season-high 14 vs. Clemson, 1.5, nce Terry# G. 6-2 200 Sr. College Park, G.	stan Maxwell



Took Toom C	latiot:		
Tech Team S	เสแรน	CS	
	2022-23	ACC	NCAA
Scoring offense	71.6	10	187
Scoring defense	68.7	10	182
Scoring margin	+2.9	11	200
Field goal pct.	.434	12	236
Effective FG pct.	.489	12	265
Field goal pct. def.	.414	7	107
3-pt FG pct.	.330	10	219
3-pt FG per game	6.6	10	257
3-pt FG att. per game	20.1	10	249
3-pt FG pct. def.	.266	1	6
3-pt FG allowed	5.4	-	-
Free throw pct.	.716	12	142
FT made per game	12.1	13	215
FT attempts per game	16.9	13	235
Rebounds per game	36.8	6	126
Rebound margin	-0.9	11	260
O-Reb per game	10.9	6	149
D-Reb per game	25.9	8	143
Assists per game	13.4	10	216
Assist/TO ratio	1.14	10	110
Turnover margin	+0.5	8	173
Turnovers per game	11.4	7	46
Turnovers forced per gar	me 11.9	13	285
Blocks per game	4.6	3	48
Steals per game	6.5	7	200
Fouls per game	16.3	11	144
Bench points per game	22.5	2	134
Fast break points per ga	me 12.3	3	76
Rankings through games of Jan.	. 1		

### **Games Started/Finished**

Player	2022-23	Career	Conf.	Finished	
Freds Pauls Baga	atskis -	-	-	4	
Deebo Coleman	12	17	7	7	
Ja'von Franklin	6	37	16	4	
Rodney Howard	8	37	16	3	
Miles Kelly	8	9	4	9	
Cyril Martynov	-	-	-	4	
Tristan Maxwell	2	2	1	1	
Jordan Meka	-	4	4	2	
Jalon Moore	9	10	5	6	
Deivon Smith	10	23	6	3	
Kyle Sturdivant	8	36	22	6	
Lance Terry	7	44	18	9	
Includes starts at previous school and in conference tournaments					
Games finished includ	es only 2022-2	23 season			

#### Non-Conference Breakdown

Team	Conf.	Record	Conf.	KP	NET
Alabama State	SWAC	4-11	2-0	345	339
Clayton State	DII/PBC	2-10	0-2		
Florida Tech	DII/SSC	12-3	5-2		
Georgia	SEC	11-3	1-0	90	106
Georgia State	Sun Belt	8-6	1-1	233	251
lowa	Big Ten	8-6	0-3	49	66
Marquette	Big East	12-4	4-1	17	23
North Alabama	A-Sun	9-6	1-1	285	250
Northeastern	CAA	5-8	1-1	255	281
Northern Illinois	MAC	4-10	0-1	307	301
Utah	Pac-12	11-4	4-0	41	31
GT strength of	schedule ra	ank		49	64
GT NC strength	of schedu	le rank		212	158
vs. Quad 1: 0-5					
vs. Quad 3: 1-0 vs. Quad 4: 5-0					
KP - KenPom.co	m, NET - N	ICAA NET ra	ankings		
Rankings through	h games of a	Jan. 4			

### The Tip-Off

- Tech is playing its first road game since its ACC opener on Dec. 10 at North Carolina, and the Seminoles are the first of two straight on the road for the Yellow Jackets, who visit Notre Dame Tuesday.
- Tech has won the last three meetings against Florida State, averaging 77 points and with an average winning margin of 10 points. The second of those three straight was the Yellow Jackets' 80-75 triumph over the Seminoles in the championship game of the 2021 ACC Tournament.
- Tech is 4-5 against Florida State under head coach
- Tech had lost six straight games to teams ranked in the AP and/or Coaches Top 25 before its win over No. 12 Miami Wednesday night. The Yellow Jackets' last win over a top-25 team was its 80-75 victory over No. 15/13 Florida State in the 2021 ACC Championship game.
- Tech has used six different starting lineups this season.
   Nine Yellow Jackets have started at least two games, and eight of them have started a minimum of six times. Neither of the two Jackets' point guards (Kyle Sturdivant, Deivon Smith) were in the lineup for the first time this season.

#### Series vs. Florida State

- Georgia Tech has won the last three meetings in the series with Florida State, including a 75-61 win at home in the only scheduled meeting between the two teams in 2021-22.
   But the Seminoles still have won 15 of the last 20 meetings in the series and hold a 44-32 advantage all-time.
- Since FSU joined the ACC, Tech is 22-30 against the Seminoles. Florida State won the first six in a row, Tech followed by winning five straight, and is 17-24 against the Seminoles since then.
- In those 52 games, 22 have been decided by four points or less, 33 by fewer than 10 points. One of those games went to double-overtime, which the Yellow Jackets won 111-108 on Feb. 11, 1999 in Tallahassee.
- Tech is 19-18 against the Seminoles in Atlanta, 3-3 at McCamish Pavilion
- Tech is 11-18 against Seminoles teams led by head coach Leonard Hamilton. Tech is 12-18 against Hamilton overall, with a victory over his Miami team in December of 1997.
- Tech is 11-24 in games played in Tallahassee, including an 8-17 mark at the Donald L. Tucker Civic Center, formerly known as the Tallahassee-Leon County Civic Center.
- Tech and Florida State were both members of the old Metro Conference from 1976-78, and the Seminoles won three of those four meetings.
- Florida State has won two of the three ACC Tournament meetings between the schools. The three games have been decided by a total of eight points.

#### Last Year vs. Florida State

January 26 in Atlanta - Jordan Usher scored 19 points to lead a balanced Georgia Tech offense, and the Yellow Jackets' defense kept Florida State in check throughout as Tech captured a 75-61 win over the Seminoles at McCamish Pavilion.

Four players reached double figures in the scoring column for the Jackets (9-10, 2-6 ACC), who won their third straight game in the series against FSU and snapped a six-game winning streak by the first-place Seminoles (13-6, 6-3).

The Seminoles bolted out to a 7-0 lead at the start, making their first four shots from the floor. The Yellow Jackets buckled down behind their zone defense and forced 17 turnovers in the game while limiting FSU to 41 percent from the floor, 30.8 percent in the second half. The Seminoles did not make a field goal over the final 5:05 of the game as Tech finished the game on a 14-5 run.

Tech gained the upper hand in the last five minutes of the first half. Behind 28-26, Tech reeled off an 18-5 run to get to intermission with a 44-33 lead, its largest against an ACC

#### Series vs. Florida State (32-44)

#### Home: 19-17!, Away: 11-24, Neutral: 2-3

All Home Games: 19-17 At McCamish Pavilion: 3-3! At Alexander Memorial Coliseum: 16-14 At Georgia Dome: 0-1 In Atlanta: 19-18! All Road Games: 11-24 At Tucker Center: 8-17 As ACC members: 22-30! In the ACC Tournament: 1-2 All Neutral Games: 1-3 As Metro Conference members: 1-3 Under Whack Hyder: 8-10 Under Dwane Morrison: 2-4 Under Bobby Cremins: 8-11 Under Paul Hewitt: 9-10 Under Brian Gregory: 1-4 Under Josh Pastner: 4-5! Vs. Leonard Hamilton: 12-18 (11-18 at FSU) ! Longest Winning Streak: 5 games (1995-97) Longest Losing Streak: 10 games (2007-15) Most Points Scored: 111 on 2-11-1999 Fewest Points Scored: 47 on 2-16-19 Most Points Allowed: 108 on 2-19-72, 2-11-1999 Fewest Points Allowed: 55 on 1-19-1963 Largest Margin of Victory: 31 on 1-30-2002 Largest Margin of Defeat: 58 on 2-19-1972 ! Tech victory in 2017 vacated by the NCAA Committee on Infractions

#### **Recent Series Results**

110 W 77 00

1-27-2001	h10	W	77-68
2-28-2001	a	L	59-69
1-30-2002	h10	W	77-46
3-2-2002	a	W	86-78
1-14-2003	h10	W	81-74
2-15-2003	a	L	64-71
2-3-2004 15/16	a	L	65-81
3-6-2004 19/22	h10	W	63-60
2-2-2005 25/23	h10	W	64-61
2-20-2005	a	W	76-75
2-9-2006	a	L	79-80
1-13-2007	h10	W	88-80
2-13-2007	a	W	63-57
12-30-2007	h10	L	64-66
2-5-2009	a	L	58-62
3-13-2009	.22/22n4	L	62-64
12-20-2009 (ot)22/15	h10	L	59-66
1-24-2010 19/18	a	L	66-68
2-10-2011	h10	L	63-72
2-1-2012	.21/24a	L	54-68
2-5-2013	h15	L	54-56
3-2-2014	a	L	71-81
2-14-2015	h15	L	53-57
2-17-2016	a	$ \mathbb{W} $	86-80
1-25-2017	.6/6h15	!W	78-56
1-24-2018	a	L	77-88
2-2-2019	.25/rva	L	49-59
2-16-2019	.17/19h15	L	47-69
12-31-2019	.18/18a	L	58-70
12-15-2020	.15/15a	L	61-74
1-30-2021	.16/16h15	$ \mathbb{W} $	76-65
3-13-2021	.16/16n5	$ \mathbb{W} $	80-75
1-26-2022			75-61
n4-ACC Tournament (Georgia Dom	e, Atlanta, Ga.); n5-	4CC	Tournament
(Greensboro Coliseum, Greensboro	, N.C.)		

#### **Just Georgia Tech, please...**

The Georgia Institute of Technology is the official title, but Georgia Tech will work fine, or just Tech (unless you're in Virginia or Texas). We would appreciate it if you would use our name in those ways. Georgia Tech University is incorrect. Thank you.

### **Georgia Tech Quick Facts**

Official Name: Georgia Institute of Technology
Location: Atlanta, Ga.
Enrollment: 45,296
Founded: 1885
Colors: Old Gold and White
Nickname: Yellow Jackets, Ramblin' Wreck
Mascot: Buzz (Yellow Jacket)
Fight Songs: Ramblin' Wreck, White and Gold
Conference: Atlantic Coast (ACC)
Home Arena: McCamish Pavilion (capacity 8,600)
President: Dr. Angel Cabrera
Director of Athletics: J Batt
Faculty Rep. for Athletics: Dr. Jenna Jordan
Head Coach: Josh Pastner (Arizona, 1997)
Record at Tech: 102-102 ! (7th season)
Overall: 269-175! (14th season)
ACC Regular Season: 48-67!
ACC Tournament: 2-4
NCAA Tournament: 2-5

Associate Head Coach: Anthony Wilkins (Kent State, 2013), 4th season Assistant Coach: Julian Swartz (Carroll College, 2005), 7th season Assistant Coach: Brian Eskildsen (Tennessee, 2009), 1st season Assoc. Dir. of Player Personnel: B.J. Elder (Georgia Tech, 2014)

Director of Operations: Tyler Benson (St. Bonaventure, 2009) Director of Scouting: Hayden Sheridan (Arizona, 2016)

Player Development Coach: Eddie Dimas (Grand Canyon, 2015) Athletic Trainer: Richard Stewart (Salisbury, 2005)

! On-court record (Georgia Tech had 22 wins and one loss during the 2016-17 and 2017-18 seasons vacated by the NCAA's Committee on Infractions.)

#### **Basketball History**

108th season: 1st game, Feb. 17, 1906 vs. Auburn
All-time Record: 1,430-1,293 !
Winning/Losing/.500 Seasons: 55 / 48 / 4
NCAA Appearances (17): 23-17 record
1960, 1985, 1986, 1987, 1988, 1989, 1990, 1991,
1992, 1993, 1996, 2001, 2004, 2005, 2007, 2010, 2021
Final Fours (2): 1990, 2004
NIT Appearances (8): 10-8 record
1970, 1971, 1984, 1994, 1998, 1999, 2003, 2016
ACC Championships (4): 1985, 1990, 1993, 2021
ACC Regular-Season Titles (2): 1985 (tie), 1996
ACC Regular-Season Record (43rd season): 282-409 !
ACC Tournament Record: 28-38
SEC Championships (1): 1938
SEC Regular-Season Titles (1): 1937
SEC Regular-Season Record (1932-64): 201-207

Metro Conference Tournament Record: 4-3 Record at McCamish Pavilion: 119-64 ! (11th season)

Record at Alexander Memorial Coliseum:

Metro Conference Regular-Season Record (1975-78): 9-10

556-194 (55 seasons, 1956-2011) Record at State Farm Arena: 8-12

Record at Gas South Arena: 4-1 Record at Georgia Dome: 9-5 All-Time Head Coaches: 14

ACC Head Coaches: 5 All-America Selections: 14 (12 players) Consensus All-Americans: 2 First-Team All-Americans: 5

National Players of the Year: 1 All-ACC Selections: 57 times (34 players)

ACC Players of the Year: 2 ACC Rookies of the Year: 11

ACC Coaches of the Year: 5 (3 coaches) ACC Tournament MVPs: 4

ACC All-Freshman Team: 15

opponent this season.

FSU rallied to within five points at the 5:05 mark on Anthony Polite's three-pointer, but that would be their last field goal as the Jackets limited the 'Noles to five points on free throws while getting baskets from five different players in the closing stretch.

Usher added eight rebounds and five assists to his scoring total, while Michael Devoe scored 15 with five assists. Freshman Deebo Coleman scored 14 and Kyle Sturdivant added 12 points and four assists. The Jackets hit 10 three-point field goals in the game, eight of them in the first half, but none were bigger than Sturdivant's triple at the 2:43 mark that restored Tech's lead to eight points.

#### **Last Time Out**

Lance Terry, Deebo Coleman and Kelly combined for 58 points to power Georgia Tech men's basketball past No. 12-ranked Miami, 76-70, on Wednesday night at McCamish Pavilion.

The Yellow Jackets (8-6, 1-3 ACC) raced out to a 12-point lead in the first half and weathered a strong second-half punch from the Hurricanes (14-2, 4-1 ACC), who sustained their first loss in conference play and ended a nine-game winning streak. The win snapped a six-game skid for Tech against top-25 teams dating back to its 2021 ACC Championship game victory over No. 15 Florida State.

Miami was able to push out to a 70-64 lead with just under five minutes left, but Tech stayed pesky and caught fire at the right moment, going on a 12-0 run over the final 4:50 to seal the victory.

Offensively, Tech was led by Terry, who finished with 24 points, two shy of his career high, and hit 4-of-5 from downtown while taking six rebounds. Kelly scored 20 points, going a perfect 7-of-7 from the free-throw line, while Coleman contributed 14 points.

Also finishing in double figures was Jalon Moore, who scored 10 to go along with six rebounds. Owning the boards was Rodney Howard, who hauled in eight on the night.

Tech went 17-for-19 from the free throw line, hitting 6-of-8 during its closing run.

#### **Team Trends**

- Tech's three sophomores Miles Kelly, Deebo Coleman and Jalon Moore - who comprised a 2021 signing class ranked 28th in the nation, are currently 1-2-3 on the Yellow Jackets' scoring chart, accounting for 47.1 percent of the Jackets' points this season.
- Kelly and Coleman have taken 148 of Tech's 282 three-point attempts - more than half - and have converted on 36.5 percent of them. The rest of the team has connected on
- Tech started its sixth different lineup this season against Miami. Nine Yellow Jackets have started at least two games this season, and eight of them have started a minimum of six times. Neither of the two Jackets' point guards (Kyle Sturdivant, Deivon Smith) were in the lineup for the first time this season.
- The lineup Tech started against Miami Terry, Coleman, Kelly, Moore and Howard - has been the second-most-used quintet on the floor this season over the last five games (9.6 percent of the time) according to KenPom.com.
- Tech's 39 points in the first half and 70 points in the game against Miami were easily its highest totals in ACC games this season. The Jackets scored 26 at North Carolina (59 for the game), 26 vs. Clemson (66 for the game) and 25 vs. Virginia (56
- Tech scored 13 points in transition against Miami, which had not allowed a fast break point in its last three games (42-0). The Jackets rank No. 3 in the ACC in fast break points per game (12.3).
- Miami entered the game ranked No. 15 in the nation in offensive efficiency, and the Yellow Jackets limited the Hurricanes to 35.3 percent from the floor, under 40 percent in

# **Georgia Tech By the Numbers**

<u>1</u>	SEC Championships
1	NCAA Post-Graduate Scholar
1	Naismith Award winner
2	Final Four appearances
2	ACC regular-season titles
2	ACC Players of the Year
2	National Freshmen of the Year
3	Years a Member of the Metro Conference
4	ACC Championships
1 2 2 2 2 3 4 5 6 6 7 8	First-team All-America players
6	Jersey numbers retired
6	Academic All-Americans
7	NCAA Sweet 16 appearances
8	Wins over teams ranked No. 1
8	NBA lottery picks
12	ACC Rookie of the Year honorees
14	Head coaches in program history
17	NCAA Tournament berths
19	NBA first-round draft picks
25	Total postseason berths (NCAA and NIT)
32	Years a Member of the SEC
43	Years a Member of the ACC
47	Players taken in the NBA Draft
51	Players selected All-ACC
228	Weeks ranked in either AP or Coaches Poll

each half, and 5-of-32 from three-point range.

- Tech's sophomore group of Deebo Coleman, Miles Kelly and Jalon Moore scored 48 of the Yellow Jackets' 76 points against Miami. They had not all scored in double digits in the same game since Dec. 10 at North Carolina.
- Tech ranks No. 2 in the ACC in bench points per game (22.5), but got just four points from its bench against Miami, a season low (previous - 5 at lowa).
- Tech used only eight players against Miami, matching the fewest to see the floor this season (Georgia and Virginia), and got just 43 minutes from the three reserves.
- For the first time in four ACC games, Tech's offensive efficiency rating was above one point per possession (107.1), and for the first time, it held its opponent under that threshold
- Tech leads the ACC and ranks ninth in the nation in three-point defense after limiting Miami to just 5-of-23 from distance. The Jackets' opponents are hitting 26.6 percent on threes for the season in all games. ACC foes have hit 27.1
- Tech went 17-of-19 from the foul line against Miami, missing the last two after a perfect 17-for-17 start. The Jackets had gone 26-for-39 in its first three ACC games (8.9 FTM per game) and had scored 11.7 points per game from the line before that game.
- Tech outrebounded Miami, 46-36, after having been outrebounded by 11.3 over its first three ACC games.

#### **Player Updates**

- Miles Kelly has reached double figures in points in nine straight games, leading the Yellow Jackets in the scoring column in six of those. Kelly has averaged 16.4 points and 3.9 rebounds over that stretch. He has connected on 49-of-107 shots from the floor (45.8 pct.), 27-of-61 from three-point range (44.3 pct.) and 23-of-24 from the foul line across those eight games.
- Kelly has scored 20 points in each of his last two games and is averaging 18.0 points over four ACC games.
- Kelly has hit his last 21 free throw attempts dating back to the lowa game on Nov. 28, when he made the second of his



At home 7-2 76-3i On the road 1-2 21-5i At neutral sites 0-2 5-1; Vs. top-10 opponents 0-0 3-1i Vs. top-25 opponents 1-1 12-3 Vs. teams over .500 4-6 60-8 Vs. teams under .500 3-0 33-1 Vs. teams under .500 1-0 8-1 While in the top 25 0-0 0-1 In November 4-3 23-1; In December 3-3 23-2; In January 1-0 24-2; In January 1-0 24-2; In January 1-0 17-3; In March/April 0-0 15-1 Wearing white uniforms 5-4 69-3; Wearing gold uniforms 3-1 22-3; Wearing gold uniforms 0-1 22-1 Wearing white uniforms 0-1 22-1 Trailling at the half 1-0 3-1 Leading at the half 1-0 3-1 Leading at the half 1-0 3-1 Leading with 5:00 to play 1-5 11-8; Ined at the half 1-0 3-1 Leading with 5:00 to play 1-1 3-1 In overtime games 0-0 4-4 After a bye in the ACC schedule 0-0 3-1 Tech scores 100 or more points 0-0 0-1 Tech scores 100 or more 10-1 Tech scores 100 or 10-1 Tech scores 100 or 10-1 Tech scores		2022-23	CJF
At neutral sites	At home		76-38
Vs. top-10 opponents         0-0         3-14           Vs. top-25 opponents         1-1         12-3           Vs. teams over .500         4-6         60-8           Vs. teams over .500         3-0         33-9           Vs. teams at .500         1-0         8-1           While in the top 25         0-0         0-4           In December         3-3         23-21           In January         1-0         24-21           In December         3-3         23-21           In January         1-0         24-21           In February         0-0         17-3           In March/April         0-0         15-4           Wearing gold uniforms         3-1         22-3           Wearing gold uniforms         0-1         15-1           Wearing gray uniforms         0-0         12-2           Wearing gray uniforms         0-1         2-7-2           Game is decided by 5 pts./fewer or OT         2-1         27-2           Game is decided by 5 pts./fewer or OT         3-1         24-5           Trailing at the half         5-0         75-2           Tealing with 5:00 to play         1-5         11-8           Tiralling with 5:00 to play			21-50
Vs. teams over .500         4-6         60-8           Vs. teams under .500         3-0         33-0           Vs. teams under .500         1-0         8-1           Vs. teams at .500         1-0         8-1           While in the top 25         0-0         0-1           In November         4-3         23-2:           In December         3-3         23-2:           In January         1-0         24-2!           In February         0-0         17-3:           In March/April         0-0         15-3:           Wearing white uniforms         5-4         69-3:           Wearing gold uniforms         3-1         22-3:           Wearing gray uniforms         0-0         12-2:           Wearing gray uniforms         0-1         0-1           Game is decided by 5 pts./fewer or OT         2-1         27-2           Game is decided by 5 pts./fewer or OT         3-1         49-5           Leading at the half         5-0         75-2:           Trailing at the half         1-0         3-1           Leading with 5:00 to play         1-5         11-8           Tied with 5:00 to play         1-5         11-8           Tied with 5:00 to play			5-12
Vs. teams over .500         4-6         60-8           Vs. teams at .500         3-0         33-1           While in the top 25         0-0         0-1           While in the top 25         0-0         0-1           In December         4-3         23-1           In December         3-3         23-2           In January         1-0         24-2           In January         1-0         15-4           Mearing white uniforms         5-4         69-3           Wearing my the curiforms         3-1         22-3           Wearing gold uniforms         3-1         22-3           Wearing gray uniforms         0-1         0-1           Game is decided by 5 pts./fewer or OT         2-1         27-2           Game is decided by 5 pts./fewer or OT         3-1         49-5           Leading at the half         5-0         75-2           Trailing at the half         1-0         3-           Leading with 5:00 to play         1-5         11-8 <td></td> <td></td> <td>3-16</td>			3-16
Vs. teams under .500         3-0         33-1           Vs. teams at .500         1-0         8-1           While in the top 25         0-0         0-1           While in the top 25         0-0         0-1           In November         4-3         23-1:           In December         3-3         23-2:           In January         1-0         24-2!           In February         0-0         17-3:           In March/April         0-0         17-3:           Wearing with te uniforms         5-4         69-3:           Wearing gold uniforms         3-1         22-3:           Wearing gray uniforms         0-0         12-2:           Wearing gray uniforms         0-1         0-0           Game is decided by 5 pts./fewer or OT         2-1         27-2:           Game is decided by 5 pts./fewer or OT         3-1         49-5           Game is decided by 5 pts./fewer or OT         3-1         2-6           Leading at the half         5-0         75-2:           Trailing at the half         1-0         3-1           Leading with 5:00 to play         1-5         11-8:           Tied with 5:00 to play         1-5         11-8:           T			
Vs. teams at .500         1-0         8-1           While in the top 25         0-0         0-1           In November         4-3         23-1:           In December         3-3         23-2:           In January         1-0         24-2:           In February         0-0         17-3:           In March/April         0-0         15-1           Wearing white uniforms         5-4         69-3:           Wearing gold uniforms         3-1         22-3:           Wearing gray uniforms         0-0         12-2:           Wearing gray uniforms         0-1         0-1           Game is decided by 5 pts./fewer or OT         2-1         27-2:           Game is decided by 5 pts./fewer or OT         2-1         27-2:           Game is decided by 10/fewer or OT         3-1         49-5:           Leading at the half         5-0         75-2:           Tiralling at the half         2-6         24-7:           Game is decided by 10/fewer or OT         3-1         49-5:           Leading with 5:00 to play         6-0         87-4           Tiralling at the half         1-0         3-6           Leading with 5:00 to play         1-5         11-8:      <			
While in the top 25         0-0         0-1           In November         4-3         23-1:           In December         3-3         23-2:           In January         1-0         24-2:           In February         0-0         17-3:           In March/April         0-0         15-1           Wearing white uniforms         5-4         69-3:           Wearing gold uniforms         3-1         22-3:           Wearing gray uniforms         0-0         12-2:           Wearing gray uniforms         0-1         0-           Game is decided by 5 pts./fewer or OT         2-1         27-2:           Game is decided by 10/fewer or OT         3-1         49-5!           Leading at the half         5-0         75-2:           Tailing at the half         2-6         24-7           Tied at the half         1-0         3-1           Leading with 5:00 to play         1-0         3-1           Tied at the half         1-0         3-7           Tied at the half         1-0			
In December   3-3   23-24     In January   1-0   24-22     In January   1-0   24-22     In January   1-0   24-22     In February   0-0   17-33     In March/April   0-0   15-4     Wearing white uniforms   5-4   69-38     Wearing gold uniforms   3-1   22-38     Wearing gray uniforms   0-0   12-21     Wearing gray uniforms   0-1   0-1     Game is decided by 5 pts./fewer or OT   2-1   27-27     Game is decided by 10/fewer or OT   3-1   49-51     Leading at the half   5-0   75-22     Trailing at the half   2-6   24-77     Trailing at the half   1-0   3-7     Leading with 5:00 to play   6-0   87-4     Trailing with 5:00 to play   1-1   3-7     Trailing with 5:00 to play   1-1   3-7     In overtime games   0-0   4-7     After a bye in the ACC schedule   0-0   3-7     Tech scores 100 or more points   6-0   73-11     Tech scores 70 or more points   6-0   73-11     Tech scores 100 or more points   0-0   0-7     Tech scores 70 or more   2-5   21-6     Opponent scores fewer than 70   6-1   83-30     Opponent scores fewer than 50   0-0   0-7     Tech shoots 50 pct. or better   2-0   40-9     Opponent scores fewer than 50   0-0   0-7     Tech has a lower FG% than opponent   7-0   94-22     Tech has a lower FG% than opponent   7-0   94-22     Tech has fewer 3-point FGs   5-1   43-2     Tech has fewer 3-point FGs   1-3   44-6     3-point FGs are even   0-0   6-1     Tech attempts more FT than opponent   7-1   5-3     Tech has fewer 3-point FGs   1-3   44-6     3-point FGs are even   0-0   6-1     Tech attempts more FT than opponent   7-1   5-3     Tech has more assists than turnovers   6-1   6-3     Tech smore turnovers than opponent   7-1   5-3     Tech smore turnovers than opponent   7-1   5-3     Tech attempts more FT than opponent   7-1   5-3     Tech attempts more			0-0
In December   3-3   23-24     In January   1-0   24-22     In January   1-0   24-22     In January   1-0   24-22     In February   0-0   17-33     In March/April   0-0   15-4     Wearing white uniforms   5-4   69-38     Wearing gold uniforms   3-1   22-38     Wearing gray uniforms   0-0   12-21     Wearing gray uniforms   0-1   0-1     Game is decided by 5 pts./fewer or OT   2-1   27-27     Game is decided by 10/fewer or OT   3-1   49-51     Leading at the half   5-0   75-22     Trailing at the half   2-6   24-77     Trailing at the half   1-0   3-7     Leading with 5:00 to play   6-0   87-4     Trailing with 5:00 to play   1-1   3-7     Trailing with 5:00 to play   1-1   3-7     In overtime games   0-0   4-7     After a bye in the ACC schedule   0-0   3-7     Tech scores 100 or more points   6-0   73-11     Tech scores 70 or more points   6-0   73-11     Tech scores 100 or more points   0-0   0-7     Tech scores 70 or more   2-5   21-6     Opponent scores fewer than 70   6-1   83-30     Opponent scores fewer than 50   0-0   0-7     Tech shoots 50 pct. or better   2-0   40-9     Opponent scores fewer than 50   0-0   0-7     Tech has a lower FG% than opponent   7-0   94-22     Tech has a lower FG% than opponent   7-0   94-22     Tech has fewer 3-point FGs   5-1   43-2     Tech has fewer 3-point FGs   1-3   44-6     3-point FGs are even   0-0   6-1     Tech attempts more FT than opponent   7-1   5-3     Tech has fewer 3-point FGs   1-3   44-6     3-point FGs are even   0-0   6-1     Tech attempts more FT than opponent   7-1   5-3     Tech has more assists than turnovers   6-1   6-3     Tech smore turnovers than opponent   7-1   5-3     Tech smore turnovers than opponent   7-1   5-3     Tech attempts more FT than opponent   7-1   5-3     Tech attempts more	In November	4-3	23-12
In January 1-0 24-2! In February 0-0 17-3: In Marcht/April 0-0 15-1   Wearing white uniforms 5-4 69-3: Wearing gold uniforms 3-1 22-3: Wearing gold uniforms 0-0 12-2: Wearing gray uniforms 0-0 12-2: Wearing gray uniforms 0-1 0-1   Game is decided by 5 pts./fewer or OT 2-1 27-2: Game is decided by 10/fewer or OT 3-1 49-5: Trailing at the half 2-6 24-7: Trailing at the half 1-0 3: Leading with 5:00 to play 1-5 11-8: Tried at the half 1-0 3: Leading with 5:00 to play 1-5 11-8: Tried with 5:00 to play 1-6 0 3-1   Tech scores 100 or more points 0-0 0-7   Tech scores 100 or more points 0-0 0-7   Tech scores 70 or more points 0-0 0-7   Opponent scores 70 or more 2-5 21-6: Opponent scores 70 or more 2-5 21-6: Opponent scores fewer than 70 0-1 83-3: Opponent scores fewer than 70 0-1 83-3: Opponent scores fewer than 50 0-0 0-0 0-1   Tech shoots 50 pct. or better 1-1 7-2: Opponent shoots under 40 pct. 1-1 7-2: Opponent 3-2: Opponent 3-2: Opponent 3-2: Opponent 3-2: Opponent 3-2: Opponent 3-2: Opponent 3-			
In February			24-25
Wearing white uniforms         5-4         69-3           Wearing gold uniforms         3-1         22-3           Wearing gray uniforms         0-0         12-24           Wearing gray uniforms         0-1         0-1           Game is decided by 5 pts./fewer or OT         2-1         27-2           Game is decided by 10/fewer or OT         3-1         49-51           Leading at the half         5-0         75-2;           Trailing at the half         2-6         24-7           Tied at the half         1-0         3-1           Leading with 5:00 to play         1-5         11-8           Tied with 5:00 to play         1-5         11-8           Tirailing with 5:00 to play         1-1         3-1           Ind overtime games         0-0         4-           After a bye in the ACC schedule         0-0         3-           Tech scores 100 or more points         0-0         0-           Tech scores 70 or more points         0-0         0-           Tech scores 100 or more points         0-0         0-           Opponent scores fewer than 70 points         2-6         30-8           Opponent scores fewer than 70         6-1         83-3           Opponent scores fewer than	In February	0-0	17-32
Wearing gold uniforms         3-1         22-3:           Wearing navy uniforms         0-0         12-2!           Wearing gray uniforms         0-1         0-           Game is decided by 5 pts./fewer or OT         2-1         27-2           Game is decided by 10/fewer or OT         3-1         49-5!           Leading at the half         5-0         75-2:           Trailing at the half         1-0         3-1           Leading with 5:00 to play         6-0         87-1           Tidling with 5:00 to play         1-5         11-8           Tied my with 5:00 to play         1-1         3-1           Tied my with 5:00 to play         1-1         3-1           Tied my with 5:00 to play         1-1         3-1           Tied my be in the ACC schedule         0-0         4-1           Tiech scores 100 or more points         6-0         0-1           Tech scores 70 or more points         6-0         0-1           Tech scores 70 or more points         6-0         0-0           Opponent scores 100 or more points         0-0         0-0           Opponent scores 70 or more         2-5         21-6           Opponent scores fewer than 70         6-1         83-3           Oppon	In March/April	0-0	15-8
Wearing navy uniforms         0-0         12-24           Wearing gray uniforms         0-1         0-1           Game is decided by 5 pts./fewer or OT         2-1         27-2           Game is decided by 10/fewer or OT         3-1         49-51           Leading at the half         5-0         75-2;           Trailing at the half         2-6         24-7/           Tired at the half         1-0         3-;           Leading with 5:00 to play         6-0         87-4           Triailing with 5:00 to play         1-5         11-8           Tied at the half         1-0         3-           Leading with 5:00 to play         1-5         11-8           Tied at the half         1-0         3-           Leading with 5:00 to play         1-5         11-8           Tied at the half         1-0         3-           Leading with 5:00 to play         1-1         3-           Tied at the half         1-0         3-           Leading with 5:00 to play         1-5         11-8           Tied at the half         1-0         3-           Leading with 5:00 to play         1-5         1-1           Tied has cover         0-0 or         0-	Wearing white uniforms	5-4	69-39
Wearing gray uniforms         0-1         0-1           Game is decided by 5 pts./fewer or 0T         2-1         27-2'           Game is decided by 10/fewer or 0T         3-1         49-50           Leading at the half         5-0         75-2'           Trailing at the half         2-6         24-7'           Tied at the half         1-0         3-           Leading with 5:00 to play         1-5         11-8'           Tied with 5:00 to play         1-1         3-           Ided with 5:00 to play         1-1         3-           In overtime games         0-0         4-           After a bye in the ACC schedule         0-0         3-           Tech scores 100 or more points         0-0         0-           Tech scores 100 or more points         6-0         73-11           Tech scores 70 or more points         0-0         0-           Opponent scores 70 or more points         0-0         0-           Opponent scores 100 or more points         0-0         0-           Opponent scores 6wer than 70 points         2-6         30-8'           Opponent scores fewer than 70         6-1         83-3'           Opponent scores fewer than 70         6-1         83-3'           O	Wearing gold uniforms		22-32
Game is decided by 5 pts./fewer or OT 2-1 27-2 Game is decided by 10/fewer or OT 3-1 49-5/ Game is decided by 10/fewer or OT 3-1 49-5/ Izailing at the half 5-0 75-2; Izailing at the half 2-6 24-7/ Izailing at the half 1-0 3-7/ Izailing with 5:00 to play 1-5 11-8/ Izailing with 5:00 to play 1-5 11-8/ Izailing with 5:00 to play 1-1 3-7/ Izailing with 5:0			
Game is decided by 10/fewer or OT         3-1         49-50           Leading at the half         5-0         75-2:           Trailing at the half         2-6         24-7:           Tided at the half         1-0         3-1           Leading with 5:00 to play         6-0         87-1           Trailing with 5:00 to play         1-5         11-8:           Tied with 5:00 to play         1-1         3-1           Ind overtime games         0-0         4-1           After a bye in the ACC schedule         0-0         3-3           Tech scores 100 or more points         0-0         0-1           Tech scores 70 or more points         6-0         73-1           Tech scores 70 or more points         6-0         0-7           Tech scores fewer than 70 points         0-0         0-0           Opponent scores 100 or more points         0-0         0-0           Opponent scores 70 or more         2-5         21-6           Opponent scores 70 or more         2-5         21-6           Opponent scores 70 or more         2-5         21-6           Opponent scores fewer than 70         0-1         83-3           Opponent scores 6wer than 70         0-1         8-2           Tech sho	Wearing gray uniforms	0-1	0-1
Leading at the half	Game is decided by 5 pts./fewer or OT		27-27
Trailing at the half Trailing at the half Treat the half Treat the half Trailing with 5:00 to play Treating with 5:00 or more points Treating with 5:00 or better Treating with 5:	Game is decided by 10/fewer or OT	3-1	49-50
Trailing at the half Trailing at the half Treat the half Treat the half Trailing with 5:00 to play Treating with 5:00 or more points Treating with 5:00 or better Treating with 5:	Leading at the half		75-22
Leading with 5:00 to play         6-0         87-4           Trailing with 5:00 to play         1-5         11-8           Tied with 5:00 to play         1-5         11-8           Tied with 5:00 to play         1-1         3-1           In overtime games         0-0         4-4           After a bye in the ACC schedule         0-0         3-3           Tech scores 100 or more points         0-0         0-7           Tech scores 70 or more points         6-0         73-11           Tech scores fewer than 70 points         0-6         30-8           Opponent scores 100 or more points         0-0         0-7           Opponent scores 70 or more         2-5         21-6           Opponent scores 70 or more         2-5         21-6           Opponent scores fewer than 70         6-1         83-3           Opponent scores fewer than 50         0-0         4-6	Trailing at the half		24-76
Trailing with 5:00 to play 1-5 11-8! Tied with 5:00 to play 1-1 3-1	Tied at the half		
Tied with 5:00 to play         1-1         3           In overtime games         0-0         4-           After a bye in the ACC schedule         0-0         3-           Tech scores 100 or more points         0-0         0-           Tech scores 70 or more points         6-0         73-18           Tech scores fewer than 70 points         2-6         30-8           Opponent scores 100 or more points         0-0         0-           Opponent scores fewer than 70 points         0-0         0-           Opponent scores fewer than 70         6-1         83-3           Opponent scores fewer than 70         6-1         8-2           Tech shoots 50 pct. or better         2-0         40-4           Opponent shoots under 40 pct.         6-0         60-2           Tech has a lower FG% than opponent         7-0         94-2           Tech has a lower FG% than opponent         7-0	Leading with 5:00 to play		
In overtime games	Iralling with 5:00 to play		
After a bye in the ACC schedule  O-0  3-:  Tech scores 100 or more points  O-0  Tech scores 70 or more points  6-0  73-1:  Tech scores fewer than 70 points  Opponent scores 100 or more points  Opponent scores 100 or more  Opponent scores 70 or more  Opponent scores 100 or more  Opponent scores fewer than 70  Opponent scores fewer than 70  Opponent scores fewer than 50  Opponent shoots 50 pct. or better  Opponent shoots 50 pct. or better  1-1  Tech sha a higher FG% than opponent  Tech has a lower FG% than opponent  Tech has a lower FG% than opponent  1-6  2-7  Tech has more 3-point FGs  1-3  3-point FGs are even  O-0  O-1  Tech attempts more FT than opponent  5-1  G9-2!  Tech attempts fewer FT than opponent  5-1  Opponent outrebounds opponent  5-0  6-1  Tech outrebounds opponent  5-0  6-1  Tech has fewer turnovers than opponent  7-1  55-31  Tech has fewer turnovers than opponent  7-1  Tech has fewer touls  Committing more fouls  A Jacket scores 20 or more  0-2  5-4  4/more Jackets score in double figures  7-1  5-1:14  A Jacket scores 30 or more  0-2  Tech has more bench points  4-4  4-5-4			
Tech scores 70 or more points         6-0         73-18           Tech scores fewer than 70 points         2-6         30-8           Opponent scores 100 or more         2-5         21-6           Opponent scores 70 or more         2-5         21-6           Opponent scores fewer than 70         6-1         83-3           Opponent scores fewer than 50         0-0         4-1           Opponent scores fewer than 50         0-0         4-1           Tech shoots 50 pct. or better         2-0         40-1           Opponent shoots 50 pct. or better         1-1         7-2           Opponent shoots under 40 pct.         6-0         60-2           Tech has a higher FG% than opponent         7-0         94-2           Tech has a lower FG% than opponent         1-6         5-7           FG percentage is even         0-0         0-6           Tech has more 3-point FGs         5-1         43-2           Tech has fewer 3-point FGs         1-3         44-6           3-point FGs are even         2-2         15-1           Tech attempts more FT than opponent         5-1         69-2           Tech attempts fewer FT than opponent         5-0         54-2           Opponent outrebounds opponent         5-0			3-3
Tech scores 70 or more points         6-0         73-18           Tech scores fewer than 70 points         2-6         30-8           Opponent scores 100 or more         2-5         21-6           Opponent scores 70 or more         2-5         21-6           Opponent scores fewer than 70         6-1         83-3           Opponent scores fewer than 50         0-0         4-1           Opponent scores fewer than 50         0-0         4-1           Tech shoots 50 pct. or better         2-0         40-1           Opponent shoots 50 pct. or better         1-1         7-2           Opponent shoots under 40 pct.         6-0         60-2           Tech has a higher FG% than opponent         7-0         94-2           Tech has a lower FG% than opponent         1-6         5-7           FG percentage is even         0-0         0-6           Tech has more 3-point FGs         5-1         43-2           Tech has fewer 3-point FGs         1-3         44-6           3-point FGs are even         2-2         15-1           Tech attempts more FT than opponent         5-1         69-2           Tech attempts fewer FT than opponent         5-0         54-2           Opponent outrebounds opponent         5-0	Tach coarse 100 or more points	0.0	0.1
Tech scores fewer than 70 points         2-6         30-8:           Opponent scores 100 or more points         0-0         0-5           Opponent scores 70 or more         2-5         21-6:           Opponent scores fewer than 70         6-1         83-3:           Opponent scores fewer than 50         0-0         4-6           Tech shoots 50 pct. or better         2-0         40-4           Opponent shoots 50 pct. or better         1-1         7-2           Opponent shoots 50 pct. or better         1-1         7-2           Opponent shoots 10 pct. or better         1-1         7-2           Opponent shoots 50 pct. or better         1-1         7-2           Opponent shoots 10 pct. or better         1-1         7-2           Opponent shoots 10 pct. or better         1-1         7-2           Opponent shoots 10 pct. or better         1-0         60-2           Tech has a higher F6% than opponent         7-6         60-2           Tech has a lower F6% than opponent         1-6         5-7           FG percentage is even         0-0         0-0           Tech has more 3-point FGs         1-3         44-6           3-point FGs are even         2-2         15-1           Tech has fewer FT than opponent			
Opponent scores 100 or more points         0-0         0-1           Opponent scores 70 or more         2-5         21-6           Opponent scores fewer than 70         6-1         83-3           Opponent scores fewer than 50         0-0         4-1           Tech shoots 50 pct. or better         2-0         40-1           Opponent shoots 50 pct. or better         1-1         7-2           Opponent shoots 10 pct. or better         1-1         7-2           Opponent shoots under 40 pct.         6-0         60-2           Tech has a higher FG% than opponent         7-0         94-2           Tech has a lower FG% than opponent         1-6         5-7           FG percentage is even         0-0         0-1           Tech has more 3-point FGs         5-1         43-2           Tech has fewer 3-point FGs         1-3         44-6           3-point FGs are even         2-2         15-1           Tech attempts more FT than opponent         5-1         69-2           Tech attempts fewer FT than opponent         5-1         69-2           Tech attempts fewer FT than opponent         5-0         54-2           Opponent outrebounds opponent         5-0         54-2           Opponent outrebounds Tech         3-6 <td></td> <td></td> <td></td>			
Opponent scores 70 or more         2-5         21-6:           Opponent scores fewer than 70         6-1         83-3:           Opponent scores fewer than 50         0-0         4-1           Tech shoots 50 pct. or better         2-0         40-1           Opponent shoots 50 pct. or better         1-1         7-20           Opponent shoots under 40 pct.         6-0         60-2           Tech has a higher FG% than opponent         7-0         94-2:           Tech has a lower FG% than opponent         1-6         5-7           FG percentage is even         0-0         0-2           Tech has more 3-point FGs         5-1         43-2.           Tech has fewer 3-point FGs         1-3         44-6.           3-point FGs are even         2-2         15-1.           Tech attempts more FT than opponent         5-1         69-2:           Tech attempts fewer FT than opponent         3-5         27-70           Tere throw attempts are even         0-0         6-1           Tech outrebounds opponent         5-0         54-2           Opponent outrebounds Tech         3-6         42-7           Rebounds are even         0-0         6-1           Tech has fewer turnovers than opponent         1-3         4			0-2
Opponent scores fewer than 50         0-0         4-1           Tech shoots 50 pct. or better         2-0         40-1           Opponent shoots 50 pct. or better         1-1         7-20           Opponent shoots under 40 pct.         6-0         60-2           Tech has a higher FG% than opponent         7-0         94-20           Tech has a lower FG% than opponent         1-6         5-7           FG percentage is even         0-0         0-6           Tech has more 3-point FGs         5-1         43-20           Tech has fewer 3-point FGs         1-3         44-6           3-point FGs are even         2-2         15-1           Tech attempts more FT than opponent         5-1         69-2           Tech attempts fewer FT than opponent         3-5         27-70           Free throw attempts are even         0-0         6-1           Tech outrebounds opponent         5-0         54-2           Opponent outrebounds Tech         3-6         42-7           Rebounds are even         0-0         6-           Tech has fewer turnovers than opponent         7-1         55-3           Tech has more assists than turnovers         6-1         68-3           Committing more fouls         1-4         28-6<	Opponent scores 70 or more	2-5	21-63
Tech shoots 50 pct. or better	Opponent scores fewer than 70	6-1	83-36
Opponent shoots 50 pct. or better         1-1         7-20           Opponent shoots under 40 pct.         6-0         60-2           Tech has a higher FG% than opponent         7-0         94-20           Tech has a lower FG% than opponent         1-6         5-7           FG percentage is even         0-0         0-5           Tech has more 3-point FGs         5-1         43-20           Tech has fewer 3-point FGs         1-3         44-60           3-point FGs are even         2-2         15-12           Tech attempts more FT than opponent         5-1         69-20           Tech attempts fewer FT than opponent         3-5         27-70           Tere throw attempts are even         0-0         6-0           Tech outrebounds opponent         5-0         54-2           Opponent outrebounds Tech         3-6         42-7           Rebounds are even         0-0         6-1           Tech has fewer turnovers than opponent         7-1         55-3           Tech has more turnovers than opponent         1-3         43-5           Tech has more assists than turnovers         6-1         68-3           Committing more fouls         1-4         28-6           Committing fewer fouls         1-4 <td< td=""><td>Opponent scores fewer than 50</td><td>0-0</td><td>4-(</td></td<>	Opponent scores fewer than 50	0-0	4-(
Opponent shoots under 40 pct.         6-0         60-2           Tech has a higher FG% than opponent         7-0         94-2:           Tech has a lower FG% than opponent         1-6         5-7           FG percentage is even         0-0         0-3           Tech has more 3-point FGs         5-1         43-2:           Tech has fewer 3-point FGs         1-3         44-6:           3-point FGs are even         2-2         15-1:           Tech attempts more FT than opponent         5-1         69-2:           Tech attempts fewer FT than opponent         3-5         27-7:           Free throw attempts are even         0-0         6-4           Tech outrebounds opponent         5-0         54-2:           Opponent outrebounds Tech         3-6         42-7.           Rebounds are even         0-0         6-           Tech has fewer turnovers than opponent         7-1         55-3           Tech has more turnovers than opponent         1-3         43-5           Turnovers are even         0-2         5-4           Tech has more assists than turnovers         6-1         68-3           Committing more fouls         1-4         28-6i           Committing fewer fouls         4-1         63-2!		2-0	40-9
Tech has a higher FG% than opponent         7-0         94-2!           Tech has a lower FG% than opponent         1-6         5-7           FG percentage is even         0-0         0-1           Tech has more 3-point FGs         5-1         43-2!           Tech has fewer 3-point FGs         1-3         44-6!           3-point FGs are even         2-2         15-1!           Tech attempts more FT than opponent         5-1         69-2!           Tech attempts fewer FT than opponent         3-5         27-7!           Free throw attempts are even         0-0         6-1           Tech outrebounds opponent         5-0         54-2'           Opponent outrebounds Tech         3-6         42-7.           Rebounds are even         0-0         6-           Tech has fewer turnovers than opponent         7-1         55-3           Tech has more turnovers than opponent         1-3         43-5!           Turnovers are even         0-2         5-1           Tech has more assists than turnovers         6-1         68-3           Committing more fouls         1-4         28-6!           Committing fewer fouls         4-1         63-2!           Fouls are even         3-1         11-1!      <			7-20
Tech has a lower FG% than opponent         1-6         5-7           FG percentage is even         0-0         0-3           Tech has more 3-point FGs         5-1         43-2           Tech has fewer 3-point FGs         1-3         44-6           3-point FGs are even         2-2         15-1           Tech attempts more FT than opponent         5-1         69-2           Tech attempts fewer FT than opponent         3-5         27-70           Free throw attempts are even         0-0         6-1           Tech outrebounds opponent         5-0         54-2           Opponent outrebounds Tech         3-6         42-7           Rebounds are even         0-0         6-           Tech has fewer turnovers than opponent         7-1         55-3           Tech has more turnovers than opponent         1-3         43-5           Turnovers are even         0-2         5-1           Tech has more assists than turnovers         6-1         68-3           Committing more fouls         1-4         28-6           Committing fewer fouls         4-1         63-2           Fouls are even         3-1         11-1           4/more Jackets scores 20 or more         0-2         5-4 <td< td=""><td></td><td>6-0</td><td></td></td<>		6-0	
FG percentage is even 0-0 0-1  Tech has more 3-point FGs 5-1 43-2-1  Tech has fewer 3-point FGs 1-3 44-6: 3-point FGs are even 2-2 15-1:  Tech attempts more FT than opponent 5-1 69-2: Tech attempts fewer FT than opponent 3-5 27-7: Tech attempts are even 0-0 6-1  Tech outrebounds opponent 5-0 54-2: Opponent outrebounds Tech 3-6 42-7: Rebounds are even 0-0 6-1  Tech has fewer turnovers than opponent 7-1 55-3: Tech has fewer turnovers than opponent 1-3 43-5: Tech has more turnovers than opponent 1-3 43-5: Tech has more assists than turnovers 6-1 68-3  Committing more fouls 1-4 28-6: Committing fewer fouls 4-1 63-2: Fouls are even 3-1 11-1:  4/more Jackets score in double figures 7-1 51-1: A Jacket scores 20 or more 0-2 58-4: A Jacket scores 30 or more 0-0 7-5  Scoring more bench points 4-4 45-44			
Tech has fewer 3-point FGs 5-1 43-2: Tech has fewer 3-point FGs 1-3 44-6: 3-point FGs are even 2-2 15-1: Tech attempts more FT than opponent 5-1 69-2: Tech attempts fewer FT than opponent 3-5 27-7: Tech attempts fewer FT than opponent 3-5 27-7: Tech attempts are even 0-0 6- Tech outrebounds opponent 5-0 54-2: Opponent outrebounds Tech 3-6 42-7: Rebounds are even 0-0 6- Tech has fewer turnovers than opponent 1-3 43-5: Tech has more turnovers than opponent 1-3 43-5: Turnovers are even 0-2 5-1 Tech has more assists than turnovers 6-1 68-3 Committing more fouls 1-4 28-6i Committing fewer fouls 1-1  4/more Jackets score in double figures 7-1 51-1: A Jacket scores 20 or more 0-2 58-4: A Jacket scores 30 or more 0-0 7-5 Scoring more bench points 4-4 45-44			5-71 0-2
Tech has fewer 3-point FGs         1-3         44-6           3-point FGs are even         2-2         15-1           Tech attempts more FT than opponent         5-1         69-2           Tech attempts fewer FT than opponent         3-5         27-7           Free throw attempts are even         0-0         6-1           Tech outrebounds opponent         5-0         54-2           Opponent outrebounds Tech         3-6         42-7           Rebounds are even         0-0         6-           Tech has fewer turnovers than opponent         7-1         55-3           Tech has more turnovers than opponent         1-3         43-5           Turnovers are even         0-2         5-4           Tech has more assists than turnovers         6-1         68-3           Committing more fouls         1-4         28-6           Committing fewer fouls         4-1         63-2           Fouls are even         3-1         11-1           4/more Jackets scores 20 or more         0-2         58-4           A Jacket scores 20 or more         0-0         7-5           Scoring more bench points         4-4         45-4			
3-point FGs are even         2-2         15-13           Tech attempts more FT than opponent         5-1         69-28           Tech attempts fewer FT than opponent         3-5         27-74           Free throw attempts are even         0-0         6-4           Tech outrebounds opponent         5-0         54-2           Opponent outrebounds Tech         3-6         42-7           Rebounds are even         0-0         6-           Tech has fewer turnovers than opponent         7-1         55-3           Tech has more turnovers than opponent         1-3         43-5           Turnovers are even         0-2         5-4           Tech has more assists than turnovers         6-1         68-3           Committing more fouls         1-4         28-6           Committing fewer fouls         4-1         63-2           Fouls are even         3-1         11-1           4/more Jackets scores 20 or more         0-2         58-4           A Jacket scores 20 or more         0-0         7-5           Scoring more bench points         4-4         45-44			
Tech attempts more FT than opponent         5-1         69-2:           Tech attempts fewer FT than opponent         3-5         27-7:           Free throw attempts are even         0-0         6-1           Tech outrebounds opponent         5-0         54-2:           Opponent outrebounds Tech         3-6         42-7:           Rebounds are even         0-0         6-           Tech has fewer turnovers than opponent         7-1         55-3(           Tech has more turnovers than opponent         1-3         43-5:           Turnovers are even         0-2         5-1           Tech has more assists than turnovers         6-1         68-3           Committing more fouls         1-4         28-6i           Committing fewer fouls         4-1         63-2:           Fouls are even         3-1         11-1           4/more Jackets scores 20 or more         0-2         58-4!           A Jacket scores 20 or more         0-2         58-4!           A Jacket scores 30 or more         0-0         7-5           Scoring more bench points         4-4         45-4!			
Tech attempts fewer FT than opponent         3-5         27-76           Free throw attempts are even         0-0         6-6           Tech outrebounds opponent         5-0         54-2           Opponent outrebounds Tech         3-6         42-7           Rebounds are even         0-0         6-           Tech has fewer turnovers than opponent         7-1         55-31           Tech has more turnovers than opponent         1-3         43-55           Turnovers are even         0-2         5-4           Tech has more assists than turnovers         6-1         68-3           Committing more fouls         1-4         28-61           Committing fewer fouls         4-1         63-24           Fouls are even         3-1         11-11           4/more Jackets score in double figures         7-1         51-15           A Jacket scores 20 or more         0-2         58-44           A Jacket scores 30 or more         0-0         7-5           Scoring more bench points         4-4         45-44			10 12
Free throw attempts are even         0-0         6-1           Tech outrebounds opponent         5-0         54-2'           Opponent outrebounds Tech         3-6         42-7'           Rebounds are even         0-0         6-           Tech has fewer turnovers than opponent         7-1         55-3'           Tech has more turnovers than opponent         1-3         43-5'           Turnovers are even         0-2         5-4           Tech has more assists than turnovers         6-1         68-3'           Committing more fouls         1-4         28-6'           Committing fewer fouls         4-1         63-2'           Fouls are even         3-1         11-11           4/more Jackets score in double figures         7-1         51-1'           A Jacket scores 20 or more         0-2         58-4'           A Jacket scores 30 or more         0-0         7-1           Scoring more bench points         4-4         45-4'	Tech attempts more FT than opponent		69-25
Tech outrebounds opponent	Tech attempts fewer FT than opponent  Free throw attempts are even		
Opponent outrebounds Tech         3-6         42-74           Rebounds are even         0-0         6-           Tech has fewer turnovers than opponent         7-1         55-36           Tech has more turnovers than opponent         1-3         43-55           Turnovers are even         0-2         5-           Tech has more assists than turnovers         6-1         68-3           Committing more fouls         1-4         28-61           Committing fewer fouls         4-1         63-25           Fouls are even         3-1         11-11           4/more Jackets score in double figures         7-1         51-13           A Jacket scores 20 or more         0-2         58-41           A Jacket scores 30 or more         0-0         7-5           Scoring more bench points         4-4         45-44	·		
Rebounds are even         0-0         6-           Tech has fewer turnovers than opponent         7-1         55-3t           Tech has more turnovers than opponent         1-3         43-5t           Turnovers are even         0-2         5-5t           Tech has more assists than turnovers         6-1         68-3t           Committing more fouls         1-4         28-6t           Committing fewer fouls         4-1         63-2t           Fouls are even         3-1         11-1t           4/more Jackets score in double figures         7-1         51-1s           A Jacket scores 20 or more         0-2         58-4t           A Jacket scores 30 or more         0-0         7-5           Scoring more bench points         4-4         45-4t			54-27
Tech has fewer turnovers than opponent			6-1
Tech has more turnovers than opponent         1-3         43-54           Turnovers are even         0-2         5-4           Tech has more assists than turnovers         6-1         68-3           Committing more fouls         1-4         28-64           Committing fewer fouls         4-1         63-24           Fouls are even         3-1         11-10           4/more Jackets score in double figures         7-1         51-19           A Jacket scores 20 or more         0-2         58-44           A Jacket scores 30 or more         0-0         7-3           Scoring more bench points         4-4         45-44	Tech has fewer turnovers than appearant	7.1	EE 24
Turnovers are even         0-2         5-1           Tech has more assists than turnovers         6-1         68-3           Committing more fouls         1-4         28-6i           Committing fewer fouls         4-1         63-2:           Fouls are even         3-1         11-1i           4/more Jackets score in double figures         7-1         51-1s           A Jacket scores 20 or more         0-2         58-4s           A Jacket scores 30 or more         0-0         7-5           Scoring more bench points         4-4         45-4i	Tech has more turnovers than opponent	1-3	
Tech has more assists than turnovers         6-1         68-3           Committing more fouls         1-4         28-6i           Committing fewer fouls         4-1         63-29           Fouls are even         3-1         11-10           4/more Jackets score in double figures         7-1         51-15           A Jacket scores 20 or more         0-2         58-44           A Jacket scores 30 or more         0-0         7-5           Scoring more bench points         4-4         45-44			5-8
Committing fewer fouls         4-1         63-28           Fouls are even         3-1         11-10           4/more Jackets score in double figures         7-1         51-19           A Jacket scores 20 or more         0-2         58-48           A Jacket scores 30 or more         0-0         7-1           Scoring more bench points         4-4         45-44			68-31
Committing fewer fouls         4-1         63-28           Fouls are even         3-1         11-10           4/more Jackets score in double figures         7-1         51-19           A Jacket scores 20 or more         0-2         58-48           A Jacket scores 30 or more         0-0         7-1           Scoring more bench points         4-4         45-44	Committing more fouls	1-4	28-66
Fouls are even         3-1         11-10           4/more Jackets score in double figures         7-1         51-19           A Jacket scores 20 or more         0-2         58-49           A Jacket scores 30 or more         0-0         7-5           Scoring more bench points         4-4         45-40			63-25
A Jacket scores 20 or more 0-2 58-44 A Jacket scores 30 or more 0-0 7-4 Scoring more bench points 4-4 45-44			11-10
A Jacket scores 20 or more 0-2 58-44 A Jacket scores 30 or more 0-0 7-4 Scoring more bench points 4-4 45-44	4/more Jackets score in double figures	7-1	51-19
A Jacket scores 30 or more 0-0 7-5 Scoring more bench points 4-4 45-46			
	A Jacket scores 30 or more		7-5
	Scoring more bench points	4-4	45-40

two attempts. He was 7-fot-7 against Miami and is 14-for-14 over Tech's last three games.

- Lance Terry missed his career high for points by two when he missed two free throw attempts in the closing seconds against Miami. He still finished with 24 points, his best effort as a Yellow Jackets and his sixth career 20-point game. His previous high for an ACC game this season was nine Dec. 10 at North Carolina, and his previous high this season was the 16 he scored in the opener against Clayton State. Terry hit 8-of-13 shots from the floor, 4-of-5 threes and 4-of-6 from the free throw line against the Hurricanes.
- The last time two Tech players scored 20 points or more in the same game was Nov. 19, 2021 at Georgia (Michael Devoe 37, Jordan Usher 21).
- Terry played all 40 minutes against Miami, the first time a Tech player has played the full 40 minutes in a regulation game since Michael Devoe did so against Wisconsin on Dec. 1 of last season
- Jalon Moore has reached double figures in eight of last nine games, missing only against Virginia on Dec. 31 (two points). He has averaged 11.7 points per game over that stretch, and hit 51.7 percent of his field goal tries (38-of-74).
- Deebo Coleman scored 14 points against Miami for his highest point total since scoring 14 Nov. 26 against North Alabama. His only double-figure game since then had been his 13-point effort at North Carolina on Dec. 10.
- Rodney Howard has connected on 26-of-34 shots from the floor dating back to Nov. 23 vs. Marquette, covering nine games. That includes a streak of 13 consecutive makes from his last two attempts of the Northeastern game through his first four of the Alabama State game (4-for-4 vs. Georgia, 3-for-3 at North Carolina). For the season he has connected on 65.3 percent (32-of-49).

#### **General Storylines**

- 108th season Georgia Tech is playing its 108th season of basketball in 2022-23, having compiled an all-time on-court record of 1,430-1,293 (22 wins and one loss from the 2016-17 and 2017-18 seasons were vacated by the NCAA Committee on Infractions).
- Tech in the ACC Tech is playing its 44th season as a member of the Atlantic Coast Conference, having won the conference championship in 1985, 1990, 1993 and 2021. Prior to that, Tech competed in the Metro Conference for three seasons from 1975-78, was an independent from 1964-75, and was a member of the Southeastern Conference for 32 years from 1932-64, winning one title in 1938.
- Tech is playing its seventh season under head coach Josh Pastner, who has built the Tech program based on a "get old and stay old" philosophy, elevating the talent level incrementally through ever-improving high school recruiting and attracting transfers who went to high school in the Atlanta area.
- Georgia Tech has been projected to finish last in the ACC standings by a vote of the conference's official media panel before the season. Last season, Tech was projected to finish 10th and wound up 14th, the first time under Pastner that the Yellow Jackets finished below projections. In the prior three seasons, the Jackets surpassed expectations, having been picked to finish 13th, 12th and ninth, respectively, before eventually finishing 10th, fifth and fourth in the regular season.
- Tech lost its top two scorers in seniors Michael Devoe and Jordan Usher, but returns eight of the next 10 players.
   Tech's returning scholarship players combined to start 100 games in 2021-22, and logged 53.8 percent of the minutes played.
- Four seniors, all rotation players, completed their Tech careers in 2021-22 and graduated in May. Michael Devoe (Ontario c/lippers/G League) and Jordan Usher (Turkey) are playing professional basketball. Khalid Moore (Fordham) and Bubba Parham (Samford) elected to enter the transfer portal and pursue graduate transfer opportunities for their final season of elioibility.

### A Make-or-Miss Game

Georgia Tech's offensive rankings vs. the ACC under Josh Pastner (ACC regular season games only)

Year	PPG	FG Pct.	3pt FG Pct.
2021-22	66.0 (12)	.428 (10)	.325 (11)
2020-21	71.8 (6)	.482 (2)	.360 (3)
2019-20	69.9 (9)	.462 (2)	.341 (6)
2018-19	60.7 (15)	.426 (8)	.306 (12)
2017-18	63.6 (14)	.419 (12)	.312 (15)
2016-17	65.1 (14)	.434 (14)	.309 (15)

#### **Jackets At-A-Glance**

Georgia Tech has returned eight players who logged significant playing time during 2021-22, as it looks to replace the scoring punch of of **Michael Devoe** and **Jordan Usher**, who combined to average more than 32 points per game in the Yellow Jackets' 12-20 campaign.

Among the eight key letterwinners returning are two starters from the 2021-22 squad, both seniors in 6-3 point guard **Kyle Sturdivant** (7.6 ppg, 2.3 apg) and 6-11 center **Rodney Howard** (6.5 ppg, 5.1 rpg), as well as the backup point guard, 6-1 junior **Deivon Smith** (5.7 ppg, 2.0 apg) and a rising trio of sophomore perimeter players in 6-6 **Dallan "Deebo" Coleman** (6.2 ppg), 6-6 **Miles Kelly** (4.5 ppg) and 6-7 **Jalon Moore** (2.8 ppg). Junior 6-2 guard **Tristan Maxwell** and 6-8 junior forward **Jordan Meka** return to provide additional depth.

Pastner and his staff have augmented the eight returnees with a pair of transfers in 6-2 guard Lance Terry (14.3 ppg at Gardner-Webb) and 6-7 forward Ja'von Franklin (12.2 ppg, 7.8 rpg at South Alabama), and over the summer signed a pair of international players - 6-8 forward Freds Pauls Bagatskis from Latvia and 7-foot center Cyril Martynov of Canada.

#### **Early Development**

The 2021-22 season represented the most extensive college experience that most of the players on Georgia Tech's roster had accumulated. Of the 12 players who saw rotation minutes for Georgia Tech, only seniors Michael Devoe, Jordan Usher, Khalid Moore and Bubba Parham had extensive experience entering the season, and all have graduated.

Tech ranks No. 268 in the nation in D-1 experience (1.49 years on average) according to KenPom.com, a metric that takes into account the players' class weighted by minutes played in previous seasons. That is 11th in the ACC; that is, only four conference teams have less experience.

Tech's top eight returning players combined to start 69 games last season, **Kyle Sturdivant** and **Rodney Howard** combined for 53 of those starts after having started a total of 12 games previously.

Incoming transfers Ja'von Franklin and Lance Terry started 31 games each last season at South Alabama and Gardner-Webb, respectively, but only six combined before that. They represent the top two career scorers on the Yellow Jackets roster - Terry beginning the season with 598 points and Franklin with 419. Sturdivant was next at 376.

#### Sophomore Boost

Georgia Tech's sophomore class - Miles Kelly, Deebo Coleman and Jalon Moore - who comprised a 2021 signing class ranked 28th in the nation, are expectedly developing into the core group for the Yellow Jackets.

They currently occupy the top three spots in scoring on the Jackets' stat sheet, accounting for 47.1 percent of the team's points through 14 games, 43.9 percent of the shots taken from the floor and more than half of the free throws attempted.

Coleman, a Memphis native who was named Mr.

### **Tech Highs and Lows Under Josh Pastner**

Longest winning streak: 8 games (2020-21)

Longest ACC winning streak: 8 games (2020-21)
Longest ACC home winning streak: 11 games (last 6 home games of 019-20, first 5 of 2020-21, program record)

Longest Iosing streak: 7 games (2017-18, 2018-19)
Longest ACC Iosing streak: 7 games (2017-18, 2018-19)
Most points scored in a game: 120 vs. Georgia State (401), 11/25/20

Most points scored in a game (regulation): 103 vs. Clayton State,

Most points scored - ACC game: 96 at North Carolina, 1/4/2020

Fewest points scored in a game: 42 vs. Clemson, 2/6/2019

Fewest points scored - ACC game: 42 vs. Clemson, 2/6/2019 Most points allowed in a game: 123 vs. Georgia State (4ot),

Most points allowed in a game (regulation): 110 at Duke, 1/4/2017

Most points allowed - ACC game: 110 at Duke, 1/4/201 Fewest points allowed in a game: 40 vs. Florida A&M, 12/9/2018

Fewest points allowed - ACC game: 51 vs. Syracuse, 1/31/2018 Largest margin of victory: 50 vs. Clayton State (103-53), 1/23/2022 Largest margin of victory - ACC game: 27 at Miami (87-60),

Largest margin of victory - road game: 27 at Miami (87-60),

Largest margin of victory - ACC road game: 27 at Miami (87-60),

2/20/2021 (program record)

Largest losing margin: 53 (110-57) at Duke, 1/4/2017

Largest losing margin at home: 34 (97-63) vs. Syracuse, 12/18/2019 Largest losing margin - ACC game: 53 at Duke, 1/4/2017

Most points allowed in a win: 83 at North Carolina (96-83), 1/4/2020

Most points scored in a loss: 120 vs. Georgia State (4 ot), 11/25/2020 Most points scored in a loss (regulation): 81 vs. Wright State,

Fewest points scored in a win: 52 vs. Northwestern (52-51),

Fewest points allowed in a loss: 52 vs. Virginia Tech (52-49),

Largest deficit overcome to win a game: 17 vs. Notre Dame (1stH-

Largest 2nd-half deficit overcome to win a game: 10 vs. Georgia Southern (19:42), 11/26/2021

Largest deficit overcome to win a road game: 15 (4:01-1st) at NC

Largest lead given up in a loss: 16 (15:06-2nd half) vs. St. John's,

Largest 2nd-half lead given up in a loss: 16 (15:06-2nd half) vs. St.

John's, 12/1/2018 **Highest FG pct.**: 60.7 (34-56) at Georgia, 11/19/2021

Highest FG pct. - ACC game: 59.5 (25-42) at Syracuse, 1/12/2019

Lowest FG pct.: 27.1 (16-59) vs. Florida State, 2/16/2019 Lowest FG pct. - ACC game: 27.1 (16-59) vs. Florida State, 2/16/2019 Highest 3-pt pct.: 62.5 (10-16) at NC State, 1/15/2017; (15-24) vs. Clayton State, 1/23/2022

Highest 3-pt pct. - ACC game: 62.5 (10-16) at NC State, 1/15/2017 Most 3-pt FG: 16 vs. Clemson, 1/20/2021 Most 3-pt FG - ACC game: 16 vs. Clemson, 1/20/202

Lowest 3-pt pct.: 10.0 (1-10) vs. Miami, 1/3/18, (1-10) vs. Louisville,

Lowest 3-pt pct. - ACC game: 10.0 (1-10) vs. Miami, 1/3/2018,

Highest FG pct. allowed: 59.3 (32-54) at Florida State, 1/24/2018; (32-54) Notre Dame, 2/6/2021

Highest FG pct. allowed - ACC game: 59.3 (32-54) at Florida State, 1/24/2018; (32-54) Notre Dame, 2/6/2021 Lowest FG pct. allowed: 21.6 (16-74) vs. Elon, 11/11/2019

Lowest FG pct. allowed - ACC game: 28.2 (20-71) vs. Florida State,

Highest 3-pt pct. allowed: 60.0 (12-20) at Louisville, 2/8/2018 Highest 3-pt pct. allowed - ACC game: 60.0 (12-20) at Louisville,

Lowest 3-pt pct. allowed: 6.7 (1-15) at Hawai'i, 11/25/2019 Lowest 3-pt pct. allowed - ACC game: 9.5 (2-21) vs. Duke,

### Type: 195.2 (20-21) vs. Coppin State, 12/27/2017
##ighest FT pct.: 95.2 (20-21) vs. Coppin State, 12/27/2017
##ighest FT pct. - ACC game: 91.3 (21-23) vs. Pitisburgh, 2/14/2021
Lowest FT pct.: 28.6 (2-7) vs. Notre Dame, 3/12/2019
### Most free throws made: 41 vs. Georgia State, 11/25/2020
### Type: According to the province State 11/25/2020

Most free throws attempted: 59 vs. Georgia State, 11/25/2020

Fewest free throws made: 2 at Miami, 2/15/17; at Duke, 1/26/2019; vs. Notre Dame, 3/12/2019; at Kentucky, 12/14/2019; Stetson,

Most assists: 29 vs. Kennesaw State, 12/28/2018 Fewest assists: 5 at Georgia, 12/19/17, at Tennessee, 11/13/2018, at Florida State, 2/2/2019, vs. Boise State, 12/22/2019; vs. USC,

Most turnovers: 24 vs. Arkansas, 11/25/2019; Ball State, 12/18/2019; LSU, 12/11/2021

Fewest turnovers: 5 at Notre Dame, 2/1/2020; vs. Utah, 11/21/2022; Alabama State, 12/17/2022

Most blocked shots: 16 vs. Southern, 11/14/2016 (Tech record) Most steals: 15 vs. North Carolina, 12/31/2016; at Syracuse, 1/13/2019; vs. Kentucky, 12/6/2020; vs. Florida State, 3/13/2021

Basketball in the state of Florida following his senior year at West Nassau HS, is the highest rated prospect (No. 48) to sign with the Yellow Jackets under Josh Pastner, Kelly, a Stone Mountain. Ga., native who attended Hargrave Military Academy in Virginia followng high school, was rated No. 87. Moore was a 3-star prospect out of Birmingham, Ala., ranked No. 120.

#### Two-point (quard) conversion

Kyle Sturdivant and Deivon Smith split the point quard duties nearly evenly in 2021-22 in the wake of the departure of Jose Alvarado, with Sturdivant making 28 starts. Both started together in the first five games this season, but have split the starts over the last eight games.

They have combined for 81 assists against 40 turnovers, roughly 2-to-1, and have combined to score 13.4 points per

Last season, seldom playing together, they combined to average 11.9 points and 3.8 assists over 32 games, while compiling a 121:80 assist/turnover ratio. Sturdivant started 28 games, while Smith started five.

Smith missed the last six games of the 2021-22 season under concussion protocols. Sturdivant averaged more than 32 minutes in in Smith's absence.

### **Program Trends**

- Less experienced According to KenPom.com, Tech ranks No. 268 nationally in Division I experience (average 1.49 years per player) and No. 159 in minutes contunuity (45.9 percent), a measure of playing minutes from 2021-22 carrying over to 2022-23. That's significantly lower than last season - No. 162 (average 1.99 years per player) and No. 149 in minutes continuity (52.3 percent), and far below the ACC Championship team of 2021 - No. 4 (2.54 years) and 10 (75.2), respectively.
- Two fouls in the first half? No problem. Georgia Tech ranks No. 12 in the nation in two-foul participation at 50.7 percent, a measure of percentage of available minutes played by players with two fouls. The national average is 21.9 percent. Tech has ranked No. 6 in the or higher each of the last five years, leading the nation in this category in 2020 and 2021
- Bench minutes Josh Pastner has expanded his rotation in the last two seasons, ranking No. 239 in minutes played by its reserves (28.4 percent) in 2021-22, and No. 148 (32.2 percent) so far this year. Tech's minutes have been spread more evenly than at anytime in Pastner's tenure, with no player averaging 30 minutes, and nine averaging 12.7-or-more minutes per game.

#### **Pastner's Key Metrics**

- Assists to made field goals: The Jackets have assisted on 49.2 percent of their field goals this season (182 assists on 370 made field goals), and ranked No. 222 in the nation, according to KenPom.com. Tech has been as high as 50 percent in seven games, and has assisted on 50 percent of its made field goals in ACC games. Tech's nightly goal is to assist on 60 percent of its made field goals, which Tech has met once
- Free throws made to opponents' attempts: Tech went 17-of-19 from the free throw line to Miami's 17-of-25. Tech's goal each night is to make more free throws than the opponent attempts, which it has done in three games. This season, Tech has scored 12.1 points per game from the foul line, compared to 10.0 in 2021-22, and has been outscored at the stripe by 0.3 per game (3.5 in ACC games). The Yellow Jackets have scored 16.8 percent of their points at the stripe, an improvement over its 14.6-percent rate last season).
- Turnovers: Tech has a plus-0.5 turnover margin this season, and has won the turnover battle eight times in 14 games (two ties). Tech's target is 11 or fewer each night, which it has met nine times this season, 13 times last season. Under Pastner, when Tech has committed fewer turnovers than its opponent, it is 56-35. When it has committed more, it is 43-57.

### **Offense/Defense Under Pastner**

Source: KenPom.com (Nat'l rank in parentheses)

Year	Tempo	Off. Eff.	Def. Eff.
2022-23	68.5 (173)	103.0 (151)	98.4 (107)
2021-22	68.0 (117)	100.4 (225)	99.2 (110)
2020-21	67.3 (223)	113.7 (22)	96.2 (68)
2019-20	70.0 (88)	103.0 (171)	91.8 (16)
2018-19	66.8 (225)	101.7 (228)	96.5 (43)
2017-18	66.1 (227)	103.6 (197)	98.7 (61)
2016-17	68.2 (179)	100.0 (259)	91.0 (6)

• Guard rebounding: Tech's perimeter players grabbed 22 of its 32 defensive rebounds against Miami and has taken 236 of 363 for the season (65.0 percent), compared to 77.1 percent of the total defensive rebounds last season.

#### **Build the Wall**

Due to its ability to play creative versions of both zone and man-to-man to keep opponents off-balance, Georgia Tech has been able to rely on its mixture of defenses to win games over Josh Pastner's tenure at Tech.

Tech has begun this season at No. 107 (98.4 points per 100 possessions), according to KenPom.com. Tech continues to play a smaller lineup for significant periods of each game when 6-7 senior Ja'von Franklin plays the "5" position; Franklin ranks No. 3 in the ACC in blocked shots (No. 59 nationally), and the Yellow Jackets rank No. 3 as a team (48th nationally)

Tech also ranks No. 1 in the ACC in three-point percentage defense and ranked No. 6 nationally,

#### ACC ALL-DEFENSIVE TEAM PLAYERS UNDER PASTNER

2017	Ben Lammers, C (Defensive Player of the Year)
2018	Ben Lammers, C
2019	James Banks III, C
2020	James Banks III, C
2021	Jose Alvarado, G; Moses Wright, C (Defensive POY)

#### Wire-to-Wire

Though he employed a tight playing rotation in his first five seasons at Georgia Tech, reminiscent of the way Bobby Cremins coached the Yellow Jackets over his 19 seasons, head coach Josh Pastner has expanded his rotation last season and so far this season, utilizing nine players on a regular basis, sometimes 10, reflecting deeper talent on the Tech roster.

Only one of Pastner's Tech teams has ranked higher in bench minutes than this year's squad - No. 148 nationally at 32.2 percent, and Tech's rate is above the national average for the first time in Pastner's tenure.

Tech's minutes have been spread more evenly this season than at anytime in Pastner's term, with no player averaging as many as 30 minutes per game, and nine averaging 12.7 or

Also, Tech's bench has contributed more points than its opponent in nine of 14 games this season, and ranks No. 2 in the ACC in that stat at 25.5 points per game.

#### BENCH MINUTES UNDER PASTNER

Year	Pct.	Nat'l Rank	Natl Avg.
2022-23	32.2	148	31.1
2021-22	28.4	239	30.7
2020-21	20.1	336	31.0
2019-20	26.5	267	30.3
2018-19	33.5	89	30.3
2017-18	30.1	210	31.5
2016-17	24.6	323	31.9



#### The Last Time a Jacket...

Scored 30 or more points:

Jordan Usher, 30 vs. Boston College, 3/5/2022

Led Tech in scoring off the bench:

din, 14 vs. Northern Illinois, 11/17/2022

Grabbed 15 or more rebounds:

Moses Wright, 16 vs. Syracuse, 2/27/2021

Had 10 or more assists:

Josh Heath, 10 vs. NC State, 1/15/2017

Had a double-double:

Rodney Howard (11 pts/11 reb) vs. Alabama State, 12/17/2022

Played 40 minutes in regulation:

ichael Devoe vs. Wisconsin, 12/1/2021

Played every minute of an overtime game:

Jose Alvarado (45 minutes/1 OT) vs. Duke, 3/2/2021

Played every minute of a multiple-OT game:

Matt Harpring (50 minutes/2 OT) vs. North Carolina, 2/9/1998

### The Last Time the Jackets...

Scored 100 or more points:

Scored 100 or more points in regulation:

Scored 100 or more points in consecutive games: vs. Jackson State (100-70) on 11/13/2006, Georgia State (103-74) on

Scored 100 or more points twice in one season:

Allowed 100 or more points:

vs. Georgia State (120-123) on 11/25/2020

Allowed 100 or more points in regulation:

vs. Duke (110-57) on 1/4/2017 Shot 60 percent or better:

Failed to make a three-point basket:

0-for-12 vs. Virginia, 1/22/2015

Did not allow a three-point basket:

Failed to make a free throw:

I-for-6 vs. Duke. 1/7/2014

Grabbed 50 or more rebounds:

Multiple players had a double-double:

Rodney Howard (19 pts/10 reb) and Jordan Usher (14 pts/13 reb) at

Multiple players had 10 or more rebounds:

odney Howard (10) and Jordan Usher (13) at Syracuse, 2/21/2022

Had 25 or more assists:

25 vs. Alabama State, 12/17/2022

Blocked 10 or more shots: 10 vs. Northern Illinois, 11/17/2022

Had 15 or more steals:

Florida State, 3/13/2021

Had fewer than 10 turnovers:

5 vs. Alabama State, 12/17/202

Had 5 or more players in double-figures in points:

Tristan Maxwell (18), Jalon Moore (15), Kyle Sturdivant (13), Lance Terry (13), Rodney Howard (11), Miles Kelly (10) vs. Alabama State, 12(17)032

Had 6 players in double-figures in points:

Tristan Maxwell (18), Jalon Moore (15), Kyle Sturdivant (13), Lance Terry (13), Rodney Howard (11), Miles Kelly (10) vs. Alabama State,

Had three or more players score 20 points:

Michael Devoe (22), Jordan Usher (21) and Moses Wright (21) vs.

nson, 1/20/2021 Had no player score 10+ points:

Allowed no player to score 10+ points:

Had no player play 30 minutes:

vs. Alabama State (96-60 win), 12/17/2022 Won by 30 or more points:

Alahama State (96-60), 12/17/2022

Won by 40 or more points:

Won by 50 or more points:

Lost by 30 or more points:

at Notre Dame (90-56), 2/26/2022

Played an overtime game: Roston College (won 82-78) 3/5/2022

Defeated a Top 10 team:

Defeated a Top 25 team:

Defeated a Top 10 team on the road:

Defeated a Top 25 team on the road:

#16/15 Virginia Tech (69-53), 2/23/2015

Had a game postponed (subsequently rescheduled and played):

Had a game cancelled: Alabama A&M, 12/23/2021 (COVID)

#### **Extending its Range**

Georgia Tech has lived and succeeded by playing excellent defense during its time under Josh Pastner, and also has steadily improved offensively over that time as the Yellow Jackets acquired better outside shooters.

Tech has posted its highest two national rankings the last two seasons in both percentage of field goal attempts taken from beyond the three-point arc and in percentage of points scored on three-pointers.

This year, the Jackets' percentage of three-point attempts to overall attempts, and percentage of points via the three, is down from those highs, but still above their rankings from any of Pastner's first four seasons.

#### 3-POINT RELIANCE UNDER PASTNER

Percentage of 3FA/FGA according to KenPom.com and percentage of points scored from 3-point FG

per century c				
Year	3PA/FGA	Rank	%Points	Rank
2022-23	33.6	277	28.4	244
2021-22	34.6	251	30.5	204
2020-21	36.4	202	29.6	205
2019-20	29.6	324	22.5	336
2018-19	33.4	303	25.3	326
2017-18	27.7	335	22.3	336
2016-17	24.6	349	20.1	345

#### **Assisted Living**

Georgia Tech coach Josh Pastner preached and prodded his Yellow Jackets on ball and player movement and hard cutting from the first time he got his team on the practice court. His primary measuring stick on how well the Jackets perform offensively is their ratio of assists to made field goals.

Until the current season, Tech has consistently been above the national average and maintained a high rate in ACC games. The Yellow Jackets finished the 2021-22 season ranked No. 122 at 53.1 percent. The Jackets finished the 2020-21 season No. 53 nationally at 57.1 percent and held the secondhighest mark in ACC games only (58.8 pct.).

Tech's top assists-to-made field goals ratios: 1987-88 - 68.3; 1988-89 - 65.9; 1986-87 - 65.8; 1992-93 -65.0; 1985-86 - 64.8; 2000-01 - 62.9; 1999-00 - 62.9; 2016-17 - 62.6.

#### ASSISTS TO MADE FG UNDER PASTNER

Year	A/FGM	Nat'l Rank	Natl Avg.	Vs. ACC
2022-23	49.3	222	51.5	
2021-22	53.1	122	50.9	53.1
2020-21	57.1	53	51.8	58.8
2019-20	53.3	139	51.5	58.0
2018-19	57.4	46	51.9	56.4
2017-18	54.3	119	52.3	53.9
2016-17	62.4	13	52 4	63.2

#### Notable from 2021-22

- Dynamic duo Georgia Tech seniors Michael Devoe and Jordan Usher accounted for 46.8 percent of the Yellow Jackets' scoring last season, and as the top two assist purveyors on the team, had a hand in 69.4 percent of Tech's field goals made. Those numbers for ACC games were similar (46.0, 70.4). In Tech's 12 wins, however, they accounted for just 43.4 percent of the Jackets' points; in Tech's five ACC wins: 42.1
- Grand theft basketball The Jackets ranked No. 2 in the ACC in forcing turnovers against conference opponents (13.30 per game) and were No. 2 in steals (8.05). Tech's last 15 ACC foes (beginning Jan. 19 vs. Wake Forest) coughed it up 197 times (13.13 per game), 128 of them takeaways for Tech (8.53 per game).
- Ten lineups Tech utilized 10 different starting lineups in 2021-22, and no Yellow Jacket started all 32 games. Tech's

most frequent lineup has been the original one (Michael Devoe and Kyle Sturdivant at the guards, Jordan Usher and Khalid Moore at the forwards. Rodney Howard at center), which the Jackets used 18 times.

- Coming up short Tech lost seven games by five points or fewer in 2021-22, five of them in conference play. Tech lost five other games against ACC foes (including Louisville in the ACC Tournament) by 10 points or fewer.
- Rookies rising Tech's highly-regarded freshman class scored 100 points combined over Tech's last six games and totaled 340 minutes on the floor, their most extensive time as a group during the 2021-22 season. Deebo Coleman averaged 24 minutes per game in ACC play, while Miles Kelly averaged 23 minutes in the last six games and Jalon Moore
- Three-bo Kick-started by a strong game against Clayton State on Jan. 23, Tech freshman Deebo Coleman has hit 22 of 55 shots (40 percent) from three-point range over Tech's last 15 games. That included a 0-for-6 game at Notre
- Rad Rodney Center Rodney Howard put together his best basketball over the final stretch, scoring in double digits in six of Tech's last nine games and posting a pair of doubledoubles. He averaged 10.2 points (40-of-63, 63.5 pct. from the floor) and 6.3 rebounds, with 15 assists and five blocks.
- Sturdy Sturdivant Kyle Sturdivant posted a 49:18 assist/turnover ratio over Tech's last 19 games and played nine of those games without committing a turnover. The junior guard also posted six double-digit scoring efforts over that stretch.
- Winning numbers In Tech's 12 wins last season, the Yellow Jackets connected on 49.6 percent of their field goal attempts and 43.7 percent of their three-point tries. Tech also assisted on 59.8 percent of its field goals.
- No freebies Tech attempted 106 fewer free throws than its opponents in 21 games against ACC teams last season was outscored at the stripe by 4.6 per game (Tech was called for 81 more fouls over 21 games). Even in the Yellow Jackets' five ACC wins, they attempted six fewer free throws than their foes and scored six fewer points at the stripe, while being called for
- Foul play Tech committed more fouls than its opponent in 23 of 32 games last season (71.9 percent of the time). In Josh Pastner's first five seasons, the Jackets did so in 65 of 157 games (41.4 percent of the time).
- Breaking fast Tech ranked No. 3 in the ACC in average tempo (68.1 possessions) and No. 5 average offensive possession length (17.4 seconds), No. 7 in average defensive possession length (17.8), according to KenPom.com.
- Deivon Smith missed Tech's last six games under concussion protocol after a fall late in the Pittsburgh game.
- Miles Kelly went 21-of-45 (46.7 pct.) from threepoint range in his last 12 games ... He was 5-for-30 for the season prior to the Clayton State game on Jan. 23.

#### **Building Depth**

The upward progress of Georgia Tech's program is evident in the development of its recruiting classes under head coach Josh Pastner, each of whom has played significant minutes and made significant contributions on the ACC level. Though not highly-rated in terms of rankings, the players have a wide range of skills and have developed into consistent conference-level performers for the next couple of years.

Evidence of that is apparent in the fact that Pastner has consistently played eight to 10 players in his rotation during the 2021-22 season after generally keeping Tech's rotation to no more than seven or eight in his first five seasons. Eight Yellow Jackets averaged double-digit minutes in ACC play this season.

a. The 2017-18 class of Jose Alvarado, Evan Cole and Moses Wright combined to start 205 games (Cole graduated and transferred after the 2020-21 season). Alvarado and Wright started every game of the 2020-21 season (except for the NCAA Tournament game against Loyola which Wright

### **Tech in the NBA / G League**

Player (years at Tech)	Team
Jose Alvarado (2017-21)	New Orleans Pelicans
James Banks III (2018-20)	Texas Legends
Michael Devoe (2018-22)	Ontario Clippers
Derrick Favors (2009-10)	free agent
Josh Okogie (2016-18)	Phoenix Suns
Thaddeus Young (2006-07)	Toronto Raptors
*waived by Houston prior to the beg	inning of the season

### **Tech Alumni Elsewhere**

Player (years at Tech)	Current/Most Recent Team
Tony Akins (1998-2002)	SK Knights (South Korea)
Brandon Alston (2017-19)	Kauhajoki (Finland)
Alade Aminu (2005-09)	Gigantes de Carolina (Puerto Rico)
Will Bynum (2004-06)	Bivouac/Big 3 (USA)
Demarco Cox (2014-15)	Quimper (France)
Mouhammad Faye (2006-08)	Promithias (Greece)
Marcus Georges-Hunt (2012-16)	Kuwait (Kuwait D!)
Dion Glover (1997-99)	Bivouac/Big 3 (USA)
Trae Golden (2013-14)	Bahcesehir Koleji Istanbul (Turkey)
Abdoulaye Gueye (2014-19)	Samsunspor (Turkey)
Josh Heath (2014-17)	Leuven Bears (Belgium)
Evan Jester (2018-20)	Team Miami (Eurobasket S League)
Tadric Jackson (2014-18)	Sentjur (Slovenia)
Ben Lammers (2014-18)	ALBA Berlin (Germany)
Gani Lawal (2007-10)	Trotamundos (Venezuela)
Anthony McHenry (2001-05)	Shinshu BW (Japan)
Daniel Miller (2009-14)	Levanga Hokkaido Sapporo (Japan)
Charles Mitchell (2014-16)	Obera (Argentina)
Anthony Morrow (2004-08)	Bivouac/Big3 (USA)
Zachery Peacock (2006-10)	FOS Provence (France)
Shembari Phillips (2018-20)	Baskets Koblenz (Germany)
Glen Rice, Jr. (2009-12)	Power (Big3)
Robert Sampson (2013-15)	Tokyo Z (Japan)
Avi Schafer (2017-19)	Mikawa Sea Horses (Japan)
Adam Smith (2015-16)	Bilbao (Spain)
Jeremis Smith (2004-08)	Biqua (Uruguay)
Jordan Usher (2019-22)	Besiktas Basketbol (Turkey)
James White (2015-16)	Mauricio Baez (Dominican Republic)
Moses Wright (2017-21)	Zhejiang Golden Bulls (China)

### **Former Tech Players in Coaching**

Player (years at Tech)	Current Position
Kenny Anderson (1989-91)	Fisk University HC
Ty Anderson (2006-09)	Wofford AC
Rod Balanis (1990-94)	Howard AC
Anthony Byrd (1981-84)	Knightdale (N.C.) HS HC
Shaun Fein (1999-2001)	L.A. Clippers AC
Jarrett Jack (2002-05)	Phoenix Suns AC
Winston Neal (1999-01)	Columbia State (Tenn.) HC
Fred Vinson (1992-94)	New Orleans Pelicans AC
Mfon Udofia (2009-13)	College Park (G League) AC

### Former Tech Coaches in Coaching

Coach (years at Tech)	Current Position
Amir Abdur-Rahim (2011-12)	Kennesaw State HC
Sherman Dillard (1988-94)	Iowa AC
Chad Dollar (2011-16)	Cincinnati AC
Bruce Evans (2012-16)	North Florida AC
Brian Gregory (2011-16)	South Florida HC
Tavaras Hardy (2016-18)	Loyola-Maryland HC
Paul Hewitt (2000-11)	Ontario (G League) HC
Chris Kreider (2007-09)	SMU AC
Darryl LaBarrie (2010-11, 2016-18)	Ontario (G League) AC
Robert McCullum (2010-11)	Florida A&M HC
Mamadou N'Diaye (2014-16)	Central Florida AC
Billy Schmidt (2011-14)	Chicago Bulls AC
Cliff Warren (2000-05)	SMU AC
Charlton Young (2005-09)	Florida State AC

missed) and were the Jackets' top two scorers and played the most minutes. Wright became Georgia Tech's first ACC Player of the Year since 1990, and Alvarado was named the ACC's Defensive Player of the Year.

b. The 2018-19 class of Michael Devoe, Khalid Moore and Kristian Sjolund combined to start 213 games (Sjolund redshirted before transferring to UTEP after the 2019-20 season). Devoe started 106 games over his four seasons, was the Jackets' No. 3 scorer in 2020-21 and No. 1 in 2021-22, was named the ACC Tournament MVP in 2021 and third-team All-ACC in 2021-22. Moore started 63 games in his career and was a key contributor in ways that don't always show up in the box score.

c. James Banks III. who transferred from Texas, and Jordan Usher, a transfer from Southern California, started 54 games, contributed 17.7 points, 12.0 rebounds and played 56.2 minutes per game in 2019-20. Banks moved on to play professionally and is in the G League with the Dallas Mavericks affiliate in Texas, while Usher started all but one game over two-plus seasons and was the Jackets' No. 2 scorer in 2021-22.

d. Next up - Tech's 2021 signing class of Deebo Coleman, Miles Kelly and Jalon Moore, a class ranked as high at No. 28 nationally, served notice as the core of the team the next few years, They combined to average 40 minutes and 8.3 points per game in 2021-22, and are averaging 83 minutes and 33.7 points per game combined this season.

### **Five-Star Player Development**

Notable player development successes over the past four seasons include Josh Okogie, Ben Lammers, Tadric Jackson, Abdoulaye Gueye, James Banks III, Jose Alvarado, Moses Wright and Michael Devoe, who maximized their skill sets and their production under the current coaching staff.

Josh Okogie went from being ranked 11th in the state as a HS senior to a first-round NBA draft pick. Gueye, a 6-9 forward, developed from a project player into an ACC-level contributor in the first two seasons with the current staff, and is now in his fourth season with the Minnesota Timberwolves. Graduate transfer Brandon Alston had similar statistical numbers at the ACC level as he compiled in two seasons at Lehigh, and is now playing professionally overseas.

James Banks III, a 6-10 center, made the ACC's All-Defensive team twice in two years and finished his career No. 8 in blocked shots at Tech. Wright blossomed at the end of the 2018-19 season and doubled his scoring and rebounding averages in 2019-20 over his sophomore year, doubled again his senior year and was named the ACC Player of the Year. Devoe added more than six points to his scoring average and ranked among the top five in the ACC in field goal and threepoint percentage.

Jose Alvarado, a three-star guard out of Brooklyn, N.Y.,

who started as a freshman, improved his scoring, shooting and ballhandling every year as a Yellow Jacket, finishing his career with 1,429 points and ranking among the top 10 in Tech history in assists, steals and three-point field goals. He became the ACC's Defensive Player of the Year and a second-team All-ACC choice in 2021, and is now on the roster of the NBA's New Orleans Pelicans.

Moses Wright, an unheralded and unrated prospect from Raleigh, N.C., became a stalwart in the Tech lineup as a junior and the ACC Player of the Year as a senior. The 6-9 forward was Tech's leading scorer and rebounder on an ACC Championship squad and also made the conference all-defensive team. He was signed to the Los Angeles Clippers G League affiliate as a free agent, then signed a two-way contract with the Dallas Mavericks midway through the 2021-22 season.

Michael Devoe, a four-star prospect out of Orlando, Fla., came to Tech as a heralded scorer and outside shooter, but developed into a much more rounded player by his senior year, when he led the Jackets in scoring and assists and was the team's third-leading rebounder and second-leading steal artist. He was one of only nine players in Division I to average 17.9 points, 4.9 rebounds, 3.1 assists and 1.4 steals. Devoe played in the L.A. Clippers' summer league team and went to training camp with its G League team.

#### Winning Starts at Home

Georgia Tech and head coach Josh Pastner have worked to make McCamish Pavilion a real homecourt advantage for the program, and the Yellow Jackets made a good start on that by setting a program record for wins at home (17) in 2017-18, including a 7-2 ACC record and two NIT victories.

Tech is 34-25 against ACC teams at home under Pastner, and that includes a 9-10 mark against ranked opponents.

Tech is 76-38 at McCamish Pavilion under Pastner, 119-64 since the building opened for the 2012-13 season.

#### **Welcome to The Hank**

Georgia Tech has played 10 seasons in McCamish Pavilion, which was essentially brand new when it opened for the 2012-13 season. The only physical elements of McCamish Pavilion that remain from the venerable Alexander Memorial Coliseum are the roof and the 32 steel ribs that support it.

The capacity of McCamish Pavilion is 8,600, including 1,665 seats in the new balcony level and 6,935 seats in the lower seating bowl. There are no suites, but there is a club area that seats 500. Alexander Memorial Coliseum seated 9,191 spectators in its final configuration.

The most impressive features of McCamish Pavilion are its grand entrance, which fronts 10th and Fowler Streets, the ability for patrons to view the court from the main concourse all the way around, and the theatrical lighting system, which concentrates light on the court while leaving the seating areas

Opponent	<b>Overall</b>	in ACC	Tourney	In McCamish Pavilion	In Opponent Current Venue	Current Streak
Boston College	18-12	14-11	1-3	4-1	5-6	Won 4
Clemson	67-76	39-53	4-1	6-5	9-41	Lost 2
Duke	24-76	20-64	3-7	1-4	5-38	Lost 1
Florida State	32-44	22-30	1-2	3-3	9-17	Won 3
Louisville	14-25	1-9	0-1	1-4	0-4	Lost 3
Miami	13-16	11-15	1-1	3-4	4-7	Won 1
North Carolina	27-72	25-58	5-4	1-5	5-27	Lost 3
NC State	43-58	35-44	3-3	2-4	6-11	Lost 1
Notre Dame	12-14	6-12	0-1	6-3	1-9	Lost 2
Pittsburgh	11-5	6-5	0-1	4-1	2-3	Won 3
Syracuse	7-8	5-5		4-2	2-5	Lost 1
Virginia	40-47	38-46	5-5	2-5	1-10	Lost 10
Virginia Tech	8-22	6-18	1-3	2-5	2-11	Lost 2
Wake Forest	46-41	45-39	0-4	6-1	10-20	Lost 1



#### **Media Guidelines**

The Yellow Jackets' student-athletes and coaches are generally available to the media prior to each game during the season, typically before a practice. The practice schedule varies once the season begins, and media sessions will be scheduled and announced weekly.

Georgia Tech's practices are closed to the public and the media.

Interview requests with student-athletes that need to be conducted at other times must be made through Mike Stamus in the communications office at least 24 hours in advance. These interviews will be scheduled around the student-athletes' availability and class schedule.

Media are asked not to contact student-athletes directly either by phone, text, social media or e-mail; they are instructed to refer media to the communications office. Every effort will be made to make players available when requested. Players are not available on game days until after the game.

### **Interviewing Coach Pastner**

Media wishing to speak with Coach Pastner at times other than scheduled media availabilities must notify Mike Stamus in the communications office in advance to make or confirm arrangements. He also is available each Monday on the ACC Teleconference.

#### **Post-Game Protocol**

Post-game press conferences for home games will be held in person in the Shah Media Room across from the press box on the upper concourse of McCamish Pavilion.

Georgia Tech head coach and selected players will appear in the room following a cooling off period. the visiting team's head coach will also appear if that institution chooses to. If not, the visiting team coach will conduct his press conference virtually, and links will be provided to the media.

### **Josh Pastner Radio Show**

Head coach Josh Pastner's weekly radio show airs each Monday from 7-8 p.m. on "680 the Fan" and 93.7 FM, beginning in December.

### ACC Coaches Weekly Teleconference

The 15 ACC head basketball coaches will be featured on weekly Monday virtual teleconferences during the 2022-23 season, beginning Jan. 9 and continuing through the last Monday in February. Each coach will have 10 minutes to make an opening statement and answer questions. There will be an instant replay of each teleconference on the Conference's internet site TheACC. com each Monday afternoon.

Coaches whose teams play on Monday in January and February are not required to participate in that day's call. Coaches who do not have a Monday game - Georgia Tech is one - will be on every Monday at the same time. The teleconference schedule for each Monday will differ for the other head coaches, depending on what teams play that Monday night.

Contact Andy Fledderjohann at the ACC media relations office (afledder@theacc.org) for the call-in number and for questions on the schedule.

dark, modeled after the Staples Center in Los Angeles and Madison Square Garden in New York.

Tech played 55 seasons in Alexander Memorial Coliseum, compiling a record of 556-194 (.741). Miami was the last team to play Tech in Alexander Memorial Coliseum, a game Tech won, and was the first ACC team to play in McCamish Pavilion on Jan. 5, which Miami won. For the 2011-12 season, Tech played its home games at Philips Arena and the Arena at Gwinnett.

#### **Three Tech Alumni on NBA Rosters**

Since 1982, Georgia Tech has produced 19 first-round NBA draft picks and 46 draft picks overall. A total of 42 Georgia Tech alumni have played in the NBA.

Three former Georgia tech players opened the 2022-23 season on NBA rosters - Jose Alvarado in his second season with the New Orleans Pelicans, Josh Okogie in his first season with the Phoenix Suns after playing four years in Minnesota, and Thaddeus Young, a 15-year NBA veteran beginning his first full season with the Toronto Raptors.

Five former Georgia Tech basketball stars spent time on NBA rosters in 2021-22, but **Derrick Favors, a 12-year veteran,** was waived by the Houston Rockets prior to the season after being traded from Oklahoma City, and Moses Wright, who was on the Dallas Mavericks roster last season, signed a contract to play in China.

Two other former Yellow Jackets are in training camp with G League teams. Former center James Banks III is a member of the Texas Legends, the Mavericks' affiliate. while Michael Devoe, who graduated from Tech last spring, is in camp with the Ontario (Calif.) Clippers.

#### **Arts and Letters**

Beginning with Moe Miller and Lance Storrs in the summer of 2011, every four-year senior in the Georgia Tech program has graduated, with the exception 2019 senior Ben Lammers, who is playing pro ball overseas and needs to complete one course, and 2021 senior Jose Alvarado, who likewise needs to complete one course

Eleven different Georgia Tech players have made the ACC All-Academic team since it was established in 2011, with Marcus Georges-Hunt and Tadric Jackson making it twice.

Tech's men's basketball team has recorded the highest Academic Progress Report scores the last five years since the NCAA began tracking academic performance in 2004-05. The Jackets scored a perfect team single year APR score of 1000 three straight years from 2011-13.

#### BASKETBALL GRADUATES

2012 - Derek Craig, Nick Foreman

2013 - Mfon Udofia, Pierre Jordan (Master's), Brandon Reed

2014 - Kammeon Holsey, Daniel Miller, Jason Morris

2015 - Robert Sampson

2016 - Marcus George-Hunt, Travis Jorgenson

2017 - Josh Heath, Corey Heyward, Kellen McCormick (Master's), Jodan Price (Master's). Rand Rowland, Quinton Stephens

2018 - Tadric Jackson, Ben Lammers

2019 - Abdoulaye Gueye, Sylvester Ogbonda, Brandon Alston (Master's)

2020 - Evan Cole

2021 - Shembari Phillips, Malachi Rice, Moses Wright

2022 - Michael Devoe, Khalid Moore, Bubba Parham

### **Tech's NCAA Tournament History**

Georgia Tech has played in the NCAA Tournament 17 times in its history. Sixteen of those appearances have occurred from 1985 to the present, 10 under Bobby Cremins and five under Paul Hewitt.

The most recent was 2021, when the Yellow Jackets won the ACC Championship and earned an automatic bid, then fell 71-60 to Loyola Chicago in the opening round of the Midwest Regional.

That ended an 11-year hiatus from the NCAA Tournament that dated back to 2010, when the Yellow Jackets defeated Oklahoma State in the first round before losing to Ohio State in the round of 32 of the Midwest Regional.

Tech has a record of 23-17 in NCAA Tournament play, highlighted by its 2004 trip to the NCAA title game as well as a Final Four berth in 1990. The Yellow Jackets have reached the NCAA Sweet 16 seven times (1960, 1985, 1986, 1990, 1992, 1996, 2004).

The 2004 and 2005 appearances were Tech's' first back-to-back appearances since Bobby Cremins led the Institute to the Big Dance nine straight years from 1985-93.

Georgia Tech has won at least one game in 11 of its 17 previous NCAA Tournament appearances.

#### **Tech's ACC Tournament History**

Georgia Tech has played in 42 ACC Tournaments, and has a 28-38 all-time record in the event. The Yellow Jackets have won four championships, in 1985 (Atlanta), 1990 (Charlotte), 1993 (Charlotte) and 2021 (Greensboro).

Tech has been a runner-up four times (1986, 1996, 2005, 2010). The 1986, 1996 and 2010 runs to the finals occurred in Greensboro. Tech also made the finals in 2005 at the Verizon Center in Washington, D.C.

Tech was 0-2 in the ACC Tournament under coach Dwane Morrison, 15-16 under Bobby Cremins (including all three titles), 9-11 under Paul Hewitt (runner-up in 2005 and 2010), 2-5 under Brian Gregory. and 1-3 under Josh Pastner.

Tech did not play in the 2020 tournament while serving an NCAA postseason ban.1

#### **McCamish Pavilion 411**

Name: McCamish Pavilion (mc-CAM-ish), named for Atlanta insurance executive Hank McCamish who gave the lead gift for the facility

Capacity: approximately 8,600 (6935 court level, 1665 balcony level)

Cost: \$50 million

Contractor: Whiting-Turner

Architect: Populous

**Cremins Court:** the court remains named for the

former Tech head coach

Alexander Courtyard: located at the Fowler Street entrance, honors the former Tech director of athletics and the history of the former Tech home arena named

Grand entrance: 10th and Fowler Streets, fover includes graphic representations of retired jerseys and Tech's two Final Four appearances

Other entrances: West entrance off Fowler Street (students and media), East entrance from main arena parking (for club patrons)

Features: center-hung scoreboard and video boards, mezzanine fascia ribbon boards, theatrical lighting, primarily chairback seating, club area

#### **Facts and Dates**

- 2,500 cubic yards of concrete removed
- 3,000 cubic yards of concrete installed
- 500 tons of new steel installed
- Over 1 mile of new railing installed
- 20,000 gallons of paint used
- 2,000 feet of new mechanical piping
- 2,500 feet of new ductwork
- \$4M in new audio-visual and scoreboards
- 50 TV's throughout the concourse and Callaway Club
- · Farthest distance material has traveled to get on site: 4,835 miles
- Shortest distance material has traveled to get on site:
- · Number of Tech alumni involved in the project: over 100
- Number of days construction took: 520
- Number of 1950's old style Coke bottles found while installing the underground foundations: 11
- Number of new staircases: 13
- Number of new sports lights for the competition floor: Over 300
- · 270-degree court view from concourse

Groundbreaking: May 5, 2011

Opening: October, 2012

First public event: Oct. 21, 2012 - Jacket Jam (men's and women's scrimmages)

First men's game: Nov. 9, 2012 vs. Tulane

Head coaches: Brian Gregory of Georgia Tech, Ed Conroy of Tulane

Officiating crew: Karl Hess, Gary Maxwell, Raymond

TV announce crew: Tom Werme, Cory Alexander (ACC Network, syndicated over-the-air iteration)

First Tech points: Marcus Georges-Hunt (2 FT, 18:13, 1st half)

First basket: Tulane's Josh Davis (18:44, 1st half) Attendance: 8,600 (sellout)

First women's game: Nov. 11, 2012 vs. Tennessee

Tech played 55 seasons in Alexander Memorial Coliseum, compiling a record of 556-194 (.741). Miami was the last team to play Tech there, a game Tech won, and was the first ACC team to play in McCamish Pavilion, which Miami won. For the 2011-12 season, Tech played its home games at Philips Arena and the Arena at Gwinnett.

### Career Games With ...

Led Tech in Points	2022-23	Career
Deebo Coleman	1	2
Ja'von Franklin	2	2
Miles Kelly	6	7
Tristan Maxwell	1	2
Jalon Moore	2	2
Deivon Smith	2	2
Lance Terry	2	2

Led Tech in Rebounds	2022-23	Career
Rodney Howard	3	10
Ja'von Franklin	5	5
Jalon Moore	6	6
Deivon Smith	1	1

Double-Figure Points	2022-23	Career
Deebo Coleman	7	14
Ja'von Franklin	5	+27
Rodney Howard	3	14
Miles Kelly	12	15
Tristan Maxwell	1	2
Jalon Moore	9	10
Deivon Smith	6	17
Kyle Sturdivant	4	16
Lance Terry	5	#38
+includes 22 at South Alabama; #inclu	ides 33 at Gardner-We	bb

20-plus Points	2022-23	Career
Ja'von Franklin	-	+3
Miles Kelly	3	3
Tristan Maxwell	-	1
Lance Terry	1	#6
+includes 3 at South Alabama: #	includes 5 at Gardner-Webl	)

30-plus Points	2022-23	Career
none		

10-plus Rebounds	2022-23	Career
Ja'von Franklin	2	+11
Rodney Howard	2	5
Deivon Smith	-	1
Lingludge O at Courth Alahama		

Double-Doubles	2022-23	Career
Rodney Howard	2	5
Ja'von Franklin	2	+10
+includes 8 at South Alabama		

### **Tech Among ACC Leaders**

All Games	Player	#	Rank
Assist/TO ratio	Deivon Smith	2.65	2
Blocks per game	Ja'von Franklin	1.69	3
	Jalon Moore	1.21	11
Off. rebs. per game	Ja'von Franklin	2.54	7
	Jalon Moore	2.14	9
3pt FG per game	Miles Kelly	2.36	6
3-pt FG attempts	Miles Kelly	84	10





# **BIO UPDATES**

#### **Head Coach Josh Pastner • 7th season at Tech**

After leading Memphis to five post-season berths in seven seasons as the Tigers' head coach, Josh Pastner became Georgia Tech's 14th head basketball coach on April 8, 2016 and within a five-year period, returned the Yellow Jackets to the NCAA Tournament and coached the program to its first Atlantic Coast Conference championship in 28 years.

Implementing a high-energy style of play and creative offensive and defensive schemes, and building the Jackets' talent base for the future, Pastner has established the Yellow Jackets as one of the top defensive teams in the nation year-in and year-out, while he and his staff have steadily improved the team's offense to be ranked in the top half of the ACC. Those efforts, as well as improving efforts in recruiting, produced Georgia Tech's first ACC Championship since 1993 and its first berth in the NCAA Tournament in 11 years in the 2020-21 season.

Pastner has tirelessly promoted the program on campus and throughout the city of Atlanta in an effort to re-create the major homecourt atmosphere that surrounded the Yellow Jackets throughout the 1980s, 1990s and into the middle of the 2000s. The result has been numerous wins, high excitement and 13 sellouts in four pre-pandemic seasons at McCamish Pavilion, and a school-record 11 consecutive home ACC wins over the 2019-20 and 2020-21 seasons.

Six of his players — guards Josh Okogie, Jose Alvarado and Michael Devoe, as well as frontcourt players Ben Lammers, James Banks III and Moses Wright — have earned ACC honors during his tenure. Wright was named the ACC Player of the Year, Tech's first since 1990, and Alvarado the ACC's Defensive Player of the Year in the 2020-21 season. Okogie, in particular, developed from an under-the-radar high school prospect into a highly-regarded NBA prospect, having played three years in the league, while Lammers and Banks have gone on to play professionally overseas. Alvarado and Wright, though undrafted following their senior seasons, wound up on NBA rosters in the 2021-22 season.

In his fifth year at the helm in 2020-21, Pastner guided Georgia Tech to the ACC Championship, the Yellow Jackets' first since 1993, and a berth in the NCAA Tournament, the first since 2010. The Jackets also earned their highest regular-season ACC finish and tournament seed (4th for both) since the program's national-runner-up team in 2004. Tech's 17-9 overall record was its best by winning percentage since 2004, and its 11-6 ACC record was the fourth-highest by winning percentage in the program's 42-year history in the conference. Tech achieved its highest rankings under Pastner in such categories as offensive efficiency, scoring, field goal percentage, three-point percentage and fewest turnovers, while maintaining its high level of play on the defensive end of the court.

That came on the heels of a successful 2019-20 campaign, in which the Yellow Jackets posted a 17-14 record, winning nine of its last 12 games, including six of the last seven. Tech finished with the program's first winning ACC record since 2004, its highest ACC finish since 2005 (fifth) and its most conference victories (11-9 record) since 1996.

Pastner, 45, compiled a 167-73 record over seven seasons as the head coach at Memphis, where the Tigers earned bids to the NCAA Tournament four times. Pastner's Memphis teams averaged 23.9 wins per season and compiled a conference regular-season record of 82-36, including a conference winning streak of 28 games. The Tigers went 11-4 in Conference USA and American Athletic Conference tournaments, including three championships.

He guided Memphis to five post-season berths, the NIT in 2010 and the NCAA Tournament in 2011, 2012, 2013 and 2014. Pastner twice won Conference USA Coach of the Year honors (2010, 2013) by various organizations and news media.

Pastner was born in Glen Dale, W.Va., and grew up in Kingwood, Texas. He earned his bachelor's degree in family studies in December of 1998, in just two and a half years, from Arizona and his master's degree in teaching and teacher education from Arizona in December of 1999, all while lettering four years in basketball under head coach Lute Olson.

He married the former Kerri Lamas of Sierra Vista, Ariz., in 2009. He has a stepson (Ethan), three daughters, Payten, Kamryn and Harper, and a newborn son, Cason.

### Pastner as a Head Coach

Season	School	Overall	Conference	Postseason
2009-10	Memphis	24-10	13-3/2nd	NIT second round
2010-11	Memphis	25-10	10-6/4th	NCAA Tournament
2011-12	Memphis	26-9	13-3/1st	NCAA Tournament
2012-13	Memphis	31-5	16-0/1st	NCAA Tournament, round of 32
2013-14	Memphis	24-10	12-6/t-3rd	NCAA Tournament, round of 32
2014-15	Memphis	18-14	10-8/t-5th	
2015-16	Memphis	19-15	8-10/7th	
at Memphis	7 years	167-73	82-36	
2016-17	Georgia Tech	! 21-16	! 8-10/11th	NIT finals!
2017-18	Georgia Tech	! 13-19	6-12/13th	
2018-19	Georgia Tech	14-18	6-12/10th	
2019-20	Georgia Tech	17-14	11-9/5th	
2020-21	Georgia Tech	17-9	11-6/5th	ACC Champions, NCAA Tournament
2021-22	Georgia Tech	12-20	5-15/14th	
2022-23	Georgia Tech	8-6	1-3	
at Georgia Tech	7th year	! 102-102	! 48-67	
Career	14th year	! 269-175	! 130-103	

! On-court record (22 wins and one loss from 2016-17 and 2017-18 seasons, as well as Tech's NIT appearance, vacated by the NCAA Committee on Infractions)

#### **Pastner Resume**

- · Head coach, Georgia Tech (2016-present)
- Head coach, Memphis (2009-16) 4 NCAA Tournaments, 1 NIT, 4 Conference USA titles
- Assistant coach under John Calipari, Memphis (2008-09) NCAA Sweet 16, C-USA champions
- Assistant coach under Lute Olson, Arizona (2002-08) 6 NCAA Tournaments, 2 Pac-10 titles
- Basketball staff assistant under Lute Olson, Arizona (2000-02) Pac-10 champions in 2002
- Played collegiately for Lute Olson, Arizona (1996-2000) 4 NCAA Tournaments, 1997 National Champions, 2 Pac-10 titles

### **Coaching Staff**

#### **ANTHONY WILKINS**

#### Associate Head Coach • 5th season at Tech

Anthony Wilkins, an Atlanta native who spent the past five seasons on the coaching staff at Tulane University, joined Georgia Tech's basketball staff in June of 2018.

Wilkins, 43, served as an assistant coach for four seasons at Tulane after serving as director of basketball operations during his first year with the Green Wave. At Tulane, Wilkins handled game strategy and scout prep responsibilities along with player development and recruiting duties. He also had six years of professional playing experience prior to entering the coaching world

Focusing his on-court efforts with Tech's offense, the Yellow Jackets have made significant strides in his three seasons on The Flats, helping elevate the Jackets into the top half of the ACC in scoring, field goal percentage, three-point shooting and ballhandling. In 2020-21, Tech achieved its highest national ranking on offensive efficiency (23rd according to KenPom. com), and its highest ACC rankings in scoring (6th), field goal percentage (2nd), three-point percentage (3rd) and fewest turnovers (3rd). He helped develop Tech's guard tandem of Jose Alvarado and Michael Devoe into two of the ACC's top 10 scorers, and is credited with developing the perimeter skills of Moses Wright, the ACC Player of the year in 2021.

#### **JULIAN SWARTZ**

#### Assistant Coach • 7th season at Tech

A 21-year coaching veteran, including 13 years on the NCAA Division I level, Julian Swartz was named an assistant coach on Josh Pastner's staff in August of 2018.

Swartz, 43, is responsible for on-court development of Tech players and focuses his efforts on the Yellow Jackets' defensive schemes as well as handle recruiting responsibilities. He helped guide Tech's defense to a national ranking of No. 37 in efficiency in 2018-19 and No. 17 in 2019-20, according to KenPom. com, and the Yellow Jackets also ranked among the top 15 in effective field goal percentage and three-point defense. In 2020-21, Tech used its trademark defenses in a completely different way, becoming the top team in the ACC and one of the best in the nation in forcing turnovers and steals to boost its offense.

Swartz's recruiting efforts have been central to the Jackets' last two recruiting classes, and he has been ranked No. 6 among college basketball recruiters by 247Sports. Tech's 2021 class of guards Dallan "Deebo" Coleman and Miles Kelly and forward Jalon Moore was ranked the 15th-best in the nation.

#### **BRIAN ESKILDSEN**

#### Assistant Coach • 1st season at Tech

Brian Eskildsen, who helped Harvard to three lvy League championships, a trip to the NCAA tournament in 2015 and NIT berths in 2018 and 2019, joined Georgia Tech's men's basketball staff as assistant coach in June. 2022.

A 13-year veteran in Division I basketball, Eskildsen has spent his entire career working at high-level academic institutions that enjoyed success, including Rice and Stanford before landing at Harvarri

Eskildsen, 34, spent eight seasons at the lvy League institution under head coach Tommy Amaker, helping the Crimson capture conference championships in 2015, 2018 and 2019. Harvard was in position to win another Ancient Eight title and a potential NCAA Tournament bid in 2020, compiling a 21-8 record and a runner-up finish in the lvy regular season before COVID-19 abruptly ended that season.

During his time in Cambridge, eight Harvard players earned All-lvy League recognition, three of them more than once, and the Crimson scored power conference wins over Auburn, Brigham Young, California, Georgetown and Texas A&M. Harvard averaged nearly 18 wins per season (not counting the cancelled 2020-21 season), winning 18 or more games five times and winning 10 or more lvy games five times.

#### @GTMBB • @GTJOSHPASTNER



### 12 • Freds Pauls Bagatskis • F • 6-8 • 180 • Fr.

- Name pronounced "Fred Paul buh-GOT-skis" (no S when speaking first two names)
- Played in four games (Clayton State, Marquette, North Alabama, Alabama State) ... Played the final 3:03 of Tech's game against Marquette and scored his first college points on a three-point basket with one second on the clock
- Reputation is an excellent shooter with length and athletic ability, and has a wealth of international basketball experience ... Joined the Yellow Jackets as a freshman for the fall semester
- Family background is in basketball ... His father, Ainars, was the head coach of the Latvian Senior National Team from 2011-17 before becoming the head coach of the Ukranian National Team
- Native of Latvia who moved to Valencia, Spain at age 14 to play and go to school
- Played for the Valencia Basket Club team in Spain's LEB Silver League during the 2021-22 season, appearing in three games
- Played for Valencia's U18 team the two seasons prior to that, averaging 22 minutes, 8.9 points, 2.5 rebounds and 0.8 assists
- Averaged 8.9 points, 1.4 rebounds and 0.6 assists for Latvia in the 2019 FIBA U16 European Championship

### 3 • Dallan "Deebo" Coleman • G • 6-6 • 218 • So.

- First name pronounced "DELL-un," but goes by "Deebo" (DEE-bo)
- Wing guard who has started a team-high 12 games this season (limited vs. Alabama State and Clemson due to achilles issue), reaching double-figure points in seven
- No. 2 on the Tech stat chart in scoring (9.7 ppg), second in minutes per game (29.2), three-point attempts (64) and free throw attempts (42), third in three-point percentage (32.8 pct.)
- Has taken 64 of his 107 field goal attempts from behind the three-point arc, but has improved as a scorer inside (22-of-43 FG inside 3pt line)
- In ACC games, has averaged 9.5 points per game while hitting 37.5 percent from the floor, 7-of-21 on threes
- Scored team-high 16 points in win at Georgia State, hitting career highs for free throws made and attempted (9-of-13) ... Season high in ACC games is 14 vs. Miami
- Solid contributor as a freshman averaging 6.2 points, Tech's fifth-leading scorer overall and in ACC games ... Averaged 23.7 minutes per game and started five games, including Clemson on March 2 and Louisville in the ACC Tournament
- Connected on 41.3 percent (43-of-104) of his three-point attempts, 36.0 percent in ACC games (27-of-75)
- Scored in double figures seven times, four vs. ACC teams
- Four-star wing guard who was the highest-rated high school prospect to sign with the Yellow Jackets ... Consensus four-star prospect, rated at No. 48 in the class of 2021 according to the 247Sports Composite rankings
- Named Florida's Mr. Basketball as well as the Florida Class 4A Player of the Year as a senior
- Born and raised in Memphis, Tenn., spent his high school years in Jacksovnille, Fla., area, where his father, Ran, is a high school head coach

### 4 • Ja'von Franklin • F • 6-7 • 214 • Sr.

- First name pronounced "JAY-von" ... Grad treansfer with one year of eligibility at Tech
- Solid contributor as Tech's backup "5" off the bench in Tech's first four games, earned starts in the Jackets' five games beginning with Marquette at the Fort Myers Tip-Off
- Made the all-tournament team at the Fort Myers Tip-Off after getting 28 points and 22 rebounds combined against Utah and Marquette ... Added five assists, four steals, three blocked shots ... Hit 10-of-12 FT and 9-of-16 FG
- Missed the Alabama State game due to a groin injury and played just 14 minutes against Clemson ... Returned to full strength against Virginia, just missing a double-double (11 points, 9 rebounds)
- Leads Tech in rebound average (5.8 per game) and second in field goal percentage (53.5 pct.) ... Third in free throw percentage (75.8 pct.), assists (1.7) and steals (1.0)
- Averages 7.8 points per game, fifth-best on the Tech team
- No. 3 in the ACC (1.69 per game) ... Has already surpassed Tech's team-leading total from 2021-22 (20 by Rodney Howard)
- Notched double-doubles against Northern Illinois (14 points, 11 rebounds) and Marquette (17 points, 14 rebounds)
- Played only six minutes against North Carolina and 14 vs. Clemson due to a groin injury (sat out Alabama State in between)
- In the seven games prior to UNC 10.4 ppg, 8.3 rpg, 26-45 FG, 21-25 FT, 16 blocked shots, 18 assists, 11 steals, seven turnovers in 197 minutes
- All-Sun Belt Conference and NABC All-District forward at South Alabama who transferred to Georgia Tech and enrolled for the 2022 summer term ... Also played two seasons at Auburn after spending two years in community college in Mississippi
- Appeared in 32 games, making 31 starts in 2021-22 at South Alabama . . . Averaged 12.2 points and 7.8 rebounds per game
- Notched eight double-doubles, nine games of 10 or more rebounds, 22 games with 10 or more points

### 24 • Rodney Howard • C/F • 6-11 • 256 • Sr.

- In his third season as Tech after transferring from Georgia, won the starting center job in the preseason of 2021-22 and held it through Tech's first four games of this season
- Averaging 5.8 points and 4.8 rebounds for the season while having connected on a team-leading 65.4 percent of his shots from the floor
- Rebounded from a slump to play well in Tech's last seven games (7.7 ppg, 5.7 rpg, 24-of-32 FG, 75 pct.) ... Two double-figure games in that stretch - 12 points and seven rebounds vs. Northeastern, 11 points and 11 boards vs. Alabama State
- Returned to the starting lineup for Tech's last four games (11 points/11 rebounds vs. Alabama State, 5 points/6 rebounds vs. Clemson, 8 points/5 rebounds vs. Virginia, 4 points/8 rebounds vs.
- Two double-doubles this season, five for his career ... Got 11 points and 11 rebounds in just 18 minutes vs. Alabama State ... Had 15 points and 13 boards in season opener vs. Clayton State
- Struggled in the team's five games after Clayton State (DNP at lowa), tallying just six total points (3-7 FG) and nine total rebounds, played no more than 15 minutes in either game
- Good passer for his position, 57 assists over 40 games last season and this season
- Averaged 6.5 points last season, fourth-best on the team, and 5.1 rebounds, second-highest, over 27 games, hitting 56.1 percent of his field goals ... Missed five games mid-season with an ankle injury ... Started 14 of Tech's final 16 games, 25 overall
- Played his best basketball of the season in Tech's final nine games 10.2 points and 6.3 rebounds per game, 63.5 percent from the floor, more than 30 minutes per game
- Started Tech's first two games in the post in 2020-21, with highs of six points and four rebounds against Mercer, but played limited minutes thereafter as Tech went to a smaller lineup with ACC Player of the Year Moses Wright at the "5" position

### 13 • Miles Kelly • G • 6-6 • 175 • So.

- Accurate shooter from long range who also plays some point and has developed into a consistently productive scorer for the Yellow Jackets
- Leading scorer for the Jackets (14.5 ppg) overall and in conference games (18.0 ppg)
- Tech's top three-point shooter, leading in percentage (39.4) and attempts (84) ... Ranks sixth in the ACC in three-pointers made (2.36), and has averaged 3.4 made per game over his last eight games
- Has hit 40.7 percent overall and 42.4 percent from three in ACC games
- Leads Tech in free throw percentage (88.2 pct. on 34 attempts), but does not have enough attempts to qualify for ACC rankings ... Is a perfect 14-for-14 in ACC games and had made his last 21 in a row overall
- Scored 20 points in each of Tech's last two games (Virginia, Miami) and three times total this
- Over Tech's last nine games, averaging 16.4 points, 3.9 rebounds, while hitting 45.8 percent from the floor (49-for-107) and 44.3 (27-of-62 on threes)
- Led Tech in scoring in six games (21 vs. lowa, 16 vs. Northeastern, 17 vs. Georgia, 15 at North Carolina, 17 vs. Clemson, 20 vs. Virginia)
- Came off the bench in Tech's first five games before getting his first start against North Alabama ... Averages team-high 29.8 minutes per game (32.0 in ACC games)
- Reached double figures in 12 games total, missing against Utah (9) and Marquette (8)
- Scored 15 points and knocked down the winning basket with 4.1 seconds left in 59-57 win at Georgia State ... Scored a big three-pointer and then the go-ahead points on a floater in the lane in the final 1:04 of Tech's 79-77 win over Georgia
- Has connected on 53-of-122 three-pointers (43.4 percent) over his last 25 games, beginning with Clayton State last Jan. 23 ... Started his career 5-for-30 on threes before that ... Has hit three or more triples in a game 10 times
- Played in all but two games as a freshman, averaging 14.5 minutes per game (14.0 vs. ACC)
- Played more than 30 minutes in each of Tech's final two games against Boston College and Louisville, making his first career start against the Cardinals in the ACC Tournament ... Scored 16 and 19 points, respectively, in those two games, hitting 11-of-17 from the floor and 6-of-9 from three-point range combined
- Averaged nearly 24 minutes over Tech's final six games, tallying 9.8 points and 2.5 rebounds per game over that stretch, did not turn the ball over, and hit 46.1 percent of his field goal tries (13-of-25 on threes)
- Atlanta-area native who spent his senior year of high school at Hargrave Military Academy in Virginia, after prepping at Parkview High School in Lilburn ... Consensus four-star No. 87 in the 247Sports composite rankings



# **BIO UPDATES** (see game-by-game stats and career highs in stat pack)

#### 10 • Cyril Martynov • C/F • 7-0 • 229 • Fr.

- Name pronounced "KEER-ul MAR-tin-off"
- Highly-sought developmental big from Canada who committed to Georgia Tech in early August after reclassifying to the 2022 class
- Played briefly in four games (Clayton State, North Alabama, Northeastern and Alabama State)
- · Enrolled for the fall semester as a freshman
- · Chose the Yellow Jackets over Missouri, Northwestern and Wisconsin
- Rated a three-star prospect by On3 and 247Sports
- Attended The Lawrenceville (N.J.) School in Lawrenceville, N.J., in 2021-22 ... Prior to that, attended and played basketball at Innisdale Secondary School for three years, and graduated from that school
- Member of the UPlay Canada team on the Nike EYBL circuit in the spring and summer of 2022, averaging 14.0 points and 9.4 rebounds over the length of the schedule
- Scored in double figures across five games, with a personal tournament-high of 27 against Vegas Elite, and averaged 17.2 points and 10.4 rebounds on the final weekend in Kansas City
- Invited to play with the Canadian Junior National Team and is part of the Canadian Junior National program

#### 11 • Tristan Maxwell • G • 6-3 • 205 • Jr.

- High-scoring and record-setting guard on the high-school level who was named the North Carolina state player of the year by the Charlotte Observer and MaxPreps following his senior year
- Has played in 16 games at Tech, including 10 this season, averaging 12.8 minutes ... Started Tech's two games before missing UVA (illness)
- Got his first career start against Alabama State and made the most of it, scoring a game-high 18 points while hitting 6-of-11 from the floor, 5-of-8 from three-point range, and added career-best four assists
- In his other games, is 6-for-38 from the floor (1-for-14 on threes) ... Previous scoring high for the season was nine points against Utah (4-of-7 FG)
- Alabama State was his best game since his career breakout game last Jan. 12 at Boston College, when he scored 22 points after scoring just nine in three games previously in his career ... Hit seven three-point baskets in 11 attempts
- Scored 10 total points in his other four games (3-21 FG)
- Played in just five games last season due to a combination of injury, illness and family matters
- A consensus three-star rating with a ranking as high as No. 198 nationally, and No. 37 at his position
- Son of Vernon Maxwell, a former University of Florida All-American and longtime NBA veteran and champion with the Houston Rockets
- All-time leading scorer at North Mecklenberg High School (finished with 2,253 points, 20th-most all-time in the state) and set the school mark for three-point field goals (finished with 331) by the end of his junior year

### 23 • Jordan Meka • C/F • 6-8 • 219 • Jr.

- Last name pronounced "MECK-uh" ... Athletic post player with length who can make a difference on the defensive end
- No. 3 post player who has seen action in just three games due to a combination of injuries and illness (DNP last three games)
- Played a season-high 16 minutes against Alabama State in which he scored his first points of the season and grabbed a season-best four rebounds
- Played in 15 games last season, 10 ACC games, most of those minutes when Rodney Howard was sidelined due to injury or in foul trouble ... Active on the boards and on defense, but is limited offensively
- Made a difference with his activity in Tech's win over Clemson, grabbing five rebounds and taking three steals in a season-high 27:17
- Started against Louisville, Duke and Notre Dame in place of Howard ... Scored four points with 17 rebounds and six blocks in those three games ... Made fourth start at Virginia
- As a freshman, played in just one game before undergoing back surgery
- Multiple all-state and all-Atlanta Metro performer at Mount Bethel Christian Academy, with a 7-foot-1 wingspan
- Ranked as high as No. 129 nationally and No. 26 at his position by 247Sports (power forward)
- High-level student academically, originally from Yaoundé, Cameroon, moved to the United States in 2016
- Set career school records for points with 1,670 (surpassing current Tech teammate Coleman Boyd), rebounds (920) and blocked shots (>400)

#### 14 • Jalon Moore • F • 6-7 • 209 • So.

- First name prnounced "JAY-lun"
- Long and athletic player who is developing into a dependable scorer, rebounder and defender ... Can get to the rim, is comfortable in transition and guard multiple positions
- Started Tech's last nine games after averaging double-digit minutes off the bench in the first five ... Averaged 11.7 points and 6.1 rebounds over that stretch, reaching double figures in eight, hitting 51.7 percent from the floor (38-of-74)
- For the season, averages 9.5 points (third on team) and 5.8 rebounds (tied for lead), while hitting 48.5 percent from the floor ... Also No. 2 on the team in blocked shots (17)
- Scored season-high 16 points with nine rebounds against Northeastern in a career-high 38:11
   Went 10-for-10 from the free throw line, becoming the 23rd Tech player to have a perfect night with 10 or more attempts
- Scored 12 points in Tech's 79-77 win over Georgia and made a key shot-block and steal on the Bulldog's final offensive sequence
- Averaging 9.8 points and 5.3 rebounfds in ACC games, hitting 51.7 percent from the floor
- Has missed a double-double- by one rebound three times this season Clayton State (11 points, nine rebounds), Northeastern (16 points, 9 boards) and Ckemson (12 and 9)
- Played short minutes in 13 games last season (nine ACC games) ... Started and played 13 minutes in Tech's ACC Tournament game against Louisville
- Consensus three-star prospect, from Gardendale (Ala.) High School, where he earned all-state honors as a junior in 2019-20
- Ranked No. 120 overall in the 247 composite rankings in the class of 2021 (No. 27 among small forwards), and No. 146 by Rivals (35th at his position)

#### 5 • Deivon Smith • G • 6-1 • 176 • Jr.

- First name pronounced "DAY-von"
- Former four-star high school prospect from Georgia who played his freshman year at Mississippi State and transferred to Georgia Tech in summer of 2021
- Explosive playmaker with dynamic court vision who excels in transition and is an exceptional finisher with both hands at the rim ... Excellent rebounder for his position
- Started 10 games this season, averaging 23 minutes and leading the team in assists (3.2 per game) and steals (1.2 per game), ranking among the ACC top 10 in both ... His 2.65-1 assist/ turnover ratio ranks No. 2 in the ACC
- Key figure off the bench in Tech's win over No. 12 Miami with four points, seven rebounds and five assists with no turnovers in 21 minutes ... Scored the go-ahead basket, took three rebounds and had an assist during Tech's closing 12-0 run
- Limited to 40 minutes in Tech's three games prior after sustaining an ankle injury late in the game at North Carolina
- Sixth on the team in scoring (7.2 ppg) and third in rebound average (5.1 per game) ... Has blocked eight shots
- Scored in double figures in six games, with a season-high of 16 against North Alabama and a team-high 15 against Utah in the Fort Myers Tip-Off
- Came up one rebound shy of a double-double against Northern Illinois (11 points, 9 rebounds) while matching his Tech high in assists (6)
- Scored 10 points with six assists and took a key charge on Georgia's final offensive possession to help preserve a 79-77 win over the Bulldogs
- Played in 24 games and started five times last season, averaging 19.7 minutes (17.2 in ACC games) ... Did not play in Tech's last six games (concussion protocol from fall in Pitt game)
- $\bullet$  Scored season high of 16 points twice vs. North Carolina and Clemson
- Scored 5.7 points with 2.0 assists per game (48:42 assist/turnover ratio) for the season ... Three or more assists in nine games
- Started eight games as a freshman at Mississippi State ... Averaged 5.2 points, 3.6 rebounds and 2.9 assists across 33 games ... Better in SEC games, averaging 5.6 points, 3.6 rebounds and 3.0 assists in helping MSU go 8-10 in conference
- Was invited to participate in the USA Basketball U19 Team Trials for the FIBA World Cup for Men, made the initial cut to 17 players, but did not make the final 12-man roster

#### @GTMBB • @GTJOSHPASTNER

# **BIO UPDATES** (see game-by-game stats and career highs in stat pack)

#### 1 • Kyle Sturdivant • G • 6-3 • 196 • Sr.

- In his third season at Tech after transferring from Southern California ... Started eight games, two ACC games
- Averaged 9.9 pints and 5.0 assists in a three-game stretch (all starts) prior to Miami, hitting 12of-24 from the floor, 4-of-10 on threes
- Started Tech's first five games this season (21.1 minutes per game) before coming off the bench in the next five
- Produced his best overall game of the season against Alabama State, scoring a season-high
   13 points, including 3-of-4 from three-point range, with career highs of eight rebounds and seven assists ... Surpassed his assist high with eight against Virginia
- No. 2 on the team in assists (2.6 per game) and assist/turnover ratio (1.57-1)
- Averaging 6.2 points per game for the season (seventh on the team) ... Has shot 36.4 percent from the floor and 32.4 percent from distance (11-of-34)
- Scored 10 points each against Clayton State and Marquette, his only other double-figure games this season
- Started 28 games in 2021-22, including the last 20 beginning Jan. 4 at Duke
- Averaged 32.6 minutes in six games that Deivon Smith was sidelined at the end of the season, including a career-high 38:17 against BC ... Averaged 8.7 points, 2.3 assists, 3.0 rebounds over across those six games (37.7 pct. FG, 6-of-22 on threes)
- Averaged 25.2 minutes overall, 7.6 points (third on Tech's team) and 2.3 assists for the season ... Team-best 73:38 assist/turnover ratio
- Scored in double digits seven times in ACC games, averaging 8.0 points (40.4 pct. FG, 34.0 pct. 3pt), 2.3 assists and a 47:21 assist/turnover ratio against the conference
- Played in every game off the bench his first year at Tech in 2020-21, averaging 3.5 points while posting a solid 27:17 assist/turnover ratio ... Hit for a season-high 15 points (5-6 FG, 4-4 FT) with three assists against Kentucky
- Key factor off the bench in the ACC Tournament ... Scored five points each against Miami and FSU ... Did not turn the ball over in either game in 28 total minutes

#### 0 • Lance Terry • G • 6-2 • 200 • Sr.

- Atlanta-area high school product who played three seasons at Gardner-Webb University, then transferred to Georgia Tech and enrolled for the summer term
- Fourth on the team at 8.3 points per game while hitting 46.2 percent of his shots from the floor (fourth on the team) and 38.6 from three-point range (second-best)
- Played well over Tech's last seven games (10.5 ppg, 56.3 pct. FG, 9-21 3pt FG), breaking out with a 24-point performance in Tech's win over No. 12 Miami ... Played all 40 minutes of that game, a first for a Tech player this season, hitting 8-of-13 from the floor, 4-of-5 from three-point range and 4-of-6 from the foul line ... Scored nine of his points in Tech's closing 12-0 run
- Started Tech's first five games this season, averaging 26.8 minutes, came off the bench in the next seven (21 mpg) before returning to the starting five against Virginia (7 points)
- Has just nine turnovers in 348 minutes (one per 40 minutes), best rate on the team
- Has the most career points (714) of any player on the Tech roster
- Five double-figure scoring games altogether htis season ... Led Tech with 16 points (4-of-8 3-point FG) against Clayton State in his Yellow Jacket debut ... Scored 12 off the bench against North Alabama, 11 against Northeastern and 13 vs. Alabama State
- Honorable mention All-Big South conference choice who has another of eligibility remaining after 2022-23 ... No. 2 for the Runnin' Bulldogs in scoring in 2021-22 and helped his team to 11 Big South wins, a program high as a member of that conference
- Showed ability to be a high-scorer against top-level competition, reaching double figures against power-conference foes four times
- Averaged 14.3 points per game, and also averaged 3.4 rebounds, 1.2 assists and 1.0 steals per game in 2021-22 ... His 45.9-percent shooting overall ranked seventh-highest in the league for the regular season, while his 35.0-percent hit rate from beyond the arc was fifth-best
- Started all 31 games and averaged 31.4 minutes
- Posted double figures in 14 of 16 league games and eclipsed 20 points three times on the season while finishing as GWU's leading scoring in seven contests

#### 30 • Coleman Boyd • G • 6-1 • 178 • Sr.

- Non-scholarship guard who enrolled at Tech for the summer term in 2019 ... Played in 11 games in his career, four this season
- Scored his first points of the season on a three-pointer against Alabama State
- Played in four games as a freshman, scoring five points with two assists and a steal ... Drove for a layup against Hawaii for his first collegiate points, and hit a three-pointer against Morehouse
- All-state point guard from Georgia private school powerhouse Mt. Bethel Christian Academy
- Four-year letterwinner and captain at Mt. Bethel, which won state Georgia Independent Christian Athletic Association (GICAA) championships in 2017 and 2019, and reached the final four in 2016 and 2019 ... Team went 97-26 in his four years
- Earned all-region and honorable mention all-state honors in 2019 by the Georgia High School Association
- Played at Mt. Bethel for his father, Cal, a longtime successful high school coach in the Atlanta area and a standout basketball player at Wake Forest following a legendary high school career at Campbell High School in Smyrna

### 33 • Brayden Daniels • G • 6-4 • 188 • So.

- Non-scholarship guard who joined the Yellow Jackets' program for the fall 2021 semester ... Played in four games this season
- Son of former Georgia Tech football player Condrad Daniels (1995-99)
- Nephew of former Georgia Tech Hall of Fame track star Lynn Houston Moore (1994-98) and former Tech basketball star Clarence Moore (1999-2004)
- Also nephew to former Tennessee and NBA basketball star Allan Houston
- Attended and lettered four years in basketball the Christian Academy of Louisville (Ky.)
- Named to the All-Seventh Region team in Kentucky by the Louisville Courier-Journal as a senior
- Scored over 1,000 points in his high school career

#### 43 • Jermontae Hill • G • 6-6 • 206 • r-Fr.

- First name pronounced "jer-MON-tay"
- Non-scholarship player who red-shirted in 2021-22 and has played in four games this season
- Skilled big guard who turned down scholarship offers from Boston College and St. John's to walk-on at Georgia Tech (also East Carolina, Florida, Florida State and Kansas State according to 247Sports)g
- Ranked as high as the No. 22 player in the state of Georgia according to 247Sports and the No.
   67 small forward in the nation ... Ranked among 247's top 100 at one time
- Playmaking wing who can defend various positions and bring toughness to the perimeter
- Prepped following high school at DME Sports Academy in Daytona, Fla.
- Before that, he attended Tucker High School, where he earned first-team all-state honors in Class AAAAAA by the Atlanta Journal-Constitution as a senior in 2020, second-team all-state choice by Hoopseen
- Also named player of the year in the Class AAAAAA South by the Georgia Athletic Coaches Association

### 35 • Emmer Nichols • F • 6-6 • 219 • Fr.

- Non-scholarship player who joined the Tech program for the fall, 2022 semester
- Versatile player and left-handed shooter who is skilled in all facets of the game
- No. 42-ranked player in the state of California according to Max Preps
- Played four years at Sacred Heart Preparatory School, serving two years as team captain
- Helped Sacred Heart to a pair of league championships, including a Central Coast Section title in 2021
- As a senior, led SHP to a 25-5 record overall as a senior and 14-0 mark in its league
- Earned second-team Central Coast Section WBAL all-league, first-team all-league in 2020 and 2022 (MVP and defensive player of the year in 2022)



# **2022-23 SEASON STATISTICS AND RESULTS**

**Game Records** 

Neutral Record Overall Home Away ALL GAMES 7-2 1-2 8-6 0-2 CONFERENCE NON-CONFERENCE 1-3 1-2 0-1 0-0 7-3 6-0 1-1 0-2

Score by Periods

Team	1st	2nd	ОТ	тот
Georgia Tech	477	525	0	1002
Opponents	456	506	0	962

#### **Team Box Score**

No. Player		vor.		Total 3-Point			F-Throw Rebounds															
NO.	Player	GP-GS	MIN	AVG	FG-FGA	FG%	3FG-3FGA	3FG%	FT-FTA	FT%	OFF	DEF	TOT	AVG	PF	DQ	Α	то	BLK	STL	PTS	AVG
13	KELLY, Miles	14-8	416:45	29.8	70-166	.422	33-84	.393	30-34	.882	5	43	48	3.4	26	0	14	21	1	12	203	14.5
3	COLEMAN, Dallan "Deebo"	14-12	408:07	29.2	43-107	.402	21-64	.328	29-42	.690	8	34	42	3.0	28	0	12	19	3	8	136	9.7
14	MOORE, Jalon	14-9	338:13	24.2	49-101	.485	1-14	.071	34-46	.739	30	51	81	5.8	29	0	12	21	17	15	133	9.5
0	TERRY, Lance	14-7	348:21	24.9	42-91	.462	17-44	.386	15-18	.833	5	30	35	2.5	22	0	14	9	3	7	116	8.3
4	FRANKLIN, Ja'von	13-6	285:58	22.0	38-71	.535	0-2	.000	25-33	.758	33	43	76	5.8	28	0	22	12	22	13	101	7.8
5	SMITH, Deivon	14-10	320:27	22.9	44-111	.396	2-14	.143	11-20	.550	17	54	71	5.1	19	0	45	17	8	17	101	7.2
1	STURDIVANT, Kyle	14-8	257:41	18.4	32-88	.364	11-34	.324	12-23	.522	1	25	26	1.9	22	0	36	23	2	9	87	6.2
24	HOWARD, Rodney	13-8	224:47	17.3	34-52	.654	0-0	.000	7-10	.700	22	40	62	4.8	28	0	17	22	4	5	75	5.8
11	MAXWELL, Tristan	10-2	127:28	12.7	12-49	.245	6-22	.273	5-6	.833	2	7	9	0.9	11	0	10	1	1	4	35	3.5
10	MARTYNOV, Cyril	4-0	13:28	3.4	2-5	.400	0-0	.000	1-2	.500	2	4	6	1.5	1	0	0	4	0	0	5	1.3
23	MEKA, Jordan	5-0	33:17	6.7	2-6	.333	0-0	.000	0-0	.000	3	5	8	1.6	10	1	0	0	3	1	4	0.8
30	BOYD, Coleman	4-0	04:37	1.2	1-3	.333	1-2	.500	0-0	.000	0	0	0	0.0	0	0	0	1	0	0	3	0.8
12	BAGATSKIS, Freds Pauls	4-0	12:20	3.1	1-2	.500	1-2	.500	0-0	.000	0	0	0	0.0	1	0	0	0	0	0	3	0.8
33	DANIELS, Brayden	4-0	04:37	1.2	0-0	.000	0-0	.000	0-2	.000	1	1	2	0.5	1	0	0	0	0	0	0	0.0
43	HILL, Jermontae	4-0	03:53	1.0	0-0	.000	0-0	.000	0-0	.000	0	0	0	0.0	2	0	0	1	0	0	0	0.0
Tea	ım										24	25	49					8				
Tot	tal	14	2800		370-852	.434	93-282	.330	169-236	.716	153	362	515	36.8	228	1	182	159	64	91	1002	71.6
Ор	ponents	14	2800		356-859	.414	76-286	.266	174-269	.647	182	346	528	37.7	228	3	200	166	45	84	962	68.7

### **Team Statistics**

	GATECH	OPI
Scoring	1002	962
Points per game	71.6	68.7
Scoring margin	+2.9	
Field goals-att	370-852	356-859
Field goal pct	.434	.414
3 point fg-att	93-282	76-286
3-point FG pct	.330	.266
3-pt FG made per game	6.6	5.4
Free throws-att	169-236	174-269
Free throw pct	.716	.647
F-Throws made per game	12.1	12.4
Rebounds	515	528
Rebounds per game	36.8	37.7
Rebounding margin	-0.9	
Assists	182	200
Assists per game	13.0	14.3
Turnovers	159	166
Turnovers per game	11.4	11.9
Turnover margin	+0.5	
Assist/turnover ratio	1.1	1.2
Steals	91	84
Steals per game	6.5	6.0
Blocks	64	45
Blocks per game	4.6	3.2
Winning streak	1	
Home win streak	1	
Attendance	37159	33943
Home games-Avg/Game	9-4129	3-11314
Neutral site-Avg/Game	-	2-1440

#### **Team Results**

Date	Opponent		Score	Att.
11/07/2022	Clayton St.	W	93-63	3072
11/12/2022	at Georgia St.	W	59-57	4083
11/17/2022	NIU	W	68-50	3269
11/21/2022	vs Utah	L	64-68	1188
11/23/2022	vs Marquette	L	60-84	1691
11/26/2022	North Ala.	W	80-61	3379
11/29/2022	at Iowa	L	65-81	10450
12/02/2022	Northeastern	W	81-63	3494
12/06/2022	Georgia	W	79-77	5810
12/10/2022	at North Carolina	L	59-75	19410
12/17/2022	Alabama St.	W	96-60	3798
12/21/2022	Clemson	L	66-79	4763
12/31/2022	Virginia	L	56-74	5371
01/04/2023	Miami (FL)	W	76-70	4203



# **2022-23 SEASON STATISTICS AND RESULTS - ACC ONLY**

**Game Records** 

Record	Overall	Home	Away	Neutral
ALL GAMES	1-3	1-2	0-1	0-0
CONFERENCE	1-3	1-2	0-1	0-0
NON-CONFERENCE	0-0	0-0	0-0	0-0

Score by Periods

ocore by remous				
Team	1st	2nd	ОТ	ТОТ
Georgia Tech	116	141	0	257
Opponents	150	148	0	298

#### **Team Box Score**

Na	Player				Tota	ıl	3-Poi	nt	F-Th	row		Rebo	ounds	5								
NO.	Player	GP-GS	MIN	AVG	FG-FGA	FG%	3FG-3FGA	3FG%	FT-FTA	FT%	OFF	DEF	TOT	AVG	PF	DQ	Α	то	BLK	STL	PTS	AVG
13	KELLY, Miles	4-3	128:04	32.0	22-54	.407	14-33	.424	14-14	1.000	0	14	14	3.5	8	0	2	8	1	5	72	18.0
0	TERRY, Lance	4-2	110:35	27.6	14-30	.467	7-15	.467	7-10	.700	3	7	10	2.5	9	0	4	4	2	1	42	10.5
14	MOORE, Jalon	4-4	101:36	25.4	15-29	.517	1-4	.250	8-11	.727	7	14	21	5.3	9	0	7	9	3	5	39	9.8
3	COLEMAN, Dallan "Deebo"	4-3	126:09	31.5	12-32	.375	7-21	.333	7-10	.700	2	12	14	3.5	11	0	4	9	1	1	38	9.5
24	HOWARD, Rodney	4-3	105:01	26.3	11-15	.733	0-0	.000	1-2	.500	4	17	21	5.3	10	0	5	12	1	1	23	5.8
4	FRANKLIN, Ja'von	4-1	57:02	14.3	8-17	.471	0-1	.000	2-5	.400	6	5	11	2.8	7	0	2	4	2	2	18	4.5
1	STURDIVANT, Kyle	4-2	75:06	18.8	7-22	.318	1-11	.091	2-4	.500	0	6	6	1.5	7	0	11	9	0	1	17	4.3
5	SMITH, Deivon	4-1	69:31	17.4	3-15	.200	0-2	.000	2-2	1.000	2	14	16	4.0	3	0	10	3	2	2	8	2.0
11	MAXWELL, Tristan	2-1	18:47	9.4	0-4	.000	0-2	.000	0-0	.000	0	1	1	0.5	2	0	1	0	0	2	0	0.0
23	MEKA, Jordan	1-0	08:09	8.2	0-0	.000	0-0	.000	0-0	.000	0	1	1	1.0	4	0	0	0	1	1	0	0.0
Tea	ım										4	7	11					2				
Tot	al	4	800		92-218	.422	30-89	.337	43-58	.741	28	98	126	31.5	70	0	46	60	13	21	257	64.3
Op	ponents	4	800		109-244	.447	23-85	.271	57-78	.731	47	103	150	37.5	64	1	68	40	10	35	298	74.5

#### Team Statistics

	GATECH	OPP
Scoring	257	298
Points per game	64.3	74.5
Scoring margin	-10.3	-
Field goals-att	92-218	109-244
Field goal pct	.422	.447
3 point fg-att	30-89	23-85
3-point FG pct	.337	.271
3-pt FG made per game	7.5	5.8
Free throws-att	43-58	57-78
Free throw pct	.741	.731
F-Throws made per game	10.8	14.3
Rebounds	126	150
Rebounds per game	31.5	37.5
Rebounding margin	-6.0	-
Assists	46	68
Assists per game	11.5	17.0
Turnovers	60	40
Turnovers per game	15.0	10.0
Turnover margin	-5.0	-
Assist/turnover ratio	0.8	1.7
Steals	21	35
Steals per game	5.3	8.8
Blocks	13	10
Blocks per game	3.3	2.5
Winning streak	1	-
Home win streak	1	-
Attendance	14337	19410
Home games-Avg/Game	3-4779	1-19410
Neutral site-Avg/Game	-	0-0

#### **Team Results**

Date	Opponent		Score	Att.
12/10/2022	at North Carolina	L	59-75	19410
12/21/2022	Clemson	L	66-79	4763
12/31/2022	Virginia	L	56-74	5371
01/04/2023	Miami (FL)	l w	76-70	4203



### 2022-23 Georgia Tech Men's Basketball Points-rebounds-assists All games

Page 1/1 as of Jan 05, 2023

Onnonont	Date	Score		0	1	3	4	5	10	11	12	13	14	23
Opponent	Date	Score		TERRY,LANC	STURDIVANT	COLEMAN,DA	FRANKLIN,J	SMITH, DEIV	MARTYNOV,C	MAXWELL,TR	BAGATSKIS,	KELLY, MILE	MOORE,JALO	MEKA,JORDA
Clayton St.	11/07/2022	93-63	W	16-0-1	10-2-5	9-4-1	7-5-2	10-7-1	1-1-0	4-1-2	0-0-0	10-3-2	11-9-0	DNP
at Georgia St.	11/12/2022	59-57	W	4-5-1	5-3-0	16-5-1	3-2-0	7-4-2	DNP	2-2-0	DNP	15-1-0	7-7-0	0-0-0
NIU	11/17/2022	68-50	W	2-4-1	6-2-4	12-6-1	14-11-2	11-9-6	DNP	2-2-0	DNP	13-2-0	6-6-0	DNP
vs Utah	11/21/2022	64-68	L	0-2-0	7-1-3	11-3-0	11-8-3	15-6-4	DNP	9-0-2	DNP	9-4-0	2-2-0	DNP
vs Marquette	11/23/2022	60-84	L	6-0-0	10-2-2	6-2-0	17-14-2	6-6-2	DNP	0-2-0	3-0-0	8-3-1	2-2-0	DNP
North Ala.	11/26/2022	80-61	W	12-4-3	5-0-0	14-0-0	4-4-3	16-4-4	2-1-0	DNP	0-0-0	12-6-3	13-8-1	DNP
at Iowa	11/29/2022	65-81	L	2-2-2	3-1-1	12-0-0	7-7-4	10-8-4	DNP	0-0-1	DNP	21-4-1	10-8-0	0-0-0
Northeastern	12/02/2022	81-63	W	11-5-0	7-0-2	6-2-0	7-5-3	6-4-3	0-2-0	0-1-0	DNP	16-4-0	16-9-2	0-3-0
Georgia	12/06/2022	79-77	W	8-0-1	4-1-1	7-2-3	13-9-1	10-5-6	DNP	DNP	DNP	17-5-2	12-2-0	DNP
at North Carolina	12/10/2022	59-75	L	9-2-1	1-2-3	13-1-0	0-0-1	0-4-3	DNP	0-1-0	DNP	15-4-0	15-5-1	0-1-0
Alabama St.	12/17/2022	96-60	W	13-3-1	13-8-7	5-4-2	DNP	2-2-3	2-2-0	18-0-4	0-0-0	10-2-3	15-7-2	4-4-0
Clemson	12/21/2022	66-79	L	2-0-2	14-1-0	5-3-0	7-0-0	4-4-2	DNP	0-0-1	DNP	17-5-1	12-9-4	DNP
Virginia	12/31/2022	56-74	L	7-2-1	2-2-8	6-4-1	11-9-0	0-1-0	DNP	DNP	DNP	20-1-0	2-1-0	DNP
Miami (FL)	01/04/2023	76-70	W	24-6-0	0-1-0	14-6-3	0-2-1	4-7-5	DNP	DNP	DNP	20-4-1	10-6-2	DNP

Opponent	Date	Score		24	30	33	43
Орроненс	Date	Score		HOWARD,ROD	BOYD,COLEM	DANIELS,BR	HILL,JERMO
Clayton St.	11/07/2022	93-63	W	15-13-3	0-0-0	0-1-0	0-0-0
at Georgia St.	11/12/2022	59-57	W	0-3-3	DNP	DNP	DNP
NIU	11/17/2022	68-50	W	2-0-0	DNP	DNP	DNP
vs Utah	11/21/2022	64-68	L	0-2-0	DNP	DNP	DNP
vs Marquette	11/23/2022	60-84	L	2-2-0	DNP	DNP	DNP
North Ala.	11/26/2022	80-61	W	2-2-2	0-0-0	0-0-0	0-0-0
at Iowa	11/29/2022	65-81	L	DNP	DNP	DNP	DNP
Northeastern	12/02/2022	81-63	W	12-7-1	0-0-0	0-1-0	0-0-0
Georgia	12/06/2022	79-77	W	8-1-0	DNP	DNP	DNP
at North Carolina	12/10/2022	59-75	L	6-2-1	DNP	DNP	DNP
Alabama St.	12/17/2022	96-60	W	11-11-3	3-0-0	0-0-0	0-0-0
Clemson	12/21/2022	66-79	L	5-6-0	DNP	DNP	DNP
Virginia	12/31/2022	56-74	L	8-5-1	DNP	DNP	DNP
Miami (FL)	01/04/2023	76-70	W	4-8-3	DNP	DNP	DNP





Page 1/1 as of Jan 05, 2023

				Tota	l	3-Point	ers	Free thr	ows		Rebo	unds								
Opponent	Date	Score		FG-FGA	PCT	3FG-3FGA	PCT	FT-FTA	PCT	OFF	DEF	TOT	AVG	PF	Α	то	BLK	STL	PTS	AVG
Clayton St.	11/07/2022	93-63	W	35-73	.479	7-20	.350	16-24	.667	21	31	52	52.0	15	17	11	6	8	93	93.0
at Georgia St.	11/12/2022	59-57	W	19-48	.396	3-8	.375	18-27	.667	7	26	33	42.5	18	7	13	3	7	59	76.0
NIU	11/17/2022	68-50	W	27-69	.391	5-18	.278	9-13	.692	13	35	48	44.3	16	14	11	10	7	68	73.3
vs Utah	11/21/2022	64-68	L	24-69	.348	5-23	.217	11-20	.550	18	17	35	42.0	17	12	5	4	13	64	71.0
vs Marquette	11/23/2022	60-84	L	22-65	.338	7-23	.304	9-10	.900	12	25	37	41.0	17	7	13	5	4	60	68.8
North Ala.	11/26/2022	80-61	W	31-52	.596	6-19	.316	12-16	.750	6	23	29	39.0	9	16	14	5	8	80	70.7
at Iowa	11/29/2022	65-81	L	25-64	.391	7-23	.304	8-10	.800	15	20	35	38.4	21	13	11	1	6	65	69.9
Northeastern	12/02/2022	81-63	W	28-63	.444	5-16	.313	20-26	.769	15	31	46	39.4	17	11	9	4	5	81	71.3
Georgia	12/06/2022	79-77	W	30-63	.476	5-19	.263	14-19	.737	11	18	29	38.2	11	14	7	5	7	79	72.1
at North Carolina	12/10/2022	59-75	L	22-54	.407	9-26	.346	6-8	.750	1	21	22	36.6	20	10	11	5	8	59	70.8
Alabama St.	12/17/2022	96-60	W	37-68	.544	13-24	.542	9-13	.692	7	38	45	37.4	17	25	5	8	5	96	73.1
Clemson	12/21/2022	66-79	L	25-58	.431	5-23	.217	11-18	.611	5	23	28	36.6	17	10	11	5	4	66	72.5
Virginia	12/31/2022	56-74	L	20-45	.444	7-16	.438	9-13	.692	8	22	30	36.1	16	11	23	1	6	56	71.2
Miami (FL)	01/04/2023	76-70	W	25-61	.410	9-24	.375	17-19	.895	14	32	46	36.8	17	15	15	2	3	76	71.6
Total		1002		370-852	.434	93-282	.330	169-236	.716	153	362	515	36.8	228	182	159	64	91	1002	71.6
Opponents		962		356-859	.414	76-286	.266	174-269	.647	182	346	528	37.7	228	200	166	45	84	962	68.7

# **Georgia Tech Averages**

Games Played	Points/ game	FG Pct	3FG Pct	FT Pct	Rebounds/ game	Assists/ game	Turnovers/ game	Assist/Turnover ratio	Steals/ game	Blocks/ game
14	71.6	43.4	33.0	71.6	36.8	13.0	11.4	1.1	6.5	4.6





# 2022-23 Georgia Tech Men's Basketball Opponents Game-by-Game All games

Page 1/1 as of Jan 05, 2023

				Tota	I	3-Pointe	ers	Free thi	ows		Rebo	unds								
Opponent	Date	Score		FG-FGA	PCT	3FG-3FGA	PCT	FT-FTA	PCT	OFF	DEF	TOT	AVG	PF	Α	то	BLK	STL	PTS	AVG
Clayton St.	11/07/2022	93-63	W	26-70	.371	4-22	.182	7-11	.636	14	18	32	32.0	18	13	13	2	6	63	63.0
at Georgia St.	11/12/2022	59-57	W	21-57	.368	2-14	.143	13-21	.619	14	22	36	34.0	26	11	15	2	8	57	60.0
NIU	11/17/2022	68-50	W	18-67	.269	5-24	.208	9-21	.429	20	27	47	38.3	16	11	14	3	5	50	56.7
vs Utah	11/21/2022	64-68	L	24-52	.462	5-16	.313	15-21	.714	14	31	45	40.0	17	9	19	5	2	68	59.5
vs Marquette	11/23/2022	60-84	L	29-61	.475	9-23	.391	17-22	.773	10	31	41	40.2	15	14	11	6	7	84	64.4
North Ala.	11/26/2022	80-61	W	26-62	.419	4-18	.222	5-11	.455	15	17	32	38.8	14	14	16	0	7	61	63.8
at Iowa	11/29/2022	65-81	L	27-60	.450	9-26	.346	18-31	.581	19	25	44	39.6	11	21	9	6	5	81	66.3
Northeastern	12/02/2022	81-63	W	22-62	.355	5-25	.200	14-22	.636	13	23	36	39.1	17	14	11	6	4	63	65.9
Georgia	12/06/2022	79-77	W	31-58	.534	6-13	.462	9-16	.563	9	22	31	38.2	16	15	11	3	2	77	67.1
at North Carolina	12/10/2022	59-75	L	27-57	.474	3-13	.231	18-24	.750	12	31	43	38.7	11	15	11	1	5	75	67.9
Alabama St.	12/17/2022	96-60	W	23-66	.348	4-20	.200	10-15	.667	7	27	34	38.3	14	10	7	2	3	60	67.2
Clemson	12/21/2022	66-79	L	31-62	.500	5-18	.278	12-13	.923	8	32	40	38.4	22	20	11	3	3	79	68.2
Virginia	12/31/2022	56-74	L	27-57	.474	10-22	.455	10-16	.625	11	20	31	37.8	14	21	11	3	14	74	68.6
Miami (FL)	01/04/2023	76-70	W	24-68	.353	5-32	.156	17-25	.680	16	20	36	37.7	17	12	7	3	13	70	68.7
Total		962		356-859	.414	76-286	.266	174-269	.647	182	346	528	37.7	228	200	166	45	84	962	68.7
Georgia Tech		1002		370-852	.434	93-282	.330	169-236	.716	153	362	515	36.8	228	182	159	64	91	1002	71.6

# **Opponents Averages**

Games Played	Points/ game	FG Pct	3FG Pct	FT Pct	Rebounds/ game	Assists/ game	Turnovers/ game	Assist/Turnover ratio	Steals/ game	Blocks/ game
14	68.7	41.4	26.6	64.7	37.7	14.3	11.9	1.2	6.0	3.2





Page 1/15 **as of Jan 05, 2023** 

# #0 TERRY, Lance

				Tota	al	3-Point	ers	Free th	nrows		Rebo	unds	6							
Opponent	Date	GS	MIN	FG-FGA	PCT	3FG-3FGA	PCT	FT-FTA	PCT	OFF	DEF	тот	AVG	PF	Α	то	BLK	STL	PTS	AVG
Clayton St.	11/07/2022	*	23:54	5-10	.500	4-8	.500	2-2	1.000	0	0	0	0.0	1	1	0	0	1	16	16.0
at Georgia St.	11/12/2022	*	30:22	2-4	.500	0-0	.000	0-0	.000	0	5	5	2.5	1	1	2	0	0	4	10.0
NIU	11/17/2022	*	26:52	1-5	.200	0-1	.000	0-0	.000	0	4	4	3.0	1	1	0	0	2	2	7.3
vs Utah	11/21/2022	*	26:41	0-5	.000	0-2	.000	0-0	.000	0	2	2	2.8	2	0	0	0	1	0	5.5
vs Marquette	11/23/2022	*	26:25	2-7	.286	2-4	.500	0-0	.000	0	0	0	2.2	2	0	0	0	0	6	5.6
North Ala.	11/26/2022		24:03	4-6	.667	2-4	.500	2-2	1.000	1	3	4	2.5	3	3	1	0	1	12	6.7
at Iowa	11/29/2022		18:05	1-6	.167	0-4	.000	0-0	.000	0	2	2	2.4	1	2	0	0	0	2	6.0
Northeastern	12/02/2022		19:52	5-6	.833	0-1	.000	1-1	1.000	1	4	5	2.8	1	0	1	0	1	11	6.6
Georgia	12/06/2022		20:25	3-6	.500	0-2	.000	2-2	1.000	0	0	0	2.4	0	1	0	1	0	8	6.8
at North Carolina	12/10/2022		24:32	3-8	.375	2-6	.333	1-2	.500	0	2	2	2.4	2	1	0	1	0	9	7.0
Alabama St.	12/17/2022		21:07	5-6	.833	2-3	.667	1-1	1.000	0	3	3	2.5	1	1	1	0	0	13	7.5
Clemson	12/21/2022		18:25	1-4	.250	0-2	.000	0-0	.000	0	0	0	2.3	2	2	0	0	0	2	7.1
Virginia	12/31/2022	*	27:38	2-5	.400	1-2	.500	2-2	1.000	1	1	2	2.2	3	1	2	0	0	7	7.1
Miami (FL)	01/04/2023	*	40:00	8-13	.615	4-5	.800	4-6	.667	2	4	6	2.5	2	0	2	1	1	24	8.3
Totals		7	348:21	42-91	.462	17-44	.386	15-18	.833	5	30	35	2.5	22	14	9	3	7	116	8.3

Games Played	Minutes/ game	Points/ game	FG Pct	3FG Pct	FT Pct	Rebounds/ game	Assists/ game	Turnovers/ game	Assist/Turnover ratio	Steals/ game	Blocks/ game
14	24.9	8.3	46.2	38.6	83.3	2.5	1.0	0.6	1.6	0.5	0.2





Page 2/15 as of Jan 05, 2023

# **#1 STURDIVANT, Kyle**

				Tota	al	3-Point	ers	Free th	rows	F	Rebo	unds	5							
Opponent	Date	GS	MIN	FG-FGA	PCT	3FG-3FGA	PCT	FT-FTA	PCT	OFF	DEF	тот	AVG	PF	A	то	BLK	STL	PTS	AVG
Clayton St.	11/07/2022	*	26:05	2-6	.333	0-0	.000	6-8	.750	1	1	2	2.0	2	5	2	0	2	10	10.0
at Georgia St.	11/12/2022	*	17:38	2-5	.400	0-0	.000	1-4	.250	0	3	3	2.5	1	0	2	0	1	5	7.5
NIU	11/17/2022	*	20:41	2-6	.333	1-1	1.000	1-2	.500	0	2	2	2.3	1	4	3	0	1	6	7.0
vs Utah	11/21/2022	*	16:10	3-6	.500	1-3	.333	0-0	.000	0	1	1	2.0	2	3	0	0	1	7	7.0
vs Marquette	11/23/2022	*	24:45	4-8	.500	2-4	.500	0-0	.000	0	2	2	2.0	2	2	1	1	1	10	7.6
North Ala.	11/26/2022		18:21	2-6	.333	1-4	.250	0-1	.000	0	0	0	1.7	0	0	4	0	1	5	7.2
at Iowa	11/29/2022		13:18	1-5	.200	1-2	.500	0-0	.000	0	1	1	1.6	3	1	0	0	1	3	6.6
Northeastern	12/02/2022		14:20	2-9	.222	1-3	.333	2-4	.500	0	0	0	1.4	2	2	1	0	0	7	6.6
Georgia	12/06/2022		07:14	2-5	.400	0-2	.000	0-0	.000	0	1	1	1.3	0	1	0	0	0	4	6.3
at North Carolina	12/10/2022		15:51	0-6	.000	0-3	.000	1-2	.500	0	2	2	1.4	0	3	1	0	0	1	5.8
Alabama St.	12/17/2022	*	24:03	5-10	.500	3-4	.750	0-0	.000	0	8	8	2.0	2	7	1	1	0	13	6.5
Clemson	12/21/2022	*	21:32	6-10	.600	1-4	.250	1-2	.500	0	1	1	1.9	3	0	2	0	0	14	7.1
Virginia	12/31/2022	*	29:40	1-4	.250	0-2	.000	0-0	.000	0	2	2	1.9	2	8	5	0	1	2	6.7
Miami (FL)	01/04/2023		08:03	0-2	.000	0-2	.000	0-0	.000	0	1	1	1.9	2	0	1	0	0	0	6.2
Totals		8	257:41	32-88	.364	11-34	.324	12-23	.522	1	25	26	1.9	22	36	23	2	9	87	6.2

Games Played	Minutes/ game	Points/ game	FG Pct	3FG Pct	FT Pct	Rebounds/ game	Assists/ game	Turnovers/ game	Assist/Turnover ratio	Steals/ game	Blocks/ game
14	18.4	6.2	36.4	32.4	52.2	1.9	2.6	1.6	1.6	0.6	0.1





Page 3/15 as of Jan 05, 2023

# #3 COLEMAN, Dallan "Deebo"

				Tota	ıl	3-Pointe	ers	Free tl	nrows	l	Rebou	unds	5							
Opponent	Date	GS	MIN	FG-FGA	PCT	3FG-3FGA	PCT	FT-FTA	PCT	OFF	DEF 1	гот	AVG	PF	Α	то	BLK	STL	PTS	AVG
Clayton St.	11/07/2022	*	27:31	4-6	.667	1-2	.500	0-0	.000	0	4	4	4.0	0	1	1	1	1	9	9.0
at Georgia St.	11/12/2022	*	36:59	3-7	.429	1-2	.500	9-13	.692	2	3	5	4.5	1	1	0	0	0	16	12.5
NIU	11/17/2022	*	29:00	4-8	.500	3-6	.500	1-2	.500	1	5	6	5.0	2	1	1	0	0	12	12.3
vs Utah	11/21/2022	*	34:18	3-11	.273	2-8	.250	3-4	.750	1	2	3	4.5	2	0	2	1	2	11	12.0
vs Marquette	11/23/2022	*	25:31	2-8	.250	2-7	.286	0-0	.000	1	1	2	4.0	3	0	3	0	0	6	10.8
North Ala.	11/26/2022	*	24:38	3-5	.600	2-4	.500	6-6	1.000	0	0	0	3.3	0	0	0	0	0	14	11.3
at Iowa	11/29/2022	*	30:27	4-10	.400	2-6	.333	2-3	.667	0	0	0	2.9	4	0	1	0	0	12	11.4
Northeastern	12/02/2022	*	23:11	3-7	.429	0-3	.000	0-0	.000	0	2	2	2.8	2	0	1	0	0	6	10.8
Georgia	12/06/2022	*	35:06	3-8	.375	1-4	.250	0-2	.000	1	1	2	2.7	3	3	1	0	2	7	10.3
at North Carolina	12/10/2022	*	29:24	4-7	.571	3-5	.600	2-2	1.000	0	1	1	2.5	1	0	1	1	0	13	10.6
Alabama St.	12/17/2022		15:18	2-5	.400	0-1	.000	1-2	.500	0	4	4	2.6	0	2	0	0	2	5	10.1
Clemson	12/21/2022		26:44	2-6	.333	1-5	.200	0-2	.000	0	3	3	2.7	3	0	2	0	0	5	9.7
Virginia	12/31/2022	*	33:54	2-6	.333	1-3	.333	1-2	.500	0	4	4	2.8	3	1	4	0	0	6	9.4
Miami (FL)	01/04/2023	*	36:07	4-13	.308	2-8	.250	4-4	1.000	2	4	6	3.0	4	3	2	0	1	14	9.7
Totals		12	408:07	43-107	.402	21-64	.328	29-42	.690	8	34	42	3.0	28	12	19	3	8	136	9.7

Games Played	Minutes/ game	Points/ game	FG Pct	3FG Pct	FT Pct	Rebounds/ game	Assists/ game	Turnovers/ game	Assist/Turnover ratio	Steals/ game	Blocks/ game
14	29.2	9.7	40.2	32.8	69.0	3.0	0.9	1.4	0.6	0.6	0.2





Page 4/15 as of Jan 05, 2023

### #4 FRANKLIN, Ja'von

				Tot	al	3-Pointe	ers	Free tl	hrows	F	Rebo	und	5							
Opponent	Date	GS	MIN	FG-FGA	PCT	3FG-3FGA	PCT	FT-FTA	PCT	OFF	DEF	тот	AVG	PF	A	то	BLK	STL	PTS	AVG
Clayton St.	11/07/2022		18:30	3-5	.600	0-1	.000	1-1	1.000	1	4	5	5.0	1	2	0	2	0	7	7.0
at Georgia St.	11/12/2022		11:27	1-4	.250	0-0	.000	1-2	.500	1	1	2	3.5	3	0	1	2	0	3	5.0
NIU	11/17/2022		30:09	6-9	.667	0-0	.000	2-2	1.000	5	6	11	6.0	4	2	0	5	0	14	8.0
vs Utah	11/21/2022		31:31	3-7	.429	0-0	.000	5-6	.833	6	2	8	6.5	2	3	0	1	3	11	8.8
vs Marquette	11/23/2022	*	35:23	6-9	.667	0-0	.000	5-6	.833	5	9	14	8.0	3	2	0	2	1	17	10.4
North Ala.	11/26/2022	*	22:39	2-2	1.000	0-0	.000	0-0	.000	1	3	4	7.3	2	3	2	4	1	4	9.3
at Iowa	11/29/2022	*	29:18	2-6	.333	0-0	.000	3-3	1.000	2	5	7	7.3	3	4	2	1	1	7	9.0
Northeastern	12/02/2022	*	22:48	3-6	.500	0-0	.000	1-2	.500	2	3	5	7.0	1	3	2	1	3	7	8.8
Georgia	12/06/2022	*	27:11	4-6	.667	0-0	.000	5-6	.833	4	5	9	7.2	2	1	1	2	2	13	9.2
at North Carolina	12/10/2022	*	06:26	0-1	.000	0-0	.000	0-0	.000	0	0	0	6.5	1	1	0	0	0	0	8.3
Clemson	12/21/2022		14:25	3-6	.500	0-1	.000	1-1	1.000	0	0	0	5.9	2	0	1	2	1	7	8.2
Virginia	12/31/2022		22:20	5-9	.556	0-0	.000	1-4	.250	5	4	9	6.2	2	0	1	0	1	11	8.4
Miami (FL)	01/04/2023		13:51	0-1	.000	0-0	.000	0-0	.000	1	1	2	5.8	2	1	2	0	0	0	7.8
Totals		6	285:58	38-71	.535	0-2	.000	25-33	.758	33	43	76	5.8	28	22	12	22	13	101	7.8

Games Played	Minutes/ game	Points/ game	FG Pct	3FG Pct	FT Pct	Rebounds/ game	Assists/ game	Turnovers/ game	Assist/Turnover ratio	Steals/ game	Blocks/ game
13	22.0	7.8	53.5	0.0	75.8	5.8	1.7	0.9	1.8	1.0	1.7





Page 5/15 **as of Jan 05, 2023** 

# #5 SMITH, Deivon

				Tota	ıl	3-Pointe	ers	Free t	hrows	F	Rebo	unds	5							
Opponent	Date	GS	MIN	FG-FGA	PCT	3FG-3FGA	PCT	FT-FTA	PCT	OFF	DEF	тот	AVG	PF	Α	то	BLK	STL	PTS	AVG
Clayton St.	11/07/2022	*	24:52	5-12	.417	0-0	.000	0-0	.000	0	7	7	7.0	1	1	2	0	2	10	10.0
at Georgia St.	11/12/2022	*	22:40	3-7	.429	0-1	.000	1-1	1.000	1	3	4	5.5	2	2	1	0	3	7	8.5
NIU	11/17/2022	*	25:04	4-10	.400	0-1	.000	3-5	.600	2	7	9	6.7	0	6	1	3	1	11	9.3
vs Utah	11/21/2022	*	31:27	6-13	.462	0-1	.000	3-7	.429	5	1	6	6.5	3	4	1	0	2	15	10.8
vs Marquette	11/23/2022	*	25:52	3-9	.333	0-1	.000	0-0	.000	1	5	6	6.4	4	2	3	1	2	6	9.8
North Ala.	11/26/2022	*	25:56	7-12	.583	1-3	.333	1-3	.333	1	3	4	6.0	0	4	1	1	2	16	10.8
at Iowa	11/29/2022	*	33:05	5-13	.385	0-1	.000	0-0	.000	3	5	8	6.3	3	4	2	0	1	10	10.7
Northeastern	12/02/2022	*	19:25	3-5	.600	0-1	.000	0-1	.000	0	4	4	6.0	1	3	0	0	1	6	10.1
Georgia	12/06/2022	*	28:26	4-10	.400	1-3	.333	1-1	1.000	2	3	5	5.9	1	6	3	1	1	10	10.1
at North Carolina	12/10/2022	*	22:52	0-5	.000	0-2	.000	0-0	.000	0	4	4	5.7	0	3	0	1	1	0	9.1
Alabama St.	12/17/2022		14:09	1-5	.200	0-0	.000	0-0	.000	0	2	2	5.4	1	3	0	0	0	2	8.5
Clemson	12/21/2022		17:07	1-5	.200	0-0	.000	2-2	1.000	0	4	4	5.3	0	2	0	0	1	4	8.1
Virginia	12/31/2022		08:26	0-0	.000	0-0	.000	0-0	.000	0	1	1	4.9	3	0	3	1	0	0	7.5
Miami (FL)	01/04/2023		21:06	2-5	.400	0-0	.000	0-0	.000	2	5	7	5.1	0	5	0	0	0	4	7.2
Totals		10	320:27	44-111	.396	2-14	.143	11-20	.550	17	54	71	5.1	19	45	17	8	17	101	7.2

Games Played	Minutes/ game	Points/ game	FG Pct	3FG Pct	FT Pct	Rebounds/ game	Assists/ game	Turnovers/ game	Assist/Turnover ratio	Steals/ game	Blocks/ game
14	22.9	7.2	39.6	14.3	55.0	5.1	3.2	1.2	2.6	1.2	0.6





Page 6/15 **as of Jan 05, 2023** 

# **#10 MARTYNOV, Cyril**

				Tot	al	3-Pointe	ers	Free th	rows		Reboun	ds						
Opponent	Date	GS	MIN	FG-FGA	PCT	3FG-3FGA	PCT	FT-FTA	PCT	OFF	DEF TO	T AVG	PF	A T	) BLK	STL	PTS A	4VG
Clayton St.	11/07/2022		01:59	0-0	.000	0-0	.000	1-2	.500	1	0	1 1.0	0	0	L 0	0	1	1.0
North Ala.	11/26/2022		02:15	1-1	1.000	0-0	.000	0-0	.000	0	1	1 1.0	0	0	L 0	0	2	1.5
Northeastern	12/02/2022		01:33	0-1	.000	0-0	.000	0-0	.000	1	1	2 1.3	0	0 (	0	0	0	1.0
Alabama St.	12/17/2022		07:41	1-3	.333	0-0	.000	0-0	.000	0	2	2 1.5	1	0 2	2 0	0	2	1.3
Totals		0	13:28	2-5	.400	0-0	.000	1-2	.500	2	4	6 1.5	1	0 4	1 0	0	5	1.3

Games Played	Minutes/ game	Points/ game	FG Pct	3FG Pct	FT Pct	Rebounds/ game	Assists/ game	Turnovers/ game	Assist/Turnover ratio	Steals/ game	Blocks/ game
4	3.4	1.3	40.0	0.0	50.0	1.5	0.0	1.0	0.0	0.0	0.0





Page 7/15 as of Jan 05, 2023

# #11 MAXWELL, Tristan

				Tota	al	3-Pointe	ers	Free tl	hrows		Rebou	ınds	5							
Opponent	Date	GS	MIN	FG-FGA	PCT	3FG-3FGA	PCT	FT-FTA	PCT	OFF	DEF 1	гот	AVG	PF	A	то	BLK	STL	PTS	AVG
Clayton St.	11/07/2022		16:21	1-6	.167	0-3	.000	2-2	1.000	0	1	1	1.0	2	2	0	0	0	4	4.0
at Georgia St.	11/12/2022		08:46	0-3	.000	0-2	.000	2-2	1.000	1	1	2	1.5	1	0	0	0	0	2	3.0
NIU	11/17/2022		11:40	1-6	.167	0-2	.000	0-0	.000	0	2	2	1.7	1	0	0	0	1	2	2.7
vs Utah	11/21/2022		13:55	4-7	.571	1-2	.500	0-0	.000	0	0	0	1.3	1	2	0	0	1	9	4.3
vs Marquette	11/23/2022		16:17	0-7	.000	0-1	.000	0-0	.000	1	1	2	1.4	2	0	0	0	0	0	3.4
at Iowa	11/29/2022		08:33	0-4	.000	0-2	.000	0-0	.000	0	0	0	1.2	1	1	0	0	0	0	2.8
Northeastern	12/02/2022		09:29	0-1	.000	0-0	.000	0-0	.000	0	1	1	1.1	0	0	0	0	0	0	2.4
at North Carolina	12/10/2022		06:18	0-2	.000	0-0	.000	0-0	.000	0	1	1	1.1	2	0	0	0	1	0	2.1
Alabama St.	12/17/2022	*	23:40	6-11	.545	5-8	.625	1-2	.500	0	0	0	1.0	1	4	1	1	0	18	3.9
Clemson	12/21/2022	*	12:29	0-2	.000	0-2	.000	0-0	.000	0	0	0	0.9	0	1	0	0	1	0	3.5
Totals		2	127:28	12-49	.245	6-22	.273	5-6	.833	2	7	9	0.9	11	10	1	1	4	35	3.5

Games Played	Minutes/ game	Points/ game	FG Pct	3FG Pct	FT Pct	Rebounds/ game	Assists/ game	Turnovers/ game	Assist/Turnover ratio	Steals/ game	Blocks/ game
10	12.7	3.5	24.5	27.3	83.3	0.9	1.0	0.1	10.0	0.4	0.1





Page 8/15 as of Jan 05, 2023

# **#12 BAGATSKIS, Freds Pauls**

				Tot	al	3-Point	ers	Free th	rows		Rebou	ınds	;							
Opponent	Date	GS	MIN	FG-FGA	PCT	3FG-3FGA	PCT	FT-FTA	PCT	OFF	DEF T	ΌΤ	AVG	PF	Α	то	BLK	STL	PTS	AVG
Clayton St.	11/07/2022		01:59	0-0	.000	0-0	.000	0-0	.000	0	0	0	0.0	0	0	0	0	0	0	0.0
vs Marquette	11/23/2022		03:03	1-1	1.000	1-1	1.000	0-0	.000	0	0	0	0.0	0	0	0	0	0	3	1.5
North Ala.	11/26/2022		02:15	0-0	.000	0-0	.000	0-0	.000	0	0	0	0.0	0	0	0	0	0	0	1.0
Alabama St.	12/17/2022		05:03	0-1	.000	0-1	.000	0-0	.000	0	0	0	0.0	1	0	0	0	0	0	8.0
Totals		0	12:20	1-2	.500	1-2	.500	0-0	.000	0	0	0	0.0	1	0	0	0	0	3	0.8

Games Played	Minutes/ game	Points/ game	FG Pct	3FG Pct	FT Pct	Rebounds/ game	Assists/ game	Turnovers/ game	Assist/Turnover ratio	Steals/ game	Blocks/ game
4	3.1	0.8	50.0	50.0	0.0	0.0	0.0	0.0	0.0	0.0	0.0





Page 9/15 as of Jan 05, 2023

### **#13 KELLY, Miles**

				Tota	ıl	3-Pointe	ers	Free t	nrows	F	Rebo	unds	5							
Opponent	Date	GS	MIN	FG-FGA	PCT	3FG-3FGA	PCT	FT-FTA	PCT	OFF	DEF	тот	AVG	PF	Α	то	BLK	STL	PTS	AVG
Clayton St.	11/07/2022		20:02	4-7	.571	2-3	.667	0-2	.000	0	3	3	3.0	4	2	0	0	0	10	10.0
at Georgia St.	11/12/2022		29:03	6-13	.462	2-3	.667	1-1	1.000	0	1	1	2.0	1	0	1	0	0	15	12.5
NIU	11/17/2022		30:18	5-15	.333	1-7	.143	2-2	1.000	0	2	2	2.0	2	0	1	0	1	13	12.7
vs Utah	11/21/2022		27:00	4-14	.286	1-7	.143	0-1	.000	1	3	4	2.5	1	0	0	0	2	9	11.8
vs Marquette	11/23/2022		25:06	2-10	.200	0-3	.000	4-4	1.000	1	2	3	2.6	0	1	3	0	0	8	11.0
North Ala.	11/26/2022	*	29:36	5-8	.625	0-2	.000	2-2	1.000	0	6	6	3.2	3	3	3	0	2	12	11.2
at Iowa	11/29/2022	*	35:15	8-14	.571	4-8	.500	1-2	.500	1	3	4	3.3	2	1	3	0	0	21	12.6
Northeastern	12/02/2022	*	30:05	5-9	.556	4-5	.800	2-2	1.000	1	3	4	3.4	2	0	2	0	0	16	13.0
Georgia	12/06/2022	*	37:34	5-13	.385	3-7	.429	4-4	1.000	1	4	5	3.6	2	2	0	0	1	17	13.4
at North Carolina	12/10/2022	*	32:58	6-12	.500	3-8	.375	0-0	.000	0	4	4	3.6	2	0	2	0	3	15	13.6
Alabama St.	12/17/2022	*	24:42	4-9	.444	2-6	.333	0-0	.000	0	2	2	3.5	1	3	0	0	1	10	13.3
Clemson	12/21/2022	*	31:39	5-12	.417	3-7	.429	4-4	1.000	0	5	5	3.6	2	1	1	1	0	17	13.6
Virginia	12/31/2022		28:19	6-13	.462	5-9	.556	3-3	1.000	0	1	1	3.4	2	0	3	0	2	20	14.1
Miami (FL)	01/04/2023	*	35:08	5-17	.294	3-9	.333	7-7	1.000	0	4	4	3.4	2	1	2	0	0	20	14.5
Totals		8	416:45	70-166	.422	33-84	.393	30-34	.882	5	43	48	3.4	26	14	21	1	12	203	14.5

Games Played	Minutes/ game	Points/ game	FG Pct	3FG Pct	FT Pct	Rebounds/ game	Assists/ game	Turnovers/ game	Assist/Turnover ratio	Steals/ game	Blocks/ game
14	29.8	14.5	42.2	39.3	88.2	3.4	1.0	1.5	0.7	0.9	0.1





Page 10/15 as of Jan 05, 2023

# #14 MOORE, Jalon

				Tota	ıl	3-Pointe	ers	Free tl	nrows	F	Rebo	unds	5							
Opponent	Date	GS	MIN	FG-FGA	PCT	3FG-3FGA	PCT	FT-FTA	PCT	OFF	DEF	тот	AVG	PF	Α	то	BLK	STL	PTS	AVG
Clayton St.	11/07/2022		17:19	4-6	.667	0-2	.000	3-5	.600	3	6	9	9.0	2	0	2	2	0	11	11.0
at Georgia St.	11/12/2022		18:36	2-4	.500	0-0	.000	3-4	.750	2	5	7	8.0	4	0	1	1	2	7	9.0
NIU	11/17/2022		17:25	3-8	.375	0-0	.000	0-0	.000	2	4	6	7.3	2	0	3	2	0	6	8.0
vs Utah	11/21/2022		13:19	1-4	.250	0-0	.000	0-2	.000	1	1	2	6.0	3	0	1	1	1	2	6.5
vs Marquette	11/23/2022		13:01	1-5	.200	0-2	.000	0-0	.000	0	2	2	5.2	1	0	1	1	0	2	5.6
North Ala.	11/26/2022	*	31:55	6-11	.545	0-2	.000	1-2	.500	2	6	8	5.7	1	1	1	0	1	13	6.8
at Iowa	11/29/2022	*	28:57	4-5	.800	0-0	.000	2-2	1.000	4	4	8	6.0	3	0	2	0	3	10	7.3
Northeastern	12/02/2022	*	38:11	3-10	.300	0-3	.000	10-10	1.000	4	5	9	6.4	3	2	0	3	0	16	8.4
Georgia	12/06/2022	*	32:30	5-11	.455	0-1	.000	2-4	.500	1	1	2	5.9	1	0	1	1	1	12	8.8
at North Carolina	12/10/2022	*	28:05	6-10	.600	1-2	.500	2-2	1.000	0	5	5	5.8	4	1	2	1	2	15	9.4
Alabama St.	12/17/2022	*	25:24	5-8	.625	0-0	.000	5-6	.833	4	3	7	5.9	0	2	0	3	2	15	9.9
Clemson	12/21/2022	*	32:06	5-10	.500	0-2	.000	2-5	.400	5	4	9	6.2	3	4	3	2	1	12	10.1
Virginia	12/31/2022	*	21:49	0-2	.000	0-0	.000	2-2	1.000	0	1	1	5.8	0	0	1	0	1	2	9.5
Miami (FL)	01/04/2023	*	19:36	4-7	.571	0-0	.000	2-2	1.000	2	4	6	5.8	2	2	3	0	1	10	9.5
Totals		9	338:13	49-101	.485	1-14	.071	34-46	.739	30	51	81	5.8	29	12	21	17	15	133	9.5

Games Played	Minutes/ game	Points/ game	FG Pct	3FG Pct	FT Pct	Rebounds/ game	Assists/ game	Turnovers/ game	Assist/Turnover ratio	Steals/ game	Blocks/ game
14	24.2	9.5	48.5	7.1	73.9	5.8	0.9	1.5	0.6	1.1	1.2





Page 11/15 as of Jan 05, 2023

# #23 MEKA, Jordan

				Tota	al	3-Pointe	ers	Free th	rows		Rebo	und	5					
Opponent	Date	GS	MIN	FG-FGA	PCT	3FG-3FGA	PCT	FT-FTA	PCT	OFF	DEF	TOT	AVG	PF .	4 T(	) BLK	STL	PTS AVG
at Georgia St.	11/12/2022		00:25	0-0	.000	0-0	.000	0-0	.000	0	0	0	0.0	0	0 (	0	0	0.0
at Iowa	11/29/2022		03:02	0-1	.000	0-0	.000	0-0	.000	0	0	0	0.0	1	0 0	0	0	0.0
Northeastern	12/02/2022		05:06	0-2	.000	0-0	.000	0-0	.000	2	1	3	1.0	0	0 0	0	0	0.0
at North Carolina	12/10/2022		08:09	0-0	.000	0-0	.000	0-0	.000	0	1	1	1.0	4	0 0	) 1	1	0.0
Alabama St.	12/17/2022		16:35	2-3	.667	0-0	.000	0-0	.000	1	3	4	1.6	5	0 0	) 2	0	4 0.8
Totals		0	33:17	2-6	.333	0-0	.000	0-0	.000	3	5	8	1.6	10	0 0	3	1	4 0.8

Games Played	Minutes/ game	Points/ game	FG Pct	3FG Pct	FT Pct	Rebounds/ game	Assists/ game	Turnovers/ game	Assist/Turnover ratio	Steals/ game	Blocks/ game
5	6.7	0.8	33.3	0.0	0.0	1.6	0.0	0.0	0.0	0.2	0.6





Page 12/15 as of Jan 05, 2023

# #24 HOWARD, Rodney

				Tot	al	3-Pointe	ers	Free ti	hrows		Rebo	und	s							
Opponent	Date	GS	MIN	FG-FGA	PCT	3FG-3FGA	PCT	FT-FTA	PCT	OFF	DEF	тот	AVG	PF	A	то	BLK	STL	PTS	AVG
Clayton St.	11/07/2022	*	19:31	7-13	.538	0-0	.000	1-2	.500	10	3	13	13.0	2	3	3	1	2	15	15.0
at Georgia St.	11/12/2022	*	24:04	0-1	.000	0-0	.000	0-0	.000	0	3	3	8.0	4	3	5	0	1	0	7.5
NIU	11/17/2022	*	08:51	1-2	.500	0-0	.000	0-0	.000	0	0	0	5.3	3	0	0	0	1	2	5.7
vs Utah	11/21/2022	*	05:39	0-2	.000	0-0	.000	0-0	.000	1	1	2	4.5	1	0	0	1	0	0	4.3
vs Marquette	11/23/2022		04:37	1-1	1.000	0-0	.000	0-0	.000	1	1	2	4.0	0	0	1	0	0	2	3.8
North Ala.	11/26/2022		15:06	1-1	1.000	0-0	.000	0-0	.000	1	1	2	3.7	0	2	0	0	0	2	3.5
Northeastern	12/02/2022		12:06	4-7	.571	0-0	.000	4-4	1.000	4	3	7	4.1	2	1	1	0	0	12	4.7
Georgia	12/06/2022		11:35	4-4	1.000	0-0	.000	0-0	.000	0	1	1	3.8	2	0	0	0	0	8	5.1
at North Carolina	12/10/2022		25:25	3-3	1.000	0-0	.000	0-0	.000	1	1	2	3.6	4	1	4	0	0	6	5.2
Alabama St.	12/17/2022	*	18:18	5-6	.833	0-0	.000	1-2	.500	1	10	11	4.3	4	3	0	1	0	11	5.8
Clemson	12/21/2022	*	25:33	2-3	.667	0-0	.000	1-2	.500	0	6	6	4.5	2	0	1	0	0	5	5.7
Virginia	12/31/2022	*	27:54	4-6	.667	0-0	.000	0-0	.000	1	4	5	4.5	1	1	4	0	1	8	5.9
Miami (FL)	01/04/2023	*	26:09	2-3	.667	0-0	.000	0-0	.000	2	6	8	4.8	3	3	3	1	0	4	5.8
Totals		8	224:47	34-52	.654	0-0	.000	7-10	.700	22	40	62	4.8	28	17	22	4	5	75	5.8

Games Played	Minutes/ game	Points/ game	FG Pct	3FG Pct	FT Pct	Rebounds/ game	Assists/ game	Turnovers/ game	Assist/Turnover ratio	Steals/ game	Blocks/ game
13	17.3	5.8	65.4	0.0	70.0	4.8	1.3	1.7	0.8	0.4	0.3





### 2022-23 Georgia Tech Men's Basketball Player Highs Analysis All games

Page 1/3 as of Jan 05, 2023

**Georgia Tech - Individual Game Highs** 

24		Lance Terry vs Miami (FL) (01/04/2023)
21		Miles Kelly at Iowa (11/29/2022)
20		Miles Kelly vs Miami (FL) (01/04/2023)
20		Miles Kelly vs Virginia (12/31/2022)
18		Tristan Maxwell vs Alabama St. (12/17/2022)
8		Lance Terry vs Miami (FL) (01/04/2023)
8		Miles Kelly at Iowa (11/29/2022)
17		Miles Kelly vs Miami (FL) (01/04/2023)
15		Miles Kelly vs NIU (11/17/2022)
.833	(5-6)	Rodney Howard vs Alabama St. (12/17/2022)
.833	(5-6)	Lance Terry vs Alabama St. (12/17/2022)
.833	(5-6)	Lance Terry vs Northeastern (12/02/2022)
5		Miles Kelly vs Virginia (12/31/2022)
5		Tristan Maxwell vs Alabama St. (12/17/2022)
9		Miles Kelly vs Miami (FL) (01/04/2023)
9		Miles Kelly vs Virginia (12/31/2022)
.800	(4-5)	Lance Terry vs Miami (FL) (01/04/2023)
.800	(4-5)	Miles Kelly vs Northeastern (12/02/2022)
10		Jalon Moore vs Northeastern (12/02/2022)
9		Dallan "Deebo" Coleman at Georgia St. (11/12/2022)
13		Dallan "Deebo" Coleman at Georgia St. (11/12/2022)
10		Jalon Moore vs Northeastern (12/02/2022)
1.000	(10-10)	Jalon Moore vs Northeastern (12/02/2022)
1.000	(7-7)	Miles Kelly vs Miami (FL) (01/04/2023)
1.000	(6-6)	Dallan "Deebo" Coleman vs North Ala. (11/26/2022)
1.000	(4-4)	Dallan "Deebo" Coleman vs Miami (FL) (01/04/2023)
1.000	(4-4)	Miles Kelly vs Clemson (12/21/2022)
1.000	(4-4)	Miles Kelly vs Georgia (12/06/2022)
1.000	(4-4)	Rodney Howard vs Northeastern (12/02/2022)
1.000	(4-4)	Miles Kelly vs Marquette (N) (11/23/2022)
1.000	(3-3)	Miles Kelly vs Virginia (12/31/2022)
1.000	(3-3)	Ja'von Franklin at Iowa (11/29/2022)
14		Ja'von Franklin vs Marquette (N) (11/23/2022)
13		Rodney Howard vs Clayton St. (11/07/2022)
8		Kyle Sturdivant vs Virginia (12/31/2022)
7		Kyle Sturdivant vs Alabama St. (12/17/2022)
3		Miles Kelly at North Carolina (12/10/2022)
3		Ja'von Franklin vs Northeastern (12/02/2022)
3		Jalon Moore at Iowa (11/29/2022)
3		Ja'von Franklin vs Utah (N) (11/21/2022)
3		Deivon Smith at Georgia St. (11/12/2022)
5		Ja'von Franklin vs NIU (11/17/2022)
1		•
4		Ja'von Franklin vs North Ala. (11/26/2022)
		Ja'von Franklin vs North Ala. (11/26/2022)  Kyle Sturdivant vs Virginia (12/31/2022)  Rodney Howard at Georgia St. (11/12/2022)
	21 20 20 18 8 8 8 17 15 .833 .833 .833 .833 .833 .830 .800 .800	21





### 2022-23 Georgia Tech Men's Basketball Player Highs Analysis All games

Page 3/3 as of Jan 05, 2023

**Opponent - Individual Game Highs** 

Opponent - Individual Game Highs			
POINTS	31		Kris Murray at Iowa (11/29/2022)
	25		PJ Hall vs Clemson (12/21/2022)
	23		Ja'Heim Hudson at Georgia St. (11/12/2022)
	22		RJ Davis at North Carolina (12/10/2022)
	21		Armando Bacot at North Carolina (12/10/2022)
FIELD GOALS MADE	12		PJ Hall vs Clemson (12/21/2022)
	11		Kris Murray at Iowa (11/29/2022)
FIELD GOAL ATTEMPTS	19		Brian Coffey II vs Clayton St. (11/07/2022)
	18		PJ Hall vs Clemson (12/21/2022)
	18		Kris Murray at Iowa (11/29/2022)
FIELD GOAL PERCENTAGE (min 5 made)	1.000	(5-5)	Bryson Dawkins vs North Ala. (11/26/2022)
	.833	(5-6)	Matthew-Alexander Moncrieffe vs Georgia (12/06/2022)
3 PT FG MADE	4	, ,	Kris Murray at Iowa (11/29/2022)
	4		Kam Jones vs Marquette (N) (11/23/2022)
3 PT FG ATTEMPTS	12		Nijel Pack vs Miami (FL) (01/04/2023)
	10		David Coit vs NIU (11/17/2022)
3 PT FG PERCENTAGE (min 2 made)	1.000	(2-2)	Jailyn Ingram vs Georgia (12/06/2022)
STITE TERCENTAGE (IIIII 2 IIIdde)	1.000	(2-2)	Mardrez McBride vs Georgia (12/06/2022)
	1.000	(2-2)	Branden Carlson vs Utah (N) (11/21/2022)
FREE THROWS MADE	8	(2 2)	Masai Troutman vs Northeastern (12/02/2022)
FREE THROWS PIADE	6		Chase Hunter vs Clemson (12/21/2022)
EDEE TUROW ATTEMPTS			
FREE THROW ATTEMPTS	12 10		Masai Troutman vs Northeastern (12/02/2022)
EDEC TUDOW DEDCEMTAGE (: 2 a.d.)		(5.5)	Filip Rebraca at Iowa (11/29/2022)
FREE THROW PERCENTAGE (min 3 made)	1.000	(5-5)	Kadin Shedrick vs Virginia (12/31/2022)
	1.000	(5-5)	Marco Anthony vs Utah (N) (11/21/2022)
	1.000	(4-4)	Pete Nance at North Carolina (12/10/2022)
	1.000	(4-4)	Chase Ross vs Marquette (N) (11/23/2022)
	1.000	(3-3)	Brevin Galloway vs Clemson (12/21/2022)
	1.000	(3-3)	Kam Jones vs Marquette (N) (11/23/2022)
REBOUNDS	20		Kris Murray at Iowa (11/29/2022)
	15		Zarique Nutter vs NIU (11/17/2022)
ASSISTS	8		Kihei Clark vs Virginia (12/31/2022)
	7		Terry Roberts vs Georgia (12/06/2022)
STEALS	6		Wooga Poplar vs Miami (FL) (01/04/2023)
	5		Armaan Franklin vs Virginia (12/31/2022)
BLOCKED SHOTS	5		Oso Ighodaro vs Marquette (N) (11/23/2022)
	2		Kadin Shedrick vs Virginia (12/31/2022)
	2		Rashad King vs Northeastern (12/02/2022)
	2		Collin Metcalf vs Northeastern (12/02/2022)
	2		Kris Murray at Iowa (11/29/2022)
	2		Branden Carlson vs Utah (N) (11/21/2022)
	2		Xavier Amos vs NIU (11/17/2022)
	2		Ricardo Saams Jr. vs Clayton St. (11/07/2022)
TURNOVERS	5		Terry Roberts vs Georgia (12/06/2022)
	٦		
	5		Filip Rebraca at Iowa (11/29/2022)
			David Coit vs NIU (11/17/2022)
	5		David Coit vs NIU (11/17/2022) Brian Coffey II vs Clayton St. (11/07/2022)
FOULS	5 5		David Coit vs NIU (11/17/2022) Brian Coffey II vs Clayton St. (11/07/2022) Norchad Omier vs Miami (FL) (01/04/2023)
FOULS	5 5 5		David Coit vs NIU (11/17/2022) Brian Coffey II vs Clayton St. (11/07/2022)





### **BAGATSKIS**, Freds pauls

				Field G	ioals	3-Poii	nt	F-Thr	ows	I	Rebo	und	5						Sco	ring
SEASON	TEAM	GP-GS	MIN/AVG	FG-FGA	FG%	3FG-3FGA	3FG%	FT-FTA	FT%	OFF	DEF	TOT	AVG	PF-FC	) A	то	BLK	STL	PTS	AVG
2022-23	GaTech	4-0	12/3.1	1-2	.500	1-2	.500	0-0	.000	0	0	0	0.0	1-0	0	0	0	0	3	0.8
ТОТ	ΓAL	4-0	12/3.1	1-2	.500	1-2	.500	0-0	.000	0	0	0	0.0	1-0	0	0	0	0	3	0.8

# **Single Game Highs**

Statistic	Value	
Points	3	vs Marquette 11/23/22
FG Made	1	vs Marquette 11/23/22
FG Attempts	1	vs Alabama St. 12/17/22, vs Marquette 11/23/22
3FG Made	1	vs Marquette 11/23/22
3FG Attempts	1	vs Alabama St. 12/17/22, vs Marquette 11/23/22

### **BOYD**, Coleman

				Field G	ioals	3-Poir	nt	F-Thr	ows		Rebo	und	s						Sco	ring
SEASON	TEAM	GP-GS	MIN/AVG	FG-FGA	FG%	3FG-3FGA	3FG%	FT-FTA	FT%	OFF	DEF	тот	AVG	PF-FO	Α	то	BLK	STL	PTS	AVG
2019-20	GaTech	4-0	7/1.8	2-5	.400	1-4	.250	0-0	.000	0	2	2	0.5	1-0	3	0	0	1	5	1.3
2020-21	GaTech	2-0	2/1.0	0-0	.000	0-0	.000	0-0	.000	0	0	0	0.0	0-0	0	0	0	0	0	0.0
2021-22	GaTech	1-0	1/1.3	0-0	.000	0-0	.000	0-0	.000	0	0	0	0.0	0-0	1	0	0	0	0	0.0
2022-23	GaTech	4-0	5/1.2	1-3	.333	1-2	.500	0-0	.000	0	0	0	0.0	0-0	0	1	0	0	3	0.8
тот	AL	11-0	15/1.4	3-8	.375	2-6	.333	0-0	.000	0	2	2	0.2	1-0	4	1	0	1	8	0.7

### **Single Game Highs**

Jingie Game ingin		
Statistic	Value	
Points	3	vs Morehouse 01/28/20, vs Alabama St. 12/17/22
Rebounds	1	vs Elon 11/11/19, vs Virginia Tech 02/04/20
Assists	2	vs Morehouse 01/28/20
Steals	1	vs Morehouse 01/28/20
FG Made	1	vs Morehouse 01/28/20, at Hawaii 12/25/19, vs Alabama St. 12/17/22
FG Attempts	3	vs Morehouse 01/28/20
3FG Made	1	vs Morehouse 01/28/20, vs Alabama St. 12/17/22
3FG Attempts	3	vs Morehouse 01/28/20



# COLEMAN, Dallan "deebo"

				Field G	oals	3-Poi	nt	F-Thr	ows		Rebo	ounds	5						Sco	ring
SEASON	TEAM	GP-GS	MIN/AVG	FG-FGA	FG%	3FG-3FGA	3FG%	FT-FTA	FT%	OFF	DEF	TOT	AVG	PF-FO	Α	то	BLK	STL	PTS	AVG
2021-22	GaTech	31-5	734/23.7	63-161	.391	43-104	.413	23-32	.719	12	46	58	1.9	70-1	19	21	3	28	192	6.2
2022-23	GaTech	14-12	408/29.2	43-107	.402	21-64	.328	29-42	.690	8	34	42	3.0	28-0	12	19	3	8	136	9.7
ТОТ	ΓAL	45-17	1143/25.4	106-268	.396	64-168	.381	52-74	.703	20	80	100	2.2	98-1	31	40	6	36	328	7.3

### **Single Game Highs**

Statistic	Value	
Points	19	vs Lamar University 11/15/21
Rebounds	6	vs NIU 11/17/22, vs Miami (FL) 01/04/23
Assists	3	vs Lamar University 11/15/21, vs Georgia 12/06/22, vs Miami (FL) 01/04/23
Steals	3	6 times
Blocks	1	6 times
FG Made	6	vs Lamar University 11/15/21, at Miami (FL) 02/09/22
FG Attempts	13	vs Miami (FL) 01/04/23
3FG Made	5	vs Lamar University 11/15/21
3FG Attempts	8	vs Utah 11/21/22, vs Miami (FL) 01/04/23
FT Made	9	at Georgia St. 11/12/22
FT Attempts	13	at Georgia St. 11/12/22

# **DANIELS, Brayden**

				Field G	ioals	3-Poir	nt	F-Thr	ows	ı	Rebo	unds	5						Sco	ring
SEASON	TEAM	GP-GS	MIN/AVG	FG-FGA	FG%	3FG-3FGA	3FG%	FT-FTA	FT%	OFF	DEF	тот	AVG	PF-FO	Α	то	BLK	STL	PTS	AVG
2021-22	GaTech	1-0	1/1.3	0-0	.000	0-0	.000	0-0	.000	0	0	0	0.0	0-0	0	0	0	0	0	0.0
2022-23	GaTech	4-0	5/1.2	0-0	.000	0-0	.000	0-2	.000	1	1	2	0.5	1-0	0	0	0	0	0	0.0
TOT	ΓAL	5-0	6/1.2	0-0	.000	0-0	.000	0-2	.000	1	1	2	0.4	1-0	0	0	0	0	0	0.0

### **Single Game Highs**

Statistic	Value	
Rebounds	1	vs Clayton St. 11/07/22, vs Northeastern 12/02/22
FT Attempts	2	vs Northeastern 12/02/22





# FRANKLIN, Ja'von

				Field G	oals	3-Poi	nt	F-Thro	ws		Rebo	unds							Sco	ring
SEASON	TEAM	GP-GS	MIN/AVG	FG-FGA	FG%	3FG-3FGA	3FG%	FT-FTA	FT%	OFF	DEF	TOT	AVG	PF-FO	Α	то	BLK	STL	PTS	AVG
2019-20	AUB	5-0	6/1.2	0-0	.000	0-0	.000	0-0	.000	0	1	1	0.2	0-0	1	1	0	0	0	0.0
2020-21	AUB	23-0	123/5.4	11-29	.379	2-8	.250	5-10	.500	15	22	37	1.6	8-0	4	9	11	3	29	1.3
2021-22	USA	32-31	896/28.0	156-238	.655	0-2	.000	78-122	.639	94	157	251	7.8	77-1	32	43	43	40	390	12.2
2022-23	GaTech	13-6	286/22.0	38-71	.535	0-2	.000	25-33	.758	33	43	76	5.8	28-0	22	12	22	13	101	7.8
TOTAL FO	R GaTech	13-6	286/22.0	38-71	.535	0-2	.000	25-33	.758	33	43	76	5.8	28-0	22	12	22	13	101	7.8
ТОТ	AL	73-37	1311/18.0	205-338	.607	2-12	.167	108-165	.655	142	223	365	5.0	113-1	59	65	76	56	520	7.1

#### **Single Game Highs**

single Game rights									
Statistic	Value								
Points	28	vs USC Upstate 03/21/22							
Rebounds	15	at UT Arlington 12/30/21							
Assists	4	vs Southeastern La. 03/16/22, vs Coastal Carolina 03/28/22, at Iowa 11/29/22							
Steals	4	at Alabama 11/16/21, vs Southern Miss. 12/01/21, vs Little Rock 03/03/22							
Blocks	5	vs NIU 11/17/22							
FG Made	10	vs Southern Miss. 12/01/21, vs USC Upstate 03/21/22							
FG Attempts	18	vs Coastal Carolina 03/28/22							
3FG Made	2	at Arkansas 01/20/21							
3FG Attempts	2	at Arkansas 01/20/21							
FT Made	8	vs USC Upstate 03/21/22							
FT Attempts	10	vs Ga. Southern 01/15/22, vs USC Upstate 03/21/22							

### HILL, Jermontae

			Field C	oals	3-Point		F-Throws		Rebounds					Scoring					
SEASON	TEAM	GP-GS	MIN/AVG	FG-FGA	FG%	3FG-3FGA	3FG%	FT-FTA	FT%	OFF	DEF	тот	AVG	PF-FO	Α	TO E	3LK	STL	PTS AVG
2022-23	GaTech	4-0	4/1.0	0-0	.000	0-0	.000	0-0	.000	0	0	0	0.0	2-0	0	1	0	0	0.0
TOT	AL	4-0	4/1.0	0-0	.000	0-0	.000	0-0	.000	0	0	0	0.0	2-0	0	1	0	0	0.0



### **HOWARD**, Rodney

						Field Goals 3-Point F-Throws Rebounds					Scoring			ring						
SEASON	TEAM	GP-GS	MIN/AVG	FG-FGA	FG%	3FG-3FGA	3FG%	FT-FTA	FT%	OFF	DEF	TOT	AVG	PF-FO	Α	то	BLK	STL	PTS	AVG
2019-20	UGa	24-2	174/7.2	13-23	.565	0-0	.000	5-18	.278	15	20	35	1.5	31-0	3	10	15	2	31	1.3
2020-21	GaTech	19-2	143/7.6	13-25	.520	0-0	.000	5-7	.714	5	21	26	1.4	28-0	3	4	8	3	31	1.6
2021-22	GaTech	27-25	668/24.7	74-132	.561	0-0	.000	27-44	.614	56	82	138	5.1	83-6	40	40	20	11	175	6.5
2022-23	GaTech	13-8	225/17.3	34-52	.654	0-0	.000	7-10	.700	22	40	62	4.8	28-0	17	22	4	5	75	5.8
TOTAL FO	R GaTech	59-35	1036/17.6	121-209	.579	0-0	.000	39-61	.639	83	143	226	3.8	139-6	60	66	32	19	281	4.8
TO	ΓAL	83-37	1210/14.6	134-232	.578	0-0	.000	44-79	.557	98	163	261	3.1	170-6	63	76	47	21	312	3.8

**Single Game Highs** 

Single Gaine In	J.1.0	
Statistic	Value	
Points	19	at Syracuse 02/21/22
Rebounds	14	vs Miami (OH) 11/09/21
Assists	4	at Georgia 11/19/21
Steals	2	vs Ga. Southern 11/26/21, at Virginia Tech 02/02/22, vs Clayton St. 11/07/22
Blocks	4	vs N.C. Central 12/04/19, vs LSU 12/11/21
FG Made	7	at Syracuse 02/21/22, vs NC State 02/15/22, vs Clayton St. 11/07/22
FG Attempts	13	vs Clayton St. 11/07/22
FT Made	5	vs Wisconsin 12/01/21, at Syracuse 02/21/22
FT Attempts	8	vs Wisconsin 12/01/21

### **KELLY, Miles**

			Field G	oals	3-Point		F-Throws		Re						Scoring				
SEASON	TEAM	GP-GS	MIN/AVG	FG-FGA	FG%	3FG-3FGA	3FG%	FT-FTA	FT%	OFF D	EF TO1	AVG	PF-FO	Α	то	BLK	STL	PTS	AVG
2021-22	GaTech	30-1	434/14.5	48-118	.407	26-75	.347	13-18	.722	7 3	36 43	1.4	30-0	15	19	3	15	135	4.5
2022-23	GaTech	14-8	417/29.8	70-166	.422	33-84	.393	30-34	.882	5 4	13 48	3.4	26-0	14	21	1	12	203	14.5
TO	TAL	44-9	850/19.3	118-284	.415	59-159	.371	43-52	.827	12 7	9 91	2.1	56-0	29	40	4	27	338	7.7

**Single Game Highs** 

Statistic	Value	
Points	21	at Iowa 11/29/22
Rebounds	6	vs North Ala. 11/26/22
Assists	3	vs North Ala. 11/26/22, vs Alabama St. 12/17/22
Steals	3	at North Carolina 12/10/22
Blocks	1	4 times
FG Made	8	at Iowa 11/29/22
FG Attempts	17	vs Miami (FL) 01/04/23
3FG Made	5	vs Virginia 12/31/22
3FG Attempts	9	vs Virginia 12/31/22, vs Miami (FL) 01/04/23
FT Made	7	vs Miami (FL) 01/04/23
FT Attempts	7	vs Miami (FL) 01/04/23





Page 5/9 **as of Jan 05, 2023** 

# **MARTYNOV**, Cyril

				Field C	oals	3-Poir	nt	F-Thr	ows	R	ebou	nds					Scoring
SEASON T	EAM G	P-GS	MIN/AVG	FG-FGA	FG%	3FG-3FGA	3FG%	FT-FTA	FT%	OFF I	DEF T	OT AVG	PF-FO A	то	BLK	STL	PTS AVG
2022-23 Ga	aTech	4-0	13/3.4	2-5	.400	0-0	.000	1-2	.500	2	4	6 1.5	1-0 0	4	0	0	5 1.3
TOTAL	L	4-0	13/3.4	2-5	.400	0-0	.000	1-2	.500	2	4	6 1.5	1-0 0	4	0	0	5 1.3

## **Single Game Highs**

Statistic	Value	
Points	2	vs North Ala. 11/26/22, vs Alabama St. 12/17/22
Rebounds	2	vs Northeastern 12/02/22, vs Alabama St. 12/17/22
FG Made	1	vs North Ala. 11/26/22, vs Alabama St. 12/17/22
FG Attempts	3	vs Alabama St. 12/17/22
FT Made	1	vs Clayton St. 11/07/22
FT Attempts	2	vs Clayton St. 11/07/22

## **MAXWELL, Tristan**

				Field G	ioals	3-Poi	nt	F-Thr	ows	l	Rebo	und	S						Scoring	
SEASON	TEAM	GP-GS	MIN/AVG	FG-FGA	FG%	3FG-3FGA	3FG%	FT-FTA	FT%	OFF	DEF	тот	AVG	PF-FO	Α	то	BLK	STL	PTS	AVG
2020-21	GaTech	1-0	8/8.2	0-2	.000	0-2	.000	3-3	1.000	0	0	0	0.0	0-0	0	0	0	0	3	3.0
2021-22	GaTech	5-0	78/15.6	11-32	.344	8-20	.400	2-4	.500	2	6	8	1.6	5-0	2	3	0	1	32	6.4
2022-23	GaTech	10-2	127/12.7	12-49	.245	6-22	.273	5-6	.833	2	7	9	0.9	11-0	10	1	1	4	35	3.5
TO	ΓAL	16-2	214/13.3	23-83	.277	14-44	.318	10-13	.769	4	13	17	1.1	16-0	12	4	1	5	70	4.4

Statistic	Value	
Points	22	at Boston College 01/12/22
Rebounds	4	vs Wake Forest 01/19/22
Assists	4	vs Alabama St. 12/17/22
Steals	1	5 times
Blocks	1	vs Alabama St. 12/17/22
FG Made	7	at Boston College 01/12/22
FG Attempts	11	at Boston College 01/12/22, vs Alabama St. 12/17/22
3FG Made	7	at Boston College 01/12/22
3FG Attempts	11	at Boston College 01/12/22
FT Made	3	vs Delaware St. 12/20/20
FT Attempts	3	vs Delaware St. 12/20/20



## MEKA, Jordan

				Field G	ioals	3-Poir	nt	F-Thr	ows		Rebo	unds	5						Sco	ring
SEASON	TEAM	GP-GS	MIN/AVG	FG-FGA	FG%	3FG-3FGA	3FG%	FT-FTA	FT%	OFF	DEF	тот	AVG	PF-FO	Α	ТΟ	BLK	STL	PTS	AVG
2020-21	GaTech	1-0	8/8.1	0-1	.000	0-0	.000	0-0	.000	0	1	1	1.0	0-0	0	0	0	0	0	0.0
2021-22	GaTech	15-4	188/12.5	6-27	.222	0-0	.000	0-0	.000	14	30	44	2.9	35-1	10	6	11	6	12	0.8
2022-23	GaTech	5-0	33/6.7	2-6	.333	0-0	.000	0-0	.000	3	5	8	1.6	10-1	0	0	3	1	4	8.0
ТОТ	ΓAL	21-4	229/10.9	8-34	.235	0-0	.000	0-0	.000	17	36	53	2.5	45-2	10	6	14	7	16	0.8

**Single Game Highs** 

Statistic	Value	
Points	4	vs Clayton St. 01/23/22, vs Alabama St. 12/17/22
Rebounds	8	at Duke 01/04/22
Assists	3	vs Clayton St. 01/23/22
Steals	3	vs Clemson 02/05/22
Blocks	3	at Duke 01/04/22
FG Made	2	vs Clayton St. 01/23/22, vs Alabama St. 12/17/22
FG Attempts	6	at Duke 01/04/22

# **MOORE, Jalon**

				Field G	ioals	3-Poir	nt	F-Thr	ows		Rebo	unds	;						Scor	ring
SEASON	TEAM	GP-GS	MIN/AVG	FG-FGA	FG%	3FG-3FGA	3FG%	FT-FTA	FT%	OFF	DEF	TOT	AVG	PF-FO	Α	то	BLK	STL	PTS	AVG
2021-22	GaTech	13-1	111/8.6	14-31	.452	3-5	.600	6-12	.500	8	17	25	1.9	15-0	3	9	8	2	37	2.8
2022-23	GaTech	14-9	338/24.2	49-101	.485	1-14	.071	34-46	.739	30	51	81	5.8	29-0	12	21	17	15	133	9.5
TO.	TAL	27-10	450/16.6	63-132	.477	4-19	.211	40-58	.690	38	68	106	3.9	44-0	15	30	25	17	170	6.3

Single Game riigii		
Statistic	Value	
Points	16	vs Northeastern 12/02/22
Rebounds	9	vs Clayton St. 11/07/22, vs Northeastern 12/02/22, vs Clemson 12/21/22
Assists	4	vs Clemson 12/21/22
Steals	3	at Iowa 11/29/22
Blocks	3	vs Northeastern 12/02/22, vs Alabama St. 12/17/22
FG Made	6	vs North Ala. 11/26/22, at North Carolina 12/10/22
FG Attempts	11	vs North Ala. 11/26/22, vs Georgia 12/06/22
3FG Made	1	4 times
3FG Attempts	3	vs Northeastern 12/02/22
FT Made	10	vs Northeastern 12/02/22
FT Attempts	10	vs Northeastern 12/02/22





Page 7/9 as of Jan 05, 2023

# **SMITH, Deivon**

				Field G	oals	3-Poi	nt	F-Thr	ows		Rebo	unds							Sco	ring
SEASON	TEAM	GP-GS	MIN/AVG	FG-FGA	FG%	3FG-3FGA	3FG%	FT-FTA	FT%	OFF	DEF	TOT	AVG	PF-FO	Α	то	BLK	STL	PTS	AVG
2020-21	MSU	33-8	749/22.7	65-192	.339	19-68	.279	24-39	.615	13	106	119	3.6	52-1	97	56	9	29	173	5.2
2021-22	GaTech	24-5	472/19.7	58-144	.403	5-18	.278	16-27	.593	25	56	81	3.4	44-0	48	42	5	25	137	5.7
2022-23	GaTech	14-10	320/22.9	44-111	.396	2-14	.143	11-20	.550	17	54	71	5.1	19-0	45	17	8	17	101	7.2
TOTAL FO	R GaTech	38-15	793/20.9	102-255	.400	7-32	.219	27-47	.574	42	110	152	4.0	63-0	93	59	13	42	238	6.3
ТОТ	AL	71-23	1542/21.7	167-447	.374	26-100	.260	51-86	.593	55	216	271	3.8	115-1	190	115	22	71	411	5.8

Single Game High	<u> </u>	
Statistic	Value	
Points	17	vs Memphis 03/28/21
Rebounds	11	vs Wisconsin 12/01/21
Assists	9	vs Iowa St. 01/30/21
Steals	3	vs NC State 02/15/22, at Georgia St. 11/12/22
Blocks	3	vs NIU 11/17/22
FG Made	7	vs Memphis 03/28/21, at North Carolina 01/15/22, vs North Ala. 11/26/22
FG Attempts	16	vs Memphis 03/28/21
3FG Made	3	at Georgia 12/30/20
3FG Attempts	5	at South Carolina 02/06/21, vs Memphis 03/28/21
FT Made	4	vs Clemson 02/05/22
FT Attempts	7	vs Utah 11/21/22





Page 8/9 as of Jan 05, 2023

# STURDIVANT, Kyle

				Field G	oals	3-Poi	nt	F-Thre	ows		Rebo	unds							Sco	ring
SEASON	TEAM	GP-GS	MIN/AVG	FG-FGA	FG%	3FG-3FGA	3FG%	FT-FTA	FT%	OFF	DEF	TOT	AVG	PF-FO	Α	то	BLK	STL	PTS	AVG
2019-20	USC	21-0	175/8.3	16-46	.348	3-14	.214	8-9	.889	4	20	24	1.1	10-0	25	22	1	5	43	2.0
2020-21	GaTech	26-0	308/11.8	32-74	.432	8-22	.364	18-23	.783	2	22	24	0.9	27-0	27	17	2	6	90	3.5
2021-22	GaTech	32-28	808/25.2	89-216	.412	26-78	.333	39-50	.780	7	74	81	2.5	55-2	73	38	2	30	243	7.6
2022-23	GaTech	14-8	258/18.4	32-88	.364	11-34	.324	12-23	.522	1	25	26	1.9	22-0	36	23	2	9	87	6.2
TOTAL FO	R GaTech	72-36	1373/19.1	153-378	.405	45-134	.336	69-96	.719	10	121	131	1.8	104-2	136	78	6	45	420	5.8
ТОТ	ΓAL	93-36	1548/16.6	169-424	.399	48-148	.324	77-105	.733	14	141	155	1.7	114-2	161	100	7	50	463	5.0

Siligle Gaille Highs		
Statistic	Value	
Points	17	vs Charleston So. 11/22/21
Rebounds	8	vs Alabama St. 12/17/22
Assists	8	vs Virginia 12/31/22
Steals	4	at Clemson 03/02/22
Blocks	1	7 times
FG Made	7	vs Charleston So. 11/22/21
FG Attempts	13	vs Charleston So. 11/22/21, vs Louisville 01/02/22, at Clemson 03/02/22
3FG Made	3	vs Alabama St. 12/17/22
3FG Attempts	8	at Clemson 03/02/22
FT Made	6	vs Clayton St. 11/07/22
FT Attempts	8	vs Clayton St. 11/07/22





## **TERRY, Lance**

				Field G	oals	3-Poi	nt	F-Thro	ws		Rebo	unds							Sco	ring
SEASON	TEAM	GP-GS	MIN/AVG	FG-FGA	FG%	3FG-3FGA	3FG%	FT-FTA	FT%	OFF	DEF	TOT	AVG	PF-FO	Α	то	BLK	STL	PTS	AVG
2019-20	GW	15-0	161/10.7	18-49	.367	13-38	.342	4-7	.571	0	22	22	1.5	21-0	5	13	3	7	53	3.5
2020-21	GW	9-6	201/22.4	31-64	.484	18-41	.439	23-25	.920	3	15	18	2.0	22-0	5	8	1	5	103	11.4
2021-22	GW	31-31	972/31.4	158-344	.459	57-163	.350	69-85	.812	26	80	106	3.4	69-1	37	44	12	32	442	14.3
2022-23	GaTech	14-7	348/24.9	42-91	.462	17-44	.386	15-18	.833	5	30	35	2.5	22-0	14	9	3	7	116	8.3
TOTAL FO	R GaTech	14-7	348/24.9	42-91	.462	17-44	.386	15-18	.833	5	30	35	2.5	22-0	14	9	3	7	116	8.3
тот	AL	69-44	1682/24.4	249-548	.454	105-286	.367	111-135	.822	34	147	181	2.6	134-1	61	74	19	51	714	10.3

Siligle Gaille Highs		
Statistic	Value	
Points	26	at Hampton 12/30/20
Rebounds	7	at VMI 12/11/21, vs USC Upstate 01/19/22, vs UNC Asheville 02/23/22
Assists	4	at USC Upstate 02/26/22
Steals	3	at East Carolina 12/04/21
Blocks	2	at UNLV 11/10/21, at N.C. Central 12/15/21, at Longwood 01/15/22
FG Made	8	5 times
FG Attempts	19	at Florida St. 12/21/20
3FG Made	6	vs Charleston So. 02/12/22
3FG Attempts	10	vs Charleston So. 02/12/22
FT Made	9	at Hampton 12/30/20
FT Attempts	9	at Hampton 12/30/20, at Campbell 02/09/22



# **2022-23 BOX SCORES**

Clayton St. at Georgia Tech 11/07/22 McCamish Pavilion, Alfanta 2022-23 Men's Basketbal

NC44

Clayt	on St 63	не	cora: U-I															
			FG	3P	FT	Re	ebou	nds	Fo	uls	TP	40	то	ет	Blo	cks	+/-	ιГ
NO.	Name	Min	M-A	M-A	M-A	OR	DR	TOT	PF	FD	11	AS	10	31	BS	BA	+/-	15
3	Brian Coffey II G	33:14	8-19	1-6	0-0	0	1	1	3	5	17	3	5	1	0	1	-17	ı
5	Bryce Weinmunson G	25:02	1-5	0-2	1-2	1	1	2	3	1	3	1	1	0	0	1	-28	ı
11	Travis Harper II G	24:56	3-8	0-3	1-2	4	0	4	3	1	7	3	2	2	0	1	-19	2r
25	Baqi Lecky G	23:49	3-8	0-1	0-0	1	3	4	3	0	6	0	0	1	0	1	-27	ı
44	Ricardo Saams Jr. G	35:27	5-13	0-1	2-2	4	4	8	2	2	12	3	2	1	2	2	-33	ı
2	Kobie Johnson	15:57	1-3	1-2	1-2	1	3	4	2	0	4	1	1	0	0	0	-6	G
23	Wes Williams	27:36	2-5	2-5	0-0	1	1	2	2	1	6	1	0	0	0	0	-18	ıl
24	Christian Chambers	13:59	3-9	0-2	2-3	2	1	3	0	5	8	1	1	1	0	0	-2	ıl
Tear	n					0	4	4			0		1					_
Tota	ıls		26-70	4-22	7-11	14	18	32	18	15	63	13	13	6	2	6	-30	

Shooti	ng By Pe	riod
1st FG%	14-35	40.0%
3PT%	3-10	30.0%
FT%	3-5	60%
2 <sup>nd</sup> FG%	12-35	34.3%
3PT%	1-12	8.3%
FT%	4-6	66.7%
GM FG%	26-70	37.1%
3PT%	4-22	18.2%
FT%	7-11	63.6%

	1			-		01:5	
	- 1	ecnr	ncai	rou	IS::IN	ONE	

Georg	gia Tech - 93		Re	cord: 1-	0										-	-		
				FG	3P	FT	Re	bοι	ınds	Fo	uls	ΤP	AS	то	ST	Blo	cks	+
NO.	Name		Min	M-A	M-A	M-A	OR	DR	TOT	PF	FD		70		٥.	BS	BA	ľ
24	Rodney Howard	С	19:31	7-13	0-0	1-2	10	3	13	2	1	15	3	3	2	1	1	2
0	Lance Terry	G	23:54	5-10	4-8	2-2	0	0	0	1	2	16	1	0	1	0	0	2
1	Kyle Sturdivant	G	26:05	2-6	0-0	6-8	1	1	2	2	4	10	5	2	2	0	0	3
3	Dallan Coleman	G	27:31	4-6	1-2	0-0	0	4	4	0	2	9	1	1	1	1	0	2
5	Deivon Smith	G	24:52	5-12	0-0	0-0	0	7	7	1	1	10	1	2	2	0	0	
4	Ja'von Franklin		18:30	3-5	0-1	1-1	1	4	5	1	1	7	2	0	0	2	0	1
13	Miles Kelly		20:02	4-7	2-3	0-2	0	3	3	4	2	10	2	0	0	0	1	1
11	Tristan Maxwell		16:21	1-6	0-3	2-2	0	1	-1	2	1	4	2	0	0	0	0	1
14	Jalon Moore		17:19	4-6	0-2	3-5	3	6	9	2	3	11	0	2	0	2	0	
10	Cyril Martynov		01:59	0-0	0-0	1-2	1	0	1	0	1	1	0	1	0	0	0	-
12	Freds Pauls Bagatskis		01:59	0-0	0-0	0-0	0	0	0	0	0	0	0	0	0	0	0	-
30	Coleman Boyd		00:39	0-2	0-1	0-0	0	0	0	0	0	0	0	0	0	0	0	-
33	Brayden Daniels		00:39	0-0	0-0	0-0	1	0	1	0	0	0	0	0	0	0	0	-
43	Jermontae Hill		00:39	0-0	0-0	0-0	0	0	0	0	0	0	0	0	0	0	0	
Tear	n		•	•		•	4	2	6			0		0				_
Tota	ls			35-73	7-20	16-24	21	31	52	15	18	93	17	11	8	6	2	3

ر. د	SI	hooti	ng By Pe	eriod
-	1 <sup>st</sup> F	G%	14-39	35.9%
3	31	PT%	2-9	22.2%
9	F	Г%	4-7	57.1%
1	2 <sup>nd</sup> F	G%	21-34	61.8%
3	31	PT%	5-11	45.5%
Т	F	Г%	12-17	70.6%
2	GM F	<b>G</b> %	35-73	47.9%
3	31	PT%	7-20	35.0%
)	F	Г%	16-24	66.7%
		Dead	Ball Rebo	ounds: 5, 0

-				s::N	ONE
7	11	8	6	2	30
	U				

	CST	GaTech	Points from	ОСТ	GaTech				
Biggest lead	0 (48) 0 50)	37 (2 <sup>nd</sup> 2:29)				Period by	Peri	od S	coring
Diggest lead	2 (10:53)	37 (2 2:29)	Turnovers	14	16		1st	2nd	TOT
Best Scoring Run	6(1 <sup>st</sup> 14:40)	13(2 <sup>nd</sup> 2:29)	Paint	34	52				
Lead Changes		2	Second Chance	13	15	CST	34	29	63
Times Tied		3	Fast Breaks	10	25	GaTech	34	59	93
Time with Lead	01:22	34:37	Bench	18	33	Garech	5	ກ	93



0 La 1 Ky 3 Da 5 Da																					
24 R 0 La 1 K 3 D 5 D				FG	3P	FT		bour		Fo		TP	AS	то	ST		cks	+/-		ng By P	
0 La 1 Ky 3 Da 5 Da			Min	M-A	M-A	M-A	_		TOT	PF	_					BS	BA		1 <sup>st</sup> FG%	8-23	34.8
1 K	lodney Howa			0-1	0-0	0-0	0	3	3	4	0	0	3	5	1	0	0	8	3PT%	1-6	16.7
3 D	ance Terry	G	30:22	2-4	0-0	0-0	0	5	5	1	2	4	1	2	0	0	1	1	FT%	8-12	66.7
5 D	yle Sturdivar	nt G	17:38	2-5	0-0	1-4	0	3	3	1	3	5	0	2	1	0	0	-16	2 <sup>nd</sup> FG%	11-25	44.0
	allan Colema	an G	36:59	3-7	1-2	9-13	2	3	5	1	9	16	1	0	0	0	0	10	3PT%	2-2	100.0
A 15	eivon Smith	G	22:40	3-7	0-1	1-1	1	3	4	2	3	7	2	1	3	0	0	3	FT%	10-15	66.7
	a'von Frankli	n	11:27	1-4	0-0	1-2	1	1	2	3	1	3	0	1	0	2	0	-6	GM FG%	19-48	39.6
13 M	files Kelly		29:03	6-13	2-3	1-1	0	1	1	1	1	15	0	1	0	0	0	7	3PT%	3-8	37.
	alon Moore		18:36		0-0	3-4	2	5	7	4	5	7	0	1	2	1	1	3	FT%	18-27	66.
	ristan Maxw	ell	08:46		0-2	2-2	1	1	2	1	2	2	0	0	0	0	0	2		Ball Rebi	
	ordan Meka	OII.	00:25		0-0	0-0	0	0	0	0	0	0	0	0	0	0	0	-2	Dead	Dali Nebi	Julius.
eam	ordan weka		00.23	0.0	0-0	0.0	0	1	1	U	U	0	U	0	٥	U	U	*2			
				10.10	3-8	40.07	-	_	_	40	00	59	-	_	-	^	^	2			
otals				19-48	3-8	18-27	7	26	33	18	26	59	7	13	7	3	2				
													T	echr	nical	Fou	ls::N	ONE			
eorgia	St 57		Re	cord: 1																	
				FG	3P	FT	Re	ebou	ınds	Fo	uls	TP	AS	то	ST	Ble	ocks	+/-	Shooti	ng By P	eriod
NO. N	lame		Min	M-A	M-A	M-A	OR	DR	TOT	PF	FD	IP	AS	lio	51	BS	BA	+/-	1st FG%	8-26	30.
4 F	dward Nnam	noko C	19:46	0-2	0-0	2-3	1	3	4	4	3	2	0	3	0	0	0	-7	3PT%	1-8	12.
0 F	van Johnson	1 6	32:35	1-8	1-5	2-5	0	2	2	2	2	5	3	1	3	0	0	-4	FT%	9-12	7
	won Odom			5-16	0-0	0-0	2	4	6	2	0	10	5	4	1	1	0	-5	2nd FG%	13-31	41.
	amaine Mani			4-11	1-6	4-5	1	2	3	3	3	13	2	1	2	0	2	4	3PT%	1-6	16.
	renden Tuck			1-4	0-0	1-1	0	2	2	4	1	3	1	0	0	0	0	5	5P1% FT%	4-9	44.
	a'Heim Huds		32:22			3-5	6	5	11	4	6	23	0	4	0	1	1	1	GM FG%	21-57	36.
	anny Stubbs		08:44	0-2	0-2	0-0	0	0	0	3	1	0	0	1	0	0	0	-1	GM FG% 3PT%		
		i				0-0			1											2-14	14.
	aleb Scott		07:56	0-0	0-0		1	0		2	0	0	0	0	0	0	0	2	FT%	13-21	61.5
	alik Brooks		15:53	0-1	0-0	1-2	1	1	2	2	2	1	0	0	2	0	0	-5	Dead	Ball Reb	ounds:
eam							2	3	5			0		1							
otals				21-57	2-14	13-21	14	22	36	26	18	57	11	15	8	2	3	-2			
													T	echr	nical	Fou	ls::N	ONE			
		GT	GSI	1						_											
						s from		GT			Pe	riod	by F	Perio	od S	corii	ng				
	st lead		9 (1 <sup>st</sup> 1		Turno	overs		16	- 6	6	Г		1st	2	nd	TO	Г				
est S	coring Run	11(2 <sup>nd</sup> 2:50)	13(1 <sup>st</sup> 1	1:07)	Paint			22	3	8	Ε.	_	١	1			_				
ead C	Changes		3		Seco	nd Cha	nce	9	1	3		ЭT	25	3	34	59					
imes		8	t		Fast	Breaks		8	-	4	Н		+	+			-				
	vith Lead	13:29	21:0	5	Benc			27		4	G	SU	26	- 3	31	57					
iiie w	VIIII Leau	13.29	21.0	0	Delic	"		21	- 1 -	.44	ш										

Official Basketball Box Score - Final

Rebounds Fouls
OR DR TOT PF FD

Utah at Georgia Tech Suncoast Credit Union Arena, Fort Myers, Fla. 2022-23 Men's Basketball

AS TO ST Blocks BS BA +/-

Georgia Tech at Georgia St.

	C NU.	500		Re	ecord: 1	1-3		11/	17/22 202	at Go t MbCar 22-23 N	eor mish (en/s	gia Pavili Bask	Tec on, Atl etball	<b>h</b> anta				ficials	:Lee C	Cassell, Tommy !	Game D Atten	ime: 8:00 P uration: 1:5 dance: 3,26 Jeb Hartnes
A Oluwasegun Durosimii   F 18:16   1-4   0-0   1-2   1   2   3   3   3   3   0   0   1   1   2   -1								Re	bou	ınds	Fo	uls	ΤP	AS	то	ST	Blo		+/-			
So Arthory Crump   F 26:21   1-2   0-0   0-5   3   4   7   3   4   2   3   2   1   0   0   0   0   0   0   0   0   0	NO.	Name		Min	M-A	M-A	M-A	OR	DR	TOT	PF	FD	••		. •	٠.	BS	BA	-,	1st FG%	7-35	20.0%
50 Arthony Crump	4	Oluwasegun Durosinmi	F	18:16	1-4	0-0	1-2	1	2	3	3	3	3	0	0	1	1	2	-1	3PT%	2-13	15.4%
0. Keshawn Williams	50				1-2	0-0	0-5	3	4	7	3	4	2	3	2	1	0	0	-10	FT%	4-11	36.4%
2 Zarique Nutter G 36:28 6-16 1.4 5-9 5 10 15 1 6 18 1 1 4 0 0 2 2 -14 11 David Coit G 34:05 4-16 2-10 0-1 12 2 4 2 1 1 0 3 5 5 2 0 0 0 -14 1								1	2	3	2	0	9		1	1	0	1		2nd FG%	11-32	34.4%
State   Thomston   State   S	2	Zarique Nutter			6-16	1-4	5-9	5	10	15		6	18	1	4	0	0	2	-14	3PT%	3-11	27.3%
State   Training	11	David Coit	G	34:05	4-16	2-10	0-1	2	2	4	2	1	10	3	5	2	0	0	-14	FT%	5-10	50%
5 Asilver Amos 1948   1-5   0-2   3-4   4   8   1   2   5   2   0   0   2   2   14   14   2   3   2   0   0   2   2   14   14   2   3   2   0   0   2   2   14   14   2   3   2   0   0   2   2   14   14   2   3   2   14   14   2   3   2   14   14   2   3   2   14   14   2   3   2   14   14   2   3   2   14   14   2   3   2   14   2   3   2   14   2   3   2   14   2   3   2   3   2   3   2   3   2   3   3	3	Kaleb Thornton	i	05:13	1-2	1-1	0-0	0	1	1	0	0	3	0	0	0	0	1	2			
23 Harvin barguen 07:25   0-1   0-0   0-0   0   1   1   0   0   1   0   0   0	5	Xavier Amos		19:48	1-5	0-2	3-4	4	4	8	1	2	5	2	0	0	2	2	-14			
10 Zion Russeil 11:04 0-6 0-1 0-0 0 0 0 0 0 0 0 0 0 0 0 0 0 2 -14 24 Darweshi Hunter 04:43 0-1 0-0 0-0 0 1 1 0 0 0 0 0 0 0 0 0 0 0	23	Harvin Ibarquen		07:25	0-1	0-0	0-0	0	1	1	1	0	0	0	1	0	0	0	-3	, .		
1 Taku Youngblood 01:00 0-0 0-0 0-0 0 0 0 0 0 0 1 0 0 0 0 3  Team 4 0 4 0 0 0	10				0-6	0-1	0-0	0	0	0	3	0	0	0	0	0	0	2	-14	Dead E	all Rebo	unds: 6, 0
Team 4 0 4 0 0	24	Darweshi Hunter		04:43	0-1	0-0	0-0	0	1	1	0	0	0	0	0	0	0	0	-7			
Team 4 0 4 0 0	1	Taku Youngblood		01:00	0-0	0-0	0-0	0	0	0	0	0	0	0	1	0	0	0	3			
Totals 18-67 5-24 9-21 20 27 47 16 16 50 11 14 5 3 10 -18	Tea							4	0	4			0		0							
	Tot	als			18-67	5-24	9-21	20	27	47	16	16	50	11	14	5	3	10	-18			

Ge	or	gia Tech - 68		R	ecord: 3	3-0																
Г					FG	3P	FT	Re	bοι	nds	Fo	uls	ŦD	40	то	СТ	Blo	cks	+/-	Shootii	ng By Po	eriod
N	Ο.	Name		Min	M-A	M-A	M-A	OR	DR	TOT	PF	FD	11	AS	10	31	BS	BA	T/-	1st FG%	19-41	46.3%
2	4	Rodney Howard	С	08:51	1-2	0-0	0-0	0	0	0	3	0	2	0	0	1	0	1	-3	3PT%	4-12	33.3%
	0	Lance Terry	G	26:52	1-5	0-1	0-0	0	4	4	1	2	2	1	0	2	0	1	8	FT%	1-2	50%
	1	Kyle Sturdivant	G	20:41	2-6	1-1	1-2	0	2	2	1	1	6	4	3	1	0	0	8	2nd FG%	8-28	28.6%
	3	Dallan Coleman	G	29:00	4-8	3-6	1-2	1	5	6	2	1	12	1	1	0	0	1	-1	3PT%	1-6	16.7%
	5	Deivon Smith	G	25:04	4-10	0-1	3-5	2	7	9	0	4	11	6	1	1	3	0	7	FT%	8-11	72.7%
	4	Ja'von Franklin		30:09	6-9	0-0	2-2	5	6	11	4	7	14	2	0	0	5	0	24	GMFG%	27-69	39.1%
-	3	Miles Kelly		30:18	5-15	1-7	2-2	0	2	2	2	1	13	0	1	1	0	0	14	3PT%	5-18	27.8%
-	1	Tristan Maxwell		11:40	1-6	0-2	0-0	0	2	2	1	0	2	0	0	1	0	0	14	FT%	9-13	69.2%
-	4	Jalon Moore		17:25	3-8	0-0	0-0	2	4	6	2	0	6	0	3	0	2	0	19	Dead E	all Rebo	unds: 6, 0
Te	ear	n						3	3	6			0		2							
T	ota	als			27-69	5-18	9-13	13	35	48	16	16	68	14	11	7	10	3	18			
_					•	•		•			•			Τe	chn	ical	Foul	s: N	ONE			

	NIU	GaTech
Biggest lead	0 (1 st 20:00)	26 (1 st 1:00)
Best Scoring Run	10 (2 <sup>nd</sup> 17:16)	15 (1 st 6:58)
Lead Changes	0	
Times Tied	0	
Time with Lead	00:00	38:50

			recillical rouls. NONE
Points from	NIU	GaTech	Period by Period Scoring
Turnovers	10	16	1st 2nd TOT
Paint	24	42	
Second Chance	6	17	NIU 20 30 50
Fast Breaks	14	17	GaTech 43 25 68
Bench	8	35	Galecii 43 25 66

41	g By Pe	and and	Georg	ia Tech - 64		R
3%	19-41	46.3%	NO.	Name		Min
Τ% %	4-12 1-2	33.3% 50%		Rodney Howard	С	05:39
3%	8-28	28.6%	0	Lance Terry Kyle Sturdivant	G G	26:41
τ% %	1-6 8-11	16.7% 72.7%	3	Dallan Coleman Deivon Smith		34:18
	27-69 5-18	39.1% 27.8%	-	Miles Kelly	G	27:00
%	9-13	69.2%	4	Ja'von Franklin Tristan Maxwell		31:31
ad B	all Rebo	unds: 6, 0		Jalon Moore		13:19
			Tear	n		
			Tota	le		

NC44 Utah - 68

NO. Name

1 Ben Carlson
35 Branden Carlson
25 Branden Carlson
26 Branden Carlson
27 Rollie Worster
36 Gabe Mactsen
10 Marco Anthory
21 Luka Tarlson
21 Luka Tarlson
21 Lika Tarlson
32 Eli Ballstaedt
13 Koba Kelta

			FG	3P	FT	Re	bou	nds	Fo	uls					Bloc	ck
NO. Name		Min	M-A	M-A	M-A	OR	DR	тот	PF	FD	TP	AS	то	ST	BS	В
24 Rodney How	ard C	05:39	0-2	0-0	0-0	1	1	2	1	0	0	0	0	0	1	
0 Lance Terry	G	26:41	0-5	0-2	0-0	0	2	2	2	1	0	0	0	1	0	
<ol> <li>Kyle Sturdiva</li> </ol>	nt G	16:10	3-6	1-3	0-0	0	1	1	2	0	7	3	0	1	0	
3 Dallan Colem	ian G	34:18	3-11	2-8	3-4	1	2	3	2	4	11	0	2	2	1	
5 Deivon Smith	ı G	31:27	6-13	0-1	3-7	5	1	6	3	5	15	4	1	2	0	
13 Miles Kelly		27:00	4-14	1-7	0-1	1	3	4	1	2	9	0	0	2	0	
4 Ja'von Frank	lin	31:31	3-7	0-0	5-6	6	2	8	2	4	11	3	0	3	1	
11 Tristan Maxv	/ell	13:55	4-7	1-2	0-0	0	0	0	1	0	9	2	0	1	0	
14 Jalon Moore		13:19	1-4	0-0	0-2	1	1	2	3	1	2	0	1	1	1	
Team						3	4	7			0		1			
Totals			24-69	5-23	11-20	18	17	35	17	17	64	12	5	13	4	
						•			•			Te	echn	ical	Foul	s:
	Utah	G	Т	Doi	nts from		1	tah	GT	1 6			_			_
Biggest lead	19 (1 <sup>st</sup> 10:43)	nd		POIL	no mor		ΙU	tail	uI	I IF	eric	od by	/ Per	iod :	Scori	ın

FT M-A
1-2
0-1
2-2
1-2
5-7
1-2
5-5
0-0
0-0
0-0
0-0
0-0

	Utah	GT	T						
			Points from	Utah	GT	Period	by P	eriod S	coring
	, ,	4 (2 <sup>nd</sup> 10:35)	Turriovers	6	24		1st	2nd	TOT
Best Scoring Run	12(1st 14:21)	11(2 <sup>nd</sup> 11:58)	Paint	34	32				
Lead Changes		2	Second Chance	13	9	Utah	36	32	68
Times Tied		4	Fast Breaks	7	16	GT	28		
Time with Lead	31:31	06:10	Bench	16	31	GI	28	36	64

Sho	oting By P	eriod
1 <sup>st</sup> FG%	12-25	48.0%
3PT	% 4-9	44.4%
FT%	8-10	80%
2 <sup>nd</sup> FG%	12-27	44.4%
3PT	% 1-7	14.3%
FT%	7-11	63.6%
GM FG%	24-52	46.2%
3PT	% 5-16	
FT%	15-21	71.4%
Sho	otina By P	eriod
Shootst FG%		eriod 30.0%
1 <sup>st</sup> FG%		30.0%
1 <sup>st</sup> FG% 3PT	12-40	30.0%
1 <sup>st</sup> FG% 3PT	12-40 % 2-13 2-6	30.0% 15.4% 33.3%
1 <sup>st</sup> FG% 3PT% FT% 2 <sup>nd</sup> FG%	12-40 % 2-13 2-6	30.0% 15.4% 33.3% 41.4%
1 <sup>st</sup> FG% 3PT% FT% 2 <sup>nd</sup> FG%	12-40 % 2-13 2-6 12-29 % 3-10	30.0% 15.4% 33.3% 41.4%
1 <sup>st</sup> FG% 3PT° FT% 2 <sup>nd</sup> FG% 3PT° FT%	12-40 % 2-13 2-6 12-29 % 3-10	30.0% 15.4% 33.3% 41.4% 30.0% 64.3%
1 <sup>st</sup> FG% 3PT* FT% 2 <sup>nd</sup> FG% 3PT* FT% GM FG%	12-40 % 2-13 2-6 12-29 % 3-10 9-14	30.0% 15.4% 33.3% 41.4% 30.0% 64.3% 34.8%

Lead Changes Times Tied Time with Lead



# **2022-23 BOX SCORES**

M	744				M 11/23/22	Sunci	oast C		lnion A	Arens	, Fort		s, Fla.							ration: 1:58 ance: 1,691
A.	*						2022-	23 Mer	n's Ba	skett	all									
		_		_												Officia	als: Bria	n Dorsey, Patri	k Evans, N	Mark Schnur
Marq	uette - 84	_	ecord: 4			р.			le-		_				DI-	-1	_	21		
ll			FG	3P	FT			ınds			TP	AS	то	ST		cks	+/-		ng By Pe	
	. Name	Mir		M-A	M-A	OR	DR	TOT	PF				-	-	BS	BA		1 <sup>st</sup> FG%	16-32	50.0%
12	о	F 17:2		0-1	1-3	1	0	1	5	2	5	0	1	0	0	0	23	3PT%	4-13	30.8%
13	Oso Ighodaro	F 30:5	5 4-7	0-0	2-2	0	10	10	0	3	10	1	1	0	5	0	24	FT%	5-7	71.4%
1	Kam Jones	G 25:1	7 6-12	4-8	3-3	0	2	2	1	1	19	1	1	0	0	0	15	2 <sup>nd</sup> FG%	13-29	44.8%
4	Stevie Mitchell	G 21:4	3-9	1-2	0-0	2	3	5	1	1	7	2	0	2	0	2	5	3PT%	5-10	50.0%
11	Tyler Kolek	G 28:1	5-9	1-3	3-4	0	5	5	0	2	14	6	2	1	0	0	25	FT%	12-15	80%
5	Chase Ross	19:4	7 2-5	0-2	4-4	0	3	3	2	2	8	0	1	2	0	0	5	GM FG%	29-61	47.5%
23	David Joplin	20:3	7 3-6	2-4	0-0	2	0	2	1	1	8	1	2	2	1	1	10	3PT%	9-23	39.1%
22	Sean Jones	23:2	1 3-5	1-1	4-6	1	2	3	1	3	11	1	1	0	0	2	11	FT%	17-22	77.3%
21	Ben Gold	07:2	3 0-2	0-2	0-0	1	2	3	3	1	0	2	1	0	0	0	0	Dead	Ball Rebo	unds: 2. 0
40	Keeyan Itejere	05:0	3 1-1	0-0	0-0	1	0	-1	1	0	2	0	0	0	0	0	2			
Tea	m					2	4	6			0		1							
Tota	als		29-61	9-23	17-22	10	31	41	15	16	84	14	11	7	6	5	24			
												Te	echn	ical	Fou	s::N	ONE			

Official Baskethall Box Score - Final

				FG	3P	FT	Re	bou	ınds	Fo	uls	ΤP	40	то	СТ	Blo	cks	+/-
NO.	Name		Min	M-A	M-A	M-A	OR	DR	тот	PF	FD	IP	AS	10	51	BS	ВА	+/-
4	Ja'von Franklin	F	35:23	6-9	0-0	5-6	5	9	14	3	4	17	2	0	1	2	0	-22
0	Lance Terry	G	26:25	2-7	2-4	0-0	0	0	0	2	1	6	0	0	0	0	0	-15
1	Kyle Sturdivant	G	24:45	4-8	2-4	0-0	0	2	2	2	4	10	2	1	1	1	0	-16
3	Dallan Coleman	G	25:31	2-8	2-7	0-0	1	1	2	3	1	6	0	3	0	0	0	-17
5	Deivon Smith	G	25:52	3-9	0-1	0-0	1	5	6	4	0	6	2	3	2	1	2	-19
11	Tristan Maxwell		16:17	0-7	0-1	0-0	1	1	2	2	1	0	0	0	0	0	2	-2
13	Miles Kelly		25:06	2-10	0-3	4-4	1	2	3	0	3	8	1	3	0	0	1	-18
14	Jalon Moore		13:01	1-5	0-2	0-0	0	2	2	1	0	2	0	1	0	1	1	-12
24	Rodney Howard		04:37	1-1	0-0	0-0	1	1	2	0	1	2	0	1	0	0	0	-2
12	Freds Pauls Bagatskis		03:03	1-1	1-1	0-0	0	0	0	0	0	3	0	0	0	0	0	3
Tear	eam								4			0		1				
Totals 22-65 7-23 9-								25	37	17	15	60	7	13	4	5	6	-24

1	Shooti	ng By Pe	riod
ı	1st FG%	11-32	34.4%
1	3PT%	2-10	20.0%
	FT%	4-4	100%
ı	2 <sup>nd</sup> FG%	11-33	33.3%
	3PT%	5-13	38.5%
ı	FT%	5-6	83.3%
	GM FG%	22-65	33.8%
ı	3PT%	7-23	30.4%
	FT%	9-10	90.0%

Totals			22-65	7-23	9-10	12	25 3	7	17	15	60	7	13	4	5	6
											Tech	nica	Fo	uls:	Smith	ı 2
	MAR	GT		Points	from		MAR	G	Т	Pe	riod	bv F	erio	od S	corir	na
Biggest lead	29 (2 <sup>nd</sup> 1:41)	0 (1 <sup>st</sup> 20	:00)	Turno	vers		24	12	2	т		1s1	2	nd	TO	Ť
Best Scoring Run	9(2 <sup>nd</sup> 4:40)	6(1st 11:	13)	Paint			38	28	3	t			+			T
Lead Changes	(	)		Secon	d Cha	nce	12	16	ŝ	N	IAR	41	1	13	84	
Times Tied	(	)		Fast B	reaks		17	2	:	Τ.	GT	28	١,	32	60	
Time with Lead					1		29	15	5	1	ui	28	1	32	60	
																_

							Nor		la. a	t Ge		jia 1									Game D	dance: 3
ربك	Ľ						11/		McCar 2-23 N				anta			0	fficial	le · Rn	nor Avor	s Terny	Oglesby,	
North Ala	- 61		R	ecord:														15.10				
NO. Name	e		Min	FG M-A	3P M-A	FT M-A		bou DR		Fo		TP	AS	то	ST	Blo BS	CKS BA	+/-		Shootir FG%	11-33	33.39
33 Dami	ian Forrest	F		1-6	0-0	2-4	1	3	4	3	2	4	0	1	0	0	1	-17	П.	3PT%	2-9	22.29
34 Dallas	s Howell	F	21:36	3-6	2-4	0-0	0	1	1	2	1	8	2	2	0	0	0	-23		FT%	0-2	09
0 Will S	Soucie	G	16:38	2-8	0-1	0-0	0	1	1	2	0	4	2	3	0	0	3	-15		FG%	15-29	51.79
	el Ortiz	G	15:06	0-3	0-2	0-0	0	2	2	0	0	0	1	2	1	0	0	-11		3PT%	2-9	22.2
	hnson	G	23:21	4-7	1-1	1-3	1	1	2	1	2	10	2	1	0	0	1	-15		FT% FG%	5-9 26-62	55.6
	lian Brown		20:18	4-8	0-4	0-0	1	0	1	0	2	8	1	2	2	0	0	-6		3PT%	4-18	41.99
	ri Lane		24:36	2-7	0-2	0-0	0	1	1	0	0	4	5	3	1	0	0	-6		FT%	5-11	45.59
25 Danie			21:14	5-9	1-1	0-0	3	6	9	4		11	0	0	1	0	0	-6			all Rebo	unds: 3
22 Eoin I			07:55	0-1	0-1	0-2	0	1	1	1	1	0	0	0	0	0	0	-8				
	on Dawkins		13:23	5-5	0-0	2-2	5	0	5	0		12	0	2	2	0	0	4				
	je Agbaosi		04:56	0-0	0-0	0-0	0	1	1	1	0	0	1	0	0	0	0	6				
11 Aidan	i Kuni		03:48	0-2	0-2	0-0	0	0	0	0	U	0	U	0	0	0	0	2				
Team								_	_			-		_	_	_	_					
otals				26-62	4-18	5-11	15	17	32	14	9	61	14 Te	16 echn	7 ical	0 Foul	5 <b>s:</b> N	-19 ONE	1			
eorgia Te	ch - 80		R	ecord:		_	-	_		-	_		_	_			_					
NO. Name	e.		Min	FG M-A	3P M-A	FT M-A	1		unds TOT	1	uls FD	ΤP	AS	то	ST	Blo	cks BA	+/-		Shootir FG%	18-31	58.19
					101-74	181-74			101	100	10											35.7
			22-20	2.2	0.0	0.0	1	2	- 1	2	1	4	2	2	1	4		17			5.14	
4 Ja'vor	n Franklin	F	22:39	2-2	0-0	0-0	1	3	4	2	1 7	4	3	2	1	4	0	17	11	3PT% FT%	5-14 2-2	
4 Ja'vor 14 Jalon	n Franklin Moore	F	31:55	6-11	0-2	1-2	2	6	8	1	3	13	1	1	1	0	0	16		3PT%		1009
4 Ja'vor 14 Jalon 3 Dallar	n Franklin		31:55 24:38				2	6		1		13 14			1	0	0	16 10	2 <sup>nd</sup>	3PT% FT%	2-2	1009 61.99
4 Ja'vor 14 Jalon 3 Dallar	n Franklin Moore n Coleman on Smith	F G	31:55 24:38	6-11 3-5	0-2 2-4	1-2 6-6	2	6 0 3	8	1	3	13	1	1	1	0	0 0	16	2 <sup>nd</sup>	3PT% FT% FG% 3PT% FT%	2-2 13-21 1-5 10-14	1009 61.99 20.09 71.49
4 Ja'vor 14 Jalon 3 Dallar 5 Deivo 13 Miles	n Franklin Moore n Coleman on Smith	F G G	31:55 24:38 25:56	6-11 3-5 7-12	0-2 2-4 1-3	1-2 6-6 1-3	0 1	6 0 3 6	8 0 4	1 0 0	3 3 1	13 14 16	1 0 4	1 0 1	1 0 2	0 0 1	0 0 0	16 10 13	2 <sup>nd</sup> GM	3PT% FT% FG% 3PT% FT% FG%	2-2 13-21 1-5 10-14 31-52	1009 61.99 20.09 71.49 59.69
4 Ja'vor 14 Jalon 3 Dallar 5 Deivo 13 Miles 0 Lance	n Franklin Moore n Coleman on Smith Kelly	F G G	31:55 24:38 25:56 29:36	6-11 3-5 7-12 5-8	0-2 2-4 1-3 0-2	1-2 6-6 1-3 2-2	2 0 1 0	6 0 3 6 3	8 0 4 6	1 0 0 3	3 1 2	13 14 16 12	1 0 4 3	1 0 1 3	1 0 2 2	0 0 1 0	0 0 0 0	16 10 13 23	2 <sup>nd</sup> GM	3PT% FT% FG% 3PT% FT% FG% 3PT%	2-2 13-21 1-5 10-14 31-52 6-19	1009 61.99 20.09 71.49 59.69 31.69
4 Ja'vor 14 Jalon 3 Dallar 5 Deivo 13 Miles 0 Lance 1 Kyle S	n Franklin Moore n Coleman on Smith Kelly e Terry	F G G	31:55 24:38 25:56 29:36 24:03	6-11 3-5 7-12 5-8 4-6	0-2 2-4 1-3 0-2 2-4	1-2 6-6 1-3 2-2 2-2	2 0 1 0	6 0 3 6 3	8 0 4 6 4	1 0 0 3 3	3 1 2 2	13 14 16 12 12	1 0 4 3	1 0 1 3	1 0 2 2	0 0 1 0	0 0 0 0 0	16 10 13 23 24	2 <sup>nd</sup>	3PT% FT% FG% 3PT% FT% FG% 3PT% FT%	2-2 13-21 1-5 10-14 31-52 6-19 12-16	1009 61.99 20.09 71.49 59.69 31.69 75.09
4 Ja'vor 14 Jalon 3 Dallar 5 Deivo 13 Miles 0 Lance 1 Kyle S	n Franklin Moore n Coleman on Smith Kelly e Terry Sturdivant ney Howard	F G G	31:55 24:38 25:56 29:36 24:03 18:21	6-11 3-5 7-12 5-8 4-6 2-6	0-2 2-4 1-3 0-2 2-4 1-4	1-2 6-6 1-3 2-2 2-2 0-1	0 1 0 1 0	6 0 3 6 3 0	8 0 4 6 4 0	1 0 0 3 3	3 1 2 2	13 14 16 12 12 5	1 0 4 3 3	1 0 1 3 1 4	1 0 2 2 1 1	0 0 1 0 0	0 0 0 0 0	16 10 13 23 24 2	2 <sup>nd</sup>	3PT% FT% FG% 3PT% FT% FG% 3PT% FT%	2-2 13-21 1-5 10-14 31-52 6-19	100° 61.9° 20.0° 71.4° 59.6° 31.6° 75.0°
4 Ja'vor 14 Jalon 3 Dallar 5 Deivor 13 Miles 0 Lance 1 Kyle S 24 Rodn 10 Cyril I	n Franklin Moore n Coleman on Smith Kelly e Terry Sturdivant ney Howard	F G G	31:55 24:38 25:56 29:36 24:03 18:21 15:06	6-11 3-5 7-12 5-8 4-6 2-6 1-1	0-2 2-4 1-3 0-2 2-4 1-4 0-0	1-2 6-6 1-3 2-2 2-2 0-1 0-0	2 0 1 0 1 0	6 0 3 6 3 0 1	8 0 4 6 4 0 2	1 0 0 3 3 0	3 1 2 2 1	13 14 16 12 12 5 2	1 0 4 3 3 0 2	1 0 1 3 1 4	1 0 2 2 1 1 0	0 0 1 0 0 0	0 0 0 0 0 0	16 10 13 23 24 2 6	2 <sup>nd</sup>	3PT% FT% FG% 3PT% FT% FG% 3PT% FT%	2-2 13-21 1-5 10-14 31-52 6-19 12-16	100° 61.9° 20.0° 71.4° 59.6° 31.6° 75.0°
4 Ja'vor 14 Jalon 3 Dallar 5 Deivo 13 Miles 0 Lance 1 Kyle S 24 Rodn 10 Cyril I 12 Freds 43 Jermo	n Franklin Moore n Coleman on Smith Kelly e Terry Sturdivant ney Howard Martynov	F G G	31:55 24:38 25:56 29:36 24:03 18:21 15:06 02:15 02:15 01:32	6-11 3-5 7-12 5-8 4-6 2-6 1-1 1-1 0-0 0-0	0-2 2-4 1-3 0-2 2-4 1-4 0-0 0-0	1-2 6-6 1-3 2-2 2-2 0-1 0-0 0-0 0-0	2 0 1 0 1 0 1 0 0	6 0 3 6 3 0 1 1 0 0	8 0 4 6 4 0 2 1 0	1 0 3 3 0 0 0 0	3 1 2 2 1 1	13 14 16 12 12 5 2 0 0	1 0 4 3 3 0 2 0 0	1 0 1 3 1 4 0 1 0 0	1 0 2 2 1 1 0 0 0	0 0 1 0 0 0 0	0 0 0 0 0 0 0 0	16 10 13 23 24 2 6 -4 -4	2 <sup>nd</sup>	3PT% FT% FG% 3PT% FT% FG% 3PT% FT%	2-2 13-21 1-5 10-14 31-52 6-19 12-16	1009 61.99 20.09 71.49 59.69 31.69 75.09
4 Ja'vor 14 Jalon 3 Dallar 5 Deivo 13 Miles 0 Lance 1 Kyle S 24 Rodn 10 Cyril I 12 Freds 43 Jermo 30 Colen	n Franklin Moore n Coleman on Smith Kelly e Terry Sturdivant eey Howard Martynov s Pauls Baga ontae Hill man Boyd	F G G	31:55 24:38 25:56 29:36 24:03 18:21 15:06 02:15 02:15 01:32 00:52	6-11 3-5 7-12 5-8 4-6 2-6 1-1 1-1 0-0 0-0	0-2 2-4 1-3 0-2 2-4 1-4 0-0 0-0 0-0 0-0	1-2 6-6 1-3 2-2 2-2 0-1 0-0 0-0 0-0 0-0	2 0 1 0 1 0 1 0 0 0	6 0 3 6 3 0 1 1 0 0	8 0 4 6 4 0 2 1	1 0 3 3 0 0 0 0	3 1 2 2 1 1 0 0	13 14 16 12 12 5 2 0 0	1 0 4 3 3 0 2 0 0 0	1 0 1 3 1 4 0 1 0 0	1 0 2 2 1 1 0 0 0	0 0 1 0 0 0 0 0 0	0 0 0 0 0 0 0 0 0	16 10 13 23 24 2 6 -4 -4 -4	2 <sup>nd</sup>	3PT% FT% FG% 3PT% FT% FG% 3PT% FT%	2-2 13-21 1-5 10-14 31-52 6-19 12-16	100° 61.9° 20.0° 71.4° 59.6° 31.6° 75.0°
4 Ja'vor 14 Jalon 3 Dallar 5 Deivo 13 Miles 0 Lance 1 Kyle S 24 Rodn 10 Cyril I 12 Freds 43 Jermo 30 Colen	n Franklin Moore n Coleman on Smith Kelly e Terry Sturdivant ney Howard Martynov s Pauls Baga ontae Hill	F G G	31:55 24:38 25:56 29:36 24:03 18:21 15:06 02:15 02:15 01:32	6-11 3-5 7-12 5-8 4-6 2-6 1-1 1-1 0-0 0-0	0-2 2-4 1-3 0-2 2-4 1-4 0-0 0-0 0-0	1-2 6-6 1-3 2-2 2-2 0-1 0-0 0-0 0-0	2 0 1 0 1 0 1 0 0	6 0 3 6 3 0 1 1 0 0	8 0 4 6 4 0 2 1 0	1 0 3 3 0 0 0 0	3 1 2 2 1 1 0 0	13 14 16 12 12 5 2 2 0 0 0	1 0 4 3 3 0 2 0 0	1 0 1 3 1 4 0 1 0 0 1	1 0 2 2 1 1 0 0 0	0 0 1 0 0 0 0 0	0 0 0 0 0 0 0 0	16 10 13 23 24 2 6 -4 -4	2 <sup>nd</sup>	3PT% FT% FG% 3PT% FT% FG% 3PT% FT%	2-2 13-21 1-5 10-14 31-52 6-19 12-16	1009 61.99 20.09 71.49 59.69 31.69 75.09
4 Ja'vor 14 Jalon 3 Dallar 5 Deivo 13 Miles 0 Lance 1 Kyle S 24 Rodn 10 Cyril I 12 Freds 43 Jerme 30 Colen 33 Brayd	n Franklin Moore n Coleman on Smith Kelly e Terry Sturdivant eey Howard Martynov s Pauls Baga ontae Hill man Boyd	F G G	31:55 24:38 25:56 29:36 24:03 18:21 15:06 02:15 02:15 01:32 00:52	6-11 3-5 7-12 5-8 4-6 2-6 1-1 1-1 0-0 0-0 0-0	0-2 2-4 1-3 0-2 2-4 1-4 0-0 0-0 0-0 0-0 0-0	1-2 6-6 1-3 2-2 2-2 0-1 0-0 0-0 0-0 0-0 0-0	2 0 1 0 1 0 0 0 0 0 0 0 0 0	6 0 3 6 3 0 1 1 0 0 0	8 0 4 6 4 0 2 1 0 0 0	1 0 0 3 3 0 0 0 0 0 0	3 3 1 2 2 1 1 0 0 0 0	13 14 16 12 12 5 2 2 0 0 0 0	1 0 4 3 0 2 0 0 0 0	1 0 1 3 1 4 0 1 0 0 1 0 0	1 0 2 2 1 1 0 0 0	0 0 1 0 0 0 0 0 0	0 0 0 0 0 0 0 0 0	16 10 13 23 24 2 6 -4 -4 -4 -2 -2	2 <sup>nd</sup>	3PT% FT% FG% 3PT% FT% FG% 3PT% FT%	2-2 13-21 1-5 10-14 31-52 6-19 12-16	1009 61.99 20.09 71.49 59.69 31.69 75.09
4 Ja'vor 14 Jalon 3 Dallar 5 Deivo 13 Miles 0 Lance 1 Kyle S 24 Rodn 10 Cyril I 12 Freds 43 Jerme 30 Colen 33 Brayd	n Franklin Moore n Coleman on Smith Kelly e Terry Sturdivant eey Howard Martynov s Pauls Baga ontae Hill man Boyd	F G G	31:55 24:38 25:56 29:36 24:03 18:21 15:06 02:15 02:15 01:32 00:52	6-11 3-5 7-12 5-8 4-6 2-6 1-1 1-1 0-0 0-0	0-2 2-4 1-3 0-2 2-4 1-4 0-0 0-0 0-0 0-0 0-0	1-2 6-6 1-3 2-2 2-2 0-1 0-0 0-0 0-0 0-0	2 0 1 0 1 0 0 0 0 0 0 0 0 0	6 0 3 6 3 0 1 1 0 0 0	8 0 4 6 4 0 2 1 0 0 0	1 0 3 3 0 0 0 0	3 1 2 2 1 1 0 0	13 14 16 12 12 5 2 2 0 0 0	1 0 4 3 3 0 2 0 0 0 0 0	1 0 1 3 1 4 0 1 0 0 1 0 0	1 0 2 2 1 1 0 0 0 0 0	0 0 1 0 0 0 0 0 0 0 0	0 0 0 0 0 0 0 0 0 0	16 10 13 23 24 2 6 -4 -4 -4 -2 -2	2 <sup>nd</sup> GM	3PT% FT% FG% 3PT% FT% FG% 3PT% FT%	2-2 13-21 1-5 10-14 31-52 6-19 12-16	1009 61.99 20.09 71.49 59.69 31.69 75.09
4 Ja'vor 14 Jalon 3 Dallar 5 Deivo 13 Miles 0 Lance 1 Kyle S 24 Rodn 10 Cyril I 12 Freds 43 Jerme 30 Colen 33 Brayd	n Franklin Moore n Coleman on Smith Kelly e Terry Sturdivant eey Howard Martynov s Pauls Baga ontae Hill man Boyd	F G G G	31:55 24:38 25:56 29:36 24:03 18:21 15:06 02:15 02:15 01:32 00:52	6-11 3-5 7-12 5-8 4-6 2-6 1-1 1-1 0-0 0-0 0-0 0-0	0-2 2-4 1-3 0-2 2-4 1-4 0-0 0-0 0-0 0-0 0-0	1-2 6-6 1-3 2-2 2-2 0-1 0-0 0-0 0-0 0-0 0-0	2 0 1 0 1 0 0 0 0 0 0 0 0 0	6 0 3 6 3 0 1 1 0 0 0	8 0 4 6 4 0 2 1 0 0 0	1 0 0 3 3 0 0 0 0 0 0	3 3 1 2 2 1 1 0 0 0 0	13 14 16 12 12 5 2 2 0 0 0 0	1 0 4 3 3 0 2 0 0 0 0 0	1 0 1 3 1 4 0 1 0 0 1 0 0	1 0 2 2 1 1 0 0 0 0 0	0 0 1 0 0 0 0 0 0 0 0	0 0 0 0 0 0 0 0 0 0	16 10 13 23 24 2 6 -4 -4 -4 -2 -2	2 <sup>nd</sup> GM	3PT% FT% FG% 3PT% FT% FG% 3PT% FT%	2-2 13-21 1-5 10-14 31-52 6-19 12-16	1009 61.99 20.09 71.49 59.69 31.69 75.09
4 Ja'vor 14 Jalon 3 Dallar 5 Deivo 13 Miles 0 Lance 1 Kyle 3 24 Rodn 10 Cyril 11 12 Freds 43 Jermo 30 Colen 33 Brayo Team	n Franklin i Moore n Coleman on Smith Kelly e Terry Sturdivant tely Howard Martynov Pauls Bags ontae Hill man Boyd den Daniels	F G G G	31:55 24:38 25:56 29:36 24:03 18:21 15:06 02:15 02:15 01:32 00:52	6-11 3-5 7-12 5-8 4-6 2-6 1-1 1-1 0-0 0-0 0-0 31-52	0-2 2-4 1-3 0-2 2-4 1-4 0-0 0-0 0-0 0-0 0-0 0-0	1-2 6-6 1-3 2-2 2-2 0-1 0-0 0-0 0-0 0-0 12-16	2 0 1 0 1 0 0 0 0 0 0 0 0 0 0 0 0 0 0 0	6 0 3 6 3 0 1 1 0 0 0 0 0	8 0 4 6 4 0 2 1 0 0 0 0	1 0 0 3 3 0 0 0 0 0 0 0	3 1 2 2 1 1 0 0 0 0 0	13 14 16 12 12 5 2 0 0 0 0 0 80	1 0 4 3 3 0 2 0 0 0 0 0 0 Te	1 0 1 3 1 4 0 1 0 0 1 0 0 1 0 0	1 0 2 2 1 1 0 0 0 0 0 0	0 0 1 0 0 0 0 0 0 0 0 0 5 Foul	0 0 0 0 0 0 0 0 0 0 0 0	16 10 13 23 24 2 6 -4 -4 -4 -2 -2	2 <sup>nd</sup> GM	3PT% FT% FG% 3PT% FT% FG% 3PT% FT%	2-2 13-21 1-5 10-14 31-52 6-19 12-16	1009 61.99 20.09 71.49 59.69 31.69 75.09
4 Ja'vor 14 Jalon 3 Dallar 3 Dallar 5 Deivo 13 Miles 0 Lance 1 Kyle 3 24 Rodn 10 Cyril 12 Frieds 43 Jerme 30 Colen 3 Brayd Totals	n Franklin i Moore n Coleman on Smith Kelly e Terry Sturdivant tey Howard Martynov s Pauls Bags ontae Hill man Boyd den Daniels	F G G G G G Matskis	31:55 24:38 25:56 29:36 24:03 18:21 15:06 02:15 02:15 01:32 00:52 00:52	6-11 3-5 7-12 5-8 4-6 2-6 1-1 1-1 0-0 0-0 0-0 31-52	0-2 2-4 1-3 0-2 2-4 1-4 0-0 0-0 0-0 0-0 0-0 0-0	1-2 6-6 1-3 2-2 2-2 0-1 0-0 0-0 0-0 0-0 0-0 12-16	2 0 1 0 1 1 0 0 0 0 0 0 0 0 0 0 0 0 0 0	6 0 3 6 3 0 1 1 0 0 0 0 0	8 0 4 6 4 0 2 1 0 0 0 0	1 0 0 3 3 0 0 0 0 0 0 0 0 9	3 1 2 2 1 1 0 0 0 0 0	13 14 16 12 12 5 2 2 0 0 0 0 0 80	1 0 4 3 3 0 2 0 0 0 0 0 0 Te	1 0 1 3 1 4 0 1 0 0 1 0 0 1 0 0	1 0 2 2 1 1 0 0 0 0 0 0	0 0 1 0 0 0 0 0 0 0 0 0	0 0 0 0 0 0 0 0 0 0 0 0	16 10 13 23 24 2 6 -4 -4 -4 -2 -2	2 <sup>nd</sup>	3PT% FT% FG% 3PT% FT% FG% 3PT% FT%	2-2 13-21 1-5 10-14 31-52 6-19 12-16	1009 61.99 20.09 71.49 59.69 31.69 75.09
4 Ja'vor 14 Jalon 13 Dallar 5 Deivova 13 Miles 0 Lanct 14 Rodn 10 Cyril 11 Freds 43 Jerms 30 Colen 33 Brayd Team Totals	n Franklin i Moore n Coleman on Smith Kelly e Terry Sturdivant hey Howard Martynov s Pauls Bags ontae Hill man Boyd den Daniels	F G G G G G Matskis	31:55 24:38 25:56 29:36 24:03 18:21 15:06 02:15 02:15 01:32 00:52 00:52	6-11 3-5 7-12 5-8 4-6 2-6 1-1 1-1 0-0 0-0 0-0 31-52	0-2 2-4 1-3 0-2 2-4 1-4 0-0 0-0 0-0 0-0 0-0 0-0	1-2 6-6 1-3 2-2 2-2 0-1 0-0 0-0 0-0 0-0 12-16 Point	2 0 1 0 1 0 0 0 0 0 0 0 0 0 0 0 0 0 0 0	6 0 3 6 3 0 1 1 0 0 0 0 0 0	8 0 4 6 4 0 2 1 0 0 0 0 0 0 2 9	1 0 0 3 3 0 0 0 0 0 0 0 0 0 0 0 1 7	3 1 2 2 1 1 0 0 0 0 0	13 14 16 12 5 2 2 0 0 0 0 0 80	1 0 4 3 3 0 2 0 0 0 0 0 T6	1 0 1 3 1 4 0 0 1 1 0 0 1 1 4 echn	1 0 2 2 1 1 0 0 0 0 0 0	0 0 1 0 0 0 0 0 0 0 0 0 0 0 0	0 0 0 0 0 0 0 0 0 0 0 0 0 0 0 0 0 0 0	16 10 13 23 24 2 6 -4 -4 -4 -2 -2	2 <sup>nd</sup>	3PT% FT% FG% 3PT% FT% FG% 3PT% FT%	2-2 13-21 1-5 10-14 31-52 6-19 12-16	1009 61.99 20.09 71.49 59.69 31.69 75.09
4 Ja'vor 14 Jalon 3 Dallar 3 Dallar 5 Deivo 13 Miles 0 Lance 1 Kyle 3 24 Rodn 10 Cyril 12 Frieds 43 Jerme 30 Colen 3 Brayd Totals	n Franklin i Moore n Coleman on Smith Kelly e Terry Sturdivant sy Howard Martynov s Pauls Bage ontae Hill man Boyd den Daniels	F G G G G G Matskis	31:55 24:38 25:56 29:36 24:03 18:21 15:06 02:15 02:15 01:32 00:52 00:52	6-11 3-5 7-12 5-8 4-6 2-6 1-1 1-1 0-0 0-0 0-0 31-52	0-2 2-4 1-3 0-2 2-4 1-4 0-0 0-0 0-0 0-0 0-0 0-0 0-0 0-0	1-2 6-6 1-3 2-2 2-2 0-1 0-0 0-0 0-0 0-0 0-0 12-16	2 0 1 0 1 0 0 0 0 0 0 0 0 6 6 6	6 0 3 6 3 0 1 1 1 0 0 0 0 0 23	8 0 4 6 4 0 2 1 0 0 0 0 0 0 2 9	1 0 0 3 3 0 0 0 0 0 0 0 0 9	3 3 1 2 2 1 1 0 0 0 0 0	13 14 16 12 12 5 2 2 0 0 0 0 0 80	1 0 4 3 3 0 2 0 0 0 0 0 T6	1 0 1 3 1 4 0 0 1 1 0 0 0 1 4 echn	1 0 2 2 2 1 1 1 0 0 0 0 0 0 0 8 ical	0 0 1 0 0 0 0 0 0 0 0 0 0 0 0 1 0 0 0 0	0 0 0 0 0 0 0 0 0 0 0 0 0 0 0 0 0 0 0	16 10 13 23 24 2 6 -4 -4 -4 -2 -2	gM GM	3PT% FT% FG% 3PT% FT% FG% 3PT% FT%	2-2 13-21 1-5 10-14 31-52 6-19 12-16	1009 61.99 20.09 71.49 59.69 31.69 75.09

	-			EG	3D	FT	-		unde	_	-				_		neke	_		ing By P	
owa	- 81		Re	cord: 6-									Т	echr	nical	Fou	ls::N	IONE			
Tota	ıls			25-64	7-23	8-10	15	20	35	21	11	65	13	11	6	1	6	-16			
Tear	n						5	0	5			0		1							
23	Jordan Meka		03:02	0-1	0-0	0-0	0	0	0	1	0	0	0	0	0	0	0	1	Dead	Ball Reb	ounds: 1,
11	Tristan Maxwell		08:33	0-4	0-2	0-0	0	0	0	1	0	0	1	0	0	0	1	-2	FT%	8-10	80.09
1	Kyle Sturdivant		13:18	1-5	1-2	0-0	0	1	1	3	0	3	1	0	1	0	0	-4	3PT%	7-23	30.49
0	Lance Terry		18:05	1-6	0-4	0-0	0	2	2	1	0	2	2	0	0	0	1	-10	GM FG%	25-64	39.19
13	Miles Kelly	G	35:15	8-14	4-8	1-2	1	3	4	2	3	21	1	3	0	0	0	-12	FT%	8-10	809
5	Deivon Smith	G	33:05	5-13	0-1	0-0	3	5	8	3	0	10	4	2	1	0	3	-15	3PT%	4-12	33.39
3	Dallan Coleman	G	30:27	4-10	2-6	2-3	0	0	0	4	3	12	0	1	0	0	0	-16	2nd FG%	12-31	38.79
14	Jalon Moore	F	28:57	4-5	0-0	2-2	4	4	8	3	2	10	0	2	3	0	0	-8	FT%	0-0	09
4	Ja'von Franklin	F	29:18	2-6	0-0	3-3	2	5	7	3	3	7	4	2	1	1	1	-14	3PT%	3-11	27.39
NO.	Name		Min	M-A	M-A	M-A			тот		FD	TP	AS	то	ST	BS	BA	+/-	1 <sup>st</sup> FG%	13-33	39.49
				FG	3P	FT	Re	bou	ınds	Fo	uls					Blo	cks		Shoot	ing By P	eriod
Georg	gia Tech - 65		Re	cord: 4-	3																
	· ·							2022	2-23 M	en's E	laske	tball					Offic	ials: Br	ian Dorsey, Chr	is Reaver I	Brooks W
W	24					11	/29/22		ver-Ha				wa Cit	,							
							G	eor	gia T	ect	ı at	low	а							Game Du	ration:
							Offici	al Ba	sketba	all Bo	x Sc	ore - F	inal							Game Ti	

													16	CIIII	licai	roui	5IV	OINE
lowa -	- 81		Re	cord: 6	-1													
				FG	3P	FT	Re	ebou	nds	Fo	uls	ΤP	AS	τ0	СТ	Blo	cks	+/-
NO.	Name		Min	M-A	M-A	M-A	OR	DR	TOT	PF	FD	IP	AS	10	51	BS	ВА	+/-
0	Filip Rebraca		29:51	4-8	0-0	5-10	5	2	7	3	7	13	2	5	2	1	1	19
22	Patrick McCa	ffery I	26:10	2-8	1-5	4-5	0	3	3	0	3	9	0	1	0	1	0	8
24	Kris Murray		38:34	11-18	4-8	5-8	8	12	20	1	5	31	4	2	0	2	0	15
1	Ahron Ulis	(	21:39	0-4	0-1	0-0	0	0	0	1	0	0	5	0	2	0	0	4
11	Tony Perkins	(	32:37	4-9	0-3	3-6	1	1	2	2	3	11	3	1	0	1	0	9
20	Payton Sandfe	ort	14:26	2-8	1-5	0-0	1	1	2	2	0	5	2	0	0	0	0	6
30	Connor McCa	iffery	30:39	3-4	3-4	1-2	4	6	10	2	3	10	3	0	1	0	0	13
5	Dasonte Bow	en	06:04	1-1	0-0	0-0	0	0	0	0	0	2	2	0	0	1	0	6
Tear	n						0	0	0			0		0				
Tota	ıls			27-60	9-26	18-31	19	25	44	11	21	81	21	9	5	6	1	16
													Τe	chn	ical	Foul	s::N	ONE
		GT	IOW	Α	D-i-A	s from		GT	- 10	WA								
Biaa	est lead	2 (1st 19:15)	17 (2nd	5:06)							P	erio				cori		
-		,	- 1	/	Turno	vers		13		6	· L		1	st	2nd	TO	T	
Best	Scoring Run	9(2 <sup>rid</sup> 18:19)	9(2111 10	0:17)	Paint			34	. 3	86	.	ОТ		00	26	ec.		

Shooti	ng By Pe	riod
1 <sup>st</sup> FG%	14-35	40.0%
3PT%	4-18	22.2%
FT%	8-16	50%
2 <sup>nd</sup> FG%	13-25	52.0%
3PT%	5-8	62.5%
FT%	10-15	66.7%
GM FG%	27-60	45.0%
3PT%	9-26	34.6%
FT%	18-31	58.1%
Dead	Ball Rebo	unds: 7, 0
l		

						recn	nicai	Fours:
GT	IOWA	Points from	GT	IOWA	h	_		
2 (1st 19:15)	17 (2 <sup>nd</sup> 5:06)	Turnovers	13	16	Period b	1st		TOT
9(2 <sup>nd</sup> 18:19)	9(2 <sup>nd</sup> 10:17)		34	36	-			
,	1	Second Chance	15	27	GT	29	36	65
	2	Fast Breaks	5	5	IOWA	40	44	04
00:30	36:29	Bench	5	17	IOWA	40	41	81
					•			

Vorth	eastern - 63			ecord: 1																			
<b>W</b> OI UI	easem - 05		- 10	FG.	3P	FT	P۵	hou	nds	For	ıle					Bloc	·ke		1 6	Shoo	tina B	v Po	riod
NΩ	Name		Min	M-A	M-A	M-A		DR		PF		TP	AS	TO	ST		BA	+/-	Ш	st FG%		•	29.79
	Alexander Nwa	agha F	21:05	3-5	0-0	2-2	3	4	7	4	1	8	2	2	1	1	0	-7	H	3PT			11.89
	Coleman Stuc		16:32	1-7	0-3	0-1	0	1	1	1	2	2	1	1	0	0	1	-6	н	FT%	2-		66.79
3	Chase Cormie			1-4	1-4	0-0	1	1	2	3	0	3	3	1	0	0	0	-14	Ш	nd FG%	11-	25	44 09
10	Harold Woods	i G	16:26	0-4	0-2	0-0	0	2	2	3	1	0	1	1	1	0	2	-14	1 11	3PT		B	37.5
11	Jahmyl Telfort	_	26:47	5-11	0-2	1-2	2	1	3	1	2	11	4	2	0	0	0	-22		FT%	12-		63.2
		G	15:59	4-10	0-2	1-2	1	3	4	1	1	9	1	2	0	0	0	-14		SMFG%			35.5
23	Joe Pridgen		15:33	0-3				3	3	0		-	1			2	0		П	3PT°		5	20.0
4	Rashad King				0-1	1-2	0				1	1		1	0			-1	н	FT%	14-3		63.6
2	Glen McClintoo	ck	12:41	1-3	1-3	0-0	0	1	1	0	0	3	1	0	1	0	0	-5	١-	Dead	Ball R	ebou	ınds: 3
13	Jared Turner		24:12	3-6	3-5	1-1	0	5	5	2	3	10	0	0	0	0	0	-7					
	Collin Metcalf		11:27	1-1	0-0	0-0	2	0	2	2	0	2	0	1	1	2	0	-1					
1	Masai Troutma		11:59	1-3	0-2	8-12	0	0	0	0	6	10	0	0	0	0	0	0					
	To Randriasala	ama	04:12	2-5	0-2	0-0	0	0	0	0	0	4	0	0	0	1	1	1					
Tear	n						4	2	6			0		0									
Tota	ıls			22-62	5-25	14-22	13	23	36	17	17	63	14	11	4	6	4	-18					
													Te	chni	cal	Foul	s: N	ONE	=				
Seor	gia Tech - 81		R	ecord: 5	5-3																		
	,			FG	3P	FT	Re	bou	nds	Fo	uls					Blo	cks		1 Г	Shoo	ting B	v Pe	riod
NO.	Name		Min	M-A	M-A	M-A	OR	DR	TOT	PF	FD	TP	AS	то	ST	BS	ВА	+/-	11	st FG%	16-	34	47.19
														_		_							30.0
4	.la'von Franklin	F	22:48	3-6	0-0	1-2	2	3	5	1	1	7	3	2	3	1	1	15	11	3PT	6 3-1	U	
	Ja'von Franklin		22:48	3-6	0-0	1-2	2	3	5	1	1	7	3	2	3	1	1	15		3PT%	6 3-1 7-i		
14	Jalon Moore	F	38:11	3-10	0-3	10-10	4	5	9	3	6	16	2	0	0	3	2	22	П,		7-	В	87.5
		F							-				0					22 18	П,	FT%	7-	B 29	87.5° 41.4°
14	Jalon Moore	F " Coleman G	38:11 23:11 19:25	3-10	0-3 0-3 0-1	10-10 0-0 0-1	4	5 2 4	9	3 2 1	6	16 6 6	0 3	0 1 0	0	3 0	2	22 18 5	1	FT%	7-1 12-1 6 2-1	8 29 6	87.5° 41.4° 33.3°
14	Jalon Moore Dallan "Deebo	F " Coleman G	38:11 23:11 19:25	3-10 3-7	0-3 0-3	10-10 0-0	4 0	5	9	3	6	16 6	0	0	0	3	2	22 18	1	FT% and FG% 3PT% FT% GMFG%	7-1 12-1 6 2-1 13-1 28-1	8 29 6 18	87.59 41.49 33.39 72.29
14 3 5	Jalon Moore Dallan "Deebo Deivon Smith	F " Coleman G G	38:11 23:11 19:25	3-10 3-7 3-5	0-3 0-3 0-1	10-10 0-0 0-1	4 0 0	5 2 4	9 2 4	3 2 1	6 0 2	16 6 6	0 3	0 1 0	0 0 1	3 0	1 0	22 18 5	1	FT% 3PT% FT% GMFG% 3PT%	7-1 12-1 6 2-1 13-1 28-1 6 5-1	8 29 6 18 63 6	87.5° 41.4° 33.3° 72.2° 44.4° 31.3°
14 3 5 13	Jalon Moore Dallan "Deebo Deivon Smith Miles Kelly	F Coleman G G G	38:11 23:11 19:25 30:05	3-10 3-7 3-5 5-9	0-3 0-3 0-1 4-5	10-10 0-0 0-1 2-2	4 0 0 1	5 2 4 3	9 2 4 4	3 2 1 2	6 0 2 1	16 6 6 16	2 0 3 0	0 1 0 2	0 0 1 0	3 0 0	2 1 0 0	18 5 19	1	FT% 3PT% FT% GMFG% 3PT%	7-1 12-1 6 2-1 13- 28-1 6 5-1 20-1	8 29 6 18 63 6 26	87.5° 41.4° 33.3° 72.2° 44.4° 31.3° 76.9°
14 3 5 13 0 1	Jalon Moore Dallan "Deebo Deivon Smith Miles Kelly Lance Terry	F "Coleman G G G	38:11 23:11 19:25 30:05 19:52	3-10 3-7 3-5 5-9 5-6	0-3 0-3 0-1 4-5 0-1	10-10 0-0 0-1 2-2 1-1	4 0 0 1 1	5 2 4 3 4	9 2 4 4 5	3 2 1 2	6 0 2 1 2	16 6 6 16 11	2 0 3 0	0 1 0 2 1	0 0 1 0	3 0 0 0	2 1 0 0 0	18 5 19	1	FT% 3PT% FT% GMFG% 3PT%	7-1 12-1 6 2-1 13- 28-1 6 5-1 20-1	8 29 6 18 63 6 26	87.5° 41.4° 33.3° 72.2° 44.4° 31.3° 76.9°
14 3 5 13 0 1	Jalon Moore Dallan "Deebo Deivon Smith Miles Kelly Lance Terry Kyle Sturdivan	F "Coleman G G G	38:11 23:11 19:25 30:05 19:52 14:20	3-10 3-7 3-5 5-9 5-6 2-9	0-3 0-3 0-1 4-5 0-1 1-3	10-10 0-0 0-1 2-2 1-1 2-4	4 0 0 1 1 0	5 2 4 3 4 0	9 2 4 4 5 0	3 2 1 2 1 2	6 0 2 1 2 2	16 6 6 16 11 7	2 0 3 0 0 2	0 1 0 2 1 1	0 0 1 0 1 0	3 0 0 0 0 0 0	2 1 0 0 0	18 5 19 10 9	1	FT% 3PT% FT% GMFG% 3PT%	7-1 12-1 6 2-1 13- 28-1 6 5-1 20-1	8 29 6 18 63 6 26	87.55 41.45 33.35 72.25 44.45 31.35 76.95
14 3 5 13 0 1 11 23	Jalon Moore Dallan "Deebo Deivon Smith Miles Kelly Lance Terry Kyle Sturdivan Tristan Maxwe	F " Coleman G G G	38:11 23:11 19:25 30:05 19:52 14:20 09:29	3-10 3-7 3-5 5-9 5-6 2-9 0-1	0-3 0-3 0-1 4-5 0-1 1-3 0-0	10-10 0-0 0-1 2-2 1-1 2-4 0-0	4 0 0 1 1 0 0	5 2 4 3 4 0 1	9 2 4 4 5 0	3 2 1 2 1 2 0	6 0 2 1 2 2 0	16 6 16 11 7 0	2 0 3 0 0 2 0	0 1 0 2 1 1 0	0 0 1 0 1 0 0	3 0 0 0 0 0 0 0	2 1 0 0 0 0	18 5 19 10 9 -3	1	FT% 3PT% FT% GMFG% 3PT%	7-1 12-1 6 2-1 13- 28-1 6 5-1 20-1	8 29 6 18 63 6 26	87.55 41.45 33.35 72.25 44.45 31.35 76.95
14 3 5 13 0 1 11 23	Jalon Moore Dallan "Deebo Deivon Smith Miles Kelly Lance Terry Kyle Sturdivan Tristan Maxwe Jordan Meka	F " Coleman G G G	38:11 23:11 19:25 30:05 19:52 14:20 09:29 05:06	3-10 3-7 3-5 5-9 5-6 2-9 0-1 0-2	0-3 0-3 0-1 4-5 0-1 1-3 0-0 0-0	10-10 0-0 0-1 2-2 1-1 2-4 0-0	4 0 0 1 1 0 0 2	5 2 4 3 4 0 1	9 2 4 4 5 0 1 3	3 2 1 2 1 2 0 0	6 0 2 1 2 2 0 0	16 6 16 11 7 0	2 0 3 0 0 2 0 0	0 1 0 2 1 1 0 0	0 0 1 0 1 0 0	3 0 0 0 0 0 0 0 0 0	2 1 0 0 0 0 0	18 5 19 10 9 -3 -1	1	FT% 3PT% FT% GMFG% 3PT%	7-1 12-1 6 2-1 13- 28-1 6 5-1 20-1	8 29 6 18 63 6 26	87.55 41.45 33.35 72.25 44.45 31.35 76.95
14 3 5 13 0 1 11 23 24	Jalon Moore Dallan "Deebo Deivon Smith Miles Kelly Lance Terry Kyle Sturdivan Tristan Maxwe Jordan Meka Rodney Howai	F Coleman G G G G	38:11 23:11 19:25 30:05 19:52 14:20 09:29 05:06 12:06	3-10 3-7 3-5 5-9 5-6 2-9 0-1 0-2 4-7	0-3 0-3 0-1 4-5 0-1 1-3 0-0 0-0	10-10 0-0 0-1 2-2 1-1 2-4 0-0 0-0 4-4	4 0 0 1 1 0 0 2 4	5 2 4 3 4 0 1 1 3	9 2 4 4 5 0 1 3 7	3 2 1 2 1 2 0 0	6 0 2 1 2 2 0 0 2	16 6 16 11 7 0 0	2 0 3 0 0 2 0 0 1	0 1 0 2 1 1 0 0	0 0 1 0 1 0 0 0	3 0 0 0 0 0 0 0 0 0 0	2 1 0 0 0 0 0 1 1	18 5 19 10 9 -3 -1 4	1	FT% 3PT% FT% GMFG% 3PT%	7-1 12-1 6 2-1 13- 28-1 6 5-1 20-1	8 29 6 18 63 6 26	87.55 41.45 33.35 72.25 44.45 31.35 76.95
14 3 5 13 0 1 11 23 24 10	Jalon Moore Dallan "Deebo Deivon Smith Miles Kelly Lance Terry Kyle Sturdivan Tristan Maxwe Jordan Meka Rodney Howai Cyril Martynov Coleman Boyc	F Coleman G G G G	38:11 23:11 19:25 30:05 19:52 14:20 09:29 05:06 12:06 01:33	3-10 3-7 3-5 5-9 5-6 2-9 0-1 0-2 4-7 0-1	0-3 0-3 0-1 4-5 0-1 1-3 0-0 0-0 0-0	10-10 0-0 0-1 2-2 1-1 2-4 0-0 0-0 4-4 0-0	4 0 0 1 1 0 0 2 4 1	5 2 4 3 4 0 1 1 3 1	9 2 4 4 5 0 1 3 7 2	3 2 1 2 1 2 0 0 2 0	6 0 2 1 2 2 0 0 2 0	16 6 16 11 7 0 0 12 0	2 0 3 0 0 2 0 0 1	0 1 0 2 1 1 0 0 1	0 0 1 0 1 0 0 0 0	3 0 0 0 0 0 0 0 0 0 0 0 0	2 1 0 0 0 0 0 1 1 0	22 18 5 19 10 9 -3 -1 4 -2	1	FT% 3PT% FT% GMFG% 3PT%	7-1 12-1 6 2-1 13- 28-1 6 5-1 20-1	8 29 6 18 63 6 26	87.55 41.45 33.35 72.25 44.45 31.35 76.95
14 3 5 13 0 1 11 23 24 10 30 33	Jalon Moore Dallan "Deebo Deivon Smith Miles Kelly Lance Terry Kyle Sturdivan Tristan Maxwe Jordan Meka Rodney Howar Cyril Martynov	F Coleman G G G G	38:11 23:11 19:25 30:05 19:52 14:20 09:29 05:06 12:06 01:33 01:18	3-10 3-7 3-5 5-9 5-6 2-9 0-1 0-2 4-7 0-1 0-0	0-3 0-3 0-1 4-5 0-1 1-3 0-0 0-0 0-0 0-0 0-0	10-10 0-0 0-1 2-2 1-1 2-4 0-0 0-0 4-4 0-0 0-0	4 0 0 1 1 0 0 2 4 1 0	5 2 4 3 4 0 1 1 3 1 0	9 2 4 4 5 0 1 3 7 2	3 2 1 2 1 2 0 0 2 0 0	6 0 2 1 2 2 0 0 2 0 0	16 6 16 11 7 0 12 0	2 0 3 0 0 2 0 0 1 0	0 1 0 2 1 1 0 0 1 0	0 0 1 0 1 0 0 0 0 0	3 0 0 0 0 0 0 0 0 0 0 0 0 0	2 1 0 0 0 0 0 1 1 1 0	22 18 5 19 10 9 -3 -1 4 -2 -2	1	FT% 3PT% FT% GMFG% 3PT%	7-1 12-1 6 2-1 13- 28-1 6 5-1 20-1	8 29 6 18 63 6 26	87.55 41.45 33.35 72.25 44.45 31.35 76.95
14 3 5 13 0 1 11 23 24 10 30 33 43	Jalon Moore Dallan "Deebo Deivon Smith Miles Kelly Lance Terry Kyle Sturdivan Tristan Maxwe Jordan Meka Rodney Howai Cyril Martynov Brayden Danie Jermontae Hill	F Coleman G G G G	38:11 23:11 19:25 30:05 19:52 14:20 09:29 05:06 12:06 01:33 01:18 01:18	3-10 3-7 3-5 5-9 5-6 2-9 0-1 0-2 4-7 0-1 0-0 0-0	0-3 0-3 0-1 4-5 0-1 1-3 0-0 0-0 0-0 0-0 0-0	10-10 0-0 0-1 2-2 1-1 2-4 0-0 0-0 4-4 0-0 0-0 0-2	4 0 1 1 0 0 2 4 1 0 0	5 2 4 3 4 0 1 1 1 3 1 0 1 0	9 2 4 4 5 0 1 3 7 2 0 1	3 2 1 2 1 2 0 0 2 0 0 1	6 0 2 1 2 2 0 0 2 0 0 1	16 6 16 11 7 0 0 12 0 0	2 0 3 0 0 2 0 0 1 0 0 0	0 1 0 2 1 1 0 0 1 0 0	0 0 1 0 1 0 0 0 0 0	3 0 0 0 0 0 0 0 0 0 0 0 0	2 1 0 0 0 0 0 0 1 1 1 0 0	22 18 5 19 10 9 -3 -1 4 -2 -2 -2	1	FT% 3PT% FT% GMFG% 3PT%	7-1 12-1 6 2-1 13- 28-1 6 5-1 20-1	8 29 6 18 63 6 26	87.59 41.49 33.39 72.29 44.49 31.39 76.99
14 3 5 13 0 1 11 23 24 10 30 33 43	Jalon Moore Dallan "Deebo Deivon Smith Miles Kelly Lance Terry Kyle Sturdivan Tristan Maxwe Jordan Meka Rodney Howan Cyril Martynov Coleman Boyc Brayden Danie Jermontae Hill n	F Coleman G G G G	38:11 23:11 19:25 30:05 19:52 14:20 09:29 05:06 12:06 01:33 01:18 01:18	3-10 3-7 3-5 5-9 5-6 2-9 0-1 0-2 4-7 0-1 0-0 0-0	0-3 0-3 0-1 4-5 0-1 1-3 0-0 0-0 0-0 0-0 0-0 0-0	10-10 0-0 0-1 2-2 1-1 2-4 0-0 0-0 4-4 0-0 0-0 0-2 0-0	4 0 0 1 1 0 0 2 4 1 0 0 0 0	5 2 4 3 4 0 1 1 1 3 1 0 1 0 1 0 3	9 2 4 4 5 0 1 3 7 2 0 1 0 1 0 1	3 2 1 2 1 2 0 0 2 0 0 1 2	6 0 2 1 2 2 0 0 2 0 0 1 0	16 6 16 11 7 0 0 12 0 0 0	2 0 3 0 0 2 0 0 1 0 0 0 0	0 1 0 2 1 1 0 0 1 0 0 0 1	0 0 1 0 1 0 0 0 0 0 0	3 0 0 0 0 0 0 0 0 0 0	2 1 0 0 0 0 0 1 1 0 0 0 0	22 18 5 19 10 9 -3 -1 4 -2 -2 -2 -2		FT% 3PT% FT% GMFG% 3PT%	7-1 12-1 6 2-1 13- 28-1 6 5-1 20-1	8 29 6 18 63 6 26	87.59 41.49 33.39 72.29 44.49 31.39 76.99 ands: 3,
14 3 5 13 0 1 11 23 24 10 30 33 43	Jalon Moore Dallan "Deebo Deivon Smith Miles Kelly Lance Terry Kyle Sturdivan Tristan Maxwe Jordan Meka Rodney Howan Cyril Martynov Coleman Boyc Brayden Danie Jermontae Hill n	F Coleman G G G G	38:11 23:11 19:25 30:05 19:52 14:20 09:29 05:06 12:06 01:33 01:18 01:18	3-10 3-7 3-5 5-9 5-6 2-9 0-1 0-2 4-7 0-1 0-0 0-0	0-3 0-3 0-1 4-5 0-1 1-3 0-0 0-0 0-0 0-0 0-0	10-10 0-0 0-1 2-2 1-1 2-4 0-0 0-0 4-4 0-0 0-0 0-2 0-0	4 0 0 1 1 0 0 2 4 1 0 0 0	5 2 4 3 4 0 1 1 1 3 1 0 1 0	9 2 4 4 5 0 1 3 7 2 0 1 0	3 2 1 2 1 2 0 0 2 0 0 1 2	6 0 2 1 2 2 0 0 2 0 0 1	16 6 16 11 7 0 0 12 0 0 0	2 0 3 0 0 2 0 0 1 0 0 0 0	0 1 0 2 1 1 0 0 1 0 0 1 0 0 1 0 0 1 0 0 0 0	0 0 1 0 1 0 0 0 0 0 0 0	3 0 0 0 0 0 0 0 0 0 0 0 0	2 1 0 0 0 0 0 1 1 1 0 0 0 0	22 18 5 19 10 9 -3 -1 4 -2 -2 -2 -2		FT% 3PT% FT% GMFG% 3PT%	7-1 12-1 6 2-1 13- 28-1 6 5-1 20-1	8 29 6 18 63 6 26	87.59 41.49 33.39 72.29 44.49 31.39 76.99
14 3 5 13 0 1 11 23 24 10 30 33 43	Jalon Moore Dallan "Deebo Deivon Smith Miles Kelly Lance Terry Kyle Sturdivan Tristan Maxwe Jordan Meka Rodney Howan Cyril Martynov Coleman Boyc Brayden Danie Jermontae Hill n	F" Coleman G G G G	38:11 23:11 19:25 30:05 19:52 14:20 09:29 05:06 12:06 01:33 01:18 01:18	3-10 3-7 3-5 5-9 5-6 2-9 0-1 0-2 4-7 0-1 0-0 0-0 0-0	0-3 0-3 0-1 4-5 0-1 1-3 0-0 0-0 0-0 0-0 0-0 0-0	10-10 0-0 0-1 2-2 1-1 2-4 0-0 0-0 4-4 0-0 0-0 0-2 0-0	4 0 0 1 1 0 0 2 4 1 0 0 0 0	5 2 4 3 4 0 1 1 1 3 1 0 1 0 1 0 3	9 2 4 4 5 0 1 3 7 2 0 1 0 1 0 1	3 2 1 2 1 2 0 0 2 0 0 1 2	6 0 2 1 2 2 0 0 2 0 0 1 0	16 6 16 11 7 0 0 12 0 0 0	2 0 3 0 0 2 0 0 1 0 0 0 0	0 1 0 2 1 1 0 0 1 0 0 1 0 0 1 0 0 1 0 0 0 0	0 0 1 0 1 0 0 0 0 0 0 0	3 0 0 0 0 0 0 0 0 0 0	2 1 0 0 0 0 0 1 1 1 0 0 0 0	22 18 5 19 10 9 -3 -1 4 -2 -2 -2 -2		FT% 3PT% FT% GMFG% 3PT%	7-1 12-1 6 2-1 13- 28-1 6 5-1 20-1	8 29 6 18 63 6 26	87.59 41.49 33.39 72.29 44.49 31.39 76.99
14 3 5 13 0 1 11 23 24 10 30 33 43 Tear	Jalon Moore Dallan "Deebo Deivon Smith Miles Kelly Lance Terry Kyle Sturdivan Tristan Maxwe Jordan Meka Rodney Howan Coleman Boyc Brayden Danie Jermontae Hill n	F" Coleman G G G G H H H H H H H H H H H H H H H	38:11 19:25 30:05 19:52 14:20 09:29 05:06 12:06 01:33 01:18 01:18	3-10 3-7 3-5 5-9 5-6 2-9 0-1 0-2 4-7 0-1 0-0 0-0 28-63	0-3 0-3 0-1 4-5 0-1 1-3 0-0 0-0 0-0 0-0 0-0 0-0 0-0	10-10 0-0 0-1 2-2 1-1 2-4 0-0 0-0 4-4 0-0 0-0 0-2 0-0	4 0 0 1 1 0 0 2 4 1 0 0 0 0 1 1 1 0 0 1 1 1 0 0 0 0 0 0	5 2 4 3 4 0 1 1 1 3 1 0 1 0 3 3 3 3 1	9 2 4 4 5 0 1 3 7 2 0 1 0 1 0 1	3 2 1 2 1 2 0 0 2 0 0 1 2	6 0 2 1 2 2 0 0 2 0 0 1 0	16 6 16 11 7 0 0 12 0 0 0	2 0 3 0 0 2 0 0 0 0 0 0 0 0 0 T	0 1 0 2 1 1 0 0 1 0 0 1 0 0 0 1 0 0 0 0	0 0 1 0 1 0 0 0 0 0 0 0	3 0 0 0 0 0 0 0 0 0 0 0 0 0 0 0	2 1 0 0 0 0 0 1 1 0 0 0 0 0	22 18 5 19 10 9 -3 -1 4 -2 -2 -2 -2 -2		FT% and FG% 3PT* FT% SGM FG% 3PT* FT% Deac	7-1 12-1 6 2-1 13- 28-1 6 5-1 20-1	8 29 6 18 63 6 26	87.59 41.49 33.39 72.29 44.49 31.39 76.99
14 3 5 13 0 1 11 23 24 10 30 33 43 Tear	Jalon Moore Dallan "Deebo Deivon Smith Miles Kelly Lance Terry Kyle Sturdivan Tristan Maxwe Jordan Meka Rodney Howar Coleman Boyc Brayden Danie Jermontae Hill n	F" Coleman G G G G	38:11 19:25 30:05 19:52 14:20 09:29 05:06 12:06 01:33 01:18 01:18	3-10 3-7 3-5 5-9 5-6 2-9 0-1 0-2 4-7 0-1 0-0 0-0 28-63	0-3 0-3 0-1 4-5 0-1 1-3 0-0 0-0 0-0 0-0 0-0 0-0 5-16	10-10 0-0 0-1 2-2 1-1 2-4 0-0 0-0 4-4 0-0 0-2 0-0	4 0 0 1 1 0 0 2 4 1 0 0 0 0 1 1 1 0 0 0 1 1 1 0 0 0 0 0	5 2 4 3 4 0 1 1 1 3 1 0 1 0 3 3 3 3 1	9 2 4 4 5 0 1 3 7 2 0 1 0 1 0 1 0 1 0 4 6	3 2 1 2 1 2 0 0 2 0 0 1 2	6 0 2 1 2 2 0 0 2 0 1 0 1 7	16 6 6 16 11 7 0 0 12 0 0 0 0 81	2 0 3 0 0 2 0 0 0 0 0 0 0 0 0 T	0 1 0 2 1 1 0 0 1 0 0 1 0 0 0 1 0 0 0 0	0 0 1 0 1 0 0 0 0 0 0 0	3 0 0 0 0 0 0 0 0 0 0 0 0 0 0 0 0 0 0 0	2 1 0 0 0 0 0 1 1 0 0 0 0 0 0 0 0 0 0 0	22 18 5 19 10 9 -3 -1 4 -2 -2 -2 -2 -2 -2	orin	FT% and FG% 3PT* FT% GMFG% 3PT* FT% Deac	7-1 12-1 6 2-1 13- 28-1 6 5-1 20-1	8 29 6 18 63 6 26	87.55 41.45 33.35 72.25 44.45 31.35 76.95
14 3 5 13 0 1 11 23 24 10 30 33 43 Tear Tota	Jalon Moore Dallan "Deebo Deivon Smith Miles Kelly Lance Terry Kyle Sturdivan Tristan Maxwe Jordan Meka Rodney Howar Coleman Boyc Brayden Danie Jermontae Hill n	F" Coleman G G G G G I I I I I I I I I I I I I I	38:11 23:11 19:25 30:05 19:52 14:20 09:29 05:06 12:06 01:33 01:18 01:18	3-10 3-7 3-5 5-9 5-6 2-9 0-1 0-2 4-7 0-1 0-0 0-0 28-63	0-3 0-3 0-1 4-5 0-1 1-3 0-0 0-0 0-0 0-0 0-0 5-16	10-10 0-0 0-1 2-2 1-1 2-4 0-0 0-0 4-4 0-0 0-2 0-0	4 0 0 1 1 0 0 2 4 1 0 0 0 0 1 1 1 0 0 0 1 1 1 0 0 0 0 0	5 2 4 3 4 0 1 1 1 3 1 0 1 0 3 3 3 3 1	9 2 4 4 5 0 1 3 7 2 0 1 0 3 46	3 2 1 2 1 2 0 0 2 0 0 1 2	6 0 2 1 2 2 0 0 2 0 1 0 1 7	16 6 6 11 7 0 0 12 0 0 0 0 81	2 0 3 0 0 2 0 0 0 0 0 0 0 0 0 T	0 1 0 2 1 1 0 0 1 0 0 1 0 0 0 1 0 0 0 0	0 0 1 0 0 0 0 0 0 0 0 0 0	3 0 0 0 0 0 0 0 0 0 0 0 0 0 0 0	2 1 0 0 0 0 0 1 1 0 0 0 0 0 0 0 0 0 0 0	22 18 5 19 10 9 -3 -1 4 -2 -2 -2 -2 -2 -2		FT% and FG% 3PT* FT% GMFG% 3PT* FT% Deac	7-1 12-1 6 2-1 13- 28-1 6 5-1 20-1	8 29 6 18 63 6 26	87.55 41.45 33.35 72.25 44.45 31.35 76.95
14 3 5 13 0 1 11 23 24 10 30 33 43 Tear Tota	Jalon Moore Dallan Toebob Dallan Toebob Dallan Toebob Dallan Toebob Dallan Toebob Dallan Toebob Jarah Meka Rodney Howan Cyril Martynov Coleman Boyc Brayden Danie Jermontae Hill Jermontae Hill Is Jest lead Scoring Run	F" Coleman G G G G H H H H H H H H H H H H H H H	38:11 23:11 19:25 30:05 30:05 14:20 09:29 05:06 12:06 01:33 01:18 01:18 Gaz 02:02 9 (1:19 10:10	3-10 3-7 3-5 5-9 5-6 2-9 0-1 0-2 4-7 0-1 0-0 0-0 28-63	0-3 0-3 0-1 4-5 0-1 1-3 0-0 0-0 0-0 0-0 0-0 0-0 0-0 0	10-10 0-0 0-1 2-2 1-1 2-4 0-0 0-0 4-4 0-0 0-2 0-0	4 0 0 1 1 0 0 2 4 1 0 0 0 0 1 1 5 7	5 2 4 3 4 0 1 1 1 3 1 0 1 0 3 3 3 3 1	9 2 4 4 5 0 1 3 7 2 0 1 0 3 46	3 2 1 2 1 2 0 0 2 0 0 1 2 1 7	6 0 2 1 2 2 0 0 2 0 0 1 0 17 17 1 4	16 6 6 11 7 0 0 12 0 0 0 0 81	2 0 3 0 0 2 0 0 0 0 0 0 0 0 0 T	0 1 0 2 1 1 0 0 1 0 0 1 0 0 0 1 0 0 0 0	0 0 1 0 0 0 0 0 0 0 0 0 0	3 0 0 0 0 0 0 0 0 0 0 0 0 0 0 0 0 0 0 0	2 1 0 0 0 0 0 1 1 0 0 0 0 0 0 0 0 0 0 0	22 18 5 19 10 9 -3 -1 4 -2 -2 -2 -2 -2 -2	orin	FT% and FG% 3PT* FT% GMFG% 3PT* FT% Deac	7-1 12-1 6 2-1 13- 28-1 6 5-1 20-1	8 29 6 18 63 6 26	87.55 41.45 33.35 72.25 44.45 31.35 76.95
14 3 5 13 0 1 11 23 24 10 30 33 43 Tear Tota	Jalon Moore Dallan "Deebo Dallan "Deebo Dallan "Deebo Deivon Smith Mies Kelly Lance Terry Kyle Sturdivan Tristan Maxwe Jordan Meka Rodney Howa Coleman Boyc Cryil Martynov Coleman Boyc Brayden Danie Jermontae Hill n Is Jest lead	F" Coleman G G G G G I I I I I I I I I I I I I I	38:11 23:11 19:25 30:05 19:52 14:20 09:29 05:06 12:06 01:33 01:18 01:18	3-10 3-7 3-5 5-9 5-6 2-9 0-1 0-2 4-7 0-1 0-0 0-0 28-63	0-3 0-3 0-1 4-5 0-1 1-3 0-0 0-0 0-0 0-0 0-0 5-16	10-10 0-0 0-1 2-2 1-1 2-4 0-0 0-0 4-4 0-0 0-2 0-0 20-26	4 0 0 1 1 0 0 2 4 1 0 0 0 0 1 5 1 1 0 0 0 0 0 0 0 0 0 0 0	5 2 4 3 4 0 1 1 1 3 1 0 1 0 3 3 3 3 1	9 2 4 4 5 0 1 3 7 2 0 1 0 3 46	3 2 1 2 1 2 0 0 2 0 0 1 2 1 7 2 4	6 0 2 1 2 2 0 0 0 1 1 7 1 4 2 2	16 6 6 11 7 0 0 12 0 0 0 0 81	2 0 3 0 0 0 0 0 0 0 0 0 T	0 1 0 2 1 1 0 0 1 0 0 1 0 0 0 1 0 0 0 0	0 0 1 0 0 0 0 0 0 0 0 0 call	3 0 0 0 0 0 0 0 0 0 0 0 0 0 0 0 0 0 0 0	2 1 0 0 0 0 0 1 1 1 0 0 0 0 0 0 0 0 0 0	22 18 5 19 10 9 -3 -1 4 -2 -2 -2 -2 -2 -2 -7	orin TO	FT% and FG% 3PT* FT% GMFG% 3PT* FT% Deac	7-1 12-1 6 2-1 13- 28-1 6 5-1 20-1	8 29 6 18 63 6 26	87.55 41.45 33.35 72.25 44.45 31.35 76.95

Official Basketball Box Score - Final Northeastern at Georgia Tech 12/02/22 McCarrish Pavilion, Atlanta 2022-23 Man's Basketball

Officials: Jeff Clark, Brent Hampton, Jeremy Mo

# **2022-23 BOX SCORES**

Georgia at Georgia Tech 12/06/22 McCarrish Pavilion, Atlanta 2022-23 Men's Basketball FG 3P FT Rebounds Fouls TP AS TO ST Blocks BA OR DR TOT PF FD TP NO. Name 16-29 3-6 4-5 1st Fo% 16-29 55.2% 3PT% 3-6 50.0% FT% 4-5 80% 2nd Fo% 15-29 51.7% 3PT% 5-11 45.5% GMFO% 31-58 53.4% 3PT% 6-13 46.2% FT% 9-16 56.3% Dead Ball Rebounds: 7,0 12 Matthew-Alexander Moncrieffe 5-6 1-4 2 2 0-0 - 26:51 1 5 6 0 0 2 2 111 1 1 0 0 0 0 1 1 7 0 1 0 1 0 1 0 2 15 1 0 0 0 0 1 3 1 16 7 5 1 0 1 0 2 15 1 0 0 0 0 1 2 3 2 1 2 1 2 0 0 2 0 1 7 4 0 1 1 1 0 3 1 9 0 1 0 0 0 2 0 8 0 0 0 1 0 23 Braelen Bridges 23 Braelen Bridges
0 Terry Roberts
3 Kario Oquendo
11 Justin Hill
13 Mardrez McBride
15 Jailyn Ingram
1 Jabri Abdur-Rahim
5 Frank Anselem 3 0 3 0 0 0 0 3 1-58 6-13 9-16 9 22 31 16 11 77 15 11 2 3 5 -2

											16	CHILI	ICai	roui	S: 140	DINE			
gia Tech - 79	R	ecord:	6-3																
		FG	3P	FT	Re	bou	nds	Fo	uls	ΤD	40	то	ет	Blo	cks	.,	Shootii	ng By P	eriod
. Name	Min	M-A	M-A	M-A	OR	DR	TOT	PF	FD	11	AS	10	31	BS	BA	<del>-</del> /-	1st FG%	15-37	40.5%
Ja'von Franklin F	27:11	4-6	0-0	5-6	4	5	9	2	5	13	1	1	2	2	0	-1	3PT%	2-13	15.4%
Jalon Moore F	32:30	5-11	0-1	2-4	1	1	2	1	4	12	0	1	1	1	0	4	FT%	2-3	66.7%
Dallan "Deebo" Coleman	35:06	3.8	1-4	0-2	1	1	2	2	1	7	2	1	2	0	n	2	2 <sup>nd</sup> FG%	15-26	57.7%
	,				٠.		_	0		′	_		-	Ü	٠	_	3PT%	3-6	50.0%
Deivon Smith G	28:26	4-10	1-3	1-1	2	3	5	1	3	10	6	3	1	1	1	5	FT%	12-16	75%
Miles Kelly G	37:34	5-13	3-7	4-4	1	4	5	2	2	17	2	0	1	0	1	5	GM FG%	30-63	47.6%
Lance Terry	20:25	3-6	0-2	2-2	0	0	0	0	1	8	1	0	0	1	0	0	3PT%	5-19	26.3%
Kyle Sturdivant	07:14	2-5	0-2	0-0	0	1	1	0	0	4	1	0	0	0	1	-5	FT%	14-19	73.7%
Rodney Howard	11:35	4-4	0-0	0-0	0	1	1	2	0	8	0	0	0	0	0	0	Dead E	Ball Rebo	unds: 5,
m					2	2	4			0		1							
als		30-63	5-19	14-19	11	18	29	11	16	79	14	7	7	5	3	2			
											Te	chn	ical	Foul	s: N	ONE			
	Jalon Moore F Dallan "Deebo" Coleman Deivon Smith Miles Kelly G	Name   Min   Ja'von Franklin   F   27:11   Jalon Moore   F   32:30   Dallan "Deebo" Coleman   G   50:60   Deivon Smith   G   28:26   Mies Kelly   G   37:34   Lance Terry   20:25   Kyle Sturdivant   07:14   Rodiney Howard   11:35 m	Name	Name   Min   M-A   M-A     Ja'von Franklin   F   Z7:11   4-6   0.0     Jalon Moore   F   32:30   5:11   0:1     Dallan 'Deebo' Coleman   35:06   3-8   1:4     Deivon Smith   G   28:26   4:10   1:3     Mies Kelly   G   37:34   5:13   3-7     Lance Terry   20:25   3-6   0:2     Kyle Sturdivant   07:14   2:5   0:2     Rodney Howard   11:35   4-4   0:0     Term   Te	Name	Name   Min   Ma   M-A   M-A	Name   Min	Name   Min   Ma   M-A   M-A	Name	Name   Min   Min   Max   Max	Name	Name	gla Tech - 79   Re-corte - 3   Fig.   Re   Res   Res	Name	Name	Name   Min   Mi	Name   Min   FG   P   FT   Rebounds   Fouls   Foul   Fr   Fr   Fr   Fr   Fr   Fr   Fr   F	Name	Name   Min   Min

	UGA	GaTech	
Biggest lead	5 (1 st 0:37)	8 (1 st 9:30)	
Best Scoring Run	7 (1 st 8:24)	9 (2 <sup>nd</sup> 18:07)	
Lead Changes		18	
Times Tied		11	
Time with Lead	14:17	17:07	

nts from	UGA	GaTech	Period by	Peri	od Sc	orin
novers	5	8		1st	2nd	TOT
nt	48	44				
cond Chance	13	13	UGA	39	38	77
t Breaks	9	12	GaTech	24	4E	79
nch	26	20	Garecn	34	45	79

Official Basketball Box Score - Final	Game Time: 2:00 PM
Alabama St. at Georgia Tech 12/17/22 McCarrish Pavilion, Atlanta 2022-23 Men's Baskethall	Game Duration: 1:55 Attendance: 3,798
ZUZZ*ZJ Wel 16 Dashetuali	Officials: Jamie Luckie, Jeff Pon, J.W. Lucas

Alab	ıma St 60		R	ecord:	1-9																
				FG	3P	FT	Re	bou	ınds	Fo	uls		40	τ0	от.	Blo	cks	+/-	Shootin	ng By P	eriod
NO.	Name		Min	M-A	M-A	M-A	OR	DR	TOT	PF	FD	IP	AS	10	51	BS	BA	+/-	1st FG%	8-33	24.2
4	Duane Posey	F	14:53	1-9	0-0	2-2	1	1	2	4	1	4	0	0	0	1	3	-25	3PT%	1-9	11.1
30	Eric Coleman	F	23:13	2-6	0-3	2-4	0	1	1	4	3	6	1	2	0	0	0	-26	FT%	3-6	50
1	Amarr Knox	G	23:43	2-6	1-3	0-0	0	2	2	0	0	5	3	1	0	1	1	-19	2 <sup>nd</sup> FG%	15-33	45.5
20	Antonio "TJ" Madlock	G	35:03	4-12	0-4	0-0	2	9	11	2	4	8	4	1	2	0	0	-32	3PT%	3-11	27.3
24	Isaiah Range	G	34:28	4-11	1-6	0-1	2	3	5	0	2	9	1	3	0	0	2	-38	FT%	7-9	77.8
0	Alex Anderson		30:48	4-10	0-0	4-5	0	5	5	4	4	12	1	0	1	0	1	-19	GMFG%	23-66	34.8
22	Darrell Reed		15:38	3-5	0-0	2-3	0	3	3	0	2	8	0	0	0	0	1	-2	3PT%	4-20	20.0
14	Roland McCoy		20:24	3-6	2-4	0-0	0	2	2	0	0	8	0	0	0	0	0	-13	FT%	10-15	66.7
3	Christian McCray		01:50	0-1	0-0	0-0	0	0	0	0	0	0	0	0	0	0	0	-6	Dead B	all Rebo	unds: 2
Tea	n		•	•	•		2	1	3			0		0							
Tota	als			23-66	4-20	10-15	7	27	34	14	16	60	10	7	3	2	8	-36			

i														•	-		-				
Technical Fouls: Anderson 2 <sup>nd</sup> 4:18												4:18									
Geor	gia Tech - 96		Re	cord:																	
				FG	3P	FT	Re	bοι	ınds	Fo	uls	тр	Δς.	то	ст	Blo	cks	+/-		ng By P	
NO.	Name	- 1	Min	M-A	M-A	M-A	OR	DR	TOT	PF	FD	•••	~		٠.	BS	BA	.,-	1st FG%	21-36	58.3%
14	Jalon Moore	F 2	25:24	5-8	0-0	5-6	4	3	7	0	6	15	2	0	2	3	0	39	3PT%		46.7%
24	Rodney Howard	C 1	18:18	5-6	0-0	1-2	1	10	11	4	3	11	3	0	0	1	0	37	FT%	6-8	75%
1	Kyle Sturdivant	G 2	24:03	5-10	3-4	0-0	0	8	8	2	0	13	7	1	0	1	1	35	2 <sup>nd</sup> FG%	16-32	50.0%
11	Tristan Maxwell	G 2	23:40	6-11	5-8	1-2	0	0	0	1	2	18	4	1	0	1	0	33	3PT%		66.7%
13	Miles Kelly	G 2	24:42	4-9	2-6	0-0	0	2	2	1	0	10	3	0	1	0	0	9	FT%	3-5	60%
0	Lance Terry	2	21:07	5-6	2-3	1-1	0	3	3	1	1	13	1	1	0	0	0	35	GMFG%	37-68	54.4%
3	Dallan "Deebo" Coleman	1	15:18	2-5	0-1	1-2	0	4	4	0	1	5	2	0	2	0	0	8	3PT%	13-24 9-13	54.2%
5	Deivon Smith	1	14:09	1-5	0-0	0-0	0	2	2	1	0	2	3	0	0	0	0	6	FT%		69.2%
23	Jordan Meka	1	16:35	2-3	0-0	0-0	1	3	4	5	0	4	0	0	0	2	0	3	Dead E	Ball Rebo	unds: 1,
10	Cyril Martynov	0	7:41	1-3	0-0	0-0	0	2	2	1	0	2	0	2	0	0	1	-6			
12	Freds Pauls Bagatskis	0	05:03	0-1	0-1	0-0	0	0	0	1	0	0	0	0	0	0	0	-8			
30	Coleman Boyd	0	1:48	1-1	1-1	0-0	0	0	0	0	0	3	0	0	0	0	0	-5			
33	Brayden Daniels	0	1:48	0-0	0-0	0-0	0	0	0	0	0	0	0	0	0	0	0	-5			
43	Jermontae Hill	0	00:24	0-0	0-0	0-0	0	0	0	0	0	0	0	0	0	0	0	-1			
Tea	m						1	1	2			0		0							
Tota	als			37-68	13-24	9-13	7	38	45	17	13	96	25	5	5	8	2	36			
						•				_	_				_		e nd				

	ASU	GaTech				
Biggest lead	0 (1 st 20:00)	42 (2 <sup>nd</sup> 10:08)				
Best Scoring Run	5 (2 <sup>nd</sup> 17:06)	17 (1 st 3:06)				
Lead Changes		0				
Times Tied		0				
Time with Lead	00:00	39:43				

Points from	ASU	GaTech	Period
Turnovers	9	10	
Paint	30	38	
Second Chance	6	11	ASI
Fast Breaks	16	21	GaTe
Bench	28	29	Gare

Period by			
	1st	2nd	TOT
ASU	20	40	60
GaTech	55	41	96

Technical Fouls: Smith 2 nd 4:18

NC	744					Ge	org	ia T	ech 2 Smith 2-23 M	at N	orth er, Ch	Ca	rolin	ia			Off	icials: I	Roger Ayers, Bo	Game Tin Game Du Attenda ert Smith, Ki	ration: nce: 19
ieorg	gia Tech - 59		Rei	ord: 6-	4 (0-1) 3P	FT	Dal	bou	ndo	For	ıla İ	- 1			_	Blo	aka.		Chasti	ng By Pe	
NO.	Name		Min	M-A	M-A	M-A		DR		PF		TP	AS	то	ST	BS	BA	+/-	1st FG%	10-30	33.3
4	Ja'von Franklin	F	06:26	0-1	0-0	0-0	0	0	0	1	0	0	1	0	0	0	0	-10	3PT%	5-16	31.3
14	Jalon Moore	F	28:05	6-10	1-2	2-2	0	5	5	4	2	15	1	2	2	1	0	-5	FT%	1-2	50
3	Dallan "Deebo" Coleman	G	29:24	4-7	3-5	2-2	0	1	1	1	2	13	0	1	0	1	0	-14	ond FG%	12-24	50.0
5	Deivon Smith	G	22:52	0-5	0-2	0-0	0	4	4	0	0	0	3	0	1	1	1	-8	3PT%	4-10	40.0
13	Miles Kelly	G	32:58	6-12	3-8	0-0	0	4	4	2	0	15	0	2	3	0	0	-19	FT%	5-6	83.
0	Lance Terry		24:32	3-8	2-6	1-2	0	2	2	2	3	9	1	0	0	1	0	-12	GM FG%	22-54	40.
23	Jordan Meka		08:09	0-0	0-0	0-0	0	1	1	4	0	0	0	0	1	1	0	6	3PT%	9-26	34.6
1	Kyle Sturdivant		15:51	0-6	0-3	1-2	0	2	2	0	2	1	3	1	0	0	0	-7	FT%	6-8	75.0
24	Rodney Howard		25:25	3-3	0-0	0-0	1	1	2	4	0	6	1	4	0	0	0	-12	Dead	Ball Rebo	unds:
11	Tristan Maxwell		06:18	0-2	0-0	0-0	0	1	1	2	2	0	0	0	1	0	0	1			
Tear	n						0	0	0			0		1							
Γota	ls			22-54	9-26	6-8	1	21	22	20	11	59	10	11	8	5	1	-16			
	Is Carolina - 75		Rec	22-54 cord: 6-		6-8	1	21	22	20	11	59				-		-16 ONE			
			Rec			6-8 FT			22 unds		11 ouls		Te	echn	ical	Foul		ONE	Shooti	ing By Pe	eriod
orth	Carolina - 75		Min	FG M-A	1 (1-1)		R	lebo	unds	S F	ouls	TP	Te		ical	Foul	s::N		Shooti	ing By Pe	eriod 45.
orth	Carolina - 75	F	Min 33:44	ord: 6-	3P M-A 0-1	FT	В	lebo	unds	S F	ouls		Te	echn	ical	Foul	s::N	+/-			
orth	Carolina - 75  Name  Armando Bacot Pete Nance	F	Min 33:44 30:33	FG M-A 8-16 3-4	3P M-A 0-1 1-2	FT M-A 5-9 4-4	R	R DE	unds 13	F PF	ouls 7 3	TP 21 11	AS	TO	ST 0 0	Blo BS 1	s::N	+/- 17 22	1 <sup>st</sup> FG%	14-31	45.
NO.	Carolina - 75  Name  Armando Bacot Pete Nance Leaky Black	F	Min 33:44 30:33 35:00	FG M-A 8-16 3-4 0-4	3P M-A 0-1 1-2 0-1	FT M-A 5-9 4-4 1-2	FI OI	R DE 6	13 6	F PF 1 1 2 2	7 3 2	TP 21 11	1 2 1	TO 0	ST 0 0 3	Blo BS 1 0 0	bcks BA 0 0	+/-	1 <sup>st</sup> FG% 3PT%	14-31 2-6	45. 33.
NO. 5 32	Carolina - 75  Name  Armando Bacot  Pete Nance  Leaky Black  Caleb Love	F G G	Min 33:44 30:33 35:00 31:16	FG M-A 8-16 3-4 0-4 4-12	3P M-A 0-1 1-2 0-1 1-6	FT M-A 5-9 4-4 1-2 1-1	7 0 1	R DE 7 6 6 4 4 3 3 3 3 3 3 3 3 3 3 3 3 3 3 3 3	13 6 5	F PF 1 1 2 2 0	7 3 2	TP 21 11 1	AS 1 2 1 5	TO 0 1 1 4	ST 0 0 3	Blo BS 1 0 0	ocks BA 0 0 1	+/- 17 22 15	1 <sup>st</sup> FG% 3PT% FT%	14-31 2-6 9-11	45. 33. 81. 50.
5 32 1 2 4	Carolina - 75  Name  Armando Bacot  Pete Nance  Leaky Black  Caleb Love  RJ Davis	F	Min 33:44 30:33 35:00 31:16 34:39	FG M-A 8-16 3-4 0-4 4-12 8-13	3P M-A 0-1 1-2 0-1 1-6 1-2	FT M-A 5-9 4-4 1-2 1-1 5-6	7 0 1 0 2	R Di 7 6 9 6 4 4	13 6 5 3	5 Fr FF 1 1 2 2 0	7 3 2 2 5	TP 21 11 1 10 22	1 2 1 5 3	TO 0 1 1 4 4	ST 0 0 3 0 1	Blo BS 1 0 0 0	0 0 1 2 2	+/- 17 22 15 1 20	1 <sup>st</sup> FG% 3PT% FT% 2 <sup>nd</sup> FG%	14-31 2-6 9-11 13-26	45. 33. 81. 50. 14.
5 32 1 2 4	Carolina - 75  Name  Armando Bacot  Pete Nance  Leaky Black  Caleb Love  R.J Davis  Seth Trimble	F G G	Min 33:44 30:33 35:00 31:16 34:39 14:51	8-16 3-4 0-4 4-12 8-13 1-5	3P M-A 0-1 1-2 0-1 1-6 1-2 0-1	FT M-A 5-9 4-4 1-2 1-1 5-6 2-2	7 0 1 0 2	R DR 7 6 6 4 4 9 3 8 9 2 8 9 2	13 6 5 3 10 2	F PF 2 2 0 0 3 1	7 3 2 2 5	TP 21 11 1 10 22 4	1 2 1 5 3 3	TO 0 1 1 4 4 0 0	ST 0 0 3 0 1 1	Blc BS 1 0 0 0 0 0 0 0	0 0 1 2 0	+/- 17 22 15 1 20 15	1 <sup>st</sup> FG% 3PT% FT% 2 <sup>nd</sup> FG% 3PT%	14-31 2-6 9-11 13-26 1-7	45. 33. 81. 50. 14. 69.
NO. 5 32 1 2 4 0	Carolina - 75  Name  Armando Bacot Pete Nance Leaky Black Caleb Love RJ Davis Seth Trimble Putf Johnson	F G G	Min 33:44 30:33 35:00 31:16 34:39 14:51 12:17	8-16 3-4 0-4 4-12 8-13 1-5	4 (1-1) 3P M-A 0-1 1-2 0-1 1-6 1-2 0-1 0-0	FT M-A 5-9 4-4 1-2 1-1 5-6 2-2 0-0	7 0 1 0 2 0	R DR DR DR 4	13 6 5 3 10 2 2	5 Fr T PF 1 1 2 2 0 1 3 1 2	7 3 2 2 5 1	TP 21 11 1 10 22 4 2	AS 1 2 1 5 3 3 0	TO 0 1 1 4 4 0 1	ST 0 0 3 0 1 1 0	Blo BS 1 0 0 0 0 0 0 0 0 0	0 0 1 2 0 0	+/- 17 22 15 1 20 15 -3	1st FG% 3PT% FT% 2nd FG% 3PT% FT% GM FG% 3PT%	14-31 2-6 9-11 13-26 1-7 9-13 27-57 3-13	45. 33. 81. 50. 14. 69. 47.
5 32 1 2 4 0 14 24	Carolina - 75  Name  Armando Bacot Pete Nance Leaky Black Caleb Love RJ Davis Seth Trimble Puff Johnson Tyler Nickel	F G G	Min 33:44 30:33 35:00 31:16 34:39 14:51 12:17 05:18	FG M-A 8-16 3-4 0-4 4-12 8-13 1-5 1-1	M-A 0-1 1-2 0-1 1-6 1-2 0-1 0-0 0-0	FT M-A 5-9 4-4 1-2 1-1 5-6 2-2 0-0 0-0	77 00 11 00 22 00 11	R DR	13 6 5 3 10 2 2	5 Fr T PF 1 1 2 2 0 1 3 1 2 0	7 3 2 2 5 1 0 0	TP 21 11 1 10 22 4 2	1 2 1 5 3 3 0 0	TO 0 1 1 4 4 0 1 0 0	ST 0 0 3 0 1 1 0 0	Blc BS 1 0 0 0 0 0 0 0 0 0 0	0 0 1 2 0 0	+/- 17 22 15 1 20 15 -3 -3	1st FG% 3PT% FT% 2 <sup>nd</sup> FG% 3PT% FT% GM FG%	14-31 2-6 9-11 13-26 1-7 9-13 27-57	45. 33. 81. 50. 14. 69.
5 32 1 2 4 0 14 24 13	Carolina - 75  Name Armando Bacot Pete Nance Leaky Black Caleb Love RJ Davis Seth Trimble Puff Johnson Tyler Nickel Jalien Washington	F G G	Min 33:44 30:33 35:00 31:16 34:39 14:51 12:17	8-16 3-4 0-4 4-12 8-13 1-5	4 (1-1) 3P M-A 0-1 1-2 0-1 1-6 1-2 0-1 0-0	FT M-A 5-9 4-4 1-2 1-1 5-6 2-2 0-0	7 0 1 0 2 0	R DR	13 6 5 3 10 2 2 0	5 Fr T PF 1 1 2 2 0 1 3 1 2	7 3 2 2 5 1 0 0	TP 21 11 1 10 22 4 2 2 2	AS 1 2 1 5 3 3 0	TO 0 1 1 4 4 0 0 1 0 0 0	ST 0 0 3 0 1 1 0	Blo BS 1 0 0 0 0 0 0 0 0 0	0 0 1 2 0 0	+/- 17 22 15 1 20 15 -3	1st FG% 3PT% FT% 2nd FG% 3PT% FT% GM FG% 3PT% FT%	14-31 2-6 9-11 13-26 1-7 9-13 27-57 3-13	45. 33. 81. 50. 14. 69. 47. 23. 75.
NO. 5 32 1 2 4 0 14 24	Carolina - 75  Name Armando Bacot Pete Nance Leaky Black Caleb Love RJ Davis Seth Trimble Puff Johnson Tyler Nickel Jalien Washington	F G G	Min 33:44 30:33 35:00 31:16 34:39 14:51 12:17 05:18	FG M-A 8-16 3-4 0-4 4-12 8-13 1-5 1-1	4 (1-1) 3P M-A 0-1 1-2 0-1 1-6 1-2 0-1 0-0 0-0	FT M-A 5-9 4-4 1-2 1-1 5-6 2-2 0-0 0-0	F or 77 00 11 00 00 11 00 00 11	R DR	13 13 6 5 10 2 2 0 0	8 Fr PFF 0 0 0 0 0 0 0	7 3 2 2 5 1 0 0	TP 21 11 1 10 22 4 2	1 2 1 5 3 3 0 0	TO 0 1 1 4 4 0 1 0 0	ST 0 0 3 0 1 1 0 0	Blc BS 1 0 0 0 0 0 0 0 0 0 0	0 0 1 2 0 0	+/- 17 22 15 1 20 15 -3 -3	1st FG% 3PT% FT% 2nd FG% 3PT% FT% GM FG% 3PT% FT%	14-31 2-6 9-11 13-26 1-7 9-13 27-57 3-13 18-24	45. 33. 81. 50. 14. 69. 47. 23. 75.

Official Baskethall Box Score - Final Clemson at Georgia Tech 122/128 Moznish Ravilon. Allanta	Game Time: 7:30 Game Duration: Attendance: 4

**GT** 26 33

UNC 39 36

| Turnovers | 13 | 13 | Paint | 22 | 36 | Second Chance | 0 | 7 | Fast Breaks | 3 | 17 | Bench | 16 | 10 |

	<u>کال</u> -						12/2		2-23 M				a ILCI		Off	icials:	Ron C	3
Clem	ison - 79		Re	cord: 1	10-3 (2	-0)												
				FG	3P	FT	Re	bor	ınds	Fo	uls	Ē	40	то	ет	Blo	cks	Ī
NO.	Name		Min	M-A	M-A	M-A	OR	DR	TOT	PF	FD	115	AS	10	31	BS	BA	ĺ
4	lan Schieffelin	F	15:02	2-3	0-0	0-0	0	2	2	2	0	4	1	0	0	0	1	ī
5	Hunter Tyson	F	39:02	6-12	2-6	0-0	2	11	13	1	2	14	2	0	0	0	2	ı
24	PJ Hall	F	27:34	12-18	0-0	1-1	5	5	10	4	3	25	3	2	0	1	1	ı
1	Chase Hunter (	3	35:39	4-13	0-3	6-7	1	2	3	2	6	14	4	4	1	1	1	ı
11	Brevin Galloway (	3	34:58	4-8	3-6	3-3	0	4	4	2	3	14	5	2	1	0	0	ı
10	Ben Middlebrooks		06:57	1-1	0-0	0-0	0	1	1	3	0	2	0	1	0	0	0	ı
2	Dillon Hunter		23:19	0-3	0-2	2-2	0	2	2	3	2	2	4	0	1	0	0	ı

GT UNC

Best Scoring Run 6(2<sup>nd</sup> 1:44) 11(1<sup>st</sup> 0:29)

Time with Lead 00:32

1 (1<sup>st</sup> 18:21) 20 (2<sup>nd</sup> 2:22)

37:00

Biggest lead

Lead Changes Times Tied

													TO				+/-
NO.	Name	Min	M-A	M-A	M-A	OR	DR	TOT	PF	FD	115	AS	10	31	BS	BA	-/-
4	lan Schieffelin F	15:02	2-3	0-0	0-0	0	2	2	2	0	4	1	0	0	0	1	0
5	Hunter Tyson F	39:02	6-12	2-6	0-0	2	11	13	1	2	14	2	0	0	0	2	12
24	PJ Hall F	27:34	12-18	0-0	1-1	5	5	10	4	3	25	3	2	0	1	1	8
1	Chase Hunter G	35:39	4-13	0-3	6-7	1	2	3	2	6	14	4	4	1	1	1	4
11	Brevin Galloway G	34:58	4-8	3-6	3-3	0	4	4	2	3	14	5	2	1	0	0	9
10	Ben Middlebrooks	06:57	1-1	0-0	0-0	0	1	1	3	0	2	0	1	0	0	0	5
2	Dillon Hunter	23:19	0-3	0-2	2-2	0	2	2	3	2	2	4	0	1	0	0	10
22	RJ Godfrey	10:37	2-3	0-0	0-0	0	2	2	3	0	4	0	1	0	1	0	11
0	Josh Beadle	06:52	0-1	0-1	0-0	0	1	1	2	1	0	1	0	0	0	0	6
Tea	m					0	2	2			0		1				
Tota	als		31-62	5-18	12-13	8	32	40	22	17	79	20	11	3	3	5	13
												Tο	chni	ool I	Eaul	c: N/	ONE

	gia Tech - 66		ecord: 7			-			-						ъ.	-	_
			FG	3P	FT	Re	bou	ınds	ŀο	uls	TP	24	то	٩т	Blo	CKS	+/-
NO.	Name	Min	M-A	M-A	M-A	OR	DR	TOT	PF	FD	٠	~		٠.	BS	BA	.,
14	Jalon Moore F	32:06	5-10	0-2	2-5	5	4	9	3	3	12	4	3	1	2	0	-3
24	Rodney Howard C	25:33	2-3	0-0	1-2	0	6	6	2	2	5	0	1	0	0	0	-2
1	Kyle Sturdivant G	21:32	6-10	1-4	1-2	0	1	1	3	3	14	0	2	0	0	0	1
11	Tristan Maxwell G	12:29	0-2	0-2	0-0	0	0	0	0	0	0	1	0	1	0	0	-6
13	Miles Kelly G	31:39	5-12	3-7	4-4	0	5	5	2	5	17	1	1	0	1	0	-3
0	Lance Terry	18:25	1-4	0-2	0-0	0	0	0	2	2	2	2	0	0	0	1	-14
3	Dallan "Deebo" Coleman	26:44	2-6	1-5	0-2	0	3	3	3	2	5	0	2	0	0	0	-16
4	Ja'von Franklin	14:25	3-6	0-1	1-1	0	0	0	2	3	7	0	1	1	2	0	-11
5	Deivon Smith	17:07	1-5	0-0	2-2	0	4	4	0	2	4	2	0	1	0	2	-11
Tear	n					0	0	0			0		1				
Γota	ıls		25-58	5-23	11-18	5	23	28	17	22	66	10	11	4	5	3	-13

						i eci il ilcai i	Ouis	. IVOIV	
	Clem	GaTech	Points from	Clem	GaTech	Period by	Davi	-4 C	
Biggest lead	23 (2 nd 5:49)	4 (1 <sup>st</sup> 18:14)	Turnovers	9	18	Period by		2nd	_
Best Scoring Run	10 (1 st7:38)	7 (2 nd 4:28)	Paint	48	34	Clem			
Lead Changes	4		Second Chance	11	9	Clem	40	39	79
Times Tied	1		Fast Breaks	5	10	GaTech	26	40	66
Time with Lead	33:20	06:01	Bench	8	18	Garecii	20	40	00

Shootin	ng By P	eriod
1st FG%	9-26	34.6%
3PT%	2-11	18.2%
FT%	6-10	60%
2 <sup>nd</sup> FG%	16-32	50.0%
3PT%	3-12	25.0%
FT%	5-8	62.5%
GM FG%	25-58	43.1%
3PT%	5-23	21.7%
FT%	11-18	61.1%

Shooting By Period
st FG% 17-31 54.8%
3PT% 29 22.2%
FT% 44 100%
nd FG% 14-31 45.2%
3PT% 8-9 88.9%
SMFG% 31-62 50.0%
3PT% 5-18 27.8%
FT% 12-13 92.3%
Dead Pall Rebounds: 0.0

	Clem	GaTech	Period by	Peri	od Sc	oring
	9	18		1st	2nd	TOT
	48	34	٥.			
ance	11	9	Clem	40	39	79
3	5	10	O-TI	2	•	9



13 Ryan Dunn 10 Taine Murray 12 Chase Coleman 24 Tristan How

# **2022-23 BOX SCORES**

Virginia at Georgia Tech 12/31/22 McCarrish Pavilion, Atlanta 2022-23 Men's Basketball Virginia - 74 FT Rebounds Fouls TP AS TO ST Blocks BS BA Shooting By Period
1st FG% 13-25 52.0%
3PT% 8-15 53.3%
FT% 2-4 50%
2nd FG% 14-32 43.8%
3PT% 8-12 66.7%
GM FG% 27-57 47.4%
3PT% 10-22 45.5%
FT% 10-16 62.5%
Dear Rail Rebrunds: 2.0 NO. Name | Min | M | F | 2201 | 7- | F | 16:53 | 3- | 6- | G | 30:34 | 6-1 | G | 26:45 | 3-1 | 24:28 | 3-5 | 21:04 | 1-3 | 05:46 | 0-1 | 11:44 | 1-1 | 04:09 | 0-1 | 02:34 | 0-0 | 02:34 | 0-3 | OR DR TOT FR F0 IN TOT FT F0 IN TOT FT F0 IN TOT FT F0 IN TOT F0 IN T Name
 Jayden Gardner
 Kadin Shedrick
 Kihei Clark
 Reece Beekman
 Armaan Franklin
 Isaac McKneely
 Reeven Marker Plee 0-0 0-0 2-3 2-3 3-9 3-5 0-1 0-0 0-0 0-1 0-0 0-0 5-5 1-3 0-0 2-2 0-0 1-2 0-0 0-0 1-2 0-2 5 Ben Vander Plas 22 Francisco Caffan

Record: 746 (0-3)

Min	FG	3P	FT	Rebounds	Fouls				
Min	MA	MA	MA	0R	0R	101	9F	10	
F	21-49	0-2	0-0	2-2	0	1	1	0	
G	27:54	4-6	0-0	0-0	1	4	5	1	
G	29:40	1-4	0-2	0-0	0-2	2	2	1	
an	33:54	2-6	1-3	1-2	0	4	4	3	2
22:20	5-9	0-0	0-1	4	5	4	9	2	5
08:26	0-0	0-0	0-0	0-1	1	3	0		
28:19	6-13	5-9	3-3	0	1	1	2	3	
28:19	6-13	5-9	3-3	0	1	1	2	3	
38:40	38:40	38:40	38:40	38:40	38:40	38:40	38:40	38:40	38:40
1st FG% 9-20 45.0
3PT% 3-7 422
FT% 4-5 8
3PT% 4-9 44
3PT% 7-8 8-62
GM FG% 20-45 44
3PT% 7-16 43
FT% 9-13 66
Dead Ball Rebounds Georgia Tech - 56 TP AS TO ST Blocks 45.0% 42.9% 80% 44.0% 44.4% 62.5% 44.4% 43.8% 69.2% 14 Jalon Moore 24 Rodney Howard Lance Terry
 Kyle Sturdivant
 Dallan "Deebo" C 4 Ja'von Franklin

	UVA	GaTech
Biggest lead	27 (2 <sup>nd</sup> 14:41)	0 (1 st 20:00)
Best Scoring Run	25 (2 <sup>nd</sup> 14:41)	6 (1 st 7:07)
Lead Changes	0	
Times Tied	1	
Time with Lead	39:17	00:00

Points from	UVA	GaTech
Turnovers	30	17
Paint	28	24
Second Chance	10	4
Fast Breaks	14	15
Bench	15	31

20-45 7-16 9-13 8 22 30 16 14 56 11 23 6 1 3 -18

 Cililicai i C	uis.	INCINE	-								
Period by Period Scoring											
	1st	2nd	TOT								
UVA	36	38	74								
GaTech	25	31	56								



NO. Name
15 Norchad Omier
2 Isaiah Wong
11 Jordan Miller
24 Nijel Pack
55 Wooga Poplar
0 AJ Casey
4 Bensley Joseph
1 Anthony Walker
5 Harlond Beverly
12 Favour Aire
Team

Totals

Miami (FL) at Georgia Tech 01/04/23 McCamish Pavilion, Atlanta 2022-23 Men's Basketball

Shooting By Period

1st FG% 15-32 46.9%

3PT% 6-12 50.0%

FT% 3-3 100%

100%

100%

100%

100%

100%

100%

100%

100%

100%

100%

100%

100%

100%

100%

100%

100%

100%

100%

100%

100%

100%

100%

100%

100%

100%

100%

100%

100%

100%

100%

100%

100%

100%

100%

100%

100%

100%

100%

100%

100%

100%

100%

100%

100%

100%

100%

100%

100%

100%

100%

100%

100%

100%

100%

100%

100%

100%

100%

100%

100%

100%

100%

100%

100%

100%

100%

100%

100%

100%

100%

100%

100%

100%

100%

100%

100%

100%

100%

100%

100%

100%

100%

100%

100%

100%

100%

100%

100%

100%

100%

100%

100%

100%

100%

100%

100%

100%

100%

100%

100%

100%

100%

100%

100%

100%

100%

100%

100%

100%

100%

100%

100%

100%

100%

100%

100%

100%

100%

100%

100%

100%

100%

100%

100%

100%

100%

100%

100%

100%

100%

100%

100%

100%

100%

100%

100%

100%

100%

100%

100%

100%

100%

100%

100%

100%

100%

100%

100%

100%

100%

100%

100%

100%

100%

100%

100%

100%

100%

100%

100%

100%

100%

100%

100%

100%

100%

100%

100%

100%

100%

100%

100%

100%

100%

100%

100%

100%

100%

100%

100%

100%

100%

100%

100%

100%

100%

100%

100%

100%

100%

100%

100%

100%

100%

100%

100%

100%

100%

100%

100%

100%

100%

100%

100%

100%

100%

100%

100%

100%

100%

100%

100%

100%

100%

100%

100%

100%

100%

100%

100%

100%

100%

100%

100%

100%

100%

100%

100%

100%

100%

100%

100%

100%

100%

100%

100%

100%

100%

100%

100%

100%

100%

100%

100%

100%

100%

100%

100%

100%

100%

100%

100%

100%

100%

100%

100%

100%

100%

100%

100%

100%

100%

100%

100%

100%

100%

100%

100%

100%

100%

100%

100%

100%

100%

100%

100%

100%

100%

100%

100%

100%

100%

100%

100%

100%

100%

100%

100%

100%

100%

100%

100%

100%

100%

100%

100%

100%

100%

100%

100%

100%

100%

100%

100%

100%

100%

100%

100%

100%

100%

100%

100%

100%

100%

100%

100%

100%

100%

100%

100%

100%

100%

100%

100%

100%

100%

100%

100%

100%

46.9% 50.0% 100% 34.5% 25.0% 87.5% 41.0% 37.5% 89.5%

R	ecord: 1	13-2 (4	-1)															
	FG	3P	FT	Re	bοι	ınds	Fo	Fouls		40	то	ет	Blocks		+/-	Shooting By Perior		
n	M-A	M-A	M-A	OR	DR	TOT	PF	FD	TP	AS	10	31	BS	BA	<b>+/-</b>	1st FG%	14-36	38.9%
02	6-12	0-1	5-7	3	5	8	5	5	17	1	0	0	0	1	1	3PT%	4-15	26.7%
09	1-11	0-8	4-5	3	3	6	3	3	6	3	2	4	1	0	-10	FT%	3-4	75%
10	7-12	0-1	3-4	2	1	3	2	3	17	0	0	0	0	0	-6	2 <sup>nd</sup> FG%	10-32	31.3%
01	4-15	3-12	2-2	2	2	4	1	2	13	2	2	1	0	0	2	3PT%	1-17	5.9%
49	4-8	0-3	1-3	0	2	2	2	2	9	0	2	6	0	0	4	FT%	14-21	66.7%
52	0-0	0-0	2-2	1	0	1	0	1	2	0	0	0	0	0	-13	GM FG%	24-68	35.3%
53	1-7	1-5	0-2	1	3	4	3	1	3	3	0	1	1	1	-10	3PT%	5-32	15.6%
21	1-1	1-1	0-0	1	3	4	0	0	3	1	0	1	0	0	-1	FT%	17-25	68.0%
53	0-1	0-1	0-0	0	0	0	0	0	0	2	0	0	0	0	1	Dead E	all Rebo	unds: 4, 0
50	0-1	0-0	0-0	0	0	0	1	0	0	0	0	0	1	0	2			
				3	1	4			0		1							
	24-68	5-32	17-25	16	20	36	17	17	70	12	7	13	3	2	-6			
										Te	chn	ical	Fou	s: N	ONE			

												16	CHILI	Cai	Oui	5. IV	JINE
Geor	gia Tech - 76	R	ecord:	3-6 (1-	3)												
			FG	3P	FT	Re	bοι	ınds	Fo	uls	Ŧ	40	τ0	от.	Blo	cks	.,
NO.	Name	Min	M-A	M-A	M-A	OR	DR	TOT	PF	FD	IP	AS	то	51	BS	BA	+/-
14	Jalon Moore	19:36	4-7	0-0	2-2	2	4	6	2	1	10	2	3	1	0	1	0
24	Rodney Howard (	26:09	2-3	0-0	0-0	2	6	8	3	0	4	3	3	0	1	0	9
0	Lance Terry (	40:00	8-13	4-5	4-6	2	4	6	2	6	24	0	2	1	1	2	6
3	Dallan "Deebo" Coleman	36:07	4-13	2-8	4-4	2	4	6	4	3	14	3	2	1	0	0	8
13	Miles Kelly 0	35:08	5-17	3-9	7-7	0	4	4	2	5	20	1	2	0	0	0	8
4	Ja'von Franklin	13:51	0-1	0-0	0-0	1	1	2	2	2	0	1	2	0	0	0	-3
1	Kyle Sturdivant	08:03	0-2	0-2	0-0	0	1	1	2	0	0	0	1	0	0	0	-2
5	Deivon Smith	21:06	2-5	0-0	0-0	2	5	7	0	0	4	5	0	0	0	0	4
Tear	n					3	3	6			0		0				
Tota	als		25-61	9-24	17-19	14	32	46	17	17	76	15	15	3	2	3	6


F 21:02 G 36:09 G 37:10 G 34:01 G 20:49 04:52

	Miami	GaTech				_
Biggest lead	a canda so	st		Miami	GaTech	Per
		12 (1 st 4:34)		13	6	
Best Scoring Run	6 (2 nd 18:12)	12 (2 nd 0:16)	Paint	32	30	
Lead Changes		9	Second Chance	26	15	N
Times Tied		7	Fast Breaks	8	13	G
Time with Lead	10:04	26:50	Bench	8	4	G

nts from Miami GaTech Period b					Period Scoring					
novers	13	6		1st	2nd	TOT				
nt	32	30		1						
ond Chance	26	15	Miami	35	35	70				
Breaks	8	13	GaTech	20	27	76				
ch	0	4	Garecn	39	3/	76				

Technical Fouls: NONE





N12 at Georgia State 22/38 16/6 9/13 8/4 27/24 N17 NORTHERN ILLINOIS 42/24 16/10 17/6 17/14 35/8 N21 vs. Utah# 32/34 24/6 9/13 15/7 31/16 N23 Marquette# 28/38 12/24 16/12 2/17 15/25 N26 NORTH ALABAMA 48/40 19/17 10/10 14/10 21/35 N27 at Iowa 34/36 13/16 15/27 5/5 5/17 N20 NORTHEASTERN 42/32 10/7 22/14 11/0 30/35 N21 NORTHEASTERN 42/32 10/7 22/14 11/0 30/35 N22 NORTHEASTERN 42/32 10/7 22/14 11/0 30/35 N23 ALABAMA STATE 38/30 10/9 11/6 21/16 29/26 N27 CLEMSON 34/48 18/9 9/11 10/5 18/8 N28 17 at Florida State 34 NORTHEASTER NAMIAMI 30/32 6/13 15/26 13/8 4/8 NAMIAMI 30/32 6/13 15/26 13/8 4/8 NOTRE DAME 34 NORTE DAME 34 NORTE DAME 34 NORTE DAME 35 NORTE DAM	Game	Opponent	Paint	OffT0	2ndCh	FBreak	Bench
NORTHERN ILLINOIS	N7	CLAYTON STATE	52/34	16/14	15/13	25/10	33/18
N21 vs. Ulah# 32/34 24/6 9/13 15/7 31/16 N23 Marquette# 28/38 12/24 16/12 2/17 15/25 N26 NORTH ALABAMA 48/40 19/17 10/10 14/10 21/35 N29 at lowa 34/36 13/16 15/27 5/5 5/17 N20 NORTHEASTERN 42/32 10/7 22/14 11/0 30/35 D10 at North Carolina 22/36 13/13 0/7 3/17 16/10 D11 ALABAMA STATE 38/30 10/9 11/6 21/16 29/25 D21 CLEMSON 34/48 18/9 9/11 10/5 18/8 D31 VIRGINIA 24/28 17/30 4/10 15/14 31/15 D14 MIAMI 30/32 6/13 15/26 13/8 4/8 D15 at Florida State at North Dame D17 at Florida State at North Dame D18 DUKE D19 at North Dame D19 DUKE D19 ALABAMA STATE D21 CLEMSON 34/48 18/9 9/11 10/5 18/8 D22 CLEMSON 34/48 18/9 9/11 10/5 18/8 D33 VIRGINIA 24/28 17/30 4/10 15/14 31/15 D19 ALABAMA STATE D22 AT Florida State at North Dame D19 DUKE D10 at North Dame D11 at North Dame D12 DUKE D13 ALABAMA STATE D14 ALABAMA STATE D15 ALABAMA STATE D16 ALABAMA STATE D17 ALABAMA STATE D18 DIA STATE D19 ALABAMA S	N12	at Georgia State	22/38	16/6	9/13	8/4	27/24
N23 Marquette# 28/38 12/24 16/12 2/17 15/26 NORTH ALABAMA 48/40 19/17 10/10 14/10 21/38 N29 at lowa 34/36 13/16 15/27 5/5 5/17 NORTHEASTERN 42/32 10/7 22/14 11/0 30/38 D6 GEORGIA 44/48 8/5 13/13 12/9 20/26 D10 at North Carolina 22/36 13/13 0/7 3/17 16/10 D17 ALABAMA STATE 38/30 10/9 11/6 21/16 29/28 D21 CLEMSON 34/48 18/9 9/11 10/5 18/8 D31 VIRGINIA 24/28 17/30 4/10 15/14 31/15 D14 MIAMI 30/32 6/13 15/26 13/8 4/8 D17 at Florida State D10 at Norte Dame D114 PITTSBURGH D17 NC STATE D28 DUKE D18 NOTRE DAME D19 At Was Forest D19 At Was Forest D19 At Was Forest D10 At Was Forest D10 At Was Forest D11 At Was Forest D12 At Was Forest D13 Bt Was Forest D14 PITTSBURGH D15 Bt Was Forest D16 At Was Forest D17 At Was Forest D18 DUKE D19 At Was Forest D	N17	NORTHERN ILLINOIS	42/24	16/10	17/6	17/14	35/8
N26 NORTH ALABAMA 48/40 19/17 10/10 14/10 21/38 N29 at lowa 34/36 13/16 15/27 5/5 5/17 N20 NORTHEASTERN 42/32 10/7 22/14 11/0 30/38 N210 GEORGIA 44/48 8/5 13/13 12/9 20/28 N210 at North Carolina 22/36 13/13 0/7 3/17 16/10 N210 ALABAMA STATE 38/30 10/9 11/6 21/16 29/28 N211 CLEMSON 34/48 18/9 9/11 10/5 18/8 N211 VIRGINIA 24/28 17/30 4/10 15/14 31/18 N211 ALABAMA STATE 38/30 10/9 11/6 21/16 29/28 N211 VIRGINIA 24/28 17/30 4/10 15/14 31/18 N211 ALABAMA STATE 38/30 10/9 11/6 21/16 29/28 N212 SYRACUSE 11/3/8 15/26 13/8 4/8 N213 ALABAMA STATE 18/9 9/11 10/5 18/8 N214 MIAMI 30/32 6/13 15/26 13/8 4/8 N215 ALABAMA STATE 18/9 9/11 10/5 18/8 N216 ALABAMA STATE 18/9 9/11 10/5 18/8 N217 ALABAMA STATE 18/9 9/11 10/5 18/8 N218 ALABAMA STATE 18/9 9/11 10/5 18/8 N219 ALABAMA STATE 18/9 18/9 18/9 18/9 18/9 18/9 18/9 18/9	N21	vs. Utah#	32/34	24/6	9/13	15/7	31/16
N29	N23	Marquette#	28/38	12/24	16/12	2/17	15/29
102   NORTHEASTERN   42/32   10/7   22/14   11/0   30/35     206   GEORGIA   44/48   8/5   13/13   12/9   20/26     2010   at North Carolina   22/36   13/13   0/7   3/17   16/10     2017   ALABAMA STATE   38/30   10/9   11/6   21/16   29/28     2021   CLEMSON   34/48   18/9   9/11   10/5   18/8     2031   VIRGINIA   24/28   17/30   4/10   15/14   31/15     214   MIAMI   30/32   6/13   15/26   13/8   4/8     215   Alabama State   30/32   6/13   15/26   13/8     216   Alabama State   30/32   6/13   15/26   13/8     217   At Florida State   30/32   6/13   15/26   13/8     218   Alabama State   30/32   6/13   15/26   13/8     219   Alabama State   30/32   6/13   15/26   13/8     210   Alabama State   30/32   6/13   15/26   13/8     211   Alabama State   30/32   6/13   15/26   13/8     212   SYRACUSE   30/32   30/32   30/32     213   SYRACUSE   30/32   30/32   30/32     214   Alabama State   30/32   30/32   30/32     215   Alabama State   30/32   30/32   30/32     216   Alabama State   30/32   30/32     217   Alabama State   30/32   30/32     218   Alabama State   30/32   30/32     219   Alabama State   30/32   30/32     210   Alabama State   30/32   30/32     210   Alabama State   30/32   30/32     211   Alabama State   30/32   30/32     212   Alabama State   30/32   30/32     213   Alabama State   30/32   30/32     214   Alabama State   30/32   30/32     215   Alabama State   30/32     216   Alabama State   30/32   30/32     217   Alabama State   30/32   30/32     218   Alabama State   30/32   30/32     219   Alabama State   30/32   30/32     210   Alabama State   30/32     210   Alabama State   30/32   30/32     210   Alabama State   30/32   30/32     210   Alabama State   30/32     210   Alabama	N26	NORTH ALABAMA	48/40	19/17	10/10	14/10	21/35
266     GEORGIA     44/48     8/5     13/13     12/9     20/26       2010     at North Carolina     22/36     13/13     0/7     3/17     16/10       2017     ALABAMA STATE     38/30     10/9     11/6     21/16     29/28       2021     CLEMSON     34/48     18/9     9/11     10/5     18/8       2031     VIRGINIA     24/28     17/30     4/10     15/14     31/15       144     MIAMI     30/32     6/13     15/26     13/8     4/8       157     at Florida State       110     at Notre Dame       1111     PITTSBURGH       1121     SYRACUSE       1221     SYRACUSE       1232     DUKE       124     at Not State       125     DUKE       126     at Not State       127     at Not State       128     DUKE       129     at Wake Forest       121     at Wake Forest       122     st Wake Forest       123     at Pittsburgh       124     at Syracuse       125     at Syracuse       126     at Syracuse	N29	at Iowa	34/36	13/16	15/27	5/5	5/17
22/36	D2	NORTHEASTERN	42/32	10/7	22/14	11/0	30/39
D17	D6	GEORGIA	44/48	8/5	13/13	12/9	20/26
10   10   10   10   10   10   10   10	D10	at North Carolina	22/36	13/13	0/7	3/17	16/10
1730   1730	D17	ALABAMA STATE	38/30	10/9	11/6	21/16	29/28
MIAMI	D21	CLEMSON	34/48	18/9	9/11	10/5	18/8
J7     at Florida State       J10     at Notre Dame       J14     PITTSBURGH       J17     NC STATE       J21     SYRACUSE       J24     at Clemson       J28     DUKE       -1     at Louisville       -4     at NC State       -8     NOTRE DAME       -11     at Wake Forest       -15     VIRGINIA TECH       -18     FLORIDA TECH       -21     at Pittsburgh       -25     LOUISVILLE       -28     at Syracuse       M4     at Boston College	D31	VIRGINIA	24/28	17/30	4/10	15/14	31/15
10	J4	MIAMI	30/32	6/13	15/26	13/8	4/8
DITTSBURGH	J7	at Florida State					
J17	J10	at Notre Dame					
221	J14	PITTSBURGH					
124	J17	NC STATE					
DUKE  1 at Louisville  1 at NC State  NOTRE DAME  1 at Wake Forest  1 at Wake Forest  1 tURGINIA TECH  1 ELORIDA TECH  2 at Pittsburgh  2 LOUISVILLE  2 at Syracuse  M4 at Boston College	J21	SYRACUSE					
at Louisville 4 at NC State 8 NOTRE DAME 611 at Wake Forest 615 VIRGINIA TECH 618 FLORIDA TECH 621 at Pittsburgh 625 LOUISVILLE 628 at Syracuse M4 at Boston College	J24	at Clemson					
4 at NC State  8 NOTRE DAME  11 at Wake Forest  15 VIRGINIA TECH  18 FLORIDA TECH  21 at Pittsburgh  25 LOUISVILLE  28 at Syracuse  M4 at Boston College	J28	DUKE					
8 NOTRE DAME  11 at Wake Forest  15 VIRGINIA TECH  18 FLORIDA TECH  21 at Pittsburgh  25 LOUISVILLE  28 at Syracuse  M4 at Boston College	F1	at Louisville					
11 at Wake Forest 15 VIRGINIA TECH 18 FLORIDA TECH 21 at Pittsburgh 25 LOUISVILLE 28 at Syracuse M4 at Boston College	F4	at NC State					
F15 VIRGINIA TECH F18 FLORIDA TECH F21 at Pittsburgh F25 LOUISVILLE F28 at Syracuse M4 at Boston College	F8	NOTRE DAME					
F18 FLORIDA TECH F21 at Pittsburgh F25 LOUISVILLE F28 at Syracuse M4 at Boston College	F11	at Wake Forest					
F21 at Pittsburgh F25 LOUISVILLE F28 at Syracuse M4 at Boston College	F15	VIRGINIA TECH					
F25 LOUISVILLE F28 at Syracuse M4 at Boston College	F18	FLORIDA TECH					
E28 at Syracuse M4 at Boston College	F21	at Pittsburgh					
M4 at Boston College	F25	LOUISVILLE					
	F28	at Syracuse					
M7 ACC Tournament	M4	at Boston College					
	M7	ACC Tournament					

	Uniform		Large	Large		Lead	GT	Opp	Game		
Opponent	Color	Tip	Lead	Deficit	Ties	Changes	Led	Led	Tied	1st GT Subs	On the Floor at the End
CLAYTON STATE	White	CST	37	2	3	2	34:37	1:22	4:01	Kelly, Franklin > Terry, Howard - 14:29-1H	Boyd, Daniels, Hill, Bagatskis, Martynov
2 at Georgia State	Gold	GT	8	9	8	8	13:29	21:05	5:26	Franklin > Howard - 15:53-1H	Terry, Coleman, Kelly, Moore, Howard
7 NORTHERN ILLINOIS	White	GT	26	-	-	-	38:50	-	1:10	Franklin > Howard - 16:17-1H	Sturdivant, Franklin, Maxwell, Kelly, Moore
1 vs. Utah#	White	Utah	4	19	4	2	6:10	31;30	2:19	Kelly > Sturdivant - 16:18-1H	Terry, Coleman, Smith, Moore, Franklin
3 Marquette#	White	Marq	-	29	-	-	-	38:21	1:37	Kelly/Maxwell/Moore > Terry/Sturdivant/Coleman - 15:16-1H	Terry, Sturdivant, Kelly, Bagatskis, Franklin
6 NORTH ALABAMA	Gold	GT	25	-	-	-	39:11	-	0:49	Sturdivant, Terry, Howard > Smith, Kelly, Franklin - 14:25-1H	Boyd, Daniels, Hill, Bagatskis, Martynov
9 at Iowa	Gray	lowa	2	17	2	1	0:30	36:29	3:01	Terry, Sturdivant, Maxwell, Meka > Smith, Kelly, Moore, Franklin - 13:47-11	Terry, Sturdivant, Coleman, Kelly, Moore
NORTHEASTERN	White	NE	23	2	1	3	35:04	3:04	1:52	Terry > Moore - 12:14-1H	Boyd, Daniels, Hill, Meka, Martynov
GEORGIA	White	GT	8	5	11	18	17:07	14:17	8:36	Terry > Moore - 14:18-1H	Terry, Coleman, Smith, Kelly, Moore
0 at North Carolina	Gold	NC	1	20	3	4	0:32	37:00	2:28	Terry, Meka > Moore, Franklin - 15:43-1H	Terry, Sturdivant, Coleman, Kelly, Meka
7 ALABAMA STATE	Gold	GT	42	-	-	-	39:43	-	0:17	Terry, Coleman, Smith > Kelly, Moore, Sturdivant - 12:47-1H	Boyd, Daniels, Hill, Bagatskis, Martynov
1 CLEMSON	White	CL	23	4	1	4	6:01	33:20	0:39	Terry, Coleman, Smith, Franklin > Sturdivant, Maxwell, Moore, Howard - 13:25-1H	Terry, Sturdivant, Kelly, Moore, Howard
1 VIRGINIA	White	VA	-	27	1	-	-	39:17	0:43	Smith, Kelly, Franklin > Terry, Sturdivant, Howard - 11:52-1H	Terry, Sturdivant, Coleman, Kelly, Franklin
MIAMI	White	MIA	6	12	7	9	26:50	10:04	3:06	Franklin > Howard - 11:52-1H	Terry, Coleman, Smith, Kelly, Howard
at Florida State											
O at Notre Dame											
4 PITTSBURGH											
7 NC STATE											
1 SYRACUSE											
4 at Clemson											
8 DUKE											
at Louisville											
at NC State											
NOTRE DAME											
1 at Wake Forest											
5 VIRGINIA TECH											
8 FLORIDA TECH											
1 at Pittsburgh											
5 LOUISVILLE											
8 at Syracuse											
at Boston College											
7 ACC Tournament											
ternate gold or white unifor	m										



# **ROSTER AT-A-GLANCE**

### **NUMERICAL**

No.	Name	Pos.	Ht.	Wt.	CI.	Exp.	Hometown	High School/College
0	Lance Terry	G	6-2	200	Sr.	TR	College Park, Ga.	The Heritage School/Gardner-Webb
1	Kyle Sturdivant	G	6-3	196	Sr.	2VL	Norcross, Ga.	Norcross HS/Southern California
3	Dallan "Deebo" Coleman	G	6-6	218	So.	1VL	Memphis, Tenn.	West Nassau HS [Callahan, Fla.]
4	Ja'von Franklin	F	6-7	214	Sr.	TR*	Little Rock, Ark.	Parkview Magnet/Holmes CAuburn/South Alabama
5	Deivon Smith	G	6-1	176	Jr.	1VL	Loganville, Ga.	Grayson HS/Mississippi State
10	Cyril Martynov	C/F	7-0	229	Fr.	HS	Barrie, Ontario	Innisdale Secondary School/Lawrenceville [N.J.] School
11	Tristan Maxwell	G	6-3	205	Jr.	2VL	Huntersville, N.C.	North Mecklenburg HS
12	Freds Pauls Bagatskis	F	6-8	180	Fr.	HS	Riga, Latvia	Mas Camarena/Valencia [Spain] Basketball Club
13	Miles Kelly	G	6-6	175	So.	1VL	Stone Mountain, Ga.	Parkview HS/Hargrave Military Academy [Chatham, Va.]
14	Jalon Moore	F	6-7	209	So.	1VL	Birmingham, Ala.	Gardendale HS
23	Jordan Meka	C/F	6-8	219	Jr.	2VL	Yaoundé, Cameroon	Mt. Bethel Christian Academy [Marietta, Ga.]
24	Rodney Howard	C/F	6-11	256	Sr.	2VL	Ypsilanti, Mich.	Legacy Charter School [Greenville, S.C.]/Georgia
30	Coleman Boyd	G	6-1	178	Sr.	3VL	Smyrna, Ga.	Mt. Bethel Christian Academy
33	Brayden Daniels	G	6-4	188	So.	1VL	Louisville, Ky.	Christian Academy of Louisville
35	Emmer Nichols	F	6-6	219	Fr.	HS	Woodside, Calif.	Sacred Heart Preparatory School
43	Jermontae Hill	G	6-6	206	r-Fr.	HS	Atlanta, Ga.	Tucker HS/DME Academy (Daytona, Fla.)

#### **ALPHABETICAL**

No.	Name	Pos.	Ht.	Wt.	CI.	Ехр.	Hometown	High School/College
12	Freds Pauls Bagatskis	F	6-8	180	Fr.	HS	Riga, Latvia	Mas Camarena/Valencia [Spain] Basketball Club
30	Coleman Boyd	G	6-1	178	Sr.	3VL	Smyrna, Ga.	Mt. Bethel Christian Academy
3	Dallan "Deebo" Coleman	G	6-6	218	So.	1VL	Memphis, Tenn.	West Nassau HS [Callahan, Fla.]
33	Brayden Daniels	G	6-4	188	So.	1VL	Louisville, Ky.	Christian Academy of Louisville
4	Ja'von Franklin	F	6-7	214	Sr.	TR*	Little Rock, Ark.	Parkview Magnet/Holmes CC/Auburn/South Alabama
43	Jermontae Hill	G	6-6	206	r-Fr.	HS	Atlanta, Ga.	Tucker HS/DME Academy (Daytona, Fla.)
24	Rodney Howard	C/F	6-11	256	Sr.	2VL	Ypsilanti, Mich.	Legacy Charter School [Greenville, S.C.]/Georgia
13	Miles Kelly	G	6-6	175	So.	1VL	Stone Mountain, Ga.	Parkview HS/Hargrave Military Academy [Chatham, Va.]
10	Cyril Martynov	C/F	7-0	229	Fr.	HS	Barrie, Ontario	Innisdale Secondary School/Lawrenceville [N.J.] School
11	Tristan Maxwell	G	6-3	205	Jr.	2VL	Huntersville, N.C.	North Mecklenburg HS
23	Jordan Meka	C/F	6-8	219	Jr.	2VL	Yaoundé, Cameroon	Mt. Bethel Christian Academy [Marietta, Ga.]
14	Jalon Moore	F	6-7	209	So.	1VL	Birmingham, Ala.	Gardendale HS
35	Emmer Nichols	F	6-6	219	Fr.	HS	Woodside, Calif.	Sacred Heart Preparatory School
5	Deivon Smith	G	6-1	176	Jr.	1VL	Loganville, Ga.	Grayson HS/Mississippi State
1	Kyle Sturdivant	G	6-3	196	Sr.	2VL	Norcross, Ga.	Norcross HS/Southern California
0	Lance Terry	G	6-2	200	Sr.	TR	College Park, Ga.	The Heritage School/Gardner-Webb
14 35 5 1	Jalon Moore Emmer Nichols Deivon Smith Kyle Sturdivant	F F G	6-7 6-6 6-1 6-3	209 219 176 196	So. Fr. Jr. Sr.	1VL HS 1VL 2VL	Birmingham, Ala.  Woodside, Calif.  Loganville, Ga.  Norcross, Ga.	Gardendale HS Sacred Heart Preparatory School Grayson HS/Mississippi State Norcross HS/Southern California

\*graduate transfer

Head Coach: Josh Pastner (Arizona, 1997), 7th season

Associate Head Coach: Anthony Wilkins (Kent State, 2013), 5th season

Assistant Coach: Julian Swartz (Carroll College, 2005), 7th season

Assistant Coach: Brian Eskildsen (Tennessee, 2009), 1st season

Director of Operations: Tyler Benson (St. Bonaventure, 2009), 7th season

Director of Player Personnel: B.J. Elder (Georgia Tech, 2014), 4th season

Director of Scouting: Hayden Sheridan (Arizona, 2016), 5th season

Player Development Coach: Eddie Dimas (Grand Canyon, 2015), 2nd season

Athletic Trainer: Richard Stewart (Salisbury, 2005), 16th season

Analytics and Assistant Video Coordinator: Justin Wrenn (Georgia Tech, 2020), 1st season

### **Pronunciations**

McCamish Pavilion	Mc-CAM-ish (like CAM Newton)
Freds Pauls Bagatskis	fred paul buh-GAT-skis (no S in first two names)
Dallan "Deebo" Coleman	DELL-un, DEE-bo
Brian Eskildsen	ESS-killed-sun
Ja'von Franklin	JAY-vonn
Cyril Martynov	KEER-ul MAR-tin-off
Jordan Meka	MECK-uh
Jalon Moore	JAY-lun
Deivon Smith	DAY-vonn
Kyle Sturdivant	STIR-de-vunt

#### RY CLASS

Seniors: Coleman Boyd, Ja'von Franklin (grad transfer), Rodney Howard, Kyle Sturdivant, Lance Terry

Juniors: Tristan Maxwell, Jordan Meka, Deivon

Sophomores: Dallan "Deebo" Coleman, Brayden Daniels, Miles Kelly, Jalon Moore

Freshman: Freds Pauls Bagatskis, Jermontae Hill (RS), Cyril Martynov, Emmer Nichols

#### BY STATE/COUNTRY

Alabama: Jalon Moore
Arkansas: Ja'von Franklin
California: Emmer Nichols
Cameroon: Jordan Meka
Canada: Cyril Martynov
Georgia: Coleman Boyd, Jermonatae Hill, Miles
Kelly. Delvon Smith, Kyle Sturdivant, Lance Terry
Kentucky: Brayden Daniels
Latvia: Freds Pauls Bagatskis
Michigan: Rodney Howard

#### **BY MAJOR**

North Carolina: Tristan Maxwell
Tennessee: Dallan "Deebo" Coleman

Business Administration: Coleman Boyd, Dallan "Deebo" Coleman, Miles Kelly, Jermontae Hill, Rodney Howard, Cyril Martynov, Jordan Meka, Jalon Moore, Kyle Sturdivant

Computer Science: Freds Pauls Bagatskis
Economics/International Affairs: Emmer Nichols
History, Technology & Society: Ja'von Franklin,
Lance Terry

Industrial Engineering: Brayden Daniels
Literature, Media & Communication: Tristan
Maxwell, Deivon Smith

#### BY HEIGHT

6-1	Coleman Boyd, Deivon Smith
6-2	Lance Terry
6-3	Tristan Maxwell, Kyle Sturdivant
6-4	Brayden Daniels
6-6	Dallan "Deebo" Coleman, Jermontae Hill,
	Miles Kelly, Emmer Nichols
6-7	Ja'von Franklin, Jalon Moore
6-8	Freds Pauls Bagatskis, Jordan Meka
6-11	Rodney Howard
7-0	Cyril Martynov

# GAMIE NOTIES

# **RADIO/TV ROSTER**



Freds Pauls
Bagatskis
F • 6-8 • Fr.



**Coleman Boyd**G • 6-1 • Sr.



Dallan "Deebo"
Coleman
G • 6-6 • So.




**Brayden Daniels**G • 6-4 • So.



Ja'von Franklin F • 6-7 • Sr.



Jermontae Hill G • 6-6 • rFr.



**Rodney Howard** C/F • 6-11 • Sr.



Miles Kelly G • 6-6 • So.



Cyril Martynov C/F • 7-0 • Fr.



**Tristan Maxwell**G • 6-3 • Jr.




**Jordan Meka**C/F • 6-8 • Jr.



**Jaion Moore**F • 6-7 • So.



Emmer Nichols F • 6-6 • Fr.



**Deivon Smith**G • 6-1 • Jr.



Kyle Sturdivant G • 6-3 • Sr.



**Lance Terry**G • 6-2 • Sr.



Josh Pastner Head Coach



**Anthony Wilkins**Associate Head Coach



**Julian Swartz** Assistant Coach



**Brian Eskildsen** Assistant Coach



**Tyler Benson**Director of Operations



**B.J. Elder**Director of Player Personnel



**Hayden Sheridan**Director of Scouting



# RADIO/TV CHEAT SHEET



# **LANCE TERRY**

<b>Guard • 6-2</b>	• 200	<ul> <li>Senior</li> </ul>	• Colle	ge Par	k, Ga.		
Year	GP/GS	PPG	RPG	APG	FG%	3FG%	FT%
2022-23	14/7	8.3	2.5	1.0	.462	.386	.833
Season Highs	<b>i</b>	Pts: 24	Reb:	6	Ast: 3	Min:	40:00
Career Highs		Pts: 26	Reb:	7	Ast: 4	Min:	40:00



# KYLE STURDIVANT

Guard • 6-2	Guard • 6-2 • 197 • Junior • Norcross, Ga.											
Year	GP/GS	PPG	RPG	APG	FG%	3FG%	FT%					
2022-23	14/8	6.2	1.9	2.6	.364	.324	.522					
Season High	is F	ts: 17	Reb:	8	Ast: 8	Min:	29:40					
Career Highs	s F	ts: 14	Reb:	8	Ast: 8	Min:	38:17					

# **DALLAN "DEEBO" COLEMAN**

Guard • 6-6 • 218 • Sophomore • Memphis, Tenn.										
Year	GP/GS	PPG	RPG	APG	FG%	3FG%	FT%			
2022-23	14/12	9.7	3.0	0.9	.402	.328	.690			
Season High	s P	<b>ts</b> : 16	Reb:	6	Ast: 3	Min:	36:59			
Career Highs	s P	<b>ts</b> : 19	Reb:	6	Ast: 3	Min:	36:59			

JA'VON FRANKLIN								
Forward • 6-7 • 214 • Senior • Little Rock, Ark.								
Year	GP/GS	PPG	RPG	BPG	FG%	3FG%	FT%	
2022-23	13/6	7.8	5.8	1.7	.535	.000	.758	
Season High	hs P	ts: 17	Reb:	14	Blk: 5	Min:	35:23	
Career High	is P	ts: 28	Reb:	15	Blk: 5	Min:	43:00	

#### **DEIVON SMITH**

Guard • 6-1 • 176 • Junior • Loganville, Ga.										
GP/GS	PPG	RPG	APG	FG%	3FG%	FT%				
14/10	7.2	5.1	3.2	.396	.143	.550				
s Pi	ts: 16	Reb:	9	Ast: 6	Min:	33:05				
Pt	ts: 17	Reb:	11	Ast: 9	Min:	34:00				
	GP/GS 14/10 S P	GP/GS PPG 14/10 7.2 S Pts: 16	GP/GS         PPG         RPG           14/10         7.2         5.1           s         Pts: 16         Reb:	GP/GS         PPG         RPG         APG           14/10         7.2         5.1         3.2           s         Pts: 16         Reb: 9	GP/GS         PPG         RPG         APG         FG%           14/10         7.2         5.1         3.2         .396           s         Pts: 16         Reb: 9         Ast: 6	GP/GS         PPG         RPG         APG         FG%         3FG%           14/10         7.2         5.1         3.2         .396         .143           Pts: 16         Reb: 9         Ast: 6         Min:				

#### **CYRIL MARTYNOV**

Center • 7-0 • 229 • Freshman • Barrie, Ontario									
Year	GP/GS	PPG	RPG	BPG	FG%	3FG%	FT%		
2022-23	4/0	1.3	1.5	0.0	.400	.000	.500		
Season High	hs	Pts: 2	Reb:	2	Ast: 0	Min:	7:41		
Career High	IS	Pts: 2	Reb:	2	Ast: 0	Min:	7:41		

### TRISTAN MAXWELL

Guard • 6-3 • 205 • Sophomore • Huntersville, N.C.									
Year	GP/GS	PPG	RPG	APG	FG%	3FG%	FT%		
2022-23	10/2	3.5	0.9	1.0	.245	.273	.833		
Season High	s P	<b>ts</b> : 18	Reb:	2	Ast: 4	Min:	23:40		
Career Highs	s P	ts: 22	Reb:	4	Ast: 4	Min:	25:56		



### FREDS PAULS BAGATSKIS

			,				
Year	GP/GS	PPG	RPG	APG	FG%	3FG%	FT%
2022-23	4/0	0.8	0.0	0.0	.500	.500	.000
Season Hig	hs	Pts: 3	Reb:	0	Ast: 0	Min:	5:03
Career High	18	Pts: 3	Reb:	0	Ast: 0	Min:	5:03



#### **MILES KELLY**

Guard • 6-6 • 175 • Sophomore • Stone Mountain, Ga.									
Year	GP/GS	PPG	RPG	APG	FG%	3FG%	FT%		
2022-23	14/8	14.5	3.4	1.0	.422	.393	.882		
Season Highs	P	ts: 21	Reb:	6	Ast: 3	Min:	37:34		
Career Highs	P	ts: 21	Reb:	6	Ast: 3	Min:	37:34		



### **JALON MOORE**

Forward • 6-7 • 209 • Sophomore • Birmingham, Ala.									
Year	GP/GS	PPG	RPG	BPG	FG%	3FG%	FT%		
2022-23	14/9	9.5	5.8	1.2	.485	.071	.739		
Season Highs	s Pi	<b>s</b> : 16	Reb:	9	Blk: 3	Min:	38:11		
Career Highs	Pi	<b>s</b> : 16	Reb:	9	<b>Blk</b> : 3	Min:	38:11		



#### **JORDAN MEKA**

Center/Forward • 6-8 • 219 • Junior • Yaoundé, Cameroon										
Year	GP/GS	PPG	RPG	BPG	FG%	3FG%	FT%			
2022-23	5/0	0.8	1.6	0.6	.333	.000	.000			
Season Highs	3	Pts: 4	Reb:	4	Blk: 2	Min:	16:35			
Career Highs		Pts: 4	Reb:	8	Blk: 3	Min:	27:17			



#### RODNEY HOWARD

HODITE	IIOIIA									
Center/Forward • 6-11 • 256 • Senior • Ypsilanti, Mich.										
Year	GP/GS	PPG	RPG	APG	FG%	3FG%	FT%			
2022-23	13/8	5.8	4.8	0.3	.654	.000	.700			
Season High	ns P	ts: 15	Reb:	13	Ast: 3	Min:	27:54			
Career High	s P	ts: 19	Reb:	14	Ast: 4	Min:	36:22			

- Six double-figure games season-high 24 pts vs. Miami (8-13 FG, 4-5 3ptm 4-6 FT) with 6 rebounds
- Last 7 games 10.6 ppg, 27-38 FG, 9-21 3pt, 11-14 FT (In ACC games: 10.5 ppg, 46.7% FG)
- Just 9 turnovers in 348 minutes (1.0/40 min), best rate on the team
- Has most career points (714) of any player on the current the Georgia Tech roster

- Four double-digit scoring games, season-high 14 vs. Clemson (6-10 FG)
- 36:23 assist/turnover ratio this season (1.57/1)
- Started 3 games before Miami: 9.6 ppg, 12-24 FG, 4-10 3pt FG, 3.7 rpg, 5.0 apg
- Double-digit points 10 times, 7 times in ACC play, last season, started 28 games overall

#### **Notes**

- Double figures in 7 games this season, hitting 32.8% of his 3pt attempts
- No. 2 on team in 3pt attempts (21-of-64) and free throw attempts (29-of-42)
- In ACC games, averaging 9.5 ppg, hit 37.5% FG, 7-of-21 on 3pt FG
- Has hit at least one 3-point FG in 12 of 14 games

- Tech's top player in Fort Myers Tip-Off 17 pts/14 rebs vs. Marquette, 11 and 8 vs. Utah, 9-16 FG, 10-12 FT
- 10.1 ppg, 8.3 rebounds in 7 games before UNC 18 blocks, 18 assists, 11 steals (only 6 min due to groin inj)
- Two double-doubles this season, just missed a third vs. Virginia (11 pts, 9 rebs)
- 53.5% FG, 75.8% FT are No. 2 on team for season, No. 3 in ACC in blocks (1.69 per game)

- Started first 10 games (limited vs. ASU/CL due to ankle injury), team leader in assists (3.2 pg) and steals (1.2 pg)
- Double-digit points in 6 games (season-high 16 pts vs. UNA, 15 vs. Utah, 11 pts/9 rebs vs. NIU)
- 5 or more rebounds in seven games, at least one steal in all but three games this season
- No. 2 in the ACC in assist/turnover ratio (2.65:1)

- Signed in early August after re-classifying to the 2022 class, played in 4 games
- Ontario native who attended The Lawrenceville (N.J.) School in 2021-22, name pronounced "KEER-ul MAR-tin-off"
- Member of the UPlay Canada team on the Nike EYBL circuit in the spring/summer of 2022
- Scored in double figures in all five games, averaging 17.2 ppg and 10.4 rpg, on the final weekend in Kansas City

- Played 6 games first 2 seasons, 10 this season; started last two games before missing UVA (illness)
- Was 1-for-12 3pt FG this season before Alabama State, season-high 18 pts (6-11 FG, 5-8 3pt) vs. Alabama State
- . Career-high 22 points at BC (7-11 3pt FG) last season, DNP after 1/19 vs. WF
- Consensus NC HS POY, North Mecklenburg's all-time leading scorer (2,253), NC HS record for 3pt FG (331)

#### **Notes**

- Played in 4 games, scored first points on a last-second 3-pointer vs. Marquette
- Latvia native who developed his game and attended high school in Valencia, Spain the last three years
- Played for Latvia U16 team in 2019 FIBA European Championship, was on U20 team this summer
- Name is pronounced "fred paul buh-GAT-skis" (without the S in first two names)

#### **Notes**

- Tech's scoring and 3pt FG leader, double figures in 12 of 14 games including last 9 straight
- Started last 9 games: 16.4 ppg, 3.9 reb, 45.8% FG, 44.3% 3pt FG
- Team-high 18.0 ppg in ACC games, 40.7% FG, 42.4% 3pt FG, 14-14 FT
- · Scored game-winning baskets against Georgia State and Georgia

- Started last 9 games: 11.7 ppg, 6.1 rpg, 51.7% FG, double figures in 8 of the 9 games
- In ACC games: 9.8 ppg, 5.3 rpg, 51.7% FG
- Team's No. 2 rebounder, No. 2 in blocked shots (1.21 pg) and steals (1.1 pg)
- Near double-doubles vs. Clayton State (11 pts, 9 reb), Northeastern (16 pts, 9 reb)

- Played in just one of 1st 6 games due to early groin injury, played in 4 of last 8 for a total of 32 min (16 vs. ASU)
- Played in 15 games last season (4 starts, all in ACC games); 3.0 rpg, 9 blks, 4 stl in 10 ACC games
- Career-high 8 rebounds at Duke last 1/4
- . Played only 1 game as a freshman before having back surgery and missing the remainder

- 7.7 ppg, 5.7 rpg, 24-of-32 FG last 7 games (6 total points, 3-7 FG, 9 total reb in 5 games before that)
- Went for 15 pts, 13 rebs in opener vs. Clayton State; 11 pts, 11 reb vs. Alabama State
- Started first 4 games and the last 4 games (24 min per game)
- Started 26 games last season, but missed 5 with an ankle injury (final 8 games: 10.2 ppg, 65.3% FG, 6.3 rpg)