

# CAROLINA

# **2022 TAR HEEL FOOTBALL GAME NOTES**

#### THIS WEEK'S MATCHUP

NORTH CAROLINA Record: 9-1 (6-0) Conference: ACC

Head Coach: Mack Brown (Florida State '74)

Twitter: @CoachMackBrown

Brown's Overall Record: 274-140-1, 34th year Brown's Record at UNC: 99-64-1, 14th year

#### **GEORGIA TECH**

Record: 4-6 (3-4) Conference: ACC

Head Coach: Brent Key (Interim) (Georgia Tech, '01)

Overall Record: 3-3, first season Record at Georgia Tech: same

#### **BROADCAST INFORMATION**

Kickoff: 5:30 p.m. ET

**ESPN2:** Beth Mowins, play-by-play; Kirk Morrison, analyst; Stormy Buonantony, sideline

**Tar Heel Sports Network:** Jones Angell, play-by-play; Brian Simmons, analyst; Lee Pace, sideline

Satellite Radio: SiriusXM (156 or 205), App (968)

**Website:** A live radio broadcast of the Tar Heel Sports Network is available on UNC's official athletic website, GoHeels.com, as well as through the Varsity Network app.

Online Information: GoHeels.com (North Carolina); WakeForestSports.com (Wake Forest)

#### **UNC SOCIAL MEDIA HUB**

Hashtags: #CarolinaFootball | #UNCommon

Twitter: @UNCFootball Instagram: @UNCFootball Facebook: /TarHeelFootball YouTube: /UNCTarHeelsAthletics

#### UNC ATHLETIC COMMUNICATIONS

Jeremy Sharpe Asst. AD/Football Communications (520) 275-9895 jsharpe7@unc.edu

#### Mailing Addresses:

Athletic Communications P.O. Box 2126 Chapel Hill, NC 27515

#### Athletic Communications - overnight

Second Floor, Media & Communications Center 380 Skipper Bowles Drive Chapel Hill, NC 27514

#### Kenan Football Center

1 Stone Center Dr. Chapel Hill, NC 27514 **GAME #11** 

# #13/#11 NORTH CAROLINA TAR HEELS (9-1, 6-0 ACC) VS. GEORGIA TECH (4-6, 3-4 ACC)

KENAN STADIUM (50,500) • CHAPEL HILL SATURDAY, NOV. 19, 2022 • 5:30 PM ET (ESPN2)



Series vs. GT: GT leads 31-22-3 Series Streak: GT won last game Last Meeting: 2021 (L, 22-45) Last UNC Win: 2019 (W, 38-22)



### **GAME INFO**

#### **ACC COASTAL CHAMPIONS**

- North Carolina is the final winner of the ACC Coastal Division with the ACC removing divisions heading into next season. The Tar Heels are a perfect 6-0 in conference play and 9-1 overall. This marks the fourth time since 1980 that UNC has started a season 9-1 (2022, '15, 1997, '80).
- UNC is 6-0 on the road for the first time in school history. It is the only school in the country with six road wins, and the six consecutive road wins is the second-longest active streak in the nation.

#### TAR HEELS AND JACKETS

- North Carolina and Georgia Tech are meeting for the 57th time, and the Yellow Jackets hold a 31-22-3 lead in the series
- This will be the first game played between the two ACC Coastal Division rivals in Chapel Hill since 2018.
- They did not play in 2020 after the schedule was reconfigured due to the COVID-19 pandemic. The two squads had met every season between 1980-2019.
- UNC is 13-11-2 all-time at home against GT.
- The series dates back to 1915 when the Jackets started a streak of four-straight victories that year with a 23-3 win in Atlanta.
- UNC's first win came on the road in 1929 by a margin of 18-7.

#### **LAST TIME OUT**

- Carolina went to Winston-Salem and earned their sixth road win of the season over Wake Forest, 36-34, to clinch the ACC Coastal. Drake Maye threw for 448 yards and three TDs, while running for 71 yards and a TD.
- Georgia Tech fell to Miami in Atlanta, 35-14, to drop to 4-6 on the season.

#### **BROWN VS. GEORGIA TECH**

- North Carolina head coach Mack Brown owns a 7-4-1 record against Georgia Tech.
- Brown is 6-2 over his last eight meetings with the Yellow Jackets that spans the 1992-97 and 2019 and 2021 seasons.
- Saturday will be Brown's first game against Georgia Tech at home since returning to UNC in 2019.

#### **CAROLINA IN THE POLLS**

• Carolina is ranked No. 13 in the Associated Press poll this week. The Tar Heels sit at No. 11 in the Amway Coaches Poll.

#### **UP NEXT**

• Carolina closes out the regular season at home against NC State on Friday, Nov. 25. Kickoff on ABC is scheduled for 3:30 p.m.

2022 CAROLINA FOOTBALL SCHEDULE						
DAY DATE OPPONENT LOCATION TIME (TV) SPECIAL EVENT						
Sat.	Aug. 27	Florida A&M	Chapel Hill	W, 56-24	HBCU Celebration Game	
Sat.	Sept. 3	at App State	Boone, N.C.	W, 63-61		
Sat.	Sept. 10	at Georgia State	Atlanta, Ga.	W, 35-28		
Sat.	Sept. 24	Notre Dame	Chapel Hill	L, 32-45		
Sat.	Oct. 1	Virginia Tech*	Chapel Hill	W, 41-10	Family Football Experience	
Sat.	Oct. 8	at Miami*	Miami Gardens, Fla.	W, 27-24		
Sat.	Oct. 15	at Duke*	Durham, N.C.	W, 38-35		
Sat.	Oct. 29	Pitt*	Chapel Hill	W, 42-24	Homecoming/Monogram Day	
Sat.	Nov. 5	at Virginia*	Charlottesville, Va.	W, 31-28		
Sat.	Nov. 12	at Wake Forest*	Winston-Salem, N.C.	W, 36-34		
Sat.	Nov. 19	Georgia Tech*	Chapel Hill	5:30 p.m. (ESPN2)	Military Appreciation Day	
Fr.	Nov. 25	NC State*	Chapel Hill	3:30 p.m. (ABC)	Senior Day/Rams Club Day	





#### **NORTH CAROLINA QUICK FACTS**

Location: Chapel Hill, N.C.

Enrollment: 19,743 (undergraduate)

Founded: 1789 Nickname: Tar Heels

School Colors: Carolina Blue & White Stadium (capacity): Kenan Stadium (50,500)

Surface: Synthetic Grass Conference: Atlantic Coast Chancellor: Kevin Guskiewicz Athletic Director: Bubba Cunningham

#### **FOOTBALL STAFF**

**Head Coach** 

Head Coach: Mack Brown (Florida State '74)

Twitter: @CoachMackBrown

Brown's Overall Record: 273-140-1, 34 years Brown's Record at UNC: 98-64-1, 14 years

Advisors

Senior Advisor to the Head Coach: Darrell Moody Senior Advisor to the Head Coach: Sparky Woods

Offensive Staff

Offensive Coordinator/QBs: Phil Longo

Assistant Head Coach/Wide Receivers: Lonnie Galloway Running Backs/Special Teams Coordinator: Larry Porter

Tight Ends: John Lilly

Offensive Line: Jack Bicknell Jr. Analysts: Rob Everett, Natrone Means Graduate Assistants: Caleb Pickrell, Tyler Scott

Quality Control: Mitch Ferrick

**Defensive Staff** 

Assistant Head Coach for Defense: Gene Chizik Co-Defensive Coordinator/ILBs: Tommy Thigpen Co-Defensive Coordinator/DBs: Charlton Warren

Cornerbacks: Dré Bly Defensive Line: Tim Cross Analyst: Lee Rose, Jordan Salkin

Graduate Assistants: Bryson Allen-Williams, Kyre Hawkins

Analyst (Special Teams): Frank Wilson Jr. Quality Control (Special Teams): Tim McGrath

Strength & Conditioning

Head S&C Coach: Brian Hess

Dean Moege

**Business/Equipment Staff** 

Business Operations: Jamesha Clanton Equipment Manager: Jason Freeman

Assistant Equipment Managers: Connor Pendleton, Mike

Mangili

Operations

Associate A.D./Football: Corey Holliday Director of Football Operations: Joe Haydon Graduate Assistant: Mark Pennington Director of Kenan Stadium: James Spurling Director of Koman GPS: Kevin Donnalley Director of HS Relations: Alex Marrs Director of S-A Development: Da'Norris Searcy

Assistant A.D. Communications: Jeremy Sharpe Director of Graphic Design: Heath Kleindienst Asst. Director/Creative Services: Matthew Fedder

Player Personnel

Asst. A.D./General Manager: Patrick Suddes Director of Player Personnel: Daniel Bernstein Asst. Director of Player Personnel: Julian Rowe-Cohen Director of Recruiting: Alex White

Director of On-Campus Recruiting: Jessica Hryn Asst. Director of On-Campus Recruiting: Molly Jacoby

Sports Medicine

Director of Sports Medicine: Dr. Mario Ciocca Team Ortho Physicians: Dr. Alex Creighton, Dr. Jeff Spang, Head Athletic Trainer for Football: Luke Ross Staff Athletic Trainers: JJ Johnson, Alessa Lennon, David Mincberg

Director of Sports Nutrition: Ema Thake

Video & Technology

Director of Video Services: Matt Verderosa Assistant Video Director: Darryl Sanders

First Year of Football: 1888 **ACC Championships:** 6 Bowl Games: 36 (15-21) All-America Honors: 90

**CAROLINA HEAD COACHES** Coach Yrs W-L-T Tenure Hector Cowan 1889 (spring) 2-2-0 1 6-3-0 V.K. Irvine 1894 1 T.C. Trenchard 1895, 1913-15 4 26-9-2 Gordon Johnston 1896 1 3-4-1 W.A. Reynolds 1897-1900 27-7-4

Charles Jenkins 1901 1 7-2-0 H.B. Olcott 1902-03 11-4-3 2 R.R. Brown 1904 1 5-2-2 William Warner 1905 1 4-3-1 W.S. Keinholz 1906 1 1-4-2 1907 Otis Lamson 4-4-1 1 **Edward Green** 1908 1 3-3-3 A.E. Brides 1909-10 2 8-8-0 Branch Bocock 1911 1 6-1-1

W.C. Martin 1912 3-4-1 1 Thomas Campbell 1916, 1919 2 9-7-1 M.E. Fuller 1920 1 2-6-0 Bob & Bill Fetzer 1921-25 30-12-4 5 **Chuck Collins** 1926-33 8 38-31-9 Carl Snavely 1934-35, 1945-52 59-35-5 10

Ray Wolf 1936-41 6 Jim Tatum 1942, 1956-58 4 1943 Tom Young 1 Gene McEver 1944 1

George Barclay 1953-55 11-18-1 3 8 Jim Hickey 1959-66 36-45-0 Bill Dooley 1967-77 11 69-53-2 Dick Crum 1978-87 10 72-41-3 Carl Torbush 1997\*-2000 3 17-18-0 2001-06 John Bunting 6 27-45-0 28^-23-0

**Butch Davis** 2007-10 4 Assistant S&C Coaches: A.J. Blue, Simon Haake, Jon Heck, **Everett Withers** 2011 1 Larry Fedora 2012-18 Mack Brown 1988-97, 2019-21 14

**OVERALL RECORD** 737-560-54 \*Torbush coached Carolina's final game in 1997 ^16 wins later vacated due to NCAA penalty (revised

Mack Brown, 1988-97, 2019-Present

Carl Snavely, 1934-35, 1945-52

1. Mack Brown, 1988-97, 2019-Present

Carl Snavely, 1934-35, 1945-52

**CAROLINA HEAD COACHES MOST WINS** 

**CAROLINA HEAD COACHES MOST YEARS** 

record 12-23-0)

Dick Crum, 1978-87

Bill Dooley, 1967-77

Bill Dooley, 1967-77

Dick Crum, 1978-87

Larry Fedora, 2012-18

#### **FOOTBALL INFORMATION**

First Round NFL Draft Picks: 24

First Game: Nov. 12, 1927, UNC 27, Davidson 0 Stadium Capacity: 50,500

KENAN STADIUM INFORMATION

Surface: FieldTurf (artificial) new in 2019 Largest Crowd: 62,000 (vs. No. 2 FSU, 11/8/97

**Overall Record:** 317-197-16

#### POSTSEASON BOWL APPEARANCES

#### (36 total, 15 wins, 21 losses)

- 1947 Sugar, lost to Georgia, 20-10
- 1949 Sugar, lost to Oklahoma, 14-6
- 1950 Cotton, lost to Rice, 27-13
- 1963 Gator, defeated Air Force, 35-0
- 1970 Peach, lost to Arizona State, 48-26
- 1971 Gator, lost to Georgia, 7-3
- 1972 Sun, defeated Texas Tech, 32-28
- 1974 Sun. lost to Mississippi State, 26-24
- 1976 Peach, lost to Kentucky, 21-0
- 1977 Liberty, lost to Nebraska, 21-17
- 1979 Gator, defeated Michigan, 17-15
- 1980 Bluebonnet, defeated Texas, 16-7
- 1981 Gator, defeated Arkansas, 31-27
- 1982 Sun, defeated Texas, 26-10
- 1983 Peach, lost to Florida State, 28-3
- 1986 Aloha, lost to Arizona, 30-21
- 1993 Peach, defeated Mississippi St., 21-17
- 1993 Gator, lost to Alabama, 24-10
- 1994 Sun, lost to Texas, 35-31

38-17-3

19-17-3

6-3-0

1-7-1

7-6-0

45-43-0

99-64-1

99

72

69

59

45

14

11

10

10

- 1995 Carquest, defeated Arkansas, 20-10
- 1997 Gator, defeated West Virginia, 20-13
- 1998 Gator, defeated Virginia Tech, 42-3
- 1998 Las Vegas, defeated SDSU, 20-13
- 2001 Peach, defeated Auburn, 16-10
- 2004 Continental Tire, lost to Boston College, 37-24
- 2008 Meineke Car Care Bowl, lost to WVU, 31-30
- 2009 Meineke Car Care Bowl, lost to Pittsburgh, 19-17
- 2010 Franklin American Mortgage Music City Bowl,

defeated Tennessee, 30-27 (2OT)

• 2011 Advocare V100 Independence Bowl.

- lost to Missouri, 41-24
- 2013 Belk Bowl, defeated Cincinnati, 39-17 • 2014 Quick Lane Bowl, lost to Rutgers, 40-21
- 2015 Russell Athletic Bowl, lost to Baylor, 49-38
- 2016 Sun Bowl, lost to Stanford, 25-23
- 2019 Military Bowl, defeated Temple, 55-13
- 2020 Orange Bowl, lost to Texas A&M, 41-27
- 2021 Duke's Mayo Bowl lost to South Carolina, 38-21

#### **ACC CHAMPIONSHIPS**

1963 (shared, 9-2 overall, 6-1 ACC) • Hickey 1971 (9-3 overall, 6-0 ACC) • Dooley

1972 (11-1 overall, 6-0 ACC) • Dooley

1977 (8-3-1 overall, 5-0-1 ACC) • Dooley

1980 (11-1 overall, 6-0 ACC) • Crum

2015 Coastal (11-3 overall, 8-0 ACC) • Fedora 2022 Coastal (9-1 overall, 6-0 ACC) • Brown

### **ACC MEDIA PORTAL & ACC DIGITAL LICENSE**

ACC MEDIA PORTAL (Highlights & Press Conferences): The ACC will provide individual highlight packages from all ACC-controlled regular season football and men's basketball games to approved TV news affiliates for the 2021-22 seasons. Upon the conclusion of each game, highlights will be available for local TV news affiliates to download and use in televised news programming at no cost. Outlets may access the highlights, along with any weekly head coach press conferences, through the ACC Media Portal. The use of ACC game highlights provided through the ACC Media Portal remain subject to those restrictions outlined in the ACC News Access Guidelines. Interested affiliates should email licensing@catapultsports.com to register for the ACC Media Portal and for additional information. Approved affiliates will receive a confirmation email along with credentials to access the ACC Media Portal.

ACC DIGITAL LICENSE: Per the ACC News Access Guidelines, game footage (station shot or broadcast) may not be distributed through digital platforms without a license. The ACC and Catapult Sports offer a turnkey digital highlight license specifically designed for local TV affiliates. This license will cover the use of ACC game footage across official station websites, apps, and social media platforms. Distribution of in-game highlights on any platform during the broadcast window is strictly prohibited, regardless of a digital license. Interested affiliates should email <u>licensing@catapultsports.</u> com to receive more information or to purchase a digital license.

ACC DIGITAL CONTENT: Agencies with interest in accessing or licensing ACC digital content beyond what is provided for in the ACC News Access Guidelines and as set forth in the preceding paragraphs should contact Chad Swofford, Raycom Sports, at cswofford@raycomsports.com





# 2022 DEPTH CHART

#### **OFFENSE**

#### **Left Tackle**

- 72 Asim Richards (6-4.5, 315, Sr.)
- 78 Trevyon Green (6-7.75, 345, Fr.)

#### **Left Guard**

- 63 Ed Montilus (6-3.25, 315, Gr.)
- 57 Cayden Baker (6-6, 315, So.)

#### Center

- 65 Corey Gaynor (6-3, 305, Gr.)
- 68 Brian Anderson (6-2.5, 300, Gr.)

#### **Right Guard**

- 76 William Barnes (6-4, 320, Sr.)
- 52 Jonathan Adorno (6-4.25, 305, Jr.)

#### **Right Tackle**

- 75 Spencer Rolland (6-6.25, 310, Gr.)
- 55 Zach Rice (6-5, 320, Fr.)

#### **Tight End**

- 88 Kamari Morales (6-2.75, 245, Jr.) -or-
- 81 John Copenhaver (6-3, 240, So.)
- 18 Bryson Nesbit (6-5, 230, So.)

#### Quarterback

- 10 Drake Maye (6-4.5, 220, Fr.\*)
- 6 Jacolby Criswell (6-1, 225, So.)

#### **Running Back**

- 21 Elijah Green (6-0.25, 205, So.)
- 28 Omarion Hampton (6-0, 220, Fr.)
- 26 D.J. Jones (5-10.75, 205, Jr.) -or-
- 23 George Pettaway (5-10.75, 195, Fr.)

#### Wide Receiver

- 3 Antoine Green (6-2.5, 200, Sr.)
- 2 Gavin Blackwell (5-11.5, 180, Fr.\*)

#### **Wide Receiver**

- 11 Josh Downs (5-10.25, 175, Jr.)
- 8 Kobe Paysour (6-1.25, 185, Fr.\*)

#### **Wide Receiver**

- 5 J.J. Jones (6-2, 210, So.)
- 1 Andre Greene Jr. (6-2.5, 190, Fr.)

#### **DEFENSE**

#### Nose

- 98 Kevin Hester Jr. (6-4.75, 305, Jr.)
- 4 Travis Shaw (6-5.5, 355, Fr.) -or-
- 55 Keeshawn Silver (6-4.75, 315, Fr.\*)

#### 3 Tech

- 8 Myles Murphy (6-4, 305, Jr.)
- 5 Jahvaree Ritzie (6-4.5, 290, So.)
- 41 Kedrick Bingley-Jones (6-4, 315, So.)

#### **Power End**

- 25 Kaimon Rucker (6-2.25, 265, Jr.)
- 93 Jacolbe Cowan (6-4.5, 275, So.)

#### Jack

- 17 Chris Collins (6-4.25, 245, Gr.)
- 24 Malaki Hamrick (6-2.25, 215, Fr.)

#### Linebacker (Mike)

- 23 Power Echols (6-0.25, 225, So.)
- 44 Deuce Caldwell (6-0, 225, Fr.)

#### Linebacker (Will)

- 33 Cedric Gray (6-2, 230, Jr.)
- 11 RaRa Dillworth (6-1.25, 200, So.)

#### Cornerback

- 1 Tony Grimes (6-0.25, 195, Jr.)
- 29 Marcus Allen (6-1.5, 175, Fr.)

#### **Boundary Safety**

- 27 Gio Biggers (6-1.5, 200, Sr.)
- 2 Don Chapman (6-1.25, 195, Sr.)

#### Field Safety

- 9 Cam'Ron Kelly (6-1.5, 210, Sr.)
- 31 Will Hardy (6-2, 200, Fr.)

#### Cornerback

- 3 Storm Duck (6-0.75, 200, Jr.)
- 6 Lejond Cavazos (6-0.75, 190, So.)
- 14 Dontae Balfour (6-1, 180, Fr.\*)

- 16 DeAndre Boykins (6-0.5, 195, So.)
- 15 Dae Dae Hollins (6-1.25, 200, Sr.)

#### PRONUNCIATION GUIDE

Players	
Beau Atkinson	Во
Dontae Balfour	BAAL-fore
Kedrick Bingley-Jones	KEY-drick
Jefferson Boaz	BO-az
Tymir Brown	TY-meer
Lejond Cavazos	Legend cuh-VAH-sos
Ja'Qurious Conley	juh-QWAIR-ee-us
Jacolbe Cowan	COW-ihn
Tomari Fox	tuh-MAHR-ee
Antoine Green	ANN-twan
Trevyon Green	trey-vee-on
Omarion Hampton	oh-mar-ee-on
Malaki Hamrick	mahl-uh-kye
Justin Kanvuk	CAN-yook

Ben Kiernan	KEER-nehn
Ed Montilus	MAHN-tuh-luhs
Kamari Morales	kuh-MAHR-ee
Kobe Paysour	PAY-sore
Asim Richards	AH-sim
Jahvaree Ritzie	juh-VAR-ee
Spencer Rolland	RAHL-ind
Kaimon Rucker	KAY-mun
Jahlil Taylor	jah-LEEL
Ray Vohasek	vo-HAH-sick

#### **SPECIAL TEAMS**

#### Place-Kicker

98 - Noah Burnette (5-10.75, 175, So.)

#### **Kickoff Specialist**

98 - Noah Burnette (5-10.75, 175, So.)

#### Punter

- 91 Ben Kiernan (6-2, 215, Sr.)
- 92 Cole Maynard (6-1.25, 175, Fr.\*)

#### **Short Snapper**

- 62 Spencer Triplett (6-3.25, 235, So.)
- 61 Drew Little (5-11.5, 230, Sr.)

#### Long Snapper

- 61 Drew Little (5-11.5, 230, Sr.)
- 62 Spencer Triplett (6-3.25, 235, So.)

#### Holder

- 92 Cole Maynard (6-1.25, 175, Fr.\*)
- 91 Ben Kiernan (6-2, 215, Sr.)

#### Kickoff Return

- 23 George Pettaway (5-10.75, 195, Fr.)
- 31 Will Hardy (6-2, 200, Fr.)

#### **Punt Return**

- 11 Josh Downs (5-10.25, 175, Jr.)
- 9 Cam'Ron Kelly (6-1.5, 210, Sr.)
- \* redshirt freshman

SEASON & C	AREER START	S
Player, Pos	2022	Career
Asim Richards, OL		
Ray Vohasek, DL		
Tony Grimes, DB	10	27
Brian Anderson, OL	0	25
Storm Duck, DB		
Cam'Ron Kelly, DB		
Ed Montilus, OL	10	25
Myles Murphy, DL		
Antoine Green, WR	6	22
Cedric Gray, LB		
Josh Downs, WR	8	20
Don Chapman, DB		
Gio Biggers, DB		
Kaimon Rucker, DL		
Ja'Qurious Conley, DB		
Kamari Morales, TE		
Desmond Evans, LB		
DeAndre Boykins, DB	10	10
Power Echols, LB		
Corey Gaynor, OL Drake Maye, QB		
William Barnes, OL		
J.J. Jones, WR		
Spencer Rolland, OT		
Chris Collins, LB		٥
Noah Taylor, JACK		
Jahlil Taylor, DT		
Justin Olson, WR		
Ladaeson Hollins, DB		
Kevin Hester, DL		
Jahvaree Ritzie, DL		
Gavin Blackwell, WR		
Caleb Hood, RB		
Omarion Hampton, RB		
Jonathan Adorno, OL	2	2
Bryson Nesbit, TE	1	2
Kobe Paysour, WR	2	2
Elijah Green, RB	2	2
D.J. Jones, RB	1	1
Jacolby Criswell, QB	0	1



#### **ASSOCIATED PRESS POLL** RK W-L **POINTS** Georgia (62) 10-0 1574 1. Ohio State (1) 10-0 1501 3. Michigan 10-0 1453 4. TCU 10-0 1374 Tennessee 9-1 1341 6. LSU 8-2 1218 USC 7 9-1 1152 <u>Alabama</u> 8 1140 8-2 9. Clemson 9-1 1055 10. Utah 8-2 965 11 Penn State 8-2 882 12 8-2 856 Oregon 13. North Carolina 9-1 843 14 Ole Miss 8-2 797 15. Washington 8-2 693 648 16. UCLA 8-2 17. UCF 8-2 537 Notre Dame 18. 7-3 495 19. Kansas State 468 20. Florida State 7-3 386 8-2 21 Tulane 273 22 Cincinnati 8-2 237 23. Coastal Carolina 9-1 143 24 Oklahoma State 7-3 85 25. Oregon State 7-3 81

Others receiving votes: North Carolina State 77, Texas 65, UTSA 51, Troy 22, Duke 16, Liberty 15, Illinois 13, Minnesota 7, Florida 6, Boise State 5, South Alabama 1

COACHES POLL				
W-L	<b>POINTS</b>			
10-0	1572			
10-0	1509			
10-0	1445			
10-0	1377			
9-1	1332			
9-1	1214			
8-2	1199			
8-2	1122			
9-1	1059			
8-2	961			
9-1	904			
8-2	859			
8-2	828			
8-2	824			
8-2	670			
8-2	572			
7-3	547			
8-2	522			
7-3	412			
7-3	364			
8-2	236			
8-2	203			
9-1	179			
7-3	115			
7-3	89			
	W-L 10-0 10-0 10-0 10-0 9-1 9-1 8-2 8-2 9-1 8-2 8-2 7-3 8-2 7-3 8-2 7-3 8-2 8-2 7-3 8-2 7-3 8-2 7-3 8-2 8-2 7-3			

Others receiving votes: Texas 76; Oregon State 62; Illinois 48; Texas-San Antonio 40; Troy 32; Minnesota 30; Duke 24; Liberty 9; Pittsburgh 8; Kentucky 8; Florida 8; Boise State 5; Air Force 5; Wake Forest 3; South Alabama 2; Toledo 1.

#### **2022 CAROLINA FOOTBALL HONOR ROLL**

Mack Brown - Head Coach

Bear Bryant Award Watch List

Dodd Trophy Midseason Watch List

DeAndre Boykins - So. - RB

ACC Defensive Back of the Week (10/10, 10/17)

British Brooks - Gr. - RB

Doak Walker Award Watch List

Josh Downs - Jr. - WR

Biletnikoff Award Watch List

Maxwell Award Watch List

Preseason All-ACC (WR/Return Specialist)
Sporting News Preseason All-America 2nd Team
Phil Steele's Preseason All-America 3rd Team

Phil Steele's Preseason All-ACC 1st Team ACC WR of the Week (11/7, 11/14)

Corev Gavnor - Gr. - OL

Phil Steele's Preseason All-ACC 4th Team

Cedric Gray - Jr. - LB

ACC Linebacker of the Week (9/12)

Antoine Green - Sr. - WR

Phil Steele's Preseason All-ACC 3rd Team ACC Wide Reciever of the Week (10/31)

Tony Grimes - Jr. - DB

Lott Impact Award Nominee
Phil Steele's Preseason All-ACC 3rd Team

Omarion Hampton - Fr. - RB

ACC Rookie of the Week (9/12)

Cam'Ron Kelly - Sr. - DB

Phil Steele's Preseason All-ACC 3rd Team

Ben Kiernan - Sr. - P

Ray Guy Award Punter of the Week (9/13)

Drake Maye - Fr. - QB

Alexander Award Semifinalist

Davey O'Brien QB Class of 2022

Maxwell Award Semifinalist

Manning Award Watch List

ACC QB of the Week (9/6, 10/3, 10/17, 10/31, 11/7, 11/14)

ACC Rookie of the Week (9/6, 9/26, 10/3, 10/10, 10/17)

Davey O'Brien National QB of the Week (11/1, 11/15))

Davey O'Brien Great 8 List (9/6, 10/3, 10/17, 10/31, 11/7)

Maxwell Award Player of the Week (9/6, 11/1)

Manning Award "Star of the Week" (9/6, 10/3, 10/31, 11/14)

Walter Camp Offensive Player of the Week (11/13)

Myles Murphy - Jr. - DL

Bednarik Award Watch List

Nagurski Trophy Watch List

Outland Trophy Watch List Phil Steele's Preseason All-ACC 2nd Team

Ben Kiernan - Sr. - P

Ray Guy Award Watch List

Drew Little - Sr. - DS

Mannelly Award Watch List

Phil Steele's Preseason All-ACC 2nd Team

Noah Taylor - Gr. - Jack

Phil Steele's Preseason All-ACC 3rd Team

Ray Vohasek - SR - DL

Phil Steele's Preseason All-ACC 4th Team

# collegepressbox

collegepressbox is the official media website for Division I football. Access and download game notes, quotes, statistics, media guides, headshots, logos and more for all FBS schools, conferences, postseason games, awards and the College Football Playoff. For access, please register for an account at collegepressbox.com/register.





#### KOMAN GAME PLAN FOR SUCCESS

- The University of North Carolina football program has launched the Bill Koman Game Plan for Success to provide football student-athletes the skill set to thrive on and off the field, while providing resources to understand and effectively navigate potential name, image and likeness opportunities that may arise in the future.
- The Koman Game Plan for Success, which was created thanks to a generous gift from Jim and Jennifer Koman in honor of Jim's father Bill, follows the motto of the football program; attending Carolina is not a four-year decision, it's a 40-year decision. It provides training and support for football studentathletes throughout their time at Carolina and into their post-graduate lives. Programming centers on preparing student-athletes for their college career and beyond through academic assessment, study and learning skills preparation, leadership development, community involvement and opportunities.

#### **CHRIS SMITH FIELD AT KENAN STADIUM**

The Eddie and Jo Allison Smith Foundation made a transformational gift in 2020 to support the Carolina football program with resources to build on its recent success and secure future excellence. The field at Kenan Stadium is now Chris Smith Field, recognizing the Smith Family and their son Chris, a 1987 graduate of Carolina.
 The family foundation is headed by longtime Carolina leader and benefactor Eddie Smith Jr. '65 of Greenville, North Carolina, and was cofounded with his late wife Jo Allison Smith. Their gift will support staffing needs, fund facility improvements and help build an endowment to cover future operating costs.

#### **CAROLINA ALL-AMERICANS**

• The Carolina football program has developed 73 student-athletes, who combined to earn 90 All-America honors. Of those 90 honors, 20 were earned under Mack Brown's guidance. Of note, current cornerbacks coach Dre Bly garnered three first-team honors, two of which came with Brown at the helm.

#### KENAN FOOTBALL CENTER CONSTRUCTION

• The Kenan Football Center is getting an update with the addition of a new state-of-the-art training room and player's lounge. The 7,100-square-foot training room will have all the normal amenities along with an Alter G Treadmill and Hydrotherapy Room with hot and cold plunge pools and an underwater treadmill. The Player's Lounge will contain a sleep room with sleep pods, a recovery room with zero gravity and massage chairs, a study lounge, barber shop and an audio/video editing suite for NIL opportunities. The Player's Lounge will connect to an outdoor courtyard that will sit on top of the new training room. The patio

will have covered space for dining, grills and fire pits, a half-court basketball area and much more

#### **CAROLINA AND THE NFL DRAFT**

• The Carolina football program has produced 257 NFL Draft picks. Of those selections, the Tar Heels have produced 24 first-round selections, the most of any school in the state of North Carolina, ahead of NC State (18), Duke (6) and Wake Forest (5).

#### **FAMILY AFFAIR**

- The UNC football lettermen have taken to calling themselves the Carolina Football Family, and nowhere is that more evident than this year's roster. The 2022 Tar Heels have eight players who are sons of former Tar Heels, who all played for Mack Brown. In addition, cornerbacks coach Dre Bly is the uncle of freshman wide receiver Josh Downs.
- · As for the second generation Tar Heels, Jefferson Boaz's father Jay Boaz played for Coach Brown at UNC from 1991-94. Christopher Holliday is the son of Tar Heel great and current Associate Athletic Director for Football Corey Holliday (1990-93). Caleb and Kellan Hood are the sons of Errol Hood, who was recruited by Brown and played at UNC from 1998-2001. Drake Maye is the son of Mark Maye, who played for the Tar Heels from 1983-88, and the brother of Luke, a former Carolina basketball great from 2015-19. Deems May is the son of Deems May, who played with the Tar Heels from 1987-91, Jeffrey Saturday is the son of Jeff Saturday, who played at Carolina from 1994-97; and Will Crowley is the son of Pat Crowley, who spent his time at UNC from 1986-89.
- Thomas Flynn is the son of Keith Flynn, who played football at Carolina and is a 1983 grad.
- UNC currently has eight former players on staff that played for Coach Brown during his first stint in Chapel Hill. Six of the eight went on to play in the NFL. Tommy Thigpen (Co-DC/ ILB) and Dre Bly (CB) serve as assistant coaches, while Natrone Means joined the staff in 2021 as an offensive analyst. Corey Holliday serves as the Associate Athletic Director for Football, Rick Steinbacher is a Senior Associate A.D., who is the football sport administrator, and Kevin Donnalley who takes over as the Director of the Koman Game Plan for Success. In addition, **Dwight Hollier** is the department's Senior Associate A.D. for Student-Athlete Health, Well-Being and Program Outreach, while Clint **Gwaltney** is the Senior Associate A.D. for Event Management.
- In addition, Tar Heel great **Da'Norris Searcy** joined the staff to serve as the Director of Football Student-Athlete Development.

#### **MACK FACTS**

#### **ACTIVE CAREER WINS LEADER**

With 274 career victories, Mack Brown ranks second among active coaches. He trails Nick Saban at Alabama (277) and is followed by Brian Kelly at LSU (271), Kirk Ferentz at Iowa (196) and Willie Fritz at Tulane (193). Brown's 274 wins rank eighth on the NCAA all-time list for coaches with at least 10 years at an FBS institution. He has won 158 games at Texas, 99 at UNC, 11 at Tulane and six at Appalachian State.

#### ONE OF FIVE WITH A TITLE

Mack Brown is one of only five active head coaches who has won a National Championship. Brown, who won the title with Texas following the 2005 season, is accompanied by Jimbo Fisher (Texas A&M), Nick Saban (Alabama), Kirby Smart (Georgia) and Dabo Swinney (Clemson).

#### **BROWN BECOMES UNC'S WINS LEADER**

Mack Brown took over as the Tar Heels' alltime wins leader after the 20-17 victory over Duke on Oct 26, 2019. Brown surpassed Dick Crum, who posted 72 victories from 1978-87.

#### **10-WIN SEASONS**

Mack Brown has led his teams to 12 seasons of 10 or more victories during his career. He led UNC to three 10-win campaigns in his first stint with the program before guiding Texas to nine consecutive seasons of 10 wins or more. Brown posted his first 10-win season in 1993 and the Tar Heels went on to post 10 wins in 1996 and '97.

#### **BROWN IN THE POLLS**

Mack Brown-led teams have finished ranked in the final Top 25 polls 17 times during his coaching career. He led Texas to 12 Top-25 finishes and UNC to five. Of the 17 occasions, Brown's teams have finished in the Top 10 nine times, including six Top-5 finishes.

#### BROWN AND THE NFL DRAFT

Mack Brown has produced 140 NFL Draft picks, including 26 first-round selections and 19 second-round picks. During his first stint at UNC, Brown guided 64 players who would go on to be drafted, including nine first rounders and 10 second rounders. Of note, Brown's 1996 Carolina roster saw 22 players go on to have their names called at the NFL Draft.

2022 ACC STANDINGS	2022	ACC S	<b>TAND</b>	INGS
--------------------	------	-------	-------------	------

Atlantia	466	Overell
Atlantic	ACC	Overall
	W-L	W-L
Clemson	7-0	9-1
Florida State	5-3	7-3
NC State	3-3	7-3
Syracuse	3-3	6-4
Louisville	3-4	6-4
Wake Forest	2-4	6-4
Boston College	2-5	3-7
Coastal	ACC	Overall
	W-L	W-L
North Carolina	6-0	9-1
Duke	4-2	7-3
Pitt	3-3	6-4
Miami	3-3	5-5
Georgia Tech	3-4	4-6
Virginia	1-6	3-7
Virginia Tech	1-6	2-8

#### **ACC SCHEDULE**

Saturda	v. Nov.	19
Jaturua	y, 140v.	

outuracy, reov. 25
Duke at PittNoon (ACCN)
Louisiana at Florida StateNoon (RSN)
Virginia Tech at Liberty Noon (ESPN+)
Boston College at Notre Dame 2:30 p.m. (NBC)
Miami at Clemson 3:30 p.m. (ESPN)
NC State at Louisville3:30 p.m. (ACCN)
Coastal Carolina at Virginia 3:30 p.m. (RSN)
Georgia Tech at North Carolina 5:30 p.m. (ESPN2)
Syracuse at Wake Forest 8 p.m. (ACCN)

#### Friday, Nov. 25/Saturday, Nov. 26

NC State at North Carolina (F) 3:30 p.m. (ABC)
Florida at Florida State (F) 7:30 p.m. (ABC)
Georgia Tech at GeorgiaTBD
South Carolina at ClemsonTBD
Louisville at KentuckyTBD
Syracuse at Boston CollegeTBD
Wake Forest at DukeTBD
Pittsburgh at Miami TBD
Virginia at Virginia TechTBD

#### **ACC HONOR ROLL**

Quar	terbac	k of t	he W	eek
------	--------	--------	------	-----

Drake Maye ......9/6, 10/3, 10/17, 10/31

#### **Rookie of the Week**

Drake Maye ..... 9/6, 9/26, 10/3, 10/10, 10/17 Omarion Hampton ....... 9/12

#### **Defensive Back of the Week**

DeAndre Boykins ......10/10, 10/17

#### Linebacker of the Week

Cedric Gray ...... 9/12

#### Wide Receiver of the Week

Antoine Green	. 10/31
Josh Downs	11/7

#### TAR HEELS' TICKING ON OFFENSE

• Carolina's offense is once again among the top units in college football and ranks among the top programs nationally in numerous stat categories.

#3 Passing Efficiency	
#3 Passing Offense 341.6 ypg	
#4 Total Offense 505.5 ypg	
#6 Completion Percentage 68.8%	
#8 Third Down Conversion 51.5%	
#10 Scoring Offense 40.1 ppg	

#### RED ZONE EFFICIENCY

The Tar Heels have been deadly in the red zone this season. Carolina has scored on 43-of-47 possessions (91.5%) in the scoring area that didn't end in kneel downs, with 37 of those instances resulting in touchdowns (78.7%). That 78.7% clip ranks fifth nationally and fourth in the Power 5. On drives that Drake Maye has finished that didn't end in a kneel down, the Heels have scored TDs on 37-of-44 possessions (84.1%), which would lead the nation. In red zone trips, Maye has gone 42-of-63 for 352 yards and 22 TDs, to go along with five rushing TDs.

#### FOCUSED ON 4TH DOWN

UNC has been one of the most effective offenses on fourth down in the nation in 2022. The Heels have converted 16-of-23 fourth downs (69.6%). The 16 conversions include four TDs, nine that led to TDs, and one that ended a game. Drake Maye has gone 8-of-12 for 132 yards and four TDs on fourth down. He's also produced three rushing conversions, totaling 43 yards. Meanwhile, the Carolina defense has only allowed 12-of-24 fourth-down conversions (50%).

#### 600+/700+ YARDS OF TOTAL OFFENSE

- North Carolina has eclipsed the 600-yard mark seven times since the start of the 2019 season. The most recent occurrence came on Aug. 27 when UNC posted 608 yards against Florida A&M.
- The Tar Heels reached 700-plus yards twice during the 2020 season. Carolina had 742 yards against Wake Forest and set a program record with 778 yards at Miami.

#### 500+ YARDS OF TOTAL OFFENSE

• North Carolina has recorded 500-plus yards of total offense 23 times in 46 games dating back to the start of the 2019 season, including five of the 10 games in 2022. Carolina's offense recorded 500-plus yards five times in 2021, eight times in 2020 and five times in 2019.

#### **400+ YARDS OF TOTAL OFFENSE**

• North Carolina has notched 400-plus yards of total offense 37 times in 48 games dating back to the start of the 2019 season, including nine of the 10 games in 2022. Carolina's offense recorded 400-plus yards 10 times during both the 2019 and 2020 seasons and eight times in 2021.

#### **30+ POINTS IN 32 OF LAST 48 GAMES**

• North Carolina's offense has scored 30 or more points in 32 of the last 48 games dating back to the start of the 2019 season. The Tar Heels have reached 30-plus points in nine of 10 games in 2022.

#### **40-OR-MORE POINTS SINCE 2019**

• North Carolina has scored 40 or more points 18 times since the start of the 2019 season. The Tar Heels have reached 40-plus points in four games in 2022. UNC scored 40 or more points six times in 2020 and three times in 2021.

#### **50-POINT GAMES SINCE 2019**

 Carolina has scored 50 or more points in 11 games since the start of the 2019 season. UNC scored 56 points in the 2022 season opener against Florida A&M and 63 the following week at App State.

#### **OFFENSE CONTINUES TO SHINE**

- Carolina has posted three of the top five total offense performances in program history since head coach Mack Brown and offensive coordinator Phil Longo arrived in Chapel Hill in
- The 2022 version of Carolina's offense is currently putting up 505.5 yards per game, the second highest average in program history.
- The Tar Heels set the school record in 2020 with 556.6 yards per game behind an offense that featured five future NFL play makers: QB Sam Howell, running backs Michael Carter and Javonte Williams, and wide receivers Dyami Brown and Dazz Newsome.

#### **TOTAL OFFENSE PER GAME AVERAGE**

Rk	. Year	Yards
1.	2020	556.6
2.	2015	486.9
3.	2012	485.6
4.	2019	474.0
5.	2021	468.3

#### **DON'T BLINK**

• North Carolina has produced the top two single-game total offense figures in program history and seven of the top-21 since Brown and Co. returned in 2019.





#### **TOTAL OFFENSE SINGLE-GAME HIGHS**

778 at Miami, 2020	W, 62-26
742 vs. Wake Forest, 2020	W, 59-53
721 vs. Old Dominion, 2013	W, 80-20
714 vs. Maryland, 1993	W, 59-42
704 vs. Duke, 2015	W, 66-31
699 vs. Virginia, 2021	W, 59-39
675 vs. VMI, 1969	W, 61-11
656 vs. Virginia Tech, 2020	W, 56-45
654 vs. Western Carolina, 2018	W, 49-26
643 vs. Army, 1982	W, 62-8
637 vs. Ohio, 1995	W, 62-0
635 vs. James Madison, 2016	W, 56-28
620 at NC State, 2019	W, 41-10
616 vs. Duke, 1970	W, 59-34
613 vs. The Citadel, 1986	W, 45-14
611 vs. Western Carolina, 2017	W, 65-10
608 vs. Florida A&M, 2022	W, 56-24
607 vs. Georgia State, 2021	W, 59-17
605 at Duke, 1986	W, 42-35
604 vs. Virginia, 1935	W, 61-0
600 vs. Virginia, 1943 (Norfolk	)W, 54-7

#### **EXPLOSIVE PLAY OFFENSE**

- In 2021, Carolina led the ACC with eight plays of 60 or more yards, 13 plays of 50+ yards, 22 plays of 40+ yards and 42 plays of 30+ yards.
- Between 2019 and 2021 under the direction of offensive coordinator Phil Longo, UNC's offense led the ACC in plays of 20+ yards (257), 30+ yards (124), 40+ yards (66) and 50+ yards (38).
- Carolina ranks in the top-2 in the ACC thus far in 2022 in all aforementioned long scrimmage play categories.

#### THE MARVELOUS MR. MAYE

- Drake Maye leads the nation in passing touchdowns (34), total offense (399.6), ranks second in passing yards per game (341.2) and third in passing efficiency (178.9).
- The redshirt freshman is tied for first nationally with 39 total touchdowns (34 pass, 5 rush) and 236 points accounted for in 2022.
- Maye leads the ACC in all five categories.

#### MAYE ON FOURTH DOWN

• Maye is 8 of 12 passing for 132 yards and four touchdowns on fourth down this season. He also has three conversions on the ground for 43 yards.

#### MAYE IN THE RED ZONE

• Maye's 22 touchdown passes in the red zone are tied for first in the Power 5 with USC's Caleb Williams. He has also added five rushing scores in the red zone for 27 total TDs.

#### MAYE'S MASTERCLASS

- Drake Maye has been responsible for 39 touchdowns (34 pass, 5 rush) in 10 games this season, the fewest games ever by a Tar Heel to account for 39 TDs in a season.
- Maye has posted five games with 5 or more TDs responsible for in the first 10 starts of his

career. That figure is already the UNC all-time record and is the only player to do it in one season.

- Maye has produced five games with 350 pass yards and three pass TDs. The rest of the ACC has three combined.
- Out of Maye's 34 TD passes, nine have come with the game tied and 14 have come when the Heels were trailing.
- Maye has gone 139-of-195 (71.3%) for 1,975 yards and 23 TDs when UNC was tied or trailing this season
- Maye leads the nation in second-half comeback victories with six.
- Maye has gone 51-of-75 for 834 yards and seven TDs when tied or trailing in the second half. His 92.0 QBR ranks fourth nationally.

#### A LIST OF ONE

- In the past 15 years, Drake Maye is the only QB to have three-straight games with 3 TDs, 0 INT, 70% completions, 250 passing yards and 50 rushing yards.
- The only QBs to do it in back-to-back games are Bo Nix, Jalen Hurts, JT Barrett, Marcus Mariota, Robert Griffin III and Joe Webb.
- Maye is the only ACC player in the last 25 years with four-straight games with at least 300 passing yards and 50 rushing yards. He did it against Virginia Tech, Miami, Duke and Pitt, and was seven passing yards away from doing it for a fifth-straight game against UVA. Maye accomplished the feat again at Wake Forest.

#### **DUAL THREAT**

• Drake Maye is currently averaging 341.2 passing yards per game and leads UNC in rushing with 584 yards (58.4 ypg). The last two QBs who averaged over 300 passing yards per game, while leading their team in rushing were Patrick Mahomes in 2016 and Johnny Manziel in 2013.

#### PFF GRADES MAYE NO. 1

- Drake Maye is currently the highest graded quarterback in the country according to Pro Football Focus (PFF) with a 92.5 mark.
- According to PFF, his 32 big-time throws are 10 more than any other Power 5 quarterback, while his 417 rushing yards after contact are the 2nd-most among Power 5 QBs.

#### ON PACE TO SET ACC RECORDS

Most Passing TDs Through 10 Games		
2022	Drake Maye	34
2021	Kenny Pickett	32
2021	Sam Hartman	30
2019	Sam Howell	29
2013	Jameis Winston	28

#### **Most Passing TDs Through 11 Games**

Most rassing 105 Hillough 11 dailles		
2022	Drake Maye	??
2021	Kenny Pickett	36
2021	Sam Hartman	33
2013	Jameis Winston	32
2019	Sam Howell	32

# Most Games with 5 Total TDs In a Season - ACC Last 25 Years

2016	Lamar Jackson	5
2013	Tajh Boyd	5
2022	Drake Maye	5<<
>> Most in a season in UNC history		

#### 280+ PASSING YARDS, 2+ TDS

- Drake Maye has thrown for 280+ yards & 2+ TDs in all 10 games this season. Since 2004, no other ACC QB has done that in any 8-game stretch, much less 10, and no true or redshirt freshman has done it at any FBS school.
- In the playoff era, only two QBs have longer streaks:

Bailey Zappe (W. Kentucky)	14 (2021)
Baker Mayfield (Okla.)	12 (2016-2017)

#### POWER 5 QBS TOTAL OFFENSE PER GAME

- 1. Drake Maye, UNC (399.6 ypg)
- 2. Michael Penix Jr., UW (368.6 ypg)
- 3. Hendon Hooker, Tenn. (329.3 ypg)

#### POWER 5 QBS PASSING YARDS PER GAME

- 1. Michael Penix Jr., UW (364.0 ypg)
- 2. Drake Maye, UNC (341.2 ypg)
- 3. Will Rogers, Miss. State (317.3 ypg)

#### **POWER 5 QBS PASSING TDS**

- 1. Drake Maye, UNC (34) C.J. Stroud, OSU (34)
- 3. Caleb Williams, USC (31)

#### POWER 5 QBS TDS RESPONSIBLE FOR

- 1. Drake Maye, UNC (39) Bo Nix, Oregon (39)
- 3. Caleb Williams, USC (37)

#### POWER 5 QBS PASS EFFICIENCY

- 1. C.J. Stroud, OSU (188.2)
- 2. Hendon Hooker, Tenn. (181.8)
- 3. Drake Maye, UNC (178.9)

# POWER 5 QBS WITH BACK-TO-BACK 250 YARD. 4 TD GAMES THIS SEASON

- 1. Drake Maye, UNC
- 2. C.J. Stroud, OSU
- 3. Will Rogers, Miss. St.
- 4. Jason Bean, KU

#### **CAROLINA RECORDS**

- Maye's 3,412 passing yards are the most in the first 10 games of a UNC single season. The previous high was Sam Howell's 3,129 yards in
- Equaled the UNC freshman record with 5 TD passes against FAMU, Notre Dame and Pitt.
- His 34 completions against Pitt are the most ever by a Tar Heel freshman QB and the highest figure by a UNC signal caller since Nathan Elliott had 34 at Syracuse in 2018.. The previous rookie record was 33 by Sam Howell in 2019.
- Maye is the second UNC QB to ever have 380 passing yards and 70 rushing yards in a game. The other was Marquise Williams who went for





390 passing yards and 73 yards on the ground versus Georgia Tech in 2014.

• There have been nine games when a QB threw for 300 and ran for 70 in program history. Maye has four of them in 2022 (App State, Virginia Tech, Duke, WF). Sam Howell did it three times in 2021 (Georgia State, Virginia, Notre Dame) and Marquise Williams twice (the aforementioned GT game and Notre Dame in 2014).

#### **UNC QB LEADERS**

UNC QBs Most Yards per game		
Maye, 2022	341.2	
Howell, 2020	298.8	
Trubisky, 2016	288.3	
Howell, 2019	280.1	
Renner, 2012	279.7	

#### MAYE'S FIRST TWO GAMES

- Drake Maye is one of only four QBs over the last 15 years to post nine TD passes and 0 INTs in their first two career starts.
- The others are Cole McDonald (Hawaii, 2018), Nic Shimonek (Texas Tech, 2017) and David Johnson (Tulsa, 2008).
- Maye's 9 TD passes were the most through a team's first 2 games by any ACC player since 2000.
- The only ACC player in the last 15 years with more TD responsible for through 2 games than Maye's 10 was Lamar Jackson in 2016 with 13.
- Maye's nine TD passes were the most ever by a UNC QB in the first two games of a season.

# Most TD Passes by P5 Frosh in 1st 2 Games of Season – Since 2000\*

Jeason	JIIICC 2000	
2022	Drake Maye, UNC	9
2020	Spencer Rattler, OKLA	8
2007	Sam Bradford, OKLA	8
2000	Philip Rivers, NCST	8

<sup>\*</sup>Includes true and redshirt freshmen

#### **ALL IN THE FAMILY**

- The Maye family is starting to stake claim as the first family of Carolina Athletics.
- Drake Maye's father, Mark started 22 games at quarterback from 1986-87.
- Brother, Luke, was a star basketball player at UNC from 2016-19 that famously hit the gamewinning jump shot with 0.3 seconds left to topple Kentucky in the 2017 NCAA Elite 8.
- Additionally, brother, Cole, won an NCAA baseball title at Florida, while Mom, Aimee, attended UNC and brother, Beau, is currently enrolled at the university and will play basketball for the Tar Heels in 2022-23.

#### COACH BROWN ADDED TO WATCH LISTS

• Mack Brown has guided the Tar Heels to the top of the Atlantic Coast Conference's Coastal Division and as a result has been included on the watch list for the Dodd Trophy and the Paul "Bear" Bryant Coach Of the Year Award.

#### ID & AC

- Josh Downs and Antoine Green have become a lethal wide receiver combination in 2022.
- Downs leads the ACC and is tied for third nationally with 11 receiving touchdowns despite playing two less games than the other chart toppers.
- Downs 74 receptions lead the ACC and are tied for third among Power 5 receivers despite playing two less games than the other pass catchers.
- Downs tops the conference with five games of 100 or more receiving yards, while his 166 yards at Virginia is the second highest singlegame total this season.
- Downs 15 catches at Virginia is the most in the ACC in a game in 2022.
- Downs set the ACC record for most receptions in a three-game span with 37 over the last three games, passing Ervin Phillips of Syracuse, who had 36 over three in 2017.
- Green's 180 yards against Pitt is the top single-game total in the ACC this fall, and he ranks third with three games of 100+ receiving yards.
- Green's six receiving TDs are tied for fifth in the ACC.
- Green leads the ACC and is tied for second nationally with five catches of 50 or more yards and his 22.6 yards per reception lead the nation among receivers with at least 30 catches.

#### 10+ CATCHES BY 2 PLAYERS IN SAME GAME

- Josh Downs and Antoine Green became the first pair of receivers in North Carolina program history to have 10 or more catches in the same game against Pitt on Oct. 29.
- Downs had 11 catches for 102 yards and two touchdowns, while Green had 10 receptions for 180 yards and two TDs.
- They are also the first set of UNC receivers to notch 100 yards in back-to-back games.
- Downs had 126 yards, while Green added 112 yards at Duke on Oct. 15.

#### **TOP POWER 5 WR SCORING DUOS**

1.	Hyatt/Keyton, Tenn 19
	Harrison/Egbuka, Ohio State 19
3.	Downs/Green, UNC 17
4.	Jones/Durham, Purdue 16
5.	Cowing/McMillan, Arizona 15
	Banks/Perry, Wake Forest 15
7.	Sanders/Worthy, Texas 14
8.	Ducking/Thomas, Miss State 13
9.	McMillan/Odunze, Wash 12

#### JOSH "TOUCH" DOWNS

- Downs has 21 touchdowns over his last 22 games going back to the Orange Bowl at the end of the 2020 campaign.
- His 22 career receiving touchdowns rank second in program history. He needs just three more TDs to tie Quinshad Davis' school record of 25.

- In 2021, Downs registered at least eight catches and a TD in eight-straight games. That was the longest streak since Fresno State's Davante Adams did it in nine-straight games in 2013.
- Downs' streak of eight-straight games with a receiving TD was tied for the third longest stretch in ACC history.
- Clemson's DeAndre Hopkins set the record with 10 in a row in 2012 that broke the mark of nine that was set by Virginia's Herman Moore in 1990. Wake Forest's Sage Surratt (2018-19) and NC State's Bryan Underwood (2012) also put together eight-game streaks in the last decade.

#### TALENTED TIGHT END TRIO

- Carolina is blessed with an outstanding tight end room in 2022 and are led by the threesome of John Copenhaver, Kamari Morales and Bryson Nesbit.
- The trio have combined for 56 receptions, 806 receiving yards and seven receiving TDs.
- Nesbit has 23 catches for 342 yards and three TDs, while Morales has 22 catches, 267 yards and four touchdowns. Copenhaver averages 17.9 yards on 11 catches for 197 yards.

#### MORALES SETS UNC TIGHT END TD RECORD

• Kamari Morales has scored more touchdowns than any other Carolina tight end in program history. He set the record with his 10th career TD at Duke on Oct. 15.

Player, Years	TDs
Kamari Morales, 2019-22	10
Tony Blanchard, 1968-70	9
Ken Taylor, 1970-72	9
Brandon Fritts, 2015-18	9
Eric Ebron, 2011-13	8
Mike Chatham, 1978-80	8

#### **FANTASTIC FRESHMEN**

- Omarion Hampton's seven total TDS (six rush, one rec) are the most among all freshman running backs in the ACC.
- WRs Gavin Blackwell and Kobe Paysour have combined to catches 35 passes for 391 yards and four TDs. Paysour has 21 catches for 220 yards and three TDs, while Blackwell has made 14 catches for 171 yards and a score.
- DB Will Hardy has 16 tackles and joins Cedric Gray as the only two players on the team with an interception, a fumble recovery and a forced fumble.

#### JUST CALL HIM "AWESOME" RICHARDS

- UNC left tackle Asim Richards leads all ACC tackles with 472 snaps this fall and has only allowed one sack this season.
- Richards and Syracuse's Dakota Davis are the only two ACC tackles that have played 300+ snaps and only allowed one sack in 2022.





TAR HEELS IN THE NFL		
Name	at UNC	Team
Giovani Bernard	. 2010-12	Tampa Bay
Dyami Brown	. 2018-20	Washington
Michael Carter	. 2017-20	N.Y. Jets
Ty Chandler	. 2021	Minnesota
Myles Dorn	. 2016-19	Minnesota
Joshua Ezeudu	. 2018-21	N.Y. Giants
Tomon Fox	. 2016-21	N.Y. Giants
Charlie Heck	. 2016-19	Houston
Cole Holcomb	. 2015-18	Washington
Mack Hollins	. 2013-16	Las Vegas
Sam Howell	. 2019-21	Washington
James Hurst	. 2010-13	. New Orleans
Marcus McKethan	. 2017-21	N.Y. Giants
Kyler McMichael	. 2019-21	Buffalo
Robert Quinn	. 2008-10	Philadelphia
Andre Smith	. 2015-17	Buffalo
M.J. Stewart	. 2014-17	Houston
Chazz Surratt	. 2016-20	N.Y. Jets
Mitch Trubisky	. 2014-16	Pittsburgh
Antonio Williams	. 2018-19	N.Y. Giants
Javonte Williams	. 2018-20	Denver

#### **GRAD TRANSFERS**

- North Carolina added three graduate transfers that have made immediate impacts during the 2022 season.
- OL Corey Gaynor played in 38 career games at Miami, starting 28 along the interior offensive line. He had a string of 27 consecutive starts snapped after suffering a season-ending injury in the third game of the 2021 season. He has started every game at center in 2022.
- OL Spencer Rolland joined the Tar Heels this summer after graduating from Harvard with a degree in mechanical engineering and a minor in astrophysics. He started 20 games on the offensive line at Harvard. He has started seven games at right tackle for the Tar Heels.
- JACK Noah Taylor played in 44 career games at Virginia, making 31 starts. Taylor posted 170 tackles, 13.5 sacks, 30 TFL, two forced fumbles, three INTs and 13 PBU over the last three seasons in 35 games.
- Taylor started the first eight games before suffering a season-ending injury in the Pitt game. He played a key role in making the gamesaving stop at the goal line on App State's twopoint attempt that secured a 63-61 UNC win. He contributed 3.5 sacks and 6.0 TFL in 2022.

#### **FIND A WAY**

- UNC's defense is giving up 31.3 ppg over all games this season, but they've tightened up during conference play. The Heels are only allowing 25.8 ppg in league play.
- · Carolina has given up just 55 points in the second half during ACC play (9.2 ppg), which ranks second in the conference behind FSU (9.1 ppg). They're even better when they get to the fourth quarter, when they've only allowed 24 points in the six league games or 4 ppg in that quarter.

#### GRAY LEADING THE WAY

- Junior linebacker Cedric Gray tops the ACC and ranks second in the FBS with 10.8 tackles per game, while his 108 total tackles are the most by a player in the Power 5 conferences.
- His career-high 16 tackles at Virginia is tied for the most in the ACC this season. Ryan Smenda Jr. of Wake Forest and Charlie Thomas of Georgia Tech also have 16 stops in a game.
- Gray has five games this season with 13 or more tackles, leads Carolina with 7.5 TFL and also has four breakups, three hurries, two interceptions, two forced fumbles, a fumble recovery and a sack to his credit in 2022.

#### **ROAD WINS**

- After not picking up a road win in 2021, Carolina is a perfect 6-0 on the road this fall. The Tar Heels have won back-to-back road games three times this year. First it was non-conference games against App State and Georgia State, later it was conference games against Miami and Duke and now, it was Virginia and Wake Forest.
- UNC is 6-0 in true road games for the first time UNC's Record in Games... in program history.
- · The six consecutive road wins is the secondlongest active streak in the nation, trailing Georgia's streak of 10.
- The current six-game winning streak is the longest on the road for UNC since winning nine in a row between 2014-16.

#### **VICTORY BELL REMAINS IN CHAPEL HILL**

- Carolina became bowl eligible for the fourth- UNC's Record When Allowing... year in a row under head coach Mack Brown with the 38-35 win at Duke.
- The Tar Heels have won four-straight games over Duke, the longest streak since winning eight in a row from 2004-11.
- Brown has won 12 in a row over the Blue Devils UNC's Record When... and is 12-2 all-time against Duke.

#### HEELS WIN FOURTH STRAIGHT OVER 'CANES

- Carolina put together its longest drive of the year that consumed 8:21 of the fourth quarter over 18 plays and 81 yards that culminated with a 19-yard FG from Noah Burnette.
- The Tar Heels gave up seven points in the second half, a week removed from shutting out Virginia Tech in the second half.
- Carolina surrendered only 41 rushing yards to Miami, the fewest since Virginia ran for 24 yards in 2021.
- Caleb Hood started at running back for the second-straight game and had a career-high 13 carries for a game-high 74 yards. The Tar Heels outgained Miami on the ground, 161-41.
- Power Echols recorded a career-high 14 tackles to top his previous best 11 stops earlier this season against Notre Dame.
- Cedric Gray also notched double figures in tackles with 13 stops, his fourth game with 10 or more tackles this season. He also forced his second fumble of his career in the fourth

TAR HEEL TRENDS				
	2022	2021	Streak	
August/September	3-1	2-2	L1	
October	4-0	2-2	W4	
November	2-0	2-2	W2	
December/January	0-0	0-1	L2	

#### **UNC's Conference Record...**

at home	2-0	3-1	W3	
on the road	4-0	0-4	W4	

#### **UNC's Non-Conference Record...**

at home	1-1	3-0	L1	
on the road	2-0	0-1	W2	
neutral	0-0	0-1	12	

#### UNC vs. Ranked Opponents...

overall	0-0	1-3	L2	
at home	0-0	1-0	W1	
on the road	0-0	0-3	L3	
neutral	0-0	0-0	L2	
vs. Top 10	0-0	1-1	W1	

decided by 7 pts or less	6-0	2-3	W6	
decided by 3 pts or less	5-0	2-0	W7	

#### UNC's Record When Scoring...

less than 21 points	0-0	0-1	L2	
21 or more points	8-1	6-4	W5	
24 or more points	8-1	6-2	W5	
30 or more points	8-1	6-2	W5	

less than 21 points	1-0	3-1	W4	
21 or more points	5-1	3-5	W3	
24 or more points	7-1	3-4	W4	
30 or more points	4-1	3-5	W3	

UNC scores first	5-1	5-2	W3	
Opponent scores first	4-0	1-5	W4	
Leading after 1Q	6-1	6-3	W4	
Trailing after 1Q	2-0	0-5	W2	
Leading at halftime	5-0	4-0	W22	
Trailing at halftime	3-1	2-7	W3	
Leading after 3Q	5-0	5-1	W6	
Trailing after 3Q	2-1	1-6	W2	

#### UNC's Record With...

	less than 300 yards	0-0	0-0	L2	
	400+ yards total offense	9-0	5-3	W9	
	500+ yards total offense	5-0	4-1	W7	
	600+ yards total offense	1-0	2-0	W7	
	less than 100 yards rush	1-1	0-2	W1	
	150+ yards rushing	7-0	5-2	W7	
	200+ yards rushing	2-0	5-3	W2	
	250+ yards rushing	1-0	3-1	W1	
	less than 200 yards pass	0-0	1-1	L1	
•	200+ yards passing	9-1	5-6	W6	
	300+ yards passing	6-1	3-2	W5	
	350+ yards passing	5-0	1-0	W7	
	400+ yards passing	1-0	1-0	W3	
	450+ yards passing	0-0	0-0	W1	





#### **UNC SCHEDULE NOTES**

Florida A&M: Carolina opens a season at home against a non-conference opponent for the first time since welcoming Cal to Kenan Stadium for the 2017 season. This will be the first meeting between the two schools.

Appalachian State: This is the third time these two in-state rivals have faced off, however, 2022 marks the first game ever played in Boone, N.C. Carolina won 56-6 in 1940, while the Mountaineers picked up a 34-31 win in 2019 in the series.

**Georgia State:** The Tar Heels are visiting the Panthers as the second game of a home-and-home series. Carolina won 59-17 in Chapel Hill last year in the first meeting between the two programs.

**Notre Dame:** The Tar Heels and Fighting Irish go head-to-head for the third year in a row. Notre Dame won last fall at home, 44-34, and 31-17 in Chapel Hill in 2020.

Virginia Tech: This is the 19th straight year that Carolina and Virginia Tech will face each other as league opponents. The Tar Heels won 56-45 the last time the Hokies visited Chapel Hill in 2020.

**Miami:** Carolina has won the last three meetings with the Hurricanes, including a 62-26 victory at Miami in 2020.

**Duke:** Mack Brown has won 11 straight games against the Blue Devils. The streak includes games from 1990-97 and has continued with victories since his return to Carolina in 2019, 2020 and 2021.

**Pitt:** The Panthers visit Kenan Stadium for the first time since 2018. UNC has won all six meetings at home against Pitt.

Virginia: The Tar Heels earned their first win against the Cavaliers since 2016 with a 59-39 victory last fall in Chapel Hill. The 2022 game will mark the 127th edition of the South's Oldest Rivalry.

Wake Forest: Carolina and Wake will play a conference game in Winston-Salem for the first time since 2012. The 2019 game was a non-conference matchup. This season also marks the first time the two have played in four-straight seasons since 2001-04

Georgia Tech: Similar to Pitt, the Yellow Jackets will play in Chapel Hill for the first time since 2018. Nov. 19 will be the latest date in the calendar these two rivals will have ever faced each other. The previous latest date was Nov. 17, 2007.

**NC State:** The Carolina-State game remains on Thanksgiving weekend. The Tar Heels won 48-21 in the last meeting at Kenan Stadium in 2020.

• DeAndre Boykins became the first Tar Heel to have an interception and a sack in the same game since Jeremiah Gemmel at Pitt in 2021.

#### HIGHLIGHTS FROM WIN OVER THE HOKIES

- Carolina gave up only 273 yards to Virginia Tech, the fewest since Georgia State gained 271 in the second game of the 2021 season.
- The 273 yards was also the fewest surrendered to an ACC opponent since holding Syracuse to 202 yards in the 2020 opener.
- Drake Maye completed nine passes of 20 yards or longer (including five of at least 25 yards). By comparison, Virginia Tech completed just one pass longer than 14 yards.
- Maye outgained the Hokies, 436 to 273, in total offense.
- Maye led UNC in rushing with 73 yards. He's the first UNC quarterback to lead the team in rushing yards in consecutive games since Marquise Williams in 2014 against Virginia Tech and Notre Dame.
- Josh Downs made eight catches for a seasonhigh 120 yards.
- Ten different Tar Heels caught passes.

#### **UNC-APP STATE SUPERLATIVES**

- The 124 combined points were the most ever scored in both a UNC and App State game.
- The 63 points were the most scored by UNC in a single game since 2017 against Western Carolina.
- Filling in for the injured Josh Downs, redshirt freshman Kobe Paysour earned his first career start at wide receiver and notched game highs with eight receptions and 98 yards and scored his first career touchdown.
- Sophomore J.J. Jones recorded a career-high four receptions and 69 yards, and also scored his first career touchdown.
- Sophomore Caleb Hood led the Tar Heels with a career-high 87 rushing yards, had one reception for 22 yards and had a game-high 109 all-purpose yards.
- Hood's 71-yard rush in the fourth quarter was the longest by a Tar Heel since Dazz Newsome had an 84-yard touchdown run at Duke in 2018.
- True freshman RBs Omarion Hampton and George Pettaway each found the end zone against App State and have combined for seven rushing TDs in three games this season.
- Cedric Gray set a new career high with 14 tackles and had his third career interception.

#### **FOURTH QUARTER FIREWORKS**

- 10 total TDs were scored in the fourth quarter between Carolina and App State.
- 62 total points scored, the most in a 4th quarter in FBS history.
- 5 TDs scored in final 3 minutes.

#### **CAROLINA ROLLS OVER RATTLERS**

• In the first ever meeting between Carolina and Florida A&M on the football field, the Tar Heels rolled up 608 yards of total offense in a

56-24 season-opening victory in week zero of the college football season.

- Drake Maye earned his first career start at QB and responded by completing 29 of 37 attempts for a career-high 294 yards and five touchdowns. He also added a career-high 55 rushing yards on four carries.
- Eleven Tar Heels made their first ever starts at Carolina. Notable performances included 10 tackles and two TFL for linebacker Power Echols, 36 yards and a TD for wide receiver Gavin Blackwell and four tackles from sophomore DeAndre Boykins.

#### SHARING THE WORK LOAD

- For just the fourth time since 1972, Carolina saw four players rush for 50 yards in the Florida A&M game.
- Omarion Hampton (101), Elijah Green (69), Drake Maye (55) and George Pettaway (51) all notched more than 50 yards on the ground.
- The other three occurrences came in 1972 vs. Clemson, 1982 vs. Army and 2012 vs. Idaho.

#### 1K X 1K

- North Carolina, Alabama, Kentucky and Ohio State were the only four Power 5 programs to have a 1,000-yard rusher and 1,000-yard receiver in 2021.
- Josh Downs set a school record with 1,355 receiving yards, while Ty Chandler had 1,092 rushing yards in his only season in Chapel Hill.

#### **1K RECEIVERS**

• North Carolina has had four 1,000-yard receivers over the last three seasons, which is tied for the second most nationally. Dyami Brown did it two times in 2019 and '20, while Dazz Newsome reached the mark in 2019. Josh Downs eclipsed 1,000 yards in 2021.

#### DOWNS SHATTERS UNC RECEIVING RECORDS

- Josh Downs enjoyed a record-setting season during his 2021 sophomore campaign. He shattered UNC program records with 101 receptions and 1,335 receiving yards last fall.
- Downs became just the fourth player in ACC history to notch 100 receptions in a single season

#### **ACC RECEPTIONS LEADERS**

#### Rk. Player, Team, Year Receptions

- 1. Jamison Crowder, Duke, 2013 . . . . 108
- 2. Steve Ishmael, Syracuse, 2017 . . . . 105
- 3. Sammy Watkins, Clemson, 2013 . . 101

  Josh Downs, North Carolina, 2021 101
- 5. Rashad Greene, Florida State, 2014. 99

#### **GROUND GAME**

- North Carolina led the ACC in rushing yards in both 2020 and 2021.
- North Carolina's rushing attack has produced four 1,000-yard performances over the last three seasons. If you include Sam Howell, who rushed for over 1,000 yards prior to sack





yardage, Carolina's five 1,000-yard rushers are the most nationally over the last three seasons.

- Grad transfer running back Ty Chandler earned All-ACC second-team honors in 2021 by rushing for a team-high 1,092 yards. He ranked fourth in the ACC with 84.0 rushing yards per game and third with 13 rushing touchdowns.
- Michael Carter (1,245) and Javonte Williams (1,140) both went over 1,000 yards during Carolina's record-setting offense in 2020.
- Carter went for 1,003 rushing yards in 2019.

- Since the return of Mack Brown to take over the UNC program in 2019, Carolina owns a 30-18 overall record.
- So far in 2022, Carolina has won six games that were decided by seven points or less, including five by three points or less.
- 11 of the 18 losses have been by seven points or less with three setbacks coming in overtime.
- The first two losses in 2020 came by a mere three points at FSU and at Virginia.
- Nine of Carolina's 13 games in 2019 were decided by seven points or fewer. That was the most by any team in the AP Poll era going back to 1936
- UNC lost 43-41 in six overtimes at Virginia Tech in the longest game in ACC history.
- The Tar Heels also lost twice in overtime on the road at Pitt, 34-27 (2019) and 30-23 (2021).

#### **KIERNAN'S DUBLIN BEGINNINGS**

- Senior punter Ben Kiernan played his high school football at Raleigh's Wakefield High School, but he didn't arrive in the U.S. until he was 15. Kiernan spent the first decade and a half of his life in Dublin, Ireland, where he played rugby and soccer. Seeking more opportunities and better colleges, Kiernan's parents decided to move to the Raleigh area. After moving just two weeks prior to the start of the 8th grade, Kiernan's father Mike had a chance encounter with the football coach at Food Lion and he told him to have Ben try out for football, where he would punt a football for the first time.
- Kiernan's twin older brothers, Tom and Jack, played rugby at NC State.
- Kiernan's 13-year-old sister Freya is in a lifetime battle with cerebral palsy. The Kiernan's adopted Freya, who was born in China, when she was nine months old.
- Kiernan has been Carolina's starting punter for every game since the 2019 season began.

#### **CAROLINA LONG SCORING DRIVES**

#### (70+ yards) Yards (Plays/Time) 99 (8/3:08) at Miami 2Q 95 (6/2:30) at Miami 1Q 94 (12/4:00) vs. Virginia Tech 3Q 92 (5/2:24) at Georgia State 4Q 91 (10/3:23) at Wake Forest 1Q 86 (7/2:45) at Duke 3Q 85 (11/4:18) vs. Virginia Tech 2Q 84 (10/3:57) vs. Pitt 4Q 83 (12/5:09) vs. FAMU 2Q 81 (18/8:21) at Miami 4Q 80 (7/1:36) vs. Notre Dame 4Q 80 (13/5:45) at Virginia 2Q 80 (11/4:45) at Virginia 4Q 78 (7/2:21) vs. FAMU 1Q 78 (8/3:11) at Georgia State 2Q 78 (8/2:46) at Duke 3Q 77 (8/2:49) vs. FAMU 4Q 76 (12/4:49) vs. Notre Dame 1Q 76 (9/3:00) vs. Notre Dame 2Q 75 (7/2:52) vs. FAMU 1Q 75 (8/3:15) at App State 1Q 75 (10/4:48) at App State 1Q 75 (3/1:12) at App State 4Q 72 (9/1:43) at App State 2Q 75 (5/1:10) at App State 4Q 75 (7/3:24) at Georgia State 1Q 75 (4/1:31) at Georgia State 3Q 75 (1/0:11) vs. Notre Dame 3Q 75 (9/3:17) vs. Notre Dame 4Q 75 (12/4:42) vs. Virginia Tech 1Q 75 (11/4:19) at Miami 3Q 75 (11/3:52) at Duke 1Q 75 (9/1:25) at Duke 2Q 75 (5/1:41) vs. Pitt 2Q 75 (12/4:02) vs. Pitt 3Q 75 (8/2:55) at Virginia 3Q

75 (5/1:44) at Wake Forest 2Q

74 (9/1:53) at Duke 4Q

71 (8/3:36) at Virginia 3Q

#### 000 CEACON LICUC /I OWO

2022 SEASON HIGHS/LOWS	
CAROLINA	
Total Yards	
High608 vs. Florida A&M (8/	27)
Low367 vs. Notre Dame (9/	24)
Rushing Yards	
High314 vs. Florida A&M (8/	27)
Low66 vs. Notre Dame (9/	24)
Rushing Attempts	
High44 at Georgia State (9/	10)
Low28 vs. Notre Dame (9/	24)
Passing Yards	
High448 at Wake Forest (11/	
Low284 at Georgia State (9/	10)
Completions	
High	
Low17 vs. Notre Dame (9/	24)
Attempts	
High49 at Wake Forest (11/	
Low24 at Georgia State (9/	10,
e.d.	
Sacks	27
High3 vs. Florida A&M (8/	
Low	ies
OPPONENTS	
Total Yards	
High649 at App State (9	/3)
Low	
,	. ,
Rushing Yards	
High 297 at Duke (10/	15)
Low 41 at Miami (10	/8)
Rushing Attempts	
High54 at Georgia State (9/	10)
Low 24 at Miami (10	/8)
Passing Yards	
High 496 at Miami (10	/8
Low	/1)
Completions	- \ -
High	
Low14 vs. Pitt (10/	29)
Attomats	
Attempts High57 at Miami (10	/01
•	. ,
Low24 at Georgia State (9/	TO)
Sacks	
<b>Sacks</b> High 5 at Miami (10	/o\
Low	
FOAM A22 AII RILIIG 16CLI (10	/ T)

<sup>\*</sup> Most ever by a UNC opponent

#### **UNC RECORD IN OT GAMES (4-9)**

W, 37-34 vs. NC State in Charlotte (11/28/98)

L, 24-31 at Georgia Tech (10/9/99) L, 47-49 (3OT) vs. Syracuse (9/6/03) L, 30-33 vs. Maryland (11/12/05) W, 20-14 vs. Duke (11/24/07) L, 13-16 at Virginia (10/18/08)

W, 30-27 vs. Tennessee (12/30/10) W, 30-27 at Virginia Tech (11/21/15) L, 37-40 (2OT) at Syracuse (10/20/18) L, 28-34 vs. NC State (11/24/18) L, 41-43 (6OT) at Virginia Tech (10/19/19) L, 27-34 at Pitt (11/14/19) L, 23-30 at Pitt (11/11/21)





# **TAR HEEL CHARTS**

TOTAL OFFEI SINGLE-GAME HIGHS (600+ YARD	NOT		
	NSE	TOUCHDOWNS SCORED	SEASON
SINGLE-GAIVE HIGHS (600+ YARD		CAREER	Rk. Name, Years TDs
778 at Miami, 2020	W, 62-26*		1. Sam Howell, 2019
	•	Rk. Name, Years TDs	2. Drake Maye, 2022
742 vs. Wake Forest, 2020	W, 59-53*	1. Leon Johnson, TB, 1993-96 50	3. Mitch Trubisky, 2016
721 vs. Old Dominion, 2013	W, 80-20	2. Mike Voight, TB, 1973-76 42	Sam Howell, 2020
714 vs. Maryland, 1993	W, 59-42	3. Charlie Justice, AP, 1946-49	5. Bryn Renner, 2012
704 vs. Duke, 2015	W, 66-31	4. Kelvin Bryant, TB, 1979-82	6. Bryn Renner, 2011
699 vs. Virginia, 2021	W, 59-39	Marquise Williams, QB, 2012-15	
675 vs. VMI, 1969	W, 61-11	6. Don McCauley, TB, 1968-70	7. Marquise Williams, 2015
656 vs. Virginia Tech, 2020	W, 56-45*	Natrone Means, TB, 1990-92	Sam Howell, 2021
654 vs. Western Carolina, 2018	W, 49-26	, ,	9. Chris Keldorf, 1996
643 vs. Army, 1982	W, 62-8	SEASON	10. Marquise Williams, 2014
637 vs. Ohio, 1995	W, 62-0	Rk. Name, Year TDs	11. T.J. Yates, 2010
635 vs. James Madison, 2016	W, 56-28	1. Javonte Williams, 2020	12. Matt Kupec, 1979 18
620 at NC State, 2019	W, 41-10*		Darien Durant, 2003
	•	2. Don McCauley, 1970	14. Darien Durant, 2001
616 vs. Duke, 1970	W, 59-34	3. Giovani Bernard, 2012	Darien Durant, 2004
613 vs. The Citadel, 1986	W, 45-14	4. Mike Voight, 1976	,,
611 vs. Western Carolina, 2017	W, 65-10	Kelvin Bryant, 1981	GAME
608 vs. Florida A&M, 2022	W, 56-24	6. Elijah Hood, 2015	Rk. Name, Years TDs
607 vs. Georgia State, 2021	W, 59-17*	7. Leon Johnson, 1993	
605 at Duke, 1986	W, 42-35	8. Amos Lawrence, 1980	1. Sam Howell vs. Wake Forest, 2020 6
604 vs. Virginia, 1935	W, 61-0	9. Giovani Bernard, 2011	2. Kevin Anthony vs. Wake Forest, 1985 5
600 vs. Virginia, 1943 (Norfolk)	W, 54-7	Marquise Williams, 2014	Darian Durant at Arizona State, 2002 5
3 1, 1 1 ( 1 1 ,	, -	Marquise Williams, 2015	Bryn Renner vs. Maryland, 2012 5
* Since Mack Brown returned to UI	VC in 2019		Bryn Renner vs. Louisville, 2012 5
James mack brown returned to Or		Ty Chandler, 2021 14	Marquise Williams vs. Old Dominion, 2013 5
SEASON		CONCECUTIVE CANASCICCION - T	Mitch Trubisky vs. Pittsburgh, 2016 5
SEASON	V 1	CONSECUTIVE GAMES SCORING A TD	Sam Howell vs. Virginia Tech, 2019 5
Rk. Year	Yards	Rk. Name, Year(s) Gm	Sam Howell vs. Virginia, 2021
1. 2015	,	1. Charlie "Choo Choo" Justice, 1947-48 9	<u> </u>
2. 2019	-, -	2. Giovani Bernard, 2012 8	Drake Maye vs. Florida A&M, 2022 5
3. 2020	6,123	Javonte Williams, 2020 8	Drake Maye vs. Notre Dame, 20225
4. 2021	6,088	Josh Downs, 2020-21 8	Drake Maye vs. Pitt, 2022 5
5. 2012	5.827		
6. 2016	- / -	PASSING YARDS	
0. 2020		CAREER	RUSHING YARDS
PER GAME AVERAGE			CAREER
Rk. Year	Yards	Rk. Name, Years Yards	Rk. Name, Years Yards
		1. Sam Howell, 2019-21	1. Amos Lawrence, 1977-804,391
1. 2020		2. T.J. Yates, 2007-10	2. Mike Voight, 1973-76
2. 2015		3. Darian Durant, 2001-048,755	3. Leon Johnson, 1993-963,693
3. 2012		4. Bryn Renner, 2010-13	4. Michael Carter, 2017-20203,404
4. 2019	474.0	5. Marquise Williams, 2012-15 7,965	
5. 2021	468.3	6. Ronald Curry, 1998-20014,987	5. Kelvin Bryant, 1979-82
6. 2018	442.1	7. Mitch Trubisky, 2014-16	6. Don McCauley, 1968-70
		••	7. Ethan Horton, 1981-843,074
		8 Jason Stanicek 1991-94 4 683	
ALL-PURPOSE Y	YARDS	8. Jason Stanicek, 1991-94	Natrone Means, 1990-92
ALL-PURPOSE Y	YARDS	9. Mike Thomas, 1991-95	
CAREER		· · · · · · · · · · · · · · · · · · ·	Natrone Means, 1990-92
CAREER Rk. Name, Years	Yards	9. Mike Thomas, 1991-95	Natrone Means, 1990-92
CAREER Rk. Name, Years 1. Leon Johnson, 1993-96	<b>Yards</b> 5,828	9. Mike Thomas, 1991-95	Natrone Means, 1990-92       3,074         9. Charlie Justice, 1946-49       2,634         10. Elijah Hood, 2014-16       2,580         11. Tyrone Anthony, 1980-83       2,516
Rk.         Name, Years           1.         Leon Johnson, 1993-96           2.         Don McCauley, 1968-70	<b>Yards</b> 5,828 5,014	9. Mike Thomas, 1991-95	Natrone Means, 1990-92       3,074         9. Charlie Justice, 1946-49       2,634         10. Elijah Hood, 2014-16       2,580         11. Tyrone Anthony, 1980-83       2,516         12. Giovani Bernard, 2011-12       2,481
CAREER           Rk. Name, Years           1. Leon Johnson, 1993-96           2. Don McCauley, 1968-70           3. Amos Lawrence, 1977-80	Yards 5,828 5,014 4,928	9. Mike Thomas, 1991-95	Natrone Means, 1990-92       3,074         9. Charlie Justice, 1946-49       2,634         10. Elijah Hood, 2014-16       2,580         11. Tyrone Anthony, 1980-83       2,516         12. Giovani Bernard, 2011-12       2,481         13. Marquise Williams, 2012-15       2,458
CAREER           Rk.         Name, Years           1.         Leon Johnson, 1993-96	Yards 	9. Mike Thomas, 1991-95	Natrone Means, 1990-92       3,074         9. Charlie Justice, 1946-49       2,634         10. Elijah Hood, 2014-16       2,580         11. Tyrone Anthony, 1980-83       2,516         12. Giovani Bernard, 2011-12       2,481         13. Marquise Williams, 2012-15       2,458         14. Ronnie McGill, 2003-06       2,393
CAREER           Rk.         Name, Years           1.         Leon Johnson, 1993-96           2.         Don McCauley, 1968-70           3.         Amos Lawrence, 1977-80           4.         T.J. Logan, 2013-16           5.         Brandon Tate, 2005-08	Yards .5,828 .5,014 .4,928 .4,926 .4,744	9. Mike Thomas, 1991-95	Natrone Means, 1990-92       3,074         9. Charlie Justice, 1946-49       2,634         10. Elijah Hood, 2014-16       2,580         11. Tyrone Anthony, 1980-83       2,516         12. Giovani Bernard, 2011-12       2,481         13. Marquise Williams, 2012-15       2,458
CAREER           Rk.         Name, Years           1.         Leon Johnson, 1993-96           2.         Don McCauley, 1968-70           3.         Amos Lawrence, 1977-80           4.         T.J. Logan, 2013-16           5.         Brandon Tate, 2005-08           6.         Michael Carter, 2017-2020	Yards .5,828 .5,014 .4,928 .4,926 .4,744 .4,710	9. Mike Thomas, 1991-95	Natrone Means, 1990-92       3,074         9. Charlie Justice, 1946-49       2,634         10. Elijah Hood, 2014-16       2,580         11. Tyrone Anthony, 1980-83       2,516         12. Giovani Bernard, 2011-12       2,481         13. Marquise Williams, 2012-15       2,458         14. Ronnie McGill, 2003-06       2,393         15. Javonte Williams, 2018-2020       2,297
CAREER           Rk.         Name, Years           1.         Leon Johnson, 1993-96           2.         Don McCauley, 1968-70           3.         Amos Lawrence, 1977-80           4.         T.J. Logan, 2013-16           5.         Brandon Tate, 2005-08	Yards .5,828 .5,014 .4,928 .4,926 .4,744 .4,710	9. Mike Thomas, 1991-95	Natrone Means, 1990-92       3,074         9. Charlie Justice, 1946-49       2,634         10. Elijah Hood, 2014-16       2,580         11. Tyrone Anthony, 1980-83       2,516         12. Giovani Bernard, 2011-12       2,481         13. Marquise Williams, 2012-15       2,458         14. Ronnie McGill, 2003-06       2,393         15. Javonte Williams, 2018-2020       2,297
CAREER           Rk.         Name, Years           1.         Leon Johnson, 1993-96           2.         Don McCauley, 1968-70           3.         Amos Lawrence, 1977-80           4.         T.J. Logan, 2013-16           5.         Brandon Tate, 2005-08           6.         Michael Carter, 2017-2020	Yards 	9. Mike Thomas, 1991-95	Natrone Means, 1990-92       3,074         9. Charlie Justice, 1946-49       2,634         10. Elijah Hood, 2014-16.       2,580         11. Tyrone Anthony, 1980-83.       2,516         12. Giovani Bernard, 2011-12.       2,481         13. Marquise Williams, 2012-15       2,458         14. Ronnie McGill, 2003-06       2,393         15. Javonte Williams, 2018-2020       2,297         SEASON         Rk. Name, Year       Yards
CAREER           Rk. Name, Years           1. Leon Johnson, 1993-96           2. Don McCauley, 1968-70           3. Amos Lawrence, 1977-80           4. T.J. Logan, 2013-16           5. Brandon Tate, 2005-08           6. Michael Carter, 2017-2020           7. Charlie Justice, 1946-49	Yards 	9. Mike Thomas, 1991-95	Natrone Means, 1990-92       3,074         9. Charlie Justice, 1946-49       2,634         10. Elijah Hood, 2014-16       2,580         11. Tyrone Anthony, 1980-83       2,516         12. Giovani Bernard, 2011-12       2,481         13. Marquise Williams, 2012-15       2,458         14. Ronnie McGill, 2003-06       2,393         15. Javonte Williams, 2018-2020       2,297         SEASON         Rk. Name, Year       Yards         1. Don McCauley, 1970       1,720
CAREER           Rk.         Name, Years           1.         Leon Johnson, 1993-96	Yards 	9. Mike Thomas, 1991-95	Natrone Means, 1990-92       3,074         9. Charlie Justice, 1946-49       2,634         10. Elijah Hood, 2014-16       2,580         11. Tyrone Anthony, 1980-83       2,516         12. Giovani Bernard, 2011-12       2,481         13. Marquise Williams, 2012-15       2,458         14. Ronnie McGill, 2003-06       2,393         15. Javonte Williams, 2018-2020       2,297         SEASON         Rk. Name, Year       Yards         1. Don McCauley, 1970       1,720         2. Elijah Hood, 2015       1,463
CAREER           Rk. Name, Years           1. Leon Johnson, 1993-96           2. Don McCauley, 1968-70           3. Amos Lawrence, 1977-80           4. T.J. Logan, 2013-16           5. Brandon Tate, 2005-08           6. Michael Carter, 2017-2020           7. Charlie Justice, 1946-49           8. Mike Voight, 1973-76	Yards 	9. Mike Thomas, 1991-95	Natrone Means, 1990-92       3,074         9. Charlie Justice, 1946-49       2,634         10. Elijah Hood, 2014-16       2,580         11. Tyrone Anthony, 1980-83       2,516         12. Giovani Bernard, 2011-12       2,481         13. Marquise Williams, 2012-15       2,458         14. Ronnie McGill, 2003-06       2,393         15. Javonte Williams, 2018-2020       2,297         SEASON         Rk. Name, Year       Yards         1. Don McCauley, 1970       1,720
CAREER           Rk.         Name, Years           1.         Leon Johnson, 1993-96           2.         Don McCauley, 1968-70           3.         Amos Lawrence, 1977-80           4.         T.J. Logan, 2013-16           5.         Brandon Tate, 2005-08           6.         Michael Carter, 2017-2020           7.         Charlie Justice, 1946-49           8.         Mike Voight, 1973-76           9.         Eric Blount, 1988-91           10.         Ryan Switzer, 2013-16	Yards 	9. Mike Thomas, 1991-95	Natrone Means, 1990-92       3,074         9. Charlie Justice, 1946-49       2,634         10. Elijah Hood, 2014-16       2,580         11. Tyrone Anthony, 1980-83       2,516         12. Giovani Bernard, 2011-12       2,481         13. Marquise Williams, 2012-15       2,458         14. Ronnie McGill, 2003-06       2,393         15. Javonte Williams, 2018-2020       2,297         SEASON         Rk. Name, Year       Yards         1. Don McCauley, 1970       1,720         2. Elijah Hood, 2015       1,463
CAREER Rk. Name, Years  1. Leon Johnson, 1993-96	Yards 5,828 5,014 4,928 4,926 4,744 4,710 4,670 4,472 4,391 4,135	9. Mike Thomas, 1991-95	Natrone Means, 1990-92       3,074         9. Charlie Justice, 1946-49       2,634         10. Elijah Hood, 2014-16       2,580         11. Tyrone Anthony, 1980-83       2,516         12. Giovani Bernard, 2011-12       2,481         13. Marquise Williams, 2012-15       2,458         14. Ronnie McGill, 2003-06       2,393         15. Javonte Williams, 2018-2020       2,297         SEASON         Rk. Name, Year       Yards         1. Don McCauley, 1970       1,720         2. Elijah Hood, 2015       1,463         3. Mike Voight, 1976       1,407
CAREER Rk. Name, Years  1. Leon Johnson, 1993-96	Yards5,8285,0144,9284,9264,7444,7104,6704,4724,3914,135	9. Mike Thomas, 1991-95	Natrone Means, 1990-92       3,074         9. Charlie Justice, 1946-49       2,634         10. Elijah Hood, 2014-16       2,580         11. Tyrone Anthony, 1980-83       2,516         12. Giovani Bernard, 2011-12       2,481         13. Marquise Williams, 2012-15       2,458         14. Ronnie McGill, 2003-06       2,393         15. Javonte Williams, 2018-2020       2,297         SEASON         Rk. Name, Year       Yards         1. Don McCauley, 1970       1,720         2. Elijah Hood, 2015       1,463         3. Mike Voight, 1976       1,407         4. Giovani Bernard, 2011       1,253         5. Mike Voight, 1975       1,250
CAREER Rk. Name, Years  1. Leon Johnson, 1993-96	Yards	9. Mike Thomas, 1991-95	Natrone Means, 1990-92       3,074         9. Charlie Justice, 1946-49       2,634         10. Elijah Hood, 2014-16       2,580         11. Tyrone Anthony, 1980-83       2,516         12. Giovani Bernard, 2011-12       2,481         13. Marquise Williams, 2012-15       2,458         14. Ronnie McGill, 2003-06       2,393         15. Javonte Williams, 2018-2020       2,297         SEASON         Rk. Name, Year       Yards         1. Don McCauley, 1970       1,720         2. Elijah Hood, 2015       1,463         3. Mike Voight, 1976       1,407         4. Giovani Bernard, 2011       1,253         5. Mike Voight, 1975       1,250         Derrick Fenner, 1986       1,250
CAREER           Rk. Name, Years           1. Leon Johnson, 1993-96           2. Don McCauley, 1968-70           3. Amos Lawrence, 1977-80           4. T.J. Logan, 2013-16           5. Brandon Tate, 2005-08           6. Michael Carter, 2017-2020           7. Charlie Justice, 1946-49           8. Mike Voight, 1973-76           9. Eric Blount, 1988-91           10. Ryan Switzer, 2013-16           SEASON           Rk. Name, Year           1. Don McCauley, 1970           2. Giovani Bernard, 2012	Yards	9. Mike Thomas, 1991-95	Natrone Means, 1990-92       3,074         9. Charlie Justice, 1946-49       2,634         10. Elijah Hood, 2014-16       2,580         11. Tyrone Anthony, 1980-83       2,516         12. Giovani Bernard, 2011-12       2,481         13. Marquise Williams, 2012-15       2,458         14. Ronnie McGill, 2003-06       2,393         15. Javonte Williams, 2018-2020       2,297         SEASON         Rk. Name, Year       Yards         1. Don McCauley, 1970       1,720         2. Elijah Hood, 2015       1,463         3. Mike Voight, 1976       1,407         4. Giovani Bernard, 2011       1,253         5. Mike Voight, 1975       1,250         Derrick Fenner, 1986       1,250         7. Ethan Horton, 1984       1,247
CAREER Rk. Name, Years  1. Leon Johnson, 1993-96	Yards 5,828 5,014 4,928 4,926 4,744 4,710 4,670 4,472 4,391 4,135  Yards 2,021 1,981 1,832	9. Mike Thomas, 1991-95	Natrone Means, 1990-92 3,074 9. Charlie Justice, 1946-49 2,634 10. Elijah Hood, 2014-16. 2,580 11. Tyrone Anthony, 1980-83. 2,516 12. Giovani Bernard, 2011-12. 2,481 13. Marquise Williams, 2012-15 2,458 14. Ronnie McGill, 2003-06 2,393 15. Javonte Williams, 2018-2020 2,297  SEASON Rk. Name, Year Yards 1. Don McCauley, 1970. 1,720 2. Elijah Hood, 2015 1,463 3. Mike Voight, 1976. 1,407 4. Giovani Bernard, 2011 1,253 5. Mike Voight, 1975 1,250 Derrick Fenner, 1986 1,250 7. Ethan Horton, 1984. 1,247 8. Michael Carter, 2020 1,245
CAREER Rk. Name, Years  1. Leon Johnson, 1993-96	Yards 5,828 5,014 4,928 4,926 4,744 4,710 4,670 4,472 4,391 4,135  Yards 2,021 1,981 1,832 1,770	9. Mike Thomas, 1991-95	Natrone Means, 1990-92       3,074         9. Charlie Justice, 1946-49       2,634         10. Elijah Hood, 2014-16.       2,580         11. Tyrone Anthony, 1980-83.       2,516         12. Giovani Bernard, 2011-12.       2,481         13. Marquise Williams, 2012-15       2,458         14. Ronnie McGill, 2003-06       2,393         15. Javonte Williams, 2018-2020       2,297         SEASON         Rk. Name, Year       Yards         1. Don McCauley, 1970       1,720         2. Elijah Hood, 2015       1,463         3. Mike Voight, 1976       1,407         4. Giovani Bernard, 2011       1,253         5. Mike Voight, 1975       1,250         Derrick Fenner, 1986       1,250         7. Ethan Horton, 1984       1,247         8. Michael Carter, 2020       1,245         9. Giovani Bernard, 2012       1,228
CAREER Rk. Name, Years  1. Leon Johnson, 1993-96	Yards 5,828 5,014 4,928 4,926 4,744 4,710 4,670 4,472 4,391 4,135  Yards 2,021 1,981 1,832 1,770	9. Mike Thomas, 1991-95	Natrone Means, 1990-92 3,074 9. Charlie Justice, 1946-49 2,634 10. Elijah Hood, 2014-16 2,580 11. Tyrone Anthony, 1980-83 2,516 12. Giovani Bernard, 2011-12 2,481 13. Marquise Williams, 2012-15 2,458 14. Ronnie McGill, 2003-06 2,393 15. Javonte Williams, 2018-2020 2,297  SEASON  Rk. Name, Year Yards 1. Don McCauley, 1970 1,720 2. Elijah Hood, 2015 1,463 3. Mike Voight, 1976 1,407 4. Giovani Bernard, 2011 1,253 5. Mike Voight, 1975 1,250 Derrick Fenner, 1986 1,250 7. Ethan Horton, 1984 1,247 8. Michael Carter, 2020 1,245 9. Giovani Bernard, 2012 1,225 10. Amos Lawrence, 1977 1,211
CAREER Rk. Name, Years  1. Leon Johnson, 1993-96	Yards5,8285,0144,9284,9264,7444,7104,6704,4724,3914,135  Yards2,0211,9811,8321,7701,765	9. Mike Thomas, 1991-95	Natrone Means, 1990-92       3,074         9. Charlie Justice, 1946-49       2,634         10. Elijah Hood, 2014-16       2,580         11. Tyrone Anthony, 1980-83       2,516         12. Giovani Bernard, 2011-12       2,481         13. Marquise Williams, 2012-15       2,458         14. Ronnie McGill, 2003-06       2,393         15. Javonte Williams, 2018-2020       2,297         SEASON         Rk. Name, Year       Yards         1. Don McCauley, 1970       1,720         2. Elijah Hood, 2015       1,463         3. Mike Voight, 1976       1,407         4. Giovani Bernard, 2011       1,253         5. Mike Voight, 1975       1,250         Derrick Fenner, 1986       1,250         7. Ethan Horton, 1984       1,247         8. Michael Carter, 2020       1,245         9. Giovani Bernard, 2012       1,228         10. Amos Lawrence, 1977       1,211         11. Natrone Means, 1992       1,195
CAREER Rk. Name, Years  1. Leon Johnson, 1993-96	Yards	9. Mike Thomas, 1991-95	Natrone Means, 1990-92 3,074 9. Charlie Justice, 1946-49 2,634 10. Elijah Hood, 2014-16. 2,580 11. Tyrone Anthony, 1980-83. 2,516 12. Giovani Bernard, 2011-12. 2,481 13. Marquise Williams, 2012-15 2,458 14. Ronnie McGill, 2003-06 2,393 15. Javonte Williams, 2018-2020 2,297  SEASON Rk. Name, Year Yards 1. Don McCauley, 1970. 1,720 2. Elijah Hood, 2015 1,463 3. Mike Voight, 1976. 1,407 4. Giovani Bernard, 2011 1,253 5. Mike Voight, 1975. 1,250 Derrick Fenner, 1986 1,250 7. Ethan Horton, 1984. 1,247 8. Michael Carter, 2020 1,245 9. Giovani Bernard, 2012 1,228 10. Amos Lawrence, 1997. 1,211 11. Natrone Means, 1992 1,195 12. Kennard Martin, 1988. 1,146
CAREER Rk. Name, Years  1. Leon Johnson, 1993-96	Yards 5,828 5,014 4,928 4,926 4,744 4,710 4,670 4,472 4,391 4,135  Yards 2,021 1,981 1,832 1,770 1,765 1,668 1,647	9. Mike Thomas, 1991-95	Natrone Means, 1990-92       3,074         9. Charlie Justice, 1946-49       2,634         10. Elijah Hood, 2014-16       2,580         11. Tyrone Anthony, 1980-83       2,516         12. Giovani Bernard, 2011-12       2,481         13. Marquise Williams, 2012-15       2,458         14. Ronnie McGill, 2003-06       2,393         15. Javonte Williams, 2018-2020       2,297         SEASON         Rk. Name, Year       Yards         1. Don McCauley, 1970       1,720         2. Elijah Hood, 2015       1,463         3. Mike Voight, 1976       1,407         4. Giovani Bernard, 2011       1,253         5. Mike Voight, 1975       1,250         Derrick Fenner, 1986       1,250         7. Ethan Horton, 1984       1,247         8. Michael Carter, 2020       1,245         9. Giovani Bernard, 2012       1,245         9. Giovani Bernard, 2012       1,228         10. Amos Lawrence, 1977       1,211         11. Natrone Means, 1992       1,195
CAREER Rk. Name, Years  1. Leon Johnson, 1993-96	Yards 5,828 5,014 4,928 4,926 4,744 4,710 4,670 4,472 4,391 4,135  Yards 2,021 1,981 1,832 1,770 1,765 1,668 1,647 1,623	9. Mike Thomas, 1991-95	Natrone Means, 1990-92       3,074         9. Charlie Justice, 1946-49       2,634         10. Elijah Hood, 2014-16       2,580         11. Tyrone Anthony, 1980-83       2,516         12. Giovani Bernard, 2011-12       2,481         13. Marquise Williams, 2012-15       2,458         14. Ronnie McGill, 2003-06       2,393         15. Javonte Williams, 2018-2020       2,297         SEASON         Rk. Name, Year       Yards         1. Don McCauley, 1970       1,720         2. Elijah Hood, 2015       1,463         3. Mike Voight, 1976       1,407         4. Giovani Bernard, 2011       1,253         5. Mike Voight, 1975       1,250         Derrick Fenner, 1986       1,250         7. Ethan Horton, 1984       1,247         8. Michael Carter, 2020       1,245         9. Giovani Bernard, 2012       1,228         10. Amos Lawrence, 1977       1,211         11. Natrone Means, 1992       1,195         12. Kennard Martin, 1988       1,146
CAREER           Rk. Name, Years           1. Leon Johnson, 1993-96           2. Don McCauley, 1968-70           3. Amos Lawrence, 1977-80           4. T.J. Logan, 2013-16           5. Brandon Tate, 2005-08           6. Michael Carter, 2017-2020           7. Charlie Justice, 1946-49           8. Mike Voight, 1973-76           9. Eric Blount, 1988-91           10. Ryan Switzer, 2013-16           SEASON           Rk. Name, Year           1. Don McCauley, 1970           2. Giovani Bernard, 2012           3. Leon Johnson, 1996           4. Don McCauley, 1969           5. Brandon Tate, 2007           6. Michael Carter, 2020           7. James Betterson, 1974           8. Michael Carter, 2019           9. Giovani Bernard, 2011	Yards 5,828 5,014 4,928 4,926 4,744 4,710 4,670 4,472 4,391 4,135  Yards 2,021 1,981 1,832 1,770 1,765 1,668 1,647 1,623 1,615	9. Mike Thomas, 1991-95	Natrone Means, 1990-92 3,074 9. Charlie Justice, 1946-49 2,634 10. Elijah Hood, 2014-16 2,580 11. Tyrone Anthony, 1980-83 2,516 12. Giovani Bernard, 2011-12 2,481 13. Marquise Williams, 2012-15 2,458 14. Ronnie McGill, 2003-06 2,393 15. Javonte Williams, 2018-2020 2,297  SEASON  Rk. Name, Year Yards 1. Don McCauley, 1970 1,720 2. Elijah Hood, 2015 1,463 3. Mike Voight, 1976 1,407 4. Giovani Bernard, 2011 1,253 5. Mike Voight, 1975 1,250 Derrick Fenner, 1986 1,250 7. Ethan Horton, 1984 1,247 8. Michael Carter, 2020 1,245 9. Giovani Bernard, 2012 1,228 10. Amos Lawrence, 1977 1,211 11. Natrone Means, 1992 1,195 12. Kennard Martin, 1988 1,146 13. Javonte Williams, 2020 1,140
CAREER Rk. Name, Years  1. Leon Johnson, 1993-96	Yards 5,828 5,014 4,928 4,926 4,744 4,710 4,670 4,472 4,391 4,135  Yards 2,021 1,981 1,832 1,770 1,765 1,668 1,647 1,623 1,615	9. Mike Thomas, 1991-95	Natrone Means, 1990-92       3,074         9. Charlie Justice, 1946-49       2,634         10. Elijah Hood, 2014-16       2,580         11. Tyrone Anthony, 1980-83       2,516         12. Giovani Bernard, 2011-12       2,481         13. Marquise Williams, 2012-15       2,458         14. Ronnie McGill, 2003-06       2,393         15. Javonte Williams, 2018-2020       2,297         SEASON         Rk. Name, Year       Yards         1. Don McCauley, 1970       1,720         2. Elijah Hood, 2015       1,463         3. Mike Voight, 1976       1,407         4. Giovani Bernard, 2011       1,253         5. Mike Voight, 1975       1,250         Derrick Fenner, 1986       1,250         7. Ethan Horton, 1984       1,247         8. Michael Carter, 2020       1,245         9. Giovani Bernard, 2012       1,228         10. Amos Lawrence, 1977       1,211         11. Natrone Means, 1992       1,195         12. Kennard Martin, 1988       1,146         13. Javonte Williams, 2020       1,140         14. Amos Lawrence, 1980       1,118         15. Ethan Horton, 1984       1,107
CAREER Rk. Name, Years  1. Leon Johnson, 1993-96  2. Don McCauley, 1968-70  3. Amos Lawrence, 1977-80  4. T.J. Logan, 2013-16  5. Brandon Tate, 2005-08  6. Michael Carter, 2017-2020  7. Charlie Justice, 1946-49  8. Mike Voight, 1973-76  9. Eric Blount, 1988-91  10. Ryan Switzer, 2013-16  SEASON Rk. Name, Year  1. Don McCauley, 1970  2. Giovani Bernard, 2012  3. Leon Johnson, 1996  4. Don McCauley, 1969  5. Brandon Tate, 2007  6. Michael Carter, 2020  7. James Betterson, 1974  8. Michael Carter, 2019  9. Giovani Bernard, 2011  10. T.J. Logan, 2016	Yards 5,828 5,014 4,928 4,926 4,744 4,710 4,670 4,472 4,391 4,135  Yards 2,021 1,981 1,832 1,770 1,765 1,668 1,647 1,623 1,615 1,584	9. Mike Thomas, 1991-95	Natrone Means, 1990-92       3,074         9. Charlie Justice, 1946-49       2,634         10. Elijah Hood, 2014-16       2,580         11. Tyrone Anthony, 1980-83       2,516         12. Giovani Bernard, 2011-12       2,481         13. Marquise Williams, 2012-15       2,458         14. Ronnie McGill, 2003-06       2,393         15. Javonte Williams, 2018-2020       2,297         SEASON         Rk. Name, Year       Yards         1. Don McCauley, 1970       1,720         2. Elijah Hood, 2015       1,463         3. Mike Voight, 1976       1,407         4. Giovani Bernard, 2011       1,253         5. Mike Voight, 1975       1,250         Derrick Fenner, 1986       1,250         7. Ethan Horton, 1984       1,247         8. Michael Carter, 2020       1,245         9. Giovani Bernard, 2012       1,228         10. Amos Lawrence, 1977       1,211         11. Natrone Means, 1992       1,195         12. Kennard Martin, 1988       1,146         13. Javonte Williams, 2020       1,140         14. Amos Lawrence, 1980       1,118         15. Ethan Horton, 1984       1,107         16. Don McCauley, 1969       1,092 </td
CAREER Rk. Name, Years  1. Leon Johnson, 1993-96	Yards 5,828 5,014 4,928 4,926 4,744 4,710 4,670 4,472 4,391 4,135  Yards 2,021 1,981 1,832 1,770 1,765 1,668 1,647 1,623 1,615 1,584	9. Mike Thomas, 1991-95	Natrone Means, 1990-92       3,074         9. Charlie Justice, 1946-49       2,634         10. Elijah Hood, 2014-16       2,580         11. Tyrone Anthony, 1980-83       2,516         12. Giovani Bernard, 2011-12       2,481         13. Marquise Williams, 2012-15       2,458         14. Ronnie McGill, 2003-06       2,393         15. Javonte Williams, 2018-2020       2,297         SEASON         Rk. Name, Year       Yards         1. Don McCauley, 1970       1,720         2. Elijah Hood, 2015       1,463         3. Mike Voight, 1976       1,407         4. Giovani Bernard, 2011       1,253         5. Mike Voight, 1975       1,250         Derrick Fenner, 1986       1,250         7. Ethan Horton, 1984       1,247         8. Michael Carter, 2020       1,245         9. Giovani Bernard, 2012       1,228         10. Amos Lawrence, 1997       1,211         11. Natrone Means, 1992       1,195         12. Kennard Martin, 1988       1,146         13. Javonte Williams, 2020       1,140         14. Amos Lawrence, 1980       1,118         15. Ethan Horton, 1984       1,092         17. Chandler, 2021       1,092
CAREER Rk. Name, Years  1. Leon Johnson, 1993-96	Yards 5,828 5,014 4,928 4,926 4,744 4,710 4,670 4,472 4,391 4,135  Yards 2,021 1,981 1,832 1,770 1,765 1,668 1,647 1,623 1,615 1,584	9. Mike Thomas, 1991-95	Natrone Means, 1990-92       3,074         9. Charlie Justice, 1946-49       2,634         10. Elijah Hood, 2014-16       2,580         11. Tyrone Anthony, 1980-83       2,516         12. Giovani Bernard, 2011-12       2,481         13. Marquise Williams, 2012-15       2,458         14. Ronnie McGill, 2003-06       2,393         15. Javonte Williams, 2018-2020       2,297         SEASON         Rk. Name, Year       Yards         1. Don McCauley, 1970       1,720         2. Elijah Hood, 2015       1,463         3. Mike Voight, 1976       1,407         4. Giovani Bernard, 2011       1,253         5. Mike Voight, 1975       1,250         Derrick Fenner, 1986       1,250         7. Ethan Horton, 1984       1,247         8. Michael Carter, 2020       1,245         9. Giovani Bernard, 2012       1,245         9. Giovani Bernard, 2012       1,228         10. Amos Lawrence, 1977       1,211         11. Natrone Means, 1992       1,195         12. Kennard Martin, 1988       1,146         13. Javonte Williams, 2020       1,140         14. Amos Lawrence, 1980       1,118         15. Ethan Horton, 1984       1,107
CAREER Rk. Name, Years  1. Leon Johnson, 1993-96	Yards	9. Mike Thomas, 1991-95	Natrone Means, 1990-92       3,074         9. Charlie Justice, 1946-49       2,634         10. Elijah Hood, 2014-16       2,580         11. Tyrone Anthony, 1980-83       2,516         12. Giovani Bernard, 2011-12       2,481         13. Marquise Williams, 2012-15       2,458         14. Ronnie McGill, 2003-06       2,393         15. Javonte Williams, 2018-2020       2,297         SEASON         Rk. Name, Year       Yards         1. Don McCauley, 1970       1,720         2. Elijah Hood, 2015       1,463         3. Mike Voight, 1976       1,407         4. Giovani Bernard, 2011       1,253         5. Mike Voight, 1975       1,250         Derrick Fenner, 1986       1,250         7. Ethan Horton, 1984       1,247         8. Michael Carter, 2020       1,245         9. Giovani Bernard, 2012       1,228         10. Amos Lawrence, 1977       1,211         11. Natrone Means, 1992       1,195         12. Kennard Martin, 1988       1,146         13. Javonte Williams, 2020       1,140         14. Amos Lawrence, 1980       1,118         15. Ethan Horton, 1984       1,107         16. Don McCauley, 1969       1,092 </td
CAREER Rk. Name, Years  1. Leon Johnson, 1993-96	Yards	9. Mike Thomas, 1991-95	Natrone Means, 1990-92         3,074           9. Charlie Justice, 1946-49         2,634           10. Elijah Hood, 2014-16         2,580           11. Tyrone Anthony, 1980-83         2,516           12. Giovani Bernard, 2011-12         2,481           13. Marquise Williams, 2012-15         2,458           14. Ronnie McGill, 2003-06         2,393           15. Javonte Williams, 2018-2020         2,297           SEASON           Rk. Name, Year         Yards           1. Don McCauley, 1970         1,720           2. Elijah Hood, 2015         1,463           3. Mike Voight, 1976         1,407           4. Giovani Bernard, 2011         1,253           5. Mike Voight, 1975         1,250           Derrick Fenner, 1986         1,250           7. Ethan Horton, 1984         1,247           8. Michael Carter, 2020         1,245           9. Giovani Bernard, 2012         1,228           10. Amos Lawrence, 1977         1,211           11. Natrone Means, 1992         1,195           12. Kennard Martin, 1988         1,146           13. Javonte Williams, 2020         1,140           14. Amos Lawrence, 1980         1,118           15. Ethan Horton, 1984         1,107 </td
CAREER Rk. Name, Years  1. Leon Johnson, 1993-96	Yards	9. Mike Thomas, 1991-95	Natrone Means, 1990-92         3,074           9. Charlie Justice, 1946-49         2,634           10. Elijah Hood, 2014-16         2,580           11. Tyrone Anthony, 1980-83         2,516           12. Giovani Bernard, 2011-12         2,481           13. Marquise Williams, 2012-15         2,458           14. Ronnie McGill, 2003-06         2,393           15. Javonte Williams, 2018-2020         2,297           SEASON           Rk. Name, Year         Yards           1. Don McCauley, 1970         1,720           2. Elijah Hood, 2015         1,463           3. Mike Voight, 1976         1,407           4. Giovani Bernard, 2011         1,253           5. Mike Voight, 1975         1,250           Derrick Fenner, 1986         1,250           7. Ethan Horton, 1984         1,247           8. Michael Carter, 2020         1,245           9. Giovani Bernard, 2012         1,228           10. Amos Lawrence, 1977         1,211           11. Natrone Means, 1992         1,195           12. Kennard Martin, 1988         1,146           13. Javonte Williams, 2020         1,140           14. Amos Lawrence, 1980         1,118           15. Ethan Horton, 1984         1,07
CAREER Rk. Name, Years  1. Leon Johnson, 1993-96	Yards	9. Mike Thomas, 1991-95	Natrone Means, 1990-92         3,074           9. Charlie Justice, 1946-49         2,634           10. Elijah Hood, 2014-16         2,580           11. Tyrone Anthony, 1980-83         2,516           12. Giovani Bernard, 2011-12         2,481           13. Marquise Williams, 2012-15         2,458           14. Ronnie McGill, 2003-06         2,393           15. Javonte Williams, 2018-2020         2,297           SEASON           Rk. Name, Year         Yards           1. Don McCauley, 1970         1,720           2. Elijah Hood, 2015         1,463           3. Mike Voight, 1976         1,407           4. Giovani Bernard, 2011         1,253           5. Mike Voight, 1975         1,250           Derrick Fenner, 1986         1,250           7. Ethan Horton, 1984         1,247           8. Michael Carter, 2020         1,245           9. Giovani Bernard, 2012         1,228           10. Amos Lawrence, 1977         1,211           11. Natrone Means, 1992         1,195           12. Kennard Martin, 1988         1,146           13. Javonte Williams, 2020         1,140           14. Amos Lawrence, 1980         1,118           15. Ethan Horton, 1984         1,07
CAREER Rk. Name, Years  1. Leon Johnson, 1993-96	Yards	9. Mike Thomas, 1991-95	Natrone Means, 1990-92 3,074 9. Charlie Justice, 1946-49 2,634 10. Elijah Hood, 2014-16. 2,580 11. Tyrone Anthony, 1980-83. 2,516 12. Giovani Bernard, 2011-12. 2,481 13. Marquise Williams, 2012-15 2,458 14. Ronnie McGill, 2003-06 2,393 15. Javonte Williams, 2018-2020 2,297  SEASON Rk. Name, Year Yards 1. Don McCauley, 1970. 1,720 2. Elijah Hood, 2015 1,463 3. Mike Voight, 1976 1,407 4. Giovani Bernard, 2011 1,253 5. Mike Voight, 1975 1,250 Derrick Fenner, 1986 1,250 7. Ethan Horton, 1984 1,247 8. Michael Carter, 2020 1,245 9. Giovani Bernard, 2012 1,224 10. Amos Lawrence, 1977 1,211 11. Natrone Means, 1992 1,195 12. Kennard Martin, 1988 1,146 13. Javonte Williams, 2020 1,140 14. Amos Lawrence, 1980 1,118 15. Ethan Horton, 1984 1,107 16. Don McCauley, 1969 1,092 Ty Chandler, 2021 1,093 Ty Chandler, 2021 1,094 Ty Chandler, 2021 1,094 Ty Chandler, 2021 1,094 Ty
CAREER Rk. Name, Years  1. Leon Johnson, 1993-96	Yards	9. Mike Thomas, 1991-95	Natrone Means, 1990-92         3,074           9. Charlie Justice, 1946-49         2,634           10. Elijah Hood, 2014-16         2,580           11. Tyrone Anthony, 1980-83         2,516           12. Giovani Bernard, 2011-12         2,481           13. Marquise Williams, 2012-15         2,458           14. Ronnie McGill, 2003-06         2,393           15. Javonte Williams, 2018-2020         2,297           SEASON           Rk. Name, Year         Yards           1. Don McCauley, 1970         1,720           2. Elijah Hood, 2015         1,463           3. Mike Voight, 1976         1,407           4. Giovani Bernard, 2011         1,253           5. Mike Voight, 1975         1,250           Derrick Fenner, 1986         1,250           7. Ethan Horton, 1984         1,247           8. Michael Carter, 2020         1,245           9. Giovani Bernard, 2012         1,228           10. Amos Lawrence, 1977         1,211           11. Natrone Means, 1992         1,195           12. Kennard Martin, 1988         1,146           13. Javonte Williams, 2020         1,140           14. Amos Lawrence, 1980         1,118           15. Ethan Horton, 1984         1,07
CAREER Rk. Name, Years  1. Leon Johnson, 1993-96	Yards	9. Mike Thomas, 1991-95	Natrone Means, 1990-92 3,074 9. Charlie Justice, 1946-49 2,634 10. Elijah Hood, 2014-16. 2,580 11. Tyrone Anthony, 1980-83. 2,516 12. Giovani Bernard, 2011-12. 2,481 13. Marquise Williams, 2012-15 2,458 14. Ronnie McGill, 2003-06 2,393 15. Javonte Williams, 2018-2020 2,297  SEASON Rk. Name, Year Yards 1. Don McCauley, 1970 1,720 2. Elijah Hood, 2015 1,463 3. Mike Voight, 1976 1,403 4. Giovani Bernard, 2011 1,253 5. Mike Voight, 1975 1,250 Derrick Fenner, 1986 1,250 7. Ethan Horton, 1984 1,247 8. Michael Carter, 2020 1,245 9. Giovani Bernard, 2012 1,228 10. Amos Lawrence, 1977 1,211 11. Natrone Means, 1992 1,195 12. Kennard Martin, 1988 1,146 13. Javonte Williams, 2020 1,140 14. Amos Lawrence, 1980 1,118 15. Ethan Horton, 1984 1,107 16. Don McCauley, 1969 1,092 Ty Chandler, 2021 1,092 Ty Chandler, 1982 1,064 20. Tyrone Anthony, 1983 1,063 21. Amos Lawrence, 1978. 1,034
CAREER Rk. Name, Years  1. Leon Johnson, 1993-96	Yards	9. Mike Thomas, 1991-95	Natrone Means, 1990-92 3,074 9. Charlie Justice, 1946-49 2,634 10. Elijah Hood, 2014-16. 2,580 11. Tyrone Anthony, 1980-83 2,516 12. Giovani Bernard, 2011-12. 2,481 13. Marquise Williams, 2012-15 2,458 14. Ronnie McGill, 2003-06 2,393 15. Javonte Williams, 2018-2020 2,297  SEASON Rk. Name, Year Yards 1. Don McCauley, 1970 1,720 2. Elijah Hood, 2015 1,463 3. Mike Voight, 1976 1,407 4. Giovani Bernard, 2011 1,253 5. Mike Voight, 1975 1,250 Derrick Fenner, 1986 1,250 7. Ethan Horton, 1984 1,247 8. Michael Carter, 2020 1,245 9. Giovani Bernard, 2012 1,228 10. Amos Lawrence, 1977 1,211 11. Natrone Means, 1992 1,195 12. Kennard Martin, 1988 1,146 13. Javonte Williams, 2020 1,140 14. Amos Lawrence, 1980 1,118 15. Ethan Horton, 1984 1,107 16. Don McCauley, 1969 1,092 Ty Chandler, 2021 1,093 22. Kelvin Bryant, 1980 1,033 23. Curtis Johnson, 1993 1,034 24. Mike Voight, 1974 1,033 25. Natrone Means, 1991 1,030
CAREER Rk. Name, Years  1. Leon Johnson, 1993-96  2. Don McCauley, 1968-70  3. Amos Lawrence, 1977-80  4. T.J. Logan, 2013-16  5. Brandon Tate, 2005-08  6. Michael Carter, 2017-2020  7. Charlie Justice, 1946-49  8. Mike Voight, 1973-76  9. Eric Blount, 1988-91  10. Ryan Switzer, 2013-16  SEASON Rk. Name, Year  1. Don McCauley, 1970  2. Giovani Bernard, 2012  3. Leon Johnson, 1996  4. Don McCauley, 1969  5. Brandon Tate, 2007  6. Michael Carter, 2020  7. James Betterson, 1974  8. Michael Carter, 2019  9. Giovani Bernard, 2011  10. T.J. Logan, 2016  TOTAL POIN  SEASON Rk. Name, Year  1. Javonte Williams, RB, 2020  2. Nick Weiler, PK, 2015  3. Don McCauley, TB, 1970  4. Giovani Bernard, TB, 2012  5. Mike Voight, TB, 1976  6. Grayson Atkins, PK, 2021  7. Kelvin Bryant, TB, 1981	Yards	9. Mike Thomas, 1991-95	Natrone Means, 1990-92 3,074 9. Charlie Justice, 1946-49 2,634 10. Elijah Hood, 2014-16. 2,580 11. Tyrone Anthony, 1980-83. 2,516 12. Giovani Bernard, 2011-12. 2,481 13. Marquise Williams, 2012-15 2,458 14. Ronnie McGill, 2003-06 2,393 15. Javonte Williams, 2018-2020 2,297  SEASON  Rk. Name, Year Yards 1. Don McCauley, 1970. 1,720 2. Elijah Hood, 2015 1,463 3. Mike Voight, 1976. 1,407 4. Giovani Bernard, 2011 1,253 5. Mike Voight, 1975 1,250 Derrick Fenner, 1986 1,250 7. Ethan Horton, 1984. 1,247 8. Michael Carter, 2020 1,245 9. Giovani Bernard, 2012 1,228 10. Amos Lawrence, 1977. 1,211 11. Natrone Means, 1992 1,195 12. Kennard Martin, 1988 1,146 13. Javonte Williams, 2020 1,140 14. Amos Lawrence, 1980. 1,118 15. Ethan Horton, 1984. 1,107 16. Don McCauley, 1969 1,092 Ty Chandler, 2021 1,092 Ty Chandler, 2021 1,092 Ty Chandler, 2021 1,092 18. James Betterson, 1974 1,082 19. Kelvin Bryant, 1982 1,064 20. Tyrone Anthony, 1983 1,063 21. Amos Lawrence, 1978 1,033 22. Kelvin Bryant, 1980 1,039 23. Curtis Johnson, 1993 1,034 24. Mike Voight, 1974 1,033 25. Natrone Means, 1991 1,030 26. Amos Lawrence, 1979 1,019
CAREER Rk. Name, Years  1. Leon Johnson, 1993-96	Yards	9. Mike Thomas, 1991-95	Natrone Means, 1990-92 3,074 9. Charlie Justice, 1946-49 2,634 10. Elijah Hood, 2014-16. 2,580 11. Tyrone Anthony, 1980-83. 2,516 12. Giovani Bernard, 2011-12. 2,481 13. Marquise Williams, 2012-15 2,458 14. Ronnie McGill, 2003-06 2,393 15. Javonte Williams, 2018-2020 2,297  SEASON  Rk. Name, Year Yards 1. Don McCauley, 1970. 1,720 2. Elijah Hood, 2015 1,463 3. Mike Voight, 1976 1,403 4. Giovani Bernard, 2011 1,253 5. Mike Voight, 1975 1,250 Derrick Fenner, 1986 1,250 7. Ethan Horton, 1984 1,247 8. Michael Carter, 2020 1,245 9. Giovani Bernard, 2012 1,228 10. Amos Lawrence, 1977 1,211 11. Natrone Means, 1992 1,195 12. Kennard Martin, 1988 1,146 13. Javonte Williams, 2020 1,140 14. Amos Lawrence, 1980 1,118 15. Ethan Horton, 1984 1,107 16. Don McCauley, 1969 1,092 Ty Chandler, 2021 1,092 Ty Chandler, 2021 1,092 18. James Betterson, 1974 1,082 19. Kelvin Bryant, 1982 1,064 20. Tyrone Anthony, 1983 1,063 21. Amos Lawrence, 1978 1,033 22. Curtis Johnson, 1993 1,034 24. Mike Voight, 1974 1,033 25. Natrone Means, 1991 1,019 27. Kelvin Bryant, 1980 1,039 26. Amos Lawrence, 1979 1,019 27. Kelvin Bryant, 1981 1,0015
CAREER Rk. Name, Years  1. Leon Johnson, 1993-96	Yards	9. Mike Thomas, 1991-95	Natrone Means, 1990-92 3,074 9. Charlie Justice, 1946-49 2,634 10. Elijah Hood, 2014-16 2,580 11. Tyrone Anthony, 1980-83 2,516 12. Giovani Bernard, 2011-12 2,481 13. Marquise Williams, 2012-15 2,458 14. Ronnie McGill, 2003-06 2,393 15. Javonte Williams, 2018-2020 2,297  SEASON Rk. Name, Year Yards 1. Don McCauley, 1970 1,720 2. Elijah Hood, 2015 1,463 3. Mike Voight, 1976 1,407 4. Giovani Bernard, 2011 1,253 5. Mike Voight, 1975 1,250 Derrick Fenner, 1986 1,250 7. Ethan Horton, 1984 1,247 8. Michael Carter, 2020 1,245 9. Giovani Bernard, 2012 1,228 10. Amos Lawrence, 1977 1,211 11. Natrone Means, 1992 1,195 12. Kennard Martin, 1988 1,146 13. Javonte Williams, 2020 1,140 14. Amos Lawrence, 1980 1,118 15. Ethan Horton, 1984 1,107 16. Don McCauley, 1969 1,092 Ty Chandler, 2021 1,092 18. James Betterson, 1974 1,082 19. Kelvin Bryant, 1982 1,064 20. Tyrone Anthony, 1983 1,063 21. Amos Lawrence, 1978 1,033 22. Kelvin Bryant, 1980 1,033 23. Curtis Johnson, 1993 1,034 24. Mike Voight, 1974 1,033 25. Natrone Means, 1991 1,030 26. Amos Lawrence, 1979 1,019 27. Kelvin Bryant, 1980 1,039 23. Curtis Johnson, 1993 1,034 24. Mike Voight, 1974 1,033 25. Natrone Means, 1991 1,030 26. Amos Lawrence, 1979 1,019 27. Kelvin Bryant, 1981 1,031 28. Leon Johnson, 1993 1,012
CAREER Rk. Name, Years  1. Leon Johnson, 1993-96	Yards	9. Mike Thomas, 1991-95	Natrone Means, 1990-92 3,074 9. Charlie Justice, 1946-49 2,634 10. Elijah Hood, 2014-16. 2,580 11. Tyrone Anthony, 1980-83 2,516 12. Giovani Bernard, 2011-12. 2,481 13. Marquise Williams, 2012-15 2,458 14. Ronnie McGill, 2003-06 2,393 15. Javonte Williams, 2018-2020 2,297  SEASON Rk. Name, Year Yards 1. Don McCauley, 1970 1,720 2. Elijah Hood, 2015 1,463 3. Mike Voight, 1976. 1,407 4. Giovani Bernard, 2011 1,253 5. Mike Voight, 1975. 1,250 Derrick Fenner, 1986 1,250 7. Ethan Horton, 1984. 1,247 8. Michael Carter, 2020 1,245 9. Giovani Bernard, 2012 1,228 10. Amos Lawrence, 1977 1,211 11. Natrone Means, 1992 1,195 12. Kennard Martin, 1988. 1,146 13. Javonte Williams, 2020 1,140 14. Amos Lawrence, 1980. 1,118 15. Ethan Horton, 1984. 1,107 16. Don McCauley, 1969 1,092 Ty Chandler, 2021 1,093 23. Curtis Johnson, 1993 1,013 24. Mike Voight, 1974 1,033 25. Natrone Means, 1991 1,030 26. Amos Lawrence, 1979 1,019 27. Kelvin Bryant, 1980 1,015 28. Leon Johnson, 1993 1,015 28. Leon Johnson, 1993 1,015 29. Sammy Johnson, 1973 1,006
CAREER Rk. Name, Years  1. Leon Johnson, 1993-96	Yards	9. Mike Thomas, 1991-95	Natrone Means, 1990-92 3,074 9. Charlie Justice, 1946-49 2,634 10. Elijah Hood, 2014-16 2,580 11. Tyrone Anthony, 1980-83 2,516 12. Giovani Bernard, 2011-12 2,481 13. Marquise Williams, 2012-15 2,458 14. Ronnie McGill, 2003-06 2,393 15. Javonte Williams, 2018-2020 2,297  SEASON Rk. Name, Year Yards 1. Don McCauley, 1970 1,720 2. Elijah Hood, 2015 1,463 3. Mike Voight, 1976 1,407 4. Giovani Bernard, 2011 1,253 5. Mike Voight, 1975 1,250 Derrick Fenner, 1986 1,250 Derrick Fenner, 1986 1,250 7. Ethan Horton, 1984 1,247 8. Michael Carter, 2020 1,245 9. Giovani Bernard, 2012 1,228 10. Amos Lawrence, 1977 1,211 11. Natrone Means, 1992 1,195 12. Kennard Martin, 1988 1,146 13. Javonte Williams, 2020 1,140 14. Amos Lawrence, 1980 1,118 15. Ethan Horton, 1984 1,107 16. Don McCauley, 1969 1,092 Ty Chandler, 2021 1,093 23. Curtis Johnson, 1993 1,034 24. Mike Voight, 1974 1,033 25. Natrone Means, 1991 1,030 26. Amos Lawrence, 1979 1,019 27. Kelvin Bryant, 1981 1,015 28. Leon Johnson, 1993 1,012





### AD HEFT OHADTO

Rk. Name,	Opponent, Year Yards	_	ME Name, Opponent, Year Yard	ls	YARDS PER CAT	CH
	Fenner vs. Virginia, 1986	1.	Randy Marriott vs. Georgia Tech, 198724	_	AREER*	
	Carter at Miami, 2020	2.	Dyami Brown at Virginia, 202024		c. Name, Years	Rec. Ave
	Martin vs. Duke, 1988	3.	Dwight Jones vs. Florida State, 2010			
	awrence vs. Virginia, 1977	4.	Jheranie Boyd vs. LSU, 2010			
	Cauley vs. Duke, 1970	5. 6.	Hakeem Nicks vs. West Virginia, 2008			
	oight vs. Duke, 1976	7.	Ryan Switzer vs. Pittsburgh, 2016			
	Means vs. Duke, 1990	8.	Josh Downs vs. Virginia, 202120		ninimum 80 receptions	
	Means vs. Maryland, 1992 249	9.	Dyami Brown vs. Virginia, 2019 20		·	
	ryant vs. Duke, 1981 247		Eric Ebron vs. Miami, 2013		ASON*	
	McGill vs. Wake Forest, 2003 244		Dwight Jones vs. Virginia, 2010		. Name, Years	Rec. Avg
l2. Javonte	Williams at Miami, 2020		Chesley Borders vs. Arizona State, 2002			
	RUSHING TOUCHDOWNS	13.	Dazz Newsome vs. Wake Forest, 2020 18	9 2. 3.		
AREER	THE STATE OF THE S		RECEPTIONS	4.	,	
k. Name,	Years TDs	CA	REER	5.		
. Leon Jo	hnson, 1993-96	Rk	Name, Years Re	<b>c.</b> 6.	Marcus Wall, 1994	29 19.6
	pight, 1973-76	1.	Ryan Switzer, 2013-16		ninimum 25 receptions	
	se Williams, 2012-15	2.	Quinshad Davis, 2012-15		CACVC	
	Means, 1990-92	3.	Dazz Newsome, 2017-20	_	SACKS	
	ryant, 1979-82	4.	Hakeem Nicks, 2006-08		AREER	Carlo
	Cauley, 1968-70	5.	Jarwarski Pollock, 2002-05		c. Name, Years	Sacks
,	ood, 2014-16	<b>6.</b> 7.	Josh Downs, 2020-present         17           Erik Highsmith, 2009-12         16		9 ,	
	Justice, 1946-49	7. 8.	Na Brown, 1995-98			
	awrence, 1977-80	9.	Corey Holliday, 1989-93		,	
, 111103 Li	20		Dwight Jones, 2008-11		Quinton Coples, 2008-11	
EASON			Leon Johnson, 1993-96		Lawrence Taylor, 1978-80	
k. Name,	Year TDs		,	7.		
	Cauley, 1970	SE	ASON	8.	Kareem Martin, 2010-13	19.5
Javonte	Williams, 2020	Rk	Name, Year Re	<b>c.</b> 9.	Hilee Taylor, 2004-07	
	pight, 1976	1.	Josh Downs, 202110		TAOVI CO CODI O	ee
	ryant, 1981	2.	Ryan Switzer, 2016		TACKLES FOR LO	199
Elijah H	ood, 2015	3.	Dwight Jones, 2011		AREER	TFL
	YARDS PER RUSH	4. 5.	Hakeem Nicks, 2007		William Fuller, 1980-83	
MIN. 300 R		6.	Jarwarski Pollock, 2003			
	Carter, 2017-20514-3,404 6.62	7.	Sam Aiken, 2002			
	Williams, 2018-20 366-2,297 6.28	,.	Hakeem Nicks, 2008		§ ,	
	ood, 2014-16431-2,580 5.99	9.				
. Giovani	Bernard, 2011-12423-2,481 5.87		Dwight Jones, 2010			
			Eric Ebron, 2013 6	2 7.	Quinton Coples, 2008-11	40.5
EASON			DECENTING TOHOUROWING	8.		
MIN. 100 R			RECEIVING TOUCHDOWNS	9.	Ebenezer Ekuban, 1995-98	
	Carter, 2020		REER			
	Williams, 2020	1.	Name, Years TE Quinshad Davis, 2012-15			
	ood, 2015	2.	Josh Downs, 2020-present			
	ryant, 1981	3.	Hakeem Nicks, 2006-08			
	.,,		Dyami Brown, 2018-20			
AME		5.	Mack Hollins, 2013-16	.0		
MIN. 15 RU	SHES) RUSHES AVG	6.	Octavus Barnes, 1994-97	.9		
	Carter at Miami, 2020 24-308 12.8			9		
			Ryan Switzer, 2013-16 1			
	Carter vs. Va. Tech, 2020 17-214 12.6	8.	Art Weiner, 1946-49	.8		
. Giovani	Bernard vs. Va. Tech, 2012 23-262 11.4	8.	Art Weiner, 1946-49	.8 .8		
. Giovani			Art Weiner, 1946-49	.8 .8 .8		
. Giovani	Bernard vs. Va. Tech, 2012 23-262 11.4 ryant vs. ECU, 1981 19-211 11.1	11.	Art Weiner, 1946-49	.8 .8 .8 .6		
. Giovani . Kelvin B	Bernard vs. Va. Tech, 2012 23-262 11.4		Art Weiner, 1946-49	.8 .8 .8 .6		
. Giovani . Kelvin B	Bernard vs. Va. Tech, 2012 23-262 11.4 ryant vs. ECU, 1981 19-211 11.1 RECEIVING YARDS	11.	Art Weiner, 1946-49       1         Bug Howard, 2013-16       1         Dazz Newsome, 2017-20       1         Dwight Jones, 2008-11       1         Antoine Green, 2018-present       1	.8 .8 .8 .6		
. Giovani . Kelvin B AREER k. Name, Y	Bernard vs. Va. Tech, 2012 23-262 11.4 ryant vs. ECU, 1981 19-211 11.1 RECEIVING YARDS	11.  <u>SE/</u>	Art Weiner, 1946-49	8 8 8 6 <b>4</b>		
. Giovani . Kelvin B AREER k. Name, Y . Ryan Sw	Bernard vs. Va. Tech, 2012 23-262 11.4 ryant vs. ECU, 1981 19-211 11.1 RECEIVING YARDS	11.  <u>SE/</u>	Art Weiner, 1946-49	8 8 8 6 <b>4</b>		
. Giovani . Kelvin B AREER k. Name, Y . Ryan Sw . Hakeem	Bernard vs. Va. Tech, 2012 23-262 11.4 ryant vs. ECU, 1981 19-211 11.1 RECEIVING YARDS  Years Yards itzer, 2013-16	11.  <u>SE/</u> Rk	Art Weiner, 1946-49	8 8 8 8 6 <b>4</b>		
. Giovani . Kelvin B AREER k. Name, Y . Ryan Sw . Hakeem . Quinsha	Bernard vs. Va. Tech, 2012 23-262 11.4 ryant vs. ECU, 1981 19-211 11.1 RECEIVING YARDS  Tears Yards itzer, 2013-16 2,907 Nicks, 2006-08 2,840	11.  <u>SE/</u> Rk	Art Weiner, 1946-49	8 8 8 6 4 2 2 2 2		
. Giovani . Kelvin B AREER k. Name, Y . Ryan Sw . Hakeem . Quinsha . Corey H. . Dazz Ne	Bernard vs. Va. Tech, 2012 23-262 11.4 ryant vs. ECU, 1981 19-211 11.1 RECEIVING YARDS  Years Yards itzer, 2013-16 2,907 Nicks, 2006-08 2,840 d Davis, 2012-15 2,614 olliday, 1989-93 2,447 wsome, 2017-20 2,435	11.  <u>SE/</u> Rk	Art Weiner, 1946-49	8 8 8 6 4 2 2 2 2 2		
AREER  K. Name, Y. Hakeem Quinsha Corey H. Dazz Ne Octavus	Bernard vs. Va. Tech, 2012 23-262 11.4 ryant vs. ECU, 1981 19-211 11.1 RECEIVING YARDS  Years Yards itzer, 2013-16 2,907 Nicks, 2006-08 2,840 d Davis, 2012-15 2,614 billiday, 1989-93 2,447 wsome, 2017-20 2,435 Barnes, 1994-97 2,398	11.  <u>SE/</u> Rk. 1.	Art Weiner, 1946-49	8 8 8 8 6 4 4 0 5 2 2 2 2 2 1 0		
CAREER  Kk. Name, Y  Ryan Sw  Hakeem  Quinsha  Corey H  Dazz Ne  Octavus  Dyami B	RECEIVING YARDS  Tears  Yards  itzer, 2013-16	11.  SE/ Rk. 1.	Art Weiner, 1946-49	8 8 8 8 6 4 4 0s 2 2 2 2 2 1 0 0		
AREER  K. Name, Y.  Ryan Sw.  Hakeem  Corey H.  Dozz Ne  Octavus  Dyami B	Bernard vs. Va. Tech, 2012 23-262 11.4 ryant vs. ECU, 1981 19-211 11.1 RECEIVING YARDS  Tears Yards  Tear	11.  SE/ Rk. 1. 4. 5.	Art Weiner, 1946-49	8 8 8 8 8 8 6 4 4 2 5 5 5 5 5 5 5 5 6 6 6 6 7 6 7 6 7 6 7 6		
CAREER  K. Name, Y.  Ryan Sw.  Hakeem  Corey H.  Corey H.  Corey Sw.  Cotavus  Cotav	Bernard vs. Va. Tech, 2012 23-262 11.4 ryant vs. ECU, 1981 19-211 11.1 RECEIVING YARDS  Years Yards itzer, 2013-16 2,907 Nicks, 2006-08 2,840 d Davis, 2012-15 2,614 olliday, 1989-93 2,447 wsome, 2017-20 2,435 Barnes, 1994-97 2,398 rown, 2018-20 2,306 wns, 2020-present 2,301 en, 1999-2002 2,205	11.  SE/ Rk. 1.	Art Weiner, 1946-49	8 8 8 8 8 8 6 4 4 4 5 5 5 5 5 5 5 6 7 6 7 6 7 6 7 6 7 6 7 6		
CAREER R. Name, Y Ryan Sw Quinsha Corey H Dazz Ne Cotavus Dyami B Josh Doi Sam Aik O. Dwight	Bernard vs. Va. Tech, 2012 23-262 11.4 ryant vs. ECU, 1981 19-211 11.1 RECEIVING YARDS  Years Yards itzer, 2013-16 2,907 Nicks, 2006-08 2,840 d Davis, 2012-15 2,614 olliday, 1989-93 2,447 wsome, 2017-20 2,435 Barnes, 1994-97 2,398 rown, 2018-20 2,306 wws, 2020-present 2,301 en, 1999-2002 2,205 lones, 2008-11 2,163	11.  SE/ Rk. 1. 4. 5.	Art Weiner, 1946-49	8 8 8 8 8 8 8 6 6 4 4 4 4 5 5 5 5 5 5 6 7 6 7 6 7 6 7 6 7 6 7 6 7		
CAREER Rk. Name, Y Ryan Sw Hakeem Quinsha Corey H Dazz Ne Octavus Josh Doi Sam Aik O wight J	Bernard vs. Va. Tech, 2012 23-262 11.4 ryant vs. ECU, 1981 19-211 11.1 RECEIVING YARDS  Years Yards itzer, 2013-16 2,907 Nicks, 2006-08 2,840 d Davis, 2012-15 2,614 olliday, 1989-93 2,447 wsome, 2017-20 2,435 Barnes, 1994-97 2,398 rown, 2018-20 2,306 wns, 2020-present 2,301 en, 1999-2002 2,205	11.  SE/ Rk. 1. 4. 5.	Art Weiner, 1946-49 1 Bug Howard, 2013-16 1 Dazz Newsome, 2017-20 1 Dwight Jones, 2008-11 1 Antoine Green, 2018-present 1  ASON 1  Name, Year TE Hakeem Nicks, 2008 1 Dwight Jones, 2011 1 Dyami Brown, 2019 1 Josh Downs, 2022 1 Quinshad Davis, 2013 1 Dazz Newsome, 2019 1 Marcus Wall, 1994 1 Mike Chatham, 1979 1 Mark Smith, 1983 1 Earl Winfield, 1985	8 8 8 8 8 8 6 6 4 4		
AREER  K. Name, Y. Ryan Sw Hakeem Quinsha Corey H. Dazz Ne Octavus Dyami B Josh Do Sam Aik D. Na Brow	Bernard vs. Va. Tech, 2012 23-262 11.4 ryant vs. ECU, 1981 19-211 11.1 RECEIVING YARDS  Years Yards itzer, 2013-16 2,907 Nicks, 2006-08 2,840 d Davis, 2012-15 2,614 olliday, 1989-93 2,447 wsome, 2017-20 2,435 Barnes, 1994-97 2,398 rown, 2018-20 2,306 wws, 2020-present 2,301 en, 1999-2002 2,205 lones, 2008-11 2,163	11.  SE/ Rk. 1. 4. 5.	Art Weiner, 1946-49  Bug Howard, 2013-16  Dazz Newsome, 2017-20  Dwight Jones, 2008-11  Antoine Green, 2018-present  ASON  Name, Year  TE Hakeem Nicks, 2008  Dwight Jones, 2011  Dyami Brown, 2019  Josh Downs, 2022  Quinshad Davis, 2013  Dazz Newsome, 2019  Marcus Wall, 1994  Mike Chatham, 1979  Mark Smith, 1983  Earl Winfield, 1985  Sam Aiken, 2001	8 8 8 8 8 8 6 6 4 4 4 4 5 5 5 5 5 5 5 6 7 6 7 6 7 6 7 6 7 6 7 6		
CAREER Rk. Name, Y Ryan Sw Hakeem Quinsha Corey H Octavus Dyami B Josh Doi Sam Aik Dwight J Na Brow	Bernard vs. Va. Tech, 2012 23-262 11.4 ryant vs. ECU, 1981 19-211 11.1 RECEIVING YARDS  Tears Yards  Teter, 2013-16 2,907 Nicks, 2006-08 2,840 d Davis, 2012-15 2,614 billiday, 1989-93 2,447 wsome, 2017-20 2,435 Barnes, 1994-97 2,398 Barnes, 1994-97 2,398 rown, 2018-20 2,306 wws, 2020-present 2,301 en, 1999-2002 2,205 lones, 2008-11 2,163 r/n, 1995-98 2,086	11.  SE/ Rk. 1. 4. 5.	Art Weiner, 1946-49 1 Bug Howard, 2013-16 1 Dazz Newsome, 2017-20 1 Dwight Jones, 2008-11 1 Antoine Green, 2018-present 1  ASON 1  Name, Year TE Hakeem Nicks, 2008 1 Dwight Jones, 2011 1 Dyami Brown, 2019 1 Josh Downs, 2022 1 Quinshad Davis, 2013 1 Dazz Newsome, 2019 1 Marcus Wall, 1994 1 Mike Chatham, 1979 1 Mark Smith, 1983 1 Earl Winfield, 1985	8 8 8 8 8 8 6 6 4 4 4 5 5 5 5 5 5 6 7 8 8 8 8 8 8 8 8 8 8 8 8 8 8 8 8 8 8		
CAREER Rk. Name, Y Ryan Sw Hakeem B Quinsha B Corey H. B Dazz Ne B Octavus C. Dyami B B. Josh Doo B. Sam Aik D. Dwight L. Na Brow BEASON Rk. Name, Y L. Josh Doo	Bernard vs. Va. Tech, 2012 23-262 11.4 ryant vs. ECU, 1981 19-211 11.1  RECEIVING YARDS  Yards itzer, 2013-16 2,907 Nicks, 2006-08 2,840 d Davis, 2012-15 2,614 blliday, 1989-93 2,447 wsome, 2017-20 2,435 Barnes, 1994-97 2,398 rown, 2018-20 2,306 wns, 2020-present 2,301 en, 1999-2002 2,205 ones, 2008-11 2,163 vn, 1995-98 2,086  Vards  Vards vms, 2021 1,335	11.  SE/ Rk. 1. 4. 5.	Art Weiner, 1946-49 Bug Howard, 2013-16 Dazz Newsome, 2017-20 Dwight Jones, 2008-11 Antoine Green, 2018-present  ASON  Name, Year Hakeem Nicks, 2008 Dwight Jones, 2011 Dyami Brown, 2019 Josh Downs, 2022 Quinshad Davis, 2013 Dazz Newsome, 2019 Marcus Wall, 1994 Mike Chatham, 1979 Mark Smith, 1983 Earl Winfield, 1985 Sam Aiken, 2001 Mack Hollins, 2014	8 8 8 8 8 8 8 8 8 8 8 8 8 8 8 8 8 8 8		
CAREER Rk. Name, Y Ryan Sw Hakeem B Quinsha B Corey H. B Dazz Ne B Octavus C. Dyami B B. Josh Doo B. Sam Aik D. Dwight L. Na Brow BEASON Rk. Name, Y L. Josh Doo	Bernard vs. Va. Tech, 2012 23-262 11.4 ryant vs. ECU, 1981 19-211 11.1 RECEIVING YARDS  Years Yards itzer, 2013-16 2,907 Nicks, 2006-08 2,840 d Davis, 2012-15 2,614 olliday, 1989-93 2,447 wsome, 2017-20 2,435 Barnes, 1994-97 2,398 rown, 2018-20 2,306 wms, 2020-present 2,301 en, 1999-2002 2,205 iones, 2008-11 2,163 rn, 1995-98 2,086	11.  SE/ Rk. 1. 4. 5.	Art Weiner, 1946-49	8 8 8 8 8 8 8 8 8 8 8 8 8 8 8 8 8		
AREER  K. Name, Y. Ryan Sw. Hakeem Quinsha Corey H. Dazz Ne Octavus Dyami B Josh Doi Na Brow  EASON K. Name, Y. Josh Doi Hakeem Dwight	Bernard vs. Va. Tech, 2012 23-262 11.4 ryant vs. ECU, 1981 19-211 11.1  RECEIVING YARDS  Tears Yards  Teter, 2013-16 2,907  Nicks, 2006-08 2,840  d Davis, 2012-15 2,614  polliday, 1989-93 2,447  wsome, 2017-20 2,435  Barnes, 1994-97 2,398  rown, 2018-20 2,306  wns, 2020-present 2,301  en, 1999-2002 2,205  lones, 2008-11 2,163  rn, 1995-98 2,086  Tear Yards  wns, 2021 1,335  Nicks, 2008 1,222  lones, 2011 1,196	11.  SE/ Rk. 1. 4. 5.	Art Weiner, 1946-49 Bug Howard, 2013-16 Dazz Newsome, 2017-20 Dwight Jones, 2008-11 Antoine Green, 2018-present  ASON  Name, Year Hakeem Nicks, 2008 Dwight Jones, 2011 Dyami Brown, 2019 Josh Downs, 2022 Quinshad Davis, 2013 Dazz Newsome, 2019 Marcus Wall, 1994 Mike Chatham, 1979 Mark Smith, 1983 Earl Winfield, 1985 Sam Aiken, 2001 Mack Hollins, 2014 Mack Hollins, 2014 Mack Hollins, 2015 Bug Howard, 2016 Dyami Brown, 2020 Josh Downs, 2021	8 8 8 8 8 8 8 8 8 8 8 8 8 8 8 8 8 8 8		
CAREER  R. Name, Y. Ryan Sw. Quinsha Corey H. Dazz Ne Corey H. Dazz Ne Cotavus	Bernard vs. Va. Tech, 2012 23-262 11.4 ryant vs. ECU, 1981 19-211 11.1  RECEIVING YARDS  Yards  itzer, 2013-16 2,907 Nicks, 2006-08 2,840 d Davis, 2012-15 2,614 colliday, 1989-93 2,447 wsome, 2017-20 2,435 Barnes, 1994-97 2,398 rown, 2018-20 2,306 wns, 2020-present 2,301 en, 1999-2002 2,205 lones, 2008-11 2,163 rn, 1995-98 2,086  Yards  Yards  Wars, 2021 1,335 Nicks, 2008 1,222 lones, 2011 1,196 itzer, 2016 1,112	11.  SE/ Rk. 1. 4. 5.	Art Weiner, 1946-49 Bug Howard, 2013-16 Dazz Newsome, 2017-20. 1 Dwight Jones, 2008-11 Antoine Green, 2018-present  ASON  Name, Year Hakeem Nicks, 2008 Dwight Jones, 2011 Dyami Brown, 2019 Josh Downs, 2022 Quinshad Davis, 2013 Dazz Newsome, 2019 Marcus Wall, 1994 Mike Chatham, 1979 Mark Smith, 1983 Earl Winfield, 1985 Sam Aiken, 2001 Mack Hollins, 2014 Mack Hollins, 2015 Bug Howard, 2016 Dyami Brown, 2020	8 8 8 8 8 8 8 8 8 8 8 8 8 8 8 8 8 8 8		
CAREER Rk. Name, Y Ryan Sw Hakeem Octavus Josh Do Sam Aik Dwight Na Brow Josh Do Hakeem Josh Do	Bernard vs. Va. Tech, 2012 23-262 11.4 ryant vs. ECU, 1981 19-211 11.1 RECEIVING YARDS  Years Yards itzer, 2013-16 2,907 Nicks, 2006-08 2,840 d Davis, 2012-15 2,614 olliday, 1989-93 2,447 wsome, 2017-20 2,435 Barnes, 1994-97 2,398 rown, 2018-20 2,306 wms, 2020-present 2,301 en, 1999-2002 2,205 lones, 2008-11 2,163 rn, 1995-98 2,086	11.  SE/ Rk. 1. 4. 5.	Art Weiner, 1946-49 Bug Howard, 2013-16 Dazz Newsome, 2017-20 Dwight Jones, 2008-11 Antoine Green, 2018-present  ASON  Name, Year Hakeem Nicks, 2008 Dwight Jones, 2011 Dyami Brown, 2019 Josh Downs, 2022 Quinshad Davis, 2013 Dazz Newsome, 2019 Marcus Wall, 1994 Mike Chatham, 1979 Mark Smith, 1983 Earl Winfield, 1985 Sam Aiken, 2001 Mack Hollins, 2014 Mack Hollins, 2014 Mack Hollins, 2015 Bug Howard, 2016 Dyami Brown, 2020 Josh Downs, 2021	8 8 8 8 8 8 8 8 8 8 8 8 8 8 8 8 8 8 8		
CAREER Rk. Name, Y Hakeem COTANIE COTES H COTE	Bernard vs. Va. Tech, 2012 23-262 11.4 ryant vs. ECU, 1981 19-211 11.1 RECEIVING YARDS  Fears Yards itzer, 2013-16 2,907 Nicks, 2006-08 2,840 d Davis, 2012-15 2,614 billiday, 1989-93 2,447 wsome, 2017-20 2,435 Barnes, 1994-97 2,398 rown, 2018-20 2,306 wns, 2020-present 2,301 en, 1999-2002 2,205 lones, 2008-11 2,163 rn, 1995-98 2,086 rear Yards wms, 2021 1,335 Nicks, 2008 1,222 ones, 2011 1,196 itzer, 2016 1,112 rown, 2020 1,099 rown, 2019 1,034	11.  SE/ Rk. 1. 4. 5.	Art Weiner, 1946-49 Bug Howard, 2013-16 Dazz Newsome, 2017-20 Dwight Jones, 2008-11 Antoine Green, 2018-present  ASON  Name, Year Hakeem Nicks, 2008 Dwight Jones, 2011 Dyami Brown, 2019 Josh Downs, 2022 Quinshad Davis, 2013 Dazz Newsome, 2019 Marcus Wall, 1994 Mike Chatham, 1979 Mark Smith, 1983 Earl Winfield, 1985 Sam Aiken, 2001 Mack Hollins, 2014 Mack Hollins, 2014 Mack Hollins, 2015 Bug Howard, 2016 Dyami Brown, 2020 Josh Downs, 2021	8 8 8 8 8 8 8 8 8 8 8 8 8 8 8 8 8 8 8		
CAREER Rk. Name, Y Ryan Sw Quinsha Corey H Dazz Ne Octavus Dyami B Josh Doi Sam Aik Dwight L Na Brow Josh Doi Hakeem Josh Doi Dyami B	Bernard vs. Va. Tech, 2012 23-262 11.4 ryant vs. ECU, 1981 19-211 11.1 RECEIVING YARDS  Tears Yards  itzer, 2013-16 2,907  Nicks, 2006-08 2,840  d Davis, 2012-15 2,614  billiday, 1989-93 2,447  wsome, 2017-20 2,435  Barnes, 1994-97 2,398  rown, 2018-20 2,306  wns, 2020-present 2,301  en, 1999-2002 2,205  ones, 2008-11 2,163  rin, 1995-98 2,086  Tear Yards  wms, 2021 1,335  Nicks, 2008 1,222  lones, 2011 1,196  itzer, 2016 1,112  rown, 2020 1,099  rown, 2019 1,034  wsome, 2019 1,018	11.  SE/ Rk. 1. 4. 5.	Art Weiner, 1946-49 Bug Howard, 2013-16 Dazz Newsome, 2017-20 Dwight Jones, 2008-11 Antoine Green, 2018-present  ASON  Name, Year Hakeem Nicks, 2008 Dwight Jones, 2011 Dyami Brown, 2019 Josh Downs, 2022 Quinshad Davis, 2013 Dazz Newsome, 2019 Marcus Wall, 1994 Mike Chatham, 1979 Mark Smith, 1983 Earl Winfield, 1985 Sam Aiken, 2001 Mack Hollins, 2014 Mack Hollins, 2014 Mack Hollins, 2015 Bug Howard, 2016 Dyami Brown, 2020 Josh Downs, 2021	8 8 8 8 8 8 8 8 8 8 8 8 8 8 8 8 8 8 8		
CAREER Rk. Name, Y Ryan Sw Quinsha Corey H Dazz Ne Dyami B Josh Doi Sam Aik Dwight J Na Brow Josh Doi Hakeem Dwight J Josh Doi Josh Doi Josh Sw Josh Sw Josh Sw Josh Sw Josh Sw Josh Doi Josh Sw Jos	Bernard vs. Va. Tech, 2012 23-262 11.4 ryant vs. ECU, 1981 19-211 11.1 RECEIVING YARDS  Fears Yards itzer, 2013-16 2,907 Nicks, 2006-08 2,840 d Davis, 2012-15 2,614 billiday, 1989-93 2,447 wsome, 2017-20 2,435 Barnes, 1994-97 2,398 rown, 2018-20 2,306 wns, 2020-present 2,301 en, 1999-2002 2,205 lones, 2008-11 2,163 rn, 1995-98 2,086 rear Yards wms, 2021 1,335 Nicks, 2008 1,222 ones, 2011 1,196 itzer, 2016 1,112 rown, 2020 1,099 rown, 2019 1,034	11.  SE/ Rk. 1. 4. 5.	Art Weiner, 1946-49 Bug Howard, 2013-16 Dazz Newsome, 2017-20 Dwight Jones, 2008-11 Antoine Green, 2018-present  ASON  Name, Year Hakeem Nicks, 2008 Dwight Jones, 2011 Dyami Brown, 2019 Josh Downs, 2022 Quinshad Davis, 2013 Dazz Newsome, 2019 Marcus Wall, 1994 Mike Chatham, 1979 Mark Smith, 1983 Earl Winfield, 1985 Sam Aiken, 2001 Mack Hollins, 2014 Mack Hollins, 2014 Mack Hollins, 2015 Bug Howard, 2016 Dyami Brown, 2020 Josh Downs, 2021	8 8 8 8 8 8 8 8 8 8 8 8 8 8 8 8 8 8 8		



#### **DRAKE MAYE**

#10

QUARTERBACK • 6-4.5 • 220 • REDSHIRT FRESHMAN Charlotte, N.C. • Myers Park

2022 Named ACC Rookie of the Week five times and QB of the Week on four occasions • Made first career start against FAMU and completed a career-high 29 passes on 37 attempts, throwing for 294 yards and five touchdowns • Added 55 rushing yards on four carries • Became the first UNC QB to throw five TDs in a starting debut and the first to throw five in a season opener • Joined Jameis Winston (FSU, 2013) as the only ACC QBs in the last 15 seasons with 75% completion percentage and 5 TDs in first career start • Accounted for five touchdowns (four pass, one rush) and was 24 of 36 for 352 passing yards and 76 rushing yards at App State • The 9 TD passes are the most through a team's first two games by any ACC player since 2000 and the most ever by a UNC QB in the first two games of a season • Tossed a pair of TDs and was 19 of 24 for 284 passing yards at Georgia State • Was 17 of 32 for 301 passing yards and five touchdowns against Notre Dame • Accounted for all five UNC touchdowns (three pass, two rush) and was 26 of 36 for a career-high 363 passing yards against Virginia Tech • Also rushed for a team-leading 73 yards and single-handedly outgained the Hokies, 436 to 273, in total offense • Was 19 of 28 for 309 passing yards and two touchdowns and ran for 53 yards on 14 carries at Miami • Racked up 450 total yards of offense at Duke with 380 passing and 70 rushing yards • Had three passing touchdowns and completed 28 of 38 passing attempts against the Blue Devils • Accounted for 95 percent of UNC's total offense (449 of 474 yards) against Pitt • Set season highs in completions (33), attempts (44) and passing yards (388) and equaled his career high for the third time in 2022 with five passing touchdowns against Pitt • Also ran for a team-high 61 yards and the 33 completions are a new UNC freshman record • His 91.6 grade by PFF was the second highest nationally among Power 5 QBs • Was 26 of 27 for 293 yards and two touchdowns and ran for 74 yards on 16 carries and a TD at Virginia. • Set a season highs in attempts (49) and passing yards (448) while throwing three touchdowns at Wake Forest. • Also ran for a team-high 71 yards and his fifth rushing touchdown against the Demon Deacons

#### 2021

Appeared in four games at quarterback • Made collegiate debut against Georgia State • Appeared in the Duke game • Played the second half against Wofford and was 7 of 9 for 89 yards passing and connected with Kamari Morales for his first collegiate touchdown pass • Rushed four times for 38 yards against the Terriers • Attempted one pass and rushed for 24 yards on two carries against South Carolina in the Duke's Mayo Bowl.

An early enrollee who is a four-star prospect listed as the nation's 57th-best player, the No. 6 pro-style quarterback and the No. 3 player in North Carolina in the 247Sports Composite • Tabbed as the nation's 45th-best player, the No. 8 pocket passer and the No. 4 player in the state according to ESPN • A member of the ESPN 300 • Ranked as the nation's 145th best player, the No. 8 pro-style quarterback and the No. 9 player in the state by Rivals • An Under Armour Alll-America Game selection • Tallied 6,713 yards and 86 TDs on 398-of-581 (68.5%) passing over his two prep seasons • Led Myers Park to a 12-1 record, a

league title and a berth in the third round of the state playoffs • Completed 210-of-290 passes (72%) for 3,512 yards, 50 TDs and just two INTs • Also a three-year basketball standout who averaged 16.1 points and 11.3 rebounds per game as a junior and earned all-conference and all-district honors • Coached by Scott Chadwick • Son of Mark and Aimee Maye • Dad, Mark, played football at UNC from 1983-88 • Brother, Luke, was a Tar Heel basketball great from 2015-19 • Brother, Cole, won an NCAA baseball title at Florida • Mom, Aimee, attended UNC and brother, Beau, is a current member of the Tar Heel men's basketball team.

#### **DRAKE MAYE - CAREER STATISTICS**

Year	C-A-I	Pct.	Yards	TD	LP	Yds/Gm
2021	7-10-0	70.0	89	1	46	22.3
2022	253-361-3	71.1	3,412	34	80	341.2
Totals	260-361-3	71.1	3.501	35	80	234.8

Career Highs: 388 passing yards vs. Pitt (2022); 34 completions vs. vs. Pitt (2022); 44 attempts vs. Pitt (2022); 5 passing TD vs. FAMU (2022), vs. Notre Dame (2022) & vs. Pitt (2022); 76 rushing yards at App State (2022); 18 rushing attempts at Duke (2022); 2 rushing TDs vs. Virginia Tech (2022)

#### DRAKE MAYE - GAME-BY-GAME STATISTICS

Opponent	C-A-I	Pct	Yds	TD	LP
FAMU	29-37-0	78.4	294	5	33
at App State	24-36-0	66.7	352	4	42
at Ga. State	19-24-1	79.2	284	2	55
Notre Dame	17-32-0	53.1	301	5	80
Virginia Tech	26-36-0	72.2	363	3	35
at Miami	19-28-2	67.9	309	2	74
at Duke	28-38-0	73.7	380	3	53
Pitt	34-44-0	77.3	388	5	50
at Virginia	26-37-0	70.3	293	2	32
at Wake	31-49-0	63.3	448	3	45
Georgia Tech					
NCST					
Totals	260-361-	3 71.1	3,412	34	80

#### **2022 FRESHMAN QB LEADERS**

#### **Passing Touchdowns**

1.	Drake Maye, UNC*	34
2.	Quinn Ewers, Texas	13
	E.J. Warner, Temple	14
	AJ Swann, Vanderbilt	10

#### **Passing Yards**

1. Drake Maye, UNC*	3,412
2. E.J. Warner, Temple	2,334
3. Clay Millen, Colorado State	1,517

#### **UNC FRESHMAN OB RECORDS**

ONO I REGILIMAN QUI REGULDO	1
Passing Touchdowns	
1. Sam Howell, 2019	38
2. Drake Maye, 2022*	34
Passing Yards	
1. Sam Howell, 2019	3,641
2. Drake Maye, 2022*	
2. T.J. Yates, 2007*	2,655
4. Darian Durant, 2001	1,843
Completions	
1. Sam Howell, 2019	259
2. Drake Maye, 2022*	
3. T.J. Yates, 2007*	218
4. Darian Durant, 2001	142
Attempts	
1. Sam Howell, 2019	
2. T.J. Yates, 2007	365
3. Drake Maye, 2022*	361
4. Darian Durant, 2001	223

#### **ACC FRESHMAN OB RECORDS**

#### 

\* redshirt freshman





### **JACOLBY CRISWELL**

#6

QUARTERBACK • 6-1 • 225 • SOPHOMORE MORRILTON. ARK. • MORRILTON

#### 2022

Rushed for 17 yards in the season-opening victory over FAMU • Was 1 of 4 for four yards and added three rushing yards against Virginia Tech.

#### 2021

Appeared in four games and started the Wofford game at quarterback • Connected with Bryson Nesbit on a 47-yard touchdown pass for his first collegiate passing TD against Georgia State • Was 2 of 2 for 54 yards against the Panthers • Started the Wofford game and was 11 of 19 for 125 yards passing and rushed five times for 66 yards and one touchdown.

#### 2020

Appeared in six games of his true freshman season
• Completed 3 of 4 passes for 16 yards and one interception
• Rushed for 26 yards on nine carries
• Had 13 rushing yards on two attempts at Duke
• Completed 2 of 3 passes for 16 yards and tallied 12 rushing yards against Western Carolina
• An early enrollee who was a four-star prospect listed as the No. 2 player in Arkansas and the nation's 11th-ranked dual-threat quarterback in the 247Sports Composite.

#### **JACOLBY CRISWELL - CAREER STATISTICS**

Year	C-A-I	Pct.	Yards	TD	LP	Yds/Gm
2020	3-4-1	75.0	16	0	11	2.7
2021	13-21-0	61.9	179	1	47	44.8
2022	1-5-0	25.0	4	0	4	2.0
Totals	17-30-1	59.0	199	1	47	16.6

Career Highs: 125 passing yards vs. Wofford (2021); 11 completions vs. Wofford (2021); 19 attempts vs. Wofford (2021); 1 passing TD vs. Georgia State (2021); 66 rushing yards vs. Wofford (2021); 5 rushing attempts vs. Wofford (2021); 1 rushing TD vs. Wofford (2021)

#### **JACOLBY CRISWELL - GAME-BY-GAME STATISTICS**

Opponent	C-A-I	Pct	Yds	TD	LP
FAMU	0-0-0	0.0	0	0	0
at App State		DNP			
at Ga. State		DNP			
Notre Dame		DNP			
Virginia Tech	1-4-0	25.0	4	0	4
at Miami		DNP			
at Duke		DNP			
Pitt	0-1-0	0	0	0	0
at Virginia		DNP			
at Wake		DNP			
Georgia Tech					
NCST					
Totals	1-5-0	25.0	4	0	4

### GAVIN BLACKWELL #2

WIDE RECEIVER • 5-11.5 • 180 • REDSHIRT FRESHMAN INDIAN TRAIL, N.C. • SUN VALLEY

#### 2022

Made first career start and had four catches for 36 yards and a touchdown in the season opener against FAMU • Had a single catch for 36 yards at App State • Hauled in three catches for 37 yards at Georgia State • Had one catch for eight yards against Notre Dame and a single catch for seven yards against Virginia Tech • Had one reception for 18 yards against Pitt • Had one catch for nine yards at Virginia • Appeared in one game as a true freshman in 2021.

#### Sun Valley High School

High school teammate of record-setting UNC quarterback Sam Howell • Tallied 51 receptions for 1,156 yards and 19 TDs while playing with Howell.

#### **GAVIN BLACKWELL - CAREER STATISTICS**

Year	Rec.	Yards	Avg.	TD	LP
2021	0	0	0.0	0	0
2022	14	171	12.2	1	36
Totals	14	171	12.2	1	36

Career Highs: 4 receptions vs. Florida A&M (2022); 37 receiving yards at Georgia State (2022); 1 receiving TD vs. Florida A&M (2022)

#### **GAVIN BLACKWELL - GAME-BY-GAME STATISTICS**

Opponent	Rec.	Yards	TD	LP
FAMU	4	36	1	12
at App State	1	36	0	36
at Georgia State	3	37	0	13
Notre Dame	1	8	0	8
Virginia Tech	1	7	0	7
at Miami	0	0	0	0
at Duke	0	0	0	0
Pitt	1	18	0	18
at Virginia	1	9	0	9
at Wake	2	20	0	12
Georgia Tech				
NC State				
Totals	14	171	1	36

### **JOSH DOWNS**

#11

WIDE RECEIVER • 5-10.25 • 175 • JUNIOR SUWANEE. GA. • NORTH GWINNETT

- 2021 Biletnikoff Award Semifinalist
- 2021 All-ACC First Team
- 2022 Biletnikoff Award Watch List
- 2022 Maxwell Award Watch List
- 2022 Preseason All-ACC (WR/Return Specialist)

#### 2022

Had a team-high nine receptions for 78 yards and two receiving TDs in the season opener against FAMU • Returned from a two-game absence and scored twice and had five catches for 32 yards against Notre Dame • Had 120 receiving yards on eight receptions against Virginia Tech • Had a team-high six receptions for 69 yards and a TD at Miami • Came up with nine catches for 126 yards at Duke • Equaled his career high with 11 catches for 102 receiving yards and scored two touchdowns against Pitt • Also returned a punt for 23 yards against the Panthers • Had a career-high 15 receptions for 166 yards and a touchdown at Virginia. • Had 11 receptions for 154 yards and three touchdowns at Wake Forest.

#### 2021

Appeared in all 13 games and started 12 at WR and PR • First team All-ACC • Named PFF First team All-ACC • Had eight or more catches in 11 of 13 games • Had a streak of scoring a TD in eight-straight games, one short of the school record of nine set by UNC legend Charlie "Choo Choo" Justice in 1947-48 • Set program records with 101 receptions and 1,335 receiving yards • Led the ACC and ranked fifth nationally in receptions • Was second in the league and 11th nationally in receiving yards • Seventh in the ACC with 114.2 allpurpose yards per game • Third in the ACC (13th nationally) averaging 9.8 yards per punt return • Third nationally with 754 yards after catch and 11th nationally in first downs • Earned ACC Receiver of the Week honors after recording a career-high 203 receiving yards against Virginia, the eighth most in program history, and had two receiving touchdowns from 59 and 37 yards in the first guarter • Named PFF National Offensive Player of the Week after earning a 93.2 receiving grade, the best single-game performance by a UNC receiver in the PFF College era • Named ACC Receiver of the Week after posting eight catches for 168 yards and a season-long 63 yard TD against Duke • Set a career high with 11 receptions for 96 yards and scored a receiving TD for the eighth game in a row against Miami • Had 10 catches for 142 yards at Notre Dame.

#### 2020

Appeared in 10 games and had seven catches for 119 yards and three receiving touchdowns • Scored his first collegiate TD against NC State • Set season highs with four catches for 91 yards and two touchdowns in the Orange Bowl against Texas A&M • Had a 75-yard TD against the Aggies.

#### **JOSH DOWNS - CAREER STATISTICS**

Year	Rec.	Yards	Avg.	TD	LP
2020	7	119	17.0	3	75
2021	101	1335	13.2	8	63
2022	74	847	11.4	11	43
Totals	182	2.301	12.6	22	75

Career Highs: 15 receptions at Virginia (2022); 203 receiving yards vs. Virginia (2021); 3 receiving TDs at Wake Forest (2022)

#### JOSH DOWNS - 2022 GAME-BY-GAME STATISTICS

Opponent	Rec.	Yards	TD	LP
FAMU	9	78	2	27
at App State		DNP		
at Georgia State		DNP		
Notre Dame	5	32	2	14
Virginia Tech	8	120	0	33
at Miami	6	69	1	22
at Duke	9	126	0	38
Pitt	11	102	2	25
at Virginia	15	166	1	32
at Wake	11	154	3	43
Georgia Tech				
NC State				
Totals	74	847	11	43

#### **JOSH DOWNS - 2021 GAME-BY-GAME STATISTICS**

Opponent	Rec.	Yards	TD	LP
at Virginia Tech	8	123	1	37
Georgia State	8	73	1	13
Virginia	8	203	2	59
at Georgia Tech	8	53	1	16
Duke	8	168	1	63
Florida State	9	121	1	33
Miami	11	96	1	45
at Notre Dame	10	142	0	41
Wake Forest	4	35	0	16
at Pitt	8	95	0	46
Wofford	8	89	0	23
at NC State	8	75	0	19
vs. SCar	3	62	0	34
Totals	101	1335	8	63





#### **ANTOINE GREEN**

#3 J.J. JONES

#5

WIDE RECEIVER • 6-2.5 • 200 • SENIOR ROCKLEDGE. FLA. • ROCKLEDGE

2022

Suffered an upper-body injury in fall camp and missed the first three games of the season • Made season debut against Notre Dame and had three catches for 150 yards and two receiving TDs • The 80-yard TD against the Irish was tied for the 13th longest in program history • Had four catches and 59 yards and a touchdown against Virginia Tech • Came up with two catches for 63 yards at Miami • Had four receptions for 112 yards and caught the game-winning TD with 16 seconds remaining in the fourth quarter at Duke • Named ACC Wide Receiver of the Week after setting new career highs with 10 receptions and 180 receiving yards and hauled in two touchdowns against Pitt • Had three receptions for 33 yards at Virginia. • Had four receptions for 81 yards at Wake Forest before leaving the game in the third quarter with an injury.

#### 2021

Started all 13 games at wide receiver • Second on the team in receptions (31), receiving yards (612) and receiving TDs (5) • Ranked second in the ACC (12th nationally) averaging 19.7 yards per reception • Also ranked as the fifth best average in school history for a single season (min. 30 catches) • Set a new career high with 117 receiving yards on three catches and scored a 57-yard TD against Georgia State • Had five receptions for 83 yards and a 33-yard TD at Notre Dame • Came up with a career-high six catches for 83 yards and scored a 29-yard TD against Wake Forest • Hauled in a pair of touchdowns (76- and 23-yards) and had 108 receiving yards on three receptions at Pittsburgh • Led the team with four catches and 73 receiving yards against South Carolina in the Duke's Mayo Bowl.

#### 2020

Appeared in 11 games at wide receiver and on special teams and started in the Orange Bowl against Texas A&M • Had four catches for 38 yards and one receiving touchdown • Made a 22-yard TD catch against Western Carolina.

#### ANTOINE GREEN - CAREER STATISTICS

Year	Rec.	Yards	Avg.	TD	LP
2018	4	45	11.2	0	23
2019	8	217	27.1	2	68
2020	4	38	9.5	1	22
2021	31	612	19.7	5	76
2022	30	678	22.6	6	80
Totals	77	1590	20.6	14	80

Career Highs: 10 receptions vs. Pitt (2022); 180 receiving yards vs. Pitt (2022); 2 receiving TDs at Pitt (2021), vs. Notre Dame (2022) & vs. Pitt (2022)

#### ANTOINE GREEN - GAME-BY-GAME STATISTICS

Opponent	Rec.	Yards	TD	LP
FAMU		DNP		
at App State		DNP		
at Georgia State		DNP		
Notre Dame	3	150	2	80
Virginia Tech	4	59	1	21
at Miami	2	63	0	52
at Duke	4	112	1	53
Pitt	10	180	2	50
at Virginia	3	33	0	15
at Wake	4	81	0	45
Georgia Tech				
NC State				
Totals	30	678	6	80
		-		

WIDE RECEIVER • 6-2 • 210 • SOPHOMORE MYRTLE BEACH. S.C. • MYRTLE BEACH

#### 2022

Made first career start in the season opener against FAMU and contributed three receptions for 31 yards
• Had four catches for 69 yards and a first career touchdown at App State • Recorded 71 yards on two receptions against Notre Dame • Set a new career high with 80 receiving yards on two receptions, including a 74-yard TD catch, at Miami • Had two receptions for 49 yards at Duke • Had a single catch for 12 yards against Pitt • Came up with two receptions for 21 yards at Virginia. Had one catch for 25 yards at Wake Forest.

#### 2021

Appeared in eight games at wide receiver • Had four catches for 67 yards • Had one reception for six yards at Notre Dame • Hauled in three catches for 61 yards against Wofford.

#### J.J. JONES - CAREER STATISTICS

Year	Rec.	Yards	Avg.	TD	LP
2021	4	67	16.8	0	46
2022	18	362	19.8	2	74
Totals	22	429	19.5	2	74

Career Highs: 4 receptions at App State (2022); 80 receiving yards at Miami (2022); 1 TD at App State (2022) & at Miami (2022)

#### J.J. JONES - GAME-BY-GAME STATISTICS

Opponent	Rec.	Yards	TD	LP
FAMU	3	31	0	12
at App State	4	69	1	31
at Georgia State	0	0	0	0
Notre Dame	2	71	0	43
Virginia Tech	1	4	0	4
at Miami	2	80	1	74
at Duke	2	49	0	25
Pitt	1	12	0	12
at Virginia	2	21	0	14
at Wake	1	25	0	25
Georgia Tech				
NC State				
Totals	18	429	2	74

### **JUSTIN OLSON**

#83

WIDE RECEIVER • 6-2 • 200 • JUNIOR HUNTERSVILLE, N.C. • NORTH MECKLENBURG

#### 2022

Had one catch for four yards against Virginia Tech.

#### 2021

Appeared in 13 games and made seven starts at wide receiver • Had nine catches for 143 yards and one receiving TD • Made first collegiate start against Miami • Came up with a 45-yard reception against Wake Forest • Recorded two catches for 24 yards at Pittsburgh • Scored his first career touchdown and had two catches for 28 yards at NC State.

#### **JUSTIN OLSON - CAREER STATISTICS**

Year	Rec.	Yards	Avg.	TD	LP
2020	0	0	0.0	0	0
2021	9	143	15.9	1	45
2022	1	4	4.0	0	4
Totals	10	147	147	1	45

Career Highs: 2 receptions on three occasions (2021); 45 receiving yards vs. Wake Forest (2021); 1 TD at NC State (2021)

### JUSTIN OLSON - GAME-BY-GAME STATISTICS

Opponent	Rec.	Yards	TD	LP
FAMU	0	0	0	0
at App State	0	0	0	0
at Georgia State	0	0	0	0
Notre Dame		DNP		
Virginia Tech	1	4	0	4
at Miami		DNP		
at Duke	0	0	0	0
Pitt	0	0	0	0
at Virginia	0	0	0	0
at Wake	0	0	0	0
Georgia Tech				
NC State				
Totals	1	4	0	4

### **KOBE PAYSOUR**

#8

WIDE RECEIVER • 6-1.25 • 185 • REDSHIRT FRESHMAN KINGS MOUNTAIN. N.C. • KINGS MOUNTAIN

#### 2022

Made first career start and registered eight catches for 92 yards and a touchdown at App State • Had five catches for 73 yards and a touchdown at Georgia State • Had two catches for 13 yards at Duke • Recorded single-catch games against Florida A&M, Notre Dame and Virginia Tech • Scored a one-yard receiving TD against Pitt.

#### 2021

Made collegiate debut against Georgia State.

#### **KOBE PAYSOUR - CAREER STATISTICS**

Year	Rec.	Yards	Avg.	TD	LP
2021	0	0	0.0	0	0
2022	21	220	10.5	3	28
Totals	21	220	10.5	3	28

Career Highs: 8 receptions at App State (2022); 92 receiving yards at App State (2022); 1 receiving TD at App State (2022, at Georgia State (2022) & vs. Pitt (2022)

#### **KOBE PAYSOR - GAME-BY-GAME STATISTICS**

Rec.	Yards	TD	LP			
1	7	0	7			
8	92	1	21			
5	73	1	28			
1	3	0	3			
1	4	0	4			
0	0	0	0			
2	13	0	7			
1	1	1	1			
1	5	0	5			
1	22	0	22			
21	220	3	28			
	1 8 5 1 1 0 2 1 1	1 7 8 92 5 73 1 3 1 4 0 0 2 13 1 1 1 5 1 22	1 7 0 8 92 1 5 73 1 1 3 0 1 4 0 0 0 0 2 13 0 1 1 1 1 1 5 0 1 22 0			





### JOHN COPENHAVER

#81

TIGHT END • 6-3 • 240 • SOPHOMORE ROSWELL. GA. • ROSWELL

Had two catches for 44 yards against FAMU • Had a career long reception of 47 yards at Georgia State and finished with 64 yards on two catches • Came up with two receptions for 35 yards against Virginia Tech • Had a career-high three catches for 13 yards against Pitt. • Had two receptions for 41 yards at Wake Forest.

Appeared in 11 games as a reserve tight end and on special teams • Had two receptions for nine yards and one touchdown . Notched his first career reception for seven yards against Georgia State • Had a two-yard TD catch against Miami.

#### **JOHN COPENHAVER - CAREER STATISTICS**

Year	Rec.	Yards	Avg.	TD	LP
2020	0	0	0.0	0	0
2021	2	9	4.5	1	7
2022	11	197	17.9	0	47
Totals	11	206	15.8	1	47

Career Highs: 3 receptions vs. Pitt (2022); 64 receiving yards at Georgia State (2022); 1 receiving TD vs. Miami (2021)

#### JOHN COPENHAVER - GAME-BY-GAME STATISTICS

Opponent	Rec.	Yards	TD	LP
FAMU	2	44	0	33
at App State	0	0	0	0
at Georgia State	2	64	0	47
Notre Dame	0	0	0	0
Virginia Tech	2	35	0	29
at Miami	0	0	0	0
at Duke	0	0	0	0
Pitt	3	13	0	8
at Virginia	0	0	0	0
at Wake	2	41	0	22
Georgia Tech				
NC State				
Totals	9	197	0	47

### **KAMARI MORALES**

TIGHT END • 6-2.75 • 245 • GRADUATE STUDENT **BUCK LAKE, FLA. • LINCOLN** 

#### Career

Has scored the most touchdowns in Carolina football history by a tight end (10).

Scored Carolina's first touchdown of the season and finished with two receptions for 33 yards against FAMU • Had three catches for 31 yards at App State · Added three receptions for 71 yards and a careerlong 55 yard touchdown against Georgia State • Had two receptions for seven yards against Notre Dame • Made three catches for 29 yards and a TD against Virginia Tech • Had two receptions for 21 yards at Miami • Set a program record for Carolina tight end's with his 10th career receiving TD at Duke • Had two catches for 30 yards against Pitt • Came up with two catches for 23 yards at Virginia. • Had two catches for 12 yards at Wake Forest

Appeared in 13 games and made first career start at Pitt • Tied for second on the team with five receiving TDs and was third with 24 receptions for 220 yards • The five receiving TDs were the most by a Tar Heel tight end since 2002 (Bobby Blizzard) • Scored for a second-straight week and set new career highs with seven catches for 66 yards at Georgia Tech • Scored for a fourth-straight game with a 21-yard TD against Florida State.

#### KAMARI MORALES - CAREER STATISTICS

Year	Rec.	Yards	Avg.	TD	LP
2019	1	9	9.0	0	9
2020	2	16	8.0	1	11
2021	24	220	9.2	5	21
2022	22	267	12.8	4	55
Totals	49	512	10.4	10	55

Career Highs: 5 reception at Georgia Tech (2021): 71 receiving yards at Georgia State (2022); 1 receiving TD on 10 occasions

#### KAMARI MORALES - GAME-BY-GAME STATISTICS

Opponent	Rec.	Yards	TD	LP
FAMU	2	33	1	19
at App State	3	31	0	18
at Georgia State	3	71	1	55
Notre Dame	2	7	0	7
Virginia Tech	3	29	1	25
at Miami	2	21	0	12
at Duke	1	10	1	10
Pitt	2	30	0	22
at Virginia	2	23	0	15
at Wake	2	12	0	8
Georgia Tech				
NC State				
Totals	22	267	4	55

### **BRYSON NESBIT**

TIGHT END • 6-5 • 230 • SOPHOMORE CHARLOTTE. N.C. • SOUTH MECKLENBURG

#### 2022

Had four receptions, 53 yards and a touchdown against FAMU • Had three receptions for 47 yards and a receiving TD against App State • Also returned an on-side kick 43 yards for a TD against the Mountaineers • Caught two balls for 16 yards at Georgia State • Had one reception for 23 yards against Notre Dame • Had a career-high 98 receiving yards on four catches and a TD against Virginia Tech • Made one catch for 22 yards at Miami • Had three receptions for 20 yards at Duke.

Appeared in 11 games and started the Wake Forest game at tight end • Finished the season with seven receptions for 154 yards and one touchdown • Had one catch for a season long reception of 47 yards and a touchdown against Georgia State • Set season highs with three catches for 50 yards at Notre Dame · Hauled in two catches for 29 yards against South Carolina at the Duke's Mavo Bowl.

#### **BRYSON NESBIT - CAREER STATISTICS**

Year	Rec.	Yards	Avg.	TD	LP
2021	7	154	22.0	1	47
2022	23	342	14.9	3	35
Totals	30	496	16.5	4	47

Career Highs: 5 receptions at Wake Forest (2022); 98 receiving yards vs. Virginia Tech (2022); 1 receiving TD on four occasions

#### BRYSON NESBIT - GAME-BY-GAME STATISTICS

Opponent	Rec.	Yards	TD	LP
FAMU	4	53	1	23
at App State	3	47	1	19
at Georgia State	2	16	0	8
Notre Dame	1	23	0	23
Virginia Tech	4	98	1	35
at Miami	1	22	0	22
at Duke	3	20	0	11
Pitt	0	0	0	0
at Virginia	0	0	0	0
at Wake	5	63	0	24
Georgia Tech				
NC State				
Totals	23	342	3	35

### **ELIJAH GREEN**

#21

RUNNING BACK • 6-0.25 • 205 • SOPHOMORE **ROSWELL. GA. • BLESSED TRINITY** 

#### 2022

Had eight carries and 69 rushing yards against FAMU

- Had a career-long 46 yard rush against the Rattlers • Scored a pair of rushing touchdowns and had 24 vards on three carries at Duke • Ran the ball eight times for 18 yards and a touchdown and had three catches for 14 yards against Pitt • Made first career start and responded with a career-high 91 yards on
- 22 carries and scored both a rushing and receiving TD at Virginia.

#### 2021

Appeared in five games at running back and on special teams • Had 11 carries for 39 yards • Rushed for 21 yards on five carries against Duke.

Appeared in three games at running back and on special teams • Had 10 carries for 55 yards • Rushed for 43 yards on six attempts versus Western Carolina.

#### **ELIJAH GREEN - CAREER STATISTICS**

Year	Carries	Yards	Avg.	TD	LP
2020	10	55	5.5	0	15
2021	11	39	3.5	0	9
2022	59	268	4.9	5	46
Totals	80	362	4.8	5	46

Career Highs: 22 carries at Virginia (2022); 91 rushing yards at Virginia (2022); 2 rushing TDs at Duke (2022); 3 receptions vs. Pitt (2022); 30 receiving yards at Wake Forest (2022); 1 receiving TD at Virginia (2022)

#### FLLIAH GREEN - GAME-RY-GAME STATISTICS

IIIOAII GIUIIII GAIIII DI GAIIII GIATIGI					
	Rush		Receiving		
Opponent	Att/Yds/TD	LP	Rec/Yds/TD	LP	
FAMU	8/69/0	46	0/0/0	0	
at App State	0/0/0	0	0/0/0	0	
at Georgia State	0/0/0	0	0/0/0	0	
Notre Dame	0/0/0	0	0/0/0	0	
Virginia Tech	0/0/0	0	0/0/0	0	
at Miami	0/0/0	0	0/0/0	0	
at Duke	3/24/2	20	1/8/0	8	
Pitt	8/18/1	7	3/14/0	7	
at Virginia	22/91/1	17	1/22/1	22	
at Wake Forest	18/66/1	24	3/30/0	11	
Georgia Tech					
NC State					
Totals	59/268/5	46	8/74/1	22	





### **OMARION HAMPTON**

#28

RUNNING BACK • 6-0 • 220 • TRUE FRESHMAN CLAYTON. N.C. • CLEVELAND

#### 2022

Produced 101 rushing yards on 14 carries and scored two TDs in collegiate debut against FAMU • Became the first UNC true freshman with 100 rushing yards in first career game since Carolina legend Charlie "Choo Choo" Justice had 102 yards against Virginia Tech in 1946 • Had eight carries for 17 yards at App State • Named ACC Rookie of the Week after rushing for 110 yards and scored game-tying and go-ahead TD at Georgia State • Recorded his first career receiving TD and rushed for 28 yards on 10 carries against Notre Dame • Had eight carries for 37 yards against Virginia Tech • Ran 15 times for 36 yards and a touchdown at Miami • Had three carries for 16 yards and one reception for 10 yards at Duke • Ran the ball four times for 13 yards and had one catch for 15 yards against Pitt.

#### **Cleveland High School**

Four-star prospect listed as the nation's 148th-best player, the No. 12 running back and the No. 3 player in North Carolina in the 247Sports Composite • Ranked as the nation's 106th-best player, the No. 8 running back and the No. 3 player in the state according to Rivals • A member of the ESPN 300 • Named North Carolina Gatorade Player of the Year • Tabbed The Charlotte Observer's Mr. Football for North Carolina • Tabbed the Arnold R. Solomon Award winner as the North Carolina Player of the Year • Rushed for 5,370 yards and 88 TDs during his prep career • Averaged 10.4 yards per carry and 127.8 yards per game • Posted 1,948 yards and 39 TDs on 161 carries (12.1 ypc) as a senior • Tallied 2,402 yards and 35 TDs on 250 carries (9.6 ypc) as a sophomore.

#### **OMARION HAMPTON - CAREER STATISTICS**

Year	Carries	Yards	Avg.	TD	LP
2022	78	358	4.6	6	58
Totals	78	358	4.6	6	58

Career Highs: 16 carries at Georgia State (2022); 110 rushing yards at Georgia State (2022); 2 rushing TDs vs. FAMU (2022) & at Georgia State (2022); 2 receptions vs. Virginia Tech (2022); 10 receiving yards at Duke (2022); 1 receiving TD vs. Notre Dame (2022)

#### OMARION HAMPTON - GAME-BY-GAME STATISTICS

Rush		Receiving	
Att/Yds/TD	LP	Rec/Yds/TD	LP
14/101/2	25	0/0/0	0
8/17/1	4	0/0/0	0
16/110/2	58	0/0/0	0
10/28/0	12	1/4/1	4
8/37/0	35	2/7/0	9
15/36/1	7	1/4/0	4
3/16/0	10	1/10/0	10
4/13/0	6	1/15/0	15
	DNP		
78/358/6	58	6/40/1	15
	Att/Yds/TD 14/101/2 8/17/1 16/110/2 10/28/0 8/37/0 15/36/1 3/16/0 4/13/0	Att/Yds/TD LP 14/101/2 25 8/17/1 4 16/110/2 58 10/28/0 12 8/37/0 35 15/36/1 7 3/16/0 10 4/13/0 6 DNP	Att/Yds/TD         LP         Rec/Yds/TD           14/101/2         25         0/0/0           8/17/1         4         0/0/0           16/110/2         58         0/0/0           10/28/0         12         1/4/1           8/37/0         35         2/7/0           15/36/1         7         1/4/0           3/16/0         10         1/10/0           4/13/0         6         1/15/0           DNP         DNP

### CALEB HOOD

#4

RUNNING BACK • 5-11.75 • 225 • SOPHOMORE ROCKINGHAM, N.C. • RICHMOND SENIOR

#### 2022

Rushed for 11 yards on four carries and had one catch for 12 yards against FAMU • Had a game-high 109 all-purpose yards (87 rush, 22 receiving) against App State, including a career long rush of 71 yards • Made first career start against Virginia Tech and had seven carries for 32 yards • Started again at Miami and had a career-high 13 carries for a team-high 74 yards and added five catches for 50 yards • Had 10 carries for 48 yards and five receptions for 32 yards and his first career receiving TD at Duke • Had one catch for three yards and ran the ball once for minus three yards against Pitt • Suffered an upper body injury against PItt will miss the remainder of the season.

#### 2021

Appeared in seven games at running back and on special teams • Had 97 rushing yards on 22 carries and one TD • Averaged 17.0 yards on two kick returns • Had season highs of nine carries and 66 yards and scored a five-yard rushing TD against Virginia.

#### **CALEB HOOD - CAREER STATISTICS**

Year	Carries	Yards	Avg.	TD	LP
2021	22	97	4.4	1	25
2022	43	250	5.8	0	71
Totals	65	347	5.3	1	71

Career Highs: 13 carries at Miami (2022); 87 rushing yards at App State (2021); 1 rushing TD vs. Virginia (2021); 5 receptions at Miami (2022) & at Duke (2022); 50 receiving yards at Miami (2022); 1 receiving TD at Duke (2022)

#### **CALEB HOOD - GAME-BY-GAME STATISTICS**

	Rush		Receiving	
Opponent	Att/Yds/TD	LP	Rec/Yds/TD	LP
FAMU	4/11/0	9	1/12/0	12
at App State	6/87/0	71	1/22/0	22
at Georgia State		DNP		
Notre Dame	2/1/0		0/0/0	0
Virginia Tech	7/32/0	18	0/0/0	0
at Miami	13/74/0	20	5/50/0	22
at Duke	10/48/0	13	5/32/1	11
Pitt	1/-3/0	0	1/3/0	3
at Virginia		DNP		
at Wake Forest				
Georgia Tech				
NC State				
Totals	43/250/0	71	13/119/1	22

### **D.J. JONES**

#26

RUNNING BACK • 5-10.75 • 205 • JUNIOR FAYETTEVILLE, N.C. • PINE FOREST

#### 2022

Made first career start against FAMU and had five carries for 10 yards and two receptions for five yards. • Hauled in a 42-yard receiving TD against App State • Had 10 carries for a career-high 61 yards and a rushing TD at Georgia State • Added a career-high four receptions for 23 yards against the Panthers • Had one reception for 14 yards at Virginia.

#### 2021

Appeared in nine games at running back and on special teams • Rushed for 253 yards on 60 attempts and had 12 receptions for 55 yards • Had 43 yards on six carries in season opener at Virginia Tech • Had 60 rushing yards on 11 carries against Florida State • Ran the ball a season-high 12 times for 27 yards against Miami • Had seven carries for 39 yards, a reception for nine yards and returned one kick for 17 yards at Notre Dame.

#### **D.J. JONES - CAREER STATISTICS**

Year	Carries	Yards	Avg.	TD	LP
2020	11	65	5.9	1	12
2021	60	253	4.2	0	29
2022	19	88	4.6	1	21
		400	4.5	_	20

Career Highs: 12 carries vs. Miami (2021); 61 rushing yards at Georgia State (2022); 1 rushing TD vs. Western Carolina (2020) & at Georgia State (2022); 4 receptions at Georgia State (2022); 43 receiving yards at App State (2022); 1 receiving TD at App State (2022)

#### **D.J. JONES - GAME-BY-GAME STATISTICS**

	Rush		Receiving	
Opponent	Att/Yds/TD	LP	Rec/Yds/TD	LP
FAMU	5/10/0	6	2/5/0	5
at App State	2/3/0	2	2/43/1	42
at Georgia State	10/61/1	21	4/23/0	16
Notre Dame	1/3/0	3	0/0/0	0
Virginia Tech	1/11/0	11	0/0/0	0
at Miami	0/0/0	0	0/0/0	0
at Duke		DNP		
Pitt	0/0/0	0	0/0/0	0
at Virginia	0/0/0	0	1/14/0	14
at Wake Forest				
Georgia Tech				
NC State				
Totals	19/88/1	21	9/85/1	42

### GEORGE PETTAWAY #2

RUNNING BACK • 5-10.75 • 195 • TRUE FRESHMAN SUFFOLK, VA. • NANSEMOND-SUFFOLK ACADEMY

#### 2022

Scored a dazzling 29-yard TD and had 51 rushing yards on four carries in collegiate debut against FAMU
• Had six carries for 34 yards and a rushing TD against App State • Also had two receptions for 12 yards against the Mountaineers.

#### Nansemond-Suffolk Academy

Four-star prospect listed as the nation's 107th-best player, the No. 8 running back and the No. 4 player in Virginia in the 247Sports Composite • Ranked as the nation's 88th-best player, the No. 6 running back and the No. 4 player in the state by Rivals • A member of the ESPN 300 • Invited to the Under Armour All-American Game • Nominated for the Virginia Gatorade Player of the Year award • Posted 2,913 yards and 46 TDs on 217 carries (13.4 ypc) and caught 47 passes for 880 yards (18.7 ypr) and nine TDs over his final three prep seasons • Tallied 1,683 yards and 23 TDs on 129 carries (13 ypc) in 10 games as a senior • Also caught 30 passes for 547 yards (18.2 ypr) and six TDs • Also played basketball for two seasons, earning all-conference honors.

#### **GEORGE PETTAWAY - CAREER STATISTICS**

Year	Carries	Yards	Avg.	TD	LP
2022	19	89	4.7	2	29
Totals	19	89	4.7	2	29

Career Highs: 6 carries at App State (2022); 51 rushing yards vs. vs. FAMU (2022); 1 rushing TD vs. vs. FAMU (2022); 2 reception at App State (2022); 12 receiving yards at App State (2022)

#### **GEORGE PETTAWAY - GAME-BY-GAME STATISTICS**

	Rush		Receiving	
Opponent	Att/Yds/TD	LP	Rec/Yds/TD	LP
FAMU	4/51/1	29	1/-5/0	0
at App State	6/34/1	21	2/12/0	11
at Georgia State	5/2/0	3	0/0/0	0
Notre Dame	2/-2/0	0	1/3/0	3
Virginia Tech	2/4/0	6	0/0/0	0
at Miami		DNP		
at Duke		DNP		
Pitt	0/0/0	0	0/0/0	0
at Virginia	0/0/0	0	0/0/0	0
at Wake Forest				
Georgia Tech				
NC State			•	
Totals	19/89/2	29	4/10/0	11





### **KEDRICK BINGLEY-JONES#41**

DEFENSIVE LINE • 6-4 • 315 • SOPHOMORE CONCORD. N.C. • PROVIDENCE DAY

#### 2022

Had two tackles against FAMU • Had a single tackle at Virginia.

#### 2021

Appeared in 11 games on the defensive line and special teams • Made one tackle against Georgia State • Redshirted the 2020 season due to injury.

#### **KEDRICK BINGLEY-JONES - CAREER STATISTICS**

Year	U-A-Tackles	TFL	Sacks	QBH	PBU	FF	FR
2021	0-1-1	0-0	0-0	0	0	0	0
2022	1-2-3	0-0	0-0	0	0	0	0
Totals	1-3-4	0-0	0-0	0	0	0	0

Career Highs: 2 tackles vs. FAMU (2022)

#### **KEDRICK BINGLEY-JONES - GAME-BY-GAME STATISTICS**

Opponent	Tackles	TFL	Sacks	QBH	PBU	FF	FR
FAMU	1-1-2	0.0	0.0	0	0	0	0
at App State			DNP				
at Ga State	0-0-0	0.0	0.0	0	0	0	0
Notre Dame	0-0-0	0.0	0.0	0	0	0	0
Virginia Tech	0-0-0	0.0	0.0	0	0	0	0
at Miami	0-0-0	0.0	0.0	0	0	0	0
at Duke	0-0-0	0.0	0.0	0	0	0	0
Pitt			DNP				
at Virginia	0-1-1	0.0	0.0	0	0	0	0
at Wake Forest	0-0-0	0-0	0-0	0	0	0	0
Georgia Tech							
NC State							
Totals	1-2-3	0.0	0.0	0	0	0	0

### **DESMOND EVANS**

#10

DEFENSIVE LINE • 6-6.25 • 265 • JUNIOR SANFORD, N.C. • LEE COUNTY

#### 2022

Had two tackles against FAMU • Registered a careerhigh six tackles at App State • Had four tackles at Georgia State • Came up with three stops against Notre Dame • Had two tackles and a hurry against Virginia Tech • Made three tackles, a TFL and a hurry at Miami • Had five tackles at Duke • Suffered a season-ending upper-body injury in the Pitt game.

#### 2021

Appeared in 12 games and started the opening game at Virginia Tech at outside linebacker • Finished the season with 18 tackles, five hurries, 2.5 TFL and one fumble recovery • Came up with four tackles and a half TFL at Virginia Tech • Had a fumble recovery and a hurry against Virginia • Came up with three stops and two hurries against Wake Forest • Made a pair of tackles and had two hurries at Pittsburgh.

#### 2020

Appeared in 10 games and made three starts on the defensive line • Had 10 tackles, two tackles for loss, one sack, one forced fumble and one hurry in his true freshman season • Forced a fumble in the win over NC State • Recorded a season-high five tackles and a sack at Duke

#### **DESMOND EVANS - CAREER STATISTICS**

Year	U-A-Tackles	TFL	Sacks	QBH	PBU	FF	FR
2020	2-8-10	2.0-9	1.0-7	1	0	0	1
2021	6-12-18	2.5-5	0.0-0	5	0	0	1
2022	12-13-25	1.0-4	0-0	3	0	0	0
Totals	20-33-53	5.5-18	1.0-7	9	0	0	2

Career Highs: 6 tackles at App State (2022); 1.0 TFL on five occasions; 1.0 sack at Duke (2020); 1 fumble recovery vs. NC State (2020) & vs. Virginia (2021)

#### DESMOND EVANS - GAME-BY-GAME STATISTICS

Opponent	Tackles	TFL	Sacks	QBH	PBU	FF	FR
FAMU	1-1-2	0.0	0.0	0	0	0	0
at App State	2-4-6	0.0	0.0	0	0	0	0
at Ga State	1-3-4	0.0	0.0	0	0	0	0
Notre Dame	1-2-3	0.0	0.0	0	0	0	0
Virginia Tech	1-1-2	0.0	0.0	1	0	0	0
at Miami	3-0-3	1.0	0.0	1	0	0	0
at Duke	3-2-5	0.0	0.0	0	0	0	0
Pitt	0-0-0	0.0	0.0	1	0	0	0
at Virginia			DNP				
at Wake Forest			DNP				
Georgia Tech							
NC State							
Totals	12-13-25	5 1.0	0.0	3	0	0	0

### **KEVIN HESTER. JR.**

#98

DEFENSIVE LINE • 6-4.75 • 305 • JUNIOR KENNESAW. GA. • NORTH COBB

#### 2022

Had three tackles against FAMU • Came up with three tackles at App State • Registered a career-high six tackles at Georgia State • Had three stops against Notre Dame • Started the Miami game and had three tackles at Miami • Remained in the starting lineup and had five tackles at Duke • Had four tackles and half TFL against Pitt • Came up with three tackles at Virginia. • Came up with six tackles at Wake Forest.

#### 2021

Appeared in 13 games as a reserve defensive lineman
• Had three stops and registered his first collegiate sack against Duke • Had a half sack, a hurry and two tackles at Pittsburgh • Made a career-high four tackles and had a tackle for loss against Wofford • Had four stops against South Carolina at the Duke's Mayo Bowl.

#### 2020

Appeared in 10 games on the defensive line • Registered a season-high three tackles in the Orange Bowl against No. 5 Texas A&M.

#### **KEVIN HESTER, JR. - CAREER STATISTICS**

Year	U-A-Tackles	TFL	Sacks	QBH	PBU	FF	FR
2019	1-0-1	1.0-1	0.0-0	0	0	0	0
2020	6-4-10	1.0-1	0.0-0	0	0	1	1
2021	6-14-20	2.5-12	1.5-11	1	1	1	0
2022	12-25-37	0.5-1	0-0	0	0	0	0
Totals	25-43-68	5.0-15	1.5-11	1	1	2	1

Career Highs: 6 tackles at Georgia State (2022) and Wake Forest(2022); 1.0 TFL on three occasions; 1 sack vs. Duke (2021); 1 forced fumble vs. Western Carolina (2020) & vs. Duke (2021); 1 fumble recovery vs. Western Carolina (2020)

#### KEVIN HESTER JR. - GAME-BY-GAME STATISTICS

Opponent	Tackles	TFL	Sacks	QBH	PBU	FF	FR
FAMU	0-3-3	0.0	0.0	0	0	0	0
at App State	0-3-3	0.0	0.0	0	0	0	0
at Ga State	2-4-6	0.0	0.0	0	0	0	0
Notre Dame	1-2-3	0.0	0.0	0	0	0	0
Virginia Tech	1-0-1	0.0	0.0	0	0	0	0
at Miami	2-1-3	0.0	0.0	0	0	0	0
at Duke	2-3-5	0.0	0.0	0	0	0	0
Pitt	1-3-4	0.5	0.0	0	0	0	0
at Virginia	0-3-3	0.0	0.0	0	0	0	0
at Wake Forest	3-3-6	0.0	0-0	0	0	0	0
Georgia Tech							
NC State							
Totals	12-25-37	7 0.5	0.0	0	0	0	0

### **MYLES MURPHY**

#8

DEFENSIVE LINE • 6-4 • 305 • JUNIOR GREENSBORO, N.C. • DUDLEY

- 2021 All-ACC Second Team
- 2022 Bednarik Award, Nagurski Trophy & Outland Trophy Watch List

#### 2022

Had four tackles at App State • Blocked a FG attempt, had five tackles and a half TFL at Georgia State • Made two stops against Virginia Tech • Had a solo tackle and a breakup at Duke • Came up with two tackles against Pitt. • Came up with four tackles at Wake Forest.

#### 2021

Started all 13 games on the defensive line • Second team All-ACC • Ranked second on the team with eight tackles for loss and four sacks • Had 38 total tackles, three breakups and one hurry • Made first collegiate start in season opener at Virginia Tech and had two tackles • Had two stops, two TFL and a sack against Georgia State • Notched a sack and four tackles at Georgia Tech • Had five tackles, 2.5 tackles for loss and a sack against Duke • Recorded a pair of tackles for loss, one sack and five tackles against Miami • Made four tackles and had a hurry at NC State • Recorded a career-high six tackles and a half TFL in the Duke's Mayo Bowl against South Carolina.

#### 2020

Appeared in all 12 games on the defensive line • Had eight tackles, two tackles for loss, one sack and one hurry in his true freshman season.

#### **MYLES MURPHY - CAREER STATISTICS**

Year	<b>U-A-Tackles</b>	TFL	Sacks	QBH	PBU	FF	FR
2020	6-2-8	2.0-7	1.0-4	1	0	0	0
2021	19-19-38	9.0-31	4.0-25	1	3	0	0
2022	8-12-20	0.5-1	0-0	0	1	0	0
Totals	33-33-66	11.5-39	5.0-29	2	4	0	0

Career Highs: Six tackles vs. South Carolina (2021); 2.5 TFL vs. Duke (2021); 1 sack on five occasions

#### MYLES MURPHY - GAME-RY-GAME STATISTICS

Opponent	Tackles	TFL	Sacks	QBH	PBU	FF	FR
FAMU	0-0-0	0.0	0.0	0	0	0	0
at App State	1-3-4	0.0	0.0	0	0	0	0
at Ga State	1-4-5	0.5	0.0	0	0	0	0
Notre Dame	0-0-0	0.0	0.0	0	0	0	0
Virginia Tech	1-1-2	0.0	0.0	0	0	0	0
at Miami	1-0-1	0.0	0.0	0	0	0	0
at Duke	1-0-1	0.0	0.0	0	1	0	0
Pitt	2-0-2	0.0	0.0	0	0	0	0
at Virginia	0-1-1	0.0	0.0	0	0	0	0
at Wake Forest	1-3-4	0.0	0.0	0	0	0	0
Georgia Tech							
NC State							
Totals	8-12-20	0.5-1	0.0	0	1	0	0





### **JAHVAREE RITZIE**

#5

DEFENSIVE LINE • 6-4.5 • 290 • SOPHOMORE KERNERSVILLE. N.C. • GLENN

#### 2022

Had a single tackle against FAMU • Recorded two stops and a half TFL at App State • Had five tackles at Georgia State • Made three tackles against both Notre Dame and Virginia Tech • Equaled his career high with six tackles at Duke • Had five tackles, two hurries and a half TFL against Pitt. • Had six tackles and half a sack at Wake Forest.

#### 2021

Appeared in all 13 games and started the Duke's Mayo Bowl on the defensive line • Had 25 tackles, 1.5 TFL, one sack and one hurry • Made collegiate debut in season opener at Virginia Tech and had two tackles • Had three stops and a half TFL at Georgia Tech • Notched his first collegiate sack and had one tackle against Wake Forest • Made the start against South Carolina and registered a career-high six tackles.

#### **JAHVAREE RITZIE - CAREER STATISTICS**

Year	<b>U-A-Tackles</b>	TFL	Sacks	QBH	PBU	FF	FR
2021	9-16-25	1.5-6	1.0-6	1	0	0	0
2022	11-22-33	1.0-3	1-2	3	0	0	0
Totals	20-38-58	2.5-9	2.0-8	4	0	0	0

Career Highs: 6 tackles vs. South Carolina (2021), at Duke (2022), & at Wake Forest (2022) • one sack vs. Wake Forest (2021)

#### **JAHVAREE RITZIE - GAME-BY-GAME STATISTICS**

Opponent	Tackles	TFL	Sacks	QBH	PBU	FF	FR
FAMU	0-1-1	0.0	0.0	1	0	0	0
at App State	0-2-2	0.5	0.5	0	0	0	0
at Ga State	2-3-5	0.0	0.0	0	0	0	0
Notre Dame	1-2-3	0.0	0.0	0	0	0	0
Virginia Tech	2-1-3	0.0	0.0	0	0	0	0
at Miami	1-0-1	0.0	0.0	0	0	0	0
at Duke	2-4-6	0.0	0.0	0	0	0	0
Pitt	1-4-5	0.5	0.0	2	0	0	0
at Virginia	0-1-1	0.0	0.0	0	0	0	0
at Wake Forest	2-4-6	0.0	0.5	0	0	0	0
Georgia Tech							
NC State							
Totals	11-22-33	3 0.5	1.0	3	0	0	0

### **KAIMON RUCKER**

#25

DEFENSIVE LINE • 6-2.25 • 265 • JUNIOR HARTWELL. GA. • HART COUNTY

#### 2022

Had four tackles, two TFL, a sack and a forced fumble against FAMU • Had a single tackle, a hurry and a half sack at App State • Came up with six stops, 1.5 TFL and a half sack at Georgia State • Had three tackles against Notre Dame • Registered a hurry, a half TFL and one stop at Miami • Had two tackles, a hurry and a half sack against Pitt • Made four tackles at Virginia.• Made five tackles at Wake Forest.

#### 2021

Appeared in 13 games and made 10 starts on the defensive line • Tied for second on the team with four sacks and tied third with 5.5 TFL • Had a monster night against Virginia with five tackles, two sacks, two TFL and a forced fumble.

#### 2020

Appeared in 10 games and made one start on the defensive line • Had 21 tackles, three tackles for loss

and three hurries in his true freshman season • Had five tackles in the season opener against Syracuse • Came up with three tackles, one TFL and one hurry at Duke • Had a season-high seven tackles and two TFL against Western Carolina.

#### **KAIMON RUCKER - CAREER STATISTICS**

Year	U-A-Tackles	TFL	Sacks	QBH	PBU	FF	FR
2020	12-9-21	3.0-7	0-0	3	0	0	0
2021	18-13-31	5.5-18	4.0-16	3	0	1	0
2022	13-13-26	5.0-22	2.5-18	3	0	2	0
Totals	42-35-77	13.5-47	7 6.5-34	9	0	3	0

Career Highs: 7 tackles vs. Western Carolina (2020); 2.0 TFL vs. Western Carolina (2020) & vs. FAMU (2022), 2 sacks vs. Virginia (2021); one forced fumble vs. Virginia (2021) & vs. FAMU (2022)

#### KAIMON RUCKER - GAME-BY-GAME STATISTICS

Opponent	Tackles	TFL	Sacks	QBH	PBU	FF	FR
FAMU	2-2-4	2.0	1.0	0	0	1	0
at App State	0-1-1	0.5	0.5	1	0	0	0
at Ga State	2-4-6	1.5	0.5	0	0	0	0
Notre Dame	1-2-3	0.0	0.0	0	0	0	0
Virginia Tech	0-0-0	0.0	0.0	0	0	0	0
at Miami	0-1-1	0.5	0.0	1	0	0	0
at Duke	0-0-0	0.0	0.0	0	0	0	0
Pitt	1-1-2	0.5	0.5	1	0	0	0
at Virginia	3-1-4	0.0	0.0	0	0	0	0
at Wake Forest	4-1-5	0.0	0.0	0	0	1	0
Georgia Tech							
NC State							
Totals	13-13-26	5.0	2.5	3	0	1	0

#### TRAVIS SHAW



DEFENSIVE LINE • 6-5.5 • 355 • TRUE FRESHMAN GREENSBORO, N.C. • GRIMSLEY

#### 2022

Made collegiate debut in the season opener against FAMU • Had two tackles at Georgia State and against Notre Dame • Had a breakup against Virginia Tech • Had two tackles and a breakup against Pitt • Came up with three solo tackles at Virginia.

#### Grimsley High School

Five-star prospect listed as the nation's fifth-best player, the No. 2 defensive lineman and the No. 1 player in North Carolina in the 247Sports Composite • Ranked as the nation's third-best player, the No. 2 defensive tackle and the No. 1 player in the state by Rivals • A member of the ESPN 300 • Tallied 260 tackles, 17 sacks, 62 TFL, seven forced fumbles, five fumble recoveries and six PBU over his 39-game prep career • Led Grimsley to a 10-0 record and a state championship as a junior • Collected 84 tackles, five sacks and 28 TFL.

#### **TRAVIS SHAW - CAREER STATISTICS**

Year	U-A-Tackles	TFL	Sacks	QBH	PBU	FF	FR	
2022	7-4-10	0-0	0-0	0	2	0	0	
Totals	7-4-11	0-0	0-0	0	2	0	0	

Career Highs: 3 tackles at Virginia (2022)

#### TRAVIS SHAW - GAME-BY-GAME STATISTICS

Opponent	Tackles	TFL	Sacks	QBH	PBU	FF	FR
FAMU	0-0-0	0.0	0.0	0	0	0	0
at App State			DNP				
at Ga State	1-1-2	0.0	0.0	0	0	0	0
Notre Dame	2-0-2	0.0	0.0	0	0	0	0
Virginia Tech	0-0-0	0.0	0.0	0	1	0	0
at Miami	0-1-1	0.0	0.0	0	0	0	0
at Duke	0-0-0	0.0	0.0	0	0	0	0
Pitt	1-1-2	0.0	0.0	0	1	0	0
at Virginia	3-0-3	0.0	0.0	0	0	0	0
at Wake Forest	0-1-1	0.0	0.0	0	0	0	0
Georgia Tech							
NC State							
Totals	7-4-11	0.0	0.0	0	2	0	0

### KEESHAWN SILVER

DEFENSIVE LINE • 6-4.75 • 315 • REDSHIRT FRESHMAN

2022

Had a career-high three tackles at Miami.

**ROCKY MOUNT. N.C. • ROCKY MOUNT** 

#### 2021

Appeared in three games on the defensive line • Saw time against Georgia State, Virginia and Wofford • Had one tackle against Virginia.

#### **KEESHAWN SILVER - CAREER STATISTICS**

Year	U-A-Tackles	TFL	Sacks	QBH	PBU	FF	FR
2021	1-0-1	0-0	0-0	0	0	0	0
2022	1-2-3	0-0	0-0	0	0	0	0
Totals	2-2-4	0-0	0-0	0	0	0	0

Career Highs: 2 tackles at Miami (2022)

#### **KEESHAWN SILVER - GAME-BY-GAME STATISTICS**

Opponent	Tackles	TFL	Sacks	QBH	PBU	FF	FR
FAMU	0-0-0	0.0	0.0	0	0	0	0
at App State			DNP				
at Ga State			DNP				
Notre Dame			DNP				
Virginia Tech	0-0-0	0.0	0.0	0	0	0	0
at Miami	1-2-3	0.0	0.0	0	0	0	0
at Duke			DNP				
Pitt			DNP				
at Virginia			DNP				
at Wake Forest			DNP				
Georgia Tech							
NC State							
Totals	1-2-3	0.0	0.0	0	0	0	0

#### RAY VOHASEK

#51

DEFENSIVE LINE • 6-2.75 • 300 • SENIOR MCHENRY, ILL. • MCHENRY (COLLEGE OF DUPAGE)

• 2020, 2021 All-ACC Honorable Mention

#### 2022

Made a pair of stops against FAMU • Had five tackles and a half TFL at App State • Added two tackles at Georgia State • Had two tackles, a half sack and a break up against Notre Dame • Made three tackles and a break up against Virginia Tech.

#### 2021

Started all 13 games on the defensive line • All-ACC Honorable Mention • Registered a season-high five tackles and a TFL at Georgia Tech • Equaled his season high with five stops and had a pair of hurries and a breakup against Miami • Registered a sack and five tackles at NC State.





#### 2020

Started all 11 games he appeared in on the defensive line • All-ACC Honorable Mention • Made his first career UNC start and had one sack and two hurries against Syracuse • Registered a career-high seven tackles and had a half sack at Virginia • Had a sack, a hurry and four tackles against Wake Forest.

#### **RAYMOND VOHASEK - CAREER STATISTICS**

Year	U-A-Tackles	TFL	Sacks	QBH	PBU	FF	FR
2019	8-7-15	5.0-14	1.0-7	0	0	0	0
2020	15-14-29	7.0-29	3.5-22	4	2	0	0
2021	17-21-38	4.0-20	1.0-8	4	3	0	0
022	6-8-14	1.0-1	0-0	0	2	0	0
Totals	46-50-96	17.0-64	15.5-37	8	7	0	0

Career Highs: 7 tackles at Virginia (2020); 2 TFL on three occasions; 1 sack on five occasions

#### RAYMOND VOHASEK - GAME-BY-GAME STATISTICS

Opponent	Tackles	TFL	Sacks	QBH	PBU	FF	FR
FAMU	1-1-2	0.0	0.0	0	0	0	0
at App State	0-5-5	0.5	0.0	0	0	0	0
at Ga State	1-1-2	0.0	0.0	0	0	0	0
Notre Dame	1-1-2	0.5	0.0	0	1	0	0
Virginia Tech	3-0-3	0.0	0.0	0	1	0	0
at Miami			DNP				
at Duke			DNP				
Pitt			DNP				
at Virginia			DNP				
at Wake Forest							
Georgia Tech							
NC State							
Totals	6-8-14	1.0	0.0	0	2	0	0

### **CHRIS COLLINS**

#17

JACK • 6-4.25 • 245 • GRADUATE STUDENT RICHMOND. VA. • BENEDICTINE COLLEGE PREP

#### 2022

Had a single tackle against FAMU • Made three tackles at App State • Had a pair of stops at Georgia State and against Notre Dame • Made one tackle and a half TFL against Pitt • Started the Virginia game and had two tackles.

#### 2021

Appeared in 12 games and made three starts at outside linebacker • Registered a sack and three stops against Duke • Had 1.5 sacks and four tackles at NC State • Notched four tackles and one TFL at the Duke's Mayo Bowl against South Carolina.

#### 2020

Appeared in 11 games and made four starts on the defensive line • Had a career-high two hurries in the season opener against Syracuse • Had three sacks over a two-game stretch against Duke and Wake Forest • Had two sacks and two tackles at Duke.

#### **CHRIS COLLINS - CAREER STATISTICS**

Year	<b>U-A-Tackles</b>	TFL	Sacks	QBH	PBU	FF	FR
2018	3-3-6	2.5-9	1.0-5	2	0	0	0
2019	0-0-0	0.0-0	0.0-0	0	0	0	0
2020	8-5-13	3.0-22	3.0-22	2	1	0	0
2021	14-15-29	6.0-30	2.5-18	0	0	1	0
2022	7-8-15	0.5-0	0-0	0	0	0	0
Totals	32-31-63	12 0-61	6 5-45	4	1	1	0

Career Highs: 5 tackles vs. Wake Forest (2020); 2 sacks at Duke (2020); 2.0 TFL at Virginia (2018) & at Duke (2020); two QBH vs. Syracuse (2020); 1 PBU at Miami (2020); 1 forced fumble vs. Virginia (2021)

#### CHRIS COLLING - CAME-RY-CAME STATISTICS

Opponent	rackies	IFL	Sacks	QBH	PBU	FF	FK
FAMU	0-1-1	0.0	0.0	0	0	0	0
at App State	0-3-3	0.0	0.0	0	0	0	0
at Ga State	2-0-2	0.0	0.0	0	0	0	0
Notre Dame	2-0-2	0.0	0.0	0	0	0	0
Virginia Tech	1-0-1	0.0	0.0	0	0	0	0
at Miami	0-1-1	0.0	0.0	0	0	0	0
at Duke	0-1-1	0.0	0.0	0	0	0	0
Pitt	0-1-1	0.5	0.0	0	0	0	0
at Virginia	1-1-2	0.0	0.0	0	0	0	0
at Wake Forest	1-0-1	0.0	0.0	0	0	0	0
Georgia Tech							
NC State							
Totals	7-8-15	0.5	0.0	0	0	0	0

### **MALAKI HAMRICK**

#24

JACK • 6-2.25 • 215 • TRUE FRESHMAN Shelby, N.C. • Shelby

#### 2022

Had a single tackle at App State • Came up with five tackles and a hurry against Virginia Tech • Had a pair of tackles against Pitt.

#### Shelby High School

Four-star prospect listed as the nation's 163rd-best player, the No. 13 linebacker and the No. 4 player in North Carolina in the 247Sports Composite • A member of the ESPN 300 • Named MaxPreps North Carolina Player of the Year • A three-time state champion and two-time championship game MVP • Posted 397 tackles, 51.5 sacks and 110 TFL over his four-year prep career • Set the all-time sack record at Shelby • Tallied 132 tackles, 19.5 sacks, 39 TFL and two forced fumbles as a senior • Earned defensive MVP honors in the state championship game.

#### **MALAKI HAMRICK - CAREER STATISTICS**

Year	U-A-Tackles	TFL	Sacks	QBH	PBU	FF	FR
2022	4-4-8	0-0	0-0	1	0	0	0
Totals	4-4-8	0-0	0-0	1	0	0	0

Career Highs: 5 tackles vs. Virginia Tech (2022)

#### **MALAKI HAMRICK - GAME-BY-GAME STATISTICS**

Opponent	Tackles	TFL	Sacks	QBH	PBU	FF	FR
FAMU	0-0-0	0.0	0.0	0	0	0	0
at App State	0-1-1	0.0	0.0	0	0	0	0
at Ga State			DNP				
Notre Dame	0-0-0	0.0	0.0	0	0	0	0
Virginia Tech	3-2-5	0.0	0.0	1	0	0	0
at Miami	0-0-0	0.0	0.0	0	0	0	0
at Duke			DNP				
Pitt	1-1-2	0.0	0.0	0	0	0	0
at Virginia			DNP				
at Wake Forest			DNP				
Georgia Tech							
NC State							
Totals	4-4-8	0.0	0.0	1	0	0	0

### NOAH TAYLOR

#7

JACK • 6-5 • 240 • GRADUATE STUDENT Silver Spring. Md. • Avalon School (Virginia)

#### 2022

Leads team with 3.5 sacks and 6.0 TFL • Started at Jack in UNC debut and had two tackles, a TFL and a sack against FAMU • Had three tackles and a half TFL at App State • Made a season-high five stops and had 1.5 sacks at Georgia State • Had five tackles, one TFL and a break up against Notre Dame • Came up with three tackles, a hurry and a half TFL against Virginia Tech • Had a sack, 1.5 TFL and two stops at Miami • Registered a season-high seven tackles and a breakup

that led to an interception in the final seconds of the win at Duke • Had a single tackle against Pitt • Suffered a season-ending lower body injury against the Panthers.

#### At Virginia

Appeared in 44 career games at Virginia, making 31 starts • Posted 170 tackles, 13.5 sacks, 30 TFL, two forced fumbles, three INTs and 13 PBU over the last three seasons in 35 games.

#### **NOAH TAYLOR - UNC CAREER STATISTICS**

Year	U-A-Tackles	TFL	Sacks	QBH	PBU	FF	FR	
2022	14-14-28	6.0-24	3.5-19	2	2	0	0	
Totals	14-14-28	6.0-24	3.5-19	2	2	0	0	

Season Highs: 7 tackles at Duke (2022); 1.5 TFL at Georgia State (2022) & at Miami (2022); 1.5 sacks at Georgia State (2022)

#### NOAH TAYLOR - GAME-BY-GAME STATISTICS

Opponent	Tackles	TFL	Sacks	QBH	PBU	FF	FR
FAMU	1-1-2	1.0	1.0	1	0	0	0
at App State	1-2-3	0.5	0.0	0	0	0	0
at Ga State	4-1-5	1.5	1.5	0	0	0	0
Notre Dame	3-2-5	1.0	0.0	0	1	0	0
Virginia Tech	1-2-3	0.5	0.0	1	0	0	0
at Miami	1-1-2	1.5	1.0	0	0	0	0
at Duke	2-5-7	0.0	0.0	0	1	0	0
Pitt	1-0-1	0.0	0.0	0	0	0	0
at Virginia			DNP				
at Wake Forest			DNP				
Georgia Tech							
NC State							
Totals	14-14-28	3 6.0	3.5	2	2	0	0

### RARA DILLWORTH

#11

LINEBACKER • 6-1.25 • 200 • SOPHOMORE WINSTON-SALEM, N.C. • GLENN

#### 2022

Had three tackles at App State • Came up with three stops and a half TFL at Georgia State • Had a pair of tackles at Duke • Posted two tackles and a half sack against Pitt. • Came up with two tackles and half a sack at Wake Forest

#### 2021

Appeared in 12 games at linebacker and special teams • Finished the season with six tackles and one TFL • Made a season-high four stops against Georgia State • Had a single tackle and a TFL against Wofford.

#### RARA DILLWORTH - CAREER STATISTICS

Year	U-A-Tackies	IFL	Sacks	QBH	PRO	FF	FK	
2021	5-1-6	1.0-1	0-0	0	0	0	0	
2022	4-9-13	1.0-6	0.5-5	0	0	0	0	_
Totals	9-10-19	2.0-7	1-5	0	0	0	0	

Career Highs: 4 tackles vs. Georgia State (2021) • 1 TFL vs. Wofford (2021)

#### RARA DILLWORTH - GAME-BY-GAME STATISTICS

Opponent	Tackles	TFL	Sacks	QBH	PBU	FF	FR
FAMU	0-1-1	0.0	0.0	0	0	0	0
at App State	2-1-3	0.0	0.0	0	0	0	0
at Ga State	0-3-3	0.5	0.0	0	0	0	0
Notre Dame	0-0-0	0.0	0.0	0	0	0	0
Virginia Tech			DNP				
at Miami			DNP				
at Duke	1-1-2	0.0	0.0	0	0	0	0
Pitt	0-2-2	0.5	0.5	0	0	0	0
at Virginia	0-0-0	0.0	0.0	0	0	0	0
at Wake Forest	1-1-2	0.0	0.5	0	0	0	0
Georgia Tech							
NC State							
Totals	4-9-13	1.0	0.5	0	0	0	0





### **POWER ECHOLS**

#23

LINEBACKER • 6-0.25 • 225 • SOPHOMORE CHARLOTTE. N.C. • CHAMBERS

#### 2022

• Recorded a game-high 10 tackles against FAMU • Also had two TFL and a sack against the Rattlers • Had six tackles at App State • Again came up with 10 tackles at Georgia State • Had 11 tackles, two hurries and a sack against Notre Dame • Had seven tackles against Virginia Tech • Registered a career-high 14 tackles and had a TFL and hurry at Miami • Had eight tackles at Duke • Had four tackles, a breakup, a hurry and a half TFL against Pitt • Came up with four tackles at Virginia. • Came up with five tackles at Wake Forest

#### 2021

Appeared in all 13 games at linebacker • Had 25 tackles, one TFL, one INT and one hurry • Had four tackles and one interception and returned it for 17 yards against Georgia State • Registered seven tackles and a hurry against Wake Forest • Had 10 tackles against South Carolina at the Duke's Mayo Bowl.

#### **POWER ECHOLS - CAREER STATISTICS**

Year	U-A-Tackles	TFL	Sacks	QBH	PBU	FF	FR	
2021	16-9-25	1.0-1	0-0	1	0	0	0	
2022	57-22-79	4.5-24	2.0-19	3	0	0	0	
Totals	73-31-104	5 5-25	2 0-19	4	0	0	0	

Career Highs: 14 tackles at Miami (2022) • 2 TFL vs. FAMU (2022); 1 sack vs. FAMU (2022) & vs. Notre Dame (2022); 2 QBH vs. vs. Notre Dame (2022); 1 INT vs. Georgia State (2021)

#### **POWER ECHOLS - GAME-BY-GAME STATISTICS**

Opponent	Tackles	TFL	Sacks	QBH	PBU	FF	FR
FAMU	9-1-10	2.0	1.0	0	0	0	0
at App State	3-3-6	0.0	0.0	0	0	0	0
at Ga State	7-3-10	0.0	0.0	0	0	0	0
Notre Dame	9-2-11	1.0	1.0	2	0	0	0
Virginia Tech	6-1-7	0.0	0.0	0	0	0	0
at Miami	12-2-14	1.0	0.0	1	0	0	0
at Duke	5-3-8	0.0	0.0	0	0	0	0
Pitt	1-3-4	0.5	0.0	1	1	0	0
at Virginia	2-2-4	0.0	0.0	0	0	0	0
at Wake Forest	3-2-5	0.0	0.0	0	0	0	0
Georgia Tech							
NC State							
Totals	57-22-79	4.5	2.0	4	0	0	0

#### **CEDRIC GRAY**

#33

LINEBACKER • 6-2 • 230 • JUNIOR CHARLOTTE, N.C. • ARDREY KELL

#### 2022

First among Power 5 players with 108 tackles • Leads the ACC • Had six stops and a break up against FAMU • Equaled his career high with 14 tackles and had an interception at App State • Named ACC Linebacker of the Week after coming up with 14 tackles for a second-straight week and added two TFL at Georgia State • Had a game-high 13 tackles and 1.5 TFL against Notre Dame • Made eight tackles and had an interception against Virginia Tech • Had 13 stops, a pair of hurries and forced fumble at Miami • Came up with six tackles, a TFL and a breakup at Duke • Had a game-high nine tackles, a QB hurry and forced a fumble and a recovery on the same play against Pitt's Israel Abanikanda in the fourth quarter that led to a UNC touchdown three plays later • Had a career-high 16 tackles, two TFL, two breakups and a sack at Virginia.

#### 2021

Appeared in all 13 games and started the last 11 games at linebacker • Tied for fourth in the ACC with a team-leading 100 tackles and had five TFL, 2.5 sacks, three breakups, two hurries, two interceptions, one forced fumble and one fumble recovery • Recorded double-figure tackle totals in five of the last eight games • Registered 11 tackles against Florida State • Named ACC Linebacker of the Week after his performance against Miami when he had six tackles, two interceptions and a breakup . His game-saving interception with six seconds left saw Gray become the first UNC player with two interceptions in a game since 2019 • Had 11 stops at Notre Dame • Led the way with 12 tackles against Wake Forest • Recorded 12 tackles and had 1.5 tackles for loss, a half sack, a hurry and a fumble recovery at NC State • Had a career-high 13 tackles, two TFL and one sack against South Carolina at the Duke's Mayo Bowl.

#### **CEDRIC GRAY - CAREER STATISTICS**

Year	U-A-Tackles	TFL	Sacks	QBH	PBU	INT	FF/FR
2020	0-3-3	0.0-0	0.0-0	0	0	0	0/0
2021	53-47-100	7.0-35	2.5-18	2	3	2	1/1
2022	61-47-108	7.5-15	1.0-7	3	4	2	2/1
Totals	114-97-211	14.5-50	3.5-25	5	7	4	3/2

Career Highs: 16 tackles at Virginia (2022); 2.0 TFL on three occasions; 2 INTs vs. Miami (2021); 1 sack at Pitt (2021) & at Virginia (2022); 1 forced fumble on three occasions; 1 fumble recovery at NC State (2021) & vs. Pitt (2022)

#### **CEDRIC GRAY - GAME-BY-GAME STATISTICS**

Opponent	Tackles	TFL	Sacks	QBH	PBU	FF	FR
FAMU	2-4-6	0.0	0.0	0	1	0	0
at App State	6-8-14	0.0	0.0	0	0	0	0
at Ga State	11-3-14	2.0	0.0	0	0	0	0
Notre Dame	6-7-13	1.5	0.0	0	0	0	0
Virginia Tech	5-3-8	0.0	0.0	0	0	0	0
at Miami	9-4-13	0.0	0.0	2	0	1	0
at Duke	3-3-6	1.0	0.0	0	1	0	0
Pitt	4-5-9	1.0	0.0	1	0	1	1
at Virginia	10-6-16	2.0	1.0	0	2	0	0
at Wake Forest	5-4-9	0.0	0.0	0	0	0	0
Georgia Tech							
NC State							
Totals	61-47-10	08	7.5	1.0	3	4	2
1							

### MARCUS ALLEN

#29

DEFENSIVE BACK • 6-1.5 • 175 • TRUE FRESHMAN MARIETTA, GA. • WALTON

#### 2022

Made a single tackle at Georgia State • Key contributor on special teams.

#### Walton High School

Four-star prospect listed as the nation's 264th best player, the 31st-ranked cornerback and the No. 24 player in Georgia in the 247Sports Composite • A member of the ESPN 300 • Was invited to the All-American Bowl • Posted 107 tackles, four INTs, 25 PBU, three fumble recoveries and a forced fumble over his final two prep seasons • Father, Derrik, was a team captain for the West Point basketball team and brother, Derrik, plays defensive back at Georgia Tech.

#### **MARCUS ALLEN - CAREER STATISTICS**

Year	U-A-Tkls	TFL	Sacks	QBH	PBU	INT	FF/FR
2022	0-1-1	0-0	0-0	0	0	0	0/0
Totals	0-1-1	0-0	0-0	0	0	0	0/0

Career Highs: 1 tackle at Georgia State (2022)

#### MARCUS ALLEN - GAME-BY-GAME STATISTICS

Opponent	Tackles	TFL	Sacks	QBH	PBU	FF	FR
FAMU	0-0-0	0.0	0.0	0	0	0	0
at App State	0-0-0	0.0	0.0	0	0	0	0
at Ga State	0-1-1	0.0	0.0	0	0	0	0
Notre Dame	0-0-0	0.0	0.0	0	0	0	0
Virginia Tech	0-0-0	0.0	0.0	0	0	0	0
at Miami	0-0-0	0.0	0.0	0	0	0	0
at Duke	0-0-0	0.0	0.0	0	0	0	0
Pitt	0-0-0	0.0	0.0	0	0	0	0
at Virginia	0-0-0	0.0	0.0	0	0	0	0
at Wake Forest	0-0-0	0.0	0.0	0	0	0	0
Georgia Tech							
NC State							
Totals	0-1-1	0.0	0.0	0	0	0	0

### **DONTAE BALFOUR**

#14

DEFENSIVE BACK • 6-1 • 180 • REDSHIRT FRESHMAN STARKE, FLA. • BRADFORD

#### 2022

Had a career-high six tackles against FAMU.

#### 202

Appeared in two games at defensive back and on special teams against Georgia State and Wofford.

#### **DONTAE BALFOUR - CAREER STATISTICS**

Year	U-A-Tackles	TFL	Sacks	QBH	PBU	FF	FR	
2021	0-0-0	0-0	0-0	0	0	0	0	
2022	5-1-6	0-0	0-0	0	0	0	0	
Totals	5-1-6	0-0	0-0	0	0	0	0	

Career Highs: 6 tackles vs. FAMU (2022)

#### **DONTAE BALFOUR - GAME-BY-GAME STATISTICS**

Opponent	Tackles	TFL	Sacks	QBH	PBU	FF	FR
FAMU	5-1-6	0.0	0.0	0	0	0	0
at App State			DNP				
at Ga State	0-0-0	0.0	0.0	0	0	0	0
Notre Dame			DNP				
Virginia Tech	0-0-0	0.0	0.0	0	0	0	0
at Miami	0-0-0	0.0	0.0	0	0	0	0
at Duke			DNP				
Pitt			DNP				
at Virginia			DNP				
at Wake Forest			DNP				
Georgia Tech							
NC State							
Totals	5-1-6	0.0	0.0	0	0	0	0

### **GIO BIGGERS**

#27

DEFENSIVE BACK • 6-1.5 • 200 • SENIOR WOODBRIDGE. VA. • BOYS' LATIN

#### 2022

Had three stops in the season opener against FAMU
• Registered a career-high 10 tackles at App State • Came up with three tackles at Georgia State • Had seven tackles against Notre Dame • Made four tackles against Virginia Tech • Had four stops and a fumble recovery at Miami • Came up with eight tackles, a breakup and a half TFL at Duke • Had three tackles and a breakup against Pitt • Recorded eight tackles at Virginia. • Recorded four tackles at Wake Forest.

#### 2021

Appeared in all 13 games and made three starts at defensive back • Finished the season with 48 tackles, 4.5 TFL, one sack, five breakups and one hurry • Tied for second among a group of 19 players in the country to block two kicks • Blocked a punt and had one tackle at Georgia Tech • Had an outstanding game against Miami with five tackles, blocked a punt, had a sack, a hurry and a breakup • Had five tackles and





had two tackles for loss at Notre Dame • Made first career start against Wofford and had six tackles and 1.5 tackles for loss.

#### 2020

Appeared in all 12 games at defensive back and on special teams • Had three tackles and his first career interception in the season-opening win over Syracuse.

#### **GIO BIGGERS - CAREER STATISTICS**

Year	U-A-TKIS	TFL	Sacks	QBH	PBU	INT	FF/FR
2019	1-3-4	0.0-0	0-0	0	0	0	0/0
2020	3-0-3	0.0-0	0-0	0	0	1	0/0
2021	29-19-48	4.5-17	1.0-11	1	5	0	0/0
2022	27-27-54	0.5-2	0-0	0	1	0	0/1
Totals	60-49-109	5.0-19	1.0-11	1	6	1	0/1

Career Highs: 10 tackles at App State (2022); 2.0 TFL at Notre Dame (2021); 1 INT vs. Syracuse (2020); 1 sack vs. Miami (2021), 1 punt block at Georgia Tech (2021) & vs. Miami (2021); 1 fumble recovery at Miami (2022)

#### **GIO BIGGERS - GAME-BY-GAME STATISTICS**

Opponent	Tackles	TFL	Sacks	QBH	PBU	FF	FR
FAMU	2-1-3	0.0	0.0	0	0	0	0
at App State	4-6-10	0.0	0.0	0	0	0	0
at Ga State	2-1-3	0.0	0.0	0	0	0	0
Notre Dame	3-4-7	0.0	0.0	0	0	0	0
Virginia Tech	4-0-4	0.0	0.0	0	0	0	0
at Miami	3-1-4	0.0	0.0	0	0	0	1
at Duke	3-5-8	0.5	0.0	0	1	0	0
Pitt	1-2-3	0.0	0.0	0	1	0	0
at Virginia	4-4-8	0.0	0.0	0	0	0	0
at Wake Forest	1-3-4	0.0	0.0	0	0	0	0
Georgia Tech							
NC State							
Totals	27-27-54	10.5	0.0	0	2	0	1

### **DEANDRE BOYKINS**

#16

DEFENSIVE BACK • 6-0.5 • 195 • SOPHOMORE CONCORD. N.C. • CENTRAL CABARRUS

#### 2022

Made first career start and came up with four tackles and a fumble recovery against FAMU • Had four tackles at App State, at Georgia State and against Notre Dame • Came up with a season-high five tackles and a break up against Virginia Tech • Named ACC Defensive Back of the Week after coming up with a sack, an interception and four tackles at Miami • Repeated as the league's DB of the Week against Duke when he had a season-high seven tackles, 1.5 TFL, one sack and a hurry • Had four solo tackles against Pitt • Recorded four tackles and a pair of breakups at Virginia • .Recorded four tackles at Wake Forest.

#### 2021

Appeared in 11 games on special teams and at defensive back • Made two tackles against Georgia State • Returned a kick for 12 yards against Duke.

#### **DEANDRE BOYKINS - CAREER STATISTICS**

Year	U-A-Tkls	TFL	Sacks	QBH	PBU	INT	FF/FR
2021	3-1-4	0-0	0-0	0	0	0	0/0
2022	32-12-44	3.5-27	2.0-21	0	5	1	0/1
Totals	36-13-48	3.5-27	2.0-21	0	5	1	0/1

Career Highs: 7 tackles at Duke (2022); 1.5 TFL at Duke (2022); 1 interception at Miami (2022); 1 sack at Miami (2022) & at Duke (2022); 2 PBU at Virginia (2022)

#### **DEANURE BOYKINS- GAME-RY-GAME STATISTICS**

Opponent	rackies	IFL	Sacks	ЦВП	PDU	FF	rĸ
FAMU	4-0-4	1.0	0.0	0	1	0	1
at App State	4-0-4	0.0	0.0	0	0	0	0
at Ga State	3-1-4	0.0	0.0	0	0	0	0
Notre Dame	1-3-4	0.0	0.0	0	1	0	0
Virginia Tech	4-1-5	0.0	0.0	0	1	0	0
at Miami	4-0-4	1.0	1.0	0	0	0	0
at Duke	5-2-7	1.5	1.0	1	0	0	0
Pitt	4-0-4	0.0	0.0	0	0	0	0
at Virginia	2-2-4	0.0	0.0	0	2	0	0
at Wake Forest	1-3-4	0.0	0.0	0	0	0	0
Georgia Tech							
NC State							
Totals	32-12-44	13.5	2.0	1	5	0	1

### **LEJOND CAVAZOS**

#6

DEFENSIVE BACK • 6-0.75 • 190 • SOPHOMORE SAN ANTONIO, TEXAS • IMG ACADEMY/OHIO ST.

#### 2022

Had a single tackle at App State • Came up with three stops against Notre Dame • Had a solo tackle and a breakup against Pitt.

#### at Ohio State

Spent the first two years of his collegiate career at Ohio State and has three years of eligibility remaining • Appeared in 11 games in 2021 and tallied eight tackles and two PBU as a redshirt freshman • Made collegiate debut in the 2020 Big Ten Championship game during his true freshman season.

#### **LEJOND CAVAZOS - CAREER STATISTICS**

Year	U-A-Tkls	TFL	Sacks	QBH	PBU	INT	FF/FR
2021	6-2-8	0-0	0-0	0	2	0	0/0
2022	2-5-7	0-0	0-0	0	1	0	0/0
Totals	8-7-15	0-0	0-0	n	3	n	0/0

Career Highs: 2 tackles vs. Oregon (2021) & vs. Akron (2021); 1 PBU vs. at Minnesota (2021) &. Michigan St. (2021)

#### **LEJOND CAVAZOS - GAME-BY-GAME STATISTICS**

Opponent	Tackles	TFL	Sacks	QBH	PBU	FF	FR
FAMU			DNP				
at App State	1-0-1	0.0	0.0	0	0	0	0
at Ga State			DNP				
Notre Dame	0-3-3	0.0	0.0	0	0	0	0
Virginia Tech	0-0-0	0.0	0.0	0	0	0	0
at Miami			DNP				
at Duke	0-0-0	0.0	0.0	0	0	0	0
Pitt	0-1-1	0.0	0.0	0	1	0	0
at Virginia	0-1-1	0.0	0.0	0	0	0	0
at Wake Forest	0-1-1	0.0	0.0	0	0	0	0
Georgia Tech							
NC State							
Totals	2-5-7	0.0	0.0	0	1	0	0

### DON CHAPMAN

#2

DEFENSIVE BACK • 6-1.25 • 195 • SENIOR SAN DIEGO, CALIF. • LINCOLN

#### 2022

Made three stops against FAMU • Had six tackles and a forced fumble against Notre Dame • Came up with a pair of tackles against Virginia Tech • Had one solo tackle and a breakup against Pitt • Recorded four tackles at Virginia.

#### 2021

Appeared in eight games and made four starts at defensive back • Recorded a team-high seven tackles and had a breakup against Virginia • Started at corner at Notre Dame and had three stops and a breakup • Missed the final five games after suffering a seasonending injury against the Fighting Irish.

#### 2020

Started all 11 games he appeared in 2020 • All-ACC Academic Team selection • Ranked fourth on the team with 48 tackles • Came up with third career interception and four tackles against NC State.

#### 2019

Appeared in all 13 games at safety and on special teams • Started four games at safety • Had a team-leading and season-high 10 tackles against Temple in the Military Bowl • Also registered first career sack and 1.5 tackles for loss against the Owls.

#### **DON CHAPMAN - CAREER STATISTICS**

Year	U-A-Tkls	TFL	Sacks	QBH	PBU	INT	FF/FR
2019	22-8-30	1.5-13	1.0-11	0	1	2	1/0
2020	40-8-48	4.0-16	2.0-9	0	2	1	0/0
2021	17-11-28	0.5-1	0.0-0	0	3	0	0/0
2022	10-8-18	0-0	0-0	0	1	0	1/0
Totals	89-35-124	1 6.0-30	3.0-20	0	7	3	2/0

Career Highs: 10 tackles vs. Temple (2019); 2 TFL vs. Temple (2019) & at Virginia (2020); 1 INT vs. Mercer (2019), vs. Temple (2019) & vs. NC State (2020)

#### **DON CHAPMAN - GAME-BY-GAME STATISTICS**

Opponent	Tackles	TFL	Sacks	QBH	PBU	FF	FR
FAMU	2-1-3	0.0	0.0	0	0	0	0
at App State	0-0-0	0.0	0.0	0	0	0	0
at Ga State			DNP				
Notre Dame	3-3-6	0.0	0.0	0	0	1	0
Virginia Tech	1-1-2	0.0	0.0	0	0	0	0
at Miami			DNP				
at Duke			DNP				
Pitt	1-0-1	0.0	0.0	0	1	0	0
at Virginia	2-2-4	0.0	0.0	0	0	0	0
at Wake Forest	0-1-1	0.0	0.0	0	0	0	0
Georgia Tech							
NC State							
Totals	10-8-18	0.0	0.0	0	1	1	0

#### STORM DUCK

#3

DEFENSIVE BACK • 6-0.75 • 200 • JUNIOR BOILING SPRINGS, S.C. • BOILING SPRINGS

#### 2022

Had four solo tackles, a PBU and an interception in season debut against FAMU • Registered four tackles and a breakup at App State • Had a season-high six stops at Georgia State • Made four stops and a break up against Notre Dame • Had three tackles at Miami • Had a single tackle and a breakup at Duke • Equaled his season high with six tackles and added a breakup and a TFL against Pitt • Had one tackle, two breakups and an interception at Virginia. Recored a career high 8 tackles at Wake Forest.

#### 2021

Appeared in six games and made four starts at defensive back • Had four tackles in his season debut against Virginia • Returned to action against Wake Forest and had five tackles • Had five tackles at Pittsburgh.

#### 2020

Started both games he appeared in at defensive back
• Missed the final 10 games of the season due to injury
• Broke up two passes in the season opener and had four tackles against Syracuse.

#### 2019

Appeared in all 13 games and made nine starts at defensive back • Finished second on the team with five PBU and two INTs • Enjoyed a strong performance in the Military Bowl against Temple with five tackles, two TFL, one QB hurry and an INT return for TD.





Year	U-A-Tkls	TFL	Sacks	QBH	PBU	INT	FF/FR
2019	28-9-37	2.0-5	0-0	1	5	2	0/0
2020	4-0-4	0-0	0-0	0	2	0	0/0
2021	14-2-16	0-0	0-0	0	1	0	0/0
2022	30-8-38	1.0-3	0-0	0	6	2	0/0
Totals	76-19-95	3.0-8	0-0	1	14	4	0/0

Career Highs: 7 tackles vs. Virginia (2019); 2 TFL vs. Temple (2019); 1 INT on three occasions; 2 PBU vs. Syracuse (2020)

#### **STORM DUCK - GAME-BY-GAME STATISTICS**

Opponent	rackies	IFL	Sacks	QBH	PBU	FF	FK
FAMU	4-0-4	0.0	0.0	0	1	0	0
at App State	3-1-4	0.0	0.0	0	0	0	0
at Ga State	6-0-6	0.0	0.0	0	0	0	0
Notre Dame	3-1-4	0.0	0.0	0	1	0	0
Virginia Tech	0-1-1	0.0	0.0	0	0	0	0
at Miami	3-0-3	0.0	0.0	0	0	0	0
at Duke	1-0-1	0.0	0.0	0	1	0	0
Pitt	5-1-6	1.0	0.0	0	1	0	0
at Virginia	0-1-1	0.0	0.0	0	2	0	0
at Wake Forest	5-3-8	0.0	0.0	0	0	0	0
Georgia Tech							
NC State							
Totals	30-8-38	1.0	0.0	0	6	0	0

### TONY GRIMES



DEFENSIVE BACK • 6-0.25 • 195 • JUNIOR VIRGINIA BEACH. VA. • PRINCESS ANNE

• 2021 All-ACC Honorable Mention

#### 2022

Made one tackle before suffering an upper-body injury in the first quarter against FAMU • Had five tackles and a breakup at App State • Came up with three tackles, forced a fumble and had two PBU at Georgia State • Had two tackles and a break up against Virginia Tech • Registered three tackles and a break up at Miami • Had four tackles and a breakup at Duke • Came up with three tackles against Pitt • Recorded three tackles at Virginia. Recorded seven tackles at Wake Forest.

#### 2021

Started all 13 games at defensive back • All-ACC Honorable Mention • Tied for fifth in the ACC with nine pass breakups • Finished the season with 47 tackles and two TFL • Made six tackles and a TFL against Duke • Came up with five tackles and a pair of breakups against Miami • Registered a career-high seven tackles and had two beakups at NC State • Had six stops against South Carolina at the Duke's Mayo Bowl.

#### 2020

Appeared in all 12 games and made four starts at defensive back and on special teams • Had 14 total tackles, four pass breakups, 1.5 tackles for loss, one sack and one interception • Registered a season-high three tackles, two PBU and a sack against No. 5 Texas A&M in the Orange Bowl • Picked off his first collegiate pass and had two tackles at No. 9 Miami.

#### **TONY GRIMES - CAREER STATISTICS**

Year	U-A-Tkls	TFL	Sacks	QBH	PBU	INT	FF/FR
2020	11-3-14	1.5-2	1.0-1	1	3	1	0/0
2021	35-12-47	2.0-3	0-0	0	9	0	0/0
2022	25-9-34	0-0	0-0	0	6	0	1/0
Totals	71-24-95	3 5-5	1 0-1	1	19	1	1/0

Career Highs: 7 tackles at NC State (2021 and Wake Forest 2022); 1 INT at Miami (2020); 2 PBU on four occasions; 1 sack vs. Texas A&M (2020); one forced fumble at Georgia State (2022)

#### **TONY GRIMES - GAME-BY-GAME STATISTICS**

Opponent	rackies	IFL	Sacks	QBH	PBU	FF	FK
FAMU	1-0-1	0.0	0.0	0	0	0	0
at App State	4-1-5	0.0	0.0	0	1	0	0
at Ga State	3-0-3	0.0	0.0	0	2	1	0
Notre Dame	2-1-3	0.0	0.0	0	0	0	0
Virginia Tech	1-1-2	0.0	0.0	0	1	0	0
at Miami	2-1-3	0.0	0.0	0	1	0	0
at Duke	2-2-4	0.0	0.0	0	1	0	0
Pitt	2-1-3	0.0	0.0	0	0	0	0
at Virginia	1-2-3	0.0	0.0	0	0	0	0
at Wake Forest	7-0-7	0.0	0.0	0	0	0	0
Georgia Tech							
NC State							
Totals	25-0-24	0.0	0.0	Λ	6	1	^

### **WILL HARDY**

#31

DEFENSIVE BACK • 6-2 • 200 • TRUE FRESHMAN Lawrenceville. Ga. • Greater Atlanta Christian

#### 2022

Had six tackles, forced a fumble and recovered a fumble against Notre Dame • Made five stops against Virginia Tech • Sealed the victory at Duke with an interception with six seconds remaining in the fourth quarter • Also had two tackles against the Blue Devils • Came up with one tackle at Virginia.

#### **Greater Atlanta Christian**

Three-star prospect listed as the nation's No. 37 athlete and the No. 5 player in Georgia in the 247Sports Composite • Posted 174 tackles, 14 TFL, 10 INTs, two forced fumbles, two fumble recoveries and three blocked kicks over his final two prep seasons • Also caught 77 passes for 1,095 yards and 15 TDs • A two-time all-state selection • Named Atlanta Touchdown Club, Atlanta Journal Constitution and Recruit Georgia All State at DB as a senior • Tabbed the Recruit Georgia AAA Player of the Year • Coached by his father Tim Hardy.

#### **WILL HARDY - CAREER STATISTICS**

Year	U-A-Tkls	TFL	Sacks	QBH	PBU	INT	FF/FR	
2022	8-7-15	0-0	0-0	0	0	1	1/1	
Totals	9-7-16	0-0	0-0	0	0	1	1/1	

Career Highs: 6 tackles vs. Notre Dame (2022); 1 forced fumble vs. Notre Dame (2022); 1 fumble recover vs. Notre Dame (2022): 1 interception at Duke (2022)

#### **WILL HARDY - GAME-BY-GAME STATISTICS**

Opponent	Tackles	TFL	Sacks	QBH	PBU	FF	FR
FAMU	0-0-0	0.0	0.0	0	0	0	0
at App State	0-0-0	0.0	0.0	0	0	0	0
at Ga State	0-0-0	0.0	0.0	0	0	0	0
Notre Dame	4-2-6	0.0	0.0	0	0	1	1
Virginia Tech	1-4-5	0.0	0.0	0	0	0	0
at Miami	1-0-1	0.0	0.0	0	0	0	0
at Duke	2-0-2	0.0	0.0	0	0	0	0
Pitt	0-0-0	0.0	0.0	0	0	0	0
at Virginia	0-1-1	0.0	0.0	0	0	0	0
at Wake Forest	1-0-1	0.0	0.0	0	0	0	0
Georgia Tech							
NC State							
Totals	9-7-16	0.0	0.0	0	0	1	1

### **CAM'RON KELLY**

#9

DEFENSIVE BACK • 6-1.5 • 210 • SENIOR CHESAPEAKE, VA. • OSCAR SMITH (AUBURN)

• 2021 All-ACC Third Team

#### 2022

Ranks third in the ACC in punt returns (10.7 yards per return) • Made five stops against FAMU • Recorded six tackles at App State • Had three tackles and returned three punts for 35 yards at Georgia State • Had six stops against Notre Dame • Had two stops, a half TFL and a break up against Virginia Tech • Recorded three tackles at Miami • Equaled his season high with six tackles at Duke • Had a solo tackle against Pitt • Registered six stops at Virginia. • Had four tackles and a foruth quarter interception at Wake Forest.

#### 2021

Appeared in all 13 games and made nine starts at defensive back • All-ACC Third Team • Ranked third on the team with 69 tackles • Tied for the ACC lead with four interceptions • Tied for the team lead with five stops and had a half TFL against Georgia State • Started against Duke and led the team with seven tackles and notched his first collegiate interception • Had nine tackles against Florida State • Had three stops, one interception and a breakup against Miami • Equaled a career high with 12 tackles at Notre Dame • Had two interceptions, a breakup and three tackles against Wake Forest • Had 12 stops against South Carolina at the Duke's Mayo Bowl.

#### 2020

Appeared in all 12 games and made four starts at defensive back • All-ACC Academic Team selection • Ranked third on the team with 55 tackles, and had three breakups, one tackle for loss and one forced fumble • Had nine tackles and a TFL against Virginia Tech • Had a career-high 12 tackles at Virginia • Came up with 11 tackles and a breakup at Duke.

#### **CAM'RON KELLY - CAREER STATISTICS**

Year	U-A-Tkls	TFL	Sacks	QBH	PBU	INT	FF/FR
2019	5-2-7	0-0	0-0	0	0	0	0/0
2020	32-23-55	1.0-1	0-0	0	3	0	1/0
2021	40-29-69	0.5-1	0-0	0	3	4	0/0
2022	23-19-42	0.5-1	0-0	0	1	1	0/0
Totals	100-72-17	72 2.0-3	0-0	0	7	5	0/0

Career Highs: 12 tackles on three occasions; 1.0 TFL vs. Virginia Tech (2020); one forced fumble vs. WCU (2020); 2 interceptions vs. Wake Forest (2021)

#### CAM'RON KELLY - GAME-BY-GAME STATISTICS

Opponent	Tackles	TFL	Sacks	QBH	PBU	FF	FR
FAMU	4-1-5	0.0	0.0	0	0	0	0
at App State	2-4-6	0.0	0.0	0	0	0	0
at Ga State	2-1-3	0.0	0.0	0	0	0	0
Notre Dame	2-4-6	0.0	0.0	0	0	0	0
Virginia Tech	0-2-2	0.5	0.0	0	1	0	0
at Miami	1-2-3	0.0	0.0	0	0	0	0
at Duke	3-3-6	0.0	0.0	0	0	0	0
Pitt	1-0-1	0.0	0.0	0	0	0	0
at Virginia	5-1-6	0.0	0.0	0	0	0	0
at Wake Forest	3-1-4	0.0	0.0	0	0	0	0
Georgia Tech							
NC State							
Totals	23-19-42	2 0.5	0.0	0	1	0	0





#### **BEN KIERNAN**

#91

PUNTER • 5-11.75 • 215 • JUNIOR DUBLIN. IRELAND • WAKEFIELD (N.C.)

• 2022 Ray Guy Award Watch List

#### 2022

Averaged 49.5 yards on two punts in season opener against FAMU • Punted twice at App State and averaged 46.0 yards • Named Ray Guy Award Punter of the Week after averaging a 54.2 yards on five punts against Georgia State • He notched the two longest punts of his career with boots of 64 and 70 yards against the Panthers • Averaged 48.4 yards on five punts against Notre Dame • Punted three times and averaged 40.3 yards against Virginia Tech • Had two punts against Miami average 40.5 yards • Punted twice and averaged 47.0 yards at Duke • Called upon to punt four times and averaged 46.0 yards per punt and placed three inside the 20 • Averaged a careerbest 55.0 yards on three punts with a long of 64 yards at Virginia • Punted three times for a 41.7 average at Wake Forest, landing one inside the 20.

#### 2021

Starting punter in all 13 games • Finished with a 43.7 average on 45 punts • Landed 12 punts inside the 20 and seven punts were 50+ yards • Punted five times for a 48.0 yard average that included a season-long 56 yarder against Miami • Had two punts blocked at NC State and averaged 36.0 yards on four punts • Punted five times and averaged 46.6 yards against South Carolina at the Duke's Mayo Bowl • Equaled his season-long punt with a 56-yard effort against the Gamecocks.

#### 2020

Starting punter for all 12 games, playing in 10 • His services were not needed at Virginia and at No. 9 Miami • All-ACC Academic Team selection • Named a Ray Guy Award Top 4 Player after his best game at Carolina came against No. 2 Notre Dame by averaging 50.6 yards on seven punts with five landing inside the 20 and three punts of 50+ yards.

#### 2019

Starting punter for all 13 games • Punted 10 times for an average of 46.0 yards with two inside the 20 at Wake Forest • Hit a 57-yarder and had two others of 56 yards against the Demon Deacons • Hit a season-long 63 yard punt as part of a 45.0 average over seven punts against Clemson.

#### **BEN KIERNAN - CAREER STATISTICS**

Year	ATT	YDS	Long	AVG	TB	FC	120	50+	BLK
2019	60	2479	63	41.3	4	23	13	8	0
2020	34	1485	62	43.7	0	10	16	8	0
2021	45	1966	56	43.7	2	17	12	7	0
2022	31	1474	70	47.5	2	7	11	10	0
Totals	167	7404	63	43.6	8	57	52	33	0

Career Highs: 10 punts at Wake Forest (2019); 55.0 yards per punt average at Virginia (2022); Long punt of 70 yards at Georgia State (2022)

#### BEN KIERNAN - GAME-BY-GAME STATISTICS

Орр	ATT	YDS	Long	AVG	ТВ	FC	120	50+	BLK
FAMU	2	99	50	49.5	0	1	1	1	0
at App St	2	92	50	46.0	0	0	0	1	0
at Ga. State	5	271	70	54.2	0	1	2	2	0
ND	5	242	54	48.4	0	1	1	2	0
Va. Tech	3	121	47	40.3	0	2	0	0	0
at Miami	2	81	47	40.5	0	1	1	0	0
at Duke	2	94	58	47.0	0	0	1	0	0
Pitt	4	184	52	46.0	0	0	3	2	0
at UVA	3	165	64	55.0	2	0	1	2	0
at Wake	3	125	45	41.7	0	0	1	0	0
Ga Tech									
NCST									
Totals	31	1474	70	47.5	2	7	11	10	0

### **NOAH BURNETTE**

#98

KICKER • 5-10.75 • 175 • SOPHOMORE RALEIGH. N.C. • LEESVILLE ROAD

#### 2022

Made all eight PAT attempts as the starting kicker in the season-opening win over FAMU • Converted two field goals and seven PATs at App State • Made all five PAT attempts at Georgia State • Was 2 for 2 on PAT attempts against Notre Dame • Made two of three FGs and all five PAT attempts against Virginia Tech • Converted two FGs and three PAT attempts at Miami • Made all five PAT attempts and a 45-yard FG at Duke • Converted all four PAT attempts and a 35-yard FG at Virginia. •Made a 33-yard FG that delivered Carolina the win at Wake Forest.

#### **NOAH BURNETTE - CAREER STATISTICS**


	Field	d Goals	PATs				
Year	Att.	Made	Pct.	Blk	Long	No.	Made
2022	9	11	81.8	0	47	49	48
Totals	9	11	81.8	0	47	49	48

#### **NOAH BURNETTE - GAME-BY-GAME STATISTICS**

				danie Di danie Grafferio						
Field	Goals			PATs						
M-A	Pct.	Blk	Long	No.	Made					
0-0	0.0	0	0	8	8					
2-2	100.0	0	47	7	7					
0-0	0.0	0	0	5	5					
0-0	0.0	0	0	2	2					
2-3	66.7	0	44	5	5					
2-2	100.0	0	38	3	3					
1-2	50.0	0	45	5	5					
0-0	0.0	0	0	6	6					
1-1	100.0	0	35	4	4					
1-1	100.0	0	33	3	4					
9-11	81.8	0	47	48	49					
	M-A 0-0 2-2 0-0 0-0 2-3 2-2 1-2 0-0 1-1 1-1	0-0 0.0 2-2 100.0 0-0 0.0 0-0 0.0 2-3 66.7 2-2 100.0 0-0 0.0 1-2 50.0 0-0 0.0 1-1 100.0	M-A Pct. Blk 0-0 0.0 0 2-2 100.0 0 0-0 0.0 0 0-0 0.0 0 2-3 66.7 0 2-2 100.0 0 1-2 50.0 0 0-0 0.0 0 1-1 100.0 0	M-A Pct. Blk Long 0-0 0.0 0 0 2-2 100.0 0 47 0-0 0.0 0 0 0-0 0.0 0 0-2-3 66.7 0 44 2-2 100.0 0 38 1-2 50.0 0 45 0-0 0.0 0 0 1-1 100.0 0 35 1-1 100.0 0 33	M-A         Pct.         Blk         Long         No.           0-0         0.0         0         8           2-2         100.0         0         47         7           0-0         0.0         0         0         2           0-0         0.0         0         2         2           2-3         66.7         0         44         5           2-2         100.0         0         38         3           1-2         50.0         0         45         5           0-0         0.0         0         6         6           1-1         100.0         0         35         4           1-1         100.0         0         33         3					



### **HEAD COACH MACK BROWN**



Mack Brown, whose charismatic style and disciplined approach propelled the University of North Carolina to the top five and the University of Texas to the 2005 BCS National Championship, began his second stint as head coach in Chapel Hill on Nov. 27, 2018 with the goal of leading another Carolina resurgence.

A 43-year veteran of collegiate coaching, Brown has served as a head coach for 32 seasons with stops at Texas (1998-2013), North Carolina (1988-97, 2019-20), Tulane (1985-87), and Appalachian State (1983). Over his 32 seasons, Brown has posted a record of 259-132-1 (.662). Those 259 career victories rank seventh on the FBS all-time list and are the most among active coaches. The 2005 Paul W. "Bear" Bryant National Coach of the Year and the 2008 Bobby Dodd National Coach of the Year, Brown is one of a handful of coaches in college football history to lead two separate programs to top-five national finishes.

Brown continued a remarkable turnaround in year two of his return to Carolina, leading the Tar Heels from two wins in 2018 to the Orange Bowl in 2020. Carolina, which went 8-4, spent much of the season ranked in the Top 25, finishing the regular season at No. 13 in the College Football Playoff rankings and ending the year ranked 18th in the AP Poll and 17th in the Coaches Poll. This marked just the second time since Brown's departure in 1997 that Carolina finished a season in the Top 25. Under his guidance, Carolina produced four All-Americans, 13 All-ACC selections, a Top-15 recruiting class and averaged a 3.0 GPA over the spring and fall semesters.

In his first season back at the helm at North Carolina in 2019, Brown led the Tar Heels to a winning season and a resounding victory in the Military Bowl. The seven wins were two more than UNC had won in its previous two seasons combined (5) and the Heels won a bowl game for the first time since 2013. Carolina played close games seemingly all season. Its nine games decided by seven points or less were the most since 1936 and the Tar Heels' six losses came by a total of just 26 points. Brown's '19 UNC squad produced two NFL Draft picks, five NFL free-agent signees, 11 All-ACC honors and freshman QB Sam Howell was named ACC Offensive Rookie and Rookie of the Year before earning Freshman All-America honors.

#### MACK BROWN AND THE NFL DRAFT

- Dating back to 1986 when he was the head coach at Tulane, Mack Brown had a player selected in 28 straight NFL Drafts prior to 2014. In fact, Brown has had a player selected in the NFL Draft in 30 of his 32 drafts as a head coach.
- Mack Brown has coached 20 players (16 Texas/four UNC) who have been drafted in the first round in his past 19 NFL Drafts.
- Mack Brown has coached a first-round selection in 12 of his last 20 NFL Drafts.
- Mack Brown has coached 78 NFL Draft picks over his last 19 years.
- Of those 78 NFL Draft picks, 60 picks were chosen in the first four rounds.
- In 32 drafts as a head coach at North Carolina (1988-97, 2019-20), Texas (1998-2013), Tulane (1985-87) and Appalachian State (1983), Mack Brown has seen 115 of his former players selected in the NFL Draft.

5.85	BROWN'S I	FIRST AND SECOND R	OUND NFL DRAFT PICKS
2021	2nd	Javonte Williams, RB	Denver Broncos
2013	1st	Kenny Vaccaro, S	New Orleans Saints
2011	2nd	Aaron Williams, CB	Buffalo Bills
2010	1st	Earl Thomas, S	Seattle Seahawks
	2nd	Sergio Kindle, LB	Baltimore Ravens
	2nd	Lamarr Houston, DT	Oakland Raiders
2009	1st	Brian Orakpo, DE	Washington Redskins
2008	2nd	Limas Sweed, WR	Pittsburgh Steelers
2007	1st	Michael Griffin, S	Tennessee Titans
	1st	Aaron Ross, CB	New York Giants
	2nd	Justin Blalock, OL	Atlanta Falcons
	2nd	Tim Crowder, DE	Denver Broncos
2006	1st	Vince Young, QB	Tennessee Titans
	1st	Michael Huff, S	Oakland Raiders
	2nd	Cedric Griffin, CB	Minnesota Vikings
2005	1st	Cedric Benson, RB	Chicago Bears
	1st	Derrick Johnson, LB	Kansas City Chiefs
2004	1st	Roy Williams, WR	Detroit Lions
	1st	Marcus Tubbs, DT	Seattle Seahawks
2002	1st	Mike Williams, OT	Buffalo Bills
	1st	Quentin Jammer, CB	San Diego Chargers
2001	1st	Leonard Davis, OT	Arizona Cardinals
	1st	Casey Hampton, DT	Pittsburgh Steelers
	2nd	Shaun Rogers, DT	Detroit Lions
1999	1st	Ricky Williams, RB	New Orleans Saints
	1st	Ebenezer Ekuban, DE	Dallas Cowboys
	2nd	Dré Bly, CB	St. Louis Rams
	2nd	Russell Davis, DT	Chicago Bears
1998	1st	Greg Ellis, DE	Dallas Cowboys
	1st	Vonnie Holliday, DT	Green Bay Packers
	1st	Brian Simmons, LB	Cincinnati Bengals
1997	2nd	Rick Terry, DT	New York Jets
	2nd	Freddie Jones, TE	San Diego Chargers
1996	1st	Marcus Jones, DT	Tampa Bay Buccaneers
1994	2nd	Bucky Brooks, WR	Buffalo Bills
1993	1st	Thomas Smith, DB	Buffalo Bills
	2nd	Natrone Means, RB	San Diego Chargers
1987	2nd	Eric Thomas, DB	Cincinnati Bengals
Ь			

Prior to returning to Carolina, Brown served as both a college football studio analyst and color analyst for ESPN.

At the completion of his Texas tenure in 2013, Brown was one of just four active coaches to reach the 200-victory plateau. He was also one of only two coaches nationally to lead his teams to 21 bowls in 22 seasons, and the only one to have 23 winning seasons in the previous 24 years. His 225 wins from 1990 to 2013, which combined the last eight years of his first stint at UNC and his entire Texas tenure, were the most of any coach in the country.

As a result, Brown was inducted into the National Football Foundation College Football Hall of Fame in December of 2018. He is the sixth Tar Heel to be inducted into the College Football Hall of Fame and the second coach, joining innovator Carl Grey Snavely, who was inducted in 1965. In addition to the College Football Hall of Fame, Brown is also a member of the Texas Sports Hall of Fame, the Longhorn Hall of Honor, the Tennessee Sports Hall of Fame, the Rose Bowl Hall of Fame and the Holiday Bowl Hall of Fame.

Brown has also succeeded in preparing his student-athletes for the next level. In the 31 NFL Drafts during Brown's time as a head coach, the NFL has picked 110 of his student-athletes, and at least one was selected in 28 straight drafts. He had 20 players selected in the first round of the draft from 1998 to 2013, and three members of his 1997 Carolina squad were picked in the first round of the 1998 NFL Draft, which tied for the most of any collegiate program.

With all of the success on the field, the primary emphasis has remained the same with Brown's squads -- maintaining a high level of achievement in the classroom and in the community. Eighty percent of his players at North Carolina received their degrees and he increased the pace at Texas, while more than a third of his players at UT regularly





# **HEAD COACH MACK BROWN**

#### THE BROWN FILE

Born: August 27, 1951 Hometown: Cookeville, Tenn.

Wife: Sally

Children: sons, Matt and Chris, and daughters, Katherine and Barbara

Grandchildren: Tyler, Mack, Bailey, Caroline, Janie and Truett

Education: Florida State, '1974/Southern Miss, '76

earned 3.0 grade point averages and achieved spots on the Big 12 Commissioner's and Athletics Director's Honor Rolls.

Brown's first stint as head coach of the Tar Heels came from 1988-97. He led Carolina to a record of 69-46-1 (.599), which included three 10-win seasons, six consecutive bowl games, a Top-Five finish, a Top-10 finish and two Top-20 finishes.

At UNC, Brown recruited and coached several of the finest players in school history. From his 1997 squad alone, DE Greg Ellis (No. 8, Dallas Cowboys), LB Brian Simmons (No. 17, Cincinnati Bengals) and DT Vonnie Holliday (No. 19, Green Bay Packers) were selected among the first 19 picks in the 1998 NFL Draft.

Along with that trio of first-rounders, Brown also helped develop several other Tar Heel standouts. CB Dré Bly, who is currently Carolina's DBs coach, was a three-time All-American who recorded an ACC-record 20 interceptions during his career and played 11 seasons in the NFL. Corey Holliday, who currently serves as UNC's Associate A.D. for Football Administration, finished his career as the leading receiver in Carolina history, was a CFA/Hitachi Scholar-Athlete, and is a former member of the Pittsburgh Steelers. Dwight Hollier, who currently serves as UNC's Senior Associate A.D. for Student-Athlete Health, Well-Being & Program Outreach, made more than 500 tackles during his Carolina career and also

played in the NFL. RB Natrone Means, who rushed for more than 1,000 yards in his final two seasons at UNC, went on to lead the San Diego Chargers to Super Bowl XXIX and the Jacksonville Jaguars to the 1996 AFC title game.

QBs Jason Stanicek and Mike Thomas combined to rewrite Carolina's passing and total offense records. DT Marcus Jones, a consensus first-team All-American, earned ACC Defensive Player of the Year honors in 1995. CB Thomas Smith came to UNC in 1989 as a walk-on from a small high school in North Carolina and departed as a first-round pick of the AFC Champion Buffalo Bills. RB Leon Johnson, one of the premier all-purpose offensive threats in ACC history, played eight seasons in the NFL. TE Freddie Jones, a second-round draft choice of the San Diego Chargers in 1997, was one of the NFL's top pass-catching tight ends and played eight seasons in the NFL.

During his first 10 seasons at Carolina, the Tar Heels featured a Lombardi Award finalist, a two-time Thorpe Award finalist, a Butkus Award finalist and semifinalist, 16 All-Americans, 34 first-team All-ACC selections, an ACC Defensive Player of the Year and an ACC Rookie of the Year. Brown also helped his players with professional aspirations as 38 of his Tar Heels heard their names called in the NFL Draft, including 16 in the first three rounds. In addition to the three first-rounders in 1998, Marcus Jones (Tampa Bay Buccaneers '96) and Thomas Smith (Buffalo Bills '93) were first-round selections; Freddie Jones (San Diego Chargers '97), Rick Terry (New York Jets '97, Bucky Brooks (Buffalo Bills '94) and Natrone Means (San Diego Chargers '93) were second-round picks; and James Hamilton (Jacksonville Jaguars '97), William Henderson (Green Bay Packers '95), Jimmy Hitchcock (New England Patriots '95), Rondell Jones (Denver Broncos '93), Brian Bollinger (San Francisco 49ers '92), Kevin Donnalley (Houston Texans '91) and Darrell Hamilton (Denver Broncos '89) were chosen in the third round.

Year	School	Record	Postseason
2022	North Carolina	9-1	
2021	North Carolina	6-7	Duke's Mayo Bowl
2020	North Carolina	8-4	Orange Bowl
2019	North Carolina	7-6	Military Bowl
2013	Texas	8-5	Valero Alamo Bowl
2012	Texas	9-4	Valero Alamo Bowl
2011	Texas	8-5	Holiday Bowl
2010	Texas	5-7	<del></del>
2009	Texas (AP: 2, USA Today: 2)	13-1	BCS National Championship
2008	Texas (AP: 4, USA Today: 3)	12-1	Fiesta Bowl
2007	Texas (AP: 10, USA Today: 10)	10-3	Holiday Bowl
2006	Texas (AP: 13, USA Today: 13)	10-3	Alamo Bowl
2005	Texas (AP: 1, USA Today/ESPN: 1)	13-0	Rose Bowl (BCS National Champions)
2004	Texas (AP: 5, USA Today/ESPN: 6)	11-1	Rose Bowl
2003	Texas (AP: 12, USA Today/ESPN: 11)	10-3	Holiday Bowl
2002	Texas (AP: 6, USA Today/ESPN: 7)	11-2	Cotton Bowl
2001	Texas (AP: 5, USA Today/ESPN: 5)	11-2	Holiday Bowl
2000	Texas (AP: 12, USA Today/ESPN: 12)	9-3	Holiday Bowl
1999	Texas (AP: 21, USA Today/ESPN: 23)	9-5	Cotton Bowl
1998	Texas (AP: 15, USA Today/ESPN: 16)	9-3	Cotton Bowl
1997	North Carolina (AP: 6, USA Today/ESPN 4)	10-1	Gator Bowl
1996	North Carolina (AP: 10, USA Today/CNN 10)	10-2	Gator Bowl
1995	North Carolina	7-5	Carquest Bowl
1994	North Carolina	8-4	Sun Bowl
1993	North Carolina (AP: 19, USA Today/CNN 21)	10-3	Gator Bowl
1992	North Carolina (AP: 19, USA Today/CNN 18)	9-3	Peach Bowl
1991	North Carolina	7-4	
1990	North Carolina	6-4-1	
1989	North Carolina	1-10	
1988	North Carolina	1-10	
1987	Tulane	6-6	Independence Bowl
1986	Tulane	4-7	'
1985	Tulane	1-10	
1983	Appalachian St.	6-5	
Total:	31 seasons	274-140-1	25 Bowl Games (15-10)



# **2022 NUMERICAL ROSTER**

	LULL NOMILITUAL 1103 I LII										
No.	Name	Pos.	Ht.	Wt.	Yr.	Hometown	High School/Previous School				
0	Tychaun 'Doc' Chapman	WR	5-10	170	Fr.	Virginia Beach, Va.	Princess Anne				
0	Ja'Qurious Conley	DB	6-1	215	Jr.	Jacksonville, N.C.	Northside				
1	Andre Greene Jr.	WR	6-2.5	190	Fr.	Richmond, Va.	St. Christopher's School				
1	Tony Grimes	DB	6-0.25	195	Jr.	Virginia Beach, Va.	Princess Anne				
2	Gavin Blackwell	WR	5-11.5	180	Fr.*	Indian Trail, N.C.	Sun Valley				
2	Don Chapman	DB	6-1.25	195	Sr.	San Diego, Calif.	Lincoln				
3	Storm Duck	DB	6-0.75	200	Jr.	Boiling Springs, S.C.	Boiling Springs				
3	Antoine Green	WR	6-2.5	200	Sr.	Rockledge, Fla.	Rockledge				
4	Caleb Hood	RB	5-11.75	225	So.	Rockingham, N.C.	Richmond Senior				
4	Travis Shaw	DL	6-5.5	355	Fr.	Greensboro, N.C.	Grimsley				
5	J.J. Jones	WR	6-2	210	So.	Myrtle Beach, S.C.	Myrtle Beach				
5	Jahvaree Ritzie	DL	6-4.5	290	So.	Kernersville, N.C.	Glenn				
6	Lejond Cavazos	DB	6-0.75	190	So.	Dallas, Texas	IMG Academy/Ohio St.				
6	Jacolby Criswell	QB	6-1	225	So.	Morrilton, Ark.	Morrilton				
7	Noah Taylor	JACK	6-5	240	Gr.	Silver Spring, Md.	Avalon School/Virginia				
8	Myles Murphy	DL	6-4	305	Jr.	Greensboro, N.C.	Dudley				
3	Kobe Paysour	WR	6-1.25	185	Fr.*	Kings Mountain, N.C.	Kings Mountain				
9	Cam'Ron Kelly	DB	6-1.5	210	Sr.	Chesapeake, Va.	Oscar Smith/Auburn				
.0	Desmond Evans	DL	6-6.25	265	Jr.	Sanford, N.C.	Lee County				
LO	Drake Maye	QB	6-4.5	220	Fr.*	Huntersville, N.C.	Myers Park				
.1	Ranieria 'RaRa' Dillworth	LB	6-1.25	200	So.	Winston-Salem, N.C.	Glenn				
1	Josh Downs	WR	5-10.25	175	Jr.	Suwanee, Ga.	North Gwinnett				
.2	Beau Atkinson	DL	6-6	260	Fr.	Raleigh, N.C.	Leesville Road				
13	Tylee Craft	WR	6-5	200	Jr.	Sumter, S.C.	Sumter				
.3	Obi Egbuna	DB	5-10.5	190	Sr.	Charlotte, N.C.	Charlotte Christian				
4	Dontae Balfour	DB	6-1	180	Fr.*	Starke, Fla.	Bradford				
4	Jefferson Boaz	QB	6-7	245	So.	Pilot Mountain, N.C.	East Surry				
.5	Conner Harrell	QB	6-0.75	200	Fr.	Alabaster, Ala.	Thompson				
.5	Ladaeson DeAndre 'Dae Dae' Hollins	DB	6-1.25	200	Sr.	Tampa, Fla.	Thomas Jefferson				
.6	DeAndre Boykins	DB	6-0.5	195	So.	Concord, N.C.	Central Cabarrus				
16	Russell Tabor	QB	6-3	200	Fr.*	Charlotte, N.C.	Charlotte Country Day				
7	Chris Collins	JACK	6-4.25	245	Gr.	Richmond, Va.	Benedictine College Prep				
.8	Christopher Holliday	DB	6-2	220	So.	Chapel Hill, N.C.	Jordan				
L8	Bryson Nesbit	TE	6-5	230	So.	Charlotte, N.C.	South Mecklenburg				
L9	Bryson Jennings	DL	6-4.5	230	Fr.	Richmond, Va.	Clover Hill				
9	Grady Sherrill	WR	5-8.5	160	Fr.	Greensboro, N.C.	Page				
20	Tayon Holloway	DB	6-1	160	Fr.	Virginia Beach, Va.	Green Run				
0.	Brooks Miller	WR	5-10.75	175	Fr.*	Duluth, Ga.	Greater Atlanta Christian				
21	Elijah Green	RB	6-0.25	205	So.	Roswell, Ga.	Blessed Trinity				
21	Dontavius Nash	DB	6-2.5	180	Fr.*	Gastonia, N.C.	Hunter Huss				
23	Power Echols	LB	6-0.25	225	So.	Charlotte, N.C.	Chambers				
23	George Pettaway	RB	5-10.75	195	Fr.	Suffolk, Va.	Nansemond-Suffolk Academy				
4	British Brooks	RB	5-11.25	225	Gr.	Gastonia, N.C.	Ashbrook				
24	Malaki Hamrick	JACK	6-2.25	215	Fr.	Shelby, N.C.	Shelby				
25	Kellan Hood	WR	5-10.75	185	Fr.	Rockingham, N.C.	Richmond Senior				
25	Kaimon Rucker	DL	6-2.25	265	Jr.	Hartwell, Ga.	Hart County				
16	D.J. Jones	RB	5-10.75	205	Jr.	Fayetteville, N.C.	Pine Forest				
6	Naari Short	DB	5-9	175	So.	Durham, N.C.	Hillside				
7	Giovanni Biggers	DB	6-1.5	200	Sr.	Woodbridge, Va.	Boys' Latin				
27	Michael Hall	WR	6-1	180	Fr.	Eden, N.C.	Morehead				
8	Tymir Brown	DB	6-0	180	Fr.*	Jacksonville, N.C.	Jacksonville				
8	Omarion Hampton	RB	6-0	220	Fr.	Clayton, N.C.	Cleveland				
29	Marcus Allen	DB	6-1.5	175	Fr.	Marietta, Ga.	Walton				
29	Jeffrey Saturday	WR	5-10.5	185	Jr.	Dacula, Ga.	Hebron Christian Academy				
30	Phillips Alvarez	DB	5-10.5	170	Fr.	Charlotte, N.C.	Myers Park				
31	Will Hardy	DB	6-2	200	Fr.	Lawrenceville, Ga.	Greater Atlanta Christian				
32	Sebastian Cheeks	LB	6-3.25	220	Fr.	Skokie, III.	Evanston Township				
J_											





# **2022 NUMERICAL ROSTER**

LULL HUMILIUAL HUSTLII											
No. Name	Pos.	Ht.	Wt.	Yr.	Hometown	High School/Previous School					
34 Gabe Stephens	JACK	6-3.25	225	Fr.*	Mount Holly, N.C.	Mountain Island Charter					
35 Jaden Selby	DB	6-0	175	Fr.	Potomac, Md.	Winston Churchill					
36 Jalen Brooks	LB	5-10.5	235	So.	Knightdale, N.C.	Cardinal Gibbons					
38 Aiden Cloninger	WR	5-11.5	180	Fr.	Gastonia, N.C.	East Gaston					
38 Val Edwards	DB	6-1.5	200	Jr.	Raleigh, N.C.	Ravenscroft					
40 Major Byrd	DB	5-9.75	190	Fr.	Chicago, III.	Myers Park					
41 Kedrick Bingley-Jones	DL	6-4	315	So.	Concord, N.C.	Providence Day					
43 Garrett Jordan	DS	6-1	225	So.	Waxhawn, N.C.	Marvin Ridge					
44 Randy 'Deuce' Caldwell	LB	5-11.75	225	Fr.	Mauldin, S.C.	Mauldin (Legacy Early College)					
45 Jake Harkleroad	LB	5-10.5	215	Jr.	Charlotte, N.C.	Myers Park					
47 CJ Murphy	LB	6-1.5	225	Fr.	Bryn Mawr, Pa.	Radnor					
48 Milad Aghaiepour	LB	5-10.5	215	So.	Chapel Hill, N.C.	Chapel Hill/Guilford College					
51 Ray Vohasek	DL	6-2.75	310	Gr.	McHenry, Ill.	McHenry/College of Dupage					
52 Jonathan Adorno	OL	6-4.25	305	Jr.	Raleigh, N.C.	Rolesville					
52 Jahlil Taylor	DL	5-11.75	295	Sr.	Vienna, Ga.	Crisp County					
53 Gibson Macrae	LB	5-11	215	Fr.*	Pinehurst, N.C.	Pinecrest					
54 Chance Carroll	OL	6-2.25	295	So.	Mooresville, N.C.	Hough					
55 Zach Rice	OL	6-5	320	Fr.	Lynchburg, Va.	Liberty Christian Academy					
55 Keeshawn Silver	DL	6-4.75	315	Fr.*	Rocky Mount, N.C.	Rocky Mount					
56 Tomari Fox	DL	6-2.25	290	Sr.	Lawrenceville, Ga.	Collins Hill					
57 Cayden Baker	OL	6-6	315	So.	Fort Myers, Fla.	Fort Myers					
60 Carter Kulka	OL	6-2.75	260	Fr.*	Atlanta, Ga.	Woodward Academy					
51 Drew Little	DS	5-11.5	230	Sr.	Richfield, N.C.	North Stanly					
51 Diego Pounds	OL	6-6.5	330	Fr.*	Raleigh, N.C.	Millbrook					
52 Spencer Triplett	DS	6-3.25	235	So.	Shelby, N.C.	Shelby					
53 Ed Montilus	OL	6-3.25	315	Gr.	Apopka, Fla.	Apopka					
64 Malik McGowan	OL	6-3.25	325	So.	Charlotte, N.C.	Charlotte Catholic					
55 Corey Gaynor	OL	6-3	305	Gr.	Parkland, Fla.	Stoneman Douglas/Miami					
68 Brian Anderson	OL	6-2.5	300	Gr.	Montgomery, Ala.	Montgomery Catholic					
69 Jarvis Hicks	OL	6-6.5	300	Fr.	Cartersville, Ga.	Woodland					
70 Noland Brown	OL	5-11.25	295	Jr.	Bryson City, N.C.	Swain County					
72 Asim Richards	OL	6-4.5	315	Sr.	Philadelphia, Pa.	Haverford School					
73 Eli Sutton	OL	6-6.75	310	Fr.*	Murfreesboro, Tenn.	Brentwood Academy					
74 Justin Kanyuk	OL	6-6	325	Fr.	Bath, Pa.	Bethlehem Catholic					
75 Spencer Rolland	OL	6-6.25	310	Gr.	Burnsville, Minn.	Apple Valley/Harvard					
76 William Barnes	OL	6-4	320	Sr.	Apopka, Fla.	Apopka					
78 Trevyon Green	OL	6-7.75	345	Fr.	Prince George, Va.	Life Christian Academy					
79 Bo Burkes	OL	6-1.75	285	Fr.	Centreville, Ala.	Bibb County					
80 Will Crowley	TE	6-0.25	240	Jr.	Winston-Salem, N.C.	R.J. Reynolds					
81 John Copenhaver	TE	6-3	240	So.	Roswell, Ga.	Roswell					
82 Kendall Karr	TE	6-3.25	250	So.	Belmont, N.C.	Stuart W. Cramer					
33 Justin Olson	WR	6-2	200	Jr.	Huntersville, N.C.	North Mecklenburg					
34 Cyrus Rogers	WR	6-0	180	Fr.*	Raleigh, N.C.	Rolesville					
34 Cyrus Rogers 35 Landon Stevens	WR	6-2.5	200	So.	Danbury, N.C.	East Surry					
86 Thomas Flynn	WR	6-3.5	205	50. Fr.*	Charlotte, N.C.	Providence Day					
87 Colby Doreen	JACK	6-3.5	235	So.	Middletown, Md.	Middletown					
38 Deems May	DL	6-2	195	Fr.	Charlotte, N.C.	Myers Park					
38 Kamari Morales	TE	6-2.75	245	Gr.	Buck Lake, Fla.	Lincoln					
39 Jake Young	TE	6-3	225	Fr.	Waxhaw, N.C.	Marvin Ridge					
90 Todd Pledger	K	6-3 6-8.75	205	Fr.*	Charlotte, N.C.	Mountain Island Charter					
	P	6-2	215	Sr.	Dublin, Ireland	Wakefield					
,	DL	6-3 6-1-25	240 175	Fr. Fr.*	Wilmington, N.C.	Ashley					
92 Cole Maynard	Р	6-1.25	175		Mooresville, N.C.	Hough					
93 Jacolbe Cowan	DL	6-4.5	275	So.	Charlotte, N.C.	Providence Day/Ohio St.					
96 Nic Harvey	DL	6-1.5	340 175	Fr.	Kinston, N.C.	Kinston					
98 Noah Burnette	PK	5-10.75	175	So.	Raleigh, N.C.	Leesville Road					
98 Kevin Hester Jr.	DL	6-4.75	305	Jr.	Kennesaw, Ga.	North Cobb					





# **2022 ALPHABETICAL ROSTER**

	ZUZZ ALPHADE I IGAL NUO I EN											
No.	Name	Pos.	Ht.	Wt.	Yr.	Hometown	High School/Previous School					
52	Jonathan Adorno	OL	6-4.25	305	Jr.	Raleigh, N.C.	Rolesville					
48	Milad Aghaiepour	LB	5-10.5	215	So.	Chapel Hill, N.C.	Chapel Hill/Guilford College					
29	Marcus Allen	DB	6-1.5	175	Fr.	Marietta, Ga.	Walton					
30	Phillips Alvarez	DB	5-10.5	170	Fr.	Charlotte, N.C.	Myers Park					
68	Brian Anderson	OL	6-2.5	300	Gr.	Montgomery, Ala.	Montgomery Catholic					
12	Beau Atkinson	DL	6-6	260	Fr.	Raleigh, N.C.	Leesville Road					
57	Cayden Baker	OL	6-6	315	So.	Fort Myers, Fla.	Fort Myers					
14	Dontae Balfour	DB	6-1	180	Fr.*	Starke, Fla.	Bradford					
76	William Barnes	OL	6-4	320	Sr.	Apopka, Fla.	Apopka					
27	Giovanni Biggers	DB	6-1.5	200	Sr.	Woodbridge, Va.	Boys' Latin					
41	Kedrick Bingley-Jones	DL	6-4	315	So.	Concord, N.C.	Providence Day					
2	Gavin Blackwell	WR	5-11.5	180	Fr.*	Indian Trail, N.C.	Sun Valley					
- 14	Jefferson Boaz	QB	6-7	245	So.	Pilot Mountain, N.C.	East Surry					
16	DeAndre Boykins	DB	6-0.5	195	So.	Concord, N.C.	Central Cabarrus					
24	British Brooks	RB	5-11.25	225	Gr.	Gastonia, N.C.	Ashbrook					
	Jalen Brooks	LB	5-10.5	235	So.	Knightdale, N.C.	Cardinal Gibbons					
70	Noland Brown	OL C	5-10.5 5-11.25	235 295	Jr.	Bryson City, N.C.						
	Tymir Brown	DB	6-0		Fr.*	• •	Swain County					
	,			180		Jacksonville, N.C.	Jacksonville					
79	Bo Burkes	OL	6-1.75	285	Fr.	Centreville, Ala.	Bibb County					
98	Noah Burnette	PK	5-10.75	175	So.	Raleigh, N.C.	Leesville Road					
10	Major Byrd	DB	5-9.75	190	Fr.	Chicago, III.	Myers Park					
14	Randy 'Deuce' Caldwell	LB	5-11.75	225	Fr.	Mauldin, S.C.	Mauldin (Legacy Early College)					
54	Chance Carroll	OL	6-2.25	295	So.	Mooresville, N.C.	Hough					
6	Lejond Cavazos	DB	6-0.75	190	So.	Dallas, Texas	IMG Academy/Ohio St.					
2	Don Chapman	DB	6-1.25	195	Sr.	San Diego, Calif.	Lincoln					
0	Tychaun 'Doc' Chapman	WR	5-10	170	Fr.	Virginia Beach, Va.	Princess Anne					
32	Sebastian Cheeks	LB	6-3.25	220	Fr.	Skokie, III.	Evanston Township					
38	Aiden Cloninger	WR	5-11.5	180	Fr.	Gastonia, N.C.	East Gaston					
17	Chris Collins	JACK	6-4.25	245	Gr.	Richmond, Va.	Benedictine College Prep					
0	Ja'Qurious Conley	DB	6-1	215	Jr.	Jacksonville, N.C.	Northside					
31	John Copenhaver	TE	6-3	240	So.	Roswell, Ga.	Roswell					
93	Jacolbe Cowan	DL	6-4.5	275	So.	Charlotte, N.C.	Providence Day/Ohio St.					
L3	Tylee Craft	WR	6-5	200	Jr.	Sumter, S.C.	Sumter					
6	Jacolby Criswell	QB	6-1	225	So.	Morrilton, Ark.	Morrilton					
30	Will Crowley	TE	6-0.25	240	Jr.	Winston-Salem, N.C.	R.J. Reynolds					
11	Ranieria 'RaRa' Dillworth	LB	6-1.25	200	So.	Winston-Salem, N.C.	Glenn					
37	Colby Doreen	JACK	6-3.5	235	So.	Middletown, Md.	Middletown					
	Josh Downs	WR	5-10.25	175	Jr.	Suwanee, Ga.	North Gwinnett					
3	Storm Duck	DB	6-0.75	200	Jr.	Boiling Springs, S.C.	Boiling Springs					
23	Power Echols	LB	6-0.25	225	So.	Charlotte, N.C.	Chambers					
	Val Edwards	DB	6-1.5	200	Jr.	Raleigh, N.C.	Ravenscroft					
	Obi Egbuna	DB	5-10.5	190	Sr.	Charlotte, N.C.	Charlotte Christian					
	Desmond Evans	DL	6-6.25	265	Jr.	Sanford, N.C.	Lee County					
	Thomas Flynn	WR	6-3.5	205	Fr.*	Charlotte, N.C.	Providence Day					
	Tomari Fox	DL	6-2.25	290	Sr.	Lawrenceville, Ga.	Collins Hill					
			6-2.25 6-3			Parkland, Fla.						
55	Corey Gaynor	OL		305	Gr.	•	Stoneman Douglas/Miami					
	Cedric Gray	LB	6-2	230	Jr.	Charlotte, N.C.	Ardrey Kell					
3	Antoine Green	WR	6-2.5	200	Sr.	Rockledge, Fla.	Rockledge					
21	Elijah Green	RB	6-0.25	205	So.	Roswell, Ga.	Blessed Trinity					
	Trevyon Green	OL	6-7.75	345	Fr.	Prince George, Va.	Life Christian Academy					
1	Andre Greene Jr.	WR	6-2.5	190	Fr.	Richmond, Va.	St. Christopher's School					
1	Tony Grimes	DB	6-0.25	195	Jr.	Virginia Beach, Va.	Princess Anne					
27	Michael Hall	WR	6-1	180	Fr.	Eden, N.C.	Morehead					
28	Omarion Hampton	RB	6-0	220	Fr.	Clayton, N.C.	Cleveland					
24	Malaki Hamrick	JACK	6-2.25	215	Fr.	Shelby, N.C.	Shelby					
31	Will Hardy	DB	6-2	200	Fr.	Lawrenceville, Ga.	Greater Atlanta Christian					
1 E	Jake Harkleroad	LB	5-10.5	215	Jr.	Charlotte, N.C.	Myers Park					
45							,					





# **2022 ALPHABETICAL ROSTER**

Nο	Name	Pos.	Ht.	Wt.	Yr.	Hometown	High School/Previous School
96	Nic Harvey	DL	6-1.5	340	Fr.	Kinston, N.C.	Kinston
98	Kevin Hester Jr.	DL	6-4.75	305	Jr.	Kennesaw, Ga.	North Cobb
69	Jarvis Hicks	OL	6-6.5	300	Fr.	Cartersville, Ga.	Woodland
18	Christopher Holliday	DB	6-2	220	So.	Chapel Hill, N.C.	Jordan
15	Ladaeson DeAndre 'Dae Dae' Hollins	DB	6-1.25	200	Sr.	Tampa, Fla.	Thomas Jefferson
20	Tayon Holloway	DB	6-1	160	Fr.	Virginia Beach, Va.	Green Run
4	Caleb Hood	RB	5-11.75	225	So.	Rockingham, N.C.	Richmond Senior
- 25	Kellan Hood	WR	5-10.75	185	Fr.	Rockingham, N.C.	Richmond Senior
19	Bryson Jennings	DL	6-4.5	230	Fr.	Richmond, Va.	Clover Hill
26	D.J. Jones	RB	5-10.75	205	Jr.	Fayetteville, N.C.	Pine Forest
5	J.J. Jones	WR	6-2	210	So.	Myrtle Beach, S.C.	Myrtle Beach
ر 43	Garrett Jordan	DS	6-1	225	So.	Waxhawn, N.C.	Marvin Ridge
+3 74	Justin Kanyuk	OL OL	6-6	325	Fr.	Bath, Pa.	Bethlehem Catholic
74 82	Kendall Karr	TE	6-3.25	250	So.	Belmont, N.C.	Stuart W. Cramer
		DB	6-3.23 6-1.5		Sr.	•	
9 01	Cam'Ron Kelly	Р	6-1.5 6-2	210 215		Chesapeake, Va.	Oscar Smith/Auburn
91 92	Ben Kiernan Kody Kovacevic	DL DL	6-2 6-3	215	Sr. Fr.	Dublin, Ireland Wilmington, N.C.	Wakefield Ashley
	•	OL OL	6-3 6-2.75	260	Fr.*	- ·	Woodward Academy
60 61	Carter Kulka					Atlanta, Ga.	· · · · · · · · · · · · · · · · · · ·
61 52	Drew Little	DS LB	5-11.5 E 11	230 215	Sr. Fr.*	Richfield, N.C.	North Stanly
53 。。	Gibson Macrae		5-11			Pinehurst, N.C.	Pinecrest
88 10	Deems May	DL OB	6-2	195	Fr.	Charlotte, N.C.	Myers Park
10	Drake Maye	QB P	6-4.5	220	Fr.*	Huntersville, N.C.	Myers Park
92	Cole Maynard		6-1.25	175	Fr.*	Mooresville, N.C.	Hough
64 20	Malik McGowan	OL	6-3.25	325	So.	Charlotte, N.C.	Charlotte Catholic
20	Brooks Miller	WR	5-10.75	175	Fr.*	Duluth, Ga.	Greater Atlanta Christian
53	Ed Montilus	OL	6-3.25	315	Gr.	Apopka, Fla.	Apopka
38	Kamari Morales	TE	6-2.75	245	Gr.	Buck Lake, Fla.	Lincoln
<del>1</del> 7	CJ Murphy	LB	6-1.5	225	Fr.	Bryn Mawr, Pa.	Radnor
8	Myles Murphy	DL	6-4	305	Jr.	Greensboro, N.C.	Dudley
21	Dontavius Nash	DB	6-2.5	180	Fr.*	Gastonia, N.C.	Hunter Huss
18	Bryson Nesbit	TE	6-5	230	So.	Charlotte, N.C.	South Mecklenburg
83	Justin Olson	WR	6-2	200	Jr.	Huntersville, N.C.	North Mecklenburg
8	Kobe Paysour	WR	6-1.25	185	Fr.*	Kings Mountain, N.C.	Kings Mountain
23	George Pettaway	RB	5-10.75	195	Fr.	Suffolk, Va.	Nansemond-Suffolk Academy
90	Todd Pledger	K	6-8.75	205	Fr.*	Charlotte, N.C.	Mountain Island Charter
51	Diego Pounds	OL	6-6.5	330	Fr.*	Raleigh, N.C.	Millbrook
55	Zach Rice	OL	6-5	320	Fr.	Lynchburg, Va.	Liberty Christian Academy
72	Asim Richards	OL	6-4.5	315	Sr.	Philadelphia, Pa.	Haverford School
5	Jahvaree Ritzie	DL	6-4.5	290	So.	Kernersville, N.C.	Glenn
84	Cyrus Rogers	WR	6-0	180	Fr.*	Raleigh, N.C.	Rolesville
75	Spencer Rolland	OL	6-6.25	310	Gr.	Burnsville, Minn.	Apple Valley/Harvard
25	Kaimon Rucker	DL	6-2.25	265	Jr.	Hartwell, Ga.	Hart County
29	Jeffrey Saturday	WR	5-10.5	185	Jr.	Dacula, Ga.	Hebron Christian Academy
35	Jaden Selby	DB	6-0	175	Fr.	Potomac, Md.	Winston Churchill
4	Travis Shaw	DL	6-5.5	355	Fr.	Greensboro, N.C.	Grimsley
19	Grady Sherrill	WR	5-8.5	160	Fr.	Greensboro, N.C.	Page
26	Naari Short	DB	5-9	175	So.	Durham, N.C.	Hillside
55	Keeshawn Silver	DL	6-4.75	315	Fr.*	Rocky Mount, N.C.	Rocky Mount
34	Gabe Stephens	JACK	6-3.25	225	Fr.*	Mount Holly, N.C.	Mountain Island Charter
85	Landon Stevens	WR	6-2.5	200	So.	Danbury, N.C.	East Surry
73	Eli Sutton	OL	6-6.75	310	Fr.*	Murfreesboro, Tenn.	Brentwood Academy
16	Russell Tabor	QB	6-3	200	Fr.*	Charlotte, N.C.	Charlotte Country Day
52	Jahlil Taylor	DL	5-11.75	295	Sr.	Vienna, Ga.	Crisp County
7	Noah Taylor	JACK	6-5	240	Gr.	Silver Spring, Md.	Avalon School/Virginia
62	Spencer Triplett	DS	6-3.25	235	So.	Shelby, N.C.	Shelby
51	Ray Vohasek	DL	6-2.75	310	Gr.	McHenry, Ill.	McHenry/College of Dupage
	Jake Young	TE	6-3	225	Fr.	Waxhaw, N.C.	Marvin Ridge





### THE LAST TIME...

The Last Time The Tar Heels ...

RUSHING rushed for 300 yards: 314 vs. FAMU, 2022 rushed for 300 yards: 314 vs. FAMU, 2022
rushed for 400 yards: 554 at Miami, 2020
rushed for 500 yards: 554 at Miami, 2020
had less than 25 rushes: 22 at Virginia, 2018
had more than 50 rushes: 52 vs. Wake Forest, 2021
had less than 50 yards rushing: 17 vs. Louisville, 2017
had less than 100 yards rushing: 86 vs. Pitt, 2022
rushed for five touchdowns: 5 vs. Texas A&M, 2020 (Orange Bowl)
rushed for six touchdowns: 6 vs. Wake Forest, 2021

PASSING

attempted less than 10 passes: 9 vs. Southern California, 1993

attempted 40 passes: 49 at Wake Forest, 2022 attempted 50 passes: 51 at Georgia Tech, 2019 completed less than five passes: 4 vs. Ohio University, 1993; 4 vs. San Diego State, 1998

(Las Vegas Bowl)

completed 25 passes: 31 at Wake Forest, 2022

completed 30 passes: 31 at Wake Forest, 2022 had less than 50 yards passing 46 vs. Virginia, 2017 passed for 300 yards: 448 at Wake Forest, 2022 passed for 400 yards: 448 at Wake Forest, 2022

passed for 500 yards: 550 vs. Wake Forest, 2020 (UNC record)

had less than 100 yards of total offense: 73 vs. Florida State, 1997 had less than 200 yards of total offense: 172 at Virginia Tech, 2017

had 500 yards of total offense: 584 at Wake Forest, 2022 had 600 yards of total offense: 608 vs. FAMU, 2022 had 700 yards of total offense: 778 at Miami, 2020 (UNC record)

ran 90 plays in a game: 97 at Georgia Tech, 2019

shut out its opponent: Idaho, 66-0, 2012 scored 50 points: 63 at App State, 2022 scored 60 points: 63 at App State, 2022

scored 80 points: 80 vs. Old Dominion, 2013 (UNC record) scored four touchdowns in a quarter: 4 vs. Wake Forest, 2020

MISCELLANEOUS had less than 10 first downs: 8 vs. Virginia Tech, 2016

had 30 first downs: 30 at Wake Forest, 2022 had 35 first downs: 35 vs. Virginia, 2021 was not penalized: vs. Wake Forest, 1969

was penalized 10 times: 12 at App State (130 yards), 2022

accumulated 100 yards of penalties: 130 at App State, 2022 trailed after three quarters, but rallied to win: Trailed at Wake Forest, 34-33, but rallied to

win, 34-33, in 2022

came from 10 points behind on the road to win: Trailed at Duke, 21-10, and rallied to win came from 10 points behind at a neutral-site game to win: Trailed South Carolina as the

home team at Bank of America Stadium 20-9 but rallied to win 24-20 in 2019 had possession time of 40 minutes: 41:19 at Miami, 2020

had a 90-yard drive: 91 for a touchdown at Wake Forest 2022 had two 90-yard drives: 95 for a touchdown and 99 for a touchdown at Miami, 2022

SPECIAL TEAMS

did not punt: vs. Virginia, 2021 punted 10 times: 10 at Wake Forest, 2019

recovered an onside kick: at Virginia, 2022 recovered two onside kicks: vs. App State, 2022

TURNOVERS

had nine turnovers: vs. Miami (Ohio), 2002 had six turnovers: at Miami, 2018 had four turnovers: at California, 2018 lost six fumbles: vs. Miami (Ohio), 2002

threw five interceptions: 5 at Clemson, 1995 did not fumble: at Wake Forest, 2022 did not fumble and the opponent did not fumble: at Virginia, 2022 had back-to-back games without a fumble: at UVA, at Wake Forest, 2022

The Last Time A Tar Heel ...

RUSHING

RUSHING
had 25 carries in a game: 27 by Giovani Bernard vs. Maryland, 2012
had 30 carries in a game: 30 by Giovani Bernard vs. Duke, 2011
ran for 100 yards: 110 by Omarion Hampton at Georgia State, 2022
ran for 150 yards: 213 by Ty Chandler vs. Wake Forest, 2021
ran for 200 yards: 213 by Ty Chandler vs. Wake Forest, 2021
ran for 300 yards: 308 by Michael Carter at Miami, 2020
had a 50-yard scoring run: 58 by Omarion Hampton at Georgia State, 2022
had a 50-yard non-scoring run: 71 by Caleb Hood at App State, 2022
had a 75-yard scoring run: 84 by Dazz Newsome at Duke, 2018

had a 35-yard scoring run: 84 by Dazz Newsome at Duke, 2018
had an 80-yard scoring run: 84 by Dazz Newsome at Duke, 2018
had an 80-yard scoring run: 84 by Dazz Newsome at Duke, 2018
ran for three touchdowns: 4 by Ty Chandler vs. Wake Forest, 2021
ran for four touchdowns: 4 by Ty Chandler vs. Wake Forest, 2021
had two players gain 100 yards rushing: Ty Chandler (213) and Sam Howell (104) vs. Wake

Forest, 2021

had two players gain 200 yards rushing: Michael Carter (308) and Javonte Williams (236) at Miami, 2020

quarterback rushed for 100 yards: 104 by Sam Howell vs. Wake Forest, 2021 wide receiver rushed for 100 yards: 106 by Brandon Tate vs. McNeese State, 2008 rushed and passed for 100 yards: Sam Howell vs. Wake Forest, 2021 (216 passing, 104 rushing) had 300 passing and 100 rushing yards: Sam Howell at Notre Dame, 2021 (341 passing, 101 rush) had 300 passing and 100 rushing yards in back-to-back games: Sam Howell vs. Georgia State (352 passing, 104 rushing), vs. Virginia (307 passing, 112 rushing), 2021

attempted 40 passes: 49 by Drake Maye at Wake Forest, 2022 attempted 45 passes: 49 by Drake Maye at Wake Foest, 2022 attempted 50 passes: 51 by Sam Howell at Georgia Tech, 2019 completed 25 passes: 26 by Drake Maye at Virginia, 2022 completed 30 passes: 34 by Drake Maye vs. Pitt 2022 (38 is UNC's record, Sam Howell,

2020)
passed for 300 yards: 448 by Drake Maye at Wake Forest, 2022
passed for 400 yards: 448 by Drake Maye at Wake Forest, 2022
passed for 500 yards: 550 by Sam Howell vs. Wake Forest, 2020
threw three scoring passes: 3 by Drake Maye at Wake Forest, 2022
threw four scoring passes: 5 by Drake Maye vs. Pitt, 2022
threw five scoring passes: 5 by Drake Maye vs. Pitt, 2022
threw six scoring passes: 5 by Sam Howell vs. Wake Forest, 2020 (UNC record)

player threw a 75-yard TD pass: 80 by Drake Maye to Antoine Green vs. Notre Dame, 2022 quarterback came off the bench to lead team to win: Cameron Sexton at Miami, 2008, replaced starter Mike Paulus

had 50 plays, running and passing: 68 by Drake Maye at Wake Forest, 2022 (49 pass attempts, 18 rushes)

had 60 plays, running and passing: 68 by Nathan Elliott at Wake Forest, 2022 (49 pass attempts, 19 rushes) a non-quarterback completed a pass: Rontavius Groves to Sam Howell (1-yard TD) at

a non-quarterback threw a touchdown pass: Rontavius Groves to Sam Howell (1-yard TD) at Miami, 2020

a non-quarterback threw a touchdown pass to a quarterback: Rontavius Groves to Sam Howell (1-yard TD) at Miami, 2020

caught 10 passes: 15 by Josh Downs at Virginia, 2022 had two players with 10 catches: 11 by Josh Downs and 10 Antoine Green vs. Pitt, 2022 caught 15 passes: 15 by Josh Downs at Virginia, 2022 (16 is record by Ryan Switzer vs. ,2016) had 100 yards receiving: 154 by Josh Downs at Wake Forest, 2022 had 150 yards receiving: 154 by Josh Downs at Wake Forest, 2022

had 200 yards receiving: 203 by Josh Downs vs. Virginia, 2021 had two players gain 100 yards receiving: Josh Downs (102) & Antoine Green (180) vs. Pitt,

had two players gain 150 yards receiving: Dazz Newsome (189) & Dyami Brown (163) vs. Wake Forest, 2020

caught three touchdown passes: 3 by Josh Downs at Wake Forest, 2022

caught four touchdown passes: 4 by Chesley Borders at Arizona State, 2002 (UNC record) caught three touchdown passes in a quarter: 3 by Hakeem Nicks vs. Boston College, 2nd

TOTAL OFFENSE/SCORING had 300 yards of total offense: 519 by Drake Maye at Wake Forest, 2022 had 400 yards of total offense: 519 by Drake Maye at Wake Forest, 2022 had 500 yards of total offense: 519 by Drake Maye at Wake Forest, 2022 scored three touchdowns: 4 by Ty Chandler vs. Wake Forest, 2021

scored four touchdowns: 4 by Ty Chandler vs. Wake Forest, 2021 scored four touchdowns: 4 by Ty Chandler vs. Wake Forest, 2021 scored three touchdowns of 25 yards or more: 3 by Dyami Brown vs. Virginia, 2019 accounted for five touchdowns: 5 by Drake Maye vs. Virginia Tech, 2022 accounted for seven touchdowns: 7 by Sam Howell vs. Wake Forest, 2020 scored a touchdown in the final minute of regulation to win: Antoine Green, 8-yard pass

from Drake Maye, at Duke, 2022

ran for a touchdown, caught a touchdown, and threw a touchdown pass in the same game: Sam Howell at Miami, 2020

caught a touchdown, threw a touchdown and retuned a kickoff for a touchdown in the same game: Anthony Ratliff-Williams at Pittsburgh, 2017

SPECIAL TEAMS

returned a kickoff for a touchdown: Bryson Nesbit, 43 yards at App State, 2022 returned an onside kick for a touchdown: Bryson Nesbit, 43 yards at App State, 2022 returned a punt for a touchdown: Dazz Newsome at Syracuse, 75 yards, 2018 returned two punts for touchdowns: Ryan Switzer at Pittsburgh, 65 yards and 61 yards, 2013 returned an interception for a touchdown: Storm Duck for 20 yards vs. Temple, 2019

(Military Bowl) blocked a punt: Alex Nobles at NC State, 2021

blocked 2 punts in a game: Bruce Carter vs. Connecticut, 2008
blocked 3 punts in a game: Bruce Carter vs. Connecticut, 2008
blocked a punt for a touchdown: Bruce Carter blocked a Desi Cullen punt and Matt Merletti

blocked a punt for a touchdown: Bruce Carter blocked a Desi Cullen punt and Matt Merle recovered the ball in the end zone for a touchdown vs. Connecticut, 2008 blocked a field goal: Myles Murphy at Georgia State, 2022 blocked an extra point attempt: Tomon Fox vs. Western Carolina, 2020 had a 60-yard punt: 70 by Ben Kiernan at Georgia State, 2022 had a 70-yard punt: 70 by Ben Kiernan at Georgia State, 2022 had an 80-yard punt: 83 by Scott McAlister at Georgia Tech, 1989 kicked a 50-yard field goal: Grayson Atkins, 50 yards at NC State, 2021 kicked six field goals: 6 by Josh McGee vs. Duke, 1999 kicked a game-winning field goal: Nick Weiler, 54 yards, at Florida State, 2016 scored a two-point conversion: Drake Maye rush vs. App State, 2022 returned a blocked extra point for two points: Lionell Green vs. Wake Forest, 2003 (only time it has happened in school history)

**DEFENSE** 

returned a two-point conversion: Trey Morrison vs. Boston College, 2020 returned a fumble for a touchdown: Trey Morrison for 63 yards vs. Duke, 2021 recovered a fumble in the end zone for a touchdown: Jason Brown vs. Texas, 2002

offensive lineman scored a touchdown: Jason Brown vs. Texas, 2002 had two interceptions: Cam'Ron Kelly vs. Wake Forest, 2021 had three interceptions: Kendrick Burney vs. Miami, 2009

had two interceptions in the fourth quarter: Myles Wolfolk vs. South Carolina, 2019 defensive lineman scored a touchdown: tackle Cam Thomas returned a fumble 20 yards for a touchdown at Boston College, 2009

had 20 or more tackles: 22 by Cole Holcomb vs. Georgia Tech, 2018 had three sacks: Tomon Fox vs. Miami, 2019 had four sacks: Julius Peppers vs. Virginia, 2000

scored a safety: sack by Kareem Martin & Brandon Ellerbe in the end zone vs. Cincinnati forced a fumble, recorded a sack and intercepted a pass in the same game: Dominique





### THE LAST TIME...

#### The Last Time The Opponents ...

**RUSHING** 

rushed for 300 yards: 301 by South Carolina, 2021 (Duke's Mayo Bowl)

rushed for 400 yards: 461 by Georgia Tech, 2018 rushed for 500 yards: 645 by Baylor, 2015 rushed for 600 yards: 645 by Baylor, 2015 attempted 60 rushes: 60 by Virginia Tech, 2019 had less than 25 rushes: 22 by Virginia, 2021 had less than 50 yards rushing: 42 by Miami, 2022 had less than 100 yards rushing: 42 by Miami, 2022

rushed for five touchdowns: 5 by Texas A&M, 2020 (Orange Bowl)

**PASSING** 

attempted less than 10 passes: 2 by Georgia Tech, 2018

attempted 40 passes: 57 by Miami, 2022 attempted 50 passes: 57 by Miami, 2022

completed less than five passes: 2 by Georgia Tech, 2018

completed 25 passes: 42 by Miami, 2022 completed 30 passes: 42 by Miami, 2022

completed 40 passes: 42 by Miami, 2021 (Record against UNC) had less than 50 yards passing: 27 by The Citadel, 2016 passed for 300 yards: 320 by Wake Forest 2022 passed for 400 yards: 496 by Miami, 2022 passed for 500 yards: 553 by Virginia, 2021

**TOTAL OFFENSE** 

had less than 100 yards of total offense: 91 by Clemson, 1996 had less than 200 yards of total offense: 189 by Idaho, 2012 had less than 300 yards of total offense: 273 by Virginia Tech, 2022

had 500 yards of total offense: 542 by Duke, 2022 had 600 yards of total offense: 649 by App State 2022 had 700 yards of total offense: 705 by Louisville, 2017

ran 90 plays: 90 by Wake Forest, 2021

ran 100 plays: 102 by Baylor, 2015 (Record against UNC)

SCORING

shut out UNC: NC State, 13-0, 2011 scored 50 points: 61 by App State, 2022 scored 60 points: 61 by App State, 2022

scored 70 points: 70 by East Carolina, 2014 (Record against UNC) scored four touchdowns in a quarter: 6 by App State (4th), 2022 scored six touchdowns in a quarter: 6 by App State (4th), 2022

MISCELLANEOUS

had less than 10 first downs: 9 by Idaho, 2012; 9 by Virginia Tech, 2006

had 30 first downs: 35 by Notre Dame, 2022

was not penalized: Virginia, 1991 was penalized 10 times: 11 by Wake Forest (118 yards), 2021 accumulated 100 yards of penalties: 118 by Wake Forest, 2021

 $\textbf{trailed at halftime, but rallied to win:} \ NC \ State \ was \ down \ 14-12 \ heading \ into \ the \ third \ and$ 

won the game 33-21, 2017

trailed after three quarters, but rallied to win: NC State was down 24-21 heading into the fourth and won the game 34-30, 2021

SPECIAL TEAMS

did not punt: Baylor, 2015

punted 10 times: 10 by Western Carolina, 2017

**TURNOVERS** 

had five turnovers: 5 by Georgia Tech, 2018 had six turnovers: 6 by Liberty, 2014 had seven turnovers: 7 by Pittsburgh, 1979 lost five fumbles: 5 by Virginia, 1972 threw five interceptions: 5 by Virginia, 2010

did not fumble: by Duke, 2022

had possession time of 40 minutes: 42:25 by The Citadel, 2016

The Last Time An Opponent ...

RUSHING

had 25 carries in a game: 26 by Israel Abanikanda of Pitt, 2022

had 30 carries in a game: 31 by Kevin Harris of South Carolina, 2021 (Duke's Mayo Bowl)

had 35 carries in a game: 35 by Vintavious Cooper of East Carolina, 2013

ran for 100 yards: 127 by Israel Abanikanda of Pitt, 2022

ran for 150 yards: 182 by Kevin Harris of South Carolina, 2021 (Duke's Mayo Bowl)

ran for 200 yards: 227 by Nick Chubb of Georgia, 2016 had a 50-yard scoring run: 74 Riley Leonard of Duke, 2022

had a 50-yard non-scoring run: 54 by La'Damian Webb of Florida State, 2020 had a 75-yard scoring run: 91 by Kyren Williams of Notre Dame, 2021 had a 80-yard scoring run: 91 by Kyren Williams of Notre Dame, 2021

had an 90-yard scoring run: 91 by Kyren Williams of Notre Dame, 2021 (Record against UNC)

ran for four touchdowns: 5 by Reggie Gallaspy of NC State, 2018 ran for five touchdowns: 5 by Reggie Gallaspy of NC State, 2018

two players gained 100 yards rushing: 109 by La'Damian Webb & 107 by Jordan Travis of

Florida State, 2020

quarterback rushed for 100 yards: 130 by Riley Leonard of Duke, 2022

rushed and passed for 100 yards: Riley Leonard of Duke, 2022 (130 rushing, 245 passing)

PASSING

attempted 40 passes: 57 by Tyler Van Dyke of Miami, 2022 attempted 50 passes: 57 by Tyler Van Dyke of Miami, 2022 completed 25 passes: 42 by Tyler Van Dyke of Miami, 2022 completed 30 passes: 42 by Tyler Van Dyke of Miami, 2022

completed 40 passes: 42 by Tyler Van Dyke of Miami, 2022 (Record against UNC)

passed for 300 yards: 320 by Sam Hartman of Wake Forest, 2022 passed for 400 yards: 496 by Tyler Van Dyke of Miami, 2022

passed for 500 yards: 554 by Brennan Armstrong of Virginia, 2021 (Record against UNC)

threw three scoring passes: 4 by Sam Hartman of Wake Forest, 2022 threw four scoring passes: 4 by Sam Hartman of Wake Forest, 2022 threw five scoring passes: 6 by Chase Brice of App State, 2022 threw six scoring passes: 6 by Chase Brice of App State, 2022

player threw a 75-yard TD pass: 76 yards by D'Eriq King to Brevin Jordan of Miami, 2020 had 50 plays, running and passing: 63 by Tyler Van Dyke of Miami (6 rush, 57 pass), 2022 had 60 plays, running and passing: 63 by Tyler Van Dyke of Miami (6 rush, 57 pass), 2022

RECEIVING

caught 10 passes: 10 by Xavier Smith of FAMU, 2022

 $\textbf{had 100 yards receiving:}\ 106\ by\ Morin\ Taylor\ of\ Wake\ Forest,\ 2022$ 

had 150 yards receiving: 161 by Jared Wayne of Pitt, 2021 (Duke's Mayo Bowl)

had 200 yards receiving: 217 by Jerricho Cotchery at NC State, 2003

 $\textbf{had two players gain 100 yards receiving:} \ \textbf{A.T. Perry (129) and Jaquarii Roberson (111) of}$ 

Wake Forest, 2021

caught three touchdown passes: 3 by Tielor Robinson of Duke, 2006

TOTAL OFFENSE/SCORING

had 300 yards of total offense: 332 by Sam Hartman of Wake Forest, 2022 had 400 yards of total offense: 498 by Tyler Van Dyke of Miami, 2021 had 500 yards of total offense: 538 by Brennan Armstrong of Virginia, 2021 scored four touchdowns: 5 by Reggie Gallaspy of NC State (5 rush, 0 pass), 2018 accounted for five touchdowns: 6 by Chase Brice (6 passing) of App State, 2022 accounted for six touchdowns: 6 by Chase Brice (6 passing) of App State, 2022

accounted for 7 touchdowns: 7 by Sam Hartman (5 pass, 2 rush) of Wake, 2021 (Record against UNC) scored a two-point conversion: Thrash pass from Grainger of Georgia State, 2022

SPECIAL TEAMS

**returned a kickoff for a touchdown:** Isaiah Harper of Old Dominion, 100 yards, 2017 **returned a punt for a touchdown:** Greg Stroman, 91 yards, Virginia Tech, 2017

blocked a punt: Levi Jones of NC State, 2021

blocked a punt for a touchdown: Jordan Houston of NC State blocked Ben Kiernan's punt

and was recovered by C.J. Riley in the end zone for a touchdown, 2021

blocked a field goal: Luke Tenuta of Virginia Tech, 2019

blocked a field goal for a touchdown: Artie Burns of Miami blocked a Thomas Moore field

goal attempt and Ladarius Gunter returned it 67 yards for a touchdown, 2013

had a 60-yard punt: 61 by Porter Wilson of Duke, 2021 had a 70-yard punt: 77 by Durant Brooks of Georgia Tech, 2007 kicked a 50-yard field goal: 56 by Charlie Ham of Duke, 2021 kicked four field goals: 4 by Will Horton of Western Carolina, 2018 kicked five field goals: 5 by Chris Hazley of Virginia Tech, 2010

DEFENSE

returned an interception for a TD: Jahfari Harvey, 33 yards, Miami, 2021

returned a fumble for a touchdown: Nigel Manns, 42 yards, Western Carolina, 2020

recovered a fumble in the end zone for a touchdown: Bryan Ray at Wake Forest (recovered

a fumble by Ronald Curry), 2000

had two interceptions: 2 by Jaylin Hawkins of California, 2018

scored a safety: Jay Hayes of Notre Dame, 2017





# **2022 INDIVIDUAL GAME-BY-GAME STATISTICS**

RUSHING GA		/IE (Attempts/		•									
Name	FAMU	APP	GS	ND	VT	UM	DUKE	UP	UVA	WFU	GT	NCST	
Criswell	1/17/0	0/0/0	0/0/0	0/0/0	1/3/0	0/0/0	0/0/0	0/0/0	0/0/0	0/0/0			
E. Green	8/72/0	DNP	DNP	DNP	DNP	DNP	3/24/2	8/18/1	22/91/1	18/66/1			
Hampton	14/101/2	8/17/1	16/110/2	10/28/0	8/43/0	15/39/1	3/16/0	4/13/0	0/0/0	0/0/0			
Hood	4/11/0	6/87/0	DNP	2/1/0	7/34/0	13/75/0	10/48/0	1/-3/0	0/0/0	0/0/0			
D.J. Jones	5/10/0	2/3/0	10/61/1	1/3/0	1/11/0	0/0/0	0/0/0	0/0/0	0/0/0	0/0/0			
Maye	4/55/0	12/76/1	10/15/0	13/36/0	13/73/2	14/53/0	18/70/0	14/61/0	16/74/1	19/71/1			
Pettaway	4/51/1	6/34/1	3/-5/0	2/0/0	2/6/0	0/0/0	1/-2/0	0/0/0	0/0/0	0/0/0			
ГЕАМ		1/-2/0	-	-	-	1/-2/0	-	3/-3/0	0/0/0	0/0/0			
SEASON & CA	AREER, MOS	ST RUSHING Y 2022	ARDS	Caree	_		SEAS0 2022	ON & CAREER, I	LONGEST RU				
Criswell			Δ&M 2022		Wofford, 20	21		Florida A&M, 2	2022	Career 26 vs. Woff	ord 2021		
Green	17 vs. Florida A&M, 2022 91 at Virginia, 2022			Virginia, 202			Florida A&M, 2		46 vs. Florida A&M, 2022				
Hampton	110 at Georgia State, 2022				y Georgia Sta			Georgia State,		58 at Georgia State, 2022			
Hood		87 at App Sta			App State, 20			App State, 2022		71 at App S			
D.J. Jones		61 at Georgia			Georgia State			Georgia State,			ia Tech, 2021		
Maye		76 at. App Sta			App State, 2			Florida A&M, 2		_	da A&M, 2022		
Pettaway		51 vs. Florida			Florida A&N			Florida A&M, 2			da A&M, 2022		
Vesbit		0			Duke, 2021	., _0	0 0			1 vs. Duke,			
		-		2	,		·						
ASSING GAI	ME-BY-GAN	1E (Completio	ns-Attempts-I	nterceptions	/Yards-Touc	hdowns-Long F	Play)						
Opponent		well	•	laye		TEAM							
lorida A&M				9-37-0/294-5	-33	0-1-0/0-0-0							
Appalachian S	State			1-36-0/352-4									
Georgia State				9-24-1/284-2									
Notre Dame				7-32-0/301-5-									
/irginia Tech	1-4-	-0/4-0-4		6-36-0/363-3-		0-1-0/0-0-0							
Miami				9-28-2/309-2		,							
Duke				3-38-0/380-3-		0-1-0/0-0-0							
Pittsburgh	0-1-	-0/0/0/0		1-44-0/388-5-		,							
/irginia	_			5-37-0/293-2									
Nake Forest				1-49-0/448-3-									
Georgia Tech			٥.										
-													
-													
NC State SEASON & CA		ST PASSING Y	ARDS					ON & CAREER, I	LONGEST PAS				
NC State SEASON & CA Player		2022			r <b>eer</b> 5 vs. Wofford	1 2021	2022			Career	ia State 2021		
NC State SEASON & CA Player Criswell		<b>2022</b> 4 vs. Virginia	Tech, 2022	12:	5 vs. Wofford		<b>2022</b> 4 vs. \	/irginia Tech, 20	022	Career 47 vs. Georgi	ia State, 2021 Dame, 2022		
NC State SEASON & CA Player Criswell		2022	Tech, 2022	12:			<b>2022</b> 4 vs. \		022	Career			
IC State  EASON & CA Player  Priswell  Maye	AREER, MOS	4 vs. Virginia 448 vs. Pitt, 2	Tech, 2022 022 ns/Yards/Tou	12! 44! uchdowns)	5 vs. Wofford 8 vs. Pitt, 202	22	<b>2022</b> 4 vs. \ 80 vs.	/irginia Tech, 20 Notre Dame, 2	022 2022	Career 47 vs. Georgi 80 vs. Notre	Dame, 2022		
NC State SEASON & CA Player Criswell Maye RECEIVING G. Name	AREER, MOS AME-BY-GA FAMU	4 vs. Virginia 448 vs. Pitt, 2 AME (Reception	Tech, 2022 022 ns/Yards/Tou GS	12! 44! uchdowns) ND	5 vs. Wofford 8 vs. Pitt, 202 VT	UM	2022 4 vs. \ 80 vs.	/irginia Tech, 20 Notre Dame, 2	022 2022 UVA	Career 47 vs. Georgi 80 vs. Notre		NCST	
NC State SEASON & CA Player Criswell Maye RECEIVING G. Name	AREER, MOS	4 vs. Virginia 448 vs. Pitt, 2	Tech, 2022 022 ns/Yards/Tou	12! 44! uchdowns)	5 vs. Wofford 8 vs. Pitt, 202	22	<b>2022</b> 4 vs. \ 80 vs.	/irginia Tech, 20 Notre Dame, 2	022 2022	Career 47 vs. Georgi 80 vs. Notre	Dame, 2022	NCST	
SEASON & CA Player Criswell Maye RECEIVING G Name	AREER, MOS AME-BY-GA FAMU	4 vs. Virginia 448 vs. Pitt, 2 AME (Reception	Tech, 2022 022 ns/Yards/Tou GS	12! 44! uchdowns) ND	5 vs. Wofford 8 vs. Pitt, 202 VT	UM	2022 4 vs. \ 80 vs.	/irginia Tech, 20 Notre Dame, 2	022 2022 UVA	Career 47 vs. Georgi 80 vs. Notre	Dame, 2022	NCST	
SEASON & CA Player Criswell Maye RECEIVING G Mame Blackwell Copenhaver	AREER, MOS AME-BY-GA FAMU 4/36/1	4 vs. Virginia 448 vs. Pitt, 2 AME (Reception APP 1/36/0	Tech, 2022 022 ns/Yards/Tou GS 3/37/0	129 448 uchdowns) ND 1/8/0	5 vs. Wofford 8 vs. Pitt, 202 VT 1/7/0	UM 0/0/0	2022 4 vs. \ 80 vs. DUKE 0/0/0	Virginia Tech, 20 Notre Dame, 2 UP 1/18/0	022 2022 UVA 1/9/0	47 vs. Georgi 80 vs. Notre WFU 2/20/1	Dame, 2022	NCST	
SEASON & CA Player Criswell Maye RECEIVING G Name Blackwell Copenhaver Downs	AME-BY-GA FAMU 4/36/1 2/44/0	448 vs. Pitt, 2  ME (Reception APP 1/36/0 0/0/0	Tech, 2022 022 ons/Yards/Tou GS 3/37/0 2/64/0	129 448 uchdowns) ND 1/8/0 0/0/0	5 vs. Wofford 8 vs. Pitt, 202 VT 1/7/0 2/35/0	UM 0/0/0 0/0/0	2022 4 vs. \ 80 vs. DUKE 0/0/0 0/0/0	/irginia Tech, 2i Notre Dame, 2 UP 1/18/0 3/13/0	022 2022 UVA 1/9/0 0/0/0	47 vs. Georgi 80 vs. Notre WFU 2/20/1 2/41/0	Dame, 2022	NCST	
RC State  SEASON & CA Player  Criswell Maye  RECEIVING G. Name  Blackwell Copenhaver Downs Hood	AME-BY-GA FAMU 4/36/1 2/44/0 9/78/2	4 vs. Virginia 448 vs. Pitt, 2 AME (Reception APP 1/36/0 0/0/0 DNP	Tech, 2022 022 ons/Yards/Tou GS 3/37/0 2/64/0 DNP	12: 44: uchdowns) ND 1/8/0 0/0/0 5/32/2	5 vs. Wofford 8 vs. Pitt, 202 VT 1/7/0 2/35/0 8/120/0	UM 0/0/0 0/0/0 6/69/1	2022 4 vs. \\ 80 vs. BO vs. DUKE 0/0/0 0/0/0 9/126/0	/irginia Tech, 2i Notre Dame, 2 UP 1/18/0 3/13/0 11/102/2	022 2022 UVA 1/9/0 0/0/0 15/166/1	Career  47 vs. Georgi 80 vs. Notre  WFU  2/20/1 2/41/0 11/154/3	Dame, 2022	NCST	
RECEIVING G. RECEI	AME-BY-GA FAMU 4/36/1 2/44/0 9/78/2 1/12/0	2022 4 vs. Virginia 448 vs. Pitt, 2  AME (Reception APP 1/36/0 0/0/0 DNP 1/22/0	Tech, 2022 022 ons/Yards/Tou GS 3/37/0 2/64/0 DNP DNP	12: 44: <b>ND</b> 1/8/0 0/0/0 5/32/2 0/0/0	VT 1/7/0 2/35/0 8/120/0 0/0/0	UM 0/0/0 0/0/0 6/69/1 5/50/0	2022 4 vs. \\ 80 vs. DUKE 0/0/0 0/0/0 9/126/0 5/32/1	/irginia Tech, 20 Notre Dame, 2 UP 1/18/0 3/13/0 11/102/2 1/3/0	022 2022 UVA 1/9/0 0/0/0 15/166/1 DNP	2/20/1 2/41/0 11/154/3 DNP	Dame, 2022	NCST	
RECEIVING G. Name Blackwell Copenhaver Downs Hood D.J. Jones J. Jones	AME-BY-GA FAMU 4/36/1 2/44/0 9/78/2 1/12/0 2/5/0	2022 4 vs. Virginia 448 vs. Pitt, 2 AME (Reception APP 1/36/0 0/0/0 DNP 1/22/0 2/43/1	Tech, 2022 022 ons/Yards/Tou GS 3/37/0 2/64/0 DNP DNP 4/23/0	12: 44: <b>schdowns)</b> <b>ND</b> 1/8/0 0/0/0 5/32/2 0/0/0 0/0/0	5 vs. Wofford 8 vs. Pitt, 202 VT 1/7/0 2/35/0 8/120/0 0/0/0 0/0/0	UM 0/0/0 0/0/0 6/69/1 5/50/0 0/0/0	2022 4 vs. V 80 vs. DUKE 0/0/0 0/0/0 9/126/0 5/32/1 0/0/0	/irginia Tech, 20 Notre Dame, 2 UP 1/18/0 3/13/0 11/102/2 1/3/0 0/0/0	022 022 0702 070 070 070 070 070 070 070	47 vs. Georgi 80 vs. Notre WFU 2/20/1 2/41/0 11/154/3 DNP 0/0/0	Dame, 2022	NCST	
RECEIVING G. Name Blackwell Copenhaver Downs Hood J. Jones J. Jones Morales	AME-BY-GA FAMU 4/36/1 2/44/0 9/78/2 1/12/0 2/5/0 3/31/0	4 vs. Virginia 448 vs. Pitt, 2 ME (Reception APP 1/36/0 0/0/0 DNP 1/22/0 2/43/1 4/69/1	Tech, 2022 022 ons/Yards/Tou GS 3/37/0 2/64/0 DNP DNP DNP 4/23/0 0/0/0	12: 44: Ichdowns) ND 1/8/0 0/0/0 5/32/2 0/0/0 0/0/0 2/71/0	5 vs. Wofford 8 vs. Pitt, 202 VT 1/7/0 2/35/0 8/120/0 0/0/0 0/0/0 1/4/0	UM 0/0/0 0/0/0 6/69/1 5/50/0 0/0/0 2/80/1	2022 4 vs. V 80 vs. DUKE 0/0/0 0/0/0 9/126/0 5/32/1 0/0/0 2/49/0	UP  1/18/0 3/13/0 11/10/2 1/3/0 0/0/0 1/12/0	UVA 1/9/0 0/0/0 15/166/1 DNP 1/14/0 2/21/0	2/20/1 2/41/0 11/154/3 DNP 0/0/0 1/25/0	Dame, 2022	NCST	
RECEIVING G RECEIVING G RECEIVING G Rame Blackwell Lopenhaver Downs Hood D.J. Jones J.J. Jones Morales	AME-BY-GA FAMU 4/36/1 2/44/0 9/78/2 1/12/0 2/5/0 3/31/0 2/33/1	4 vs. Virginia 448 vs. Pitt, 2 4ME (Reception APP 1/36/0 0/0/0 DNP 1/22/0 2/43/1 4/69/1 3/31/0	Tech, 2022 022 oss/Yards/Tou GS 3/37/0 2/64/0 DNP DNP 4/23/0 0/0/0 3/71/1	12! 448  achdowns) ND 1/8/0 0/0/0 5/32/2 0/0/0 0/0/0 2/71/0 2/7/0	VT 1/7/0 2/35/0 8/120/0 0/0/0 0/0/0 1/4/0 3/29/1	UM 0/0/0 0/0/0 6/69/1 5/50/0 0/0/0 2/80/1 2/21/0	2022 4 vs. V 80 vs. DUKE 0/0/0 0/0/0 9/126/0 5/32/1 0/0/0 2/49/0 1/10/1	UP  1/18/0 3/13/0 11/102/2 1/3/0 0/0/0 1/12/0 2/30/0	UVA 1/9/0 0/0/0 15/166/1 DNP 1/14/0 2/21/0 2/23/0	Career  47 vs. Georgi 80 vs. Notre  WFU  2/20/1 2/41/0 11/154/3 DNP 0/0/0 1/25/0 2/12/0	Dame, 2022	NCST	
RC State  SEASON & CA Player  Criswell Maye  RECEIVING G Name  Blackwell Copenhaver Downs Hood J.J. Jones Morales Nesbit Paysour	AME-BY-GA FAMU 4/36/1 2/44/0 9/78/2 1/12/0 2/5/0 3/31/0 2/33/1 4/53/1	48 vs. Virginia 448 vs. Pitt, 2 4ME (Reception APP 1/36/0 0/0/0 DNP 1/22/0 2/43/1 4/69/1 3/31/0 3/47/1	Tech, 2022 022 oss/Yards/Tou GS 3/37/0 2/64/0 DNP DNP 4/23/0 0/0/0 3/71/1 2/16/0	12! 44i achdowns) ND 1/8/0 0/0/0 5/32/2 0/0/0 0/0/0 2/71/0 2/7/0 1/23/0	5 vs. Wofford 8 vs. Pitt, 202 VT 1/7/0 2/35/0 8/120/0 0/0/0 0/0/0 1/4/0 3/29/1 4/98/1	UM 0/0/0 0/0/0 6/69/1 5/50/0 0/0/0 2/80/1 2/21/0 1/22/0	2022 4 vs. V 80 vs. DUKE 0/0/0 0/0/0 9/126/0 5/32/1 0/0/0 2/49/0 1/10/1 3/20/0	UP  1/18/0 3/13/0 11/102/2 1/3/0 0/0/0 1/12/0 2/30/0 0/0/0	UVA 1/9/0 0/0/0 15/166/1 DNP 1/14/0 2/21/0 2/23/0 0/0/0	Career  47 vs. Georgi 80 vs. Notre  WFU  2/20/1 2/41/0 11/154/3 DNP 0/0/0 1/25/0 2/12/0 5/63/0	Dame, 2022	NCST	
RC State  RECEIVING G.  RECEIV	AME-BY-GA FAMU 4/36/1 2/44/0 9/78/2 1/12/0 2/5/0 3/31/0 2/33/1 4/53/1 1/7/0	2022 4 vs. Virginia 448 vs. Pitt, 2 AME (Receptic APP 1/36/0 0/0/0 DNP 1/22/0 2/43/1 4/69/1 3/31/0 3/47/1 8/92/1	Tech, 2022 022 oss/Yards/Tou GS 3/37/0 2/64/0 DNP DNP 4/23/0 0/0/0 3/71/1 2/16/0 5/73/1	12! 44i schdowns) ND 1/8/0 0/0/0 5/32/2 0/0/0 0/0/0 2/71/0 2/7/0 1/23/0 1/3/0	5 vs. Wofford 8 vs. Pitt, 202 VT 1/7/0 2/35/0 8/120/0 0/0/0 0/0/0 1/4/0 3/29/1 4/98/1 1/4/0 0/0/0	UM 0/0/0 0/0/0 6/69/1 5/50/0 0/0/0 2/80/1 2/21/0 1/22/0 0/0/0 0/0/0	2022 4 vs. V 80 vs. DUKE 0/0/0 0/0/0 9/126/0 5/32/1 0/0/0 2/49/0 1/10/1 3/20/0 2/13/0 0/0/0	UP  1/18/0 3/13/0 11/102/2 1/3/0 0/0/0 1/12/0 2/30/0 0/0/0 1/1/1	UVA  1/9/0 0/0/0 15/166/1 DNP 1/14/0 2/21/0 2/23/0 0/0/0 1/5/0	Career  47 vs. Georgi 80 vs. Notre  WFU  2/20/1 2/41/0 11/154/3 DNP 0/0/0 1/25/0 2/12/0 5/63/0 1/22/0 0/0/0	Dame, 2022	NCST	
NC State  SEASON & CA  Player  Criswell  Maye	AME-BY-GA FAMU 4/36/1 2/44/0 9/78/2 1/12/0 2/5/0 3/31/0 2/33/1 4/53/1 1/7/0 1/-5/0	2022 4 vs. Virginia 448 vs. Pitt, 2 AME (Reception APP 1/36/0 0/0/0 DNP 1/22/0 2/43/1 4/69/1 3/31/0 3/47/1 8/92/1 2/12/0	Tech, 2022 022 ons/Yards/Tou GS 3/37/0 2/64/0 DNP DNP 4/23/0 0/0/0 3/71/1 2/16/0 5/73/1 0/0/0	12: 44: ND 1/8/0 0/0/0 5/32/2 0/0/0 0/0/0 2/71/0 2/7/0 1/23/0 1/3/0	5 vs. Wofford 8 vs. Pitt, 202 VT 1/7/0 2/35/0 8/120/0 0/0/0 0/0/0 1/4/0 3/29/1 4/98/1 1/4/0	UM 0/0/0 0/0/0 6/69/1 5/50/0 0/0/0 2/80/1 2/21/0 1/22/0 0/0/0	2022 4 vs. V 80 vs. DUKE 0/0/0 0/0/0 9/126/0 5/32/1 0/0/0 2/49/0 1/10/1 3/20/0 2/13/0	UP  1/18/0 3/13/0 11/102/2 1/3/0 0/0/0 1/12/0 2/30/0 0/0/0 1/1/1 0/0/0	022 1/9/0 0/0/0 15/166/1 DNP 1/14/0 2/21/0 2/23/0 0/0/0 1/5/0 0/0/0	Career  47 vs. Georgi 80 vs. Notre  WFU  2/20/1 2/41/0 11/154/3 DNP 0/0/0 1/25/0 2/12/0 5/63/0 1/22/0	Dame, 2022	NCST	
SEASON & CAPlayer Criswell Waye  RECEIVING G. Name Blackwell Copenhaver Downs Hood D.J. Jones Morales Nesbit Paysour Pettaway A. Green Hampton	AME-BY-GA FAMU 4/36/1 2/44/0 9/78/2 1/12/0 2/5/0 3/31/0 2/33/1 4/53/1 1/7/0 1/-5/0 DNP	2022 4 vs. Virginia 448 vs. Pitt, 2 ME (Reception APP 1/36/0 0/0/0 DNP 1/22/0 2/43/1 4/69/1 3/31/0 3/47/1 8/92/1 2/12/0 DNP	Tech, 2022 022 oss/Yards/Tou GS 3/37/0 2/64/0 DNP DNP 4/23/0 0/0/0 3/71/1 2/16/0 5/73/1 0/0/0 DNP	12: 44:  schdowns) ND  1/8/0 0/0/0 5/32/2 0/0/0 0/0/0 2/71/0 2/7/0 1/23/0 1/3/0 3/150/2	VT 1/7/0 2/35/0 8/120/0 0/0/0 0/0/0 1/4/0 3/29/1 4/98/1 1/4/0 0/0/0 4/59/1	UM 0/0/0 0/0/0 6/69/1 5/50/0 0/0/0 2/80/1 2/21/0 1/22/0 0/0/0 2/63/0	2022 4 vs. V 80 vs. DUKE 0/0/0 0/0/0 9/126/0 5/32/1 0/0/0 2/49/0 1/10/1 3/20/0 2/13/0 0/0/0 4/112/1	UP  1/18/0 3/13/0 11/102/2 1/3/0 0/0/0 1/12/0 2/30/0 0/0/0 1/1/1 0/0/0 10/180/2	UVA 1/9/0 0/0/0 15/166/1 DNP 1/14/0 2/21/0 2/23/0 0/0/0 1/5/0 0/0/0 3/33/0 0/0/0	Career  47 vs. Georgi 80 vs. Notre  WFU  2/20/1 2/41/0 11/154/3 DNP 0/0/0 1/25/0 2/12/0 5/63/0 1/22/0 0/0/0 4/81/0	Dame, 2022	NCST	
RECEIVING G. RECEIVING G. Blackwell Copenhaver Downs Hood D.J. Jones Morales Nesbit Paysour Pettaway A. Green Hampton E. Green	AME-BY-GA FAMU 4/36/1 2/44/0 9/78/2 1/12/0 2/5/0 3/31/0 2/33/1 4/53/1 1/7/0 1/-5/0 DNP 0/0/0	4 vs. Virginia 448 vs. Pitt, 2 4ME (Reception APP 1/36/0 0/0/0 DNP 1/22/0 2/43/1 4/69/1 3/31/0 3/47/1 8/92/1 2/12/0 DNP 0-0/0	Tech, 2022 022 os/Yards/Tou GS 3/37/0 2/64/0 DNP DNP 4/23/0 0/0/0 3/71/1 2/16/0 5/73/1 0/0/0 DNP 0-0/0	12! 44! achdowns) ND 1/8/0 0/0/0 5/32/2 0/0/0 0/0/0 2/71/0 2/7/0 1/23/0 1/3/0 1/3/0 3/150/2 1/4/1	5 vs. Wofford 8 vs. Pitt, 202 VT 1/7/0 2/35/0 8/120/0 0/0/0 1/4/0 3/29/1 4/98/1 1/4/0 0/0/0 4/59/1 2/7/0	UM  0/0/0 0/0/0 6/69/1 5/50/0 0/0/0 2/80/1 2/21/0 1/22/0 0/0/0 0/0/0 2/63/0 1/4/0	2022 4 vs. V 80 vs. DUKE 0/0/0 0/0/0 9/126/0 5/32/1 0/0/0 2/49/0 1/10/1 3/20/0 2/13/0 0/0/0 4/112/1 1/10/0	UP  1/18/0 3/13/0 11/102/2 1/3/0 0/0/0 1/12/0 2/30/0 0/0/0 1/1/1 0/0/0 10/180/2 1/15/0	022 1/9/0 0/0/0 15/166/1 DNP 1/14/0 2/21/0 2/23/0 0/0/0 1/5/0 0/0/0 3/33/0	2/20/1 2/41/0 11/154/3 DNP 0/0/0 5/63/0 1/22/0 0/0/0 4/81/0 0/0/0	Dame, 2022	NCST	
RECEIVING G Name Blackwell Copenhaver Cowns Hood J. Jones Worales Westit Paysour Pettaway A. Green Hampton E. Green EEAM	AME-BY-GA FAMU 4/36/1 2/44/0 9/78/2 1/12/0 2/5/0 3/31/0 2/33/1 4/53/1 1/7/0 1/-5/0 DNP 0/0/0 0/0/0	4 vs. Virginia 448 vs. Pitt, 2  MME (Reception APP 1/36/0 0/0/0 DNP 1/22/0 2/43/1 4/69/1 3/31/0 3/47/1 8/92/1 2/12/0 DNP 0-0/0 DNP	Tech, 2022 022 oss/Yards/Tou GS 3/37/0 2/64/0 DNP DNP 4/23/0 0/0/0 3/71/1 2/16/0 5/73/1 0/0/0 DNP 0-0/0 DNP	12! 44! achdowns) ND 1/8/0 0/0/0 5/32/2 0/0/0 0/0/0 2/71/0 2/7/0 1/23/0 1/3/0 1/3/0 3/150/2 1/4/1	5 vs. Wofford 8 vs. Pitt, 202 VT 1/7/0 2/35/0 8/120/0 0/0/0 1/4/0 3/29/1 4/98/1 1/4/0 0/0/0 4/59/1 2/7/0	UM  0/0/0 0/0/0 6/69/1 5/50/0 0/0/0 2/80/1 2/21/0 1/22/0 0/0/0 0/0/0 2/63/0 1/4/0	2022 4 vs. V 80 vs. DUKE 0/0/0 0/0/0 9/126/0 5/32/1 0/0/0 2/49/0 1/10/1 3/20/0 2/13/0 0/0/0 4/112/1 1/10/0 1/8/0	UP  1/18/0 3/13/0 11/102/2 1/3/0 0/0/0 1/12/0 2/30/0 0/0/0 1/11/1 0/0/0 10/180/2 1/15/0 3/14/0	UVA  1/9/0 0/0/0 15/166/1 DNP 1/14/0 2/21/0 2/23/0 0/0/0 1/5/0 0/0/0 3/33/0 0/0/0 1/22/1	Career  47 vs. Georgi 80 vs. Notre  WFU  2/20/1 2/41/0 11/154/3 DNP 0/0/0 1/25/0 2/12/0 5/63/0 1/22/0 0/0/0 4/81/0 0/0/0 3/30/0	Dame, 2022	NCST	
EASON & CAPAINE CONTRACT CONTR	AME-BY-GA FAMU 4/36/1 2/44/0 9/78/2 1/12/0 2/5/0 3/31/0 2/33/1 4/53/1 1/7/0 1/-5/0 DNP 0/0/0 0/0/0	4022 4 vs. Virginia 448 vs. Pitt, 2 4ME (Reception APP 1/36/0 0/0/0 DNP 1/22/0 2/43/1 4/69/1 3/31/0 3/47/1 8/92/1 2/12/0 DNP 0-0/0 DNP	Tech, 2022 022 ons/Yards/Tought GS 3/37/0 2/64/0 DNP DNP 4/23/0 0/0/0 3/71/1 2/16/0 5/73/1 0/0/0 DNP 0-0/0 DNP	12! 44i achdowns) ND 1/8/0 0/0/0 5/32/2 0/0/0 0/0/0 2/71/0 2/7/0 1/23/0 1/3/0 1/3/0 3/150/2 1/4/1 DNP	5 vs. Wofford 8 vs. Pitt, 202 VT 1/7/0 2/35/0 8/120/0 0/0/0 1/4/0 3/29/1 4/98/1 1/4/0 0/0/0 4/59/1 2/7/0 DNP	UM  0/0/0 0/0/0 6/69/1 5/50/0 0/0/0 2/80/1 2/21/0 1/22/0 0/0/0 0/0/0 2/63/0 1/4/0 DNP	2022 4 vs. V 80 vs. DUKE 0/0/0 0/0/0 9/126/0 5/32/1 0/0/0 2/49/0 1/10/1 3/20/0 2/13/0 0/0/0 4/112/1 1/10/0 1/8/0	UP  1/18/0 3/13/0 11/102/2 1/3/0 0/0/0 1/12/0 2/30/0 0/0/0 1/1/1 0/0/0 10/180/2 1/15/0	UVA  1/9/0 0/0/0 15/166/1 DNP 1/14/0 2/21/0 2/23/0 0/0/0 1/5/0 0/0/0 3/33/0 0/0/0 1/22/1	Career  47 vs. Georgi 80 vs. Notre  WFU  2/20/1 2/41/0 11/154/3 DNP 0/0/0 1/25/0 2/12/0 5/63/0 1/22/0 0/0/0 4/81/0 0/0/0 3/30/0  EST CATCH Cai	GT  reer		
EASON & CAPAINE CONTRACT CONTR	AME-BY-GA FAMU 4/36/1 2/44/0 9/78/2 1/12/0 2/5/0 3/31/0 2/33/1 4/53/1 1/7/0 1/-5/0 DNP 0/0/0 0/0/0	4022 4 vs. Virginia 448 vs. Pitt, 2 4ME (Reception APP 1/36/0 0/0/0 DNP 1/22/0 2/43/1 4/69/1 3/31/0 3/47/1 8/92/1 2/12/0 DNP 0-0/0 DNP	Tech, 2022 022 ons/Yards/Tought GS 3/37/0 2/64/0 DNP DNP 4/23/0 0/0/0 3/71/1 2/16/0 5/73/1 0/0/0 DNP 0-0/0 DNP	12! 44i achdowns) ND 1/8/0 0/0/0 5/32/2 0/0/0 0/0/0 2/71/0 2/7/0 1/23/0 1/3/0 1/3/0 3/150/2 1/4/1 DNP	5 vs. Wofford 8 vs. Pitt, 202 VT 1/7/0 2/35/0 8/120/0 0/0/0 0/0/0 1/4/0 3/29/1 4/98/1 1/4/0 0/0/0 4/59/1 2/7/0 DNP	UM  0/0/0 0/0/0 6/69/1 5/50/0 0/0/0 2/80/1 2/21/0 1/22/0 0/0/0 0/0/0 2/63/0 1/4/0 DNP	2022 4 vs. V 80 vs. DUKE 0/0/0 0/0/0 9/126/0 5/32/1 0/0/0 2/49/0 1/10/1 3/20/0 2/13/0 0/0/0 4/112/1 1/10/0 1/8/0	UP  1/18/0 3/13/0 11/102/2 1/3/0 0/0/0 1/12/0 2/30/0 0/0/0 1/1/1 0/0/0 10/180/2 1/15/0 3/14/0  SEASON & CA	UVA  1/9/0 0/0/0 15/166/1 DNP 1/14/0 2/21/0 2/23/0 0/0/0 1/5/0 0/0/0 3/33/0 0/0/0 1/22/1  REER, LONG	Career  47 vs. Georgi 80 vs. Notre  WFU  2/20/1 2/41/0 11/154/3 DNP 0/0/0 1/25/0 2/12/0 5/63/0 1/22/0 0/0/0 4/81/0 0/0/0 3/30/0  EST CATCH Cai	<b>GT</b>		
RECEIVING G. RECEI	AME-BY-GA FAMU 4/36/1 2/44/0 9/78/2 1/12/0 2/5/0 3/31/0 2/33/1 4/53/1 1/7/0 1/-5/0 DNP 0/0/0 0/0/0	4022 4 vs. Virginia 448 vs. Pitt, 2 4ME (Reception APP 1/36/0 0/0/0 DNP 1/22/0 2/43/1 4/69/1 3/31/0 3/47/1 8/92/1 2/12/0 DNP 0-0/0 DNP	ms/Yards/Tou GS 3/37/0 2/64/0 DNP DNP 4/23/0 0/0/0 3/71/1 2/16/0 5/73/1 0/0/0 DNP 0-0/0 DNP G YARDS State, 2022	12! 444  achdowns) ND  1/8/0 0/0/0 5/32/2 0/0/0 0/0/0 2/71/0 2/7/0 1/23/0 1/3/0 1/3/0 3/150/2 1/4/1 DNP	5 vs. Wofford 8 vs. Pitt, 202 VT 1/7/0 2/35/0 8/120/0 0/0/0 1/4/0 3/29/1 4/98/1 1/4/0 0/0/0 4/59/1 2/7/0 DNP	UM  0/0/0 0/0/0 6/69/1 5/50/0 0/0/0 2/80/1 2/21/0 1/22/0 0/0/0 0/0/0 2/63/0 1/4/0 DNP	2022 4 vs. V 80 vs. DUKE 0/0/0 0/0/0 9/126/0 5/32/1 0/0/0 2/49/0 1/10/1 3/20/0 2/13/0 0/0/0 4/112/1 1/10/0 1/8/0	UP  1/18/0 3/13/0 11/102/2 1/3/0 0/0/0 1/12/0 2/30/0 0/0/0 1/11/1 0/0/0 10/180/2 1/15/0 3/14/0  SEASON & CA	UVA  1/9/0 0/0/0 15/166/1 DNP 1/14/0 2/21/0 2/23/0 0/0/0 1/5/0 0/0/0 1/22/1  REER, LONG	Career  47 vs. Georgi 80 vs. Notre  WFU  2/20/1 2/41/0 11/154/3 DNP 0/0/0 1/25/0 2/12/0 5/63/0 1/22/0 0/0/0 4/81/0 0/0/0 3/30/0  EST CATCH Car 36	GT  reer	2022	
RECEIVING G Name Slackwell Lopenhaver Downs Hood D.J. Jones Morales Nesbit Paysour Pettaway A. Green Hampton E. Green EAM SEASON & C Player Blackwell Copenhaver	AME-BY-GA FAMU 4/36/1 2/44/0 9/78/2 1/12/0 2/5/0 3/31/0 2/33/1 4/53/1 1/7/0 1/-5/0 DNP 0/0/0 0/0/0	4 vs. Virginia 448 vs. Pitt, 2  4 ME (Reception APP  1/36/0 0/0/0 DNP 1/22/0 2/43/1 4/69/1 3/31/0 3/47/1 8/92/1 2/12/0 DNP 0-0/0 DNP 0-0/0 DNP 0-0/0 DNP 2022 37 at Georgia	Tech, 2022 022 ns/Yards/Tou GS 3/37/0 2/64/0 DNP DNP 4/23/0 0/0/0 3/71/1 2/16/0 5/73/1 0/0/0 DNP 0-0/0 DNP	12! 448  achdowns) ND  1/8/0 0/0/0 5/32/2 0/0/0 0/0/0 2/71/0 2/7/0 1/23/0 1/3/0 3/150/2 1/4/1 DNP	VT 1/7/0 2/35/0 8/120/0 0/0/0 1/4/0 3/29/1 4/98/1 1/4/0 0/0/0 DNP	UM  0/0/0 0/0/0 6/69/1 5/50/0 0/0/0 2/80/1 2/21/0 1/22/0 0/0/0 0/0/0 2/63/0 1/4/0 DNP	2022 4 vs. V 80 vs. DUKE 0/0/0 0/0/0 9/126/0 5/32/1 0/0/0 2/49/0 1/10/1 3/20/0 2/13/0 0/0/0 4/112/1 1/10/0 1/8/0	UP  1/18/0 3/13/0 11/102/2 1/3/0 0/0/0 1/12/0 2/30/0 0/0/0 1/1/1 0/0/0 10/180/2 1/15/0 3/14/0  SEASON & CA 2022 36 at App State	UVA  1/9/0 0/0/0 15/166/1 DNP 1/14/0 2/21/0 2/23/0 0/0/0 1/5/0 0/0/0 1/5/2 REER, LONG	Career  47 vs. Georgi 80 vs. Notre  WFU  2/20/1 2/41/0 11/154/3 DNP 0/0/0 1/25/0 2/12/0 5/63/0 1/22/0 0/0/0 4/81/0 0/0/0 3/30/0  EST CATCH Cai  36 47	GT  reer at App State, 2	2022 te, 2022	
RC State  SEASON & CA Player Criswell Maye  RECEIVING G Name Blackwell Copenhaver Cowns Hood D.J. Jones Morales Nesbit Paysour Pettaway A. Green Hampton E. Green FEAM  SEASON & C Player Blackwell Copenhaver Cowns	AME-BY-GA FAMU 4/36/1 2/44/0 9/78/2 1/12/0 2/5/0 3/31/1 4/53/1 1/7/0 1/-5/0 DNP 0/0/0 0/0/0	4 vs. Virginia 448 vs. Pitt, 2  4 ME (Reception APP  1/36/0 0/0/0 DNP 1/22/0 2/43/1 4/69/1 3/31/0 3/47/1 8/92/1 2/12/0 DNP 0-0/0 DNP  OST RECEIVIN 2022 37 at Georgia 64 at Georgia	Tech, 2022 022 ns/Yards/Tot GS 3/37/0 2/64/0 DNP DNP 4/23/0 0/0/0 3/71/1 2/16/0 5/73/1 0/0/0 DNP 0-0/0 DNP State, 2022 State, 2022 a, 2022	12: 444  achdowns) ND 1/8/0 0/0/0 5/32/2 0/0/0 0/0/0 2/71/0 2/7/0 1/23/0 1/3/0 1/3/0 3/150/2 1/4/1 DNP  Care 37 a 64 a 203	VT 1/7/0 2/35/0 8/120/0 0/0/0 0/0/0 1/4/0 3/29/1 4/98/1 1/4/0 0/0/0 4/59/1 2/7/0 DNP	UM  0/0/0 0/0/0 6/69/1 5/50/0 0/0/0 2/80/1 2/21/0 1/22/0 0/0/0 0/0/0 2/63/0 1/4/0 DNP	2022 4 vs. V 80 vs. DUKE 0/0/0 0/0/0 9/126/0 5/32/1 0/0/0 2/49/0 1/10/1 3/20/0 2/13/0 0/0/0 4/112/1 1/10/0 1/8/0	UP  1/18/0 3/13/0 11/102/2 1/3/0 0/0/0 1/12/0 2/30/0 0/0/0 1/1/1 0/0/0 10/180/2 1/15/0 3/14/0  SEASON & CA 2022 36 at App State 47 at Georgia S	UVA  1/9/0 0/0/0 15/166/1 DNP 1/14/0 2/21/0 2/23/0 0/0/0 1/5/0 0/0/0 1/5/0 0/0/0 1/22/1  REER, LONG	Career  47 vs. Georgi 80 vs. Notre  WFU  2/20/1 2/41/0 11/154/3 DNP 0/0/0 1/25/0 2/12/0 5/63/0 1/22/0 0/0/0 4/81/0 0/0/0 3/30/0  EST CATCH  Cai  36 47 75	GT  reer at App State, 2 at Georgia Sta	2022 te, 2022 I, 2021	
RC State  SEASON & CA  Player Criswell Maye  RECEIVING G. Name  Blackwell Copenhaver Downs Hood D.J. Jones Morales Nesbit Paysour Pettaway A. Green Hampton E. Green FEAM  SEASON & C  Player Blackwell Copenhaver Downs Antoine Gree	AME-BY-GA FAMU 4/36/1 2/44/0 9/78/2 1/12/0 2/5/0 3/31/1 4/53/1 1/7/0 1/-5/0 DNP 0/0/0 0/0/0	4 vs. Virginia 448 vs. Pitt, 2  4 ME (Receptic APP  1/36/0 0/0/0 DNP 1/22/0 2/43/1 4/69/1 3/31/0 3/47/1 8/92/1 2/12/0 DNP 0-0/0 DNP 0-0/0 DNP 205T RECEIVIN 2022 37 at Georgia 64 at Georgia 166 at Virgini	Tech, 2022 022  ns/Yards/Tot GS  3/37/0 2/64/0 DNP DNP 4/23/0 0/0/0 3/71/1 2/16/0 5/73/1 0/0/0 DNP 0-0/0 DNP G YARDS  State, 2022 State, 2022 022	12: 444  schdowns) ND  1/8/0 0/0/0 5/32/2 0/0/0 0/0/0 2/71/0 2/7/0 1/23/0 1/3/0 1/3/0 3/150/2 1/4/1 DNP  Care 37 a 64 a 203 180	VT 1/7/0 2/35/0 8/120/0 0/0/0 0/0/0 1/4/0 3/29/1 4/98/1 1/4/0 0/0/0 4/59/1 2/7/0 DNP  eer  It Georgia State vs. Virginia, 120/0  Estate Constitution vs. Virginia, 120/0  E	UM  0/0/0 0/0/0 6/69/1 5/50/0 0/0/0 2/80/1 2/21/0 1/22/0 0/0/0 2/63/0 1/4/0 DNP	2022 4 vs. V 80 vs. DUKE 0/0/0 0/0/0 9/126/0 5/32/1 0/0/0 2/49/0 1/10/1 3/20/0 2/13/0 0/0/0 4/112/1 1/10/0 1/8/0	UP  1/18/0 3/13/0 11/102/2 1/3/0 0/0/0 1/12/0 2/30/0 0/0/0 1/1/1 0/0/0 10/180/2 1/15/0 3/14/0  SEASON & CA 2022 36 at App State 47 at Georgia S 43 at Duke, 20	UVA  1/9/0 0/0/0 15/166/1 DNP 1/14/0 2/21/0 2/23/0 0/0/0 1/5/0 0/0/0 3/33/0 0/0/0 1/22/1  REER, LONG e, 2022 State, 2022 ame, 2022	Career  47 vs. Georgi 80 vs. Notre  WFU  2/20/1 2/41/0 11/154/3 DNP 0/0/0 1/25/0 2/12/0 5/63/0 1/22/0 0/0/0 4/81/0 0/0/0 3/30/0  EST CATCH Cai  36 47 75 80	GT  GT  at App State, 2 at Georgia Stavs. Texas A&N	2022 te, 2022 , 2021 e, 2022	
RC State  SEASON & CA Player Criswell Maye  RECEIVING G. Name Blackwell Copenhaver Downs Hood D.J. Jones Morales Nesbit Paysour Pettaway A. Green Hampton E. Green FEAM  SEASON & C Player Blackwell Copenhaver Downs Antoine Gree Hood	AME-BY-GA FAMU 4/36/1 2/44/0 9/78/2 1/12/0 2/5/0 3/31/1 4/53/1 1/7/0 1/-5/0 DNP 0/0/0 0/0/0	4022 4 vs. Virginia 448 vs. Pitt, 2 4ME (Reception APP  1/36/0 0/0/0 DNP 1/22/0 2/43/1 4/69/1 3/31/0 3/47/1 8/92/1 2/12/0 DNP 0-0/0 DNP 0-0/0 DNP  DST RECEIVIN 2022 37 at Georgia 66 at Virgini 180 vs. Pitt, 2	Tech, 2022 022 ms/Yards/Tou GS 3/37/0 2/64/0 DNP DNP 4/23/0 0/0/0 3/71/1 2/16/0 5/73/1 0/0/0 DNP 0-0/0 DNP 0-0/0 DNP State, 2022 State, 2022 2022	12! 44i achdowns) ND  1/8/0 0/0/0 5/32/2 0/0/0 0/0/0 2/71/0 2/7/0 1/23/0 1/3/0 3/150/2 1/4/1 DNP  Care 37 a 64 a 203 180 22 a	VT  1/7/0 2/35/0 8/120/0 0/0/0 0/0/0 1/4/0 3/29/1 4/98/1 1/4/0 0/0/0 4/59/1 2/7/0 DNP  eer  It Georgia Statt Georgia Statt Georgia Statt vs. Virginia, vs. Pitt, 2022	UM  0/0/0 0/0/0 6/69/1 5/50/0 0/0/0 2/80/1 2/21/0 1/22/0 0/0/0 2/63/0 1/4/0 DNP	2022 4 vs. V 80 vs. DUKE 0/0/0 0/0/0 9/126/0 5/32/1 0/0/0 2/49/0 1/10/1 3/20/0 2/13/0 0/0/0 4/112/1 1/10/0 1/8/0	UP  1/18/0 3/13/0 11/10/2 1/3/0 0/0/0 1/12/0 2/30/0 0/0/0 1/1/1 0/0/0 10/180/2 1/15/0 3/14/0  SEASON & CA 2022 36 at App State 47 at Georgia S 43 at Duke, 20 80 vs. Notre Da	UVA  1/9/0 0/0/0 15/166/1 DNP 1/14/0 2/21/0 2/23/0 0/0/0 1/5/0 0/0/0 3/33/0 0/0/0 1/22/1  REER, LONG e, 2022 State, 2022 ame, 2022 e, 2022	Career  47 vs. Georgi 80 vs. Notre  WFU  2/20/1 2/41/0 11/154/3 DNP 0/0/0 1/25/0 2/12/0 5/63/0 1/22/0 0/0/0 4/81/0 0/0/0 3/30/0  EST CATCH Cai  36 47 75 80 22	reer at App State, 2 at Georgia Stavs. Texas A&N vs .Notre Dam	2022 te, 2022 I, 2021 e, 2022	
RC State  SEASON & CA Player Criswell Maye  RECEIVING G. Name Blackwell Copenhaver Downs Hood D.J. Jones Morales Nesbit Paysour Pettaway A. Green Hampton E. Green FEAM  SEASON & C Player Blackwell Copenhaver Downs Antoine Gree Hood D.J. Jones	AME-BY-GA FAMU 4/36/1 2/44/0 9/78/2 1/12/0 2/5/0 3/31/1 4/53/1 1/7/0 1/-5/0 DNP 0/0/0 0/0/0	4022 4 vs. Virginia 448 vs. Pitt, 2 4ME (Reception APP 1/36/0 0/0/0 DNP 1/22/0 2/43/1 4/69/1 3/31/0 3/47/1 8/92/1 2/12/0 DNP 0-0/0 DNP	Tech, 2022 022  ns/Yards/Tou GS  3/37/0 2/64/0 DNP DNP 4/23/0 0/0/0 3/71/1 2/16/0 5/73/1 0/0/0 DNP 0-0/0 DNP State, 2022 State, 2022 2022 te, 2022	12! 444  achdowns) ND  1/8/0 0/0/0 5/32/2 0/0/0 0/0/0 2/71/0 2/7/0 1/23/0 1/3/0 1/3/0 3/150/2 1/4/1 DNP  Care 37 a 64 a 203 1800 22 a 43 a	VT  1/7/0 2/35/0 8/120/0 0/0/0 0/0/0 1/4/0 3/29/1 4/98/1 1/4/0 0/0/0 DNP  eer  at Georgia State Georgia State Georgia State Vs. Virginia, vs. Virginia, vs. Pitt, 2022 at App State, at	UM  0/0/0 0/0/0 6/69/1 5/50/0 0/0/0 2/80/1 2/21/0 1/22/0 0/0/0 0/0/0 2/63/0 1/4/0 DNP	2022 4 vs. V 80 vs. DUKE 0/0/0 0/0/0 9/126/0 5/32/1 0/0/0 2/49/0 1/10/1 3/20/0 2/13/0 0/0/0 4/112/1 1/10/0 1/8/0	UP  1/18/0 3/13/0 11/102/2 1/3/0 0/0/0 1/12/0 2/30/0 0/0/0 1/11/1 0/0/0 10/180/2 1/15/0 3/14/0  SEASON & CA 2022 36 at App State 47 at Georgia S 43 at Duke, 20 22 at App State 42 at App State 42 at App State	UVA  1/9/0 0/0/0 15/166/1 DNP 1/14/0 2/21/0 2/23/0 0/0/0 1/5/0 0/0/0 1/5/0 0/0/0 1/22/1  REER, LONG  2, 2022 22 22 22, 2022 22, 2022 22, 2022	Career  47 vs. Georgi 80 vs. Notre  WFU  2/20/1 2/41/0 11/154/3 DNP 0/0/0 1/25/0 2/12/0 5/63/0 1/22/0 0/0/0 4/81/0 0/0/0 3/30/0  EST CATCH Cai  36 47 75 80 22 42	reer at App State, 2 at Georgia Sta vs. Texas A&M vs. Notre Dam at App State, 2 at App State, 2 at App State, 2	2022 te, 2022 i, 2021 e, 2022 2022	
RC State  SEASON & CA Player Criswell Maye  RECEIVING G Name SIAckwell Copenhaver Downs Hood D.J. Jones Morales Nesbit Paysour Pettaway A. Green Hampton E. Green FEAM  SEASON & C Player Blackwell Copenhaver Downs Antoine Gree Hood D.J. Jones	AME-BY-GA FAMU 4/36/1 2/44/0 9/78/2 1/12/0 2/5/0 3/31/1 4/53/1 1/7/0 1/-5/0 DNP 0/0/0 0/0/0	4 vs. Virginia 448 vs. Pitt, 2  4 Ws. Virginia 448 vs. Pitt, 2  4 ME (Reception APP  1/36/0 0/0/0 DNP 1/22/0 2/43/1 4/69/1 3/31/0 3/47/1 8/92/1 2/12/0 DNP 0-0/0 DNP  0-0/0 DNP	Tech, 2022 022  ns/Yards/Tou GS  3/37/0 2/64/0 DNP DNP 4/23/0 0/0/0 3/71/1 2/16/0 5/73/1 0/0/0 DNP 0-0/0 DNP G YARDS  State, 2022 State, 2022 2022 2022 2022 2022	12! 444  achdowns) ND  1/8/0 0/0/0 5/32/2 0/0/0 0/0/0 2/71/0 2/7/0 1/23/0 1/3/0 3/150/2 1/4/1 DNP  Care 37 a 64 a 203 180 22 a 43 a 80 a	VT 1/7/0 2/35/0 8/120/0 0/0/0 0/0/0 1/4/0 3/29/1 4/98/1 1/4/0 0/0/0 4/59/1 2/7/0 DNP  eer at Georgia State Georgia State Georgia State vs. Virginia, vs. Pitt, 2022 tt App State, at Miami, 202	UM  0/0/0 0/0/0 6/69/1 5/50/0 0/0/0 2/80/1 2/21/0 1/22/0 0/0/0 0/0/0 2/63/0 1/4/0 DNP  ate, 2022 ate, 2022 2021 2 2022 2022	2022 4 vs. V 80 vs. DUKE 0/0/0 0/0/0 9/126/0 5/32/1 0/0/0 2/49/0 1/10/1 3/20/0 2/13/0 0/0/0 4/112/1 1/10/0 1/8/0	UP  1/18/0 3/13/0 11/102/2 1/3/0 0/0/0 1/12/0 2/30/0 0/0/0 1/12/0 2/30/0 0/0/0 1/1/1 0/0/0 1/1/1 0/0/0 3/14/0  SEASON & CA 2022 36 at App State 47 at Georgia S 43 at Duke, 20 80 vs. Notre D 22 at App State 42 at App State 42 at App State 43 at Miami, 20	UVA  1/9/0 0/0/0 15/166/1 DNP 1/14/0 2/23/0 0/0/0 1/5/0 0/0/0 1/5/0 0/0/0 1/22/1  REER, LONG  e, 2022 State, 2022 2e, 2022 2e, 2022 2e, 2022	Career  47 vs. Georgi 80 vs. Notre  WFU  2/20/1 2/41/0 11/154/3 DNP 0/0/0 1/25/0 2/12/0 5/63/0 1/22/0 0/0/0 4/81/0 0/0/0 3/30/0  EST CATCH Car 36 47 75 80 22 42 74	reer at App State, 2 at Georgia Sta vs. Texas A&M vs. Notre Dam at App State, 2 at Miami, 202:	2022 te, 2022 1, 2021 e, 2022 2022 2022	
RC State  SEASON & CA Player Criswell Maye  RECEIVING G Name Blackwell Copenhaver Cowns Hood D.J. Jones Morales Nesbit Paysour Pettaway A. Green Hampton E. Green FEAM  SEASON & C Player Blackwell Copenhaver Cowns Antoine Gree Hood D.J. Jones J. Jones Morales Morales Morales Morales Morales Morales Morales	AME-BY-GA FAMU 4/36/1 2/44/0 9/78/2 1/12/0 2/5/0 3/31/1 4/53/1 1/7/0 1/-5/0 DNP 0/0/0 0/0/0	4 vs. Virginia 448 vs. Pitt, 2  4 ws. Pitt, 2  1/36/0 0/0/0 DNP 1/22/0 2/43/1 4/69/1 3/31/0 3/47/1 8/92/1 2/12/0 DNP 0-0/0 DNP  DST RECEIVIN 2022 37 at Georgia 64 at Georgia 166 at Virgini 180 vs. Pitt, 2 50 at Miami, 43 at App Sta 80 at Miami, 71 at Georgia	Tech, 2022 022  ns/Yards/Tot GS 3/37/0 2/64/0 DNP DNP 4/23/0 0/0/0 3/71/1 2/16/0 5/73/1 0/0/0 DNP 0-0/0 DNP  G YARDS  State, 2022 State, 2022 2022 2022 2022 2022 State, 2022 State, 2022	12! 44i  achdowns) ND  1/8/0 0/0/0 5/32/2 0/0/0 0/0/0 2/71/0 2/7/0 1/23/0 1/3/0 3/150/2 1/4/1 DNP  Care 37 a 64 a 203 180 22 a 43 a 80 a 71 a	VT 1/7/0 2/35/0 8/120/0 0/0/0 0/0/0 1/4/0 3/29/1 4/98/1 1/4/0 0/0/0 4/59/1 2/7/0 DNP  Peer It Georgia State Georgia State Vs. Virginia, ivs. Pitt, 2022 it App State, at App State, at App State, at App State, at Miami, 202 it Georgia State Georgia State, at Miami, 202 it Georgia State, at Miami, 202 it Georgia State, at Georgia State,	UM  0/0/0 0/0/0 6/69/1 5/50/0 0/0/0 2/80/1 2/21/0 1/22/0 0/0/0 0/0/0 2/63/0 1/4/0 DNP  atte, 2022 atte, 2022 2021 2 2022 2022 2022 2022 2022 20	2022 4 vs. V 80 vs. DUKE 0/0/0 0/0/0 9/126/0 5/32/1 0/0/0 2/49/0 1/10/1 3/20/0 2/13/0 0/0/0 4/112/1 1/10/0 1/8/0	UP  1/18/0 3/13/0 11/102/2 1/3/0 0/0/0 1/12/0 2/30/0 0/0/0 1/1/1 0/0/0 10/180/2 1/15/0 3/14/0  SEASON & CA 2022 36 at App State 47 at Georgia S 43 at Duke, 20 80 vs. Notre Dat 22 at App State 42 at App State 42 at App State 43 at Georgia S 44 at Miami, 20 55 at Georgia S	UVA  1/9/0 0/0/0 15/166/1 DNP 1/14/0 2/21/0 2/23/0 0/0/0 1/5/0 0/0/0 1/5/0 0/0/0 1/22/1  REER, LONG  e, 2022 State, 2022 22 ame, 2022 e, 2022 5tate, 2022 5tate, 2022	Career  47 vs. Georgi 80 vs. Notre  WFU  2/20/1 2/41/0 11/154/3 DNP 0/0/0 1/25/0 2/12/0 5/63/0 1/22/0 0/0/0 4/81/0 0/0/0 3/30/0  EST CATCH Cai  36 47 75 80 22 42 74 55	GT  GT  at App State, 2 at Georgia Stavs. Texas A&M vs. Notre Dam vs. Notre Dam at App State, 2 at App State, 2 at App State, 2 at App State, 2 at App State, 3 at Georgia Sta	2022 te, 2022 l, 2021 e, 2022 2022 2022 2022 2te, 2022	
RC State  SEASON & CA Player Criswell Maye  RECEIVING G Name Blackwell Copenhaver Downs Hood D.J. Jones H.J. Jones Morales Nesbit Paysour Pettaway A. Green Hampton E. Green TEAM  SEASON & C Player Blackwell Copenhaver Downs Antoine Gree Hood D.J. Jones Morales Nesbit	AME-BY-GA FAMU 4/36/1 2/44/0 9/78/2 1/12/0 2/5/0 3/31/1 4/53/1 1/7/0 1/-5/0 DNP 0/0/0 0/0/0	4 vs. Virginia 448 vs. Pitt, 2  4 Ws. Virginia 448 vs. Pitt, 2  4 ME (Reception APP  1/36/0 0/0/0 DNP 1/22/0 2/43/1 4/69/1 3/31/0 3/47/1 8/92/1 2/12/0 DNP 0-0/0 DNP  0-0/0 DNP	Tech, 2022 022  ns/Yards/Tot GS 3/37/0 2/64/0 DNP DNP 4/23/0 0/0/0 3/71/1 2/16/0 5/73/1 0/0/0 DNP 0-0/0 DNP  G YARDS  State, 2022 State, 2022 2022 2022 2022 2022 State, 2022 State, 2022	12: 444  schdowns) ND 1/8/0 0/0/0 5/32/2 0/0/0 0/0/0 2/71/0 1/23/0 1/3/0 1/3/0 3/150/2 1/4/1 DNP  Care 37 a 64 a 203 180 22 a 43 a 80 a 71 a 98 v	VT 1/7/0 2/35/0 8/120/0 0/0/0 0/0/0 1/4/0 3/29/1 4/98/1 1/4/0 0/0/0 4/59/1 2/7/0 DNP  eer  It Georgia State, to Georgia State, to Hand State, at App State,	UM  0/0/0 0/0/0 6/69/1 5/50/0 0/0/0 2/80/1 2/21/0 1/22/0 0/0/0 2/63/0 1/4/0 DNP  ate, 2022 ate, 2022 2021 2 2022 2022 2022 2022 2022	2022 4 vs. V 80 vs. DUKE 0/0/0 0/0/0 9/126/0 5/32/1 0/0/0 2/49/0 1/10/1 3/20/0 2/13/0 0/0/0 4/112/1 1/10/0 1/8/0	UP  1/18/0 3/13/0 11/102/2 1/3/0 0/0/0 1/12/0 2/30/0 0/0/0 1/11/1 0/0/0 10/180/2 1/15/0 3/14/0  SEASON & CA 2022 36 at App State 47 at Georgia S 43 at Duke, 20 80 vs. Notre Da 22 at App State 42 at App State 42 at App State 42 at App State 43 at Duke, 20 85 vs. Notre Da 26 at Special S 86 vs. Notre Da 87 vs. Notre Da 88 vs. Notre Da 89 vs. Notre Da 99 vs. Notre Da 90 vs. Notre Da 90 vs. Notre Da 91 vs. Notre Da 92 vs. Notre Da 93 vs. Notre Da 94 vs. Notre Da 95 vs. Notre Da 96 vs. Notre Da 97 vs. Notre Da 98 vs. Notre Da	UVA  1/9/0 0/0/0 15/166/1 DNP 1/14/0 2/21/0 2/23/0 0/0/0 1/5/0 0/0/0 1/5/0 0/0/0 1/22/1  REER, LONG  e, 2022 State, 2022 22 ame, 2022 e, 2022 5tate, 2022 5tate, 2022	Career  47 vs. Georgi 80 vs. Notre  WFU  2/20/1 2/41/0 11/154/3 DNP 0/0/0 1/25/0 2/12/0 5/63/0 1/22/0 0/0/0 3/30/0  EST CATCH Cai  36 47 75 80 22 42 74 555 47	GT  GT  at App State, 2 at Georgia Sta vs. Texas A&M vs .Notre Dam at App State, 2 at Miami, 202 at Georgia Sta Georgia State, Georgia State, Georgia State, Georgia State,	2022 te, 2022 I, 2021 e, 2022 2022 2022 2 te, 2022 2022	
RC State  SEASON & CAPlayer Criswell Maye  RECEIVING G. Name Blackwell Copenhaver Downs Hood D.J. Jones Morales Nesbit Paysour Pettaway A. Green Hampton E. Green FEAM  SEASON & C Player Blackwell Copenhaver Downs Antoine Gree Hood D.J. Jones J. Jones Morales Nesbit Copenhaver Downs Antoine Gree Hood D.J. Jones J.J. Jones Norales Nesbit Dlson	AME-BY-GA FAMU 4/36/1 2/44/0 9/78/2 1/12/0 2/5/0 3/31/1 4/53/1 1/7/0 1/-5/0 DNP 0/0/0 0/0/0	4 vs. Virginia 4 48 vs. Pitt, 2  4 ws. Virginia 4 48 vs. Pitt, 2  4 ws. Pitt, 2  5 ws. Pitt, 2  6 at Miami, 43 at App Sta 8 ws. Virgini 9 ws. Virgini 0	Tech, 2022 022  ns/Yards/Tou GS  3/37/0 2/64/0 DNP DNP 4/23/0 0/0/0 3/71/1 2/16/0 5/73/1 0/0/0 DNP 0-0/0 DNP  GYARDS  State, 2022 State, 2022 2022 te, 2022 2022 State, 2022 2022 State, 2022 2022 State, 2022 2022 State, 2022	12! 44i achdowns) ND  1/8/0 0/0/0 5/32/2 0/0/0 0/0/0 2/71/0 2/7/0 1/23/0 1/3/0 3/150/2 1/4/1 DNP  Care 37 a 64 a 203 180 22 a 43 a 80 a 71 a 98 v 45 v	VT  1/7/0 2/35/0 8/120/0 0/0/0 0/0/0 1/4/0 3/29/1 4/98/1 1/4/0 0/0/0 4/59/1 2/7/0 DNP  eer  It Georgia State, the Georgia State of Georgia State of Georgia State, the Georgia State of Georgia State, the Mpi S	UM  0/0/0 0/0/0 6/69/1 5/50/0 0/0/0 2/80/1 2/21/0 1/22/0 0/0/0 2/63/0 1/4/0 DNP  ate, 2022 ate, 2022 2022 2022 2022 ate, 2022	2022 4 vs. V 80 vs. DUKE 0/0/0 0/0/0 9/126/0 5/32/1 0/0/0 2/49/0 1/10/1 3/20/0 2/13/0 0/0/0 4/112/1 1/10/0 1/8/0	UP  1/18/0 3/13/0 11/102/2 1/3/0 0/0/0 1/12/0 2/30/0 0/0/0 1/11/1 0/0/0 10/180/2 1/15/0 3/14/0  SEASON & CA 2022 36 at App State 47 at Georgia S 43 at Duke, 20 80 vs. Notre Da 22 at App State 42 at App State 42 at App State 43 at Georgia S 55 at Georgia S 55 vs Virginia S 0	UVA  1/9/0 0/0/0 15/166/1 DNP 1/14/0 2/21/0 2/23/0 0/0/0 1/5/0 0/0/0 3/33/0 0/0/0 1/22/1  REER, LONG e, 2022 State, 2022 e, 2022 e, 2022 core, 2022 Tech, 2022	Career  47 vs. Georgi 80 vs. Notre  WFU  2/20/1 2/41/0 11/154/3 DNP 0/0/0 1/25/0 2/12/0 5/63/0 1/22/0 0/0/0 4/81/0 0/0/0 3/30/0  EST CATCH  Cai  36 47 75 80 22 42 74 55 47	reer at App State, 2 at Georgia Stavs. Texas A&N vs. Notre Dam at App State, 2 at App State, 2 at Georgia Stave, 2 at Georgia Stave, 2 at Georgia Stave, 2 at Georgia State, 2 at Georgia State, 2 vs. Wake Fore	2022 te, 2022 I, 2021 e, 2022 2022 2022 2 2 2 2 2 2 2 2 2 2 2 2	
RC State  SEASON & CA Player Criswell Maye  RECEIVING G Name Blackwell Copenhaver Downs Hood D.J. Jones Morales Nesbit Paysour Pettaway A. Green Hampton E. Green Hampton E. Green TEAM  SEASON & C Player Blackwell Copenhaver Downs Antoine Gree Hood D.J. Jones Morales Morales	AME-BY-GA FAMU 4/36/1 2/44/0 9/78/2 1/12/0 2/5/0 3/31/1 4/53/1 1/7/0 1/-5/0 DNP 0/0/0 0/0/0	4022 4 vs. Virginia 448 vs. Pitt, 2 4ME (Reception APP  1/36/0 0/0/0 DNP 1/22/0 2/43/1 4/69/1 3/31/0 3/47/1 8/92/1 2/12/0 DNP 0-0/0 DNP  0-0/0	Tech, 2022 022  ns/Yards/Tou GS  3/37/0 2/64/0 DNP DNP 4/23/0 0/0/0 3/71/1 2/16/0 5/73/1 0/0/0 DNP 0-0/0 DNP 0-0/0 DNP State, 2022 State, 2022 2022 te, 2022 2022 te, 2022 2022 te, 2022 2022 te, 2022	12! 44i achdowns) ND  1/8/0 0/0/0 5/32/2 0/0/0 0/0/0 2/71/0 2/7/0 1/23/0 1/3/0 1/3/0 1/3/0 3/150/2 1/4/1 DNP  Care 37 a 64 a 203 180 22 a 43 a 80 a 71 a 98 w 45 v 92 a	VT 1/7/0 2/35/0 8/120/0 0/0/0 0/0/0 1/4/0 3/29/1 4/98/1 1/4/0 0/0/0 4/59/1 2/7/0 DNP  eer  It Georgia State, to Georgia State, to Hand State, at App State,	UM  0/0/0 0/0/0 6/69/1 5/50/0 0/0/0 2/80/1 2/21/0 1/22/0 0/0/0 0/0/0 2/63/0 1/4/0 DNP  ate, 2022 ate, 2022 2021 2 2022 222 2222 222 222 222 22	2022 4 vs. V 80 vs. DUKE 0/0/0 0/0/0 9/126/0 5/32/1 0/0/0 2/49/0 1/10/1 3/20/0 2/13/0 0/0/0 4/112/1 1/10/0 1/8/0	UP  1/18/0 3/13/0 11/102/2 1/3/0 0/0/0 1/12/0 2/30/0 0/0/0 1/11/1 0/0/0 10/180/2 1/15/0 3/14/0  SEASON & CA 2022 36 at App State 47 at Georgia S 43 at Duke, 20 80 vs. Notre Da 22 at App State 42 at App State 42 at App State 42 at App State 43 at Duke, 20 85 vs. Notre Da 26 at Special S 86 vs. Notre Da 87 vs. Notre Da 88 vs. Notre Da 89 vs. Notre Da 99 vs. Notre Da 90 vs. Notre Da 90 vs. Notre Da 91 vs. Notre Da 92 vs. Notre Da 93 vs. Notre Da 94 vs. Notre Da 95 vs. Notre Da 96 vs. Notre Da 97 vs. Notre Da 98 vs. Notre Da	UVA  1/9/0 0/0/0 15/166/1 DNP 1/14/0 2/21/0 2/23/0 0/0/0 1/5/0 0/0/0 1/5/0 0/0/0 1/22/1  REER, LONG e, 2022 state, 2022 e, 2022 ctate, 2022 Tech, 2022 State, 2022	Career  47 vs. Georgi 80 vs. Notre  WFU  2/20/1 2/41/0 11/154/3 DNP 0/0/0 1/25/0 2/12/0 5/63/0 1/22/0 0/0/0 4/81/0 0/0/0 3/30/0  EST CATCH Cai  36 47 75 80 22 42 74 55 47 45 28	GT  GT  at App State, 2 at Georgia Sta vs. Texas A&M vs .Notre Dam at App State, 2 at Miami, 202 at Georgia Sta Georgia State, Georgia State, Georgia State, Georgia State,	2022 te, 2022 i, 2021 e, 2022 2022 2 2 te, 2022 2st, 2021 te, 2022	





# **2022 TEAM GAME-BY-GAME STATISTICS**

Opponent	FLORIDA A&M		&M APP STATE		GEORGIA STATE		NOTRE DAME		VIRGINIA TECH		MIAMI	
Date	AUG. 27		SEPT. 3		SEPT. 10		SEPT. 24		OCT. 1		OCT. 8	
Location	НО	ME	E AWAY		AWAY		HOME		HOME		AWAY	
	FAMU	NC	NC	ASU	NC	GS	ND	NC	VT	NC	NC	UM
Score	24	56	63	61	35	28	45	32	10	41	27	24
First Downs	20	29	30	28	23	23	35	18	14	24	22	29
by rush	5	13	10	15	9	14	17	7	7	7	9	3
by pass	14	16	18	17	10	6	12	7	7	17	13	23
by penalty	1	0	2	6	4	3	6	4	0	0	0	3
Total Offensive Plays	66	78	71	81	68	78	85	60	70	73	71	81
Total Yards Gained	335	608	567	649	467	421	576	367	273	527	470	538
Average Yards/Play	5.1	7.8	8.0	8.0	6.9	5.4	6.8	6.1	3.9	7.2	6.6	6.6
Plays Rushing	27	40	35	43	44	54	51	28	35	32	43	44
Yards Rushing	56	314	215	288	183	236	287	66	99	160	3.7	1.8
Rushing Touchdowns	1	3	3	3	3	0	3	0	1	2	1	0
Yards Passing	279	294	352	361	284	186	289	301	174	367	309	496
Pass Attempts	39	38	36	38	24	24	34	32	35	41	28	57
Pass Completions	28	29	24	25	19	16	24	17	20	27	19	42
Passes Had Intercepted	1	0	0	1	1	0	0	0	1	0	2	1
Passing Touchdowns	2	5	4	6	2	3	3	5	0	3	2	3
Kickoff Return Yards	17	51	45	89	22	0	0	25	40	0	36	115
Punt Return Yards	1	35	0	25	35	0	43	3	5	16	0	6
Punts-Average	5-45.6	2-49.5	2-46.0	1-38.0	5-54.2	9-44.1	1-54.0	5-48.4	7-42.4	4-33.8	2-40.5	2-45
Fumbles-Lost	1-1	1-0	2-1	0-0	0-0	0-0	1-1	1-1	0-0	2-0	0-0	1-1
Penalties-Yards	8-48	5-45	12-130	7-80	4-50	12-87	5-46	9-64	3-22	4-25	8-61	4-35
3rd Down Conversions	5-13	7-12	9-14	7-13	6-13	4-16	8-14	8-14	8-18	6-15	7-14	5-14
4th Down Conversions	2-2	2-3	1-1	1-2	1-2	0-0	0-1	2-2	1-2	3-3	2-3	3-6
Possession Time	29:01	30:59	27:57	27:18	28:22	31:38	38:13	21:47	31:43	28:17	31:14	28:46
Possession Time	29:01	30:59	27:57	27:18	28:22	31:38	38:13	21:47	31:43	28:17	31:14	

Opponent	DUKE		DUKE		PITT		VIRGINIA		WAKE FOREST		GEORGIA TECH		NC STATE		
Date	OCT. 15		OCT. 29		NOV. 5		NOV. 12		NOV. 19		NOV. 25				
Location	AWAY		HOME		AWAY		AWAY		HOME		HOME				
	NC	DU	UP	NC	NC	VA	NC	WF	GT	NC	ST	NC			
Score	38	35	42	24	31	28	36	34							
First Downs	30	27	14	26	29	25	30	23							
by rush	9	15	8	6	10	11	10	8							
by pass	18	11	6	18	16	13	19	12							
by penalty	3	1	0	2	3	1	1	3							
Total Offensive Plays	74	73	61	75	77	74	87	72							
Total Yards Gained	536	542	474	367	455	418	584	490							
Average Yards/Play	7.2	7.4	6.3	6	5.9	5.6	6.7	6.8							
Plays Rushing	35	42	30	30	40	39	38	41							
Yards Rushing	156	297	131	86	162	186	136	170							
Rushing Touchdowns	2	4	3	1	2	4	2	1							
Yards Passing	380	245	236	388	293	232	448	320							
Pass Attempts	39	31	31	45	37	35	49	31							
Pass Completions	28	20	14	34	26	17	31	18							
Passes Had Intercepted	0	1	0	0	0	1	0	1							
Passing Touchdowns	3	1	0	5	2	0	3	4							
Kickoff Return Yards	24	26	35	14	49	48	76	29							
Punt Return Yards	2	3	13	23	57	0	0	14							
Punts-Average	2-47.0	2-23.5	6-40.3	4-46	3-55	5-43.8	3-41.7	3-44							
Fumbles-Lost	0-0	0-0	1-1	0-0	0-0	0-0	0-0	0-0							
Penalties-Yards	8-61	8-85	5-48	6-52	5-45	8-47	8-78	7-56							
3rd Down Conversions	8-13	4-9	6-15	4-11	7-14	7-13	10-16	3-12							
4th Down Conversions	1-1	0-2	0-1	2-3	2-3	1-1	0-2	4-6							
Possession Time	24:32	35:28	28:32	31:28	33:38	26:22	33:02	26:58							

# **2022 GAME-BY-GAME STARTERS**

#### AUG. 27 vs. Florida A&M

#### OFFENSE

QB - Drake Maye

WR - Josh Downs

WR - Gavin Blackwell

WR - J.J. Jones RB - D.J. Jones

OL - Ed Montilus

OL - Corey Gaynor

OL - Asim Richards OL - Spencer Rolland

OL - William Barnes

TE - Kamari Morales

#### DEFENSE

DL - Myles Murphy

DL - Desmond Evans

DL - Ray Vohasek

JACK - Noah Taylor

LB - Power Echols

LB - Cedric Grav

DB - Tony Grimes

DB - Storm Duck DB - Cam'Ron Kelly

DB - DeAndre Boykins

DB - Gio Biggers

Game Captains: Cedric Gray, Obi Egbuna, Corey Gaynor

#### SEPT. 3rd at App State

#### **OFFENSE**

QB - Drake Maye

WR - Andre Greene Jr.

WR - Gavin Blackwell

WR - Kobe Paysour

**RB** -Omarion Hampton OL - Ed Montilus

OL - Corey Gaynor

OL - Asim Richards OL - Spencer Rolland

OL - William Barnes

TE - Kamari Morales

#### DEFENSE

DL - Desmond Evans

DL - Raymond Vohasek

DL - Myles Murphy

JACK - Noah Taylor LB - Cedric Gray

LB- Power Echols

DB - Tony Grimes

DB - DeAndre Boykins

DB - Giovanni Biggers

DB - Storm Duck

DB - Cam'ron Kelly

Game Captains: Power Echols, Ben Kiernan, Drake Mave

#### SEPT. 10th at Georgia State

#### OFFENSE

QB - Drake Maye

WR - J.J. Jones

WR - Gavin Blackwell

WR - Kobe Paysour

RB - Omarion Hampton OL - Ed Montilus

OL - Corey Gaynor

OL - Asim Richards

OL - Jonathan Adorno OL - William Barnes

TE - Kamari Morales

#### **DEFENSE**

DL - Myles Murphy

DL - Ray Vohasek

JACK - Noah Taylor

LB - Power Echols

LB - Cedric Gray

LB - Kaimon Rucker

DB - Tony Grimes

DB - Storm Duck

DB - Cam'Ron Kelly

DB - DeAndre Boykins

DB - Gio Biggers

Game Captains: Noah Burnette, Asim Richards, Noah Taylor

#### SEPT. 24th vs. Notre Dame

#### OFFENSE

OB - Drake Mave

WR - Josh Downs

WR - Gavin Blackwell

WR - J.J. Jones

RB - Omarion Hampton

OL - Ed Montilus

OL - Corev Gavnor

OL - Asim Richards

OL - Spencer Rolland

OL - William Barnes

TE - Kamari Morales

#### DEFENSE

DL - Myles Murphy

DL - Ray Vohasek

DL-Desmond Evans

IACK - Noah Taylor

IB - Power Echols

LB - Cedric Grav

DB - Tony Grimes

DB - Storm Duck

DB - Cam'Ron Kelly

DB - DeAndre Boykins

DB- Giovanni Biggers

Game Captains: Cedric Gray, Drake Maye, Myles Murphy

#### OCT. 1st vs. Virginia Tech

#### OFFENSE

OB - Drake Mave

WR - Josh Downs

WR - Antoine Green WR - J.J. Jones

RB - Omarion Hampton

OL - Asim Richards

OL - Ed Montilus

OL - Corey Gaynor

OL - Spencer Rolland

OL - William Barnes TE - Kamari Morales

#### DEFENSE

DL - Jahvaree Ritzie

DL - Ray Vohasek

JACK - Noah Taylor

LB - Power Echols

LB - Cedric Grav

LB- Desmond Evans DB - Tony Grimes

DB - Storm Duck

DB - Cam'Ron Kelly

DB - DeAndre Bovkins DB - Gio Biggers

Game Captains: Ray Vohasek, Obi Egbuna

#### OCT. 8th at Miami

#### OFFENSE

QB - Drake Maye

WR - Josh Downs

WR - Antoine Green

WR - II Iones

RB - Caleb Hood

OL - Asim Richards

OL - Ed Montilus

OL - Corey Gaynor

OL - William Barnes

OL - Spencer Rolland TE - Kamari Morales

DEFENSE DL - Kevin Hester

DL- Jahvaree Ritzie

DL - Desmond Evans

JACK - Noah Taylor

LB - Power Echols LB - Cedric Gray

DB - Tony Grimes

DB - Storm Duck

DB - Cam'Ron Kelly

DB - DeAndre Boykins DB - Gio Biggers

Game Captains: Corey Gaynor. DeAndre Boykins, Noah Burnette

#### OCT. 15th at Duke

#### OFFENSE

OB - Drake Mave

WR - Josh Downs

WR - Antoine Green

WR - J.J. Jones

RB - Caleb Hood

OL - Asim Richards OL - Ed Montilus

OL - Corey Gaynor OL-Jonathan Adorno

OL - Spencer Rolland

TE - Kamari Morales

DEFENSE

DL - Kevin Hester DL- Myles Murphy

DL - Desmond Evans

JACK - Noah Taylor

LB - Power Echols

IB - Cedric Grav

DB - Tony Grimes DB - Storm Duck

DB - Cam'Ron Kelly

DB - DeAndre Bovkins DB - Gio Biggers

Game Captains: John Copenhaver, Josh Downs, Kevin Hester

### OCT. 29th vs. Pitt

#### OFFENSE

QB - Drake Maye

WR - Josh Downs WR - Antoine Green

WR - J.J. Jones

RB - Caleb Hood

OL - Asim Richards OL - Ed Montilus

OL - Corey Gaynor

**OL-William Barnes** OL - Spencer Rolland

### TE - Kamari Morales

DEFENSE

DL - Kevin Hester

DL- Myles Murphy

DL - Desmond Evans

JACK - Noah Taylor

LB - Power Echols LB - Cedric Gray

**DB** - Tony Grimes DB - Storm Duck

DB - Cam'Ron Kelly DB - DeAndre Boykins DB - Gio Biggers

Game Captains: Cedric Grav.

Elijah Green, Drake Maye

### OL - Asim Richards

OFFENSE

WR - J.J. Jones RB - Elijah Green

NOV. 5th, at UVA

OB - Drake Mave

WR - Josh Downs

WR - Antoine Green

OL - Ed Montilus

OL - Corey Gaynor

OL-William Barnes

OL - Spencer Rolland TE - Kamari Morales

#### DEFENSE

DL -Kevin Hester

DL- Myles Murphy DL- Jahvaree Ritzie

DL- Chris Colins

LB - Power Echols LB - Cedric Grav

DB - Tony Grimes

DB - Storm Duck DB - Cam'Ron Kelly

DB - DeAndre Boykins DB - Gio Biggers

Game Captains: Noah Taylor,

### Antoine Green, Josh Downs NOV. 12th, at Wake Forest

OFFENSE QB - Drake Maye

WR - Josh Downs

WR - Antoine Green WR - J.J. Jones

RB - Elijah Green

OL - Asim Richards OL - Ed Montilus

OL - Corey Gaynor **OL-William Barnes** 

#### OL - Spencer Rolland

TE - Kamari Morales

DEFENSE

DL -Kevin Hester DL- Myles Murphy

**DL- Chris Collins** 

LB - Kaimon Rucker

LB - Power Echols LB - Cedric Grav

DB - Tony Grimes DB - Storm Duck DB - Cam'Ron Kelly

DB - DeAndre Boykins

Egbuna, Josh Downs

DB - Gio Biggers Game Captains: Cedric Grav. Obi



# 2022 CAROLINA & OPPONENT LONG PLAYS

#### **CAROLINA LONG PLAYS**

#### Runs (12 yards or more)

- 71 Caleb Hood at App State
- 58 Omarion Hampton at Georgia State
- 46 Elijah Green vs. FAMU
- 42 Drake Maye vs. FAMU
- 35 Omarion Hampton vs. Virginia Tech
- 33 Drake Maye at Notre Dame
- 29 George Pettaway vs. FAMU
- 27- Drake Maye at App State
- 26 Drake Maye at Virginia
- 25 Omarion Hampton vs. FAMU
- 24 Caleb Hood at Miami
- 24 E. Green at Wake Forest
- 21 George Pettway at App State
- 21 D.J. Jones at Georgia State
- 21 Drake Maye at Virginia
- 19 Drake Maye at Wake Forest
- 18 Omarion Hampton vs. FAMU
- 18 Caleb Hood vs. Virginia Tech
- 18 E. Green at Wake Forest
- 17 Jacolby Criswell vs. FAMU
- 17 Elijah Green at Virginia
- 16 Drake Maye at Duke
- 15 Drake Maye vs. Notre Dame
- 15 Caleb Hood at Miami
- 15 Drake Maye at Duke
- 15 Drake Maye vs. Pitt
- 15 Drake Maye at Wake Forest
- 14 Drake Maye vs. Virginia Tech
- 14 Drake Maye at Miami
- 14 Drake Maye at Duke
- 13 Omarion Hampton vs. FAMU
- 13 Omarion Hampton vs. FAMU
- 13 Caleb Hood at Dule
- 12 George Pettaway vs. FAMU
- 12 George Pettaway vs. FAMU
- 12 Drake Maye at App State
- 12 Omarion Hampton at Georgia State
- 12 D.J. Jones at Georgia State
- 12- Omarion Hampton vs. Notre Dame

#### Passes (20 yards or more)

- 80 Maye to A. Green vs. Notre Dame
- 74 Maye to J.J. Jones at Miami
- 64 Maye to A. Green vs Notre Dame
- 55 Maye to Morales at Georgia State
- 53 Maye to A. Green at Duke
- 52 Maye to A. Green at Miami
- 47 Maye to Copenhaver at Georgia State
- 45 Maye to A. Green at Wake Forest
- 43- Maye to J.J. Jones vs. Notre Dame
- 43 Maye to Downs at Wake Forest 42 - Maye to D.J. Jones at App State
- 38 Mave to Downs at Duke
- 36 Maye to Blackwell at App State
- 35 Maye to Nesbit vs. Virginia Tech
- 35 Maye to A. Green at Duke
- 33 Maye to Copenhaver vs. FAMU
- 33 Maye to Downs vs. Virgina Tech
- 32 Maye to Downs at Virginia
- 31 Maye to J.J. Jones at App State
- 31 Maye to Downs at Duke
- 29 Maye to Paysour at Georgia State
- 29 Maye to Copenhaver vs. Virginia Tech
- 28 Maye to J.J. Jones vs. Notre Dame
- 27 Maye to Downs vs. FAMU
- 25 Maye to Nesbit vs. Virginia Tech
- 25 Maye to Morales vs. Virginia Tech
- 25 Maye to J.J. Jones at Duke
- 25 Maye to Downs vs. Pitt
- 25 Maye to Downs at Wake Forest
- 25 Maye to J.J. Jones at Wake Forest 24 - Maye to Downs vs. Virginia Tech
- 24 Maye to Downs vs. Virginia Tech
- 24 Maye to J.J. Jones at Duke
- 24 Maye to A. Green vs. Pitt

- 24 Maye to Nesbit at Wake Forest
- 23 Maye to Nesbit vs. FAMU
- 23 Maye to J.J. Jones at App State
- 23 Maye to Nesbit vs. Notre Dame
- 22 Maye to Hood at App State
- 22 Maye to Hood at Miami
- 22 Maye to Nesbit at Miami
- 22 Maye to Downs at Miami
- 22 Maye to Morales vs. Pitt
- 22- Maye to E. Green at Virginia
- 22 Maye to Copenhaver of Wake Forest
- 22 Maye to Paysour of Wake Forest
- 21 Maye to Paysour at App State
- 21 Maye to A. Green vs. Virginia Tech
- 20 Maye to Nesbit vs. Virginia Tech
- 20 Maye to A. Green vs. Pitt
- 20 Maye to Downs at Virginia
- 20 Maye to Downs at Wake Forest

#### Returns (50 or more on kickoffs, 20 or more on punts and interceptions, 10 or more on fumble returns)

- 38- Josh Downs at Virginia
- 36 Will Hardy at Wake Forest
- 26 Cam'Ron Kelly vs. FAMU
- 23 Josh Downs vs. Pitt
- 23 Cam'ron Kelly at Wake Forest

#### OPPONENT LONG PLAYS

#### Runs (10 yards or more)

- 74 Riley Leonard of Duke
- 52- Nate Noel of App State
- 38 Camerun Peoples of App State
- 38 Jordan Waters of Duke
- 29 Audric Estime of Notre Dame
- 25 Keshawn King of Virginia Tech
- 22 Israel Abanikanda of Pitt
- 21 Israel Abanikanda of Pitt
- 21 Terrell Jennings of FAMU 20 - Dashaun Davis of App State
- 20 Darren Grainger of Georgia State
- 20 Justice Ellison of Wake Forest
- 19 Daetrich Harrington of App State
- 19 Chris Tyree of Notre Dame
- 18 Audric Estime of Notre Dame 18 - Jamyest Williams of Georgia State
- 18 Jordan Waters of Duke
- 17 Logan Diggs of Notre Dame 17 - Jordan Waters of Duke
- 17 Terry Moore of Duke
- 16 Audric Estime of Notre Dame
- 16 Nate Noel of App State
- 16 Jordan Waters of Duke 16 - Quinton Cooley of Wake Forest
- 15 Riley Leonard of Duke
- 15 Mike Hollins of Virginia
- 14 Darren Grainger of Georgia State
- 14 Terry Moore of Duke
- 14 Sam Hartman of Wake Forest
- 13 Daetrich Harrington of App State
- 13 Chris Tyree of Notre Dame
- 13 Jacquez Moore of Duke
- 12 Drew Pyne of Notre Dame
- 12 Nate Noel of App State
- 12 Darren Grainger of Georgia State
- 12 Quinton Cooley of Wake Forest
- 11 Nate Noel of App State 11 - Nate Noel of App State
- 11 Camerun Peoples of App State
- 11 Chris Tyree of Notre Dame
- 11 Jordan Waters of Duke
- 11 Brennan Armstrong of Virginia
- 10 Chris Tyree of Notre Dame
- 10 Chase Brice of App State
- 10- Daetrich Harrington of App State 10 - Tucker Gregg of Georgia State
- 10 Riley Leonard of Duke 10 - Israel Abanikanda of Pitt
- 10 Justice Ellison of Wake Forest

#### Passes (15 yards or more)

- 60 Hartman to Greene of Wake Forest
- 50 Slovis to Wayne of Pitt
- 49 Grainger to Lewis of Georgia State
- 48 Hartman to Morin of Wake Forest
- 41 Brice to Stroman of App State
- 41 Van Dyke to Knighton of Miami
- 41 Slovis to Wayne of Pitt
- 40 Slovis to Means of Pitt
- 40 Hartman to Perry of Wake Forest
- 40 Armstong to Demick of Virginia
- 34 Pyne to Diggs of Notre Dame
- 34 Wells to Smith of Virginia Tech
- 33 Armstrong to Wood of Virginia
- 32 Hartman to Perry of Wake Forest
- 31 Van Dyke to Mallory of Miami 31 - Brice to Horn of App State
- 30 Pyne to Styles of Notre Dame
- 30 Leonard to Dalmolin of Duke 29 - Grainger to Lewis of Georgia State
- 29 Pyne to Diggs of Notre Dame
- 29 Slovis to Wayne of Pitt
- 28 Brice to Davis of App State 28 - Leonard to Jordan Moore of Duke
- 28 Leonard to Pancol of Duke
- 27 Brice to Wilson of App State
- 26- Brice to Robinson of App State 23 - Moussa to Smith of FAMU
- 23 Van Dyke to Mallory of Miami
- 22 Van Dyke to Mallory of Miami 22 - Brice to Pearson of App State
- 22 Brice to Pearson of App State
- 22 Moussa to Davis of FAMU
- 22 Hartman to Morin of Wake Forest
- 21 Brice to Davis of App State
- 21 Moussa to Davis of FAMU
- 21 Grainger to Thrash of Georgia State 21- Slovis to Wayne of Pitt
- 20 Moussa to Manigo of FAMU
- 20 Leonard to Hagans of Dukr 20 - Van Dyke to Key'Shawn Smith of Miami
- 20 Van Dyke to Brashard Smith of Miami
- 20 Van Dyke toLadson of Miami 20 - Pyne to Mayer of Notre Dame
- 20 Armstrong to Wood of Virginia
- 19 Van Dyke to Brashard Smith of Miami
- 19- Van Dyke to Young of Miami 19 - Pyne to Mayer of Notre Dame
- 18 Moussa to Jennings of FAMU
- 18 Van Dyke to Skinner of Miami
- 17 Brice to Horn of App State 17 - Moussa to Davis of FAMU
- 17 Grainger to Lewis of Georgia State
- 17 Grainger to Thrash of Georgia State 17 - Van Dyke to Brashard Smith of Miami
- 16 Van Dyke to Young of Miami
- 16- Van Dyke to Redding of Miami
- 16- Brice to Noel of App State 16 - Pyne to Styles of Notre Dame
- 16 Pyne to Mayer of Notre Dame
- 16 Leonard to Calhoun of Duke
- 16 Hartman to Morin of Wake Forest 15 - Brice to Pearson of App State
- 15 Moussa to Gross of FAMU 15 - Moussa to Oxendine of FAMU
- 15 Van Dyke to Knighton of Miami 15 - Leonard to Jordan Moore of Duke
- 15 Leonard to T. Moore of Duke 15 - Leonard to Calhoun of Duke
- 15 Armstrong to Wilson of Virginia 15 - Armstrong to Wilson of Virginia 15 - Hartman to Banks of Wake Forest







#### Carolina 56, Florida A&M 24 Aug. 27 · Kenan Stadium **Chapel Hill**

CHAPEL HILL, N.C.-Drake Maye threw four of his five touchdown passes in the first half in his first collegiate start and North Carolina beat undermanned Florida A&M 56-24 to open the season Saturday night.

Six different North Carolina players scored touchdowns, with Josh Downs making two touchdown catches.

Florida A&M arrived with a roster reduced by nearly two dozen players because of unresolved eligibility issues. The list of those absent included linebacker Isaiah Land, who led the Football Championship Subdivision in sacks last year.

The game nearly didn't happen.

Maye, a redshirt freshman and younger brother of former Tar Heels basketball standout Luke Maye and son of ex-North Carolina guarterback Mark Maye, completed 29 of 37 passes for 294 yards – some coming in a light rain.

The young quarterback had a couple notable achievements. He's the first North Carolina player to throw five touchdowns in a season opener and the first to connect for five touchdowns in a first career start.

North Carolina running back Omarion Hampton scored on touchdown runs of 2 and 25 yards in his debut. He finished with 101 rushing yards on 14 carries.

Florida A&M quarterback Jeremy Moussa, a graduate transfer from Vanderbilt, threw for two touchdowns. He completed 28 of 38 passes for 279 yards with an interception.

The Rattlers were within 21-14 until Downs' 2-yard touchdown catch with 5 seconds left in the first half.

Earlier, Maye connected with Kamari Morales for a 19yard touchdown pass for the game's first points. It came one play after Maye dodged defenders on the way to a 42-yard run.

The Rattlers responded by driving 75 yards in eight plays and scoring on Moussa's 17-yard pass to AJ Davis.

On the ensuing possession, Maye hooked up with Bryson Nesbit for a 23-yard touchdown. His next scoring play came on a fourth-and-4 pass to Gavin Blackwell.

FAMU	7	7	10	0	-	24
Carolina	14	14	7	21	-	56

NC - Morales 19 yd pass from Maye (Burnette kick) (5:51, 1st) FAM - Davis 17 yd pass from Moussa (Romo-Martinez kick) (3:21. 1st)

NC - Nesbit 23 yd pass from Maye (Burnette kick) (0:29, 1st)

NC - Blackwell 4 yd pass from Maye (Burnette kick) (7:39, 2nd)

FAM - McCloud 5 yd run (Romo-Martinez kick) (2:01, 2nd)

NC - Downs 2 vd pass from Maye (Burnette kick) (0:05, 2nd)

NC - Hampton 1 yd run (Burnette kick) (12:10, 3rd)

FAM - Romo-Martinez 35 yd field goal (7:41, 3rd)

FAM - Davis 22 yd pass from Moussa (Romo-Martinez kick) (1:18, 3rd)

NC - Pettaway 29 yd run (Burnette kick) (13:24, 4th)

NC - Downs 27 yd pass from Maye (Burnette kick) (12:37, 4th)

NC - Hampton 25 yd run (Burnette kick) (8:14, 4th)

	FAM	NC
First Downs	20	29
Rushes-Yards	27-56	40-314
Passing Yards	279	608
Comp-Att-Int	28-39-1	29-38-0
Plays-Total Yards (Avg)	66-335 (5.1)	78-608 (7.8)
Punts (Avg)	5 (45.6)	2 (49.5)
Fumbles-Lost	1-1	1-0
Penalties-Yards	8-48	5-45
Time of Possession	29:01	30:59

Individual Rushing Leaders (Att-Yds-TD) FAMU - Jennings (10-39-0), Davis (6-10-0) Carolina - Hampton (14-101-2), Green (8-69-0) Individual Passing Leaders (Comp-Att-INT) FAMU - Moussa (28-38-1) Carolina - Maye (29-37-0)

Individual Receiving Leaders (No.-Yds-TD)

FAMU - Smith (10-78-0), Oxendine (4-37-0) Carolina - Downs (9-78-2), Nesbit (4-53-1)



#### Carolina 63, Appalachian State 61 Sept. 3 · Kidd Brewer Stadium Boone, N.C.

BOONE, N.C.-Redshirt freshman Drake Maye continued his torrid start to the season, throwing for 352 yards and combining for five touchdowns as North Carolina outlasted Appalachian State 63-61 on Saturday despite surrendering 40 points in the fourth quarter.

Maye has thrown a school-record nine touchdown passes in two career starts. He also ran for a score against the Mountaineers.

Chase Brice threw for 376 yards and six touchdowns for Appalachian State (0-1).

The two teams combined for 62 points and 504 yards — in the fourth quarter.

With the game tied at 49, Maye lofted a ball over the middle to D.J. Jones for a 42-yard touchdown pass on an all-out blitz by the Mountaineers to give North Carolina (2-0) the lead with 2:50 left in the game.

App State responded with Brice throwing his fifth TD pass of the game, a 28-yard strike to Deshaun Davis with 31 seconds left. The Mountaineers went for the 2-point conversion — and the apparent win — but Brice's pass sailed just over Davis' head.

It seemed the game would end there, but UNC's Bryson Nesbit returned the ensuing onside kick for a 43yard touchdown — a mistake that gave the Mountaineers 31 seconds to try to score again. Sure enough, Brice found Kaedin Robinson for a 26-yard TD strike with 9 seconds left to cut the lead to 63-61.

The Mountaineers went for 2 but Brice was stopped short of the end zone.


The Tar Heels fell behind 21-7 before rattling off 34 straight points and silence a record crowd of 40,168 at Kidd Brewer Stadium

Maye threw three TD passes in the first half, including a 10-yard TD strike to Nesbit to give the Tar Heels a 28-21 lead with 1 second left.

Maye made it 28 straight unanswered points for UNC with a 12-yard touchdown run to start the second half after tiptoeing the sideline.

UNC pushed its lead to 41-21 after two Noah Burnette field goals entering the fourth quarter before the Mountaineers battled back with six touchdowns.

It was the most points ever scored in a UNC game since the school started football in 1888.



ASU - #5 N.Noel 52 vd rush (#99 M.Hughes kick), 8-75, 03:24 NC -#5 J.Jones 23 yd pass from #10 D.Maye (#98 N.Burnette kick), 8-75, 03:15 ASU - #88 H.Pearson 22 yd pass from #7 C.Brice (#99 M.Hughes kick), 5-75, 01:46 ASU- #9 C.Wells 2 yd pass from #7 C.Brice (#99 M.Hughes kick), 11-65, 05:21 NC - #8 K.Paysour 14 yd pass from #10 D.Maye (#98 N.Burnette kick), 10-75,

NC - #23 G.Pettaway 21 yd rush (#98 N.Burnette kick), 7-66, 03:05

NC - #18 B.Nesbit 10 yd pass from #10 D.Maye (#98 N.Burnette kick), 9-72, 01:43

NC - #10 D.Mave 12 vd rush (#98 N.Burnette kick), 8-75, 03:05

NC - #98 N.Burnette 47 vd FG. 8-34. 03:08

NC - #98 N.Burnette 44 yd FG, 4-2, 01:49 ASU - #5 N.Noel 1 yd rush (#99 M.Hughes kick), 8-71, 02:55

ASU - #81 M.Gibbs 13 yd pass from #7 C.Brice (#99 M.Hughes kick), 3-28, 01:33

NO - #28 O-Hampton 2 yd rush (#10 D.Maye rush), 3-75, 01:12 ASU - #13 C.Horn 31 yd pass from #7 C.Brice (#99 M.Hughes kick), 8-77, 02:01 ASU - #6 C.People 38 yd rush (#99 M.Hughes kick), 3-64, 00:46 NC - #26 D.Jones 42 yd pass from #10 D.Maye (#98 N.Burnette kick), 5-75, 01:10

ASU- #17 D.Davis 28 yd pass from #7 C.Brice (#17 D.Davis pass from #7 C.Bric failed), 8-75, 02:19

NC - #18 B. Nesbit 43 yd kickoff return (#98 N.Burnette kick), 00:00 ASU - #2 K.Robinson 26 yd pass from #7 C.Brice (#7 C.Brice rush failed), 2-48,

	NC	ASU
First Downs	30	28
Rushes-Yards	35-215	43-288
Passing Yards	352	361
Comp-Att-Int	24-36-0	25-38-1
Plays-Total Yards (Avg)	71-567(8.0)	81-649 (8.0)
Punts (Avg)	2 (46.0)	1 (38)
Fumbles-Lost	2-1	0-0
Penalties-Yards	12-130	7-80
Time of Possession	27:57	32:03

Individual Rushing Leaders (Att-Yds-TD) Carolina - Hood (6-87-0), Maye (12-76-1) ASU - Noel (14-116-2), Peoples (13-65-1) Individual Passing Leaders (Comp-Att-INT) Carolina -Maye (24-36-0) ASU - Brice (25-38-1) ASU - Davis (6-72-1), Pearson (4-46-1)



#### Carolina at Georgia State Sept. 10 · Center Parc Credit Union Stadium Atlanta. Ga.

ATLANTA-Drake Maye passed for two touchdowns, Omarion Hampton ran for a pair of scores and North Carolina escaped another upset bid from a Sun Belt Conference team Saturday, rallying for a 35-28 victory over Georgia State after squandering an 18-point lead.

The Tar Heels (3-0) were coming off a wild 63-61 victory at Appalachian State despite giving up a staggering 40 points in the fourth quarter.

The ACC school hit the road again to face Georgia State (0-2), which was hosting a Power 5 team in Atlanta for the first time in the 13-year history of its program.

The Panthers ripped off 25 straight points to grab a 28-21 lead late in the third quarter.

But Hampton broke a 58-yard touchdown run right down the middle of field to tie the game before the end of the third.

He won it on a 2-yard scoring plunge with 10:42 remaining, ensuring the Tar Heels escaped another close call and moved to 3-0 for the first time since 2011.

Hampton finished with 110 yards rushing on 16 carries.

North Carolina appeared headed for a more comfortable win after the previous week's craziness, building a 21-3 lead midway through the second

Mave threw a 55-vard touchdown pass to Kamari Morales and a 28-yarder to Kobe Paysour.

But Grainger led a Georgia State comeback. He threw a 6-yard TD pass to Kris Byrd, a 49-yarder to Robert Lewis, and another to Lewis covering 29 yards to cap a 10-play, 98-yard drive that put the Panthers up 28-21 late in the third quarter — their first lead of the game.

But North Carolina's offense finally got going again, sparked by Hampton's long run.

Carolina	7	14	7	7	- 35	
Georgia State	3	7	18	0	- 28	

NC - Morales 55 vd pass from Drake (Burnette kick), 7-75 (3:24, 1st) GSU - Hayes 45 yd FG, 10-39 (2:52, 1st)

NC - D.J. Jones 7 yd rush (Burnette kick), 9-55 (2:51, 2nd)

NC - Paysour 28 yd pass from Maye (Burnette kick), 8-78 (3:11, 2nd) GSU - Byrd 6 yd pass from Grainger (Hayes kick), 11-75 (3:26, 2nd)

GSU - Lewis 49 yd pass from Grainger (Hayes kick), 5-75 (1:33, 3rd)

GSU - Hayes 45 yd FG, 7-29 (3:02, 3rd)

GSU - Lewis 29 yd pass from Grainger (Thrash pass from Grainger), 10-98 (3:33, 3rd)

NC - Hampton 58 yd rush (Burnette), 4-75 (1:31, 4th)

NC - Hampton 2 yd rush (Burnette), 5-92 (2:24, 4th)

NC	GSU
23	23
44-183	54-235
284	186
19-24-1	16-24-0
68-467(6.9)	78-421 (5.4)
5 (54.2)	9 (44.1)
2-2	1-0
4-50	12-87
28:22	31:38
	23 44-183 284 19-24-1 68-467(6.9) 5 (54.2) 2-2 4-50

Individual Rushing Leaders (Att-Yds-TD)

Carolina - Hampton (16-110-2), D.J. Jones (10-61-1) GSU - Gregg (18-79-0), Grainger (18-75-0)

Individual Passing Leaders (Comp-Att-INT)

Carolina -Maye (19-24-1)

GSU - Grainger (16-24-0)

Individual Receiving Leaders (No.-Yds-TD) Carolina - Paysour (5-73-1), D.J. Jones (4-23-0)

GSU - Lewis (7-115-2), Thrash (5-53-0)







#### Notre Dame 45, Carolina 32 Sept. 24 · Kenan Stadium **Chapel Hill**

CHAPEL HILL, N.C.-Drew Pyne threw three touchdown passes and Notre Dame finally clicked on offense in a 45-32 victory over North Carolina on Saturday.

Audric Estime rushed for two touchdowns and 134 yards and Chris Tyree ran for 80 yards and a score for the Fighting Irish (2-2). Pyne completed 24 of 34 passes for 289 yards.

The outcome resulted in the first road win under firstyear coach Marcus Freeman.

The Tar Heels (3-1) were denied their first 4-0 start to a season since 1997.

North Carolina guarterback Drake Maye threw five touchdown passes, two going to Josh Downs in the first half and two more - covering 144 yards -- to Antoine Green in the second half. Maye was 17-for-32 for 301

Pyne threw second-quarter touchdown passes of 10 yards to Michael Mayer and 30 yards to Lorenzo Styles. The Irish led 24-14 at halftime after Blake Grupe's 40vard field goal with 23 seconds left. Notre Dame held a 301-161 edge in total yards in the first half.

The Irish went 75 yards in six plays to open the second half and extended the margin to 31-14 on Pyne's 29-yard pass play to Logan Diggs, who was alone along the sideline and jogged into the end zone.

North Carolina fumbled on its first second-half snap when Maye dropped the ball in pass formation, giving the Irish the ball at the Tar Heels' 15. One play after a fourth-down defensive pass interference penalty followed by an unsportsmanlike conduct penalty on Tar Heels coach Mack Brown, Notre Dame converted on Estime's 1-yard lunge.

The Tar Heels took the first gamble of the game on the opening possession and it paid off with Maye's fourthand-goal pass of 4 yards to Downs. Maye threw for 39 yards and rushed for 33 on the opening drive. Downs had been out since he suffered a lower-body injury in the Aug. 27 opener.

Notre Dame	0	24	14	7	-	45	
Carolina	7	7	6	12	-	32	

- NC Downs 4 yd pass from Maye (Burnette kick) (9:53, 1st)
- ND Mayer 10 yd pass from Pyne (Grupe kick) (12:57, 2nd) ND - Styles 30 yd pass from Pyne (Grupe kick) (10:01, 2nd)
- NC Downs 3 yd pass from Maye (Burnette kick) (6:55, 2nd)
- ND Estime 1 yd run (Grupe kick) (2:37, 2nd)
- ND Grupe 40 vd FG (00:23, 2nd)
- ND Diggs 29 yd pass from Pyne (Grupe kick) (12:18, 3rd)
- ND Estime 1 yd run (Grupe kick) (10:21, 3rd)
- NC Green 80 yd pass from Maye (Nesbit pass from Maye failed) (4:08, 3rd)
- ND Tyree 1 yd run (Grupe kick) (13:04, 4th)
- NC Hampton 4 yd pass from Maye (Nesbit pass from Maye failed) (9:47, 4th)
- NC Green 64 yd pass from Maye (Pettaway pass from Maye failed) (1:44, 4th)

	ND	NC
First Downs	35	18
Rushes-Yards	51-287	28-66
Passing Yards	289	301
Comp-Att-Int	24-34-0	24-34-0
Plays-Total Yards (Avg)	85-576 (6.8)	60-367 (6.1)
Punts (Avg)	1-54 (54.0)	5-242 (48.4)
Fumbles-Lost	1-1	1-1
Penalties-Yards	5-46	9-64
Time of Possession	38:13	21:47

#### Individual Rushing Leaders (Att-Yds-TD)

ND - Estime (17-134-2), Tyree (15-80-2) Carolina - Maye (13-36-0), Hampton (10-28-0)

Individual Passing Leaders (Comp-Att-INT)

ND - Pyne (24-34-0) Carolina - Maye (17-32-0)

Individual Receiving Leaders (No.-Yds-TD)

ND - Mayer (7-88-1), Styles (5-69-1), Diggs (3-65-1) Carolina - Downs (5-32-2), A. Green (3-150-2)



#### Carolina 41, Virginia Tech 10 Oct. 1 · Kenan Stadium **Chapel Hill**

CHAPEL HILL, N.C.-Drake Maye threw for three touchdowns and ran for two more to continue his strong start to the season and North Carolina opened up Atlantic Coast Conference play with a 41-10 victory over Virginia Tech on Saturday.


Maye, a redshirt freshman, was able to consistently throw downfield, with 13 of his 26 completions going for at least 15 yards. He finished with 363 yards, going 26 of 36.

Josh Downs led UNC (4-1, 1-0 ACC) with eight catches and 120 yards, and tight end Bryson Nesbit added 98 receiving yards on four receptions.

Grant Wells completed 16 of 26 passes for 139 yards and ran for a touchdown, but the Hokies (2-3, 1-1) struggled overall against a Tar Heel defense that turned in its best performance of the season.

Linebacker Cedric Gray picked off Wells in the second quarter, which set up a 16-yard touchdown pass by Maye to Antoine Green one play later to give UNC a 21-3 lead, and the Hokies never never got closer than 11 points.

The Tar Heels gave up nearly 500 yards per game in their first four contests, but UNC limited the number of big gainers by Virginia Tech. Wells never got in an extended rhythm, as the Hokies finished with only 273 yards



- VT Ross 34 yd FG (9:19, 1st)
- NC Morales 3 yd pass from Maye (Burnette kick) (4:37, 1st) NC - Mave 1 vd rush (Burnette kick) (12:37, 2nd)
- NC Green 16 yd pass from Maye (Burnette kick) (10:28, 2nd)
- VT Wells 2 yd rush (Ross kick) (0:28, 2nd)
- NC Burnette 44 vd FG (0:00, 2nd)
- NC Maye 2 yd rush (Burnette kick) (7:45, 3rd)
- NC Burnette 21 yd FG (3:50, 3rd)
- NC Nesbit 25 yd pass from Maye (Burnette kick) (0:29, 3rd)

	VT	NC
First Downs	14	24
Rushes-Yards	35-99	32-160
Passing Yards	35-174	41-367
Comp-Att-Int	20-35-1	27-41-0
Plays-Total Yards (Avg)	70-273 (3.9)	73-527 (7.2)
Punts (Avg)	7 (42.4)	4(33.8)
Fumbles-Lost	0-0	0-0
Penalties-Yards	3-22	4-25
Time of Possession	31:43	28:17

#### Individual Rushing Leaders (Att-Yds-TD)

VT - King (9-52-0), Wells (6-17-1) Carolina - Maye (13-73-2), Hampton (8-37-0) Individual Passing Leaders (Comp-Att-INT)

VT - Wells (16-26-0) Carolina - Maye (26-36-3)

Individual Receiving Leaders (No.-Yds-TD)

VT - Smith (3-49), Wright (4-31) Carolina - Downs (8-120), Nesbit (4-98-1), Green (4-59-1), Copenhaver (2-35), Morales (3-29-1)



#### Carolina 27, Miami 24 Oct. 8 · Hard Rock Stadium Miami Gardens, Fla.

MIAMI GARDENS, FLA.—Drake Maye passed for 309 yards and two touchdowns, one of them a 74-varder to J.J. Jones and North Carolina overcame a stellar performance by Tyler Van Dyke to beat Miami 27-24 on Saturday.

Josh Downs had a receiving touchdown and Omarion Hampton ran for another score for North Carolina (5-1, 2-0 Atlantic Coast Conference).

Van Dyke completed 42 of 57 passes for 496 yards — the econd-most in Miami history, behind Stephen Morris' 566 in 2012 — and three touchdowns for Miami (2-3, 0-1).

Key'Shawn Smith, Henry Parrish and Colbie Young had the touchdown receptions for the Hurricanes, who scored 10 points in the final 28 seconds of the first half to get within 21-17. Will Mallory had eight catches for 115 yards for Miami.

It ended up as Miami's third straight loss. It didn't lack for late-game drama.

Down 27-24, Miami initially appeared to recover an on-side kick with about 2 minutes left; Al Blades Jr. dove along the sideline to knock the ball inbounds and the Hurricanes seemed poised to take over. The play was overturned by replay, which saw that Blades had stepped out of bounds and therefore couldn't touch the ball.

North Carolina punted the ball back to Miami with 1:14 left, but Van Dyke was picked off with 8 seconds remaining. Caleb Hood rushed for 74 yards on 13 carries for the Tar

Heels, who have won four straight over Miami for the first time. Jones' way-too-easy score capped a game-opening 95-yard drive, and Hampton's score finished off a 99-yard drive that was bolstered by a 52-yard pass from Maye to Antoine

But they never led, and for the first time in 15 years, Miami has gone three consecutive games without ever holding the lead. It happened at the end of that 2007 season, starting with the 48-0 debacle against Virginia that was Miami's final game in the Orange Bowl.

Miami struggled to run the ball -41 yards on 23 carries but not converting on three key chances was even worse.

The Hurricanes had first-and-goal from the North Carolina 2 in the second quarter, got one yard on three carries and then saw Van Dyke's fourth-down heave fall incomplete. In the third quarter, after intercepting Maye for the second time the Hurricanes' drive stalled near midfield after going for it on fourth down. And in the fourth quarter, Jaylan Knighton got enough yards to convert on fourth-and-1 at the North Carolina 26 — but fumbled the ball away.

The Heels went 81 yards in 17 plays, and Noah Burnette's chip-shot field goal put North Carolina up 27-17 with 4:10 remaining.

Van Dyke found Young from 16 yards out to get Miami a field goal with 2:20 left.

Carolina	7	14	3	3	- 27	
Miami	0	17	0	7	- 24	_

NC - J.J. Jones 74 yd pass from Maye (Burnette kick) (8:55, 1st)

NC - Hampton 2 yd rush (Burnette kick) (8:44, 2nd)

UM - Smith 20 yd pass from Van Dyke (Borregales kick) (5:50, 2nd)

NC - Downs 15 yd pass from Maye (Burnette kick) (1:31, 2nd)

UM - Parrish 7 yd pass from Van Dyke (Borregales kick) (0:28, 2nd)

UM - Borregales 38 vd FG (0:00, 2nd) NC - Burnette 38 vd FG (7:58, 3rd)

NC - Burnette 19 yd FG (4:10, 4th)

UM - Young 16 yd pass from Van Dyke (Borregales kick) (2:20, 4th)

	NC	UM
First Downs	22	29
Rushes-Yards	43-161	24-42
Passing Yards	309	496
Comp-Att-Int	19-28-2	42-57-1
Plays-Total Yards (Avg)	71-470 (6.6)	81-538 (6.6)
Punts (Avg)	2 (40.5)	2 (45)
Fumbles-Lost	0-0	1-1
Penalties-Yards	8-61	4-35
Time of Possession	31:14	28:46

#### Individual Rushing Leaders (Att-Yds-TD)

Carolina - Hood (13-74-0), Maye (14-53-0), Hampton (15-39-0)

UM - Parrish (11-19-0), Knighton (4-13-0), Individual Passing Leaders (Comp-Att-INT)

Carolina - Maye (29-309-2)

UM - Van Dyke (42-496-1)

Individual Receiving Leaders (No.-Yds-TD) Carolina - J.J. Jones (2-80-1), Downs (6-69-1)

UM - Mallory (8-115-0), Parrish (7-46-1), Young (3-43-1), Smith

(2-20-1)







#### Carolina 38. Duke 35 Oct. 15 · Wallace Wade Stadium Durham, N.C.

DURHAM, N.C.—Drake Maye connected with Antoine Green on the right side of the end zone for an 8-yard score with 16 seconds left to lift North Carolina past rival Duke 38-35 on Saturday night.

Maye's throw capped a nine-play, 74-yard drive for a touchdown that stood on the slimmest of margins. Replays showed Green's left foot land barely inside the sideline — with only a sliver of grass detectable between Green's foot and the white paint — before officials declared after a review that the touchdown call would stand for the Tar Heels (6-1, 3-0 Atlantic Coast Conference).

Duke (4-3, 1-2) drove to midfield in the desperate seconds for a possible tying field goal, but UNC's Noah Taylor batted Riley Leonard's pass skyward for teammate Will Hardy to make a clinching diving interception with 2 seconds left.

That sent UNC fans into wild cheers with a still-unbeaten record in Atlantic Coast Conference play as the Coastal Division leaders, not to mention the chance to keep the Victory Bell that goes to the winner of the longstanding rivalry for a fourth straight year.

Maye threw for 380 yards and three touchdowns to lead the Tar Heels, while Josh Downs had nine catches for 126 yards that included a couple of spectacular grabs.

Leonard threw for 245 yards and a touchdown to go with a 74-yard scoring keeper to lead the Blue Devils. Jordan Waters ran for 91 yards and two scores, including his own highlight-reel moment with a 38-yard cutback run past multiple UNC defenders for a score and a 35-31 lead

Yet this one ended like each of the three since Mack Brown returned for a second stint leading the UNC program: with the Tar Heels jubilantly clanging the Victory Bell again on their way off the field.



#### Carolina 42. Pitt 24 Oct. 29 · Kenan Stadium **Chapel Hill**

CHAPEL HILL — Drake Maye threw for five touchdowns and Antoine Green had a career night with 180 yards receiving as No. 21 North Carolina overcame a 10-point deficit in the second half to defeat Pittsburgh 42-24 on Saturday

UNC (7-1, 4-0 Atlantic Coast Conference) is 4-0 in league play for the first time since going 8-0 in 2015. Green, a fifth-year senior, hauled in a pair of touchdowns and set career highs in yards receiving and receptions

The loss was Pitt's second straight, and the Panthers (4-4, 1-3 ACC) are 1-3 in their last four games after starting 3-1.

UNC went down 24-14 early in the third quarter on the third touchdown of the night by Pitt running back Israel Abanikanda before scoring 28 unanswered points.

The Tar Heels took their first lead on a 2-vard run by Elijah Green less than a minute into the fourth. On the ensuing Pitt drive, Abanikanda lost a fumble at midfield and the Tar Heels capitalized with a 25-yard touchdown reception by Josh Downs a few plays later to take a twoscore lead they didn't relinquish.

Pitt wideout Jared Wayne had a career-best 161 yards receiving as the Panthers relied on big pass plays to power their strong start. But after going up by 10 on its first drive of the second half, Pitt gained only 60 yards on its final four possessions.



#### Carolina 31, Virginia 28 Nov. 5 · Scott Stadium Charlottesville, Va.

CHARLOTTESVILLE, VA. - Drake Mave threw for two touchdowns and ran for another and No. 17 North Carolina outscored Virginia 21-7 after halftime to rally for a 31-28 victory

Elijah Green scored twice and Josh Downs caught 15 passes, including a touchdown, for the Tar Heels (8-1, 5-0 Atlantic Coast Conference, No. 17 CFP), now 5-0 in league play for the first time since 2015, when they qualified for their lone appearance in the ACC championship.

The Cavaliers (3-6, 1-5), playing without three starting wide receivers, lost for the fifth time in six games and need to win their final three games to qualify for a bowl game.

Virginia started fast, getting a touchdown on its opening drive for the first time this season and led 14-10 at halftime. But Maye led the Tar Heels downfield in just 2:55 to start the third quarter. Green finishing the drive with a 4-vard run. Virginia answered with a 75-vard touchdown drive of its own to retake the lead, but Maye found Downs from 19 yards before the quarter was over and hit Green with a 22-yard pass in the flat with 13:19 left.

Brennan Armstrong pulled Virginia within a field goal with his second scoring run with 3:24 left on a drive that covered 71 yards in just 59 seconds, but Virginia was offsides on the ensuing onside kick, giving UNC the ball at the Cavaliers 23. One more completion to a diving Downs converting a thirdand-2 allowed the Tar Heels to run out the clock.

Maye finished 26 for 37 for 293 yards and ran for 74 yards. Downs' catches went for 166 yards, giving him 23 catches for 369 yards and three TDs in the last two years against Virginia.

Xavier Brown and Ronnie Walker ran for Virginia scores.

Carolina	10	7	14	7	-	38	
Duke	7	14	0	14	-	35	

- NC Burnette 45 yd FG (13:18, 1st)
- DU Waters 2 yd run (Ham kick) (8:30, 1st)
- NC Morales 10 yd pass from Maye (Burnette kick) (4:38, 1st)
- DU Leonard 74 yd run (Ham kick) (5:16, 2nd)
- DU Moore 2 yd run (Ham kick) (1:38, 2nd)
- NC Hood 4 vd pass from Maye (Burnette kick) (0:13, 2nd) NC - Green 1 yd run (Burnette kick) (9:01, 3rd)
- NC Green 20 yd run (Burnette kick) (3:54, 3rd)
- DU Hagans 20 yd pass from Leonard (Ham kick) (14:12, 4th)
- DU Waters 38 yd run (Ham kick) (10:12, 4th)
- NC Green 8 yd pass from Maye (Burnette kick) (0:16, 4th)

30	
30	27
35-156	42-297
380	245
28-39-0	20-31-1
74-536 (7.2)	73-542 (7.4)
2-94 (47.0)	2-47 (23.5)
3-2	0-0
8-61	8-85
24:32	35:28
	35-156 380 28-39-0 74-536 (7.2) 2-94 (47.0) 3-2 8-61

#### Individual Rushing Leaders (Att-Yds-TD)

Carolina - Maye (18-70-0), Hood (10-48-0), Green (3-24-2) DU - Leonard (14-130-1), Waters (15-91-2)

Individual Passing Leaders (Comp-Att-INT)

Carolina - Maye (28-38-0)

DU - Leonard (20-31-1)

Individual Receiving Leaders (No.-Yds-TD)

Carolina - Downs (9-126-0), A. Green (4-112-1) DU - Calhoun (6-55-0), Pancol (3-51-0)

Pitt	7	10	7	0	-	24
Carolina	7	7	7	21	-	42

- UP- Abanikanda 6 yd run (Sauls kick) (11:30, 1st)
- NC- A. Green 16 yd pass from Maye (Burnette kick) (4:46, 1st) UP- Abanikanda 4 yd run (Sauls kick) (13:20, 2nd)
- UP- Sauls 47 yd FG (5:14, 2nd)
- NC- Paysour 1 yd pass from Maye (Burnette kick) (3:33, 2nd)
- UP- Abanikanda 22 vd run (Sauls kick) (10:07, 3rd)
- NC- Downs 13 yd pass from Maye (Burnette kick) (6:05, 3rd)
- NC- E. Green 2 yd run (Burnette kick) (14:07, 4th)
- NC- Downs 25 yd pass from Maye (Burnette kick) (10:46, 4th)
- NC- A. Green 13 yd pass from Maye (Burnette kick) (9:07, 4th)

	UP	NC
First Downs	14	26
Rushes-Yards	30-131	30-86
Passing Yards	236	388
Comp-Att-Int	14-31-0	34-45-0
Plays-Total Yards (Avg)	61-367 (6)	75-474 (6.3)
Punts (Avg)	6 -242 (40.3)	4-184 (46)
Fumbles-Lost	1-1	0-0
Penalties-Yards	5-48	6-52
Time of Possession	28:32	31:28

#### Individual Rushing Leaders (Att-Yds-TD)

UP - Abanikanda (26-131-3) Carolina - Maye (14-61-0)

Individual Passing Leaders (Comp-Att-INT)

UP - Slovis (14-31-0) Carolina - Maye (34-44-0)

Individual Receiving Leaders (No.-Yds-TD)

UP - Wayne (7-161-0), Means (3-53-0), Mumpfield (4-22-0) Carolina - A. Green (10-180-2), Downs (11-102-2)

Carolina	3	7	14	7	- 31	
Virginia	7	7	7	7	- 28	_

UVA- Armstrong 4 yd run (Betteridge kick) (10:48, 1st)

NC- Burnette 35 yd FG (6:32, 1st)

NC- Maye 5 yd run (Burnette kick) (6:47, 2nd) UVA- Brown 3 yd run (Betteridge kick) (2:04, 2nd)

NC- E. Green 4 yd run (Burnette kick) (12:05, 3rd)

UVA- Walker 1 yd run (Betteridge kick) (7:49, 3rd)

NC- Downs 19 yd pass from Maye (Burnette kick) (4:13.3rd)

NC- E. Green 22 yd pass from Maye (Burnette kick) (13:19, 4th) UVA- Armstrong 8 yd run (Bettridge kick) (3:24, 4th)

	NC	VA
First Downs	29	25
Rushes-Yards	40-162	39-186
Passing Yards	293	232
Comp-Att-Int	26-37-0	17-35-1
Plays-Total Yards (Avg)	77-455 (5.9)	74-418 (5.6)
Punts (Avg)	3-165 (55)	5-219 (43.8)
Fumbles-Lost	0-0	0-0
Penalties-Yards	5-45	8-47
Time of Possession	33-38	26.22

#### Individual Rushing Leaders (Att-Yds-TD)

Carolina -

VA -

Individual Passing Leaders (Comp-Att-INT)

Carolina - Maye (0-0-0)

Individual Receiving Leaders (No.-Yds-TD)

Carolina VA -







#### Carolina at Wake Forest Nov. 12 · Truist Field Winston-Salem, N.C.

WINSTON-SALEM, N.C. (AP) — No. 15 North Carolina didn't squander its first chance to clinch a trip to the Atlantic Coast Conference championship game.

Noah Burnette kicked a 33-yard field goal with 2:12 left and UNC's defense came up with key fourth-quarter stops to beat Wake Forest 36-34 on Saturday night, a win that claimed the league's Coastal Division title.

The Tar Heels (9-1, 6-0) earned it with a road win in a marquee matchup of star quarterbacks Drake Maye of UNC and Sam Hartman of Wake Forest. And while the offenses had the edge all night, the Tar Heels' defense pitched in at critical moments to keep them unbeaten in league play.

As a result, the Tar Heels' locker-room celebration included ACC associate commissioner for football Michael Strickland coming in to present the team with the trophy for winning the Coastal. It even made its way to star receiver Josh Downs at one point as he talked with reporters afterward near the locker-room tunnel.

The game-turning play came with the Tar Heels facing a one-point deficit and Wake Forest's offense pushing across midfield. But Cam'Ron Kelly jumped in front of Hartman's throw over the middle for an interception to set up the drive for Burnette's go-ahead kick.

Then, the Tar Heels pressured Hartman into a fourth-down incompletion with 64 seconds left — a moment that had Tar Heels players skipping around the sideline in anticipation. The Tar Heels killed the rest of the clock to seal the program's second trip to the ACC title game and first since 2015 — this one coming with Brown in his second tenure with the school.

Maye threw for 448 yards and three touchdowns, each going to Downs who continued his tear of late. Downs finished with 11 grabs for 154 yards, with all three of his scores coming before halftime.

Hartman threw for 320 yards and four touchdowns for Wake Forest (6-4, 2-4). Donavon Greene had two of those scores, including a 60-yarder late in the third quarter for a 34-33 lead.

Carolina	14	13	16	3	- 36	
Wake Forest	7	14	13	0	- 34	

NC - Downs 12 yd pass from Maye (Burnette, Kick) (9:17, 1st)

NC - E. Green 5 yd run (Burnette, Kick) (7:13, 1st)

WF - Taylor 7 yd pass from Hartman (Dennis, Kick) (3:21, 1st)

NC - Downs 7 yd pass from Maye (Burnette, Kick) (13:23, 2nd)

WF - Turner 1 yd run (Dennis, Kick) (9:13, 2nd)

WF - Greene 7 yd pass from Hartman (Dennis, Kick) (4:06, 2nd)

NC - Downs 20 yd pass from Maye (2:22, 2nd)

WF - Perry 32 yd pass from Hartman (Dennis, Kick) (8:35, 3rd)

NC - Maye 5 yd run (5:27, 3rd)

WF - Greene 60 yd pass from Hartman (4:26, 3rd)

NC- Burnette 33 FG (2:12, 4th)

	NC	WFU
First Downs	30	23
Rushes-Yards	38-136	41-170
Passing Yards	448	320
Comp-Att-Int	31-49-0	18-31-1
Plays-Total Yards (Avg)	87-584 (6.7)	72-490 (6.8)
Punts (Avg)	3-125 (41.7)	3-132 (44)
Fumbles-Lost	0-0	0-1
Penalties-Yards	8-78	7-56
Time of Possession	33:02	26:58

Individual Rushing Leaders (Att-Yds-TD)

Carolina - Maye (10-71-1), E. Green (18-66-1)

WFU - Justice (16-83-2)

Individual Passing Leaders (Comp-Att-INT)

Carolina - Maye (31-49-0) WFU - Hartman (18-31-1)

Individual Receiving Leaders (No.-Yds-TD)

Carolina - Downs (11-154-3), A. Green (4-81-0), Nesbit (5-63-0) WFU -Taylor (5-106-1), Greene (4-85-2), Perry (5-63-1)

Georgia Tech vs. Carolina Nov. 19 • Kenan Stadium Chapel Hill



NC State vs. Carolina Nov. 25 · Kenan Stadium Chapel Hill





### 2022-23 North Carolina Football Game Results All games

Page 1/1 as of Nov 13, 2022

### **Team Results**

	Date	Opponent		Score	Overall	Conf	Time	Attend
	08/27/2022	Florida A&M	W	56-24	1-0	0-0	3:24	46130
	09/03/2022	at App State	W	63-61	2-0	0-0	4:11	40168
	09/10/2022	at Georgia St.	W	35-28	3-0	0-0	3:29	17687
	09/24/2022	Notre Dame	L	32-45	3-1	0-0	3:30	50500
*	10/01/2022	Virginia Tech	W	41-10	4-1	1-0	3:13	45029
*	10/08/2022	at Miami (FL)	W	27-24	5-1	2-0	3:35	0
*	10/15/2022	at Duke	W	38-35	6-1	3-0	3:36	40004
*	10/29/2022	Pittsburgh	W	42-24	7-1	4-0	3:41	50500
*	11/05/2022	at Virginia	W	31-28	8-1	5-0	3:17	44156
*	11/12/2022	at Wake Forest	W	36-34	9-1	6-0	3:40	31346



### 2022-23 North Carolina Football Overall Team Statistics All games

### **Team Statistics**

	UNC	OPP
Scoring	401	313
Points per game	40.1	31.3
Points Off Turnovers	43	27
First Downs	261	247
Rushing	90	103
Passing	152	120
Penalty	19	24
Rushing Yardage	1639	1791
Yards gained rushing	1866	1952
Yards lost rushing	227	161
Rushing attempts	365	386
Average per rush	4.5	4.6
Average per game	163.9	179.1
TDs Rushing	19	20
Passing Yardage	3416	2818
Comp-Att-Int	254-369-3	224-353-7
Average per pass	9.3	8.0
Average per catch	13.4	12.6
Average per game	341.6	281.8
TDs Passing	34	22
Total offense	5055	4609
Total plays	734	739
Average per play	6.9	6.2
Average per game	505.5	460.9
Kick returns: #-Yards	16-340	18-399
Punt returns: #-Yards	11-171	14-110
Int returns: #-Yards	7-67	3-1
Kick return average	21.3	22.2
Punt return average	15.5	7.9
Int return average	9.6	0.3
Fumbles-Lost	13-6	7-4
Penalties-Yards	69-611	67-554
Average per game	61.1	55.4
Punts-Yards	32-1488	41-1782
Average per punt	46.5	43.5
Net punt average	41.8	37.3
Kickoffs-Yards	72-4549	58-3380
Average per kick	63.2	58.3
Net kick average	39.3	35.7
Time of possession / game	29:08	29:46
3rd-down conversion	70/136	56/136
3rd-down pct	51%	41%
4rd-down conversion	16/25	12/24





### 2022-23 North Carolina Football Overall Team Statistics All games

Page 2/2 **as of Nov 13, 2022** 

	UNC	OPP
4rd-down pct	64%	50%
Sacks by-Yards	15-114	26-132
Misc Yards	0	0
Touchdowns scored	54	42
Field goals - attempts	9-11	7-12
On-Side kicks	0-0	0-2
Red-zone scores	(43-49) 88%	(29-34) 85%
Red-zone touchdowns	(37-49) 76%	(26-34) 76%
PAT-attempts	(48-49) 98%	(38-38) 100%
2-point conversion-attempts	(1-5) 20%	(1-4) 25%
Attendance	192159	173361
Games / Avg per game	4/48040	6/28894
Neutral site games	-	0/0

# **Score by Periods**

Team	1st	2nd	3rd	4th	ОТ	TOT
North Carolina	83	121	94	103	0	401
Opponents	55	114	69	75	0	313





### 2022-23 North Carolina Football Individual Statistics All games

Page 1/3 as of Nov 13, 2022

Rushing

Player	gp	att	gain	loss	net	avg	td	lg	avg/g
Drake Maye	10	133	739	155	584	4.4	5	42	58.4
Omarion Hampton	8	78	381	23	358	4.6	6	58	44.8
Elijah Green	10	59	282	14	268	4.5	5	46	26.8
Caleb Hood	7	43	257	7	250	5.8	0	71	35.7
George Pettaway	8	19	98	9	89	4.7	2	29	11.1
D.J. Jones	9	19	89	1	88	4.6	1	21	9.8
Jacolby Criswell	3	2	20	0	20	10.0	0	17	6.7
Team	10	12	0	18	-18	-1.5	0	0	-1.8
Total	10	365	1866	227	1639	4.5	19	71	163.9
Opponents	10	386	1952	161	1791	4.6	20	74	179.1

## **Passing**

Player	gp	effic	comp-att-int	pct	yds	td	lg	avg/g
Drake Maye	10	178.9	253-361-3	70.1	3412	34	80	341.2
Jacolby Criswell	3	26.7	1-5-0	20.0	4	0	4	1.3
Kobe Paysour	9	0.0	0-1-0	0.0	0	0	0	0.0
Team	10	0.0	0-2-0	0.0	0	0	0	0.0
Total	10	175.4	254-369-3	68.8	3416	34	80	341.6
Opponents	10	147.1	224-353-7	63.5	2818	22	60	281.8

### Receiving

Player	gp	no.	yds	avg	td	lg	avg/g
Josh Downs	8	74	847	11.4	11	43	105.9
Antoine Green	7	30	678	22.6	6	80	96.9
Bryson Nesbit	10	23	342	14.9	3	35	34.2
Kamari Morales	10	22	267	12.1	4	55	26.7
Kobe Paysour	9	21	220	10.5	3	28	24.4
J.J. Jones	10	18	362	20.1	2	74	36.2
Gavin Blackwell	10	14	171	12.2	1	36	17.1
Caleb Hood	7	13	119	9.2	1	22	17.0
John Copenhaver	10	11	197	17.9	0	47	19.7
D.J. Jones	9	9	85	9.4	1	42	9.4
Elijah Green	10	8	74	9.3	1	22	7.4
Omarion Hampton	8	6	40	6.7	1	15	5.0
George Pettaway	8	4	10	2.5	0	11	1.3
Justin Olson	8	1	4	4.0	0	4	0.5
Total	10	254	3416	13.4	34	80	341.6
Opponents	10	224	2818	12.6	22	60	281.8

### **Punt Returns**

Player	no.	yds	avg	td	lg
Josh Downs	6	107	17.8	0	38
Cam'Ron Kelly	5	64	12.8	0	26
Total	11	171	15.5	0	38
Opponents	14	110	7.9	0	26

## Interceptions

Player	no.	yds	avg	td	lg
Cedric Gray	2	30	15.0	0	17
Storm Duck	2	14	7.0	0	14
Cam'Ron Kelly	1	23	23.0	0	23
DeAndre Boykins	1	0	0.0	0	0
Will Hardy	1	0	0.0	0	0
Total	7	67	9.6	0	23
Opponents	3	1	0.3	0	1

### **Kick Returns**

Player	no.	yds	avg	td	lg
Omarion Hampton	7	151	21.6	0	36
George Pettaway	2	54	27.0	0	29
Will Hardy	2	50	25.0	0	36
Antoine Green	1	20	20.0	0	20
Jalen Brooks	1	7	7.0	0	7
Elijah Green	1	14	14.0	0	14
Bryson Nesbit	1	43	43.0	1	43
Randy Caldwell	1	1	1.0	0	1
Total	16	340	21.3	1	43
Opponents	18	399	22.2	0	47

### **Fumble Returns**

Player	no.	yds	avg	td	lg
Giovanni Biggers	1	0	0.0	0	0
Cedric Gray	1	0	0.0	0	0
DeAndre Boykins	1	0	0.0	0	0
Will Hardy	1	0	0.0	0	0
Total	4	0	0.0	0	0
Opponents	6	0	0.0	0	0





### 2022-23 North Carolina Football Individual Statistics All games

Page 2/3 as of Nov 13, 2022

### Scoring

				PAT					
Player	td	fg	kick	rush	rcv	pass	dxp	saf	pts
Noah Burnette	-	9-11	48-49	-	-	-	-	-	75
Josh Downs	11	-	-	-	-	-	-	-	66
Omarion Hampton	7	-	-	-	-	-	-	-	42
Antoine Green	6	-	-	-	-	-	-	-	36
Elijah Green	6	-	-	-	-	-	-	-	36
Drake Maye	5	-	-	1	-	-	-	-	32
Kamari Morales	4	-	-	-	-	-	-	-	24
Bryson Nesbit	4	-	-	-	-	-	-	-	24
Kobe Paysour	3	-	-	-	-	-	-	-	18
D.J. Jones	2	-	-	-	-	-	-	-	12
J.J. Jones	2	-	-	-	-	-	-	-	12
George Pettaway	2	-	-	-	-	-	-	-	12
Caleb Hood	1	-	-	-	-	-	-	-	6
Gavin Blackwell	1	-	-	-	-	-	-	-	6
Total	54	9-11	48-49	1	0	0	0	0	401
Opponents	42	7-12	38-38	0	1	1	0	0	313

### **Field Goals**

Player	fg	pct.	01-19	20-29	30-39	40-49	50-99	lg	blk
Noah Burnette	9-11	81.8	1-1	1-1	3-4	4-4	0-1	47	0
Opponents	7-12	58.3	0-0	0-0	3-3	4-7	0-2	47	1

#### **FG Sequence**

. O Sequence		*
Team Name	North Carolina	Opponents
App State	(47),(44)	51
Virginia Tech	(44),(21),39	(34)
Miami (FL)	(38),(19)	53,(38)
Duke	(45),52	43
Virginia	(35)	
Wake Forest	(33)	
Florida A&M		(35)
Georgia St.		(45),44,(45)
Notre Dame		44,(40)
Pittsburgh		(47)

Numbers in (parentheses) indicate field goal was made

### **Total Offense**

Player	g	plays	rush	pass	total	avg/g
Drake Maye	10	494	584	3412	3996	399.6
Omarion Hampton	8	78	358	0	358	44.8
Elijah Green	10	59	268	0	268	26.8
Caleb Hood	7	43	250	0	250	35.7
George Pettaway	8	19	89	0	89	11.1
D.J. Jones	9	19	88	0	88	9.8
Jacolby Criswell	3	7	20	4	24	8.0
Team	10	0	-18	0	-18	-1.8
Total	10	734	1639	3416	5055	505.5
Opponents	10	739	1791	2818	4609	460.9

### **Punting**

Player	no.	yds	avg	lg	tb	fc	i20	50+	blk
Ben Kiernan	31	1474	47.5	70	2	7	11	10	0
Cole Maynard	1	14	14.0	14	0	0	0	0	0
Total	32	1488	46.5	70	2	7	11	10	0
Opponents	41	1782	43.5	58	4	13	18	10	0

### Kickoffs

KICKOIIS								
Player	no.	yds	avg	tb	ob	retn	net	ydln
Noah Burnette	40	2552	63.8	22	1			
Jonathan Kim	32	1997	62.4	27	0			
Total	72	4549	63.2	49	1	18	39.3	25
Opponents	58	3380	58.3	32	2	17	35.7	29





### 2022-23 North Carolina Football Individual Statistics All games

Page 3/3 **as of Nov 13, 2022** 

### **All Purpose**

Player	g	rush	rcv	pr	kr	ir	total	avg/g
Josh Downs	8	0	847	107	0	0	954	119.3
Antoine Green	7	0	678	0	20	0	698	99.7
Drake Maye	10	584	0	0	0	0	584	58.4
Omarion Hampton	8	358	40	0	151	0	549	68.6
Bryson Nesbit	10	0	342	0	43	0	385	38.5
Caleb Hood	7	250	119	0	0	0	369	52.7
J.J. Jones	10	0	362	0	0	0	362	36.2
Elijah Green	10	268	74	0	14	0	356	35.6
Kamari Morales	10	0	267	0	0	0	267	26.7
Kobe Paysour	9	0	220	0	0	0	220	24.4
John Copenhaver	10	0	197	0	0	0	197	19.7
D.J. Jones	9	88	85	0	0	0	173	19.2
Gavin Blackwell	10	0	171	0	0	0	171	17.1
George Pettaway	8	89	10	0	54	0	153	19.1
Cam'Ron Kelly	10	0	0	64	0	23	87	8.7
Will Hardy	10	0	0	0	50	0	50	5.0
Cedric Gray	10	0	0	0	0	30	30	3.0
Jacolby Criswell	3	20	0	0	0	0	20	6.7
Storm Duck	10	0	0	0	0	14	14	1.4
Jalen Brooks	10	0	0	0	7	0	7	0.7
Justin Olson	8	0	4	0	0	0	4	0.5
Randy Caldwell	10	0	0	0	1	0	1	0.1
Team	10	-18	0	0	0	0	-18	-1.8
Total	10	1639	3416	171	340	67	5633	563.3
Opponents	10	1791	2818	110	399	1	5119	511.9



### 2022-23 North Carolina Football Overall Defense Statistics All games

### **Team Defense**

				Та	ckles		Sacks	Pass	defen	se	Fumb	les	blk	cd
##	Player	gp	ua	а	tot	tfl/yds	no-yds	int-yds	brup	qbh	fr-yds	ff	kick	saf
33	Cedric Gray	10	61	47	108	7.5-15	1-7	2-30	4	3	1-0	2		
23	Power Echols	10	57	22	79	4.5-24	2-19		1	6				
27	Giovanni Biggers	10	27	27	54	0.5-2			2		1-0			
16	DeAndre Boykins	10	32	12	44	3.5-27	2-21	1-0	5	1	1-0			
9	Cam'Ron Kelly	10	23	19	42	0.5-1		1-23	1					
3	Storm Duck	10	30	8	38	1-3		2-14	8					
98	Kevin Hester Jr.	10	12	25	37	0.5-1								
1	Tony Grimes	10	25	9	34				7			1		
5	Jahvaree Ritzie	10	11	22	33	1.5-10	1-9			3				
7	Noah Taylor	8	14	14	28	6-24	3.5-19		2	2				
25	Kaimon Rucker	10	13	13	26	6-24	2.5-18			3		2		
10	Desmond Evans	8	12	13	25	1-4				3				
8	Myles Murphy	10	8	12	20	0.5-1			1				1	
2	Don Chapman	7	9	8	17				2					
31	Will Hardy	10	9	7	16			1-0			1-0	1		
17	Chris Collins	10	7	8	15	0.5-0				1				
51	Raymond Vohasek	5	6	8	14	1-1			2					
11	RaRa Dillworth	8	4	9	13	1.5-13	1-12							
4	Travis Shaw	9	7	4	11				2					
24	Malaki Hamrick	7	4	4	8					1				
45	Jake Harkleroad	10	3	5	8									
13	Obi Egbuna	10	4	3	7									
6	Lejond Cavazos	7	2	5	7				1					
14	Dontae Balfour	3	5	1	6									
44	Randy Caldwell	10	3	2	5	1-8	1-8							
93	Jacolbe Cowan	8	2	2	4	1-1	1-1							
41	Kedrick Bingley-Jones	8	1	2	3									
55	Keeshawn Silver	3	1	2	3									
15	DeAndre Hollins	10	1	2	3									
32	Sebastian Cheeks	3	1	2	3									
21	Elijah Green	10	2	1	3									
18	Bryson Nesbit	10	1	1	2									
61	Drew Little	9		2	2									
36	Jalen Brooks	10	1		1									
81	John Copenhaver	10		1	1									
98	Noah Burnette	10	1		1									
29	Marcus Allen	9		1	1									
64	Malik McGowan	10		1	1									
91	Ben Kiernan	10	1		1									
	Totals	10	400	324	724	38-159	15-114	7-67	38	23	4-0	6	1	0
	Opponents	10	401	272	673	57-210	26-132	3-1	27	32	6-0	11	0	0



### 2022-23 North Carolina Football Team Game-by-Game All games

Page 1/1 as of Nov 13, 2022

			Rushii	ng			Receiv	ing		Pas	ssing			Kid	k Re	tur	ns	Pui	nt Re	tur	ns	tot
Date	Opponent	no.	yds	td	lg	no.	yds	td	lg	cmp-att-int	yds	td	lg	no.	yds	td	lg	no.	yds	td	lg	off
08/27/2022	Florida A&M	40	314	3	46	29	294	5	33	29-38-0	294	5	33	2	51	0	29	2	35	0	26	608
09/03/2022	at App State	35	215	3	71	24	352	4	42	24-36-0	352	4	42	1	43	1	43	0	0	0	0	567
09/10/2022	at Georgia St.	44	183	3	58	19	284	2	55	19-24-1	284	2	55	2	22	0	22	3	35	0	17	467
09/24/2022	Notre Dame	28	66	0	15	17	301	5	80	17-32-0	301	5	80	2	25	0	18	1	3	0	3	367
10/01/2022	Virginia Tech	32	160	2	35	27	367	3	35	27-41-0	367	3	35	0	0	0	0	1	16	0	16	527
10/08/2022	at Miami (FL)	43	161	1	33	19	309	2	74	19-28-2	309	2	74	1	36	0	36	0	0	0	0	470
10/15/2022	at Duke	35	156	2	20	28	380	3	53	28-39-0	380	3	53	1	24	0	24	1	2	0	2	536
10/29/2022	Pittsburgh	30	86	1	15	34	388	5	50	34-45-0	388	5	50	1	14	0	14	1	23	0	23	474
11/05/2022	at Virginia	40	162	2	26	26	293	2	32	26-37-0	293	2	32	2	49	0	29	2	57	0	38	455
11/12/2022	at Wake Forest	38	136	2	24	31	448	3	45	31-49-0	448	3	45	4	76	0	36	0	0	0	0	584
North Caro	lina	365	1639	19	71	254	3416	34	80	254-369-3	3416	34	80	16	340	1	43	11	171	0	38	5055
Opponents		386	1791	20	74	224	2818	22	60	224-353-7	2818	22	60	18	399	0	47	14	110	0	26	4609

## **North Carolina Averages**

Games	Avg/ rush	Avg/ catch	Pass effic	KR avg	PR avg	All purpose avg/game	Total offense avg/game
10	4.5	13.4	175.4	21.3	15.5	563.3	505.5

			Т	ackle	S	Sacks	Fu	mble	Pass I	Defe	nse	blkd	PAT at	ttemp	ots		off	
Date	Opponent	ua	a	total	tfl-yds	no-yds	ff	fr-yds	int-yds	qbh	brup	kick	kick	rush	rcv	saf	t/o	pts
08/27/2022	Florida A&M	41	22	63	6.0-35	3-28	1	1-0	1-14	2	3	0	8-8	0	0	0	14	56
09/03/2022	at App State	33	52	85	2.0-6	1-5	0	0-0	1-13	1	1	0	7-7	1	0	0	3	63
09/10/2022	at Georgia St.	51	34	85	6.0-13	2-8	1	0-0	0-0	0	2	1	5-5	0	0	0	0	35
09/24/2022	Notre Dame	45	44	89	4.0-12	1-7	1	1-0	0-0	2	4	0	2-2	0	0	0	6	32
10/01/2022	Virginia Tech	42	24	66	3.0-12	2-9	0	0-0	1-17	3	5	0	5-5	0	0	0	7	41
10/08/2022	at Miami (FL)	50	20	70	5.0-21	2-12	1	1-0	1-0	5	1	0	3-3	0	0	0	3	27
10/15/2022	at Duke	35	34	69	3.0-19	1-14	0	0-0	1-0	1	6	0	5-5	0	0	0	0	38
10/29/2022	Pittsburgh	30	28	58	5.0-17	1-10	1	1-0	0-0	6	6	0	6-6	0	0	0	7	42
11/05/2022	at Virginia	34	32	66	2.0-8	1-7	0	0-0	1-0	0	6	0	4-4	0	0	0	0	31
11/12/2022	at Wake Forest	39	34	73	2.0-16	1-14	1	0-0	1-23	3	4	0	3-4	0	0	0	3	36
North Caro	lina	400	324	724	38.0-159	15-114	6	4-0	7-67	23	38	1	48-49	1	0	0	43	401
Opponents		401	272	673	57.0-210	26-132	11	6-0	3-1	32	27	0	38-38	0	1	0	27	313

					Punt	ing					Field	l Goa	ls		Kic	koffs		
Date	Opponent	no.	yds	avg	long	blkd	tb	fc	50+	i20	md-att	long	blkd	no.	yds	avg	tb	ob
08/27/2022	Florida A&M	2	99	49.5	50	0	0	1	1	1	0-0	0	0	9	580	64.4	8	0
09/03/2022	at App State	2	92	46.0	50	0	0	0	1	0	2-2	47	0	11	715	65.0	8	0
09/10/2022	at Georgia St.	5	271	54.2	70	0	0	1	2	2	0-0	0	0	7	380	54.3	7	0
09/24/2022	Notre Dame	5	242	48.4	54	0	0	1	2	1	0-0	0	0	5	322	64.4	4	0
10/01/2022	Virginia Tech	4	135	33.8	47	0	0	2	0	0	2-3	44	0	7	455	65.0	5	0
10/08/2022	at Miami (FL)	2	81	40.5	47	0	0	1	0	1	2-2	38	0	6	384	64.0	1	0
10/15/2022	at Duke	2	94	47.0	48	0	0	0	0	1	1-2	45	0	7	455	65.0	6	0
10/29/2022	Pittsburgh	4	184	46.0	52	0	0	0	2	3	0-0	0	0	7	443	63.3	5	0
11/05/2022	at Virginia	3	165	55.0	64	0	2	0	2	1	1-1	35	0	6	388	64.7	3	1
11/12/2022	at Wake Forest	3	125	41.7	45	0	0	1	0	1	1-1	33	0	7	427	61.0	2	0
North Caro	lina	32	1488	46.5	70	0	2	7	10	11	9-11	47	0	72	4549	63.2	49	1
Opponents		41	1782	43.5	58	0	4	13	10	18	7-12	47	1	58	3380	58.3	32	2



## 2022-23 North Carolina Football Opponents Game-by-Game All games

Page 1/1 as of Nov 13, 2022

			Rushii	ng			Receiv	ing		Pas	ssing			Kid	k Re	tur	ns	Pu	nt Re	tur	'ns	tot
Date	Opponent	no.	yds	td	lg	no.	yds	td	lg	cmp-att-int	yds	td	lg	no.	yds	td	lg	no.	yds	td	lg	off
08/27/2022	Florida A&M	27	56	1	21	28	279	2	23	28-39-1	279	2	23	1	17	0	17	1	1	0	1	335
09/03/2022	at App State	43	288	3	52	25	361	6	41	25-36-1	361	6	41	3	89	0	47	2	25	0	18	649
09/10/2022	at Georgia St.	54	235	0	20	16	186	3	49	16-24-0	186	3	49	0	0	0	0	1	0	0	0	421
09/24/2022	Notre Dame	51	287	3	29	24	289	3	34	24-34-0	289	3	34	0	0	0	0	3	43	0	17	576
10/01/2022	Virginia Tech	35	99	1	25	20	174	0	34	20-35-1	174	0	34	2	40	0	22	1	5	0	5	273
10/08/2022	at Miami (FL)	24	42	0	9	42	496	3	41	42-57-1	496	3	41	5	115	0	27	1	6	0	6	538
10/15/2022	at Duke	42	297	4	74	20	245	1	30	20-31-1	245	1	30	1	26	0	26	1	3	0	3	542
10/29/2022	Pittsburgh	30	131	3	22	14	236	0	50	14-31-0	236	0	50	2	35	0	19	3	13	0	26	367
11/05/2022	at Virginia	39	186	4	15	17	232	0	40	17-35-1	232	0	40	2	48	0	34	0	0	0	0	418
11/12/2022	at Wake Forest	41	170	1	20	18	320	4	60	18-31-1	320	4	60	2	29	0	17	1	14	0	14	490
Opponents		386	1791	20	74	224	2818	22	60	224-353-7	2818	22	60	18	399	0	47	14	110	0	26	4609
North Caro	lina	365	1639	19	71	254	3416	34	80	254-369-3	3416	34	80	16	340	1	43	11	171	0	38	5055

**Opponents Averages** 

Games	Avg/ rush	Avg/ catch	Pass effic	KR avg	PR avg	All purpose avg/game	Total offense avg/game
10	4.6	12.6	147.1	22.2	7.9	511.9	460.9

			1	ackle	S	Sacks	Fu	mble	Pass I	Defe	nse	blkd	PAT at	ttemp	ots		off	
Date	Opponent	ua	a	total	tfl-yds	no-yds	ff	fr-yds	int-yds	qbh	brup	kick	kick	rush	rcv	saf	t/o	pts
08/27/2022	Florida A&M	51	22	73	4.0-10	0-0	1	0-0	0-0	2	3	0	3-3	0	0	0	0	24
09/03/2022	at App State	31	32	63	5.0-13	3-9	2	1-0	0-0	3	2	0	7-7	0	0	0	7	61
09/10/2022	at Georgia St.	43	30	73	7.0-21	3-10	2	2-0	1-0	2	1	0	2-2	0	1	0	3	28
09/24/2022	Notre Dame	30	22	52	7.0-30	3-20	1	1-0	0-0	3	3	0	6-6	0	0	0	7	45
10/01/2022	Virginia Tech	40	22	62	6.0-12	0-0	2	0-0	0-0	5	3	0	1-1	0	0	0	0	10
10/08/2022	at Miami (FL)	43	18	61	9.0-28	5-22	0	0-0	2-1	1	4	0	3-3	0	0	0	3	24
10/15/2022	at Duke	31	34	65	4.0-26	3-18	2	2-0	0-0	2	2	0	5-5	0	0	0	7	35
10/29/2022	Pittsburgh	47	12	59	5.0-17	2-11	1	0-0	0-0	3	2	0	3-3	0	0	0	0	24
11/05/2022	at Virginia	41	32	73	5.0-22	4-21	0	0-0	0-0	5	0	0	4-4	0	0	0	0	28
11/12/2022	at Wake Forest	44	48	92	5.0-31	3-21	0	0-0	0-0	6	7	0	4-4	0	0	0	0	34
Opponents		401	272	673	57.0-210	26-132	11	6-0	3-1	32	27	0	38-38	0	1	0	27	313
North Caro	lina	400	324	724	38.0-159	15-114	6	4-0	7-67	23	38	1	48-49	1	0	0	43	401

					Punt	ing					Field	l Goa	ls		Kic	koffs		
Date	Opponent	no.	yds	avg	long	blkd	tb	fc	50+	i20	md-att	long	blkd	no.	yds	avg	tb	ob
08/27/2022	Florida A&M	5	228	45.6	52	0	0	1	3	3	1-1	35	0	5	320	64.0	2	1
09/03/2022	at App State	1	38	38.0	38	0	0	1	0	0	0-1	0	0	10	535	53.5	7	0
09/10/2022	at Georgia St.	9	397	44.1	57	0	1	2	2	4	2-3	45	1	6	385	64.2	4	0
09/24/2022	Notre Dame	1	54	54.0	54	0	0	0	1	1	1-2	40	0	8	477	59.6	4	0
10/01/2022	Virginia Tech	7	297	42.4	58	0	1	2	2	2	1-1	34	0	3	195	65.0	3	0
10/08/2022	at Miami (FL)	2	90	45.0	46	0	0	0	0	2	1-2	38	0	4	208	52.0	1	1
10/15/2022	at Duke	2	85	42.5	47	0	0	1	0	2	0-1	0	0	6	385	64.2	4	0
10/29/2022	Pittsburgh	6	242	40.3	46	0	0	3	0	3	1-1	47	0	5	301	60.2	4	0
11/05/2022	at Virginia	5	219	43.8	52	0	2	1	2	0	0-0	0	0	5	273	54.6	3	0
11/12/2022	at Wake Forest	3	132	44.0	49	0	0	2	0	1	0-0	0	0	6	301	50.2	0	0
Opponents	}	41	1782	43.5	58	0	4	13	10	18	7-12	47	1	58	3380	58.3	32	2
North Caro	lina	32	1488	46.5	70	0	2	7	10	11	9-11	47	0	72	4549	63.2	49	1





### 2022-23 North Carolina Football Red-Zone Results All games

Page 1/1 as of Nov 13, 2022

## **North Carolina Inside Opponent Red-Zone**

				Times	Times	Total		Rush	Pass	FGs	F	ailed t	0 S	core in	side	RZ
Date	Opponent		Score	In RZ	Scored	Pts	TDs	TDs	TDs	Made	FGA	Down	Int	Fumb	Half	Game
08/27/2022	Florida A&M	W	56-24	5	4	28	4	1	3	0	0	0	0	0	0	1
09/03/2022	at App State	W	63-61	4	4	29	4	2	2	0	0	0	0	0	0	0
09/10/2022	at Georgia St.	W	35-28	2	2	14	2	2	0	0	0	0	0	0	0	0
09/24/2022	Notre Dame	L	32-45	3	3	20	3	0	3	0	0	0	0	0	0	0
10/01/2022	Virginia Tech	W	41-10	5	5	31	4	2	2	1	1	0	0	0	0	0
10/08/2022	at Miami (FL)	W	27-24	5	4	20	2	1	1	2	2	1	0	0	0	0
10/15/2022	at Duke	W	38-35	6	6	38	5	2	3	1	1	0	0	0	0	0
10/29/2022	Pittsburgh	W	42-24	6	5	35	5	1	4	0	0	0	0	0	0	1
11/05/2022	at Virginia	W	31-28	5	4	24	3	2	1	1	1	0	0	0	0	1
11/12/2022	at Wake Forest	W	36-34	8	6	36	5	2	3	1	1	1	0	0	0	1
	Totals 43 of 49	8) (8	7.8%)	49	43	275	37	15	22	6	6	2	0	0	0	4

### **Opponents Inside North Carolina Red-Zone**

- p p	moide more				:	-	:		:							
				Times	Times	Total		Rush	Pass	FGs	F	ailed t	o so	ore in	side	RZ
Date	Opponent		Score	In RZ	Scored	Pts	TDs	TDs	TDs	Made	FGA	Down	Int	Fumb	Half	Game
08/27/2022	Florida A&M	W	56-24	3	3	17	2	1	1	1	1	0	0	0	0	0
09/03/2022	App State	W	63-61	3	3	21	3	1	2	0	0	0	0	0	0	0
09/10/2022	Georgia St.	W	35-28	1	1	7	1	0	1	0	0	0	0	0	0	0
09/24/2022	Notre Dame	L	32-45	5	4	28	4	3	1	0	0	0	0	1	0	0
10/01/2022	Virginia Tech	W	41-10	2	2	10	1	1	0	1	1	0	0	0	0	0
10/08/2022	Miami (FL)	W	27-24	5	4	24	3	0	3	1	1	1	0	0	0	0
10/15/2022	Duke	W	38-35	5	3	21	3	2	1	0	1	1	0	0	0	0
10/29/2022	Pittsburgh	W	42-24	2	2	14	2	2	0	0	0	0	0	0	0	0
11/05/2022	Virginia	W	31-28	4	4	28	4	4	0	0	0	0	0	0	0	0
11/12/2022	Wake Forest	W	36-34	4	3	21	3	1	2	0	0	1	0	0	0	0
	Totals 29 of 3	34 (8	35.3%)	34	29	191	26	15	11	3	4	3	0	1	0	0

