# GEORGIA TECH

126<sup>™</sup> SEASON • 32 NCAA REGIONAL APPEARANCES • 3 COLLEGE WORLD SERIES APPEARANCES • 9 ACC CHAMPIONSHIPS

2021 Official Game Notes | RamblinWreck.com | Contact: Andrew Clausen • aclausen@athletics.gatech.edu • (678) 764-0867

#### **GEORGIA TECH BY THE NUMBERS**

Overall Record	29-22
ACC Record	21-15
at Mac Nease Baseball Park	15-13
Road Games	13-8
Neutral Site Games	1-1
Streak	W1
Last 10 Games	6-4

#### **2021 SCHEDULE / RESULTS**

2021 SCHEDULE / RESULTS			
DATE	OPPONENT	TV	TIME/RESULT
FEB. 19	<b>EASTERN KENTUCKY</b>	<b>ACCNX</b>	W, 12-6
FEB. 20	<b>EASTERN KENTUCKY</b>	<b>ACCNX</b>	L, 9-6
FEB. 21	<b>EASTERN KENTUCKY</b>	<b>ACCNX</b>	W, 7-1
FEB. 24	MERCER	ACCN	W, 7-3
Feb. 26	at #8 NC State*	ACCNX	W, 9-2
Feb. 27	at #8 NC State*	ACCNX	W, 8-3
Feb. 28	at #8 NC State*	ACCNX	W, 8-4
MAR. 3	GEORGIA STATE	ACCNX	L, 10-1
MAR. 5	#1 LOUISVILLE*	ACCNX	L, 13-6
MAR. 6	#1 LOUISVILLE*	ACCNX	W, 19-6
MAR. 7	#1 LOUISVILLE*	ACCN	W, 13-9
MAR. 12	PITTSBURGH*	ACCN	L, 11-9
MAR. 13	PITTSBURGH*	ACCN	W, 5-3
MAR. 14	PITTSBURGH*	ACCNX	L, 18-12
MAR. 17	GEORGIA SOUTHERN	ACCN	PPD
Mar. 19	at Wake Forest*	ACCNX	L, 6-2
Mar. 20	at Wake Forest* at Wake Forest*	ACCNX	W, 3-1
Mar. 21 Mar. 26	at Duke*	ACCNX	W, 8-1 W, 5-2
Mar. 27	at Duke*	ACCN ACCN	w, 5-2 W, 3-0
Mar. 28	at Duke*	ACCNX	vv, 3-0 L, 9-7
APR. 1	VIRGINIA*	ACCNX	W. 6-5
APR. 2	VIRGINIA*	ACCNX	L, 8-2
APR. 3	VIRGINIA*	ACCNX	L, 11-4
APR. 6	USC UPSTATE	ACCNX	L, 9-3
Apr. 9	at #12 Notre Dame*	ACCNX	L, 10-9
Apr. 10	at #12 Notre Dame*	ACCNX	L, 7-0
Apr. 11	at #12 Notre Dame*	ACCNX	W, 4-2
APR. 13	AUBURN	ACCN	L, 7-3
Apr. 16	at #12 Virginia Tech*	ACCNX	W, 15-11
Apr. 17	at #12 Virginia Tech*	ACCNX	L, 7-0
Apr. 18	at #12 Virginia Tech*	ACCNX	W, 11-4
Apr. 20	at Georgia State	ESPN+	W, 7-2
APR. 23	#17 FLORIDA STATE*	ACCNX	L, 9-0
APR. 24	#17 FLORIDA STATE*	ACCNX	L, 13-10
APR. 25	#17 FLORIDA STATE*	ACCNX	W, 9-8
Apr. 27	at #20 Georgia	SECN	W, 7-5
APR. 30	KENNESAW STATE	ACCNX	L, 5-1
MAY 1	KENNESAW STATE	ACCNX	W, 13-5
May 2	at Kennesaw State	YouTube	L, 10-5
MAY 7	CLEMSON*	ACCNX	W, 6-1
MAY 8	CLEMSON*	RSN	W, 6-5
MAY 9	CLEMSON* at Miami*	RSN ACCNIV	W, 9-8
May 14 May 15	at Miami*	ACCNX ACCNX	W, 14-3 L, 10-3
	at Miami*	ACCNX	L, 10-3 L, 5-4
May 16 MAY 18	GEORGIA	ACCNX	L, 3-4 W, 7-6 (14)
MAY 20	UNC*	ACCNX	L, 3-2
MAY 21	UNC*	ACCNX	W, 10-9
MAY 22	UNC*	ACCNX	W, 10-6
May 26	vs. Clemson^	RSN	L, 11-5
May 27	vs. Louisville^	RSN	W, 9-8 (12)
May 29	vs. NC State^	ACCN	5:00 PM
May 30	ACC Championship Game		12:00 PM
Home Games -			onshin (Charlotte N.C.)

Home Games = Gold all caps \* ACC games ^ ACC Championship (Charlotte, N.C.)


Ranks for past/current games = highest ranking at time of game Ranks for future games = highest ranking currently

### GAMES 52-53: MAY 29-30 AT ACC CHAMPIONSHIP | CHARLOTTE, N.C.



#### **GEORGIA TECH YELLOW JACKETS**

Record	29-22 (21-15 ACC)
Ranking	17 (CB)
Last Season	11-5 (2-1 ACC)
Head Coach	Danny Hall
Career Record 1,3	310-695-1 (34th season)
Record at GT 1.	102-578-1 (28th season)



# 2021 ACC CHAMPIONSHIP - SEMIFINALS -

vs. NC State - Saturday, May 29 - 5 PM TBA - Sunday, May 30 - 12 PM

#### **MATCHUPS AT A GLANCE**

NCSU	OFFENSE	GT	NCSU	PITCHING/DEF.	GT
				ERA	
.501	Slugging	463	393.0	IP	458.0
.373	On-Base Pct	377	3	Complete Games	0
80	Doubles	118	10	Saves	15
13	Triples	12	2.46	K/BB	1.78
74	Home Runs	61	.246	OBA	272
192	Walks	235	28	Errors	66
62-77	SB-SBA	28-39	27	Double Plays	32

#### **PROBABLE PITCHERS**

SAT: GT TBA vs. NCSU TBA SUN: GT TBA vs. TBA TBA

#### **GAME COVERAGE**

Date	TV/Stream	Play-by-Play	Analyst	Radio	PxP/Analyst
May 29	ACC Network	Mike Morgan	Gaby Sanchez	WREK 91.1 FM	Wiley Ballard
May 30	ESPN2	Mike Morgan	Gaby Sanchez	WREK 91.1 FM	Wiley Ballard

**Live Stats -** buzz.gt/BSB-Stats21 **Twitter -** @GTBaseball | #TogetherWeSwarm

#### **TOP STORYLINES**

- No. 17 Georgia Tech advances from pool play for the second-straight season, facing NC State in the semifinals of the 2021 ACC Championship on Saturday, May 29.
- Georgia Tech advanced after winning an instant classic over Louisville in 12 innings, never leading until **Andrew Jenkins** RBI double.
- The #CardiacJackets have been on full display in May, playing in seven one-run ballgames in their last 10 games, winning five of them.
- Tech ranks second in the ACC in hitting (.285), first in hits (521) and doubles (118) and on-base percentage (.377) while ranking second in walks (235) and scoring (6.7).
- **Kevin Parada** ranks top-10 nationally with 20 doubles on the year, while **Justyn-Henry Malloy** (45) and **Tres Gonzalez** (39) rank second and fifth, respectively, in the ACC in walks.

- Five Yellow Jackets are hitting .290 or better Parada (.328), **Luke Waddell** (.314), **Andrew Jenkins** (.305), Malloy (.296), and Gonzalez (.292).
- Parada and Waddell both also rank tied for seventh in the league with 65 hits on the year apiece.
- Waddell remains the toughest to strikeout in the ACC and the 13th-toughest nationally, averaging 12.9 at-bats per strikeout this season.
- Tech will look for its stalwart starters LHP **Brant Hurter** (3.74 ERA), **Andy Archer** (5.45 ERA) to be sharp down the stretch.
- True freshman RHP **Marquis Grissom, Jr.** has worked five or more innings in back-to-back starts, holding teams to two or fewer runs.
- RHP **Zach Maxwell** has been tremendous out of the bullpen, working a 3.26 ERA with 54 strikeouts in 30.1 IP.



#### **2021 QUICK FACTS**

#### GENERAL INFORMATION

School	Georgia Institute of Technology (Georgia Tech)
Location	Atlanta, Ga. 30332
Enrollment	32,700
Founded	1885
Nickname	Yellow Jackets, Ramblin' Wreck
Mascot	"Buzz" the Yellow Jacket
Official Colors	Tech Gold and White
Conference	Atlantic Coast Conference (ACC)
President	Dr. Angel Cabrera
<b>Faculty Athletic Re</b>	presentative Dr. Baratunde Cola
<b>Director of Athletic</b>	sTodd Stansbury
Website	www.RamblinWreck.com

#### BASEBALL STAFF (up to date records)

DAGEDALL GIAIT (up to date reco	ius)
Head Coach	Danny Hall
Alma Mater, Year	Miami-Ohio, 1977
Office Phone	(404) 894-5471
Assistant Coach	Danny Borrell (2nd year)
Alma Mater, Year	Wake Forest, 2009
Assistant Coach / Recruiting	James Ramsey (3rd year)
Alma Mater, Year	Florida State, 2012
Volunteer Coach	Zeke Pinkham (1st year)
Alma Mater, Year	Louisville, 2019
Director of Baseball Operations	Nick Ascue
Strength and Conditioning	Steve Tamborra
Athletic Trainer	Paul Wolkoff
Equipment Manager	David McDaniel

#### **HISTORICAL INFORMATION** (up to date records)

ACC Tournament Appearances

Record Since 1895	2,537-1,622-27 (.611)
Record at Russ Chandler Stadium (1985-p	resent) 965-312-1 (.755)
ACC Regular Season Record (1980-present)	558-407-2 (.579)
<b>ACC Regular Season Championships (</b>	Divisional)9
1987, 1993, 1997, 2000, 2004, 2	005, (2011, 2019, 2021)

 ACC Tournament Record
 82-65 (.562)

 ACC Tournament Championships
 9

 1985 1986 1987 1988 2000, 2003, 2005, 2012, 2014

1900, 1900, 1907, 1900, 2000, 2003, 2000, 2012, 2014	ŧ
NCAA Tournament Appearances 32	2
1959, 1971, 1985, 1986, 1987, 1988, 1989, 1990, 1991	,

1992, 1993, 1994, 1995, 1996, 1997, 1998, 2000, 2001, 2002, 2003, 2004, 2005, 2006, 2008, 2009, 2010, 2011, 2012, 2013, 2014, 2016, 2019

College World Series Record......4-5 (.444)

1994 (2nd), 2002 (T-5th), 2006 (T-7th)

#### STADIUM INFORMATION

Name:Mac Neas	e Baseball Park at Russ Chandler Stadium
Year Opened	1985
Last Renovated	2020-21
Capacity	3,718
Dimensions	329-382-390-350-334
Fence Height	10 feet
AddressFowl	er Street & Fifth Street, Atlanta, Ga. 30332

### **2020 TEAM INFORMATION**

Lettermen (R/L)	29/6
Starting Position Players (R/L)	5/3
Starting Pitchers (R/L)	4/1
Newcomers	16

#### **2020 YEAR IN REVIEW**

Overall Record	11-5
ACC Record	2-1
ACC Finish	N/A
ACC Tournament	N/A
Final Ranking	N/A

- In addition to the new name, Georgia Tech is also opening the fruits of the Phase II renovation of Mac Nease Baseball Park at Russ Chandler Stadium, a \$10 million complex that includes climate-controlled batting cages, a state-of-the-art player development center and premium seating.
- In addition to the surplus of seasoned veterans, Georgia Tech boasts an incredible stable of talented youth, posting the No. 4 recruiting class in 2019 and the No. 8 class in 2020, according to *Perfect Game*.

#### 2021 FRESHMEN FROM NO. 8 RECRUITING CLASS

Name	Hometown	Position	
John Anderson	Suwanee, Ga.	INF	
Dawson Brown	Macon, Ga.	RHP	
Jake DeLeo	Norwalk, Conn.	OF	
Brad Grenkoski	Kennesaw, Ga.	OF/RHP	
Marquis Grissom, Jr.	Atlanta, Ga.	RHP	
Tervell Johnson	Atlanta, Ga.	OF	
Kevin Parada	Pasadena, Calif.	С	
Xander Stephens	Lilburn, Ga.	RHP	
Dylan Strickland	Loganville, Ga.	INF	
Hank Thomas	Oxford, Ohio	OF/INF	
Tyler Watson	Johns Creek, Ga.	LHP	

- Perfect Game also ranked both Kevin Parada (No. 6) and Jake DeLeo (No. 33) in its top-35 freshmen rankings.
- Both Grissom and Brown come from terrific Atlanta stock in being the sons of Marquis Grissom and Kevin Brown.
- Grissom is a former Atlanta Braves outfielder who played 17 seasons in the Big Leagues, helping take the Braves to the 1995 World Series.
- A Georgia Tech Hall of Famer, Brown was a six-time allstar and two-time ERA title winner. He helped the Marlins to the 1995 World Series before signing the first \$100 million contact with the LA Dodgers in 1998.

#### 2020 FRESHMEN FROM NO. 4 RECRUITING CLASS

Name	Hometown	Position
Drew Compton	Berkeley Heights, N.J.	INF
Will Coquillard	Pacific Palisades, Calif.	RHP
Jackson Finley	Richmond Hill, Ga.	RHP
John Giesler	Marietta, Ga.	INF
Tres Gonzalez	Sandy Springs, Ga.	0F
Jake Holland	Clermont, Fla.	С
Jadyn Jackson	Sugar Hill, Ga.	INF
Andrew Jenkins	Atlanta, Ga.	INF
Ben King	Calhoun, Ga.	LHP
Zach Maxwell	Acworth, Ga.	RHP
Stephen Reid	Berkeley Heights, N.J.	0F
Josiah Siegel	Woodstock, Ga.	LHP
Dalton Smith	Valdosta, Ga.	LHP
Brody Westbrooks	Cumming, Ga.	RHP

- **Tres Gonzalez** and Maxwell were both selected in the 2019 MLB Draft but chose to attend Georgia Tech. Maxwell was taken in the 30th round by the New York Yankees and Gonzalez was selected in the 37th round by the Dodgers.
- **Drew Compton** ranked 10th in the nation at first base entering 2021 after being rated the fifth-best freshman position freshman last season.

#### STRENGTH-OF-SCHEDULE

- Since the beginning of the 2019 year, head coach Danny Hall has talked frequently about how the non-conference schedule needs to be a test and 2021 is no different.
- One year after having the toughest strength-of-schedule in the Atlantic Coast Conference two years in a row, Tech once again will play many of the top teams in the country.
- In the preseason polls, 10 opponents were ranked in the top 25, including No. 2 Louisville and No. 5 Virginia, who are two of the first three home ACC weekends to the season.

#### **CARDIAC JACKETS**

- Georgia Tech baseball has been in for exciting baseball over the last three seasons, posting a 19-10 record in one-run games.
- Last season, Tech posted a dramatic 4-3 win on Feb. 18 at Georgia Southern and walked off Virginia Tech on Friday night in its lone ACC weekend to finish 2-2.
- Since 2002, Tech has posted a nearly 60-percent win percentage in one-run games (.586).

# GT BASEBALL RECORD IN ONE-RUN GAMES

- SINGE ZUUZ		
Year	Record	Pct.
2021	7-3	.700
2020	2-2	.500
2019	10-5	.667
2018	4-5	.444
2017	3-9	.250
2016	8-5	.615
2015	9-3	.750
2014	8-10	.444
2013	8-6	.571
2012	9-7	.563
2011	5-5	.500
2010	5-2	.714
2009	7-3	.700
2008	9-4	.692
2007	5-5	.500
2006	9-6	.600
2005	9-9	.500
2004	10-5	.667
2003	7-4	.636
2002	10-3	.769
TOTAL	143-101	.586

#### IT STARTS AT HOME...

- "It Starts at Home" has been the offseason motto for Georgia Tech, putting an emphasis on getting victories at Mac Nease Baseball Park at Russ Chandler Stadium after going 26-11 in 2019.
- Since 1985, Tech has won a whopping .755 percent of its games at home (965-312-1).
- Georgia Tech struggled at home this season in a rarity, losing six-straight at home (its most since 1976).
- Tech rebounded and finished 7-1 at home to close the regular season.
- Since 2002, Tech has only hit below .300 at home in two full season 2017 and 2021.
- In 28 games at home in 2021, Tech hit .298.

#### **SERIES HISTORY**

- NC State is Georgia Tech's ninth-most common opponent in the program's history, playing 133 games since 1921.
- Georgia Tech swept the series this season to own a 77-56 all-time advantage.
- The Jackets have needed every inning at times to down the Wolfpack with four of their biggest ninth-inning comebacks in school history coming against NC State.
- Tech overcame a 3-0 ninth-inning deficit against NCSU in the 1991 ACC Tournament to win 4-3, as well as a 3-0 deficit in the 1984 ACC Tournament to win 5-3.
- Tech's longest ACC Tournament game was also against NC State, going five hours and seven minutes against the Wolfpack in 2011, winning 6-5 in 15 innings in Durham.

#### **NEEENCE**

- Through 51 games, Georgia Tech baseball is continuing its annual tradition of being one of the top offensive teams in the country.
- Georgia Tech picked up where it left off the last two season, ranking second in the ACC and 59th nationally with a .285 average.
- Tech is also hitting .298 at home this season (28 games).
- Five Yellow Jackets are hitting .290 or better **Kevin Parada** (.328), **Luke Waddell** (.314), **Andrew Jenkins** (.305), **Justyn-Henry Malloy** (.296), and **Tres Gonzalez** (.292).
- In the month of March, Georgia Tech hit .305, but went cold in April, hitting just .259 in 16 games. Tech is back to hitting .300 through 12 games in May.
- Tech ranks second in the ACC in hitting (.285), first in hits (521) and doubles (118) and on-base percentage (.377) while ranking second in walks (235) and scoring (6.7).
- Looking to continue the Jackets' offensive power will be the likes of Waddell, Reid, Compton, Hall and Parada.
- Preseason second-team all-American Waddell remains one of the top shortstops and table setters in America, earning shortstop of the year semifinalist status in 2019 and leading off Team USA vs. Japan in 2019.
- Compton remains one of the top underclassmen in the country. He finished second on the team with three home runs and 12 RBI, as well as four doubles and triples.
- Hall is a career .300 hitter who started off 2020 slow.
   With the season shortened, Hall got back to work and his slump ended when he hit .500 for the fall offseason.
- One of the deepest rosters in the country, also looking to make a dent at the plate will be Austin Wilhite, Stephen Reid, Jake Holland, Tres Gonzalez and Andrew Jenkins.
- In addition to the elder statesmen, an infusion of youth like **Kevin Parada** and **Jake DeLeo** from Georgia Tech's second-straight top-8 recruiting class proves to provide the Jackets plenty of options.

#### **INFIELDERS**

- Georgia Tech baseball returns perhaps one of the country's elite middle infield combo in shortstop Luke Waddell and second baseman Austin Wilhite.
- Waddell moved to shortstop full-time during the 2019 season but instantly made his way toward becoming a nationally lauded defender, getting named a semifinalist for the Brooks Wallace Shortstop of the Year award.
- Waddell was named a second-team all-American by D1Baseball and named to the preseason Golden Spikes Award watch list during the 2021 preseason.
- Waddell has continued to play the part of table setter, hitting .314 with 65 hits, 11 doubles, six home runs and a triple to reach base at a .413 clip.
- Waddell had a streak of 91-straight games batting leadoff snapped April 11-13 when Gonzalez led off.
- He had his team-best 26-game reached base streak (dating back to last season) snapped against Wake Forest (March 19-21).

- Waddell also showed off his new power at the plate with his first career grand slam on March 7 in a comeback bid vs. Pitt
- Waddell broke a 3-3 tie in the seventh against NC State on Feb. 27 when he launched a three-run homer, his second of the year the first of three-straight home runs.
- Waddell continues to be one of the toughest strikeouts in the nation, leading the ACC and is 13th nationally at 12.4 at-bats per strikeout.
- Waddell was the third-toughest to strikeout in the ACC in 2019 and sports a 10.9:1 at-bat-to-strikeout ratio over the last three seasons (2019-21).

# 2021 HARDEST TO STRIKEOUT (MIN. 100 AB) -- RETURNING PLAYERS' CAREER, ACC

	, , , , , , , , , , , , , , , , , ,				
Rank	Player	School	S0%		
1.	Logan Michaels	Virginia	7.2%		
2.	Sal Frelick	Boston College	8.8%		
3.	Adrian Del Castillo	Miami	9.2%		
4.	Luke Waddell	Georgia Tech	9.3%		
5.	Henry Davis	Louisville	11.0%		
6.	Caleb Roberts	North Carolina	11.2%		
7.	Chris Cappas	Pitt	12.3%		
8.	Brian Dempsey	Boston College	12.8%		
9.	Brendon Rivoli	Virginia	12.8%		
10.	Cody Morissette	Boston College	13.1%		

• Over the last two seasons, Waddell has posted an impressive .419 on-base percentage to be one of the country's elite table-setters.

# 2021 BEST WALK-STRIKEOUT RATIO (MIN. 100 AB) -- RETURNING PLAYERS, ACC

Rank	Player	School	BB/K	
1.	Sal Frelick	Boston College	1.50	
2.	Luke Waddell	Georgia Tech	1.35	
	Caleb Roberts	North Carolina	1.35	
4.	Adrian Del Castillo	Miami (Fla.)	1.34	
5.	Jordan Lala	Miami (Fla.)	1.25	
6.	Sky Duff	Pitt	1.14	
7.	Henry Davis	Louisville	0.96	
	Lucas Dunn	Louisville	0.96	
9.	Jonny Butler	NC State	0.88	
10.	Nick Biddison	Virginia Tech	0.86	

- As the leadoff man, he reached base in a team-best 39 consecutive games toward the end of the 2019 season, the longest on the roster.
- In addition to his prowess at the plate, Waddell is also revered for his defensive ability, getting named the second-best shortstop in the country by *D1Baseball* this preseason.

# TOP 30 SHORTSTOPS, NATIONALLY -- D1BASEBALL

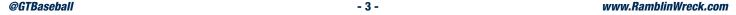
Pos.	Player	School
1.	Matt McLain	UCLA
2.	Luke Waddell	Georgia Tech
3.	Jose Torres	NC State
4.	Branden Comia	Illinois
5.	Cal Conley	Texas Tech
6.	Josh Rivera	Florida
7.	Ethan Murray	Duke
8.	Lucas Dunn	Louisville
9.	Drew Swift	Arizona State
10.	Spencer Schwellenbach	Nebraska

- Waddell spent the 2019 offseason with the USA Baseball Collegiate National Team in Japan, becoming the first Yellow Jacket selected since Derek Dietrich in 2008.
- Waddell helped Team USA to eight wins in Japan, hitting .320 for 16 hits, three doubles and five RBI while playing third base.

### JACKETS IN THE POLLS

JA	IUN	<u>LIJ</u>		IIIL FU	LLJ	
WEEK	BA	СВ	USA	NCBWA	D1	PG
Preseason	22	34	15	18	15	19
Feb. 22	21	-	17	17	15	20
Mar. 1	14	15	13	11	12	10
Mar. 8	7	12	10	13	7	8
Mar. 15	11	20	14	16	12	14
Mar. 22	10	19	13	12	11	10
Mar. 29	9	18	10	12	6	8
Apr. 5	15	22	16	18	15	12
Apr. 12	21	-	21	26	-	20
Apr. 19	20	-	-	30	-	17
Apr. 26	-	-	-	-	-	24
May 3	-	-	-	-	-	-
May 10	-	25	-	-	-	-
May 17	-	26	-	-	-	-
May 25	-	17	-	-	-	-
May 31						

BA = Baseball America, CB = Collegiate Baseball, USA = USA Today,
NCBWA = NCBWA, D1= D1Baseball.com, PG = Perfect Game
NVA = poll not out before release of notes
ry = receiving votes





#### OFFENSI

- To complete the combo, Wilhite remains one of the top second basemen in the country defensively as he opted to return for his second senior season of eligibility.
- Wilhite played in his 200th game as a Yellow Jacket on March 21 and made his 200th start at Georgia Tech a week later on March 28.
- Wilhite is off to a terrific start, both defensively and offensively, hitting .261 in 48 games for 40 hits, nine doubles and two home runs, and 19 RBI.
- Wilhite has been red-hot on the road, ranking third on the team with a blistering .323 average in 18 road games.
- Wilhite continues to be a force in double plays amassing 41 double plays in 2019 and four double plays in 2020.
- Wilhite currently ranks tied-sixth since 2002 in Georgia Tech history with 126 double plays turned in his career.

# MOST DOUBLE PLAYS TURNED, CAREER -- GT HISTORY, SINCE 2002

	,	
DP's	Player	Years
1. 180	Mott Hyde	2011-14
2. 165	Wade Bailey	2015-18
3. 155	Connor Justus	2014-16
4. 153	Thomas Smith	2012-15
5. 142	Tony Plagman	2007-10
6. 127	Austin Wilhite	2017-Present
7. 123	Tyler Greene	2003-05
8. 114	Eric Patterson	2002-04
9. 113	Tristin English	2016-19
10. 104	Whit Robbins	2004-06

• Wilhite is also third since 2002 in program history with 584 assists in his career. Teammate **Luke Waddell** also entered the top 10 this season.

# MOST ASSISTS, CAREER -- GT HISTORY, SINCE 2002

	Assists	Player	Years
1.	698	Mott Hyde	2011-14
2.	622	Wade Bailey	2015-18
3.	591	Austin Wilhite	2017-Present
4.	579	Tyler Greene	2003-05
5.	568	Eric Patterson	2002-04
6.	517	Connor Justus	2014-16
7.	474	Derek Dietrich	2008-10
8.	402	Luke Waddell	2018-Present
9.	367	Michael Fisher	2005-07
10.	366	Jacob Esch	2009-11

• March 28 marked Wilhite's 200th career start at Georgia Tech, ranking third in the program since 2002.

# MOST GAMES STARTED, CAREER -- GT HISTORY, SINCE 2002

2011-14 2013-16 <b>2017-Present</b>
2017-Present
2015-18
2007-10
2003-06
2006-09
2010-13
2011-13
2002-04

- For the first time in his collegiate career, Wilhite worked in relief/closing situations on the mound for Georgia Tech.
- Wilhite made his first appearance of the season on Feb. 26 vs. NC State, finishing out the ninth inning of Game suspension. The inning was clean with two K's.

- He made his debut on March 3, 2020 against Tennessee Tech, working just one inning and touching 91 mph with his fastball.
- Due to the shortened season, Wilhite was limited to just three appearances and 4.0 innings, but dealt a 0.00 ERA and three strikeouts, surrendering only two hits.
- Wilhite also returns as Tech's top base thief, stealing 14 bases over the last two years and getting caught just one.
- **Drew Compton** arrived in style as a true freshman at first base last season.
- Compton was rated as the No. 5 overall recruit in the country by *Perfect Game* and shined early, becoming just the third Yellow Jacket since 2015 to homer in his first plate appearance.

#### PLAYERS TO HOME RUN IN FIRST COLLEGE PLATE APPEARANCE -- GT HISTORY, SINCE 2015

Pos.	Player	Opponent - Year
1B	Drew Compton	St. Peter's - 2020
OF	Michael Guldberg	Dartmouth - 2018
3B	Blake Jackson	St. John's - 2015
	1B OF	1B Drew Compton OF Michael Guldberg

- Compton has started 2021 where he left off 2020, hitting .272 for 43 hits, seven doubles, nine home runs and 29 RBI good for third on the team.
- While Compton has cooled off at the plate over the course of the year, no plate appearance mattered perhaps more then his pinch-hit, two-out at-bat against UNC in the bottom ninth when he hit a walkoff home run for the win.
- Compton is Georgia Tech's leading hitter to return from 2020, finishing the season hitting .321 with 18 hits, four doubles, one triple and three home runs for 12 RBI in just 16 games.
- After rating him as the fifth-best impact freshman among position players and the 12th-best freshman overall last season, D1Baseball continue to laud Compton by ranking him the 10th-best first baseman in the nation.

# TOP 30 FIRST BASEMEN, NATIONALLY -- D1BASEBALL

Pos.	Player	School
1.	Maxwell Costes	Maryland
2.	Bobby Seymour	Wake Forest
3.	Alex Toral	Miami
4.	Niko Kavadas	Notre Dame
5.	Austin Murr	NC State
6.	Wes Clarke	South Carolina
7.	Kyle Manzardo	Washington State
8.	Branden Boissiere	Arizona
9.	Jake Cunningham	Boston College
10.	Drew Compton	Georgia Tech

- Also seeing some time in the field will be versatile infielder Andrew Jenkins and Vanderbilt transfer Justyn-Henry Malloy.
- After a cold start, Jenkins has battled back, currently hitting .305 on the season. Where the Jackets went cold in April, he caught fire at .313.
- Jenkins has hit .417 through 14 games in May, including the go-ahead two-run home run in the seventh against Clemson on May 9 and walk-off double vs. Louisville on May 27.

- Jenkins hit .364 through the first four games of the 2020 season before suffering an injury that wound up taking him out of the remainder of the year.
- Malloy, a transfer from Vanderbilt, has been ultraimpressive defensively at third base, hitting .296 on the season. On the road, he leads the team at .366.
- He ranks second in the ACC with 45 walks (16th in US).
- After hitting a red-hot .370 in March, Malloy hit just .241 in April during Tech's cold spell. In May, he's back at .333.
- Malloy continued to show up in clutch situations when he hit a two-out solo home run in the ninth to walk off Clemson on May 8.
- He then hit the walk-off sac fly to drive in **Luke Waddell** in the 14th innings to beat Georgia 7-6 in the longest game in school history (5:37).
- Continuing its tradition of being #CatcherU, Georgia
  Tech once again sports one of the best catchers in college
  baseball with highly rated recruit **Kevin Parada**.
- Parada leads the team at .328 with an ACC-best 20 doubles, as well as two triples and seven homers for 37 RRI
- His biggest hit came perhaps in the ACC Tournament vs. Louisville when a three-RBI home run tied the game en route to a 12-inning comeback.
- In total, Parada has four-hit games on the season. Only one other player in the ACC even has two.
- Parada enters as the sixth-best first-year prospect, according to *Perfect Game*. PG also ranked him the fourth-best catcher nationally in his class.

### **OUTFIELDERS**

- "There might not be a better defensive [outfield] trio in the country" says D1Baseball about Georgia Tech's outfield of **Tres Gonzalez**, **Colin Hall** and **Jake DeLeo**.
- Veteran and team captain Hall will anchor the outfield in center field, having now played all outfield positions for Georgia Tech.
- After missing five starts as a freshman, Hall has started every game of his career since, totally 134 entering the 2021 season.
- With his start on Feb. 27, Hall made his 100th-consecutive start.
- In March, Hall hit .323 for 10 hits, one double, two triples and four RBI, drawing six walks as well.
- After a hard collision at first base on March 20, Hall's streak of games started ended at 150 when **Brad Grenkoski** started on March 21 in center. Hall has played just once since and remains day-to-day.
- Hall also made a game-saving catch in center field to keep NC State's lead to one before Tech rallied to win on Feb. 27.



#### OFFENSI

- Hall's bat was beginning to warm up when the 2020 season was cut short. He finished hitting .228 in the 16 games for 13 hits, five doubles, one triple and a homer for 10 RBI one of four double-figure RBI players.
- The last two years, Hall has 27 multi-hit games and 13 multi-RBI games.
- Gonzalez has played tremendously defensively with the bat finally heating up, hitting .292 for the season.
- Gonzalez hit .364 for the month of March and was one of Tech's lone hot hitters in April, leading at .322.
- He's currently ranks fifth in the ACC with 39 walks.
- Gonzalez came on the scene in a big was when the true freshman pinch-hit against Georgia Southern (Feb. 18, 2020) in "The Fog Game", hitting a double and legging out an infield single to score the tying run.
- Gonzalez finished the season hitting .368 over 19 at-bats, playing in 13 games and making one start. He recorded seven hits, two doubles and three RBI in 2020.
- DeLeo has also become a stable at corner outfield positions and but has been hot and cold at the plate, hitting .265 for the season.
- In the month of March, DeLeo hit .296 for 16 hits, two doubles and seven RBI. He hit .283 in April. He's however gone cold in May, hitting .225 through 13 games.
- DeLeo hit his first-career home run on April 3 against Virginia.
- He his second home run en route to a 5-for-5 day at then-No. 12 Virginia Tech, becoming only the second ACC player to have five hits in a conference game this season.
- DeLeo enters the 2021 as a member of Tech's secondstraight top-8 recruiting class and No. 8 outfielder in the country, according to *Perfect Game*.
- He was named the 33rd top first-year prospect nationally.
- Also an option in the outfield or as the designated hitter is **Stephen Reid**.
- Reid has continued to show his ability to do damage with power, hitting .251 for the season with 11 doubles and eight home runs, including two against Kennesaw State.
- No home run was more important than his go-ahead two-run shot in the eighth against then-No. 13 Notre Dame that gave Tech the much-needed victory, 4-2.
- Reid led the team with five home runs last season for 10 RBI as the team's DH. He hit .273 for 12 hits overall.

#### PITCHING

- The Yellow Jackets pitching staff has been as much of a see-saw as its bats, but has benefitted by the stockpiled amount of talented arms.
- In a combined 224.0 innings, Georgia Tech's seven starters its used this season has allowed 136 earned runs for a staff ERA of 5.46.

#### STARTERS VS. BULLPEN ERA'S -- 2020 SEASON, GEORGIA TECH

	Players	ERA
Starters	7 pitchers (224.0 IP, 136 ER)	5.46
Bullpen	18 pitchers (234.0 IP, 157 ER)	6.04

- Georgia Tech has regained the services of captain LHP Brant Hurter, who led the team with a 2.42 ERA after he rehabbed from Tommy John Surgery prior to the 2020 season.
- In Hurter's first two times out since April 2019, he dealt nine strikeouts and allowed just one earned run in 10.2 innings for a 1-0 record and 0.84 ERA.
- Against then-No. 8 NC State and its top-ranked offense, Hurter allowed no earned runs, fanned six and surrendered just two hits in six innings of work.
- After an off night against then-No. 1 Louisville, Hurter had one of his best career games, going 6.0 innings, fanning 11 and allowing no walks or earned runs against Pitt.
- Hurter's boasts the best conference ERA in the ACC from 2019

# TOP RETURNING ERA'S FROM 2019

AUU I LAI				
Rank	Player	School	ERA	
1.	Brant Hurter	Georgia Tech	3.06	
2.	Mat Clark	Clemson	3.25	
3.	Chris Gerard	Virginia Tech	3.48	
4.	Daniel Federman	Miami (Fla.)	3.60	
5.	Billy Corcoran	Pitt	3.74	

- Despite not playing the whole season, Hurter still fanned 58 batters and held opponents to a .199 batting average, allowing just 13 runs overall.
- His career opponent batting average ranks tied for eighth since 2002 at Georgia Tech (.248), alongside teammate
   Andy Archer.

#### LOWEST OPPONENT BATTING AVG., CAREER -- GT HISTORY, SINCE 2002 (MIN. 100 IP)

	upp. Avg.	Player (IP)	years
1.	.213	Matthew Gorst (104.0)	2014-16
2.	.229	Jason Neighborgall (101.0)	2003-05
3.	.232	Deck McGuire (291.1)	2008-10
4.	.232	Micah Owings (201.1)	2003-04
5.	.237	Buck Farmer (380.1)	2010-13
6.	.238	Alex Cruz (144.0)	2011-14
7.	.240	Luke Bard (103.2 IP)	2010-12
8.	.248	Brant Hurter (181.1)	2018-Present
	.248	Andy Archer (133.0)	2017-Present
10	253	Dusty Isaacs (246.0)	2011-14

- Hurter had his streak of 13 starts without giving up a home run snapped against Notre Dame. He went 79.1 straight innings without giving one up.
- Uncharacteristically, he gave up two home runs in three straight outings (April 9, 23, 30).
- In may he's worked to a 2-0 record in four starts with a 3.09 ERA.

• Hurter currently has the fifth-highest strikeout-per-nine rating since 2002 at 9.43.

# MOST STRIKEOUTS/9 INNINGS, CAREER -- GT HISTORY, SINCE 2002 (MIN. 100 IP)

n Neighborgall (101.0) Rulon (146.2) Bradley (234.0)	2003-05 2005-08
	2005-08
Bradley (234 0)	
, aa.o, (=0 1.0)	2009-11
Jacob (112.0)	2008-11
t Hurter (181.1)	2018-Present
McGuire (291.0)	2008-10
l Hyatt (144.0)	2003-07
on Curry (232.2)	2017-19
Farmer (380.1)	2010-13
/ Archer (133.0)	2017-Present
	1 Jacob (112.0) 1t Hurter (181.1) McGuire (291.0) 1 Hyatt (144.0) on Curry (232.2) Farmer (380.1) y Archer (133.0)

- Also figuring to be a big piece of the Georgia Tech staff is second-year sophomore RHP **Cort Roedig**.
- Roedig carried his freshman postseason success, allowing just three hits with a 1.08 ERA and .115 OBA in his two tournament starts -- ACC Championship Game and NCAA Regional elimination game -- enter his sophomore campaign, holding a 4.34 ERA.
- His best game of the season came on Feb. 22, 2020 against Ohio State, surrendering just one hit and one run while striking out six in six innings for the win.
- Roedig underwent offseason surgery prior to the 2021 season and is working back to full availability.
- Another big get for the experience of the pitching staff is the return continued work RHP **Andy Archer**, who missed 2019 season with a non-Tommy John elbow injury.
- Through his first 13 starts of his career, Archer has had only a handful of tough starts, working to the second-best ERA on the team of 5.37 ERA.
- Archer was sensational in March, getting his ACC-best fourth-straight win on March 27, working a career-long 8.0 innings on 109 pitches, striking out nine and allowing zero runs en route to shutting out Duke.
- Last year, Archer posted a 4.22 ERA in four appearances, earning two saves and striking out 16 as 2020 Stopper of the Year candidate.
- LHP **Sam Crawford** put folks on notice when he went 6.0 innings for the win in just 68 pitches, surrendering no runs and just two hits, holding batters to a .100 average.
- Crawford had his best start in league play on March 21 at Wake Forest, issuing just one run on four hits in 6.0 innings to move to 2-1 on the year with a 3.52 ERA.
- Crawford has returned to his bullpen row, beginning with then-No. 20 Georgia and has allowed just one run and one hit in 3.0 innings of work over two outings.
- Crawford left Sunday's game against Miami with an injury after just one out was recorded. He remains day-to-day.
- Crawford's story remains a good one as he fought to make the 35-man Georgia Tech roster for two years before finally making it in 2020.



#### PITCHING

- Crawford then entered the bottom of the eighth on the road at Georgia Southern (Feb. 18, 2020) with runners at the corners and two outs. He proceeded to slam the door shut with 1.1 innings of no-hit ball to close, striking out three overall for the win and cementing himself.
- Crawford finished the shortened 2020 season with a 2-0 record in eight appearances. He worked to a 1.86 ERA, surrendering just six hits and two runs while striking out 14.
- Crawford made his first career collegiate start on Feb. 21 vs. Eastern Kentucky.
- Hard-throwing RHP **Zach Maxwell** has once again showed his ability on the mound, striking out 54 in 30.1 innings with a 3.26 ERA and three saves.
- Maxwell has allowed just one earned run in his last six outings and has struck out 25 in the same span.
- He first dazzled with 2.0 innings of one-hit, one-run baseball against then-No. 1 Louisville, striking out three.
- He also made two appearances against Pitt, fanning three to get out of a jam on March 12 and getting his first career save on March 13.
- Maxwell had perhaps his best complete performance, striking out seven in 3.0 innings for the win against then-No. 12 Virginia Tech.
- Last season, frosh righty Maxwell became the third true freshman to start Opening Day for the Yellow Jackets on the mound since Kris Wilson in 1995 (Xzavion Curry 2017)

# TRUE FRESHMAN PITCHERS STARTING OPENING DAY -- GT HISTORY

Opponent	Year
St. Peter's	2020
BYU	2017
Charleston Southern	1995
	St. Peter's BYU

- For 2020, Maxwell finished with a 3.14 ERA and 1-1 record, striking out 20 overall, but issuing 16 walks.
- Playing more of a closing role for Georgia Tech this season is bullpen anchor LHP **Luke Bartnicki**.
- Through 25 appearances closing, Bartnicki has allowed 24 earned runs (five from one outing) over 35.1 innings, striking out 34, for an 6.11 ERA and six saves.
- His five-run outing came against Pitt (1.1 IP, 5 ER), but has worked 16 appearances for one or fewer runs.
- He then looked back to form against Wake Forest and Duke with two hits in 4.0 straight scoreless innings.
- As a potential starter in 2020, he finished with a 1.76 ERA in four appearances and three starts. In 15.1 innings, he allowed just seven hits and three earned runs, punching out 17 and holding opponents to a .137 average.
- Making his first three starts last season to tremendous success, Bartnicki plays a valuable, versatile role for Georgia Tech.
- Also back is team ERA leader and 2020 freshman all-American LHP **Dalton Smith**.

- Smith continues to work his way back from early struggles with a 7.15 ERA through 21 outings and five starts.
- In his first four career starts, Smith has a 9.45 ERA (1-1) allowing eight earned runs in 13.1 innings.
- Smith posted an impressive 1.46 ERA last season, earning a 3-0 record in six relief appearances. He allowed just two earned runs and punched out 14 as a tremendous stopper for the Jackets.
- $\bullet$  Georgia Tech is also hoping to utilize the healthy captain RHP Hugh Chapman.
- Chapman was one of two Jackets to appear twice on Opening Weekend (joining Bartnicki) and continued his fine work from a season ago.
- Chapman was sensational against Georgia on May 18, fanning three in 2.0 innings of two-hit work that saw his fastball up to 94 mph during extra innings.
- Chapman got off to his best start in 2020 before the season was cut short. In eight relief appearances, he worked to a 2.25 ERA, allowing just two runs and five hits.
- Georgia Tech will also regain the services of LHP **Joseph Mannelly** who is back from Tommy John surgery.
- Mannelly has been fantastic of late, allowing two earned runs in 8.1 innings, while striking out nine, over his last four outings.
- Mannelly has walked three batters since April 24 (FSU).
- Prior to his injury, Mannelly sported a 0.00 ERA in 2019.
- For the first time in his collegiate career, usual second baseman senior **Austin Wilhite** worked in relief/closing situations on the mound for Georgia Tech.
- Wilhite closed the ninth inning against then-No. 8 NC State striking out two and allowing just one hit.
- Due to the shortened season, Wilhite was limited to just three appearances and 4.0 innings, but dealt a 0.00 ERA and three strikeouts, surrendering only two hits.
- Part of Georgia Tech's second-straight top-8 recruiting class, Marquis Grissom, Jr. will also look to establish himself as the highly rated blue chip recruit he was out of high school.
- Grissom made his career debut on April 13, starting against Auburn. He needed just nine pitches to retire the side in his first inning before allowing three runs total.
- Grissom then pitched 2.0 sensational one-hit innings to slam the door on then-No. 12 Virginia Tech, striking out three for his first career save.
- Grissom had his best start of his young career against Miami (May 16) when he went 5.1 IP, 4 H, 1 ER, 4 Ks.
- Grissom then worked another quality start against UNC, allowing just two runs on five hits in 5.0 innings, striking out three to get his first career winning decision.
- Grissom, Jr. was rated the 11th overall pitcher in the country by Perfect Game.

- Grissom hails from tremendous Atlanta stock in being the son of Big Leaguer Marquis Grissom, a former Atlanta Braves outfielder who played 17 seasons in the MLB, helping take the Braves to the 1995 World Series.
- RHP Jackson Finley, who had been sensational in relief for Georgia Tech, will miss the remainder of the season due to Tommy John Surgery.
- Georgia Tech will also look to utilize the services of Vanderbilt transfer RHP **Chance Huff**, who can run his fastball up to 97.
- Huff proved his progress on April 6 vs. USC Upstate, sitting 95-97 mph for two strikeouts in his inning of work. He then followed that up with two appearances against Clemson, working for a save and a win.
- Five of his last eight appearance have been shutout work.
- Another transfer to the Georgia Tech bullpen is grad transfer RHP **John Medich** from Division III Rhodes College.
- Medich had his most important outing as a Yellow Jacket thus far when entered in the 12th inning against UGA with a runner on third. He'd strand him and close the game for his first career decision at GT.
- Medich worked his way back from Tommy John surgery to pitch 10 impressive innings last spring with a fastball up to 95
- Two true freshmen who have worked to the top of the bullpen are LHP **Josiah Siegel** and RHP **Dawson Brown**.
- Siegel is seccond in the bullpen with a 3.81 ERA on 15 appearances (26.0 IP), has a save and got his first career winning decision on April 11 at Notre Dame.
- Brown sports a 4.50 ERA in 13 appearances (14.0) and has been an instrumental strike thrower in late spots.
- In six outings in April, Brown worked a 1.12 ERA, surrending just one run in 8.0 IP, striking out eight.
- Dawson is son of Georgia Tech Hall of Famer and six-time all-star and two-time ERA title winner Kevin Brown. Kevin helped the Marlins to the 1995 World Series before signing the first \$100 million contact with the LA Dodgers in 1998.

### DANNY BORRELL

- Looking to get a full year under his belt is Georgia Tech pitching coach Danny Borrell, who arrived on The Flats after 18 years in the New York Yankees organization as both a player and the pitching coordinator for their world-renowned farm system.
- Borrell became the youngest pitching coordinator in the MLB when hired in 2015 by the Yankees, where he led approximately 180 pitchers per year and 11 pitching coaches over nine minor league affiliates.
- In total, he developed 34 Big Leaguers during his tenure with New York including MLB All-Stars Dellin Betances and Luis Severino.



#### **MISCELLANEOUS**

#### ATOP THE CONFERENCE

 Georgia Tech baseball ranks among the most prolific winners in ACC history.

#### **MOST ACC TOURNAMENT TITLES, SINCE 2000**

	Titles	Years
Georgia Tech	5	2000, 2003, 2005, 2012, 2014
Florida State	5	2002, 2004, 2010, 2015, 2017
North Carolina	3	2007, 2013, 2019
Clemson	2	2006, 2016
Virginia	2	2009, 2011

# MOST ACC REGULAR-SEASON, DIVISIONAL TITLES SINCE 2000

011102 2000		
-	Titles	Regular-Season Years (Divisional)
Florida State	11	2001, 2002, 2003 (2007, 2008, 2009,
		2010*, 2011, 2012, 2013, 2014)
Georgia Tech	6	2000, 2004, 2005 (2011, 2019, 2021)
North Carolina	6	(2006, 2007, 2009, 2012, 2013, 2017)
Miami	4	(2008, 2014, 2015, 2016)
Louisville	4	(2015, 2016, 2017, 2019)
*co-champion		

• This season, Tech played all 10 of its most commonly played opponents.

#### GEORGIA TECH'S MOST COMMON OPPONENTS

Games	First Meeting	Series Record
380	1898	UGA leads 214-164-2
242	1897	AU leads 125-112-5
233	1902	CU leads 116-114-3
171	1897	GT leads 115-56
145	1901	GT leads 80-65
139	1903	GT leads 100-40
136	1924	GT leads 76-58-2
135	1947	GT leads 104-31
133	1921	GT leads 77-56
120	1898	GT leads 75-44-1
	380 242 233 171 145 139 136 135 <b>133</b>	380         1898           242         1897           233         1902           171         1897           145         1901           139         1903           136         1924           135         1947           133         1921

• Only 21 teams finished the last full season (2019) with a winning record vs. RPI top-50 teams.

#### TEAMS WITH WINNING RECORDS VS. TOP-50 RPI

Teams
Arizona State
Arkansas
Baylor
Clemson
Creighton
East Carolina
Georgia
GEORGIA TECH
Indiana
Louisville
LSU
Mississippi State
North Carolina
Ole Miss
Oregon State
Stanford
Texas A&M
Texas Tech
UCLA
Vanderbilt
Wright State



### **2021 ACC PRESEASON POLL**

#### **OVERALL CHAMPION**

Louisville

ATLANTIC DIVISION	POINTS
1. Louisville (11)	95
2. NC State (1)	74
3. Florida State	73
4. Clemson (1)	48
5. Wake Forest	45
6. Boston College	39
7. Notre Dame	18
(first-place votes)	

COASTAL DIVISION	POINTS
1. Miami (7)	89
2. Virginia (5)	85
3. Georgia Tech (2)	71
4. Duke	59
5. North Carolina	40
6. Virginia Tech	31
7. Pitt	17
(first-place votes)	

### **2021 HONORS**

#### **LUKE WADDELL**

Preseason Second Team All-American (D1Baseball) Golden Spikes Award Preseason Watch List (Feb. 18) ACC Postgraduate Scholar (March 24) First-Team All-ACC (May 24)

#### **DALTON SMITH**

NCBWA Stopper of the Year Preseason Watch List

#### **KEVIN PARADA**

ACC Player of the Week (March 1)
Buster Posey Award Watch List (April 2)
Perfect Game Midseason Freshman of the Year (April 9)
D1Baseball Midseason Freshman of the Year (April 9)
Golden Spikes Award Midseason Watch List (April 14)
Third-Team All-ACC (May 24)
ACC All-Freshman (May 24)

### **HUGH CHAPMAN**

ACC Postgraduate Scholar (March 24)

#### **ANDY ARCHER**

ACC Pitcher of the Week (March 29)

#### **BRANT HURTER**

Second-Team All-ACC (May 24)

#### **JUSTYN-HENRY MALLOY**

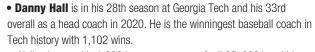
Third-Team All-ACC (May 24)



### 2021 DECORD RREAKDOWN

Not Pitting A Home Run   16-8   22-13   22-13   22-13   23-1	2021 RECORD BREAKDOWN		
Overall         21-15         29-22           Home         10-8         15-13           Road         11-7         13-8           Neutral         -         1-1           Day Games         15-9         19-13           Night Games (6 p.m. or later)         6-6         9-9           Yellow Jackets Score First         13-4         19-6           Opponent Scores First         8-11         10-15           Yellow Jackets Score in 1st inning         5-1         7-2           Walk-off Victories         2-0         4-0           As a Ranked Team (All Polls)         16-14         23-21           vs. Ranked Team (All Polls)         9-6         10-6           TV/ESPNS/ACC Network Extra Game         21-15         29-21           vs. LHP (starter)         8-6         11-9           vs. LHP (starter)         8-6         11-9           vs. LHP (starter)         13-9         18-13           Yellow Jacket Starter 6+ IP         11-3         13-4           Yellow Jacket Starter 8+ IP         1-0         1-0           Hitting A Home Run         16-8         22-13           Not Hitting A Home Run         16-8         22-13           Not Hitting A Ho			
Home   10-8   15-13     Road   11-7   13-8     Road   15-9   19-13     Right Games (6 p.m. or later)   6-6   9-9     Yellow Jackets Score First   13-4   19-6     Opponent Scores First   8-11   10-15     Yellow Jackets Score in 1st inning   5-1   7-2     Walk-off Victories   2-0   4-0     As a Ranked Team (All Polls)   16-14   23-21     vs. Ranked Team (All Polls)   9-6   10-6     TV/ESPN3/ACC Network Extra Game   21-15   29-21     vs. LHP (starter)   8-6   11-9     vs. LHP (starter)   13-9   18-13     Yellow Jacket Starter 6+ IP   11-3   13-4     Yellow Jacket Starter 7+ IP   7-0   7-0     Yellow Jacket Starter 8+ IP   1-0   1-0     Hitting A Home Run   16-8   22-13     Not Hitting A Home Run   16-8   22-13     Not Hitting A Home Run   16-8   22-2     Get Out Hit By Opponent   3-11   4-17     Equal Number of Hits   2-2   3-3     February   3-0   6-1     March   7-6   7-6     April   5-7   7-10     March   7-6   7-6     April   5-7   7-10     March   7-6   7-6     April   5-7   7-10     Monday   -   -     Tuesday   -   3-2     Wednesday   -   1-2     Thursday   2-0   3-0     Friday   5-7   6-8     Saturday   7-3   8-4     One-Run Games   4-3   7-3     Two-Run Games   3-1   4-2     Thure-Run Games   3-1   4-2     Trailing After 6   14-3   20-4     Trailing After 7   19-2   25-2     Trailing After 8   0-13   0-20     Tied After 6   4-1   4-1     Leading After 7   19-2   25-2     Trailing After 8   0-13   0-20     Tied After 6   4-1   4-1     Leading After 7   19-2   25-2     Trailing After 8   0-13   0-20     Tied After 6   4-1   4-1     Leading After 7   19-2   25-2     Trailing After 8   0-13   0-20     Tied After 9   1-10     Alwo 9-5 Runs   1-7   3-1     Alwo 9-5 Runs   1-7   3-1     Alwo 9-6 Runs   1-	Overall		
Road			
Neutral			
Day Games         15-9         19-13           Night Games (6 p.m. or later)         6-6         9-9           Yellow Jackets Score First         13-4         19-6           Opponent Scores First         8-11         10-15           Yellow Jackets Score in 1st inning         5-1         7-2           Walk-off Victories         2-0         4-0           As a Ranked Team (All Polls)         16-14         23-21           vs. Ranked Team (All Polls)         9-6         10-6           TV/ESPN3/ACC Network Extra Game         21-15         29-21           vs. LHP (starter)         8-6         11-9           vs. RHP (starter)         13-9         18-13           vs. RHP (starter)         13-9         18-13 <t< td=""><td></td><td>-</td><td></td></t<>		-	
Night Games (6 p.m. or later)         6-6         9-9           Yellow Jackets Score First         13-4         19-6           Opponent Scores First         8-11         10-15           Yellow Jackets Score in 1st inning         5-1         7-2           Walk-off Victories         2-0         4-0           As a Ranked Team (All Polls)         16-14         23-21           vs. Ranked Team (All Polls)         9-6         10-6           TV/ESPN3/ACC Network Extra Game         21-15         29-21           vs. LHP (starter)         8-6         11-9           vs. RHP (starter)         13-9         18-13           Yellow Jacket Starter 6+ IP         11-3         13-4           Yellow Jacket Starter 6+ IP         11-3         13-4           Yellow Jacket Starter 8+ IP         1-0         1-0           Hitting A Home Run         16-8         22-13           Not Hitting A Home Run         5-7         7-9           Out Hit Opponent         17-2         22-2           Get Out Hit By Opponent         3-11         4-17           Equal Number of Hits         2-2         3-3           February         3-0         6-1           March         7-6         7-6		15-9	
Yellow Jackets Score First         13-4         19-6           Opponent Scores First         8-11         10-15           Yellow Jackets Score in 1st inning         5-1         7-2           Walk-off Victories         2-0         4-0           Walk-off Victories         2-0         4-0           As a Ranked Team (All Polls)         16-14         23-21           vs. Ranked Team (All Polls)         9-6         10-6           TV/ESPN3/ACC Network Extra Game         21-15         29-21           vs. LHP (starter)         8-6         11-9           vs. BHP (starter)         13-9         18-13           Yellow Jacket Starter 6+ IP         11-3         13-4           Yellow Jacket Starter 7+ IP         7-0         7-0           Yellow Jacket Starter 8+ IP         1-0         1-0           Hitting A Home Run         16-8         22-13           Not Hitting A Home Run <t< td=""><td></td><td></td><td></td></t<>			
Opponent Scores First         8-11         10-15           Yellow Jackets Score in 1st inning         5-1         7-2           Walk-off Victories         2-0         4-0           As a Ranked Team (All Polls)         16-14         23-21           vs. Ranked Team (All Polls)         9-6         10-6           TV/ESPN3/ACC Network Extra Game         21-15         29-21           vs. LHP (starter)         8-6         11-9           vs. RHP (starter)         13-9         18-13           Yellow Jacket Starter 6+ IP         11-3         13-4           Yellow Jacket Starter 7+ IP         7-0         7-0           Yellow Jacket Starter 8+ IP         1-0         1-0           Hitting A Home Run         16-8         22-13           Not Hitting A Home Run         16-8         22-2-13           Not Hitting A Home Run         17-2         22-2           Get Out Hit Opponent         17-2         22-2           Get Out Hit By Opponent         3-1         4-17           Equal Number of Hits         2-2         3-3           February         3-0         6-1           March         7-6         7-6           April         5-7         7-10			
Yellow Jackets Score in 1st inning         5-1         7-2           Walk-off Victories         2-0         4-0           Walk-off Victories         2-0         4-0           As a Ranked Team (All Polls)         16-14         23-21           vs. Ranked Team (All Polls)         9-6         10-6           TV/ESPN3/ACC Network Extra Game         21-15         29-21           vs. LHP (starter)         8-6         11-9           vs. RHP (starter)         13-9         18-13           Yellow Jacket Starter 6+ IP         11-3         13-4           Yellow Jacket Starter 7+ IP         7-0         7-0           Yellow Jacket Starter 8+ IP         1-0         1-0           Hitting A Home Run         16-8         22-13           Not Hitting A Home Run         5-7         7-9           Out Hit Opponent         17-2         22-2           Get Out Hit By Opponent         17-2         22-2           Get Out Hit By Opponent         3-11         4-17           Equal Number of Hits         2-2         3-3           February         3-0         6-1           March         7-6         7-6           April         5-7         7-10           March </td <td></td> <td></td> <td></td>			
Walk-off Victories         2-0         4-0           As a Ranked Team (All Polls)         16-14         23-21           vs. Ranked Team (All Polls)         9-6         10-6           TV/ESPN3/ACC Network Extra Game         21-15         29-21           vs. LHP (starter)         8-6         11-9           vs. RHP (starter)         13-9         18-13           Yellow Jacket Starter 6+ IP         11-3         13-4           Yellow Jacket Starter 8+ IP         1-0         7-0           Yellow Jacket Starter 8+ IP         1-0         1-0           Hitting A Home Run         16-8         22-13           Not Hitting A Home Run         5-7         7-9           Out Hit Opponent         17-2         22-2           Get Out Hit By Opponent         3-11         4-17           Equal Number of Hits         2-2         3-3           February         3-0         6-1           March         7-6         7-6           April         5-7         7-10           May         6-3         9-4           June         -         -           Monday         -         -           Tuesday         -         -           <			
vs. Ranked Team (All Polls)         9-6         10-6           TV/ESPN3/ACC Network Extra Game         21-15         29-21           vs. LHP (starter)         8-6         11-9           vs. RHP (starter)         13-9         18-13           Yellow Jacket Starter 6+ IP         11-3         13-4           Yellow Jacket Starter 8+ IP         1-0         7-0           Yellow Jacket Starter 8+ IP         1-0         1-0           Hitting A Home Run         16-8         22-13           Not Hitting A Home Run         5-7         7-9           Out Hit Opponent         17-2         22-2           Get Out Hit By Opponent         3-11         4-17           Equal Number of Hits         2-2         3-3           February         3-0         6-1           March         7-6         7-6           April         5-7         7-10           May         6-3         9-4           June         -         -           -         -         -           Monday         -         -           Tuesday         -         3-2           Wednesday         -         1-2           Thursday         5-7	Walk-off Victories		4-0
vs. Ranked Team (All Polls)         9-6         10-6           TV/ESPN3/ACC Network Extra Game         21-15         29-21           vs. LHP (starter)         8-6         11-9           vs. RHP (starter)         13-9         18-13           Yellow Jacket Starter 6+ IP         11-3         13-4           Yellow Jacket Starter 8+ IP         1-0         7-0           Yellow Jacket Starter 8+ IP         1-0         1-0           Hitting A Home Run         16-8         22-13           Not Hitting A Home Run         5-7         7-9           Out Hit Opponent         17-2         22-2           Get Out Hit By Opponent         3-11         4-17           Equal Number of Hits         2-2         3-3           February         3-0         6-1           March         7-6         7-6           April         5-7         7-10           May         6-3         9-4           June         -         -           -         -         -           Monday         -         -           Tuesday         -         3-2           Wednesday         -         1-2           Thursday         5-7	As a Ranked Team (All Polls)	16-14	23-21
TV/ESPN3/ACC Network Extra Game         21-15         29-21           vs. LHP (starter)         8-6         11-9           vs. RHP (starter)         13-9         18-13           Yellow Jacket Starter 6+ IP         11-3         13-4           Yellow Jacket Starter 7+ IP         7-0         7-0           Yellow Jacket Starter 8+ IP         1-0         1-0           Hitting A Home Run         16-8         22-13           Not Hitting A Home Run         5-7         7-9           Out Hit Opponent         17-2         22-2           Get Out Hit By Opponent         3-11         4-17           Equal Number of Hits         2-2         3-3           February         3-0         6-1           March         7-6         7-6           April         5-7         7-10           March         7-6         7-6           April         5-7         7-10           May         6-3         9-4           June         -         -           -         -         -           March         7-6         -           April         5-7         6-8           Saturdy         -         -			
vs. RHP (starter)         13-9         18-13           Yellow Jacket Starter 6+ IP         11-3         13-4           Yellow Jacket Starter 7+ IP         7-0         7-0           Yellow Jacket Starter 8+ IP         1-0         1-0           Hitting A Home Run         16-8         22-13           Not Hitting A Home Run         5-7         7-9           Out Hit Opponent         17-2         22-2           Get Out Hit By Opponent         3-11         4-17           Equal Number of Hits         2-2         3-3           February         3-0         6-1           March         7-6         7-6           April         5-7         7-10           May         6-3         9-4           June         -         -           June         -         -           March         7-6         7-6           April         5-7         7-10           May         6-3         9-4           June         -         -           Monday         -         -           Tuesday         -         -           Friday         5-7         6-8           Saturday         7-5	TV/ESPN3/ACC Network Extra Game		29-21
vs. RHP (starter)         13-9         18-13           Yellow Jacket Starter 6+ IP         11-3         13-4           Yellow Jacket Starter 7+ IP         7-0         7-0           Yellow Jacket Starter 8+ IP         1-0         1-0           Hitting A Home Run         16-8         22-13           Not Hitting A Home Run         5-7         7-9           Out Hit Opponent         17-2         22-2           Get Out Hit By Opponent         3-11         4-17           Equal Number of Hits         2-2         3-3           February         3-0         6-1           March         7-6         7-6           April         5-7         7-10           May         6-3         9-4           June         -         -           June         -         -           March         7-6         7-6           April         5-7         7-10           May         6-3         9-4           June         -         -           Monday         -         -           Tuesday         -         -           Friday         5-7         6-8           Saturday         7-5	va LUD (atartor)	9.0	11.0
Yellow Jacket Starter 6+ IP         11-3         13-4           Yellow Jacket Starter 7+ IP         7-0         7-0           Yellow Jacket Starter 8+ IP         1-0         1-0           Hitting A Home Run         16-8         22-13           Not Hitting A Home Run         5-7         7-9           Out Hit Opponent         17-2         22-2           Get Out Hit By Opponent         3-11         4-17           Equal Number of Hits         2-2         3-3           February         3-0         6-1           March         7-6         7-6           April         5-7         7-10           March         7-6         7-6           April         5-7         7-10           Many         6-3         9-4           June         -         -           Tuesday         -         3-2           Monday         -         -           Tuesday         -         3-2           Wednesday         -         1-2           Triday         5-7         6-8           Saturday         7-5         8-6           Sunday         7-5         8-6           Sunday <td< td=""><td></td><td></td><td></td></td<>			
Yellow Jacket Starter 7+ IP         7-0         7-0           Yellow Jacket Starter 8+ IP         1-0         1-0           Hitting A Home Run         16-8         22-13           Not Hitting A Home Run         5-7         7-9           Out Hit Opponent         17-2         22-2           Get Out Hit By Opponent         3-11         4-17           Equal Number of Hits         2-2         3-3           February         3-0         6-1           March         7-6         7-6           April         5-7         7-10           May         6-3         9-4           June         -         -           Monday         -         -           Tuesday         -         3-2           Wednesday         -         1-2           Thursday         2-0         3-0           Friday         5-7         6-8           Saturday         7-5         8-6           Saturday         7-5         8-6           Sunday         7-3         8-4           One-Run Games         4-3         7-3           Two-Run Games         3-1         4-2           Tow-Run Games			
Yellow Jacket Starter 8+ IP         1-0         1-0           Hitting A Home Run         16-8         22-13           Not Hitting A Home Run         5-7         7-9           Out Hit Opponent         17-2         22-2           Get Out Hit By Opponent         3-11         4-17           Equal Number of Hits         2-2         3-3           February         3-0         6-1           March         7-6         7-6           April         5-7         7-10           May         6-3         9-4           June         -         -           Monday         -         -           Tuesday         -         -           Tuesday         -         -           Wednesday         -         -           Tuesday         -         -           Friday         5-7         6-8           Saturday         7-5         8-6           Sunday         7-3         8-4           One-Run Games         4-3         7-3           Two-Run Games         4-3         7-3           Two-Run Games         3-1         4-2           Four+ Run Games         11-7			
Hitting A Home Run Not Hitting A Home Run Solut Hitt Opponent Solut Hit By Oppo			
Not Hitting A Home Run         5-7         7-9           Out Hit Opponent         17-2         22-2           Get Out Hit By Opponent         3-11         4-17           Equal Number of Hits         2-2         3-3           February         3-0         6-1           March         7-6         7-6           April         5-7         7-10           May         6-3         9-4           June         -         -           -         -         -           Monday         -         -           Tuesday         -         -           Wednesday         -         1-2           Tuesday         2-0         3-0           Friday         5-7         6-8           Saturday         7-5         8-6           Sunday         7-3         8-4           One-Run Games         4-3         7-3           Two-Run Games         4-3         7-3           Two-Run Games         3-1         4-2           Three-Run Games         1-7         16-15           Leading After 6         14-3         20-4           Trailing After 6         3-11         5-17	YEIIOW JACKEL STATTER 8+ IP	1-0	1-0
Not Hitting A Home Run         5-7         7-9           Out Hit Opponent         17-2         22-2           Get Out Hit By Opponent         3-11         4-17           Equal Number of Hits         2-2         3-3           February         3-0         6-1           March         7-6         7-6           April         5-7         7-10           May         6-3         9-4           June         -         -           -         -         -           Monday         -         -           Tuesday         -         -           Wednesday         -         1-2           Tuesday         2-0         3-0           Friday         5-7         6-8           Saturday         7-5         8-6           Sunday         7-3         8-4           One-Run Games         4-3         7-3           Two-Run Games         4-3         7-3           Two-Run Games         3-1         4-2           Three-Run Games         1-7         16-15           Leading After 6         14-3         20-4           Trailing After 6         3-11         5-17	Hitting A Home Run	16-8	22-13
Get Out Hit By Opponent         3-11         4-17           Equal Number of Hits         2-2         3-3           February         3-0         6-1           March         7-6         7-6           April         5-7         7-10           May         6-3         9-4           June         -         -           Monday         -         -           Tuesday         -         3-2           Wednesday         -         1-2           Thursday         2-0         3-0           Friday         5-7         6-8           Saturday         7-5         8-6           Sunday         7-3         8-4           One-Run Games         4-3         7-3           Two-Run Games         3-1         4-2           Three-Run Games         3-1         4-2           Four+ Run Games         11-7         16-15           Leading After 6         14-3         20-4           Trailing After 6         3-11         5-17           Tied After 7         19-2         25-2           Trailing After 8         20-1         2-1           Trailing After 8         1-1	Not Hitting A Home Run		7-9
Get Out Hit By Opponent         3-11         4-17           Equal Number of Hits         2-2         3-3           February         3-0         6-1           March         7-6         7-6           April         5-7         7-10           May         6-3         9-4           June         -         -           Monday         -         -           Tuesday         -         3-2           Wednesday         -         1-2           Thursday         2-0         3-0           Friday         5-7         6-8           Saturday         7-5         8-6           Sunday         7-3         8-4           One-Run Games         4-3         7-3           Two-Run Games         3-1         4-2           Three-Run Games         3-1         4-2           Four+ Run Games         11-7         16-15           Leading After 6         14-3         20-4           Trailing After 6         3-11         5-17           Tied After 7         19-2         25-2           Trailing After 8         20-1         2-1           Trailing After 8         1-1	Out Hit Opponent	17-9	22-2
Equal Number of Hits         2-2         3-3           February         3-0         6-1           March         7-6         7-6           April         5-7         7-10           May         6-3         9-4           June         -         -           Monday         -         -           Tuesday         -         3-2           Wednesday         -         1-2           Thursday         5-7         6-8           Saturday         7-5         8-6           Sunday         7-3         8-4           One-Run Games         4-3         7-3           Two-Run Games         3-1         4-2           Three-Run Games         3-1         4-2           Three-Run Games         2-2         2-2           Four+ Run Games         11-7         16-15           Leading After 6         14-3         20-4           Trailing After 6         3-11         5-17           Tied After 6         4-1         4-1           Leading After 7         19-2         25-2           Trailing After 8         20-1         26-1           Trailing After 8         0-13			
February         3-0         6-1           March         7-6         7-6           April         5-7         7-10           May         6-3         9-4           June         -         -           -         -         -           June         -         -           -         -         -           Tuesday         -         -           Yednesday         -         1-2           Friday         5-7         6-8           Saturday         7-5         8-6           Sunday         7-3         8-4           One-Run Games         4-3         7-3           Two-Run Games         4-3         7-3           Two-Run Games         3-1         4-2           Three-Run Games         2-2         2-2           Four+ Run Games         11-7         16-15           Leading After 6         14-3         20-4           Trailing After 6         3-11         5-17           Tied After 6         4-1         4-1           Leading After 7         19-2         25-2           Trailing After 8         20-1         26-1           Traili			
March         7-6         7-6           April         5-7         7-10           May         6-3         9-4           June         -         -           -         -         -           Monday         -         -           Tuesday         -         3-2           Wednesday         -         1-2           Thursday         2-0         3-0           Friday         5-7         6-8           Saturday         7-5         8-6           Sunday         7-3         8-4           One-Run Games         4-3         7-3           Two-Run Games         3-1         4-2           Three-Run Games         2-2         2-2           Four+ Run Games         11-7         16-15           Leading After G         14-3         20-4           Trailing After 6         3-11         5-17           Tied After 6         4-1         4-1           Leading After 7         19-2         25-2           Trailing After 7         2-1         3-1           Tied After 8         20-1         26-1           Tied After 8         0-13         0-20 <tr< td=""><td>Equal Number of files</td><td>2-2</td><td>3-3</td></tr<>	Equal Number of files	2-2	3-3
April         5-7         7-10           May         6-3         9-4           June         -         -           Monday         -         -           Tuesday         -         3-2           Wednesday         -         1-2           Thursday         2-0         3-0           Friday         5-7         6-8           Saturday         7-5         8-6           Sunday         7-3         8-4           One-Run Games         4-3         7-3           Two-Run Games         3-1         4-2           Three-Run Games         3-1         4-2           Four+ Run Games         11-7         16-15           Leading After 6         14-3         20-4           Trailing After 6         3-11         5-17           Tied After 6         4-1         4-1           Leading After 7         19-2         25-2           Trailing After 7         0-12         1-19           Tied After 7         2-1         3-1           Leading After 8         20-1         26-1           Trailing After 8         1-1         3-1           Tied After 8         1-1         <	February	3-0	6-1
May         6-3         9-4           June         -         -           Monday         -         -           Tuesday         -         3-2           Wednesday         -         1-2           Thursday         2-0         3-0           Friday         5-7         6-8           Saturday         7-5         8-6           Sunday         7-3         8-4           One-Run Games         4-3         7-3           Two-Run Games         3-1         4-2           Three-Run Games         3-1         4-2           Four+ Run Games         11-7         16-15           Leading After Games         11-7         16-15           Leading After Games         11-7         16-15           Leading After Games         3-11         5-17           Tied After Games         4-1         4-1           Trailing After Games         4-1         4-1           Tied After Games         4-1         4-1           Leading After T         19-2         25-2           Trailing After 7         2-1         3-1           Leading After 8         20-1         2-1           Trailing After	March	7-6	7-6
May         6-3         9-4           June         -         -           Monday         -         -           Tuesday         -         3-2           Wednesday         -         1-2           Thursday         2-0         3-0           Friday         5-7         6-8           Saturday         7-5         8-6           Sunday         7-3         8-4           One-Run Games         4-3         7-3           Two-Run Games         3-1         4-2           Three-Run Games         3-1         4-2           Four+ Run Games         11-7         16-15           Leading After Games         11-7         16-15           Leading After Games         11-7         16-15           Leading After Games         3-11         5-17           Tied After Games         4-1         4-1           Trailing After Games         4-1         4-1           Tied After Games         4-1         4-1           Leading After T         19-2         25-2           Trailing After 7         2-1         3-1           Leading After 8         20-1         2-1           Trailing After	April	5-7	7-10
June         -         -           Tuesday         -         3-2           Wednesday         -         1-2           Thursday         2-0         3-0           Friday         5-7         6-8           Saturday         7-5         8-6           Sunday         7-3         8-4           One-Run Games         4-3         7-3           Two-Run Games         3-1         4-2           Three-Run Games         2-2         2-2           Four+ Run Games         11-7         16-15           Leading After 6         14-3         20-4           Trailing After 6         3-11         5-17           Tied After 6         4-1         4-1           Leading After 7         19-2         25-2           Trailing After 7         19-2         25-2           Trailing After 8         20-1         26-1           Trailing After 8         20-1         26-1           Trailing After 8         1-1         3-1           Shutouts         1-2         1-2           Extra Innings         -         2-0           Score 6+ Runs         16-7         24-7           Allow 0-5 Runs <td></td> <td>6-3</td> <td>9-4</td>		6-3	9-4
Tuesday         -         3-2           Wednesday         -         1-2           Thursday         2-0         3-0           Friday         5-7         6-8           Saturday         7-5         8-6           Sunday         7-3         8-4           One-Run Games         4-3         7-3           Two-Run Games         3-1         4-2           Three-Run Games         2-2         2-2           Four+ Run Games         11-7         16-15           Leading After 6         14-3         20-4           Trailing After 6         3-11         5-17           Tied After 6         4-1         4-1           Leading After 6         19-2         25-2           Trailing After 7         19-2         25-2           Tied After 7         2-1         3-1           Leading After 8         20-1         26-1           Trailing After 8         20-1         26-1           Trailing After 8         1-1         3-1           Shutouts         1-2         1-2           Extra Innings         -         2-0           Score 6+ Runs         16-7         24-7           Allow 6	June	-	-
Tuesday         -         3-2           Wednesday         -         1-2           Thursday         2-0         3-0           Friday         5-7         6-8           Saturday         7-5         8-6           Sunday         7-3         8-4           One-Run Games         4-3         7-3           Two-Run Games         3-1         4-2           Three-Run Games         2-2         2-2           Four+ Run Games         11-7         16-15           Leading After 6         14-3         20-4           Trailing After 6         3-11         5-17           Tied After 6         4-1         4-1           Leading After 6         19-2         25-2           Trailing After 7         19-2         25-2           Tied After 7         2-1         3-1           Leading After 8         20-1         26-1           Trailing After 8         20-1         26-1           Trailing After 8         1-1         3-1           Shutouts         1-2         1-2           Extra Innings         -         2-0           Score 6+ Runs         16-7         24-7           Allow 6	Monday	_	_
Wednesday         -         1-2           Thursday         2-0         3-0           Friday         5-7         6-8           Saturday         7-5         8-6           Sunday         7-3         8-4           One-Run Games         4-3         7-3           Two-Run Games         3-1         4-2           Three-Run Games         2-2         2-2           Four+ Run Games         11-7         16-15           Leading After 6         14-3         20-4           Trailing After 6         3-11         5-17           Tied After 6         4-1         4-1           Leading After 7         19-2         25-2           Tied After 7         0-12         1-19           Tied After 7         2-1         3-1           Leading After 8         20-1         26-1           Trailing After 8         20-1         26-1           Trailing After 8         1-1         3-1           Shutouts         1-2         1-2           Extra Innings         -         2-0           Score 0-5 Runs         5-9         5-15           Score 6+ Runs         16-7         24-7           A		_	3-2
Thursday         2-0         3-0           Friday         5-7         6-8           Saturday         7-5         8-6           Sunday         7-3         8-4           One-Run Games         4-3         7-3           Two-Run Games         3-1         4-2           Three-Run Games         2-2         2-2           Four+ Run Games         11-7         16-15           Leading After 6         14-3         20-4           Trailing After 6         3-11         5-17           Tied After 6         4-1         4-1           Leading After 7         19-2         25-2           Trailing After 7         0-12         1-19           Tied After 7         2-1         3-1           Leading After 8         20-1         26-1           Trailing After 8         20-1         26-1           Trailing After 8         1-1         3-1           Shutouts         1-2         1-2           Extra Innings         -         2-0           Score 6+ Runs         16-7         24-7           Allow 0-5 Runs         16-7         24-7           Allow 6+ Runs         6-14         10-19		_	
Friday         5-7         6-8           Saturday         7-5         8-6           Sunday         7-3         8-4           One-Run Games         4-3         7-3           Two-Run Games         3-1         4-2           Three-Run Games         2-2         2-2           Four+ Run Games         11-7         16-15           Leading After 6         14-3         20-4           Trailing After 6         3-11         5-17           Tied After 6         4-1         4-1           Leading After 7         19-2         25-2           Trailing After 7         0-12         1-19           Leading After 8         20-1         26-1           Trailing After 8         20-1         26-1           Trailing After 8         0-13         0-20           Tied After 8         1-1         3-1           Shutouts         1-2         1-2           Extra Innings         -         2-0           Score 6-Runs         16-7         24-7           Allow 0-5 Runs         14-2         19-3           Allow 6+ Runs         6-14         10-19           Commit 0 Errors         11-4         12-6 <td></td> <td>2-0</td> <td></td>		2-0	
Saturday         7-5         8-6           Sunday         7-3         8-4           One-Run Games         4-3         7-3           Two-Run Games         3-1         4-2           Three-Run Games         2-2         2-2           Four+ Run Games         11-7         16-15           Leading After 6         14-3         20-4           Trailling After 6         3-11         5-17           Tied After 6         4-1         4-1           Leading After 7         19-2         25-2           Trailling After 7         0-12         1-19           Tied After 7         2-1         3-1           Tied After 8         20-1         26-1           Trailing After 8         0-13         0-20           Tied After 8         1-1         3-1           Shutouts         1-2         1-2           Extra Innings         -         2-0           Score 6- Runs         5-9         5-15           Score 6- Runs         16-7         24-7           Allow 0-5 Runs         14-2         19-3           Allow 6+ Runs         6-14         10-19           Commit 0 Errors         11-4         12-6 </td <td></td> <td></td> <td></td>			
Sunday         7-3         8-4           One-Run Games         4-3         7-3           Two-Run Games         3-1         4-2           Three-Run Games         2-2         2-2           Four+ Run Games         11-7         16-15           Leading After 6         14-3         20-4           Trailing After 6         3-11         5-17           Tied After 6         4-1         4-1           Leading After 7         19-2         25-2           Trailing After 7         0-12         1-19           Tied After 7         2-1         3-1           Leading After 8         20-1         26-1           Trailing After 8         0-13         0-20           Tied After 8         1-1         3-1           Shutouts         1-2         1-2           Extra Innings         -         2-0           Score 0-5 Runs         5-9         5-15           Score 6+ Runs         16-7         24-7           Allow 0-5 Runs         14-2         19-3           Allow 6+ Runs         6-14         10-19           Commit 0 Errors         11-4         2-6-2           Commit 1 Error         6-2         9-5 <td></td> <td></td> <td></td>			
One-Run Games         4-3         7-3           Two-Run Games         3-1         4-2           Three-Run Games         2-2         2-2           Four+ Run Games         11-7         16-15           Leading After 6         14-3         20-4           Trailing After 6         3-11         5-17           Tied After 6         4-1         4-1           Leading After 7         19-2         25-2           Trailing After 7         0-12         1-19           Tied After 7         2-1         3-1           Leading After 8         20-1         26-1           Trailing After 8         0-13         0-20           Tied After 8         1-1         3-1           Shutouts         1-2         1-2           Extra Innings         -         2-0           Score 0-5 Runs         5-9         5-15           Score 6+ Runs         16-7         24-7           Allow 0-5 Runs         14-2         19-3           Allow 6+ Runs         6-14         10-19           Commit 0 Errors         11-4         2-6           Commit 1 Error         6-2         9-5			
Two-Run Games         3-1         4-2           Three-Run Games         2-2         2-2           Four+ Run Games         11-7         16-15           Leading After 6         14-3         20-4           Trailing After 6         3-11         5-17           Tied After 6         4-1         4-1           Leading After 7         19-2         25-2           Trailing After 7         0-12         1-19           Tied After 7         2-1         3-1           Leading After 8         20-1         26-1           Trailing After 8         20-1         26-1           Trailing After 8         1-1         3-1           Shutouts         1-2         1-2           Extra Innings         -         2-0           Score 6-P Runs         5-9         5-15           Score 6+ Runs         16-7         24-7           Allow 0-5 Runs         14-2         19-3           Allow 6+ Runs         6-14         10-19           Commit 0 Errors         11-4         2-6           Commit 1 Error         6-2         9-5	Carracy	, 0	
Three-Run Games         2-2         2-2           Four+ Run Games         11-7         16-15           Leading After 6         11-7         16-15           Trailing After 6         3-11         5-17           Tied After 6         4-1         4-1           Leading After 7         19-2         25-2           Trailing After 7         0-12         1-19           Tied After 7         2-1         3-1           Leading After 8         20-1         26-1           Trailing After 8         0-13         0-20           Trailing After 8         1-1         3-1           Shutouts         1-2         1-2           Extra Innings         -         2-0           Score 0-5 Runs         5-9         5-15           Score 6+ Runs         16-7         24-7           Allow 0-5 Runs         14-2         19-3           Allow 6+ Runs         6-14         10-19           Commit 0 Errors         11-4         12-6           Commit 1 Error         6-2         9-5	One-Run Games	4-3	7-3
Four+ Run Games         11-7         16-15           Leading After 6         14-3         20-4           Trailing After 6         3-11         5-17           Tied After 6         4-1         4-1           Leading After 7         19-2         25-2           Trailing After 7         0-12         1-19           Tied After 7         2-1         3-1           Leading After 8         20-1         26-1           Trailing After 8         0-13         0-20           Tied After 8         1-1         3-1           Shutouts         1-2         1-2           Extra Innings         -         2-0           Score 0-5 Runs         5-9         5-15           Score 6+ Runs         16-7         24-7           Allow 0-5 Runs         14-2         19-3           Allow 6+ Runs         6-14         10-19           Commit 0 Errors         11-4         12-6           Commit 1 Error         6-2         9-5	Two-Run Games		4-2
Leading After 6         14-3         20-4           Trailing After 6         3-11         5-17           Tied After 6         4-1         4-1           Leading After 7         19-2         25-2           Trailing After 7         0-12         1-19           Tied After 7         2-1         3-1           Leading After 8         20-1         26-1           Trailing After 8         0-13         0-20           Tied After 8         1-1         3-1           Shutouts         1-2         1-2           Extra Innings         -         2-0           Score 0-5 Runs         5-9         5-15           Score 6+ Runs         16-7         24-7           Allow 0-5 Runs         14-2         19-3           Allow 6+ Runs         6-14         10-19           Commit 0 Errors         11-4         12-6           Commit 1 Error         6-2         9-5	Three-Run Games	2-2	2-2
Trailing After 6         3-11         5-17           Tied After 6         4-1         4-1           Leading After 7         19-2         25-2           Trailing After 7         0-12         1-19           Tied After 7         2-1         3-1           Leading After 8         20-1         26-1           Trailing After 8         0-13         0-20           Tied After 8         1-1         3-1           Shutouts         1-2         1-2           Extra Innings         -         2-0           Score 0-5 Runs         5-9         5-15           Score 6+ Runs         16-7         24-7           Allow 0-5 Runs         14-2         19-3           Allow 6+ Runs         6-14         10-19           Commit 0 Errors         11-4         12-6           Commit 1 Error         6-2         9-5	Four+ Run Games	11-7	16-15
Tied After 6         4-1         4-1           Leading After 7         19-2         25-2           Trailing After 7         0-12         1-19           Tied After 7         2-1         3-1           Leading After 8         20-1         26-1           Trailing After 8         0-13         0-20           Tied After 8         1-1         3-1           Shutouts         1-2         1-2           Extra Innings         -         2-0           Score 0-5 Runs         5-9         5-15           Score 6+ Runs         16-7         24-7           Allow 0-5 Runs         14-2         19-3           Allow 6+ Runs         6-14         10-19           Commit 0 Errors         11-4         12-6           Commit 1 Error         6-2         9-5	Leading After 6	14-3	20-4
Tied After 6         4-1         4-1           Leading After 7         19-2         25-2           Trailing After 7         0-12         1-19           Tied After 7         2-1         3-1           Leading After 8         20-1         26-1           Trailing After 8         0-13         0-20           Tied After 8         1-1         3-1           Shutouts         1-2         1-2           Extra Innings         -         2-0           Score 0-5 Runs         5-9         5-15           Score 6+ Runs         16-7         24-7           Allow 0-5 Runs         14-2         19-3           Allow 6+ Runs         6-14         10-19           Commit 0 Errors         11-4         12-6           Commit 1 Error         6-2         9-5	Trailing After 6	3-11	5-17
Leading After 7         19-2         25-2           Trailing After 7         0-12         1-19           Tied After 7         2-1         3-1           Leading After 8         20-1         26-1           Trailing After 8         0-13         0-20           Tied After 8         1-1         3-1           Shutouts         1-2         1-2           Extra Innings         -         2-0           Score 0-5 Runs         5-9         5-15           Score 6+ Runs         16-7         24-7           Allow 0-5 Runs         14-2         19-3           Allow 6+ Runs         6-14         10-19           Commit 0 Errors         11-4         12-6           Commit 1 Error         6-2         9-5		4-1	4-1
Trailing After 7         0-12         1-19           Tied After 7         2-1         3-1           Leading After 8         20-1         26-1           Trailing After 8         0-13         0-20           Tied After 8         1-1         3-1           Shutouts         1-2         1-2           Extra Innings         -         2-0           Score 0-5 Runs         5-9         5-15           Score 6+ Runs         16-7         24-7           Allow 0-5 Runs         14-2         19-3           Allow 6+ Runs         6-14         10-19           Commit 0 Errors         11-4         12-6           Commit 1 Error         6-2         9-5	Leading After 7	19-2	25-2
Tied After 7         2-1         3-1           Leading After 8         20-1         26-1           Trailing After 8         0-13         0-20           Tied After 8         1-1         3-1           Shutouts         1-2         1-2           Extra Innings         -         2-0           Score 0-5 Runs         5-9         5-15           Score 6+ Runs         16-7         24-7           Allow 0-5 Runs         14-2         19-3           Allow 6+ Runs         6-14         10-19           Commit 0 Errors         11-4         12-6           Commit 1 Error         6-2         9-5	Trailing After 7		
Leading After 8         20-1         26-1           Trailing After 8         0-13         0-20           Tied After 8         1-1         3-1           Shutouts         1-2         1-2           Extra Innings         -         2-0           Score 0-5 Runs         5-9         5-15           Score 6+ Runs         16-7         24-7           Allow 0-5 Runs         14-2         19-3           Allow 6+ Runs         6-14         10-19           Commit 0 Errors         11-4         12-6           Commit 1 Error         6-2         9-5	Tied After 7		
Trailing After 8         0-13         0-20           Tied After 8         1-1         3-1           Shutouts         1-2         1-2           Extra Innings         -         2-0           Score 0-5 Runs         5-9         5-15           Score 6+ Runs         16-7         24-7           Allow 0-5 Runs         14-2         19-3           Allow 6+ Runs         6-14         10-19           Commit 0 Errors         11-4         12-6           Commit 1 Error         6-2         9-5			
Tied After 8         1-1         3-1           Shutouts         1-2         1-2           Extra Innings         -         2-0           Score 0-5 Runs         5-9         5-15           Score 6+ Runs         16-7         24-7           Allow 0-5 Runs         14-2         19-3           Allow 6+ Runs         6-14         10-19           Commit 0 Errors         11-4         12-6           Commit 1 Error         6-2         9-5			0-20
Extra Innings         -         2-0           Score 0-5 Runs         5-9         5-15           Score 6+ Runs         16-7         24-7           Allow 0-5 Runs         14-2         19-3           Allow 6+ Runs         6-14         10-19           Commit 0 Errors         11-4         12-6           Commit 1 Error         6-2         9-5	Tied After 8		3-1
Extra Innings         -         2-0           Score 0-5 Runs         5-9         5-15           Score 6+ Runs         16-7         24-7           Allow 0-5 Runs         14-2         19-3           Allow 6+ Runs         6-14         10-19           Commit 0 Errors         11-4         12-6           Commit 1 Error         6-2         9-5	Shutouts	1-9	1-9
Score 6+ Runs         16-7         24-7           Allow 0-5 Runs         14-2         19-3           Allow 6+ Runs         6-14         10-19           Commit 0 Errors         11-4         12-6           Commit 1 Error         6-2         9-5	Extra Innings	-	2-0
Score 6+ Runs         16-7         24-7           Allow 0-5 Runs         14-2         19-3           Allow 6+ Runs         6-14         10-19           Commit 0 Errors         11-4         12-6           Commit 1 Error         6-2         9-5	0 0.5 D		
Allow 0-5 Runs     14-2     19-3       Allow 6+ Runs     6-14     10-19       Commit 0 Errors     11-4     12-6       Commit 1 Error     6-2     9-5			
Allow 6+ Runs     6-14     10-19       Commit 0 Errors     11-4     12-6       Commit 1 Error     6-2     9-5			
Commit 0 Errors         11-4         12-6           Commit 1 Error         6-2         9-5			
Commit 1 Error 6-2 9-5	Allow 6+ Runs	6-14	10-19
Commit 1 Error 6-2 9-5	Commit 0 Errors	<u>1</u> 1-4	12-6
	Commit 1 Error		9-5
	Commit 2+ Errors	4-9	8-11

# HALL OF FAME COACH



• Hall, who won his 1,300th career game on April 25, 2021 and his 1,000th win at Georgia Tech on March 20, 2018, stands fourth among active Division I coaches in career victories entering the 2021 season.

- In 2019, Hall earned his fourth ACC Coach of the Year honor.
  - In his career both as an assistant and head coach - Hall has been part of over 1,600 victories and seven trips to the College World Series.
- Hall has led Tech to the NCAA Tournament on 21 occasions and guided the Jackets to the NCAA College World Series in 1994, 2002 and 2006 -- the program's only three berths.

### WINNINGEST ACTIVE DIVISION I **BASEBALL COACHES**

### **END OF 2021 REGULAR SEASON**

1. Paul Mainieri, LSU	1,501
2. John Anderson, Minnesota	1,330
3. DANNY HALL, Georgia Tech	1,309
Keith Guttin, Missouri St	1,309
5. Gary Gilmore, Coastal Carolina	1,235
6. Mike Sansing, Kennesaw St	1,158
7. Elliott Avent, NC State	1,141
8. Dave Van Horn, Arkansas	1,113
9. Rich Hill, San Diego	1,077
10. Paul Kostacopoulos, Navy	985
11. Steve Owens, Rutgers	939

### HALL BY THE NUMBERS

1,310	career wins as a head coach
1,102	wins at Georgia Tech
145	total draft picks coached at Tech
130	all-ACC honors
108	all-American selections by 41 GT players
52	Tech's school record for wins set in 2002
26	freshman all-Americans
21	NCAA Regional appearances at Tech
16	top-two ACC offensive finishes
16	Academic all-America honors by GT players
7	Yellow Jackets drafted in the first round
7	ACC regular season/division titles ('97, '00, '04, '05, '11, '19, '21)
6	NCAA Super Regional appearances at Tech
5	ACC tournament titles (2000, 2003, 2005, 2012, 2014)
3	College World Series appearances (only three in Tech history)

### HALL'S COACHING TREE

HEAD COACHES



Scott Stricklin - Georgia Tech Assistant 2002-04 Kent State player 1991-93



Josh Holliday - Georgia Tech Assistant 2005-07



Greg Beals - Kent State player 1989-91



Bobby Moranda - Georgia Tech Assistant 2002-07



Mike Trapasso - Georgia Tech Assistant 1995-01



Eddie Uschold - Kent State Assistant

ASSISTANT HEAD COACHES



Wally Crancer - Georgia Tech player 2006-07





### **GAME HIGHS**

	u	AIIIE IIIUIIU
TEAM BATT	NG	
At bats:	50	vs Georgia (May 18, 2021)
	50	vs Louisville (May 27, 2021 at Charlotte, N.C.)
Runs scored:	19	vs Louisville (Mar 06, 2021)
Hits:	18	vs Louisville (Mar 06, 2021)
RBIs:	17	vs Louisville (Mar 06, 2021)
Doubles:	6	at NC State (Feb 28, 2021)
	6	vs Pitt (Mar 12, 2021)
Triples:	2	vs Pitt (Mar 13, 2021)
Home runs:	4	vs Kennesaw State (May 01, 2021)
Total bases:	29	vs North Carolina (May 21, 2021)
Walks:	15	vs Georgia (May 18, 2021)
Strikeouts:	15	vs North Carolina (May 20, 2021)
Sac hits:	2	vs Clemson (May 07, 2021)
Sac flies:	3	vs Louisville (Mar 06, 2021)
	3	at Miami (May 14, 2021)
Stolen bases:	5	vs Kennesaw State (Apr 30, 2021)
Hit by pitch:	5	at Duke (Mar 26, 2021)
Caught stealing:	2	at Virginia Tech (Apr 16, 2021)
Runners LOB:	19	vs Georgia (May 18, 2021)
Hit into DP:	2	(9 games)

#### **TEAM FIELDING**

Putouts:	42	vs Georgia (May 18, 2021)
Assists:	14	vs Louisville (May 27, 2021 at Charlotte, N.C.)
Errors:	4	vs Pitt (Mar 12, 2021)
	4	vs Virginia (Apr 01, 2021)
	4	at Notre Dame (Apr 10, 2021)
Passed balls:	3	at NC State (Feb 28, 2021)
DPs turned:	2	(6 games )

<b>TEAM PITCH</b>	ING	
Innings pitched:	14.0	vs Georgia (May 18, 2021)
Runs allowed:	18	vs Pitt (Mar 14, 2021)
Earned runs:	12	vs Louisville (Mar 05, 2021)
	12	vs Florida State (Apr 24, 2021)
Walks allowed:	13	vs Georgia State (Mar 03, 2021)
	13	vs Louisville (May 27, 2021 at Charlotte, N.C.)
Strikeouts:	18	at NC State (Feb 27, 2021)
	18	vs Georgia (May 18, 2021)
Hits allowed:	19	vs Pitt (Mar 12, 2021)
	19	vs Pitt (Mar 14, 2021)
Doubles allowed:	6	at Virginia Tech (Apr 16, 2021)
Triples allowed:	3	vs Clemson (May 26, 2021 at Charlotte, N.C.)
Homers allowed:	4	vs Pitt (Mar 14, 2021)
	4	vs Louisville (May 27, 2021 at Charlotte, N.C.)
Wild pitches:	5	vs Eastern Kentucky (Feb 20, 2021)
Hit batters:	4	vs Virginia (Apr 03, 2021)

#### **INDIVIDUAL BATTING**

At bats:	8	Luke Waddell vs Georgia (May 18, 2021)
Runs scored:	4	Justyn-Henry Mallo at Virginia Tech (Apr 16, 2021)
Hits:	5	Jake DeLeo at Virginia Tech (Apr 18, 2021)
RBIs:	6	Andrew Jenkins at Virginia Tech (Apr 16, 2021)
	6	Justyn-Henry Mallo at Miami (May 14, 2021)
Doubles:	2	(10 games)
Triples:	1	(12 games)
Home runs:	2	(4 games)
Total bases:	10	Stephen Reid vs Kennesaw State (May 01, 2021)
	10	Justyn-Henry Mallo at Miami (May 14, 2021)
Walks:	4	Justyn-Henry Mallo vs Georgia (May 18, 2021)
Strikeouts:	4	Drew Compton vs USC Upstate (Apr 06, 2021)
Sac hits:	1	(8 games)
Sac flies:	1	(24 games )
Stolen bases:	2	Justyn-Henry Mallo vs Kennesaw State (Apr 30, 2021)
	2	Andrew Jenkins vs Kennesaw State (Apr 30, 2021)
Hit by pitch:	3	Andrew Jenkins vs Louisville (Mar 06, 2021)
	3	Tres Gonzalez at Duke (Mar 26, 2021)
Caught stealing:	1	(11 games)
Runners LOB:	5	Stephen Reid at Duke (Mar 26, 2021)
	5	Justyn-Henry Mallo vs Louisville (May 27, 2021 at Charlotte, N.C.)

### INDIVIDUAL FIELDING

Putouts:	21	Kevin Parada vs Georgia (May 18, 2021)
Assists:	6	Luke Waddell at Duke (Mar 26, 2021)
	6	Austin Wilhite vs Virginia (Apr 03, 2021)
	6	Austin Wilhite vs Kennesaw State (Apr 30, 2021)
Errors:	4	Justyn-Henry Mallo vs Virginia (Apr 01, 2021)
Passed balls:	3	Jake Holland at NC State (Feb 28, 2021)

#### INDIVIDUAL PITCHING

INDIVIDUAL	. PII GNINU	
Innings pitched:	8.0	Andy Archer at Duke (Mar 27, 2021)
Runs allowed:	7	Brant Hurter vs Louisville (Mar 05, 2021)
	7	Luke Bartnicki vs Pitt (Mar 12, 2021)
	7	Andy Archer vs Florida State (Apr 24, 2021)
Earned runs:	7	Brant Hurter vs Louisville (Mar 05, 2021)
Walks allowed:	6	Andy Archer vs Florida State (Apr 24, 2021)
Strikeouts:	11	Brant Hurter vs Pitt (Mar 12, 2021)
Hits allowed:	10	Brant Hurter vs Pitt (Mar 12, 2021)
Doubles allowed:	5	Andy Archer at Virginia Tech (Apr 16, 2021)
Triples allowed:	2	Brody Westbrooks vs Clemson (May 26, 2021 at
Charlotte, N.C.)		
Homers allowed:	3	Andy Archer at NC State (Feb 27, 2021)
Wild pitches:	2	(7 games)
Hit batters:	2	(10 games)

### **SERIES BY SERIES STATS**

HITTING	W-L	Avg.	R	Н	2B	3B	HR	RBI	BB K SB
Eastern Ky.	2-1	.280	25	30	7	0	5	22	20 24 5
Mercer	1-0	.378	7	14	3	0	2	7	4 3 0
NC State	3-0	.296	25	32	10	1	4	23	17 23 1
Ga. State	1-1	.194	8	13	1	1	0	6	12 21 0
L'Ville	3-1	.354	47	58	15	3	7	44	24 27 1
Pitt	1-2	.371	26	43	12	3	1	26	11 23 1
Wake Forest	2-1	.228	13	23	3	0	2	12	7 27 1
Duke	2-1	.261	15	29	5	1	4	11	8 30 5
Virginia	1-2	.272	12	28	5	1	3	10	12 27 1
USC Upstate	0-1	.243	3	9	1	0	2	2	3 12 1
Notre Dame	1-2	.271	13	29	7	0	2	9	17 28 2
Auburn	0-1	.143	3	4	0	0	1	3	4 5 0
Virginia Tech	2-1	.290	26	31	9	0	4	23	16 26 1
Florida State	1-2	.273	19	27	8	0	3	19	11 22 0
Georgia	2-0	.200	14	17	3	0	1	12	25 25 2
Kennesaw St.	1-2	.262	19	27	7	0	7	17	15 24 6
Clemson	3-1	.281	26	38	7	1	7	24	12 39 1
Miami	1-2	.302	21	32	6	0	4	21	10 24 0
UNC	2-1	.346	22	37	9	1	2	20	7 24 0

PITCHING	W-L	ERA	IP	Н	R	ER	ВВ	K	Opp. Avg.
Eastern Ky.	2-1	4.33	27.0	21	16	13	16	28	.208
Mercer	1-0	3.00	9.0	5	3	3	5	7	.152
NC State	3-0	2.67	27.0	21	9	8	10	37	.210
Ga. State	1-1	5.50	18.0	15	12	11	17	17	.234
L'Ville	3-1	7.85	39.0	52	36	34	28	33	.319
Pitt	1-2	5.67	57.0	43	32	17	11	34	.341
Wake Forest	2-1	2.42	26.0	16	8	7	15	30	.172
Duke	2-1	3.81	26.0	25	11	11	10	29	.255
Virginia	1-2	6.33	27.0	31	24	19	13	23	.292
USC Upstate	0-1	9.00	9.0	15	9	9	5	9	.366
Notre Dame	1-2	6.48	25.0	30	19	18	12	20	.303
Auburn	0-1	7.00	9.0	6	7	7	8	7	.188
Virginia Tech	2-1	6.92	26.0	30	22	20	19	21	.300
Florida State	1-2	8.67	27.0	32	30	26	26	29	.286
Georgia	2-0	3.91	23.0	22	11	10	11	28	.262
Kennsaw St.	1-2	6.58	26.0	31	20	19	11	19	.298
Clemson	3-1	6.43	35.0	35	25	25	17	49	.261
Miami	1-2	6.48	25.0	31	18	18	16	21	.304
UNC	2-1	6.00	27.0	28	18	18	12	25	.257

### **MONTH-BY-MONTH**

UNDER COACH DANNY HALL (1994-present)									
Year	Jan./Feb.	Mar.	Apr.	May/June	Final				
1994	6-2	15-2	13-6	16-7	50-17				
1995	7-3	11-6	13-6	7-7	38-22				
1996	4-6	15-3	11-8	10-7	40-24				
1997	9-0	18-2	9-8	10-5	46-15				
1998	8-4	13-5	11-8	9-5	41-22				
1999	8-4	15-2	8-9	7-5	38-20				
2000	8-3	13-5	16-3	13-5	50-16				
2001	10-1	12-6	11-7	8-6	41-20				
2002	8-1	14-3	14-5	16-7	52-16				
2003	7-0	14-5	11-6	12-7	44-18				
2004	6-3	10-8	9-6	19-4	44-21				
2005	7-2	14-3	10-7	14-7	45-19				
2006	10-0	12-4	11-8	17-6	50-18				
2007	6-5	12-6	9-6	5-8	32-25				
2008	5-1	17-4	9-8	10-8	41-21				
2009	6-1	12-3	10-7-1	10-8	38-19-1				
2010	7-1	15-2	13-5	12-7	47-15				
2011	5-3	16-2	10-8	11-8	42-21				
2012	7-2	11-8	8-9	12-7	38-26				
2013	8-1	13-5	7-10	9-11	37-27				
2014	5-4	10-9	11-6	11-8	37-27				
2015	7-3	11-7	8-7	6-6	32-23				
2016	7-0	12-5	10-9	9-11	38-25				
2017	7-1	7-9	7-11	6-7	27-28				
2018	6-2	10-9	8-10	7-6	31-27				
2019	5-3	14-6	11-5	11-4	43-16				
2020	7-3	4-2	-	-	11-5				
2021	6-1	7-6	7-10	9-4	29-22				
<b>TOTALS</b>	192-60		275-198-	1	1102-578-1				
		348-137		286-182					

### **GAME-WINNING PLAYS**

#### Game-winning plays are ones that give Tech the lead or break a tie en route to win

Game	Play	Inn.	Final
EKU	Andrew Jenkins reaches on error	6	12-6
EKU	Justyn-Henry Malloy fielder's choice RBI	5	7-1
MER	Kevin Parada 2 RBI single left side	2	7-3
NCSU	Justyn-Henry Malloy RBI single to right	2	9-2
NCSU	Luke Waddell 3-run home run	7	8-3
NCSU	Drew Compton two-RBI double	1	8-4
UL	Andrew Jenkins HBP RBI	2	19-6
UL	Stephen Reid solo HR	3	13-9
Pitt	Drew Compton RBI single	7	5-3
WFU	Tres Gonzalez 2-run home run	2	3-1
WFU	Kevin Parada fielder's choice RBI	1	8-1
Duke	Kevin Parada RBI triple	3	5-2
Duke	Brad Grenkoski RBI single	5	3-0
UVA	Austin Wilhite RBI walk	1	6-5
ND	Stephen Reid two-run homer	8	4-2
VT	Justyn-Henry Malloy two-RBI double	7	15-11
VT	Tres Gonzalez RBI single	7	11-4
GSU	Tres Gonzales scores on balk	5	7-2
FSU	John Anderson fielder's chioce RBI	5	9-8
UGA	Justyn-Henry Malloy 3-run home run	1	7-5
KSU	Kevin Parada two RBI double	5	13-5
CLEM	Jake DeLeo RBI single	3	6-1
CLEM	Justyn-Henry Malloy solo HR	9	6-5
CLEM	Andrew Jenkins 2-run HR	7	9-8
MIA	Kevin Parada infield RBI single	3	14-3
UGA	Justyn-Henry Malloy sac fly RBI	14	7-6
UNC	Drew Compton solo HR	9	10-9
UNC	Austin Wilhite RBI single	2	10-6
LOU	Andrew Jenkins RBI double	12	9-8

GAME WINNING RBI LEADERS	2021	CAREER
Austin Wilhite	2	11
Luke Waddell	1	10
Colin Hall	-	6
Justyn-Henry Malloy	6	6
Drew Compton	3	5
Kevin Parada	5	5
Andrew Jenkins	4	4
Tres Gonzalez	3	3
Stephen Reid	2	3
John Anderson	1	1
Jake DeLeo	1	1
Jadyn Jackson	-	1
Brad Grenkoski	1	1

### **CAREER WALK-OFF HITS**

Player (Date)	Play	lnn.	Final
A. Wilhite vs. Radford (5/4/18)	Ground-rule double	B9	6-5
J. Jackson vs. Virginia Tech (3/6/20	) RBI single	B9	4-3
J-H. Malloy vs. Clemson (5/8/21)	Solo HR	В9	6-5
J-H. Malloy vs. Georgia (5/18/21)	Sac fly RBI	B14	7-6
D. Compton vs. UNC (5/21/21)	Solo HR	B9	10-9

@GTBaseball - 9 www.RamblinWreck.com

# 2021 Georgia Tech Baseball Game Results for Georgia Tech (as of May 28, 2021) (All games)

Date	Opponent		Score	Inns	Overall	ACC	Pitcher of record	Attend	Time
Feb 19, 2021	EASTERN KENTUCKY	W	12-6	9	1-0-0	0-0-0	Finley, J (W 1-0)	713	3:19
Feb 20, 2021	EASTERN KENTUCKY	L	6-9	9	1-1-0	0-0-0	Archer, A (L 0-1)	713	4:09
Feb 21, 2021	EASTERN KENTUCKY	W	7-1	9	2-1-0	0-0-0	Crawford, S (W 1-0)	713	2:56
Feb 24, 2021	MERCER	W	7-3	9	3-1-0	0-0-0	Mannelly, J (W 1-0)	713	3:29
* Feb 26, 2021	at #8 NC State	W	9-2	9	4-1-0	1-0-0	Hurter, B (W 1-0)	198	
* Feb 27, 2021	at #8 NC State	W	8-3	9	5-1-0	2-0-0	Smith, Dal (W 1-1)	198	2:45
* Feb 28, 2021	at #8 NC State	W	8-4	9	6-1-0	3-0-0	King, B (W 1-0)	327	3:34
Mar 03, 2021	GEORGIA STATE	L	1-10	9	6-2-0	3-0-0	Roedig, C (L 0-1)	713	3:33
* Mar 05, 2021	#1 LOUISVILLE	L	6-13	9	6-3-0	3-1-0	Hurter, B (L 1-1)	713	3:56
* Mar 06, 2021	#1 LOUISVILLE	W	19-6	9	7-3-0	4-1-0	Archer, A (W 1-1)	713	3:42
* Mar 07, 2021	#1 LOUISVILLE	W	13-9	9	8-3-0	5-1-0	Finley, J (W 2-0)	713	3:34
* Mar 12, 2021	PITT	L	9-11	9	8-4-0	5-2-0	Bartnicki, L (L 0-1)	713	3:53
* Mar 13, 2021	PITT	W	5-3	9	9-4-0	6-2-0	Archer, A (W 2-1)	713	2:45
* Mar 14, 2021	PITT	L	12-18	9	9-5-0	6-3-0	Crawford, S (L 1-1)	713	3:48
* Mar 19, 2021	at Wake Forest	L	2-6	9	9-6-0	6-4-0	Hurter, B (L 1-2)	327	3:15
* Mar 20, 2021	at Wake Forest	W	3-1	9	10-6-0	7-4-0	Archer, A (W 3-1)	315	2:39
* Mar 21, 2021	at Wake Forest	W	8-1	9	11-6-0	8-4-0	Crawford, S (W 2-1)	441	3:13
* Mar 26, 2021	at Duke	W	5-2	9	12-6-0	9-4-0	Hurter, B (W 2-2)	0	3:20
* Mar 27, 2021	at Duke	W	3-0	9	13-6-0	10-4-0	Archer, A (W 4-1)	0	2:44
* Mar 28, 2021	at Duke	L	7-9	9	13-7-0	10-5-0	Crawford, S (L 2-2)	0	3:09
* Apr 01, 2021	VIRGINIA	W	6-5	9	14-7-0	11-5-0	Hurter, B (W 3-2)	713	2:50
* Apr 02, 2021	VIRGINIA	L	2-8	9	14-8-0	11-6-0	Archer, A (L 4-2)	713	3:20
* Apr 03, 2021	VIRGINIA	L	4-11	9	14-9-0	11-7-0	Crawford, S (L 2-3)	713	3:21
Apr 06, 2021	USC UPSTATE	L	3-9	9	14-10-0	11-7-0	Roedig, C (L 0-2)	713	3:27
* Apr 09, 2021	at #12 Notre Dame	L	9-10	9	14-11-0	11-8-0	Maxwell, Z (L 0-1)	309	3:34
* Apr 10, 2021	at #12 Notre Dame	L	0-7	9	14-12-0	11-9-0	Archer, A (L 4-3)	152	2:39
* Apr 11, 2021	at #12 Notre Dame	W	4-2	9	15-12-0	12-9-0	Siegel, J (W 1-0)	125	3:03
Apr 13, 2021	AUBURN	L	3-7	9	15-13-0	12-9-0	Grissom, M (L 0-1)	713	2:41
* Apr 16, 2021	at #12 Virginia Tech	W	15-11	9	16-13-0	13-9-0	Bartnicki, L (W 1-1)	731	4:36
* Apr 17, 2021	at #12 Virginia Tech	L	0-7	9	16-14-0	13-10-0	Crawford, S (L 2-4)	1000	3:12
* Apr 18, 2021	at #12 Virginia Tech	W	11-4	9	17-14-0	14-10-0	Maxwell, Z (W 1-1)	863	3:16
Apr 20, 2021	at Georgia State	W	7-2	9	18-14-0	14-10-0	Brown, D (W 1-0)	321	3:25
* Apr 23, 2021	#17 FLORIDA STATE	L	0-9	9	18-15-0	14-11-0	Hurter, B (L 3-3)	713	2:47
* Apr 24, 2021	#17 FLORIDA STATE	L	10-13	9	18-16-0	14-12-0	Archer, A (L 4-4)	713	3:25
* Apr 25, 2021	#17 FLORIDA STATE	W	9-8	9	19-16-0	15-12-0	Maxwell, Z (W 2-1)	713	3:20
Apr 27, 2021	at #20 Georgia	W	7-5	9	20-16-0	15-12-0	Smith, Dal (W 2-0)	664	3:32
Apr 30, 2021	KENNESAW STATE	L	1-5	9	20-17-0	15-12-0	Hurter, B (L 3-4)	713	2:36
May 01, 2021	KENNESAW STATE	W	13-5	9	21-17-0	15-12-0	Mannelly, J (W 2-0)	713	3:02
May 02, 2021	at Kennesaw State	L	5-10	9	21-18-0	15-12-0	Smith, Dal (L 2-1)	120	3:06
* May 07, 2021	CLEMSON	W	6-1	9	22-18-0	16-12-0	Hurter, B (W 4-4)	935	2:36
* May 08, 2021	CLEMSON	W	6-5	9	23-18-0	17-12-0	Huff, C (W 1-0)	1163	3:13
* May 09, 2021	CLEMSON	W	9-8	9	24-18-0	18-12-0	Crawford, S (W 3-4)	1163	3:35
* May 14, 2021	at Miami	W	14-3	9	25-18-0	19-12-0	Hurter, B (W 5-4)	627	3:19
* May 15, 2021	at Miami	L	3-10	9	25-19-0	19-13-0	Archer, A (L 4-5)	641	3:10
* May 16, 2021	at Miami	L	4-5	9	25-20-0	19-14-0	Maxwell, Z (L 2-2)	604	2:38
May 18, 2021	GEORGIA	W	7-6	(14)	26-20-0	19-14-0	Medich, J (W 1-0)	1163	5:37
* May 20, 2021	NORTH CAROLINA	L	2-3	9	26-21-0	19-15-0	Bartnicki, L (L 1-2)	1163	2:39
* May 21, 2021	NORTH CAROLINA	W	10-9	9	27-21-0	20-15-0	Bartnicki, L (W 2-2)	1163	3:49
* May 22, 2021	NORTH CAROLINA	W	10-6	9	28-21-0	21-15-0	Grissom, M (W 1-1)	1163	3:18
May 26, 2021	vs Clemson	L	5-11	9	28-22-0	21-15-0	Smith, Dal (L 2-2)	3915	2:33
May 27, 2021	vs Louisville	W	9-8	(12)	29-22-0	21-15-0	Brown, D (W 2-0)	3002	5:07

<sup>()</sup> extra inning game

### 2021 Georgia Tech Baseball Overall Statistics for Georgia Tech (as of May 27, 2021) (All games Sorted by Batting avg)

Record: 29-22 Home: 15-13 Away: 13-8 Neutral: 1-1 ACC: 21-15

Player	avg	gp-gs	ab	r	h	2b	3b	hr	rbi	tb	slg%	bb	hp	so g	gdp	ob%	sf	sh	sb-att	ро	а	е	fld%
Kevin Parada	.328	47-46	198	39	65	20	2	7	37	110	.556	15	5	38	3	.388	1	0	1-2	378	30	5	.988
Luke Waddell	.314	51-51	207	37	65	11	1	6	29	96	.464	29	10	16	2	.413	6	1	3-6	72	117	7	.964
Andrew Jenkins	.305	40-35	141	25	43	11	1	7	31	77	.546	7	12	38	3	.378	4	0	2-3	182	13	4	.980
Justyn-HenryMalloy	.296	51-50	189	49	56	16	1	10	39	104	.550	45	2	38	4	.433	2	0	4-5	29	69	17	.852
Tres Gonzalez	.292	51-51	185	35	54	14	1	3	27	79	.427	39	7	36	3	.431	1	3	5-6	117	5	1	.992
Drew Compton	.286	48-42	168	34	48	9	1	9	30	86	.512	24	4	54	1	.386	1	0	0-0	173	13	3	.984
Jake DeLeo	.265	50-43	170	25	45	7	1	2	22	60	.353	14	1	35	5	.321	2	0	5-6	81	4	3	.966
Austin Wilhite	.261	48-46	153	30	40	9	0	2	19	55	.359	21	7	48	2	.374	1	2	5-8	93	116	5	.977
Stephen Reid	.251	44-43	179	28	45	11	0	8	36	80	.447	11	0	53	1	.290	3	0	0-0	46	1	1	.979
	•		•																				
Jamie Taylor	.667	4-0	3	0	2	0	1	0	1	4	1.333	1	0	0	1	.750	0	0	0-0	1	0	0	1.000
Tervell Johnson	.500	3-0	2	0	1	0	0	0	0	1	.500	1	0	1	0	.667	0	0	0-0	0	0	0	.000
Cameron Turley	.333	11-3	12	3	4	2	0	Ο	2	6	.500	2	1	4	0	.467	0	2	0-0	56	0	0	1.000
John Anderson	.289	16-10	45	9	13	1	0	4	10	26	.578	4	0	15	0	.333	2	0	0-0	1	2	1	.750
Brad Grenkoski	.269	28-13	52	6	14	2	0	2	10	22	.423	4	2	18	0	.339	1	0	2-2	32	1	1	.971
Charlie Benson	.250	7-0	4	3	1	1	0	0	2	2	.500	0	0	2	0	.250	0	0	0-0	1	0	0	1.000
Colin Hall	.246	17-17	61	13	15	2	2	Ο	7	21	.344	12	0	11	0	.370	0	0	1-1	46	1	2	.959
Jadyn Jackson	.200	12-0	10	2	2	0	0	0	1	2	.200	1	0	5	0	.273	0	0	0-0	4	8	0	1.000
Thomas, H	.182	10-1	11	1	2	1	0	Ο	1	3	.273	0	0	5	0	.182	0	0	0-0	4	0	1	.800
Jake Holland	.158	15-8	38	4	6	1	1	1	6	12	.316	4	0	17	1	.238	0	0	0-0	47	4	2	.962
Strickland,	.000	1-0	0	1	0	0	0	0	1	0	.000	1	0	0	0	1.000	0	0	0-0	0	0	0	.000
Totals	.285	51	1828	344	521	118	12	61	311	846	.463	235	51	434	26	.377	24	8	28-39	1374	433	66	.965
Opponents	.272	51	1801	330	489	100	14	60	302	797	.443	263	70	468	23	.382	19	21	50-61	1359	467	52	.972

LOB - Team (443), Opp (470). DPs turned - Team (32), Opp (38). IBB - Team (2), Gonzalez, T 1, Compton, D 1, Opp (10). Picked off - Gonzalez, T 1, Reid, S 1.

### (All games Sorted by Earned run avg)

Player	era	w-I	app gs	cg	sho	sv	ip	h	r	er	bb	so	2b	3b	hr k	o/avg	wp	hp	bk s	sfa s	sha
Brant Hurter	3.74	5-4	14 14	0	0/0	0	79.1	78	40	33	19	76	12	2	9	.250	11	13	0	3	3
Sam Crawford	5.36	3-4	16 10	0	0/0	0	50.1	55	35	30	19	35	11	1	9	.272	1	4	1	1	4
Andy Archer	5.45	4-5	14 13	0	0/1	0	66.0	69	48	40	33	70	17	2	9	.258	3	7	1	1	2
Zach Maxwell	3.26	2-2	21 0	0	0/1	3	30.1	19	14	11	37	54	3	0	2	.186	8	4	0	2	5
Josiah Siegel	3.81	1-0	15 1	0	0/0	1	26.0	25	12	11	13	22	6	2	2	.258	2	1	0	1	1
Dawson Brown	4.50	2-0	13 0	0	0/0	0	14.0	18	7	7	9	12	1	1	4	.327	4	5	1	1	0
Austin Wilhite	4.50	0-0	3 0	0	0/0	0	2.0	3	1	1	0	2	1	0	0	.375	0	1	0	1	0
Joseph Mannelly	5.60	2-0	16 0	0	0/0	0	27.1	27	18	17	16	28	4	1	4	.260	7	4	0	1	0
Marquis Grissom, Jr.	5.96	1-1	7 5	0	0/0	1	22.2	24	15	15	13	24	4	1	3	.267	2	3	0	0	0
Luke Bartnicki	6.11	2-2	25 0	0	0/0	6	35.1	42	28	24	18	34	10	0	2	.309	2	5	1	1	3
Brody Westbrooks	6.43	0-0	6 0	0	0/0	0	7.0	12	5	5	3	6	4	2	1	.400	0	1	0	0	1
Jackson Finley	6.75	2-0	5 0	0	0/0	1	8.0	12	7	6	Ο	14	6	0	0	.353	2	2	1	0	0
Dalton Smith	7.15	2-2	21 5	0	0/0	1	34.0	36	29	27	22	32	6	2	4	.263	4	6	0	3	0
Hugh Chapman	8.10	0-0	13 0	0	0/0	0	13.1	12	12	12	15	13	1	0	3	.235	2	4	Ο	0	0
Chance Huff	9.74	1-0	18 0	0	0/0	2	20.1	28	22	22	16	19	5	0	2	.329	9	1	0	1	0
Ben King	10.38	1-0	7 0	0	0/0	0	4.1	4	5	5	9	9	3	0	0	.267	0	2	Ο	0	2
John Medich	11.12	1-0	10 0	0	0/0	0	11.1	12	15	14	10	15	3	0	4	.267	6	5	0	1	0
Cort Roedig	15.63	0-2	7 3	0	0/0	0	6.1	12	15	11	10	3	3	0	2	.400	1	2	1	2	0
Will Shirah	99.00	0-0	1 0	0	0/0	0	0.0	1	2	2	1	0	0	0	0 .	1.000	0	0	0	0	0
Totals	5.76	29-22	51 51	0	1/1	15	458.0	489	330	293	263	468	100	14	60	.272	64	70	6	19	21
Opponents	5.90	22-29	51 51	1	3/3	11	453.0	521	344	297	235	434	118	12	61	.285	59	51	6	24	8

PB - Team (9), Holland, J 5, Parada, K 4, Opp (12). Pickoffs - Team (3), Siegel, J 1, Crawford, S 1, Bartnicki, L 1, Opp (2). SBA/ATT - Parada, K (41-46), Bartnicki, L (10-12), Holland, J (9-10), Hurter, B (8-9), Archer, A (6-7), Chapman, H (4-6), Crawford, S (5-6), Mannelly, J (4-4), Smith, Dal (3-3), Siegel, J (1-3), Brown, D (2-2), Maxwell, Z (2-2), Huff, C (2-2), King, B (0-1), Medich, J (1-1), Finley, J (1-1), Grissom, M (1-1), Roedig, C (0-1).

## 2021 Georgia Tech Baseball Overall Statistics for Georgia Tech (as of May 27, 2021) (All games Sorted by Fielding pct)

Player	С	ро	а	е	fld%	dp	sba	csb	sba%	pb	ci
Cameron Turley	56	56	0	0	1.000	0	0	0	.000	0	0
Jadyn Jackson	12	4	8	0	1.000	0	0	0	.000	0	0
Marquis Grissom, Jr.	5	2	3	0	1.000	0	1	0	1.000	0	0
Luke Bartnicki	5	0	5	0	1.000	0	10	2	.833	0	0
Jackson Finley	3	1	2	0	1.000	0	1	0	1.000	0	0
Dalton Smith	3	0	3	0	1.000	0	3	0	1.000	0	0
John Medich	3	0	3	0	1.000	0	1	0	1.000	0	0
Josiah Siegel	2	0	2	0	1.000	0	1	2	.333	0	0
Brody Westbrooks	1	0	1	0	1.000	0	0	0	.000	0	0
Charlie Benson	1	1	0	0	1.000	0	0	0	.000	0	0
Zach Maxwell	1	1	0	0	1.000	0	2	0	1.000	0	0
Chance Huff	1	0	1	0	1.000	0	2	0	1.000	0	0
Jamie Taylor	1	1	0	0	1.000	0	0	0	.000	0	0
Tres Gonzalez	123	117	5	1	.992	0	0	0	.000	0	0
Kevin Parada	413	378	30	5	.988	3	41	5	.891	4	0
Drew Compton	189	173	13	3	.984	13	0	0	.000	0	0
Andrew Jenkins	199	182	13	4	.980	15	0	0	.000	0	0
Stephen Reid	48	46	1	1	.979	1	0	0	.000	0	0
Austin Wilhite	214	93	116	5	.977	22	0	0	.000	0	0
Brad Grenkoski	34	32	1	1	.971	0	0	0	.000	0	0
Jake DeLeo	88	81	4	3	.966	1	0	0	.000	0	0
Luke Waddell	196	72	117	7	.964	26	0	0	.000	0	0
Jake Holland	53	47	4	2	.962	0	9	1	.900	5	0
Colin Hall	49	46	1	2	.959	0	Ο	0	.000	0	0
Justyn-HenryMalloy	115	29	69	17	.852	2	0	0	.000	0	0
Sam Crawford	12	1	9	2	.833	0	5	1	.833	0	0
Thomas, H	5	4	0	1	.800	0	Ο	0	.000	0	0
Andy Archer	13	2	8	3	.769	1	6	1	.857	0	0
Brant Hurter	12	3	6	3	.750	0	8	1	.889	0	0
Dawson Brown	4	0	3	1	.750	0	2	0	1.000	0	0
John Anderson	4	1	2	1	.750	0	Ο	0	.000	0	0
Joseph Mannelly	3	1	1	1	.667	0	4	0	1.000	0	0
Ben King	3	0	2	1	.667	0	0	1	.000	0	0
Hugh Chapman	1	0	0	1	.000	0	4	2	.667	0	0
Cort Roedig	1	0	0	1	.000	0	0	1	.000	0	0
Strickland,	0	0	0	0	.000	0	0	0	.000	0	0
Will Shirah	0	0	0	0	.000	0	0	0	.000	0	0
Tervell Johnson	0	0	0	0	.000	0	0	0	.000	0	0
Totals	1873	1374	433	66	.965	32	50	11	.820	9	0
Opponents	1878	1359	467	52	.972	38	28	11	.718	12	0

Hitting minimums - 1 Games 1.5 AB/Game Pitching minimums - 1 Games 0.8 IP/Game

### 2021 Georgia Tech Baseball Overall Statistics for Georgia Tech (as of May 27, 2021) (ACCT Sorted by Batting avg)

Record: 1-1 Home: 0-0 Away: 0-0 Neutral: 1-1 ACC: 0-0

Player	avg	gp-gs	ab	r	h	2b	3b	hr	rbi	tb	slg%	bb	hp	so g	gdp	ob%	sf	sh	sb-att	ро	а	e fld%
Drew Compton	.500	2-2	10	0	5	2	0	0	1	7	.700	0	0	1	0	.500	0	0	0-0	0	0	0 .000
Andrew Jenkins	.500	2-2	10	3	5	1	0	2	4	12	1.200	0	1	3	0	.545	0	0	0-0	11	0	0 1.000
Jake DeLeo	.333	2-2	9	1	3	0	1	0	0	5	.556	1	0	4	0	.400	0	0	0-0	4	1	0 1.000
Kevin Parada	.333	2-2	9	2	3	1	0	1	3	7	.778	1	1	0	0	.455	0	0	0-0	23	1	2 .923
Stephen Reid	.300	2-2	10	2	3	0	0	2	3	9	.900	0	0	2	0	.300	0	0	0-0	2	0	0 1.000
Tres Gonzalez	.200	2-2	10	2	2	1	0	0	0	3	.300	1	0	1	0	.273	0	0	0-0	7	0	0 1.000
Luke Waddell	.125	2-2	8	1	1	0	0	0	1	1	.125	1	1	2	0	.273	1	0	1-1	3	3	0 1.000
Justyn-HenryMalloy	.100	2-2	10	1	1	0	0	0	0	1	.100	1	0	5	0	.182	0	0	0-0	2	2	0 1.000
Austin Wilhite	.000	2-2	5	0	0	0	0	0	0	0	.000	1	0	3	1	.167	0	0	0-0	5	7	0 1.000
Jadyn Jackson	.000	1-0	2	0	0	0	0	0	0	0	.000	0	0	1	0	.000	0	0	0-0	1	1	0 1.000
John Anderson	.000	1-0	1	0	0	0	0	0	0	0	.000	0	0	0	0	.000	0	0	0-0	0	0	0 .000
Charlie Benson	.000	1-0	0	1	0	0	0	0	0	0	.000	0	0	0	0	.000	0	0	0-0	0	0	0 .000
Brad Grenkoski	.000	1-0	0	1	0	0	0	0	0	0	.000	0	0	0	0	.000	0	0	0-0	0	0	0 .000
Cameron Turley	.000	1-0	0	0	0	0	0	0	0	0	.000	0	0	0	0	.000	0	0	0-0	2	0	0 1.000
Totals	.274	2	84	14	23	5	1	5	12	45	.536	6	3	22	1	.340	1	0	1-1	60	19	3 .963
Opponents	.299	2	77	19	23	1	3	7	19	51	.662	17	4	22	1	.449	0	2	6-8	62	21	3 .965

LOB - Team (18), Opp (21). DPs turned - Team (1), Opp (1). IBB - Team (0), Opp (2).

### (ACCT Sorted by Earned run avg)

Player	era	w-I	app gs	cg	sho	sv	ip	h	r	er	bb	so	2b	3b	hr	o/avg	wp	hp	bk s	sfa s	sha_
Luke Bartnicki	0.00	0-0	1 0	0	0/0	0	2.2	0	0	0	1	2	0	0	0	.000	0	0	0	0	1
Zach Maxwell	0.00	0-0	1 0	0	0/0	0	2.2	1	0	0	4	3	0	0	0	.125	0	0	0	0	1
Josiah Siegel	5.40	0-0	1 0	0	0/0	0	1.2	2	1	1	0	2	0	1	0	.286	1	1	0	0	0
Andy Archer	7.71	0-0	1 0	0	0/0	0	2.1	2	2	2	3	1	0	0	0	.286	0	0	0	0	0
Dalton Smith	10.80	0-1	1 1	0	0/0	0	3.1	3	4	4	2	4	0	0	1	.231	0	1	0	0	0
Brody Westbrooks	13.50	0-0	1 0	0	0/0	0	2.0	4	3	3	0	2	0	2	1	.400	0	0	0	0	0
Brant Hurter	15.43	0-0	1 1	0	0/0	0	2.1	4	4	4	2	3	0	0	2	.364	0	1	0	0	0
Dawson Brown	0.00	1-0	1 0	0	0/0	0	0.1	1	0	0	0	0	0	0	0	.500	0	0	0	0	0
Sam Crawford	0.00	0-0	1 0	0	0/0	0	0.0	1	0	0	2	0	0	0	0	1.000	0	0	0	0	0
Joseph Mannelly	9.00	0-0	1 0	0	0/0	0	1.0	1	1	1	1	2	0	0	1	.250	0	0	0	0	0
Chance Huff	13.50	0-0	1 0	0	0/0	0	0.2	2	1	1	0	0	0	0	1	.500	0	0	0	0	0
John Medich	27.00	0-0	1 0	0	0/0	0	1.0	2	3	3	2	3	1	0	1	.400	0	1	0	0	0
Totals	8.55	1-1	2 2	0	0/0	0	20.0	23	19	19	17	22	1	3	7	.299	1	4	0	0	2
Opponents	4.79	1-1	2 2	0	0/0	0	20.2	23	14	11	6	22	5	1	5	.274	1	3	0	1	0

PB - Team (1), Parada, K 1, Opp (1). Pickoffs - Team (1), Bartnicki, L 1. SBA/ATT - Parada, K (6-6), Bartnicki, L (2-4), Hurter, B (3-3), Archer, A (1-1).

# 2021 Georgia Tech Baseball Overall Statistics for Georgia Tech (as of May 27, 2021) (ACCT Sorted by Fielding pct)

Player	С	ро	а	е	fld%	dp	sba	csb	sba%	pb	ci
Austin Wilhite	12	5	7	0	1.000	1	0	0	.000	0	0
Andrew Jenkins	11	11	0	0	1.000	1	0	0	.000	0	0
Tres Gonzalez	7	7	0	0	1.000	0	0	0	.000	0	0
Luke Waddell	6	3	3	0	1.000	1	0	0	.000	0	0
Jake DeLeo	5	4	1	0	1.000	0	0	0	.000	0	0
Justyn-HenryMalloy	4	2	2	0	1.000	0	0	0	.000	0	0
Luke Bartnicki	3	0	3	0	1.000	0	2	2	.500	0	0
Cameron Turley	2	2	0	0	1.000	0	0	0	.000	0	0
Jadyn Jackson	2	1	1	0	1.000	0	0	0	.000	0	0
Stephen Reid	2	2	0	0	1.000	0	0	0	.000	0	0
Brody Westbrooks	1	0	1	0	1.000	0	0	0	.000	0	0
Kevin Parada	26	23	1	2	.923	0	6	0	1.000	1	0
Joseph Mannelly	1	0	0	1	.000	0	0	0	.000	0	0
Charlie Benson	0	0	0	0	.000	0	0	0	.000	0	0
Dawson Brown	0	0	0	0	.000	0	0	0	.000	0	0
John Anderson	0	0	0	0	.000	0	0	0	.000	0	0
Dalton Smith	0	0	0	0	.000	0	0	0	.000	0	0
Josiah Siegel	0	0	0	0	.000	0	0	0	.000	0	0
John Medich	0	0	0	0	.000	0	0	0	.000	0	0
Chance Huff	0	0	0	0	.000	0	0	0	.000	0	0
Brad Grenkoski	0	0	0	0	.000	0	0	0	.000	0	0
Sam Crawford	0	0	0	0	.000	0	0	0	.000	0	0
Drew Compton	0	0	0	0	.000	0	0	0	.000	0	0
Andy Archer	0	0	0	0	.000	0	1	0	1.000	0	0
Brant Hurter	0	0	0	0	.000	0	3	0	1.000	0	0
Zach Maxwell	0	0	0	0	.000	0	0	0	.000	0	0
Totals	82	60	19	3	.963	1	6	2	.750	1	0
Opponents	86	62	21	3	.965	1	1	0	1.000	1	0

Hitting minimums - 1 Games 1.5 AB/Game Pitching minimums - 1 Games 0.8 IP/Game

### 2021 Georgia Tech Baseball Conference statistics for Georgia Tech (as of May 23, 2021) (ACC games only Sorted by Batting avg)

Record: 21-15 Home: 10-8 Away: 11-7 ACC: 21-15

Player	avg	gp-gs	ab	r	h	2b	3b	hr	rbi	tb	slg%	bb	hp	so g	gdp	ob%	sf	sh	sb-att	ро	а	е	fld%
Kevin Parada	.352	33-33	142	29	50	14	2	4	24	80	.563	6	3	28	2	.388	1	0	0-1	274	20	3	.990
Tres Gonzalez	.326	36-36	132	25	43	11	1	2	22	62	.470	22	5	25	2	.438	1	3	3-4	79	4	1	.988
Justyn-HenryMalloy	.322	36-36	143	39	46	13	1	9	30	88	.615	25	1	26	4	.424	1	0	1-1	17	51	15	.819
Luke Waddell	.317	36-36	145	23	46	7	1	4	22	67	.462	20	8	12	0	.418	4	1	1-4	53	84	3	.979
Andrew Jenkins	.303	26-23	89	18	27	7	1	5	22	51	.573	4	9	25	3	.385	2	0	0-1	119	10	3	.977
Jake DeLeo	.287	35-32	122	18	35	5	0	2	21	46	.377	11	1	24	5	.346	2	0	3-4	52	1	2	.964
Austin Wilhite	.282	34-33	110	23	31	8	0	1	15	42	.382	11	6	35	0	.375	1	2	4-6	66	76	2	.986
Drew Compton	.254	33-29	114	25	29	7	1	4	18	50	.439	18	2	37	1	.363	1	0	0-0	132	11	3	.979
Stephen Reid	.238	31-31	126	18	30	10	0	2	21	46	.365	8	0	40	0	.277	3	0	0-0	32	0	0	1.000
Tervell Johnson	1.000	1-0	1	0	1	0	0	0	0	1	1.000	0	0	0	0	1.000	0	0	0-0	0	0	0	.000
Jamie Taylor	.667	3-0	3	0	2	0	1	0	1	4	1.333	0	0	0	1	.667	0	0	0-0	1	0	0	1.000
Jadyn Jackson	.500	8-0	4	2	2	0	0	0	1	2	.500	1	0	2	0	.600	0	0	0-0	2	6	0	1.000
Charlie Benson	.500	1-0	2	1	1	1	0	0	2	2	1.000	0	0	0	0	.500	0	0	0-0	0	0	0	.000
Cameron Turley	.364	8-3	11	3	4	2	0	0	2	6	.545	2	1	4	0	.500	0	2	0-0	49	0	0	1.000
Brad Grenkoski	.316	19-10	38	5	12	2	0	2	9	20	.526	4	1	12	0	.386	1	0	1-1	23	0	1	.958
John Anderson	.294	11-8	34	7	10	1	0	3	9	20	.588	2	0	10	0	.316	2	0	0-0	0	0	0	.000
Colin Hall	.282	11-11	39	11	11	2	2	0	6	17	.436	9	0	6	0	.417	0	0	0-0	29	0	2	.935
Jake Holland	.167	9-3	18	2	3	1	0	0	3	4	.222	2	0	9	0	.250	0	0	0-0	13	1	1	.933
Thomas, H	.143	6-0	7	1	1	0	0	0	1	1	.143	0	0	3	0	.143	0	0	0-0	2	0	0	1.000
Strickland,	.000	1-0	0	1	0	0	0	0	1	0	.000	1	0	0	0	1.000	0	0	0-0	0	0	0	.000
Totals	.300	36	1280	251	384	91	10	38	230	609	.476	146	37	298	18	.383	19	8	13-22	951	294	44	.966
Opponents	.277	36	1265	233	351	74	7	40	209	559	.442	173	45	331	14	.380	15	16	29-34	944	334	33	.975

LOB - Team (295), Opp (330). DPs turned - Team (20), Opp (28). IBB - Team (0), Opp (8). Picked off - Gonzalez, T 1.

### (ACC games only Sorted by Earned run avg)

Player	era	w-I	арр	gs	cg	sho	sv	ip	h	r	er	bb	so	2b	3b	hr	b/avg	wp	hp	bk s	sfa :	sha
Brant Hurter	3.26	5-3	11	11	0	0/0	0	66.1	66	31	24	12	68	12	2	5	.250	10	9	0	3	2
Andy Archer	5.49	4-4	12	12	0	0/1	0	60.2	65	44	37	28	65	17	2	9	.262	2	6	1	1	2
Sam Crawford	6.31	2-4	12	9	0	0/0	0	41.1	51	33	29	17	32	10	1	8	.298	1	4	1	1	4
Austin Wilhite	0.00	0-0	2	0	0	0/0	0	1.2	1	0	0	0	2	0	0	0	.200	0	1	0	1	0
Jackson Finley	3.38	1-0	3	0	0	0/0	1	5.1	7	2	2	0	11	2	0	0	.318	0	0	1	0	0
Josiah Siegel	3.60	1-0	8	0	0	0/0	1	15.0	11	6	6	8	11	3	0	1	.212	0	0	0	1	1
Marquis Grissom, Jr.	4.24	1-0	5	3	0	0/0	1	17.0	16	8	8	9	18	3	1	1	.246	2	3	0	0	0
Dawson Brown	4.91	0-0	6	0	0	0/0	0	7.1	9	4	4	5	9	1	0	3	.300	2	1	0	1	0
Zach Maxwell	5.12	2-2	14	0	0	0/1	3	19.1	15	14	11	25	34	3	0	2	.221	5	4	0	1	3
Joseph Mannelly	5.79	0-0	9	0	0	0/0	0	14.0	15	10	9	11	14	2	1	2	.273	4	2	0	1	0
Dalton Smith	5.94	1-0	13	1	0	0/0	1	16.2	18	12	11	9	15	3	0	1	.277	1	4	0	2	0
Brody Westbrooks	6.75	0-0	2	0	0	0/0	0	1.1	4	1	1	0	0	2	0	0	.500	0	1	0	0	0
Luke Bartnicki	7.71	2-2	17	0	0	0/0	4	23.1	33	23	20	14	24	9	0	2	.347	2	4	1	1	2
Hugh Chapman	10.57	0-0	8	0	0	0/0	0	7.2	7	9	9	13	6	1	0	2	.250	2	2	0	0	0
Chance Huff	11.45	1-0	9	0	0	0/0	1	11.0	17	14	14	10	10	2	0	1	.362	4	0	0	1	0
Cort Roedig	13.50	0-0	3	0	0	0/0	0	1.1	4	6	2	4	3	0	0	0	.500	0	1	1	0	0
Ben King	15.00	1-0	4	0	0	0/0	0	3.0	3	5	5	5	6	3	0	0	.273	0	1	0	0	2
John Medich	15.43	0-0	4	0	0	0/0	0	4.2	8	9	8	2	3	1	0	3	.364	4	2	0	1	0
Will Shirah	99.00	0-0	1	0	0	0/0	0	0.0	1	2	2	1	0	0	0	0	1.000	0	0	0	0	0
Totals	5.74	21-15	36	36	0	1/1	12	317.0	351	233	202	173	331	74	7	40	.277	39	45	5	15	16
Opponents	6.32	15-21	36	36	1	3/3	7	314.2	384	251	221	146	298	91	10	38	.300	39	37	2	19	8

PB - Team (6), Holland, J 4, Parada, K 2, Opp (8). Pickoffs - Team (1), Siegel, J 1, Opp (1). SBA/ATT - Parada, K (27-31), Archer, A (5-6), Chapman, H (3-5), Crawford, S (4-4), Bartnicki, L (4-4), Hurter, B (3-3), Holland, J (2-2), Mannelly, J (2-2), Smith, Dal (2-2), Siegel, J (1-2), Roedig, C (0-1), Grissom, M (1-1), Medich, J (1-1), Maxwell, Z (1-1), Finley, J (1-1), Huff, C (1-1).

## 2021 Georgia Tech Baseball Conference statistics for Georgia Tech (as of May 23, 2021) (ACC games only Sorted by Fielding pct)

Player	С	ро	а	е	fld%	dp	sba	csb	sba%	pb	ci
Cameron Turley	49	49	0	0	1.000	0	0	0	.000	0	0
Stephen Reid	32	32	0	0	1.000	0	0	0	.000	0	0
Jadyn Jackson	8	2	6	0	1.000	0	0	0	.000	0	0
Marquis Grissom, Jr.	4	2	2	0	1.000	0	1	0	1.000	0	0
John Medich	2	0	2	0	1.000	0	1	0	1.000	0	0
Thomas, H	2	2	0	0	1.000	0	0	0	.000	0	0
Josiah Siegel	2	0	2	0	1.000	0	1	1	.500	0	0
Joseph Mannelly	1	1	0	0	1.000	0	2	0	1.000	0	0
Jamie Taylor	1	1	0	0	1.000	0	0	0	.000	0	0
Kevin Parada	297	274	20	3	.990	2	27	4	.871	2	0
Tres Gonzalez	84	79	4	1	.988	Ο	Ο	0	.000	0	0
Austin Wilhite	144	66	76	2	.986	12	0	0	.000	0	0
Drew Compton	146	132	11	3	.979	10	0	0	.000	0	0
Luke Waddell	140	53	84	3	.979	17	0	0	.000	0	0
Andrew Jenkins	132	119	10	3	.977	9	0	0	.000	0	0
Jake DeLeo	55	52	1	2	.964	0	0	0	.000	0	0
Brad Grenkoski	24	23	0	1	.958	Ο	Ο	0	.000	0	0
Colin Hall	31	29	0	2	.935	0	0	0	.000	0	0
Jake Holland	15	13	1	1	.933	0	2	0	1.000	4	0
Sam Crawford	8	1	6	1	.875	0	4	0	1.000	0	0
Justyn-HenryMalloy	83	17	51	15	.819	0	0	0	.000	0	0
Brant Hurter	10	2	6	2	.800	0	3	0	1.000	0	0
Andy Archer	13	2	8	3	.769	1	5	1	.833	0	0
Dawson Brown	4	0	3	1	.750	0	0	0	.000	0	0
Ben King	2	0	1	1	.500	0	0	0	.000	0	0
Chance Huff	0	0	0	0	.000	0	1	0	1.000	0	0
Charlie Benson	0	0	0	0	.000	0	0	0	.000	0	0
John Anderson	0	0	0	0	.000	0	0	0	.000	0	0
Tervell Johnson	0	0	0	0	.000	0	0	0	.000	0	0
Jackson Finley	0	0	0	0	.000	0	1	0	1.000	0	0
Zach Maxwell	0	0	0	0	.000	0	1	0	1.000	0	0
Dalton Smith	0	0	0	0	.000	0	2	0	1.000	0	0
Cort Roedig	0	0	0	0	.000	0	0	1	.000	0	0
Brody Westbrooks	0	0	0	0	.000	0	0	0	.000	0	0
Hugh Chapman	0	0	0	0	.000	0	3	2	.600	0	0
Luke Bartnicki	0	0	0	0	.000	0	4	0	1.000	0	0
Strickland,	0	0	0	0	.000	0	0	0	.000	0	0
Will Shirah	0	0	0	0	.000	0	0	0	.000	0	0
Totals	1289	951	294	44	.966	20	29	5	.853	6	0
Opponents	1311	944	334	33	.975	28	13	9	.591	8	0

Hitting minimums - 1 Games 1.5 AB/Game Pitching minimums - 1 Games 0.8 IP/Game

### 2021 Georgia Tech Baseball Games Summary for Georgia Tech (as of May 28, 2021) (All games)

Score by innir Georgia Tech Opponents	ngs	1 19 29	2 43 32	3 42 39	4 45 45	5 33 37	6 33 20	7 60 50	8 47 36	9 18 40	EX 4 2		otal 344 330
١	Cont Non-Cont Home Away Neut Day	Overa ference game game cral sit game game starte	III ee es es ee es es	29-2 21-1 8- 15-1 13- 21-1 8- 11-	5 7 3 8 1 3 9				After	t t t t	eadin railin tie eadin tie eadin railin tie	9 9 9 9 9 9 9 9 9 9 9 9 9 9 9 9 9 9 9 9	20-4 5-17 4-1 25-2 1-19 3-1 26-1 0-20 3-1
	1-Run 2-Run 5+Run Extra	game game	es es es  s	7- 4- 11-1 2- 1-	3 2 2 0		Oni		Hit 0   1 . 2+   ent 0	hon hom	ne ru e rur	n IS	7-9 8-8 14-5 15-3
S	coring 0	-2 rur -5 rur	IS IS	0- 5-	8 7		ΟPI		1	hon 2	ne ru + HR	n S	7-8 7-11
Opp	6 10 onent 0	)+ rur	IS	15- 9- 9-	2					1	error error	or	12-6 9-5 8-11
	3 6 10	-5 rur -9 rur	IS IS	10- 9- 1-1	9			• •	o. mad 	1	erro	or	8-13 9-8 12-1
Ор	ed in 1st p. scored Scor Opp. scor	d in 19 es firs	st st	7- 6- 19- 10-1	9 7		(		ut-hit hit by Hi	opp		nt	22-2 4-17 3-3
Record when Runs 0 W-L 0-3	1	cores: 2 0-3	3 2-3		1 -2	5 2-2		5 -2	7 5-1		8 -0	9 4-2	10+ 9-2
Record when Runs 0 W-L 1-0	1	nt sco 2 4-0	ores: 3 4-1	4	1 -O	5 4-2		5 -1	7 0-3		8 -1	9 2-4	10+ 1-10
Record when Inn. 1 W-L 6-2	leading 2 16-4 1	3	4		5 !-3	6 20-4		7 5-2	8 26-1				
Record when Inn. 1 W-L 4-9	trailing 2 6-14 9	3	: 4 7-17		5 17	6 5-17		7 19	8 0-20				
Record when Inn. 1 W-L 19-11	2	er: 3 4-2	4 4-1		5 -2	6 4-1		7 -1	8 3-1				
Current winning Longest winning Longest losing	g streak	: 5											
Home attendan Away attendand Total attendand	ce: 148	380 (	23 d	ates	avg	= 6	317 ) 46 ) 40 )						

# 2021 Georgia Tech Baseball Team Game-by-Game for Georgia Tech (as of May 28, 2021) Batting (All games)

Date	Opponent	ab	r	h	rbi	2b	3b	hr	tb	bb	ihh	sb	cs	hbp s	sac	sf	adp	k	oq	а	е	lob	avg
Feb 19	EASTERN KENTUC	36	12	10	9	3	0	3	22	7	1	3	0	2	0	0	0	<del>- ?</del>	27	11	3	9	.278
Feb 20	EASTERN KENTUC	37	6	11	6	2	0	1	16	7	0	1	0	0	0	1	1	10	27	9	2	12	.288
Feb 21	<b>EASTERN KENTUC</b>	34	7	9	7	2	0	1	14	6	0	1	0	1	0	1	0	7	27	10	3	11	.280
Feb 24	MERCER	37	7	14	7	3	0	2	23	4	0	0	0	1	0	0	1	3	27	5	2	11	.306
*Feb 26	at NC State	36	9	11	8	3	1	0	16	7	0	1	1	3	0	0	0	8	27	8	2	10	.306
*Feb 27	at NC State	35	8	9	7	1	0	3	19	3	0	0	0	1	0	0	0	8	27	3	0	4	.298
*Feb 28	at NC State	37	8	12	8	6	0	1	21	7	0	0	0	0	1	1	0	7	27	12	0	11	.302
Mar 03	GEORGIA STATE	34	1	7	1	1	0	0	8	4	0	0	0	0	0	0	1	14	27	9	1	10	.290
*Mar 05	LOUISVILLE	35	6	11	6	3	0	1	17	4	0	0	0	0	0	2	0	5	27	8	2	8	.293
*Mar 06	LOUISVILLE	41	19	18	17	2	1	2	28	7	0	0	0	3	0	3	2	6	27	11	2	11	.309
*Mar 07	LOUISVILLE	38	13	14	13	5	1	2	27	7	0	1	1	1	0	0	0	5	27	3	1	9	.315
*Mar 12	PITT	43	9	16	9	6	1	0	24	2	0	1	0	1	0	1	0	9	27	8	4	11	.321
*Mar 13	PITT	34	5	12	5	3	2	0	19	4	0	0	0	0	0	1	0	9	27	3	0	10	.323
*Mar 14	PITT	39	12	15	12	3	0	1	21	5	0	0	0	2	0	0	0	5	27	7	3	7	.328
*Mar 19	at Wake Forest	31	2	5	2	0	0	0	5	2	0	0	0	0	1	0	0	11	24	4	1	5	.318
*Mar 20	at Wake Forest	28	3	2	3	0	0	1	5	2	0	1	1	0	0	0	0	6	27	10	1	0	.306
*Mar 21	at Wake Forest	42	8	16	7	3	0	1	22	3	0	0	0	2	0	0	2	10	27	6	1	12	.311
*Mar 26	at Duke	37	5	10	5	1	1	2	19 11	3	0	3	0	5 0	0	0	0	10 12	27 27	9 7	0	13	.309 .302
*Mar 27 *Mar 28	at Duke at Duke	34 40	3 7	6 13	2 4	2	0	1	18	2	0	1	0	0	0	1	0	8	24	11	0	10	.302
*Apr 01	VIRGINIA	32	6	10	5	3	0	1	16	7	0	0	0	0	0	0	1	4	27	9	4	9	.304
*Apr 02	VIRGINIA	32	2	7	2	1	0	1	11	3	0	0	0	0	0	1	0	10	27	9	3	7	.304
*Apr 03	VIRGINIA	39	4	11	3	i	1	1	17	2	0	1	Ô	0	0	Ó	Ö	13	27	11	2	10	.300
Apr 06	USC UPSTATE	37	3	9	2	1	Ó	2	16	3	Ö	1	0	0	Ö	0	1	12	27	8	1	10	.297
*Apr 09	at Notre Dame	37	9	12	5	2	ő	1	17	11	ő	1	1	1	ŏ	Ö	2	9	24	11	1	13	.298
*Apr 10	at Notre Dame	32	Ó	5	Ö	2	Ö	Ö	7	4	Ő	Ö	Ö	Ö	Ö	Ö	0	10	24	10	4	9	.293
*Apr 11	at Notre Dame	38	4	12	4	3	Õ	1	18	2	Õ	1	Õ	2	Õ	Õ	1	9	27	8	Ò	11	.294
Apr 13	AUBURN	28	3	4	3	Ö	Ö	1	7	4	Ö	Ö	Ö	1	Ö	1	1	5	27	11	Ö	4	.290
*Apr 16	at Virginia Tech	38	15	14	13	3	0	2	23	9	0	0	2	0	1	1	0	7	27	6	1	7	.293
*Apr 17	at Virginia Tech	30	0	4	0	1	0	0	5	3	0	1	0	0	0	0	1	11	24	10	0	6	.289
*Apr 18	at Virğinia Tech	39	11	13	10	5	0	2	24	4	0	0	0	1	0	0	0	8	27	8	1	6	.290
Apr 20	at Georgia State	33	7	6	5	0	1	0	8	8	0	0	1	1	0	0	0	7	27	9	0	8	.287
*Apr 23	FLORIDA STATE	31	0	4	0	1	0	0	5	3	0	0	0	2	0	0	0	8	27	11	3	9	.283
*Apr 24	FLORIDA STATE	38	10	14	10	3	0	3	26	3	0	0	0	2	0	0	1	10	27	10	2	6	.285
*Apr 25	FLORIDA STATE	30	9	9	9	4	0	0	13	5	0	0	1	2	0	2	1	4	27	10	0	6	.286
Apr 27	at Georgia	35	7	8	6	1	0	1	12	10	0	1	0	2	0	0	1	11	27	10	1	13	.284
Apr 30	KENNESAW STAT	31	1	4	1	2	0	0	6	4	0	5	0	0	0	0	0	7	27	13	1	7	.281
May 01	KENNESAW STAT	37	13	13	11	2	0	4	27	8	0	1	0	1	0	0	0	12	27	4	1	9 7	.283
May 02	at Kennesaw State	35	5	10	5	3	0	3	22	3	0	0	1	1	0	0	0	5 5	24	11	3	,	.283
*May 07 *May 08	CLEMSON CLEMSON	33 34	6	8 11	6	2	0	0	12 19	8	0	0	0	0 1	2	0	0	11	27 27	7 6	0	13	.282 .283
*May 09	CLEMSON	34	9	11	6 8	3	0	2	20	ა 1	0	0	0	1	1	1	1	12	27	6	1	5	.284
*May 14	at Miami	40	14	17	14	4	0	2	27	7	0	0	0	2	0	3	2	4	27	10	0	11	.287
*May 15	at Miami	32	3	7	3	1	0	0	8	2	0	0	1	1	0	0	1	9	24	11	0	5	.286
*May 16	at Miami	34	4	8	4	i	0	2	15	1	Ö	0	Ó	1	0	1	Ó	11	24	8	0	6	.285
May 18	GEORGIA	50	7	9	6	2	0	0	11	15	1	1	0	1	0	1	1	14	42	10	1	19	.282
*May 20	NORTH CAROLINA	35	2	8	2	1	Õ	Õ	9	0	Ó	Ó	ő	Ó	ŏ	Ó	Ö	15	27	4	3	6	.281
*May 21	NORTH CAROLINA	38	10	17	8	4	1	2	29	3	Ő	Ö	1	1	Ö	1	1	5	27	10	2	9	.284
*May 22	NORTH CAROLINA	34	10	12	10	4	Ó	ō	16	4	Ŏ	Ŏ	Ó	2	1	Ò	i	4	27	9	ō	Ź	.286
May 26	vs Clemson	34	5	8	4	Ö	Ö	3	17	Ö	Ö	1	Ö	1	Ö	Ö	1	11	24	5	0	3	.285
May 27	vs Louisville	50	9	15	8	5	1	2	28	6	0	0	0	2	0	1	0	11	36	14	3	15	.285
Totals	1	828	344	521	311	118	12	61	846	235	2	28	11	51	8	24	26	4341	374	433	66	443	.285

### 2021 Georgia Tech Baseball Team Game-by-Game for Georgia Tech (as of May 28, 2021) Pitching (All games)

Data	Oppopopt	in	h	r	or	hh	60	2h	2h	hr	MD	bk	hhn	dn	ihh	ccoro	147 I	614	oro
Date Feb 19	Opponent	9.0	<u>h</u> 8	r	er 5	<u>bb</u> 4	so 11	2b 3	3b 0	hr 0	wp 2	bk 0	hbp 3	dp 1	ibb 0	score 12-6	W-I 1-0	sv 0	era 5.00
Feb 20	EASTERN KENTUC EASTERN KENTUC	9.0	11		8	11	12		1	1	5	0		1	0	6-9			6.50
		9.0	2	9	0		5	1 1	0		0	0	1	2	0	7-1	1-1		
Feb 21	EASTERN KENTUC			-		1		-	-	0		-		0			2-1	-	4.33
Feb 24	MERCER	9.0	5	3	3	5	7	3	0	0	2	0	3	-	0	7-3	3-1	•	4.00
*Feb 26	at NC State	9.0	5	2	1	2	10	0	0	0	2	0	1	0	0	9-2	4-1		3.40
*Feb 27	at NC State	9.0	8	3	3	1	18	1	0	3	0	1	0	0	0	8-3	5-1		3.33
*Feb 28	at NC State	9.0	8	4	4	7	9	1	0	1	2	0	1	0	0	8-4	6-1		3.43
Mar 03	GEORGIA STATE	9.0	8	10	9	13	4	3	1	2	1	1	3	1	0	1-10	6-2		4.12
*Mar 05	LOUISVILLE	9.0	11	13	12	10	6	1	0	2	2	0	3	0	1	6-13	6-3		5.00
*Mar 06	LOUISVILLE	9.0	13	6	5	2	7	3	0	0	2	0	0	1	0	19-6	7-3		5.00
*Mar 07	LOUISVILLE	9.0	16	9	9	3	9	5	0	1	1	1	1	0	0	13-9	8-3		5.36
*Mar 12	PITT	9.0	19	11	6	3	16	1	0	1	2	0	1	2	0	9-11	8-4		5.42
*Mar 13	PITT	9.0	5	3	2	3	8	2	1	0	1	1	1	0	0	5-3	9-4		5.15
*Mar 14	PITT	9.0	19	18	9	5	10	3	1	4	0	1	0	0	0	12-18	9-5		5.43
*Mar 19	at Wake Forest	8.0	8	6	5	7	11	4	0	0	0	0	2	0	2	2-6	9-6		5.44
*Mar 20	at Wake Forest	9.0	4	1	1	5	11	0	0	0	1	0	1	2	0	3-1	10-6		5.16
*Mar 21	at Wake Forest	9.0	4	1	1	3	8	0	0	1	0	0	1	0	0	8-1	11-6		4.91
*Mar 26	at Duke	9.0	8	2	2	1	10	3	0	0	2	0	1	2	0	5-2	12-6		4.75
*Mar 27	at Duke	9.0	6	0	0	3	12	1	0	0	0	0	1	0	0	3-0	13-6		4.50
*Mar 28	at Duke	8.0	11	9	9	6	7	4	0	3	1	0	1	1	0	7-9	13-7		4.75
*Apr 01	VIRGINIA	9.0	9	5	4	2	10	1	1	0	3	0	1	0	0	6-5	14-7		4.72
*Apr 02	VIRGINIA	9.0	9	8	4	8	8	3	0	1	2	0	0	0	0	2-8	14-8		4.68
*Apr 03	VIRGINIA	9.0	13	11	11	4	5	1	0	2	1	0	4	1	0	4-11	14-9		4.96
Apr 06	USC UPSTATE	9.0	15	9	9	5	9	3	0	1	2	0	1	0	0	3-9	14-10		5.13
*Apr 09	at Notre Dame	8.0	14	10	10	4	5	4	0	2	0	0	0	1	0	9-10	14-11		5.35
*Apr 10	at Notre Dame	8.0	9	7	6	6	10	1	0	1	0	0	1	0	1	0-7	14-12		5.40
*Apr 11	at Notre Dame	9.0	7	2	2	2	5	4	0	0	0	0	0	1	1	4-2	15-12		5.27
Apr 13	AUBURN _	9.0	6	7	7	8	7	1	0	2	4	0	0	1	0	3-7	15-13		5.33
*Apr 16	at Virginia Tech	9.0	13	11	10	7	7	6	0	1	2	0	3	1	0	15-11	16-13		5.50
*Apr 17	at Virginia Tech	8.0	10	7	7	7	4	1	1	1	0	0	2	1	0	0-7	16-14		5.57
*Apr 18	at Virginia Tech	9.0	7	4	3	5	12	1	0	0	1	0	2	1	0	11-4	17-14		5.49
Apr 20	at Georgia State	9.0	7	2	2	4	13	1	0	1	3	0	2	1	0	7-2	18-14		5.37
*Apr 23	FLORIDA STATE	9.0	11	9	7	5	5	2	1	3	3	0	0	0	0	0-9	18-15		5.42
*Apr 24	FLORIDA STATE	9.0	14	13	12	12	12	1	0	2	1	0	1	1	0	10-13	18-16		5.62
*Apr 25	FLORIDA STATE	9.0	7	8	7	9	12	1	0	3	0	0	3	2	0	9-8	19-16		5.66
Apr 27	at Georgia	9.0	8	5	4	2	10	2	1	1	0	0	2	1	0	7-5	20-16		5.61
Apr 30	KENNESAW STAT	9.0	8	5	5	4	4	1	0	2	1	0	2	1	0	1-5	20-17		5.60
May 01	KENNESAW STAT	9.0	8	5	5	3	7	1	0	2	0	0	0	1	0	13-5	21-17		5.58
May 02	at Kennesaw State	8.0	15	10	9	4	8	3	1	1	1	0	2	1	0	5-10	21-18		5.69
*May 07	CLEMSON	9.0	6	1	1	1	11	3	0	0	1	0	2	0	0	6-1	22-18		5.57
*May 08	CLEMSON	9.0	7	5	5	7	14	5	0	1	1	0	3	0	1	6-5	23-18		5.55
*May 09	CLEMSON	9.0	11	8	8	5	13	1	1	2	1	0	1	0	0	9-8	24-18		5.61
*May 14	at Miami	9.0	7	3	3	5	7	0	0	0	1	0	1	1	0	14-3	25-18		5.55
*May 15	at Miami	8.0	17	10	10	4	7	2	0	0	1	1	1	0	0	3-10	25-19		5.67
*May 16	at Miami	8.0	7	5	5	7	7	1	0	0	1	0	0	2	1	4-5	25-20		5.67
May 18	GEORGIA	14.0	14	6	6	9	18	2	0	0	3	0	2	1	0	7-6	26-20		5.61
*May 20	NORTH CAROLINA	9.0	9	3	3	3	6	3	0	1	1	0	2	0	1	2-3	26-21		5.55
*May 21	NORTH CAROLINA	9.0	8	9	9	5	13	1	1	2	3	0	1	0	0	10-9	27-21		5.62
*May 22	NORTH CAROLINA	9.0	11	6	6	4	6	3	0	2	0	0	2	0	0	10-6	28-21		5.63
May 26	vs Clemson	8.0	11	11	11	4	11	1	3	3	1	0	3	0	1	5-11	28-22		5.75
May 27	vs Louisville	12.0	12	8	8	13	11	0	0	4	0	0	_1	1	1	9-8	29-22		5.76
Totals		458.0	489	330	293	263	468	100	14	60	64	6	70	32	10	344-330	29-22	15	5.76

### 2021 Georgia Tech Baseball Individual Season/Career Summary for Georgia Tech (as of May 28, 2021) (All games Sorted by Batting avg)

Record: 29-22 Home: 15-13 Away: 13-8 Neutral: 1-1 ACC: 21-15

	1					SEA	102.	V											CAR	EER	?					
Player	Avg	G-GS	AΒ	R	Н		3B		RBI	BB	Hb	SO	Sb-Att	Avg	G-GS	AΒ	R	Н			HR	RBI	BB	Hb	SO S	Sb-Att
Kevin Parada	.328	47-46	198	39	65	20	2	7	37	15	5	38	1-2	.328	47-46	198	39	65	20	2	7	37	15	5	38	1-2
Luke Waddell	.314	51-51	207	37	65	11	1	6	29	29	10	16	3-6	.3101	67-156	620	128	192	33	5	10	82	91	23	62	13-20
Andrew Jenkins	.305	40-35	141	25	43	11	1	7	31	7	12	38	2-3	.309	44-39	152	26	47	12	1	7	32	7	13	41	2-3
Justyn-Henry Malloy	.296	51-50	189	49	56	16	1	10	39	45	2	38	4-5	.296	51-50	189	49	56	16	1	10	39	45	2	38	4-5
Tres Gonzalez	.292	51-51	185	35	54	14	1	3	27	39	7	36	5-6	.299	64-52	204	39	61	16	1	3	30	41	8	41	5-6
Drew Compton	.286	48-42	168	34	48	9	1	9	30	24	4	54	0-0	.295	64-58	224	46	66	13	2	12	42	35	4	77	0-0
Jake DeLeo	.265	50-43	170	25	45	7	1	2	22	14	1	35	5-6	.265	50-43	170	25	45	7	1	2	22	14	1	35	5-6
Austin Wilhite	.261	48-46	153	30	40	9	0	2	19	21	7	48	5-8		233-230	817	145	226	49	4	11	109	108	14		21-29
Stephen Reid	.251	44-43	179	28	45	11	0	8	36	11	0	53	0-0	.256	59-54	223	36	57	12	0	13	46	15	1	70	0-0
Jamie Taylor	.667	4-0	3	0	2	0	1	0	1	1	0	0	0-0	.241	33-1	29	1	7	0	2	0	4	3	0	10	0-0
Tervell Johnson	.500	3-0	2	0	1	0	0	0	0	1	0	1	0-0	.500	3-0	2	0	1	0	0	0	0	1	0	1	0-0
Cameron Turley	.333	11-3	12	3	4	2	0	0	2	2	1	4	0-0	.250	41-7	28	7	7	2	0	0	6	11	1	13	0-0
John Anderson	.289	16-10	45	9	13	1	0	4	10	4	0	15	0-0	.289	16-10	45	9	13	1	0	4	10	4	0	15	0-0
Brad Grenkoski	.269	28-13	52	6	14	2	0	2	10	4	2	18	2-2	.269	28-13	52	6	14	2	0	2	10	4	2	18	2-2
Charlie Benson	.250	7-0	4	3	1	1	0	0	2	0	0	2	0-0	.130	37-0	23	6	3	1	0	0	3	5	2	10	1-1
Colin Hall	.246	17-17	61	13	15	2	2	0	7	12	0	11	1-1		51-146	543	88	154	34	4	7	82	62	4	115	
Jadyn Jackson	.200	12-0	10	2	2	0	0	0	1	1	0	5	0-0	.226	23-4	31	5	7	1	0	0	5	5	0	15	0-0
Thomas, H	.182	10-1	11	1	2	1	0	0	1	0	0	5	0-0	.182	10-1	11	1	2	1	0	0	1	0	0	5	0-0
Jake Holland	.158	15-8	38	4	6	1	1	1	6	4	0	17	0-0	.158	30-22	76	6	12	4	1	1	9	7	1	36	0-0
Strickland,	.000	1-0	0	1	0	0	0	0	1	1	0	0	0-0	.000	1-0	0	1	0	0	0	0	1	1	0	0	0-0
Totals	.285	51-51	1828	344	521	118	12	61	311	235	51		28-39													
Opponents	.272	51-51	1801	330	489	100	14	60	302	263	70	468	50-61													

(All games Sorted by Earned run avg) SEASON **CAREER** BB Player ERA W-L Ap GS CG Sho Sv IΡ Н R ER BB SO ERA W-L Ap GS CG Sho Sv IΡ Η R ER SO **Brant Hurter** 3.74 5-4 79.1 4.07 12-10 0 181.1 177 50.1 Sam Crawford 5.36 3-4 16 10 4.80 5-4 24 10 60.0 14 13 5.45 4-5 66.0 70 4.74 8-5 51 13 5 133.0 129 59 134 Andy Archer 3.22 3-3 30.1 44.2 Zach Maxwell 3.26 2-2 26.0 4.03 2-0 29.0 Josiah Siegel 3.81 1-0 Dawson Brown 4.50 2-0 14.0 4.50 2-0 14.0 2.0 Austin Wilhite 4.50 0-0 1.50 0-0 6.0 27.1 5.89 36.2 Joseph Mannelly 5.60 2-0 2-0 22.2 5.96 1-1 22.2 Marquis Grissom, Jr. 5.96 1-1 6.11 2-2 35.1 5.42 4-4 83.0 Luke Bartnicki 7.0 **Brody Westbrooks** 6.43 0-0 4.97 0-0 12.2 6.75 2-0 8.0 3-1 17.0 Jackson Finley 7.94 Dalton Smith 7.15 2-2 34.0 5.63 5-2 46.1 Hugh Chapman 8.10 0-0 13.1 6.57 2-1 49.1 9.74 1-0 Chance Huff 20.1 9.74 1-0 20.1 4.1 1-0 6.2 Ben King 10.3 1-0 12.1 John Medich 11.1 1-0 11.1 11.1 1-0 11.1 Cort Roedig 15.6 0-2 6.1 5.67 3-6 73.0 Will Shirah 99.0 0-0 0.0 11.2 0-1 12.0 Totals 5.76 29-22 <u>15</u> 458.0 

# 2021 Georgia Tech Baseball Individual Season/Career Summary for Georgia Tech (as of May 28, 2021) (All games Sorted by Fielding pct)

					SEAS										CAREE					
Player	CH	PO	A	<u>E</u>	Fld%	SBA		SBA%	PB	CI	Ch	PO	Α	<u>E</u>	Fld%	SBA	CSB	SBA%	PB	CI
Cameron Turley	56	56	0	0	1.000	0	0	.000	0	0	133	128	5	0	1.000	7	1	.875	2	0
Jadyn Jackson	12	4	8	0	1.000	0	0	.000	0	0	31	11	20	0	1.000	0	0	.000	0	0
Luke Bartnicki	5	0	5	0	1.000	10	2	.833	0	0	18	1	15	2	.889	17	3	.850	0	0
Marquis Grissom, Jr.	5	2	3	0	1.000	1	0	1.000	0	0	5	2	3	0	1.000	1	0	1.000	0	0
John Medich	3	0	3	0	1.000	1	0	1.000	0	0	3	0	3	0	1.000	1	0	1.000	0	0
Dalton Smith	3	0	3	0	1.000	3	0	1.000	0	0	7	1	6	0	1.000	4	0	1.000	0	0
Jackson Finley	3	1	2	0	1.000	1	0	1.000	0	0	4	2	2	0	1.000	6	0	1.000	0	0
Josiah Siegel	2	0	2	0	1.000	1	2	.333	0	0	3	0	2	1	.667	1	2	.333	0	0
Jamie Taylor	1	1	0	0	1.000	0	0	.000	0	0	51	48	3	0	1.000	4	0	1.000	2	0
Zach Maxwell	1	1	0	0	1.000	2	0	1.000	0	0	2	1	1	0	1.000	3	0	1.000	0	0
Brody Westbrooks	1	0	1	0	1.000	0	0	.000	0	0	1	0	1	0	1.000	0	0	.000	0	0
Chance Huff	1	0	1	0	1.000	2	0	1.000	0	0	1	0	1	0	1.000	2	0	1.000	0	0
Charlie Benson	1	1	0	0	1.000	0	0	.000	0	0	22	11	10	1	.955	0	0	.000	0	0
Tres Gonzalez	123	117	5	1	.992	0	0	.000	0	0	124	118	5	1	.992	0	0	.000	0	0
Kevin Parada	413	378	30	5	.988	41	5	.891	4	0	413	378	30	5	.988	41	5	.891	4	0
Drew Compton	189	173	13	3	.984	0	0	.000	0	0	297	272	21	4	.987	0	0	.000	0	0
Andrew Jenkins	199	182	13	4	.980	0	0	.000	0	0	199	182	13	4	.980	0	0	.000	0	0
Stephen Reid	48	46	1	1	.979	0	0	.000	0	0	48	46	1	1	.979	0	0	.000	0	0
Austin Wilhite	214	93	116	5	.977	0	0	.000	0	0	1040	405	591	44	.958	0	0	.000	0	0
Brad Grenkoski	34	32	1	1	.971	0	0	.000	0	0	34	32	1	1	.971	0	0	.000	0	0
Jake DeLeo	88	81	4	3	.966	0	0	.000	0	0	88	81	4	3	.966	0	0	.000	0	0
Luke Waddell	196	72	117	7	.964	0	0	.000	0	0	604	173	402	29	.952	0	0	.000	0	0
Jake Holland	53	47	4	2	.962	9	1	.900	5	0	187	172	10	5	.973	24	5	.828	11	1
Colin Hall	49	46	1	2	.959	0	0	.000	0	0	262	241	11	10	.962	0	0	.000	0	0
Justyn-Henry Malloy	115	29	69	17	.852	0	0	.000	0	0	115	29	69	17	.852	0	0	.000	0	0
Sam Crawford	12	1	9	2	.833	5	1	.833	0	0	13	1	10	2	.846	6	1	.857	0	0
Thomas, H	5	4	0	1	.800	0	0	.000	0	0	5	4	0	1	.800	0	0	.000	0	0
Andy Archer	13	2	8	3	.769	6	1	.857	0	0	21	5	13	3	.857	14	6	.700	0	0
Brant Hurter	12	3	6	3	.750	8	1	.889	0	0	27	4	18	5	.815	20	2	.909	0	0
John Anderson	4	1	2	1	.750	0	0	.000	0	0	4	1	2	1	.750	0	0	.000	0	0
Dawson Brown	4	0	3	1	.750	2	0	1.000	0	0	4	0	3	1	.750	2	0	1.000	0	0
Ben King	3	0	2	1	.667	0	1	.000	0	0	4	1	2	1	.750	0	1	.000	0	0
Joseph Mannelly	3	1	1	1	.667	4	0	1.000	0	0	4	2	1	1	.750	4	0	1.000	0	0
Cort Roedig	1	0	0	1	.000	0	1	.000	0	0	12	3	5	4	.667	7	5	.583	0	0
Hugh Chapman	1	0	0	1	.000	4	2	.667	0	0	8	3	3	2	.750	6	3	.667	0	0
Will Shirah	0	0	0	0	.000	0	0	.000	0	0	0	0	0	0	.000	0	0	.000	0	0
Tervell Johnson	0	0	0	0	.000	0	0	.000	0	0	0	0	0	0	.000	0	0	.000	0	0
Strickland,	0	0	0	0	.000	0	0	.000	0	0	0	0	0	0	.000	0	0	.000	0	0
Totals	1873	1374	433	66	.965	50	11	.820	9	0										
Opponents	1878	1359	467	52	.972	28	11	.718	12	0										

# #29 John Anderson - 16 games (All games)

Date Opponent	Pos	AB	Ŗ	H	RBI	2B	3B	HŖ	BB	SB	CS F	IBP S	AÇ	SF G	SDP	K	PQ	A	Ē	Avg
Mar 03 GÉORGIA STATE	3b	0	0	0	0	0	0	0	1	0	0	0	0	0	0	0	1	1	0	.000
Mar 06 LOUISVILLE	ph/3	1	1	1	0	1	0	0	0	0	0	0	0	0	0	0	0	0	0	1.000
Apr 06 USC UPSTATE	*3b	4	1	3	1	0	0	1	0	0	0	0	0	0	0	1	0	1	1	.800
Apr 09 at Notre Dame	*dh	4	0	0	0	0	0	0	1	0	0	0	0	0	0	0	0	0	0	.444
Apr 10 at Notre Dame	ph	1	0	0	0	0	0	0	0	0	0	0	0	0	0	1	0	0	0	.400
Apr 24 FLORIDA STATE	*ˈdh	3	2	1	1	0	0	1	1	0	0	0	0	0	0	1	0	0	0	.385
Apr 25 FLORIDA STATE	ph/d	2	1	0	1	0	0	0	0	0	0	0	0	0	0	0	0	0	0	.333
May 01 KENNESAW STA	ph/3	1	0	0	0	0	0	0	0	0	0	0	0	0	0	1	0	0	0	.312
May 08 CLEMSON	*dh	3	1	2	2	0	0	1	0	0	0	0	0	0	0	1	0	0	0	.368
May 09 CLEMSON	*dh	4	1	2	2	0	0	1	0	0	0	0	0	0	0	2	0	0	0	.391
May 14 at Miami	*dh	5	1	2	1	0	0	0	0	0	0	0	0	1	0	0	0	0	0	.393
May 15 at Miami	*dh	4	0	1	1	0	0	0	0	0	0	0	0	0	0	2	0	0	0	.375
May 16 at Miami	*dh	3	0	0	1	0	0	0	0	0	0	0	0	1	0	1	0	0	0	.343
May 18 GEORGIA	*dh	5	1	0	0	0	0	0	1	0	0	0	0	0	0	3	0	0	0	.300
May 21 NORTH CAROLIN	*dh	4	0	1	0	0	0	0	0	0	0	0	0	0	0	2	0	0	0	.295
May 27 vs Louisville	ph	1	0	0	0	0	0	0	0	0	0	0	0	0	0	0	0	0	0	.289
Totals	10gs	45	9	13	10	1	0	4	4	0	0	0	0	2	0	15	1	2	1	.289

On base pct. .333 • Slugging pct. .578

### #45 Andy Archer - 7 games (All games)

Date Opponent	Pos	AB	R	Н	RBI	2B	3B	HR	BB	SB	CS F	HBP S	AC	SF G	SDP	Κ	PO	Α	Ε	Avg
Feb 27 at NC State	*p	0	0	0	0	0	0	0	0	0	0	0	0	0	0	0	1	0	0	.00Ŏ
Mar 20 at Wake Forest	*p	0	0	0	0	0	0	0	0	0	0	0	0	0	0	0	1	0	0	.000
Mar 27 at Duke	*b	0	0	0	0	0	0	0	0	0	0	0	0	0	0	0	0	1	0	.000
Apr 02 VIRGINIA	*p	0	0	0	0	0	0	0	0	0	0	0	0	0	0	0	0	3	1	.000
Apr 10 at Notre Dame	*b	0	0	0	0	0	0	0	0	0	0	0	0	0	0	0	0	2	2	.000
Apr 16 at Virginia Tech	*p	0	0	0	0	0	0	0	0	0	0	0	0	0	0	0	0	1	0	.000
May 08 CLEMSON	*b	0	0	0	0	0	0	0	0	0	0	0	0	0	0	0	0	1	0	.000
Totals	7gs	0	0	0	0	0	0	0	0	0	0	0	0	0	0	0	2	8	3	.000

On base pct. .000 • Slugging pct. .000

### #45 Andy Archer - 14 appearances (All games)

Date Feb 20	Opponent EASTERN KENTU	GŞ *	IP 3.0	H 2	R 2	ER 1	ВВ 2	SO 4	2B 0	3B 0	HR 0	WP 1	ВК I 0	1	0	Score 6-9	W-L 0-1	Sv 0	ERA 3.00	NP 71
Feb 27	at NC State_	*	4.2	6	3	3	1	9	1	0	3	0	O	0	O	8-3	0-1	0	4.70	85
Mar 06	LOUISVILLE	*	6.0	7	2	1	0	5	1	0	0	1	0	0	0	19-6	1-1	0	3.29	83
Mar 13	PITT	*	7.0	3	2	2	2	2	1	1	0	1	1	0	0	5-3	2-1	0	3.05	93
Mar 20	at Wake Forest	*	6.0	2	0	0	3	8	0	0	0	0	0	1	0	3-1	3-1	0	2.36	102
Mar 27	at Duke	*	8.0	6	0	0	2	9	1	0	0	0	0	1	0	3-0	4-1	0	1.82	109
Apr 02	VIRGINIA	*	4.0	4	5	1	4	2	2	0	1	0	0	0	0	2-8	4-2	0	1.86	80
Apr 10	at Notre Dame	*	5.0	7	4	4	3	7	0	0	1	0	0	0	0	0-7	4-3	0	2.47	92
Apr 16	at Virginia Tech	*	4.1	8	6	5	1	2	5	0	1	0	0	1	0 1	15-11	4-3	0	3.19	88
Apr 24	FLORIDA STATE	*	3.0	4	7	6	6	5	1	0	1	0	0	0	0 1	10-13	4-4	0	4.06	89
May 08	CLEMSON	*	5.0	6	4	4	2	8	4	0	1	0	0	2	1	6-5	4-4	0	4.34	87
May 15	at Miami	*	3.0	9	5	5	2	2	1	0	0	0	0	0	0	3-10	4-5	0	4.88	75
May 21	NORTH CAROLIN	*	4.2	3	6	6	2	6	0	1	1	0	0	1	0	10-9	4-5	0	5.37	79
<u>May 27</u>	vs Louisville		2.1	2	2	2	3	1	0	0	0	0	0	0	0	9-8	4-5	0	5.45	35
Totals		13	66.0	69	48	40	33	70	17	2	9	3	1	7	1 9	99-93	4-5	0	5.45	-

### #27 Luke Bartnicki - 3 games (All games)

Date Opponent	Pos	AB	R	Н	RBI	2B	3B	HR	BB	SB	CS F	HBP S	AC	SF G	SDP	Κ	PO	Α	Ε	Avg
Apr 27 at Georgia	р	0	0	0	0	0	0	0	0	0	0	0	0	0	0	0	0	1	0	.00Ŏ
May 02 at Kennesaw State	р	0	0	0	0	0	0	0	0	0	0	0	0	0	0	0	0	1	0	.000
May 27 vs Louisville	þ	0	0	0	0	0	0	0	0	0	0	0	0	0	0	0	0	3	0	.000
Totals	0gs	0	0	0	0	0	0	0	0	0	0	0	0	0	0	0	0	5	0	.000

On base pct. .000 • Slugging pct. .000

# #27 Luke Bartnicki - 25 appearances (All games)

Date Opponent Feb 19 EASTERN KENTU Feb 21 EASTERN KENTU Feb 24 MERCER Feb 28 at NC State Mar 07 LOUISVILLE Mar 12 PITT Mar 20 at Wake Forest Mar 26 at Duke Mar 28 at Duke Apr 01 VIRGINIA Apr 03 VIRGINIA Apr 06 USC UPSTATE Apr 09 at Notre Dame Apr 11 at Notre Dame Apr 16 at Virginia Tech	GS	1P 1.0 0.1 2.0 1.0 1.1 2.0 2.0 3.0 1.0 2.0 1.0 0.2	H 0 0 0 2 2 6 0 2 3 2 2 4 0 2	R 0 0 0 1 1 7 0 0 0 2 2 1 3 0 1 1	ER 0 0 0 1 1 5 0 0 0 1 2 1 3 0 1 1	BB 0 0 0 2 1 1 0 0 0 0 0 1 0 0	SO 3 1 0 1 1 2 3 3 1 2 0 1 1 2 3 1	2B 0 0 0 0 2 0 0 1 1 0 0 0 2 0 0	3B 0 0 0 0 0 0 0 0 0 0 0 0	HR 0 0 0 0 0 1 0 0 0 0 0 0 0 0 0 0 0 0 0	WP 0 0 0 0 0 0 0 0 0 0 0 0 0 0 0 0 0 0 0	BK F 0 0 0 0 0 0 0 0 0 0 0 0 0 0 0 0 0 0	1BP 0 0 0 0 0 0 0 0 1 0 0	IBB Score 0 12-6 0 7-1 0 7-3 0 8-4 0 13-9 0 9-11 0 3-1 0 5-2 0 7-9 0 6-5 0 4-11 0 3-9 0 9-10 0 4-2 0 15-11	W-L 0-0 0-0 0-0 0-0 0-1 0-1 0-1 0-1 0-1 0-1	Sv 0 0 1 1 1 1 2 2 3 3 3 4 4 4 5	ERA 0.00 0.00 2.08 3.38 9.45 7.27 5.91 4.61 5.60 6.87 6.41 6.23	NP 17 19 45 42 32 33 23 15 26 57
Apr 11 at Notre Dame		1.1				0	2		Ō		0			0 4-2	0-1		6.41	26
Apr 25 FLORIDA STATE		2.1	2	1	1	1	1	0	0	0	0	0	1	0 9-8	1-1	4 5	6.00	27
Apr 27 at Georgia May 02 at Kennesaw State		2.0 2.2	1 6	0	0	0	2	0 1	0	0	0	0	1	0 7-5 0 5-10	1-1 1-1	6	5.54 5.97	39 54
Maý 08 CLEMSON May 09 CLEMSON		1.0	1	0	0	1	2	1	0	0	0	0	0	0 6-5 0 9-8	1-1 1-1	6	5.76 5.76	21 5
May 15 at Miami May 18 GEORGIA		0.1	3	4	4	1	0	0	0	0	0	1	0	0 3-10 0 7-6	1-1 1-1	6	6.90 6.61	22 23
May 20 NORTH CAROLIN May 21 NORTH CAROLIN		0.2	1	1 0	1	2	1	Ĭ 1	Ŏ	0	0	Ŏ 0	Ŏ	1 2-3 0 10-9	1-2 2-2	6	6.75	16
May 27 vs Louisville Totals	0	2.2 35.1	0 42	0 28	24	1 18	2 34	0 10	0	0 2	<u>0</u> 2	0	<u>0</u> 5	0 9-8 1179-16	2-2	<u>6</u>	6.11	27

# #9 Charlie Benson - 7 games (All games)

Date Oppone	nt	Pos	AB	R	Н	RBI	2B	3B	HR	BB	SB	CS H	BP S	AС	SF G	DP	Κ	PO	Α	Ε	Avg
Feb 19 EASTE	ERN KENTU	pr	0	1	0	0	0	0	0	0	0	0	0	0	0	0	0	0	0	0	.00Ŏ
Mar 03 GEOR		2b	1	0	0	0	0	0	0	0	0	0	0	0	0	0	1	0	0	0	.000
	PSTATE	pr/2b	0	0	0	0	0	0	0	0	0	0	0	0	0	0	0	0	0	0	.000
	DA STATE	ph/2	2	1	1	2	1	0	0	0	0	0	0	0	0	0	0	0	0	0	.333
May 01 KENN	ESAW STA	pr/2b	0	0	0	0	0	0	0	0	0	0	0	0	0	0	0	1	0	0	.333
May 18 GEOR	GIA	pr/dh	1	0	0	0	0	0	0	0	0	0	0	0	0	0	1	0	0	0	.250
<u>May 27 vs Lou</u>	isville	pr	0	1	0	0	0	0	0	0	0	0	0	0	0	0	0	0	0	0	.250
Totals		0gs	4	3	1	2	1	0	0	0	0	0	0	0	0	0	2	1	0	0	.250

On base pct. .250 • Slugging pct. .500

### #35 Dawson Brown - 3 games (All games)

Date	Opponent	Pos	AB	R	ΗΙ	RBI	2B	3B	HR	ВВ	SB	CS F	HBP S	AC	SF G	SDP	Κ	РО	Α	Ε	Avg
Mar 05	LÖUISVILLE	р	0	0	0	0	0	0	0	0	0	0	0	0	0	0	0	0	1	0	.00Ŏ
Apr 02	VIRGINIA	þ	0	0	0	0	0	0	0	0	0	0	0	0	0	0	0	0	0	1	.000
<u> Apr 24</u>	FLORIDA STATE	þ	0	0	0	0	0	0	0	0	0	0	0	0	0	0	0	0	2	0	.000
Totals		0as	0	0	0	0	0	0	0	0	0	0	0	0	0	0	0	0	3	1	.000

On base pct. .000 • Slugging pct. .000

# #35 Dawson Brown - 13 appearances (All games)

Date Opponent Mar 03 GEORGIA STATE	GS	IP 1.1	H 0	R 0	ER 0	BB 3	so 1	2B 0	3B 0	HR 0	WP 0	1	IBP 0	IBB Score 0 1-10	W-L 0-0	Sv 0	ERA 0.00	NP 35
Mar 05 LOUISVILLE Mar 14 PITT		0.2	1	0	Ü	1	0	0	0	Ü	Ŏ	0	0	0 6-13	0-0	Ü	0.00	13
		1.1	3	3	3	ı	1	Ŏ	0	4	Ŏ	Ŏ	Ŏ	0 12-18	0-0	Ü	8.10	2/
Mar 28 at Duke		1.0	Ĭ	Ĭ	ı	Ŭ	ļ	Ŭ	Ŭ	Ĭ	Ŭ	Ŭ	Ũ	0 , ,	0-0	0	8.31	12
Apr 02 VIRGINIA		1.2	Ü	U	Ü	2	3	Ü	O	Ü	2	Ü	U	0 2-8	0-0	Ü	6.00	36
Apr 06 USC UPSTATE		2.0	3	0	0	0	0	0	0	0	0	0	0	0 3-9	0-0	0	4.50	31
Apr 11 at Notre Dame		0.2	1	0	0	0	0	1	0	0	0	0	0	0 4-2	0-0	0	4.15	10
Apr 13 AUBURN		0.2	1	1	1	0	0	0	0	1	0	0	0	0 3-7	0-0	0	4.82	16
Apr 20 at Georgia State		1.0	2	0	0	0	1	0	0	0	1	0	2	0 7-2	1-0	0	4.35	23
Apr 24 FLORIDA STATE		2.0	3	0	0	1	4	0	0	0	0	0	1	0 10-13	1-0	0	3.65	31
May 02 at Kennesaw State		1.1	2	2	2	0	1	0	1	0	0	0	2	0 5-10	1-0	0	4.61	21
May 18 GEORGIA		0.0	0	0	0	1	0	0	0	0	1	0	0	0 7-6	1-0	0	4.61	5
May 27 vs Louisville		0.1	1	0	0	0	0	0	0	0	0	0	0	0 9-8	2-0	0	4.50	3
Totals	0	14.0	18	7	7	9	12	1	1	4	4	1	5	076-115	2-0	0	4.50	-

## #15 Hugh Chapman - 1 game (All games)

Date	Opponent	Pos	AB	R	ΗR	BI	2B	3B	HR	BB	SB	CS F	HBP SA	١C	SF G	SDP	Κ	PO	Α	Ε	Avg
<u>Feb 21</u>	EASTERN KENTU	р	0	0	0	0	0	0	0	0	0	0	0	0	0	0	0	0	0	1	.00Ŏ
Totals		0gs	0	0	0	0	0	0	0	0	0	0	0	0	0	0	0	0	0	1	.000

On base pct. .000 • Slugging pct. .000

## #15 Hugh Chapman - 13 appearances (All games)

Date	Opponent	GS	IP	Н	R	ER	BB	so	2B	3B	HR	WP	ВК Н	BP	IBB	Score	W-L	Sv	ERA	NP
Feb 19	EÄSTERN KENTU		1.0	Ŏ	Ŏ	Q	Ţ	2	Ŏ	Ŭ	Ŏ	Ŏ	Ö	Ö	Ü	12-6	0-0	Ŏ	0.00	20
Feb 21	EASTERN KENTU		1.0	Ü	Q	Ų	Ü	Ü	0	Ũ	Ü	Ü	0	Q	Ũ	/-I	0-0	Ü	0.00	
Feb 26	at NC State		2.0	2	1	1	2	2	0	U	Ü	1	Ü	U	Ü	9-2	0-0	Ü	2.25	37
Mar 03	GEORGIA STATE		1.0	1	2	2	1	0	0	0	1	0	0	1	0	1-10	0-0	0	5.40	21
Mar 12	PITT		0.1	0	0	0	1	0	0	0	0	0	0	0	0	9-11	0-0	0	5.06	17
Mar 19	at Wake Forest		0.1	2	1	1	1	1	1	0	0	0	0	0	1	2-6	0-0	0	6.35	12
Apr 01	VIRGINIA		0.1	0	3	3	2	0	0	Ó	Ó	1	0	1	0	6-5	0-0	Ó	10.50	15
Apr 06	USC UPSTATE		0.2	2	1	1	0	2	0	0	0	0	0	1	0	3-9	0-0	0	10.80	22
Apr 10	at Notre Dame		1.0	0	0	0	2	1	0	0	0	0	0	1	1	0-7	0-0	0	9.39	18
Abr 17	at Virginia Tech		2.1	1	2	2	5	1	0	0	1	0	0	0	0	0-7	0-0	0	9.00	53
Apr 24	FLORIDA STATE		1.0	0	0	0	0	1	Ō	0	0	Ō	Ó	0	0	10-13	0-0	0	8.18	7
May 18	GEORGIA		2.0	2	0	0	0	3	0	0	0	0	0	0	0	7-6	0-0	0	6.92	34
May 22			0.1	2	2	2	0	0	0	0	1	0	0	0	0	10-6	0-0	0	8.10	8
Totals		0	13.1	12	12	12	15	13	1	0	3	2	0	4	2	76-89	0-0	0	8.10	_

#25 Drew Compton - 48 games (All games)

Date Opponent Feb 19 EASTERN KENTU Feb 20 EASTERN KENTU Feb 21 EASTERN KENTU Feb 24 MERCER Feb 26 at NC State Feb 27 at NC State Feb 28 at NC State Mar 03 GEORGIA STATE Mar 05 LOUISVILLE Mar 07 LOUISVILLE Mar 12 PITT Mar 13 PITT Mar 14 PITT Mar 19 at Wake Forest Mar 20 at Wake Forest Mar 21 at Wake Forest Mar 22 at Duke Mar 28 at Duke Mar 28 at Duke Mar 09 VIRGINIA Apr 00 VIRGINIA Apr 00 VIRGINIA Apr 01 at Notre Dame Apr 10 at Notre Dame Apr 11 at Notre Dame Apr 11 at Notre Dame Apr 11 at Virginia Tech Apr 13 AUBURN Apr 16 at Virginia Tech Apr 17 at Virginia Tech Apr 18 at Virginia Tech Apr 19 at Georgia State Apr 23 FLORIDA STATE Apr 24 FLORIDA STATE Apr 25 FLORIDA STATE Apr 27 at Georgia Apr 30 KENNESAW STA May 01 KENNESAW STA May 01 KENNESAW STA May 02 AT KENNESAW STA May 01 KENNESAW STA May 02 NORTH CAROLIN May 21 NORTH CAROLIN May 22 NORTH CAROLIN May 22 NORTH CAROLIN May 22 NORTH CAROLIN May 22 NORTH CAROLIN May 21 NORTH CAROLIN May 22 NORTH CAROLIN May 22 NORTH CAROLIN May 23 NORTH CAROLIN May 24 NORTH CAROLIN May 25 NORTH CAROLIN May 27 NORTH CAROLIN May 28 CARMENTA MAY 28 NORTH CAROLIN MAY 29 NORTH CAROLIN MAY 29 NORTH CAROLIN MAY 20 NORTH CAROLIN MAY 21 NORTH CAROLIN	Pos *1b *3b,ph/d *3b/1 *1b *1b *1b *1b *3b *3b *1b *3b/1 *1b *4h *1b *1b *1b *1b *1b *1b *1b *1b *1b *1b	3414544344254541454544444344345341154544110412	R21 31 20 22 20 21 31 01 20 30 10 11 10 00 00 00 10 30 12 00 00 00 11 10 01 11 10 00 00 00 11 10 00 0	1220012013300010010100002001000010210000010	2B 0 0 0 0 0 1 1 0 1 0 0 0 0 0 0 0 0 0 0 0	3B 0 0 0 0 0 0 0 0 0 0 0 0 0 0 0 0 0 0 0	HR1100000001111000000000000000000000000	BB 1 0 1 1 1 0 0 1 0 3 3 0 0 0 0 2 0 0 0 0 0 1 1 2 1 0 0 2 0 0 1 0 0 1 1 1 0 0 2 0 0 1 0 0 1 1 1 0 0 2 0 0 1 0 0 1 1 0 0 2 0 0 1 0 0 1 1 0 0 0 2 0 0 1 0 0 1 0 0 1 0 0 1 0 0 1 0 0 0 1 0 0 1 0 0 1 0 0 0 1 0 0 1 0 0 0 1 0 0 1 0 0 0 1 0 0 1 0 0 1 0 0 0 1 0 1 0 0 1 0 0 1 0 0 1 0 0 1 0 0 1 0 0 1 0 0 1 0 0 1 0 0 1 0 0 1 0 1 0 1 0 0 0 1 0 1 0 0 0 1 0 1 0 0 1 0 0 1 0 0 1 0 0 1 0 0 1 0 0 1 0 0 1 0 0 1 0 0 1 0 0 1 0 1 0 0 1 0 0 1 0 0 1 0 0 1 0 0 1 0 0 1 0 0 1 0 0 1 0 0 1 0 0 1 0 1	SB000000000000000000000000000000000000	000000000000000000000000000000000000000	BP 1 0 0 0 0 0 0 0 0 0 0 0 0 0 0 0 0 0 0	000000000000000000000000000000000000000	SFC 000000000000000000000000000000000000	000000000000000000000000000000000000000	K010131020101002022310214112222110300123021002021	P091007214311155333007091165600682965990000000000000000000000000000000000	A010100001100001010200101001001000000000	E0000000011001100000000000000000000000	Avg .333 .571 .625 .583 .412 .429 .440 .393 .406 .417 .395 .383 .404 .393 .387 .357 .354 .337 .354 .327 .321 .321 .321 .288 .281 .272 .278 .275 .275 .275 .275 .275 .272 .272
May 21 NORTH CAROLIN	ph	1 2 4	1 1 1 0 0 2 0 3	1	0	Ō	Ž	Ŏ	Ŏ	0	Ŏ	Ŏ	0	Ŏ	0	Ŏ	Ō	Ö	.276

On base pct. .386 • Slugging pct. .512

#36 Sam Crawford - 6 games (All games)

Date	Opponent	Pos	AB	R	Н	RBI	2B	3B	HR	BB	SB	CS F	HBP S	AC	SF C	SDP	Κ	PO	Α	Ε	Avg
Feb 21	EASTERN KENTU	*p	0	0	0	0	0	0	0	0	0	0	0	0	0	0	0	0	3	1	.00Ŏ
Feb 28	at NC State	*p	0	0	0	0	0	0	0	0	0	0	0	0	0	0	0	0	1	0	.000
Mar 14	PITT	*ˈp	0	0	0	0	0	0	0	0	0	0	0	0	0	0	0	0	1	1	.000
Mar 28	at Duke	*p	0	0	0	0	0	0	0	0	0	0	0	0	0	0	0	0	1	0	.000
Apr 11	at Notre Dame	*ˈp	0	0	0	0	0	0	0	0	0	0	0	0	0	0	0	0	1	0	.000
Apr 17	at Virginia Tech	*p	0	0	0	0	0	0	0	0	0	0	0	0	0	0	0	1	2	0	.000
Totals		6ġs	0	0	0	0	0	0	0	0	0	0	0	0	0	0	0	1	9	2	.000

On base pct. .000 • Slugging pct. .000

# #36 Sam Crawford - 16 appearances (All games)

Date Opponent Feb 21 EASTERN KENTU	GŞ *	IP 6.0	H 2	R 1	ER 0	вв 0	so 2	2B 1	3B 0	HR 0	WP 0	BK F 0	HBP 0	IBB Sc. 7	ore -1	W-L 1-0	Sv 0	ERA 0.00	NP 68
Feb 28 at NC State	*	3.2	2	1	1	3	2	0	0	0	1	0	1	0 8	-4	1-0	0	0.93	70
Mar 07 LOUISVILLE	*	4.2	8	5	5	0	4	1	0	1	0	1	1	0 13	-9	1-0	0	3.77	72
Mar 14 PITT	*	2.2	5	6	2	1	4	2	0	1	0	0	0	0 12	-18	1-1	0	4.24	59
Mar 21 at Wake Forest	*	6.0	4	1	1	1	3	0	0	1	0	0	1	0 8	-1	2-1	0	3.52	88
Mar 28 at Duke	*	2.2	5	5	5	3	4	2	0	2	0	0	0	0 7	.9	2-2	0	4.91	59
Apr 03 VIRGINIA	*	5.0	5	1	1	0	3	1	0	0	0	0	0	0 4-	11	2-3	0	4.40	77
Apr 11 at Notre Dame	*	6.0	5	2	2	2	2	3	0	0	0	0	0	1 4	-2	2-3	0	4.17	92
Apr 17 at Virginia Tech	*	5.0	9	5	5	2	3	1	1	0	0	0	1	0 0	-7	2-4	0	4.75	95
Apr 25 FLORIDA STATE	*	1.0	3	5	5	3	1	0	0	2	0	0	0	0 9	-8	2-4	0	5.70	42
Apr 27 at Georgia		1.0	1	1	1	0	0	0	0	1	0	0	0	0 7	-5	2-4	0	5.77	10
May 01 KENNESAW STA		2.0	0	0	0	0	1	0	0	0	0	0	0	0 13	-5	2-4	0	5.52	20
May 07 CLEMSON		2.0	1	0	0	1	3	0	0	0	0	0	0	0 6	-1	2-4	0	5.29	33
May 09 CLEMSON		2.0	4	1	1	0	2	0	0	1	0	0	0	0 9	-8	3-4	0	5.26	33
May 16 at Miami		0.2	0	1	1	1	1	0	0	0	0	0	0	0 4	-5	3-4	0	5.36	8
May 27 vs Louisville		0.0	1	0	0	2	0	0	0	0	0	0	0	0 9	-8	3-4	0	5.36	14
Totals	10	50.1	55	35	30	19	35	11	1	9	1	1	4	1120	10	3-4	0	5.36	

#3 Jake DeLeo - 50 games (All games)

On base pct. .321 • Slugging pct. .353

#12 Jackson Finley - 2 games (All games)

Date Opponent	Pos	AB	R	H	RBI	2B	3B	HR	BB	SB	CS F	HBP SAG	)	SF G	DP	Κ	PO	Α	Ε	Avg
Feb 19 EASTERN KENTU	р	0	0	0	0	0	0	0	0	0	0	0 (	)	0	0	0	0	2	0	.00Ŏ
Feb 24 MERCER	þ	0	0	0	0	0	0	0	0	0	0	0 (	)	0	0	0	1	0	0	.000
Totals	0gs	0	0	0	0	0	0	0	0	0	0	0 (	)	0	0	0	1	2	0	.000

On base pct. .000 • Slugging pct. .000

# #12 Jackson Finley - 5 appearances (All games)

Date	Opponent	GS	IΡ	Н	R	ER	BB	SO	2B	3B	HR	WP	BK F	IBP	IBB Score	W-L	Sv ERA NP	
Feb 19	EASTERN KENTU		1.2	4	5	4	0	2	3	0	0	1	0	2	0 12-6	1-0	0 21.60 41	
Feb 24	MERCER		1.0	1	0	0	0	1	1	0	0	1	0	0	0 7-3	1-0	0 13.50 17	
Feb 27	at NC State		3.0	2	0	0	0	7	0	0	0	0	1	0	0 8-3	1-0	1 6.35 48	
Mar 07	LOUISVILLE		1.1	5	2	2	0	1	2	0	0	0	0	0	0 13-9	2-0	1 7.71 29	
Mar 13	PITT		1.0	0	0	0	0	3	0	0	0	0	0	0	0 5-3	2-0	1 6.75 15	
Totals		0	8.0	12	7	6	0	14	6	0	0	2	1	2	0 45-24	2-0	1 6.75 -	

# #1 Tres Gonzalez - 51 games (All games)

Date   Opponent   Pos
Mdy 2 / vs Louisville

On base pct. .431 • Slugging pct. .427

# #50 Brad Grenkoski - 28 games (All games)

Date Opponent Feb 20 EASTERN KENTU Mar 03 GEORGIA STATE Mar 06 LOUISVILLE Mar 07 LOUISVILLE Mar 20 at Wake Forest Mar 21 at Wake Forest Mar 26 at Duke Mar 27 at Duke Mar 28 at Duke	Pos pr of ph/of pr of *of *of *of *of	AB 0 0 1 0 1 4 5 4 3	R 0 0 1 0 1 0 0	H 0 0 0 0 0 0 1 1	RBI 0 0 1 0 0 3 0 1	2B 0 0 0 0 0 1 0	3B 0 0 0 0 0 0	HR 0 0 0 0 0 1 0 0 0 0	BB 0 0 0 0 0 0	SB 0 0 0 0 0 0 0	CS H 0 0 0 0 0 0	1BP S 0 0 0 0 0 1 0	0 0 0 0 0 0 0	SF 0 0 0 0 0 0 0	O O O O O O	K 0 0 0 1 0 2 1	PO 0 0 1 0 0 3 2 2 2 2	A 0 0 0 0 0 0 0	E 0 0 0 0 0 0 0	Avg .000 .000 .000 .000 .000 .500 .273 .267
Apr 01 VIRGINIA Apr 02 VIRGINIA Apr 03 VIRGINIA Apr 06 USC UPSTATE Apr 09 at Notre Dame Apr 24 FLORIDA STATE Apr 25 FLORIDA STATE Apr 27 at Georgia Apr 30 KENNESAW STA May 01 KENNESAW STA May 02 at Kennesaw State May 07 CLEMSON May 14 at Miami May 16 at Miami May 18 GEORGIA May 20 NORTH CAROLIN May 21 NORTH CAROLIN May 27 VS Louisville Totals	* of  * of  * of  * of  * of  pr/of  ph/of  * of  of  ph/of  of  pr/of  * of  * of  of  pr/of  * of  of  of  of  of  of  of  of  of  of	33 32 30 22 4 21 20 04 24 00 00 52		1 2 0 0 0 2 0 1 0 0 0 0 0 0 0 0 0 0 0 0	000000000000000000000000000000000000000	000000000000000000000000000000000000000		000000000000000000000000000000000000000	100000000000000000000000000000000000000	000000000000000000000000000000000000000	000000000000000000000000000000000000000	000000000000000000000000000000000000000		000000000000000000000000000000000000000		0 0 1 1 0 0 1 2 0 1 1 0 0 2 1 3 0 0 0 0 0 0 0 0 0 0 0 0 0 0 0 0 0 0	1 3 1 2 0 0 1 1 2 0 2 0 1 2 2 3 0 1 0 1 0 1 0 1 0 1 0 1 0 1 0 1 0 1 0	000000000000000000000000000000000000000		.286 .333 .308 .276 .276 .323 .303 .297 .282 .262 .262 .262 .261 .271 .269 .269 .269

On base pct. .339 • Slugging pct. .423

### #8 Marquis Grissom, Jr. - 3 games (All games)

Date	Opponent	Pos	AB	R	Н	RBI	2B	3B	HR	ВВ	SB	CS F	BP S	SAC	SF C	SDP	Κ	РО	Α	Ε	Avg
Apr 13	AÙBURN	*p	0	0	0	0	0	0	0	0	0	0	0	0	0	0	0	0	1	0	.00Ŏ
Apr 25	FLORIDA STATE	þ	0	0	0	0	0	0	0	0	0	0	0	0	0	0	0	1	1	0	.000
<u>May 22</u>	NORTH CAROLIN	*b	0	0	0	0	0	0	0	0	0	0	0	0	0	0	0	1	1	0	.000
Totals		2gs	0	0	0	0	0	0	0	0	0	0	0	0	0	0	0	2	3	0	.000

On base pct. .000 • Slugging pct. .000

### #8 Marquis Grissom, Jr. - 7 appearances (All games)

Date Opponent Apr 13 AUBURN	GŞ *	IP 2.0	H 3	R 3	ER 3	вв 2	so 3	2B 0	3B 0	HR 1	WP 0	BK F 0	IBP 0	IBB 0	Score 3-7	W-L 0-1	Sv 0	ERA 13.50	NP 37
Apr 18 at Virginia Tech		2.0	1	0	0	1	3	0	0	0	1	0	0	0	11-4	0-1	1	6.75	34
Apr 25 FLORIDA STATE		3.0	1	0	0	2	4	1	0	0	0	0	1	0	9-8	0-1	1	3.86	50
May 01 KENNESAW STA	*	3.2	5	4	4	2	3	1	0	1	0	0	0	0	13-5	0-1	1	5.91	59
May 09 CLEMSON	*	1.2	5	5	5	2	4	1	1	0	0	0	1	0	9-8	0-1	1	8.76	61
May 16 at Miami	*	5.1	4	1	1	2	4	0	0	0	1	0	0	0	4-5	0-1	1	6.62	74
May 22 NORTH CAROLIN	*	5.0	5	2	2	2	3	1	0	1	0	0	1	0	10-6	1-1	1	5.96	91
Totals	5	22.2	24	15	15	13	24	4	1	3	2	0	3	0	59-43	1-1	1	5.96	-

### #5 Colin Hall - 17 games (All games)

Date Opponent Feb 19 EASTERN KENTU Feb 20 EASTERN KENTU	Pos *of *of	AB 4 5	R 1 0	H 0 1	RBI 0 0	2B 0 0	3B 0 0	HR 0 0	BB 1 0	SB 0 0	CS F 0 0	1BP S 0 0	0 0	SF 0 0	DP 0 0	K 1 2	PO 1 2	A 0 0	E 0 0	Avg .000 .111
Feb 21 EASTERN KENTU	*of	4	0	1	1	Ŏ	Q	Ŏ.	1	1	Ŏ	Ŏ.	0	Ŏ.	Ŏ.	0	1	0	0	.154
Feb 24 MERCER	*of	4	Ţ	Ţ	0	Q	Q	Q	Ţ	Q	0	0	0	Ö	Q	Ţ	8	0	0	.176
Feb 26 at NC State	*of	3	2	Ų	Ų	0	Ũ	Ũ	2	Ũ	O	0	0	Ü	Ü	2	2	0	Ü	.150
Feb 27 at NC State	*of	4	O	1	1	0	0	0	O	0	0	0	0	0	0	0	3	0	0	.167
Feb 28 at NC State	*of	4	1	1	1	1	0	0	1	0	0	0	0	0	0	0	1	0	0	.179
Mar 03 GEORGIA STATE	*of	3	0	1	0	0	0	0	0	0	0	0	0	0	0	1	4	1	0	.194
Mar 05 LOUISVILLE	*of	3	1	1	1	0	0	0	1	0	0	0	0	0	0	0	3	0	1	.206
Mar 06 LOUISVILLE	*of	4	1	2	1	0	0	0	1	0	0	0	0	0	0	0	2	0	0	.237
Mar 07 LOUISVILLE	*of	4	0	1	1	0	1	0	1	0	0	0	0	0	0	1	5	0	0	.238
Mar 12 PITT	*of	4	3	1	0	1	0	0	1	0	0	0	0	0	0	1	2	0	1	.239
Mar 13 PITT	*of	3	2	1	0	0	1	0	1	0	0	0	0	0	0	1	5	0	0	.245
Mar 14 PITT	*of	4	0	1	1	0	0	0	1	0	0	0	0	0	0	0	1	0	0	.245
Mar 19 at Wake Forest	*of	4	1	2	0	0	0	0	0	0	0	0	0	0	0	1	4	0	0	.263
Mar 20 at Wake Forest	*of	2	0	0	0	0	0	0	0	0	0	0	0	0	0	0	1	0	0	.254
Apr 30 KENNESAW STA	*of	2	0	0	0	0	0	0	0	0	0	0	0	0	0	0	1	0	0	.246
Totals	17gs	61	13	15	7	2	2	0	12	1	0	0	0	0	0	11	46	1	2	.246

On base pct. .370 • Slugging pct. .344

### #11 Jake Holland - 15 games (All games)

Feb 19 EASTERN KENTI Feb 20 EASTERN KENTI Feb 21 EASTERN KENTI Feb 26 at NC State Feb 28 at NC State Mar 03 GEORGIA STATE Mar 05 LOUISVILLE Mar 14 PITT Mar 28 at Duke Apr 03 VIRGINIA Apr 06 USC UPSTATE Apr 10 at Notre Dame Apr 20 at Georgia State Apr 24 FLORIDA STATE	J *c c *c	4 3 0 5 1 1 3 3 1 4 3 4	00000110000010	0 0 0 2 0 0 0 1 0 1 0	0 0 0 1 0 0 1 1 0 0 0 1	0 0 0 1 0 0 0 0 0 0	000000000000000000000000000000000000000	000000000000000000000000000000000000000	1 0 0 0 0 1 0 0 0 0 0 0	000000000000000000000000000000000000000	0 0 0 0 0 0 0 0 0 0 0 0 0 0 0 0 0 0 0 0	000000000000000000000000000000000000000	0 0 0 0 0 0 0 0 0 0 0 0 0 0 0 0 0 0 0 0	0 0 0 0 0 0 0 0 0 0 0 0 0 0 0 0 0 0 0 0	0 0 0 0 1 0 0 0 0 0	2 1 0 2 0 0 0 2 1 1 3 2 1	0 3 2 9 1 0 2 0 0 7 0 12 0	0 0 0 1 0 0 0 0 0 0 1 0 0	0 0 0 0 0 1 0 0 0 0 0	.125 .091 .091 .188 .176 .158 .182 .160 .154 .167 .152 .162
Apr 24 FLORIDA STATE Totals		<u>1</u> 38	<u>0</u> 4	<u>0</u>	<u>0</u> 6	<u>0</u> 1	<u>0</u> 1	<u>0</u> 1	<u>0</u> 4		<u>0</u> 0	<u>0</u>	<u>0</u>	<u>0</u> 0	<u>0</u> 1	<u>1</u> 17	0 47	<u>0</u> 4	<u>0</u> 2	.1 <u>58</u> .158

On base pct. .238 • Slugging pct. .316

### #22 Chance Huff - 1 game (All games)

Date	Opponent	Pos	AB	R	Н	RBI	2B	3B	HR	ВВ	SB	CS F	HBP SA	١C	SF G	DP	Κ	РО	Α	Ε	Avg
Apr 13	AÜBURN	р	0	0	0	0	0	0	0	0	0	0	0	0	0	0	0	0	1	0	.00Ŏ
Totals		0as	0	0	0	0	0	0	0	0	0	0	0	0	0	0	0	0	1	0	.000

On base pct. .000 • Slugging pct. .000

# #22 Chance Huff - 18 appearances (All games)

Date Opponent Feb 19 EASTERN KENTU Feb 24 MERCER Feb 28 at NC State Mar 03 GEORGIA STATE Mar 06 LOUISVILLE Apr 06 USC UPSTATE Apr 13 AUBURN Apr 16 at Virginia Tech Apr 20 at Georgia State Apr 24 FLORIDA STATE May 01 KENNESAW STA May 08 CLEMSON May 09 CLEMSON May 16 at Miami May 18 GEORGIA May 20 NORTH CAROLIN	GS	IP 0.2 1.0 0.2 0.0 2.0 1.2 2.0 3.0 1.1 1.0 0.2 1.0 1.0	HO111520314100130	R0002402404000030	ER 0 0 0 2 4 0 4 0 0 0 0 3 0	BB 0 1 1 2 0 2 2 1 3 1 0 1 1	SO 1 1 1 0 2 2 1 2 4 0 0 1 0 1 0 0 0	2B 0 1 0 1 1 0 0 0 0 0 0 0 0 0	3B 0 0 0 0 0 0 0 0 0 0 0	HR 0 0 0 0 0 0 0 0 0 0 0 0 0 0 0 0 0 0 0	WP 1 0 0 1 1 1 0 2 2 1 0 0 0 0 0 0 0 0 0 0	BK H 0 0 0 0 0 0 0 0 0 0 0 0 0 0 0 0 0 0	HBP 0 0 0 0 0 0 0 0 0 0 0 0 0 0 1 0	IBB Score 0 12-6 0 7-3 0 8-4 0 1-10 0 19-6 0 3-9 0 3-7 0 15-11 0 7-2 0 10-13 0 13-5 0 6-5 0 9-8 1 4-5 0 7-6 0 2-3	W-L 0-0 0-0 0-0 0-0 0-0 0-0 0-0 0-0 1-0 1-0	0 0 0 1 1	ERA 0.00 0.00 0.00 7.71 12.46 10.29 12.00 9.00 10.80 10.05 9.60 9.00 8.15 9.33	NP 8 21 15 15 23 39 49 31 15 16 23 1
			3	3	3	1	0	1	0	0	-	0	1			2		23
May 21 NORTH CAROLIN May 21 NORTH CAROLIN May 27 vs Louisville		1.1 0.2	3	2	2	0	3	0	0	0	1	0	0	0 2-3 0 10-9 0 9-8	1-0 1-0 1-0	2 2	9.33 9.61 9.74	28 19
Totals	0	20.1	28	22	22	16	19	5	0	2	9	0	1	1145-12	1-0	2	9.74	

# #21 Brant Hurter - 9 games (All games)

Date Opponent	Pos	AB	R	Н	RBI	2B	3B	HR	BB	SB	CS F	HBP S	SAC	SF G	SDP	Κ	PO	Α	Ε	Avg
Feb 19 EASTERN KENTU	*p	0	0	0	0	0	0	0	0	0	0	0	0	0	0	0	0	0	1	.00Ŏ
Mar 26 at Duke	*p	0	0	0	0	0	0	0	0	0	0	0	0	0	0	0	0	1	0	.000
Apr 01 VIRGINIA	*b	0	0	0	0	0	0	0	0	0	0	0	0	0	0	0	0	1	0	.000
Apr 09 at Notre Dame	*p	0	0	0	0	0	0	0	0	0	0	0	0	0	0	0	1	0	0	.000
Apr 23 FLORIDA STATE	*p	0	0	0	0	0	0	0	0	0	0	0	0	0	0	0	0	2	1	.000
Apr 30 KENNESAW STA	*p	0	0	0	0	0	0	0	0	0	0	0	0	0	0	0	1	0	0	.000
May 07 CLEMSON	*p	0	0	0	0	0	0	0	0	0	0	0	0	0	0	0	0	1	0	.000
May 14 at Miami	*p	0	0	0	0	0	0	0	0	0	0	0	0	0	0	0	1	0	0	.000
May 20 NORTH CAROLIN	*b	0	0	0	0	0	0	0	0	0	0	0	0	0	0	0	0	1	1	.000
Totals	9gs	0	0	0	0	0	0	0	0	0	0	0	0	0	0	0	3	6	3	.000

On base pct. .000 • Slugging pct. .000

### #21 Brant Hurter - 14 appearances (All games)

Date	Opponent	GS	IΡ	Н	R	ER	BB	SO	2B	3B	HR	WP	BK H	BP	IBB	Score	W-L	Sv	ERA	NP
Feb 19	EASTERN KENTU	*	4.2	4	1	1	3	3	0	0	0	0	0	1	0	12-6	0-0	0	1.93	80
Feb 26	at NC State	*	6.0	2	1	0	0	6	0	0	0	1	0	1	0	9-2	1-0	0	0.84	87
Mar 05	LOUISVILLE	*	1.2	4	7	7	4	3	0	0	0	1	0	2	1	6-13	1-1	0	5.84	67
Mar 12	PITT	*	6.0	10	3	0	0	11	1	0	0	1	0	0	0	9-11	1-1	0	3.93	96
Mar 19	at Wake Forest	*	6.0	5	3	2	2	8	2	0	0	0	0	1	0	2-6	1-2	0	3.70	97
Mar 26	at Duke	*	7.0	6	2	2	1	7	2	0	0	2	0	1	0	5-2	2-2	0	3.45 1	104
Apr 01	VIRGINIA	*	7.0	6	0	0	0	8	0	1	0	1	0	0	0	6-5	3-2	0	2.82	98
Apr 09	at Notre Dame	*	6.2	9	6	6	1	4	2	0	2	0	0	0	0	9-10	3-2	0	3.60 1	109
Apr 23	FLORIDA STATE	*	5.0	7	5	3	1	3	1	1	2	1	0	0	0	0-9	3-3	0	3.78	94
Apr 30	KENNESAW STA	*	6.0	4	4	4	2	2	0	0	2	1	0	2	0	1-5	3-4	0	4.02	72
May 07	CLEMSON	*	7.0	5	1	1	0	8	3	0	0	1	0	2	0	6-1	4-4	0	3.71	96
May 14		*	7.0	6	1	1	2	5	0	0	0	1	0	0	0	14-3	5-4	0	3.47	99
May 20	NORTH CAROLIN	*	7.0	6	2	2	1	5	1	0	1	1	0	2	0	2-3	5-4	0	3.39 1	108
<u>May 27</u>	vs Louisville	*	2.1	4	4	4	2	3	0	0	2	0	0	1	0	9-8	5-4	0	3.74	62
Totals	·	14	79.1	78	40	33	19	76	12	2	9	11	0	13	1	90-84	5-4	0	3.74	

# #6 Jadyn Jackson - 12 games (All games)

Date Opponent Feb 26 at NC State	Pos 2b	AB	R	Н	RBI	2B	3B	HR	BB	SB	CS F	IBP S	AC	SF G	SDP O	K	PO	A	E	Avg .000
Heb 26 at NC State Mar 03 GEORGIA STATE	SS	1	0	0	0	0	0	0	0	0	0	0	0	0	0	1	1	0	0	.000
Mar 05 LOUISVILLE	2b	1	Ŏ	Ŏ	Ŏ	Ŏ	Ō	Ŏ	Ŏ	Ŏ	Ŏ	Ŏ	Ŏ	Ō	Ŏ	1	Ó	Ž	Ō	.000
Mar 06 LOUISVILLE	2b/ss	1	1	1	0	0	0	0	0	0	0	0	0	0	0	0	0	2	0	.333
Mar 07 LOUISVILLE	2b	0	0	0	0	0	0	0	0	0	0	0	0	0	0	0	0	0	0	.333
Apr 06 USC UPSTATE	ph/ss	2	0	0	0	0	0	0	0	0	0	0	0	0	0	0	0	0	0	.200
Apr 10 at Notre Dame	2b	0	0	0	0	0	0	0	0	0	0	0	0	0	0	0	2	1	0	.200
Apr 17 at Virginia Tech	2b	0	0	0	0	0	0	0	0	0	0	0	0	0	0	0	0	1	0	.200
Apr 24 FLORIDA STATE	ph/ss	2	0	1	1	0	0	0	0	0	0	0	0	0	0	1	0	0	0	.286
May 01 KENNESAW STA	SS	1	0	0	0	0	0	0	0	0	Ō	Ō	0	0	0	1	0	1	0	.250
May 14 at Miami	SS	Ō	1	0	Ō	0	Ō	0	1	0	Ō	Ō	Q	0	Q	Q	Q	1	0	.250
<u>May 27 vs Louisville</u>	2b	2_	0	0	0	<u>0</u>	0	<u>0</u>	0	<u>0</u>	0	0	<u>0</u>	0	<u>0</u>	<u>1</u>	_1_	_1_	0	.200
Totals	0gs	10	2	2	1	0	0	0	1	0	0	0	0	0	0	5	4	8	0	.200

On base pct. .273 • Slugging pct. .200

### #10 Andrew Jenkins - 40 games (All games)

Date Feb 19 Feb 20 Feb 20 Feb 21 Feb 21 Feb 21 Feb 21 Feb 24 MERCER Feb 27 Feb 27 Feb 27 Feb 27 Feb 27 Feb 28 Feb 27 Feb 27 Feb 27 Feb 27 Feb 28 Feb 27 Feb 27 Feb 27 Feb 27 Feb 27 Feb 27 Feb 28 Feb 27 Feb 27 Feb 27 Feb 27 Feb 27 Feb 28 Feb 27 Feb 27 Feb 28 Feb 27 Feb 27 Feb 27 Feb 28 Feb 27 Feb 27 Feb 28 Feb 27 Feb 27 Feb 27 Feb 27 Feb 28 Feb 27 Feb 27 Feb 27 Feb 27 Feb 28 Feb 29 Feb 29 Feb 20 Feb	*1b *1b *1b *dh ph/1 ph/1 *1b *1b *1b *1b *1b *1b *dh ph *dh *dh *dh *1b	A53344223433531113253434244445443436	R12000002210000000020002000101121000	2 1 1 1 0 0 0 0 0 0 0 0 1 0 1 1 1 1 1 1	1110001130010000106000110000203000	2B 21 00 00 00 00 00 00 00 00 00 00 00 00 00	3B 0 0 0 0 0 0 0 0 0 0 0 0 0 0 0 0 0 0 0	HR 0 0 0 0 0 0 0 0 0 0 0 0 0 0 0 0 0 0 0	BB 0 1 1 1 0 0 0 0 0 0 0 0 0 0 0 0 0 0 0	SB 0 0 0 0 0 0 0 0 0 0 0 0 0 0 0 0 0 0 0		BPP 0 0 0 0 0 0 0 0 1 1 0 0 0 0 0 0 1 0 0 0 0 0 1 0 0 0 0 0 1 0 0 0 0 0 0 0 1 0	000000000000000000000000000000000000000	SF C 0 1 1 1 0 0 0 0 0 0 0 0 0 0 0 0 0 0 0		K10050 10201 11210000 1121000000000000000	A0010000100100000000000101000201101	E0000001000000000000000000000000000000	Avg .400 .375 .364 .267 .211 .190 .174 .154 .200 .212 .194 .171 .159 .156 .174 .170 .180 .228 .217 .203 .209 .225 .233 .221 .222 .234 .245 .275 .275 .277 .280
May 09 CLEMSON May 14 at Miami May 15 at Miami	*1b *1b *1b	4 3 4 3 6 4 5 4 4 6	2 1 0 0 0 0 2 2 1	3 1 1 2 0 3 2 2 3	3 0 0	0	0	1 0 0	0	0 0	0	0 1 0 1	0	0 0	0 0	1 4 0 11 2 11	0 1 1	0 0 0	.255 .276 .275

On base pct. .378 • Slugging pct. .546

# #38 Tervell Johnson - 3 games (All games)

Date	Opponent	Pos	AB	R	ΗΙ	RBI	2B	3B	HR	BB	SB	CS F	BP S	AC	SF G	DP	Κ	PO	Α	Ε	Avg
Mar 03	GEORGIA STATE	dh	1	0	0	0	0	0	0	0	0	0	0	0	0	0	1	0	0	0	.00ŏ
Apr 24	FLORIDA STATE	of	1	0	1	0	0	0	0	0	0	0	0	0	0	0	0	0	0	0	.500
May 01	KENNESAW STA	ph/of	0	0	0	0	0	0	0	1	0	0	0	0	0	0	0	0	0	0	.500
Totals		0gs	2	0	1	0	0	0	0	1	0	0	0	0	0	0	1	0	0	0	.500

On base pct. .667 • Slugging pct. .500

### #46 Ben King - 3 games (All games)

Date	Opponent	Pos	AB	R	Н	RBI	2B	3B	HR	BB	SB	CS F	IBP S	AC	SF C	SDP	Κ	PO	Α	Ε	Avg
Feb 20	EASTERN KENTU	р	0	0	0	0	0	0	0	0	0	0	0	0	0	0	0	0	1	0	.00Ŏ
Mar 19	at Wake Forest	þ	0	0	0	0	0	0	0	0	0	0	0	0	0	0	0	0	1	0	.000
Apr 10	at Notre Dame	þ	0	0	0	0	0	0	0	0	0	0	0	0	0	0	0	0	0	1	.000
Totals		0gs	0	0	0	0	0	0	0	0	0	0	0	0	0	0	0	0	2	1	.000

On base pct. .000 • Slugging pct. .000

### #46 Ben King - 7 appearances (All games)

Date	Opponent	GS	IΡ	Н	R	ER	BB	SO	2B	3B	HR	WP	BK F	HBP	IBB	Score	W-L	Sv	ERA	NP
Feb 20	EÄSTERN KENTU		1.0	1	0	0	0	2	0	0	0	0	0	0	0	6-9	0-0	0	0.00	15
Feb 24	MERCER		0.0	0	0	0	1	0	0	0	0	0	0	1	0	7-3	0-0	0	0.00	8
Feb 28	at NC State		1.0	1	1	1	0	2	1	0	0	0	0	0	0	8-4	1-0	0	4.50	16
Mar 03	GEORGIA STATE		0.1	0	0	0	3	1	0	0	0	0	0	0	0	1-10	1-0	0	3.86	22
Mar 14	PITT		0.2	0	0	0	1	2	0	0	0	0	0	0	0	12-18	1-0	0	3.00	15
Mar 19	at Wake Forest		1.1	1	2	2	3	2	1	0	0	0	0	1	1	2-6	1-0	0	6.23	28
Apr 10	at Notre Dame		0.0	1	2	2	1	0	1	0	0	0	0	0	0	0-7	1-0	0	10.38	14
Totals		0	4.1	4	5	5	9	9	3	0	0	0	0	2	1	36-57	1-0	0	10.38	-

#42 Justyn-Henry Malloy - 51 games (All games)

Date Opponent Feb 19 EASTERN KENTU Feb 20 EASTERN KENTU Feb 21 EASTERN KENTU Feb 24 MERCER Feb 26 at NC State Feb 27 at NC State Feb 28 at NC State Mar 03 GEORGIA STATE Mar 05 LOUISVILLE Mar 06 LOUISVILLE Mar 12 PITT Mar 14 PITT Mar 14 PITT Mar 14 PITT Mar 17 at Wake Forest Mar 20 at Wake Forest Mar 21 at Wake Forest Mar 28 at Duke Mar 28 at Duke Mar 29 VIRGINIA Apr 00 VIRGINIA Apr 01 VIRGINIA Apr 03 VIRGINIA Apr 04 USC UPSTATE Apr 09 at Notre Dame Apr 10 at Notre Dame Apr 11 at Notre Dame Apr 11 at Virginia Tech Apr 13 AUBURN Apr 16 at Virginia Tech Apr 18 at Virginia Tech Apr 19 at Georgia State Apr 20 at Georgia State Apr 21 at Georgia Apr 30 KENNESAW STA May 01 KENNESAW STA May 02 at Kennesaw State May 07 CLEMSON May 08 CLEMSON May 15 at Miami May 15 at Miami	Pos *3b	AB414334433463444664452335334533322323444454	R002002101211111001202100030114011002202011231	0020211211021210322300111110211010211021	RBI 0 0 2 0 3 1 1 1 1 0 3 1 2 0 1 0 0 1 1 0 0 0 0 0 2 0 2 0 2 1 0 0 0 1 3 1 0 0 0 6 1	2B 0 0 1 0 0 0 0 0 1 1 0 0 0 0 0 1 1 0 0 0 0 0 1 1 0 0 1 1 0 0 1 1 0 0 1 1 0 0 1 1 0 0 1 1 0 0 1 1 0 0 1 1 0 0 1 1 0 0 1 1 0 0 1 1 0 0 1 1 0 0 1 1 0 0 1 1 0 0 1 1 0 0 1 1 0 0 1 1 0 0 1 1 0 0 1 1 0 0 0 0 1 1 0 0 1 1 0 0 0 0 0 1 1 0 0 0 0 0 1 1 0 0 0 0 0 1 1 0 0 0 0 0 0 1 1 0 0 0 0 0 0 1 1 0 0 0 0 0 0 0 1 1 0 0 0 0 0 0 0 1 0 0 0 0 0 0 0 1 0	3B 0 0 0 0 0 0 0 0 0 0 0 0 0 0 0 0 0 0 0	HR 0 0 0 0 0 1 0 0 0 0 0 0 0 1 0 0 0 0 0	BB 1 0 1 1 1 1 1 1 1 1 1 1 1 1 1 1 1 1 1	SB 1000000000000000000000000000000000000	000000000000000000000000000000000000000	BP S 0 0 0 0 0 0 0 0 0 0 0 0 0 0 0 0 0 0	000000000000000000000000000000000000000	SF C O O O O O O O O O O O O O O O O O O	000000000000000000000000000000000000000	K1000022101011110100000032000012101100200001200	PO 0 0 0 0 0 0 0 0 0 0 0 0 0 0 1 1 1 1 1	A000423004125022230200111412400002122210001300022	E00000100001000004120000000101101000100	Avg .000 .000 .222 .167 .250 .250 .250 .279 .283 .300 .279 .283 .309 .276 .297 .309 .319 .338 .321 .306 .301 .292 .303 .301 .292 .303 .301 .292 .303 .295 .298 .301 .299 .299 .299 .299 .299 .299 .299 .29
May 01 KENNESAW STA May 02 at Kennesaw State May 07 CLEMSON	*3b *3b *3b	2 3 4	2 0 1		0	0 1 1	0	0 0 0	1	0	0	0	0	0	0	0	1 2 1	0 1 3	0 1 0	.294 .302 .301
May 09 CLEMSON	*3b	:	2	3 0 2	_	1	Ō	Ó	Ó	Ō	0	0	Ō	0	0	2	0	Ō	1	.305
May 18 GEORGIA May 20 NORTH CAROLIN May 21 NORTH CAROLIN May 22 NORTH CAROLIN	*3b *3b *3b *3b	3 4 4 4	1 0 2 1	0 1 1 2	1 0 0 0	0 0 0	0 0 0	0 0 0	4 0 1	0 0 0	0 0 0	0 0 0	0 0 0	1 0 0 0	0 0 0	3 0 0	0 1 0 1	1 0 0 2	0 1 0 0	.305 .304 .303 .307
May 26 vs Clemson May 27 vs Louisville Totals	*3b *3b 50gs	4 6 189	0 <u>1</u> 49	0 <u>1</u> 56	0 0 39	0 0 16	0 0 1	0 0 10	0 1 45	0 0 4	0 0 1	0 0 2	0 0 0	0 0 2	0 0 4	3 2 38	0 2 29	0 2 69	0 0 17	.301 <u>.296</u> .296

On base pct. .433 • Slugging pct. .550

#32 Joseph Mannelly - 3 games (All games)

Date Opponent	Pos	AB	R	Н	RBI	2B	3B	HR	ВВ	SB	CS F	BP S	SAC	SF C	SDP	Κ	РО	Α	Ε	Avg
Feb 20 EASTERN KENTU	р	0	0	0	0	0	0	0	0	0	0	0	0	0	0	0	0	1	0	.00Ŏ
May 21 NORTH CAROLIN	įр	0	0	0	0	0	0	0	0	0	0	0	0	0	0	0	1	0	0	.000
May 27 vs Louisville	þ	0	0	0	0	0	0	0	0	0	0	0	0	0	0	0	0	0	1	.000
Totals	0gs	0	0	0	0	0	0	0	0	0	0	0	0	0	0	0	1	1	1	.000

On base pct. .000 • Slugging pct. .000

# #32 Joseph Mannelly - 16 appearances (All games)

Date Opponent Feb 20 EASTERN KENTU	GS	IP 3.0	H 4	R 1	ER 1	вв 1	SO 4	2B 0	3B 0	HR 0	WP 1	BK F 0	HBP 0	IBB Score 0 6-9	W-L 0-0	Sv 0	ERA 3.00	NP 50
Feb 24 MERCER		2.0	0	0	0	0	3	0	0	0	0	0	1	0 7-3	1-0	0	1.80	34
Feb 28 at NC State		0.0	1	0	0	1	0	0	0	0	0	0	0	0 8-4	1-0	0	1.80	10
Mar 05 LOUISVILLE		2.0	4	3	3	2	1	1	0	0	0	0	1	0 6-13	1-0	0	5.14	42
Mar 14 PITT		1.1	4	3	2	1	1	1	1	0	0	0	0	0 12-18		0	6.48	30
Mar 28 at Duke		0.0	0	2	2	2	0	0	0	0	0	0	0	0 7-9	1-0	0	8.64	13
Apr 06 USC UPSTATE		1.2	0	3	3	3	1	0	0	0	1	0	0	0 3-9	1-0	0	9.90	36
Apr 16 at Virginia Tech		0.2	0	0	0	1	0	0	0	0	0	0	1	0 15-11	1-0	0	9.28	10
Apr 24 FLORIDA STATE		1.2	2	0	0	1	2	0	0	0	1	0	0	0 10-13	1-0	0	8.03	38
Apr 27 at Georgia		3.0	4	2	2	0	3	2	0	0	0	0	1	0 7-5	1-0	0	7.63	41
May 01 KENNESAW STA		1.1	1	1	1	0	1	0	0	1	0	0	0	0 13-5	2-0	0	7.56	21
May 09 CLEMSON		3.0	1	1	1	0	4	0	0	1	0	0	0	0 9-8	2-0	0	6.86	44
May 15 at Miami		3.0	2	0	0	0	3	0	0	0	1	0	0	0 3-10	2-0	0	5.96	40
May 18 GEORGIA		1.1	2	0	0	0	0	0	0	0	1	0	0	0 7-6	2-0	0	5.62	18
May 21 NORTH CAROLIN		2.1	1	1	1	3	3	0	0	1	2	0	0	0 10-9	2-0	0	5.47	48
May 27 vs Louisville		1.0	1	1	1	1	2	0	0	1	0	0	0	1 9-8	2-0	0	5.60	16
Totals	0	27.1	27	18	17	16	28	4	1	4	7	0	4	1132-1	1 2-0	0	5.60	_

### #41 Zach Maxwell - 1 game (All games)

Date Opponent	Pos	AB	R	ΗΙ	RBI	2B	3B	HR	BB	SB	CS F	HBP SA	С	SF G	SDP	Κ	PO	Α	Ε	Avg
May 02 at Kennesaw State	р	0	0	0	0	0	0	0	0	0	0	0	0	0	0	0	1	0	0	.00Ŏ
Totals	0gs	0	0	0	0	0	0	0	0	0	0	0	0	0	0	0	1	0	0	.000

On base pct. .000 • Slugging pct. .000

### #41 Zach Maxwell - 21 appearances (All games)

Date Opponent Feb 21 EASTERN KENTU Feb 28 at NC State Mar 07 LOUISVILLE Mar 12 PITT Mar 13 PITT Mar 20 at Wake Forest Mar 27 at Duke Mar 28 at Duke Apr 03 VIRGINIA Apr 06 USC UPSTATE Apr 09 at Notre Dame Apr 13 AUBURN Apr 18 at Virginia Tech Apr 25 FLORIDA STATE Apr 30 KENNESAW STA May 02 at Kennesaw State May 08 CLEMSON May 16 at Miami May 18 GEORGIA May 27 VS Louisville	GS	1.0 1.2 2.0 1.0 1.0 1.0 0.2 1.0 3.0 2.2 1.0 2.2 1.0 2.2 1.0	H 0 1 1 1 0 2 2 0 0 1 0 1 0 2 1 0 2 1 2 1	R01110011100220101130000	ER 0 1 1 0 0 1 0 0 1 3 0 0 0 0 0 0 0 0 0 0	BB 1 0 2 1 1 1 2 1 0 3 3 2 3 1 2 3 3 2 1 4 3 3 1 0 4	SO2333330311201762631403	2B 00 01 00 00 00 00 00 00 00 10	3B 0 0 0 0 0 0 0 0 0 0 0 0 0 0 0 0 0 0 0	HR 0 1 0 0 0 0 0 0 0 0 0 0 0 0 0 0 0 0 0	WP 0 0 1 1 0 0 0 0 0 0 1 1 0 0 0 0 0 0 0	BK H 0 0 0 0 0 0 0 0 0 0 0 0 0 0 0 0 0 0	0 0 0 1 1 1 0 0 0 0 0 0 0 0 0 0 1 1 0	IBB Score 0 7-1 0 8-4 0 13-9 0 9-11 0 5-3 0 3-1 0 7-9 0 4-11 0 3-9 0 9-10 0 3-7 0 11-4 0 9-8 0 1-5 0 6-5 0 4-5 0 7-6 0 2-3	W-L 0-0 0-0 0-0 0-0 0-0 0-0 0-0 0-1 0-1 1-1 2-1 2-1 2-1 2-1 2-2 2-2	S0000123333333333333333333	ERA 0.00 3.38 3.86 3.18 2.70 3.52 2.3.89 4.35 3.38 3.38 3.38 3.38 3.20 2.92 3.71 3.52	NP2217632269 3364497553233976
May 20 NORTH CAROLIN	0	1.0	2	0	0	0	0	1	0	0	0	0	0	0 2-3	2-2	3	3.58	17
May 27 vs Louisville		2.2	1	0	0	4	3	0	0	0	0	0	0	0 9-8	2-2	3	3.26	<u>56</u>
Totals		30.1	19	14	11	37	54	3	0	2	8	0	4	0128-12	2-2	3	3.26	-

# #55 John Medich - 2 games (All games)

Date Opponent	Pos	AB	R	H RB	2B	3B	HR	BB	SB	CS H	IBP SAC	SF (	GDP	Κ	PO	Α	Ε	Avg
Mar 05 LÖUISVILLE	р	0	0	0 0	0	0	0	0	0	0	0 0	0	0	0	0	2	0	.00Ŏ
May 18 GEORGIA	þ	0	0	0 0	0	0	0	0	0	0	0 0	0	0	0	0	1	0	.000
Totals	0gs	0	0	0 C	0	0	0	0	0	0	0 0	0	0	0	0	3	0	.000

On base pct. .000 • Slugging pct. .000

# #55 John Medich - 10 appearances (All games)

Date	Opponent	GS	ΙP	Н	R	ER	BB	SO	2B	3B	HR	WP	вк н	BP	IBB Score	W-L	Sv ERA NP	
Feb 20	EASTERN KENTU		0.1	Ω	Ω	Ω	2	1	Ω	n	Ω	1	Ω	Λ	0 6-9	0-0	0 0.00 20	
Feb 24	MERCER		0.1	1	2	2	2	- 1	1	ŏ	ŏ	- 1	ŏ	1	0 7-3		0 27.00 30	
FED 24	IVIERCER		0.2	- 1	၁	၁			- 1	U	U		U	- 1	0 /-3	0-0	0 27.00 30	
Mar 03	GEORGIA STATE		1.1	0	0	0	1	1	0	0	0	0	0	1	0 1-10	0-0	0 11.57 17	
Mar 05	LOUISVILLE		2.0	1	2	1	0	2	0	0	1	1	0	0	0 6-13	0-0	0 8.31 43	
Mar 14	PITT		0.2	3	2	2	0	0	0	0	1	0	0	0	0 12-18	0-0	0 10.80 19	
Apr 03	VIRGINIA		1.0	1	1	1	0	1	0	0	0	1	0	2	0 4-11	0-0	0 10.50 20	
Apr 20	at Georgia State		2.0	1	0	0	1	4	0	0	0	0	0	0	0 7-2	0-0	0 7.88 40	
Apr 23	FLORIDA STATE		1.0	3	4	4	2	0	1	0	1	2	0	0	0 0-9	0-0	0 11.00 28	
May 18	GEORGIA		1.1	0	0	0	0	2	0	0	0	0	0	0	0 7-6	1-0	0 9.58 21	
May 26	vs Clemson		1.0	2	3	3	2	3	1	0	1	0	0	1	1 5-11	1-0	0 11.12 28	
Totals		0	11.1	12	15	14	10	15	3	0	4	6	0	5	1 55-92	1-0	0 11.12 -	

# #4 Kevin Parada - 47 games (All games)

							J		`	J		,								
Date Feb 20 EASTERN KENTU Feb 21 EASTERN KENTU Feb 21 EASTERN KENTU Feb 24 MERCER Feb 26 at NC State Feb 27 at NC State Feb 28 at NC State Mar 03 GEORGIA STATE Mar 05 LOUISVILLE Mar 07 LOUISVILLE Mar 12 PITT Mar 13 PITT Mar 14 PITT Mar 19 at Wake Forest Mar 20 at Wake Forest Mar 21 at Wake Forest Mar 26 at Duke Mar 27 at Duke Mar 28 at Duke Mar 28 at Duke Mar 28 at Duke Mar 09 VIRGINIA Apr 00 VIRGINIA Apr 00 VIRGINIA Apr 01 at Notre Dame Apr 10 at Notre Dame Apr 11 at Notre Dame Apr 11 at Notre Dame Apr 13 AUBURN Apr 16 at Virginia Tech Apr 16 at Virginia Tech Apr 17 at Virginia Tech Apr 18 at Virginia Tech Apr 19 at Georgia State Apr 23 FLORIDA STATE Apr 25 FLORIDA STATE Apr 27 at Georgia State Apr 27 at Georgia State Apr 27 at Georgia State May 01 KENNESAW STA May 02 at Kennesaw State May 14 at Miami May 15 at Miami May 16 at Miami May 18 GEORGIA May 20 NORTH CAROLIN May 21 NORTH CAROLIN	Pos	A 14453434555544455545545464535354444255354544644	R00221200120012101300020210011100101201	H1004411014233320013002420130000102100121111131	RBI 2 0 4 2 1 1 1 0 0 1 1 1 2 0 0 0 1 1 1 1 1 0 0 0 0	2B 1 0 0 1 0 0 1 0 0 0 1 0 0 0 1 0 0 0 0 1 1 1 1 0 0 0 1 0 0 0 0 1 0 0 0 0 1 0 0 0 0 1 0 0 0 0 1 0	3B 0 0 0 1 0 0 0 0 0 0 0 0 0 0 0 0 0 0 0	HR 0 0 1 0 1 0 0 0 0 0 0 0 0 0 0 0 0 0 0	BB 1 1 0 1 0 2 0 0 0 1 0 0 0 0 0 0 0 0 0 0	SB 0 0 0 0 0 0 0 0 0 0 0 0 0 0 0 0 0 0 0	CS 0 0 1 0 0 0 0 0 0 0 0 0 0 0 0 0 0 0 0	ABP S S O O O O O O O O O O O O O O O O O	6ACOOOOOOOOOOOOOOOOOOOOOOOOOOOOOOOOOOOO	SF C O O O O O O O O O O O O O O O O O O	GDP 0 0 0 0 0 0 0 0 0 0 0 0 0 0 0 0 0 0 0	K10003031103113101003200101111000100200111100	PO 13 3 7 8 8 8 0 4 7 6 10 6 9 9 1 1 1 1 9 10 13 6 10 8 5 0 5 9 5 7 8 5 12 0 5 8 1 10 3 4 9 4 6 7 2 1 6 1 4	A00011000200010000002111100133000020001101100100000000	E0000000000000000000000000000000000000	Avg .250 .250 .556 .692 .556 .440 .429 .500 .486 .500 .511 .473 .441 .422 .435 .411 .410 .434 .413 .406 .378 .368 .357 .354 .353 .354 .353 .354 .335 .335 .335
		4		1	1	-									-	-		-		
		6		1	Ò		-			_	-		-	-	_			-		
May 20 NORTH CAROLIN		4		3		-	-			-			-		-	-		-		.331
May 21 NORTH CAROLIN		4		1					-							_				
May 22 NORTH CAROLIN	*C	Ā	Ó	1	3	1	ő	ő	0	ő	ő	ŏ	ŏ	Ó	ő	ő	3	2	Ó	.328
May 26 vs Clemson	*C	4	Ö	Ó	0	Ó	0	0	0	0	0	Ö	0	0	0	0	9	0	Ö	.321
May 20 VS Clerison May 27 vs Louisville	*C	5	2	3	3	1	0	1	1	0	0	1	0	0	0	0	14	1	2	.321
Totals		198	39	65	37	20	2	7	15	1	1	<u> </u>	0	1	3		<u>14</u> 378	30	5	.328
i UlaiS	46gs	170	37	UO	37	20		/	13	ı		S	U	1	S	30	3/0	30	3	.320

On base pct. .388 • Slugging pct. .556

# #23 Stephen Reid - 44 games (All games)

Pate Opponent Feb 19 EASTERN KENTU Feb 20 EASTERN KENTU Feb 21 EASTERN KENTU Feb 24 MERCER Feb 26 at NC State Feb 27 at NC State Feb 28 at NC State Mar 03 GEORGIA STATE Mar 05 LOUISVILLE Mar 06 LOUISVILLE Mar 07 LOUISVILLE Mar 12 PITT Mar 13 PITT Mar 14 PITT Mar 14 PITT Mar 19 at Wake Forest Mar 26 at Duke Apr 01 VIRGINIA Apr 02 VIRGINIA Apr 03 VIRGINIA Apr 04 USC UPSTATE Apr 09 at Notre Dame Apr 10 at Notre Dame Apr 11 at Notre Dame Apr 11 at Notre Dame Apr 12 at Virginia Tech Apr 13 AUBURN Apr 16 at Virginia Tech Apr 17 at Virginia Tech Apr 18 at Virginia Tech Apr 20 at Georgia State Apr 21 FLORIDA STATE May 01 KENNESAW STA May 02 at Kennesaw State May 07 CLEMSON May 08 CLEMSON May 09 CLEMSON May 14 at Miami May 15 at Miami May 15 at Miami May 16 at Miami May 17 NORTH CAROLIN May 21 NORTH CAROLIN May 22 NORTH CAROLIN May 22 VS Clemson May 27 VS Louisville Totals	Pos * of * of * of * dh	AB55245353555554245333414444443544445444346454469	R1103100011120000000000010302100201111000001120 28	H22021010112200001011012200111100140001111110322145	RBI 4 0 0 1 0 0 1 1 2 0 0 0 0 0 1 0 0 2 0 2 0	2B 0 0 0 1 0 0 0 1 0 0 0 0 0 0 0 0 0 0 1 1 0 0 0 0 0 0 1 1 0 0 0 0 0 0 1 1 0 0 0 0 0 0 1 1 0 0 0 0 0 0 1 1 0 0 0 0 0 0 1 1 0 0 0 0 0 0 0 0 1 1 0	3B 0 0 0 0 0 0 0 0 0 0 0 0 0 0 0 0 0 0 0	HR1001000000000000000000000000000000000	BB 0 0 1 1 1 0 0 0 0 0 0 0 0 0 0 0 0 0 0	SB 0 0 0 0 0 0 0 0 0 0 0 0 0 0 0 0 0 0 0	CS+ 000000000000000000000000000000000000	BPO 0 0 0 0 0 0 0 0 0 0 0 0 0 0 0 0 0 0 0	A0000000000000000000000000000000000000	SF 0 0 0 0 0 0 0 0 0 0 0 0 0 0 0 0 0 0 0	GDP 0 0 1 0 0 0 0 0 0 0 0 0 0 0 0 0 0 0 0	K01202101120321220210102231201210012231011	PO 2 0 0 0 0 0 0 0 0 0 0 0 0 0 0 1 1 1 1 1	A 0 0 0 0 0 0 0 0 0 0 0 0 0 0 0 0 0 0 0	E1000000000000000000000000000000000000	Avg .400 .400 .333 .3753 .2926 .2276 .2276 .2244 .219 .2214 .2214 .2214 .233 .2344 .2355 .2366 .2244 .2376 .2377 .2377 .2377 .2378 .2494 .2511 .2511
--	--	---	---	---	---	---	--	---	--	--	--	---	--	--	---	--	--	---	--	---

On base pct. .290 • Slugging pct. .447

#### #19 Cort Roedig - 1 game (All games)

Date Opponent	Pos	AB	R	Н	RBI	2B	3B	HR	ВВ	SB	CS F	HBP SA	AC.	SF G	DP	Κ	РО	Α	Ε	Avg
Feb 24 MÉRCER	ď*	0	0	0	0	0	0	0	0	0	0	0	0	0	0	0	0	0	1	<u>.00ŏ</u>
Totals	1as	0	Ω	0	Ω	Ω	0	0	0	0	Ω	0	0	0	0	0	0	0	1	.000

On base pct. .000 • Slugging pct. .000

## #19 Cort Roedig - 7 appearances (All games)

Date Opponent	GS	ΙP	Н	R	ER	BB	SO	2B	3B	HR	WP	BK I	HBP	IBB Sco	e W-L	. Sv ERA NP
Feb 20 EASTERN KENTU		0.2	0	2	2	3	0	0	0	0	1	0	0	0 6-9	0-0	0 27.00 23
Feb 24 MERCER	*	3.0	1	0	0	2	0	0	0	0	0	0	0	0 7-3	3 0-0	0 4.91 48
Mar 03 GEORGIA STATE	*	0.1	3	4	4	1	0	1	0	1	0	0	1	0 1-1	0 0-1	0 13.50 32
Mar 14 PITT		0.0	3	4	0	0	0	0	0	0	0	1	0	0 12-	18 0-1	0 13.50 16
Apr 02 VIRGINIA		1.0	0	0	0	2	2	0	0	0	0	0	0	0 2-8	3 0-1	0 10.80 18
Apr 06 USC UPSTATE	*	1.0	4	3	3	0	0	2	0	1	0	0	0	0 3-9	0-2	0 13.50 23
<u>May 14 at Miami</u>		0.1	1	2	2	2	1	0	0	0	0	0	1_	0 14-	3 0-2	0 15.63 24
Totals	3	6.1	12	15	11	10	3	3	0	2	1	1	2	0 45-0	50 0-2	0 15.63 -

#### #34 Will Shirah - 1 appearance (All games)

Date	Opponent	GS	IΡ	Н	R	ER	BB	SO	2B	3B	HR	WP	BK HE	3P	IBB Score	W-L	Sv ERA	NP
Apr 24	FLORIDA STATE		0.0	1	2	2	1	0	0	0	0	0	0	0	0 10-13	0-0	0 999.0	6
Totals		0	0.0	1	2	2	1	0	0	0	0	0	0	0	0 10-13	0-0	0 999.0	-

# #48 Josiah Siegel - 2 games (All games)

Date Opponent	Pos	AB	R	ΗR	3I 2E	3B	HR	BB	SB	CS F	IBP SAC	SF (	GDP	Κ	PO	Α	Ε	Avg
Mar 21 at Wake Forest	р	0	0	0	0 0	0	0	0	0	0	0 0	0	0	0	0	1	0	.00Ŏ
Mar 28 at Duke	þ	0	0	0	0 0	0	0	0	0	0	0 0	0	0	0	0	1	0	.000
Totals	0gs	0	0	0	0 0	0	0	0	0	0	0 0	0	0	0	0	2	0	.000

On base pct. .000 • Slugging pct. .000

#### #48 Josiah Siegel - 15 appearances (All games)

Date Opponent Mar 03 GEORGIA STATE	GS	IP 1.0	H 1	R 1	ER 0	вв 1	so 0	2B 0	3B 1	HR 0	WP 0	вк н 0	HBP 0		Score I-10	W-L 0-0	Sv 0	ERA 0.00	NP 18
Mar 05 LOUISVILLE		2.2	1	1	1	3	Ō	0	0	1	Ō	0	0		5-13	0-0	0	2.45	54
Mar 14 PITT		1.0	1	0	0	0	1	0	0	0	0	0	0		2-18	0-0	0	1.93	13
Mar 21 at Wake Forest		3.0	0	0	0	2	5	0	0	0	0	0	0	0	8-1	0-0	1	1.17	48
Mar 28 at Duke		0.1	2	1	1	0	0	1	0	0	0	0	0	0	7-9	0-0	1	2.25	6
Apr 02 VIRGINIA		2.1	5	3	3	0	1	1	0	0	0	0	0		2-8	0-0	1	4.35	53
Apr 06 USC UPSTATE		0.1	0	0	0	0	1	0	0	0	0	0	0	0	3-9	0-0	1	4.22	4
Apr 11 at Notre Dame		1.0	1	0	0	0	1	0	0	0	0	0	0	0	4-2	1-0	1	3.86	13
Apr 13 AUBURN		0.1	1	0	0	1	0	1	0	0	0	0	0	0	3-7	1-0	1	3.75	11
Apr 20 at Georgia State	*	3.0	3	2	2	2	4	1	0	1	1	0	0	0	7-2	1-0	1	4.20	61
Apr 30 KENNESAW STA		2.0	4	1	1	0	0	1	0	0	0	0	0	0	1-5	1-0	1	4.24	25
May 14 at Miami		1.2	0	0	0	1	1	0	0	0	0	0	0	0 1	14-3	1-0	1	3.86	24
May 18 GEORGIA		2.2	3	1	1	1	4	0	0	0	0	0	0	0	7-6	1-0	1	3.80	50
May 22 NORTH CAROLIN		3.0	1	1	1	2	2	1	0	0	0	0	0	0 1	10-6	1-0	1	3.70	44
May 26 vs Clemson		1.2	2	1	1	0	2	0	1	0	1	0	1	0 5	5-11	1-0	1	3.81	32
Totals	1	26.0	25	12	11	13	22	6	2	2	2	0	1	090	)-110	1-0	1	3.81	-

# #2 Dalton Smith - 2 games (All games)

Date Opponent	Pos	AB	R	Н	RBI	2B	3B	HR	ВВ	SB	CS F	BP SA	С	SF G	DP	Κ	РΟ	Α	Ε	Ava
Feb 20 EASTERN KENTU	р	0	0	0	0	0	0	0	0	0	0	0	0	0	0	0	0	2	0	.00Ŏ
Mar 03 GEORGIA STATE	þ	0	0	0	0	0	0	0	0	0	0	0	0	0	0	0	0	1	0	.000
Totals	0as	0	0	0	0	0	0	0	0	0	0	0	0	0	0	0	0	3	0	.000

On base pct. .000 • Slugging pct. .000

#### #2 Dalton Smith - 21 appearances (All games)

Date Opponent Feb 20 EASTERN KENTU Feb 24 MERCER	GS	IP 1.0 1.0	H 4	R 4 0	ER 4 0	BB 3	SO 1	2B 1 0	3B 1 0	HR 1 0	WP 1 0	BK F 0 0	1BP 0 0	IBB Score 0 6-9 0 7-3	W-L 0-0 0-0	Sv ERA NP 0 36.00 44 0 18.00 18
Feb 27 at NC State		1.1	Ó	0	Ŏ	Õ	2	Ō	Ō	Ō	Ō	0	0	0 8-3	1-0	0 10.80 22
Mar 03 GEORGIA STATE Mar 12 PITT		2.2 0.1	3	0	0	0	1	0	0	0	0	0	0	0 1-10 0 9-11	1-0 1-0	0 6.00 32 0 7.11 17
Mar 14 PITT		1.1	Ō	Ö	Ö	1	1	Ō	Ō	Ŏ	Ŏ	Ō	Ŏ	0 12-18	1-0	0 5.87 25
Mar 19 at Wake Forest Mar 28 at Duke		0.1	0	0	0	1	0	0	0	0	0	0	0	0 2-6 0 7-9	1-0 1-0	0 5.62 8 0 5.40 13
Apr 01 VIRGINIA Apr 03 VIRGINIA		0.2	1	0 5	0	0	0	1	0	0	0	0	0	0 6-5 0 4-11	1-0 1-0	0 5.00 12 0 10.00 13
Apr 10 at Notre Dame		2.0	1	1	0	Õ	2	0	0	Ó	0	0	Ó	0 0-7	1-0	0 8.18 28
Apr 13 AUBURN Apr 18 at Virginia Tech	*	3.1 4.0	1	1	1	2	2	0	0	0	2	0	0	0 3-7 0 11-4	1-0 1-0	0 6.91 47 0 6.87 56
Apr 23 FLORIDA STATE	*	3.0	1	Ŏ	0	2	2	Ö	Ŏ	Ŏ	Ō	Ō	0	0 0-9	1-0	0 5.91 58
Apr 27 at Georgia May 02 at Kennesaw State	*	3.0 1.1	5	4	4	1	5 1	0	0	1	0	0	0	0 7-5 0 5-10	2-0 2-1	0 5.55 58 0 6.66 33
May 09 CLEMSON May 15 at Miami		1.1 1.2	1	1	1	1	3	0	0	0	1	0	0	0 9-8 0 3-10	2-1 2-1	0 6.67 35 0 6.59 38
May 18 GEORGIA	*	1.2	2	2	2	3	2	Ó	Ō	Ŏ	0	Ŏ	1	0 7-6	<u>2</u> -1	0 6.82 44
May 22 NORTH CAROLIN May 26 vs Clemson	*	0.1 3.1	0	0	0	0	1	0	0	0	0	0	0	0 10-6 0 5-11	2-1 2-2	1 6.75 3 1 7.15 64
Totals	5	34.0	36	29	27	22	32	6	2	4	4	Ŏ	6	0122-16	2-2	1 7.15 -

#### #28 Strickland, - 1 game (All games)

Date Opponent	Pos	AB	R	ΗБ	RBI	2B	3B	HR	ВВ	SB	CS F	IBP S	AC	SF G	SDP	Κ	РО	Α	Ε	Avg
Mar 06 LÖUISVILLE	ph/2	0	1	0	1	0	0	0	1	0	0	0	0	0	0	0	0	0	0	.00Ŏ
Totals	0gs	0	1	0	1	0	0	0	1	0	0	0	0	0	0	0	0	0	0	.000

On base pct. 1.000 • Slugging pct. .000

#### #20 Jamie Taylor - 4 games (All games)

Date Opponent	Pos	AB	R	Н	RBI	2B	3B	HR	ВВ	SB	CS F	BP S	AC	SF C	SDP	Κ	РО	Α	E Avg
Mar 06 LÖUISVILLE	ph	1	0	1	1	0	1	0	0	0	0	0	0	0	0	0	0	0	0 1.00Ŏ
May 01 KENNESAW STA	ph/1	0	0	0	0	0	0	0	1	0	0	0	0	0	0	0	0	0	0 1.000
May 14 at Miami	ph/1	1	0	1	0	0	0	0	0	0	0	0	0	0	0	0	1	0	0 1.000
May 22 NORTH CAROLIN	þh	1	0	0	0	0	0	0	0	0	0	0	0	0	1	0	0	0	0 .667
Totals	0ġs	3	0	2	1	0	1	0	1	0	0	0	0	0	1	0	1	0	0 .667

On base pct. .750 • Slugging pct. 1.333

#### #26 Thomas, H - 10 games (All games)

Date Mar 03	Opponent GEORGIA STATE	Pos <b>o</b> f	AB 1	R	H 1	RBI O	2B 1	3B	HR O	BB	SB	CS F	IBP S	AC O	SF G	DP 0	K	PO 1	A	E	Avg 1.000
Mar 06	LOUISVILLE	ph/of	1	Ô	Ó	1	Ó	0	Ô	Ô	Ô	0	Ô	0	0	Ô	Ô	Ó	Ô	0	.500
Apr 02	VIRGINIA	ph bh	i	Ŏ	Ŏ	Ò	Ŏ	Ŏ	Ŏ	Ŏ	Ŏ	Ŏ	Ŏ	Ŏ	Ŏ	Ŏ	Ŏ	Ŏ	Ŏ	Ŏ	.333
Apr 03	VIRGINIA	of	1	1	1	0	0	0	0	0	0	0	0	0	0	0	0	1	0	0	.500
Apr 06	USC UPSTATE	of	1	0	0	0	0	0	0	0	0	0	0	0	0	0	0	0	0	0	.400
Apr 10	at Notre Dame	ph	1	0	0	0	0	0	0	0	0	0	0	0	0	0	1	0	0	0	.333
Apr 24	FLORIDA STATE	ph/of	2	0	0	0	0	0	0	0	0	0	0	0	0	0	1	0	0	0	.250
May 01	KENNESAW STA	*of	2	0	0	0	0	0	0	0	0	0	0	0	0	0	2	1	0	1	.200
Maý 14		of	1	0	0	0	0	0	0	0	0	0	0	0	0	0	1	1	0	0	.182
<u>May 18</u>	GEORGIA	of	0	0	0	0	0	0	0	0	0	0	0	0	0	0	0	0	0	0	.182
Totals		1gs	11	1	2	1	1	0	0	0	0	0	0	0	0	0	5	4	0	1	.182

On base pct. .182 • Slugging pct. .273

# #18 Cameron Turley - 11 games (All games)

Date Opponent Apr 06 USC UP	Pos STATE C	AB O	R O	Н	RBI O	2B 0	3B	HR 0	BB 0	SB	CS F	IBP S	SAC O	SF G	DP 0	K O	PO 2	A	E O	Avg .000
Apr 16 at Virgini		Õ	Õ	Õ	Õ	Õ	Õ	Õ	Õ	Õ	Õ	Õ	Õ	Õ	Õ	Õ	Ō	Õ	Õ	.000
Apr 24 FLORIDA		. 2	ĭ	2	ĭ	ŏ	ŏ	ŏ	ŏ	ŏ	ŏ	ŏ	ŏ	ŏ	ŏ	ŏ	4	ŏ	ŏ.	1.000
May 01 KENNES	AW STA c	1	Ó	Ō	Ó	Ō	Ō	Ō	Ō	Ō	Ō	Ō	Ŏ	Ō	Ŏ	Ō	3	Ŏ	Ō	.667
May 07 CLEMSO	N *c	2	1	0	0	0	0	0	1	0	0	0	1	0	0	1	12	0	0	.400
May 08 CLEMSO	N *c	3	1	1	1	1	0	0	0	0	0	1	0	0	0	2	14	0	0	.375
May 09 CLEMSO	N *c	3	0	1	0	1	0	0	0	0	0	0	1	0	0	1	13	0	0	.364
May 14 at Miami	С	0	0	0	0	0	0	0	1	0	0	0	0	0	0	0	3	0	0	.364
May 15 at Miami	С	0	0	0	0	0	0	0	0	0	0	0	0	0	0	0	2	0	0	.364
May 22 NORTH	CAROLIN ph/c	1	0	0	0	0	0	0	0	0	0	0	0	0	0	0	1	0	0	.333
May 26 vs Clems		0	0	0	0	0	0	0	0	0	0	0	0	0	0	0	2	0	0	.333
Totals	3gs	12	3	4	2	2	0	0	2	0	0	1	2	0	0	4	56	0	0	.333

On base pct. .467 • Slugging pct. .500

#7 Luke Waddell - 51 games (All games)

May 16 at Miami       *ss       5       1       1       0	Date Opponent Feb 19 EASTERN KENTU Feb 20 EASTERN KENTU Feb 21 EASTERN KENTU Feb 24 MERCER Feb 26 at NC State Feb 27 at NC State Feb 28 at NC State Mar 03 GEORGIA STATE Mar 05 LOUISVILLE Mar 06 LOUISVILLE Mar 12 PITT Mar 13 PITT Mar 14 PITT Mar 14 PITT Mar 20 at Wake Forest Mar 20 at Wake Forest Mar 21 at Wake Forest Mar 23 at Duke Mar 27 at Duke Mar 28 at Duke Mar 28 at Duke Mar 29 VIRGINIA Apr 00 VIRGINIA Apr 01 VIRGINIA Apr 02 VIRGINIA Apr 03 VIRGINIA Apr 04 USC UPSTATE Apr 09 at Notre Dame Apr 10 at Notre Dame Apr 11 at Notre Dame Apr 11 at Notre Dame Apr 12 at Virginia Tech Apr 13 AUBURN Apr 14 at Virginia Tech Apr 20 at Georgia State Apr 23 FLORIDA STATE Apr 24 FLORIDA STATE Apr 25 FLORIDA STATE Apr 27 at Georgia Apr 30 KENNESAW STA May 01 KENNESAW STA May 02 at Kennesaw State May 07 CLEMSON May 08 CLEMSON May 14 at Miami	Pos *SS *SS *SS *SS *SS *SS *SS *SS *SS *S	AB444545635456453453333434444453553443333343544355	21201200010003000101110000200000110001202210002	0 1	2B 00 01 00 01 00 01 00 00 00 00 00 00 00	3B 0 0 0 0 0 0 0 0 0 0 0 0 0 0 0 0 0 0 0	HR 0 0 1 0 0 0 0 0 0 0 0 0 0 0 0 0 0 0 0	BB 1 1 0 0 0 0 0 0 0 1 1 1 1 1 1 1 1 1 1	SB 0 0 0 0 0 0 0 0 0 0 0 0 0 0 0 0 0 0 0		IBP S 0 0 1 0 0 0 0 0 0 0 0 0 0 0 0 0 0 0 0	000000000000000000000000000000000000000	SF C O O O O O O O O O O O O O O O O O O	000000000000000000000000000000000000000	K01000010000111111001101000010000000000	PO 0 1 3 1 1 1 2 1 2 0 2 2 0 1 0 2 0 1 1 4 0 0 3 1 0 2 1 2 3 0 0 1 1 3 2 2 2 1 0 0 1 2 3 0 1 1 3 2 2 2 1 0 0 1 2 3 0 1 1 3 2 2 2 1 0 0 1 2 3 0 1 1 3 2 2 2 1 0 0 1 2 3 0 1 1 3 2 2 2 1 0 0 1 2 3 0 1 1 3 2 2 2 1 0 0 1 2 3 0 1 1 3 2 2 2 1 0 0 1 2 3 0 1 1 3 2 2 2 1 0 0 1 2 3 0 1 1 3 2 2 2 2 1 0 0 1 2 3 0 1 1 3 2 2 2 2 1 0 0 1 2 3 0 1 1 3 2 2 2 2 1 0 0 1 2 3 0 1 1 3 2 2 2 2 1 0 0 1 2 3 0 1 1 3 2 2 2 2 1 0 0 1 2 3 0 1 1 3 2 2 2 2 1 0 0 1 2 3 0 1 1 3 2 2 2 2 1 0 0 1 2 3 0 1 1 3 2 2 2 2 1 0 0 1 2 3 0 1 1 3 2 2 2 2 1 0 0 1 1 2 3 0 1 1 3 2 2 2 2 1 0 0 1 1 2 3 0 1 1 3 2 2 2 2 1 0 0 1 1 2 3 0 1 1 3 2 2 2 2 1 0 0 1 1 2 3 0 1 1 3 2 2 2 2 1 0 0 1 1 2 3 0 1 1 3 2 2 2 2 1 0 0 1 1 2 3 0 1 1 3 2 2 2 2 1 0 0 1 1 2 3 0 1 1 3 2 2 2 2 1 0 0 1 1 2 3 0 1 1 3 2 2 2 2 1 0 0 1 1 2 3 0 1 1 3 2 2 2 2 1 0 0 1 1 2 3 0 1 1 3 2 2 2 2 1 0 0 1 1 2 3 0 1 1 3 2 2 2 2 1 0 0 1 1 2 3 0 1 1 1 3 2 2 2 2 1 0 0 1 1 2 3 0 1 1 1 3 2 2 2 2 1 0 0 1 1 2 3 0 1 1 1 3 2 2 2 2 1 0 0 1 1 2 3 0 1 1 1 3 2 2 2 2 1 0 0 1 1 2 3 0 1 1 1 3 2 2 2 2 1 1 0 0 1 1 2 3 0 1 1 1 3 2 2 2 2 1 1 0 0 1 1 2 3 0 1 1 1 3 2 2 2 2 1 1 0 0 1 1 2 3 0 1 1 1 3 2 2 2 2 1 1 0 0 1 1 2 3 0 1 1 1 3 2 2 2 2 1 1 0 0 1 1 2 3 0 1 1 1 1 1 1 1 1 1 1 1 1 1 1 1 1 1 1	A411131231203011316321122424231325335222223343	E 0 2 1 1 1 0 0 0 0 0 1 0 0 0 0 0 0 0 0 0	Avg .500 .517 .412 .333 .385 .375 .371 .364 .373 .355 .341 .348 .337 .322 .341 .348 .327 .321 .322 .315 .303 .304 .297 .298 .292 .284 .291 .305 .305 .299 .305
Maý 09 CLEMSON       *ss       3       0       0       1       0	May 01 KENNESAW STA May 02 at Kennesaw State May 07 CLEMSON	*SS *SS *SS	3 5 4	2 1	2 0 3 2 2 2	1 1 0	0 0 1	0 1 0	2 0 1	0	0	0	0	0	0	0	2 1 0	2	0	.291 .301 .306
May 16 at Miami       *ss       5       1       1       0	May 09 CLEMSON May 14 at Miami	*SS *SS	3 5 2	0 1 1 1	0 1 2 0 2 0	0	0	0 0	0	0	0 0 1	1 0 1	0	1 0 0	0	0 1 0	1 2 2	3 4 2	0	.299
	Maý 16 at Miami May 18 GEORGIA May 20 NORTH CAROLIN	*SS *SS *SS	5 8 4	1 1 1	1 0 3 1 1 0	0 1 0	0	0	0	1	0	0	0	0	1	0	0 1 4	4 3 0	0	.307 .310 .309
May 22 NORTH CAROLIN       *ss       4       1       2       2       0 <td>Maý 22 NORTH CAROLIN May 26 vs Clemson <u>May 27 vs Louisville</u></td> <td>*SS *SS *SS</td> <td>4 3 5</td> <td>1 1 0</td> <td>2 2 1 0 0 1</td> <td>0</td> <td>0</td> <td>0</td> <td>0 0 1</td> <td>0 1 0</td> <td>0</td> <td>1 1 0</td> <td>0</td> <td>Ŏ</td> <td>0</td> <td>0 0 2</td> <td>5</td> <td>1</td> <td>0</td> <td>.322 .322</td>	Maý 22 NORTH CAROLIN May 26 vs Clemson <u>May 27 vs Louisville</u>	*SS *SS *SS	4 3 5	1 1 0	2 2 1 0 0 1	0	0	0	0 0 1	0 1 0	0	1 1 0	0	Ŏ	0	0 0 2	5	1	0	.322 .322

On base pct. .413 • Slugging pct. .464

# #24 Brody Westbrooks - 1 game (All games)

Date Opponent	Pos	AB	R	Н	RBI	2B	3B	HR	ВВ	SB	CS F	HBP SAG	)	SF G	DP	Κ	РО	Α	Ε	Avg
May 26 vs Clemson	g	0	0	0	0	0	0	0	0	0	0	0 (	)	0	0	0	0	1	0	.00Ŏ
Totals	0gs	0	0	0	0	0	0	0	0	0	0	0 (	)	0	0	0	0	1	0	.000

On base pct. .000 • Slugging pct. .000

# #24 Brody Westbrooks - 6 appearances (All games)

Date Opponent	GS	ΙP	Н	R	ER	ВВ	SO	2B	3B	HR	WP	BK F	IBP	IBB	Score	W-L	Sv	ERA	NP
Mar 03 GÉORGIA STATE		1.0	2	1	1	2	0	1	0	0	0	0	0	0	1-10	0-0	0	9.00	19
Mar 06 LOUISVILLE		1.0	1	0	0	0	0	1	0	0	0	0	0	0	19-6	0-0	0	4.50	13
May 01 KENNESAW STA		1.0	1	0	0	0	2	0	0	0	0	0	0	0	13-5	0-0	0	3.00	14
May 18 GEORGIA		1.2	1	0	0	1	2	1	0	0	0	0	0	0	7-6	0-0	0	1.93	33
May 22 NORTH CAROLIN		0.1	3	1	1	0	0	1	0	0	0	0	1	0	10-6	0-0	0	3.60	13
May 26 vs Clemson		2.0	4	3	3	0	2	0	2	1	0	0	0	0	5-11	0-0	0	6.43	34
Totals	0	7.0	12	5	5	3	6	4	2	1	0	0	1	0	55-44	0-0	0	6.43	

# #14 Austin Wilhite - 48 games (All games)

						•	<i></i>	`	5		,								
Date Opponent Feb 19 EASTERN KENTU Feb 20 EASTERN KENTU Feb 21 EASTERN KENTU Feb 24 MERCER Feb 26 at NC State Feb 27 at NC State Feb 28 at NC State Feb 28 at NC State Mar 03 GEORGIA STATE Mar 13 PITT Mar 14 PITT Mar 14 PITT Mar 19 at Wake Forest Mar 20 at Wake Forest Mar 21 at Wake Forest Mar 22 at Duke Mar 27 at Duke Mar 28 at Duke Apr 01 VIRGINIA Apr 02 VIRGINIA Apr 03 VIRGINIA Apr 03 VIRGINIA Apr 01 at Notre Dame Apr 11 at Notre Dame Apr 11 at Notre Dame Apr 11 at Virginia Tech Apr 13 AUBURN Apr 16 at Virginia Tech Apr 17 at Virginia Tech Apr 18 at Virginia Tech Apr 19 at Georgia State Apr 20 AUBURN Apr 10 AUBURN Apr 11 AUBURN Apr 12 AUBURN Apr 13 AUBURN Apr 14 AUBURN Apr 15 AUBURN Apr 16 AUBURN Apr 17 AUBURN Apr 18 AUBURN Apr 19 AUBURN Apr 19 AUBURN Apr 10 AUBURN Apr 10 AUBURN Apr 11 AUBURN Apr 12 AUBURN Apr 13 AUBURN Apr 14 AUBURN Apr 15 FLORIDA STATE Apr 27 AUBURN Apr 20 AUBURN Apr 20 AUBURN Apr 21 AUBURN Apr 22 AUBURN Apr 23 AUBURN Apr 24 FLORIDA STATE Apr 25 FLORIDA STATE Apr 27 AUBURN Apr 28 AUBURN Apr 30 KENNESAW STA Aug 01 KENNESAW STA Aug 02 AUBURN Aug 03 CLEMSON Aug 04 AUBURN Aug 05 AUBURN Aug 07 CLEMSON Aug 07 CLEMSON Aug 08 CLEMSON Aug 08 CLEMSON Aug 18 GEORGIA Aug 18 GEORGIA	Pos *2b	55413342043123544533344233343414323334423334	R H 1 1 1 1 1 1 1 1 1 1 1 1 1 1 1 1 1 1	1000010001100001000001000010000010000	2B 0 0 0 0 1 0 0 0 0 0 0 0 0 0 0 0 0 0 0	3B 0 0 0 0 0 0 0 0 0 0 0 0 0 0 0 0 0 0 0	HR000000000000000000000000000000000000	BB 0 0 0 0 0 0 0 0 0 0 0 0 0 0 0 0 0 0	SB 0 0 0 0 0 0 0 0 0 0 0 0 0 0 0 0 0 0 0	000000000000000000000000000000000000000	18PS 0 0 0 0 0 0 0 0 0 0 0 0 0 0 0 0 0 0 0	000000100000000000000000000000000000000	SFC 000000000000000000000000000000000000	011000000000000000000000000000000000000	K2111000012120111112213111012101002101302121	PO 4 3 2 1 2 0 2 3 0 4 1 0 2 3 1 2 6 5 0 1 3 0 1 4 2 1 2 2 3 0 2 0 2 0 2 5 1 0 2 5 1	A53101141031024412321652241125132261310225423	E 0 0 0 0 1 0 0 0 0 0 0 0 0 0 0 0 0 0 0	Avg .200 .200 .214 .200 .278 .286 .320 .333 .323 .294 .275 .333 .302 .310 .295 .281 .279 .264 .277 .273 .275 .275 .265 .277 .275 .263 .277 .265 .272 .274 .269 .288 .281 .282 .281 .282 .283 .283 .294 .283 .274 .286
May 15 at Miami May 16 at Miami May 18 GEORGIA May 20 NORTH CAROLIN	*2b *2b *2b *2b	3 4 3	0 0 0 0 1 0 1 1	0 0 0	0 0 0	0 0 0	0 0 0	0 1 2 0	0 0 0	0 0 0	0 0 1 0	0 0 0	0 0 0	0 0 0	2 1 2 1	0 2 5 3	4 2 3	0 0 0	.277 .271 .263 .264
May 21 NORTH CAROLIN May 22 NORTH CAROLIN May 26 vs Clemson May 27 vs Louisville Totals	*2b *2b *2b *2b 46gs	4	1 1 0 2 0 0 0 0 0 40	1 2 0 0 19	0 1 0 0	0 0 0 0	0 0 0 0	0 0 0 1 21	0 0 0 0	0 0 0 0 3	0 0 0 0 7	0 0 0 0	0 0 0 0	0 0 1 0	0 1 2 1 48	2 0 2 3 93 1	4 1 4 3 116	0 0 0 0	.264 .270 .265 <u>.261</u> .261

On base pct. .374 • Slugging pct. .359

# #14 Austin Wilhite - 3 appearances (All games)

Date	Opponent	GS	IΡ	Н	R	ER	BB	SO	2B	3B	HR	WP	BK F	HBP	IBB	Score	W-L	Sv	ERA	NP
Feb 26	at NC State		1.0	1	0	0	0	2	0	0	0	0	0	0	0	9-2	0-0	0	0.00	11
Apr 06	USC UPSTATE		0.1	2	1	1	0	0	1	0	0	0	0	0	0	3-9	0-0	0	6.75	12
Apr 17	at Virginia Tech		0.2	0	0	0	0	0	0	0	0	0	0	1	0	0-7	0-0	0	4.50	8
Totals		0	2.0	3	1	1	0	2	1	0	0	0	0	1	0	12-18	0-0	0	4.50	_

#### 2021 Georgia Tech Baseball Overall Statistics for Georgia Tech (as of Apr 05, 2021) (Marh Sorted by Batting avg)

Record: 7-6 Home: 3-4 Away: 4-2 ACC: 7-5

Player	avg	gp-gs	ab	r	h	2b	3b I	hr	rbi	tb	slg%	bb	hp	so g	gdp	ob%	sf	sh	sb-att	ро	а	е	fld%
Justyn-HenryMalloy	.370	13-13	54	12	20	5	1	3	11	36	.667	9	0	6	1	.460	0	0	1-1	7	19	2	.929
Kevin Parada	.368	13-13	57	10	21	5	1	1	9	31	.544	1	1	18	0	.390	0	0	0-0	121	6	0	1.000
Tres Gonzalez	.364	13-13	44	11	16	4	1	1	9	25	.568	8	3	7	0	.482	1	0	2-2	27	1	1	.966
Colin Hall	.323	9-9	31	8	10	1	2	0	4	15	.484	6	0	5	0	.432	0	0	0-0	27	1	2	.933
Luke Waddell	.321	13-13	53	7	17	3	0	2	10	26	.491	8	1	5	0	.406	2	0	1-2	16	26	2	.955
Austin Wilhite	.303	11-10	33	7	10	0	0	0	5	10	.303	1	2	10	0	.351	1	1	1-2	18	21	1	.975
Drew Compton	.300	13-13	50	12	15	3	0	3	11	27	.540	6	1	14	0	.379	1	0	0-0	41	5	3	.939
Jake DeLeo	.296	13-13	54	9	16	2	0	0	7	18	.333	3	0	11	0	.328	1	0	2-2	26	0	2	.929
Stephen Reid	.184	9-9	38	5	7	3	0	1	4	13	.342	0	0	13	0	.179	1	0	0-0	0	0	0	.000
Andrew Jenkins	.115	9-6	26	5	3	2	0	0	6	5	.192	1	5	9	3	.273	1	0	0-0	45	2	1	.979
Jamie Taylor	1.000	1-0	1	0	1	0	1	0	1	3	3.000	0	0	0	0	1.000	0	0	0-0	0	0	0	.000
John Anderson	1.000	2-0	1	1	1	1	0	0	0	2	2.000	1	0	0	0	1.000	0	0	0-0	1	1	0	1.000
Thomas, H	.500	2-0	2	0	1	1	0	0	1	2	1.000	0	0	0	0	.500	0	0	0-0	1	0	0	1.000
Jadyn Jackson	.333	4-0	3	1	1	0	0	0	0	1	.333	0	0	2	0	.333	0	0	0-0	1	3	0	1.000
Brad Grenkoski	.278	8-4	18	2	5	1	0	1	5	9	.500	1	1	5	0	.350	0	0	1-1	10	0	0	1.000
Jake Holland	.111	5-1	9	2	1	0	0	0	2	1	.111	2	0	3	1	.273	0	0	0-0	3	0	1	.750
Charlie Benson	.000	1-0	1	0	0	0	0	0	0	0	.000	0	0	1	0	.000	0	0	0-0	0	0	0	.000
Tervell Johnson	.000	1-0	1	0	0	0	0	0	0	0	.000	0	0	1	0	.000	0	0	0-0	0	0	0	.000
Dylan Strickland	.000	1-0	0	1	0	0	0	0	1	0	.000	1	0	0	0	1.000	0	0	0-0	0	0	0	.000
Totals	.305	13	476	93	145	31	6 ′	12	86	224	.471	48	14	110	5	.379	8	1	8-10	345	96	16	.965
Opponents	.280	13	471	89	132	30	3 ′	14	77	210	.446	64	16	119	6	.381	5	2	9-10	342	104	16	.965

LOB - Team (112), Opp (124). DPs turned - Team (9), Opp (11). IBB - Team (0), Opp (3).

## (Marh Sorted by Earned run avg)

Player	era	w-I	app gs	cg	sho	sv	ip	h	r	er	bb	so	2b	3b	hr I	b/avg	wp	hp	bk s	sfa s	sha
Andy Archer	1.00	4-0	4 4	0	0/1	0	27.0	18	4	3	7	24	3	1	0	.182	2	2	1	1	0
Brant Hurter	4.79	1-2	4 4	0	0/0	0	20.2	25	15	11	7	29	5	0	0	.298	4	4	0	3	0
Sam Crawford	7.31	1-2	4 4	0	0/0	0	16.0	22	17	13	5	15	5	0	5	.306	0	2	1	0	1
Dalton Smith	1.80	0-0	5 0	0	0/0	0	5.0	3	1	1	3	2	0	0	0	.167	0	0	0	1	0
Josiah Siegel	2.25	0-0	5 0	0	0/0	1	8.0	5	3	2	6	6	1	1	1	.179	0	0	0	0	0
Zach Maxwell	2.70	0-0	6 0	0	0/1	3	6.2	5	3	2	7	13	1	0	0	.200	4	2	0	0	0
Brody Westbrooks	4.50	0-0	2 0	0	0/0	0	2.0	3	1	1	2	0	2	0	0	.375	0	0	0	0	0
Luke Bartnicki	5.79	0-1	5 0	0	0/0	1	9.1	13	8	6	2	10	4	0	1	.342	0	1	0	0	0
John Medich	6.75	0-0	3 0	0	0/0	0	4.0	4	4	3	1	3	0	0	2	.235	1	1	0	0	0
Jackson Finley	7.71	1-0	2 0	0	0/0	0	2.1	5	2	2	0	4	2	0	0	.455	0	0	0	0	0
Ben King	7.71	0-0	3 0	0	0/0	0	2.1	1	2	2	7	5	1	0	0	.143	0	1	0	0	1
Dawson Brown	8.31	0-0	4 0	0	0/0	0	4.1	5	4	4	5	3	0	0	3	.294	0	0	1	0	0
Hugh Chapman	16.20	0-0	3 0	0	0/0	0	1.2	3	3	3	3	1	1	0	1	.333	0	1	0	0	0
Joseph Mannelly	18.90	0-0	3 0	0	0/0	0	3.1	8	8	7	5	2	2	1	0	.444	0	1	0	0	0
Chance Huff	27.00	0-0	2 0	0	0/0	0	2.0	6	6	6	3	2	2	0	0	.500	2	0	0	0	0
Cort Roedig	99.00	0-1	2 1	0	0/0	0	0.1	6	8	4	1	0	1	0	1	.750	0	1	1	0	0
Totals	5.48	7-6	13 13	0	1/1	5	115.0	132	89	70	64	119	30	3	14	.280	13	16	4	5	2
Opponents	5.68	6-7	13 13	0	0/0	2	114.0	145	93	72	48	110	31	6	12	.305	13	14	0	8	1

PB - Team (3), Holland, J 2, Parada, K 1, Opp (1). Pickoffs - Team (1), Siegel, J 1. SBA/ATT - Parada, K (9-9), Hurter, B (3-3), Mannelly, J (2-2), Finley, J (1-1), Smith, Dal (1-1), Brown, D (1-1), Medich, J (1-1), Siegel, J (0-1).

## 2021 Georgia Tech Baseball Overall Statistics for Georgia Tech (as of Apr 05, 2021) (Marh Sorted by Fielding pct)

Player	С	ро	а	е	fld%	dp	sba	csb	sba%	pb	ci
Kevin Parada	127	121	6	0	1.000	1	9	0	1.000	1	0
Brad Grenkoski	10	10	0	0	1.000	0	0	0	.000	0	0
Jadyn Jackson	4	1	3	0	1.000	0	0	0	.000	0	0
Andy Archer	2	1	1	0	1.000	1	0	0	.000	0	0
John Medich	2	0	2	0	1.000	0	1	0	1.000	0	0
Josiah Siegel	2	0	2	0	1.000	0	0	1	.000	0	0
John Anderson	2	1	1	0	1.000	0	0	0	.000	0	0
Ben King	1	0	1	0	1.000	0	0	0	.000	0	0
Dalton Smith	1	0	1	0	1.000	Ο	1	0	1.000	0	0
Dawson Brown	1	0	1	0	1.000	0	1	0	1.000	0	0
Thomas, H	1	1	0	0	1.000	0	0	0	.000	0	0
Brant Hurter	1	0	1	0	1.000	0	3	0	1.000	0	0
Andrew Jenkins	48	45	2	1	.979	3	0	0	.000	0	0
Austin Wilhite	40	18	21	1	.975	6	0	0	.000	0	0
Tres Gonzalez	29	27	1	1	.966	0	0	0	.000	0	0
Luke Waddell	44	16	26	2	.955	8	0	0	.000	0	0
Drew Compton	49	41	5	3	.939	7	0	0	.000	0	0
Colin Hall	30	27	1	2	.933	0	0	0	.000	0	0
Jake DeLeo	28	26	0	2	.929	0	0	0	.000	0	0
Justyn-HenryMalloy	28	7	19	2	.929	0	0	0	.000	0	0
Jake Holland	4	3	0	1	.750	0	0	0	.000	2	0
Sam Crawford	3	0	2	1	.667	0	0	0	.000	0	0
Tervell Johnson	0	0	0	0	.000	0	0	0	.000	0	0
Luke Bartnicki	0	0	0	0	.000	0	0	0	.000	0	0
Charlie Benson	0	0	0	0	.000	0	0	0	.000	0	0
Hugh Chapman	0	0	0	0	.000	0	0	0	.000	0	0
Brody Westbrooks	0	0	0	0	.000	0	0	0	.000	0	0
Jamie Taylor	0	0	0	0	.000	0	0	0	.000	0	0
Dylan Strickland	0	0	0	0	.000	0	0	0	.000	0	0
Stephen Reid	0	0	0	0	.000	0	0	0	.000	0	0
Zach Maxwell	0	0	0	0	.000	0	0	0	.000	0	0
Chance Huff	0	0	0	0	.000	0	0	0	.000	0	0
Jackson Finley	0	0	0	0	.000	0	1	0	1.000	0	0
Joseph Mannelly	0	0	0	0	.000	0	2	0	1.000	0	0
Cort Roedig	0	0	0	0	.000	0	0	0	.000	0	0
Totals	457	345	96	16	.965	9	9	1	.900	3	0
Opponents	462	342	104	16	.965	11	8	2	.800	1	0

Hitting minimums - 1 Games 1.5 AB/Game Pitching minimums - 1 Games 0.8 IP/Game

#### 2021 Georgia Tech Baseball Overall Statistics for Georgia Tech (as of Apr 29, 2021) (April Sorted by Batting avg)

Record: 7-9 Home: 2-6 Away: 5-3 ACC: 5-7

Player	avg	gp-gs	ab	r	h	2b	3b	hr	rbi	tb	slg%	bb	hp	so	gdp	ob%	sf	sh	sb-att	ро	а	e flo	2%b
Tres Gonzalez	.322	16-16	59	8	19	3	0	0	5	22	.373	13	0	11	1	.444	0	0	0-0	35	1	0 1.	000
Andrew Jenkins	.313	11-9	32	4	10	1	0	3	9	20	.625	3	4	13	0	.425	1	0	0-1	21	1	0 1.	000
Jake DeLeo	.283	16-16	60	6	17	3	0	2	10	26	.433	3	1	12	2	.323	1	0	1-2	32	1	0 1.	000
Kevin Parada	.250	16-16	68	14	17	6	0	2	3	29	.426	5	2	11	3	.320	0	0	1-1	108	12	2 .9	984
Justyn-HenryMalloy	.241	16-16	54	16	13	4	0	3	11	26	.481	17	1	11	2	.431	0	0	0-1	10	24	11 .7	756
Stephen Reid	.235	14-13	51	7	12	2	0	1	11	17	.333	6	0	19	0	.310	1	0	0-0	19	0	0 1.	000
Austin Wilhite	.229	15-15	48	6	11	7	0	0	5	18	.375	9	0	17	0	.351	0	0	3-4	32	39	1 .9	986
Luke Waddell	.220	16-16	59	8	13	2	0	1	5	18	.305	11	3	4	1	.360	2	1	0-1	24	43	1 .9	985
Drew Compton	.211	16-15	57	10	12	2	1	1	6	19	.333	9	2	21	1	.338	0	0	0-0	102	6	0 1.	000
Cameron Turley	1.000	3-0	2	1	2	0	0	0	1	2	1.000	0	0	0	0	1.000	0	0	0-0	6	0	0 1.	000
Tervell Johnson	1.000	1-0	1	0	1	0	0	0	0	1	1.000	0	0	0	0	1.000	0	0	0-0	0	0	0 .0	000
Charlie Benson	.500	2-0	2	1	1	1	0	0	2	2	1.000	0	0	0	0	.500	0	0	0-0	0	0	0 .0	000
Brad Grenkoski	.316	8-6	19	3	6	0	0	1	4	9	.474	3	1	5	0	.435	0	0	1-1	9	0	1 .9	900
John Anderson	.286	5-3	14	4	4	0	0	2	3	10	.714	2	0	3	0	.375	0	0	0-0	0	1	1 .5	500
Jadyn Jackson	.250	4-0	4	0	1	0	0	0	1	1	.250	0	0	1	0	.250	0	0	0-0	2	2	0 1.	000
Thomas, H	.167	5-0	6	1	1	0	0	0	0	1	.167	0	0	2	0	.167	0	0	0-0	1	0	0 1.	000
Jake Holland	.154	5-3	13	1	2	0	1	0	1	4	.308	0	0	8	0	.154	0	0	0-0	19	3	0 1.	000
Totals	.259	16	549	90	142	31	2	16	77	225	.410	81	14	138	10	.365	5	1	6-11	423	151	23 .9	961
Opponents	.287	16	554	118	159	33	4	21	106	263	.475	90	22	134	9	.401	9	10	21-24	426	157	12 .9	980

LOB - Team (134), Opp (144). DPs turned - Team (12), Opp (14). IBB - Team (0), Opp (2).

#### (April Sorted by Earned run avg)

Player	era	w-I	app gs	cg	sho	sv	ip	h	r	er	bb	so	2b	3b	hr b	o/avg	wp	hp	bk s	sfa s	sha
Brant Hurter	4.34	1-1	3 3	0	0/0	0	18.2	22	11	9	2	15	3	2	4	.278	2	0	0	0	1
Dalton Smith	5.62	1-0	7 2	0	0/0	0	16.0	14	12	10	8	13	2	1	1	.237	2	3	0	1	0
Luke Bartnicki	6.57	1-0	8 0	0	0/0	4	12.1	15	10	9	5	12	2	0	1	.313	1	4	0	1	1
Sam Crawford	7.00	0-2	5 4	0	0/0	0	18.0	23	14	14	7	9	5	1	3	.319	0	1	0	1	2
Andy Archer	8.82	0-3	4 4	0	0/0	0	16.1	23	22	16	14	16	8	0	4	.307	0	1	0	0	2
	•																				
Dawson Brown	1.12	1-0	6 0	0	0/0	0	8.0	10	1	1	3	8	1	0	1	.313	3	3	0	1	0
Zach Maxwell	3.86	2-1	6 0	0	0/0	0	9.1	5	6	4	14	17	0	0	1	.161	1	1	0	0	2
Marquis Grissom, Jr.	3.86	0-1	3 1	0	0/0	1	7.0	5	3	3	5	10	1	0	1	.200	1	1	0	0	0
Josiah Siegel	6.43	1-0	5 1	0	0/0	0	7.0	10	5	5	3	7	3	0	1	.357	1	0	0	0	1
Joseph Mannelly	6.43	0-0	4 0	0	0/0	0	7.0	6	5	5	5	6	2	0	0	.250	2	2	0	1	0
Austin Wilhite	9.00	0-0	2 0	0	0/0	0	1.0	2	1	1	0	0	1	0	0	.500	0	1	0	1	0
Chance Huff	10.00	0-0	5 C	0	0/0	1	9.0	10	10	10	8	9	1	0	1	.286	5	0	0	1	0
Hugh Chapman	10.12	0-0	5 C	0	0/0	0	5.1	3	6	6	9	5	0	0	1	.176	1	3	0	0	0
John Medich	11.25	0-0	3 0	0	0/0	0	4.0	5	5	5	3	5	1	0	1	.333	3	2	0	1	0
Cort Roedig	13.50	0-1	2 1	0	0/0	0	2.0	4	3	3	2	2	2	0	1	.500	0	0	0	1	0
Ben King	99.00	0-0	1 0	0	0/0	0	0.0	1	2	2	1	0	1	0	0 1	1.000	0	0	0	0	1
Will Shirah	99.00	0-0	1 0	0	0/0	0	0.0	1	2	2	1	0	0	0	0 1	1.000	0	0	0	0	0
Totals	6.70	7-9	16 16	0	0/0	6	141.0	159	118	105	90	134	33	4	21	.287	22	22	0	9	10
Opponents	5.13	9-7	16 16	0	3/3	5	142.0	142	90	81	81	138	31	2	16	.259	18	14	2	5	1

PB - Team (1), Parada, K 1, Opp (6). SBA/ATT - Parada, K (16-18), Holland, J (5-6), Bartnicki, L (5-5), Chapman, H (4-5), Archer, A (4-4), Smith, Dal (2-2), Siegel, J (1-2), Crawford, S (2-2), Maxwell, Z (1-1), Huff, C (1-1), Roedig, C (0-1), Mannelly, J (1-1).

## 2021 Georgia Tech Baseball Overall Statistics for Georgia Tech (as of Apr 29, 2021) (April Sorted by Fielding pct)

Player	С	ро	а	е	fld%	dp	sba	csb	sba%	pb	ci
Drew Compton	108	102	6	0	1.000	5	0	0	.000	0	0
Tres Gonzalez	36	35	1	0	1.000	0	0	0	.000	0	0
Jake DeLeo	33	32	1	0	1.000	1	0	0	.000	0	0
Andrew Jenkins	22	21	1	0	1.000	4	0	0	.000	0	0
Jake Holland	22	19	3	0	1.000	0	5	1	.833	0	0
Stephen Reid	19	19	0	0	1.000	0	0	0	.000	0	0
Cameron Turley	6	6	0	0	1.000	0	0	0	.000	0	0
Jadyn Jackson	4	2	2	0	1.000	0	0	0	.000	0	0
Sam Crawford	4	1	3	0	1.000	0	2	0	1.000	0	0
Marquis Grissom, Jr.	3	1	2	0	1.000	0	0	0	.000	0	0
Chance Huff	1	0	1	0	1.000	0	1	0	1.000	0	0
Luke Bartnicki	1	0	1	0	1.000	0	5	0	1.000	0	0
Thomas, H	1	1	0	0	1.000	0	0	0	.000	0	0
Austin Wilhite	72	32	39	1	.986	7	0	0	.000	0	0
Luke Waddell	68	24	43	1	.985	11	0	0	.000	0	0
Kevin Parada	122	108	12	2	.984	1	16	2	.889	1	0
Brad Grenkoski	10	9	0	1	.900	0	0	0	.000	0	0
Brant Hurter	5	1	3	1	.800	0	0	0	.000	0	0
Justyn-HenryMalloy	45	10	24	11	.756	0	0	0	.000	0	0
Andy Archer	9	0	6	3	.667	0	4	0	1.000	0	0
Dawson Brown	3	0	2	1	.667	0	0	0	.000	0	0
John Anderson	2	0	1	1	.500	0	0	0	.000	0	0
Ben King	1	0	0	1	.000	0	0	0	.000	0	0
Zach Maxwell	0	0	0	0	.000	0	1	0	1.000	0	0
Charlie Benson	0	0	0	0	.000	0	0	0	.000	0	0
Hugh Chapman	0	0	0	0	.000	0	4	1	.800	0	0
Dalton Smith	0	0	0	0	.000	0	2	0	1.000	0	0
Josiah Siegel	0	0	0	0	.000	0	1	1	.500	0	0
Tervell Johnson	0	0	0	0	.000	0	0	0	.000	0	0
Cort Roedig	0	0	0	0	.000	0	0	1	.000	0	0
Joseph Mannelly	0	0	0	0	.000	0	1	0	1.000	0	0
Will Shirah	0	0	0	0	.000	0	0	0	.000	0	0
John Medich	0	0	0	0	.000	0	0	0	.000	0	0
Totals	597	423	151	23	.961	12	21	3	.875	1	0
Opponents	595	426	157	12	.980	14	6	5	.545	6	0

Hitting minimums - 1 Games 1.5 AB/Game Pitching minimums - 1 Games 0.8 IP/Game

#### 2021 Georgia Tech Baseball Overall Statistics for Georgia Tech (as of May 27, 2021) (May Sorted by Batting avg)

Record: 9-5 Home: 7-1 Away: 1-3 Neutral: 1-1 ACC: 6-3

Player	avg	gp-gs	ab	r	h	2b	3b	hr	rbi	tb	slg%	bb	hp	so g	gdp	ob%	sf	sh	sb-att	ро	а	е	fld%
Andrew Jenkins	.417	14-14	60	13	25	5	1	4	13	44	.733	1	3	11	0	.453	0	0	0-0	87	8	2	.979
Luke Waddell	.390	14-14	59	14	23	4	1	1	9	32	.542	7	4	5	1	.472	2	0	2-3	21	33	0	1.000
Drew Compton	.313	11-7	32	6	10	2	0	3	5	21	.656	5	0	11	0	.405	0	0	0-0	0	0	0	.000
Kevin Parada	.306	11-11	49	7	15	5	0	2	15	26	.531	3	2	5	0	.364	1	0	0-0	97	6	3	.972
Stephen Reid	.295	14-14	61	10	18	4	0	4	15	34	.557	2	0	15	0	.313	1	0	0-0	24	1	0	1.000
Justyn-HenryMalloy	.291	14-14	55	16	16	5	0	3	9	30	.545	12	0	14	1	.412	1	0	0-0	9	13	3	.880
John Anderson	.267	9-7	30	4	8	0	0	2	7	14	.467	1	0	12	0	.273	2	0	0-0	0	0	0	.000
Austin Wilhite	.244	14-14	45	11	11	1	0	1	6	15	.333	10	2	15	1	.404	0	0	1-2	25	35	2	.968
Tres Gonzalez	.228	14-14	57	10	13	4	0	2	11	23	.404	8	3	13	2	.353	0	3	0-1	41	2	0	1.000
Jake DeLeo	.225	13-10	40	7	9	1	1	0	3	12	.300	7	0	10	3	.340	0	0	0-0	16	3	1	.950
Jamie Taylor	.500	3-0	2	0	1	0	0	0	0	1	.500	1	0	0	1	.667	0	0	0-0	1	0	0	1.000
Brad Grenkoski	.231	10-3	13	1	3	1	0	0	1	4	.308	0	0	8	0	.214	1	0	0-0	11	1	0	1.000
Cameron Turley	.200	8-3	10	2	2	2	0	0	1	4	.400	2	1	4	0	.385	0	2	0-0	50	0	0	1.000
Thomas, H	.000	3-1	3	0	0	0	0	0	0	0	.000	0	0	3	0	.000	0	0	0-0	2	0	1	.667
Jadyn Jackson	.000	3-0	3	1	0	0	0	0	0	0	.000	1	0	2	0	.250	0	0	0-0	1	3	0	1.000
Charlie Benson	.000	3-0	1	1	0	0	0	0	0	0	.000	0	0	1	0	.000	0	0	0-0	1	0	0	1.000
Tervell Johnson	.000	1-0	0	0	0	0	0	0	0	0	.000	1	0	0	0	1.000	0	0	0-0	0	0	0	.000
Totals	.296	14	520	103	154	34	3	22	95	260	.500	61	15	129	9	.381	8	5	3-6	390	115	14	.973
Opponents	.280	14	510	90	143	26	6	18	90	235	.461	74	21	139	5	.391	4	7	15-18	384	135	17	.968

LOB - Team (122), Opp (136). DPs turned - Team (7), Opp (9). IBB - Team (1), Gonzalez, T 1, Opp (5). Picked off - Reid, S 1, Gonzalez, T 1.

#### (May Sorted by Earned run avg)

Player	era	w-I	app gs	cg	sho	sv	ip	h	r	er	bb	so	2b	3b	hr I	b/avg	wp	hp	bk s	sfa s	sha
Joseph Mannelly	3.00	1-0	6 0	0	0/0	0	12.0	8	4	4	4	13	0	0	4	.186	4	0	0	0	0
Brant Hurter	3.09	2-0	4 4	0	0/0	0	23.1	21	8	8	5	21	4	0	3	.233	3	5	0	0	1
Zach Maxwell	3.38	0-1	6 0	0	0/0	0	10.2	8	4	4	13	17	2	0	0	.229	3	1	0	2	3
Marquis Grissom, Jr.	6.89	1-0	4 4	0	0/0	0	15.2	19	12	12	8	14	3	1	2	.292	1	2	0	0	0
Andy Archer	10.20	0-1	4 3	0	0/0	0	15.0	20	17	17	9	17	5	1	2	.323	0	3	0	0	0
Sam Crawford	2.70	1-0	5 0	0	0/0	0	6.2	6	2	2	4	7	0	0	1	.231	0	0	0	0	0
Josiah Siegel	3.00	0-0	4 0	0	0/0	0	9.0	6	3	3	4	9	1	1	0	.194	1	1	0	1	0
Brody Westbrooks	7.20	0-0	4 0	0	0/0	0	5.0	9	4	4	1	6	2	2	1	.409	0	1	0	0	1
Luke Bartnicki	7.71	1-1	8 0	0	0/0	0	9.1	12	9	8	9	7	4	0	0	.343	0	0	1	0	2
Chance Huff	7.71	1-0	8 0	0	0/0	1	7.0	10	6	6	4	5	1	0	1	.345	1	1	0	0	0
Hugh Chapman	7.71	0-0	2 0	0	0/0	0	2.1	4	2	2	0	3	0	0	1	.364	0	0	0	0	0
Dawson Brown	10.80	1-0	3 0	0	0/0	0	1.2	3	2	2	1	1	0	1	0	.500	1	2	0	0	0
Dalton Smith	11.17	0-2	6 3	0	0/0	1	9.2	14	12	12	8	13	3	0	2	.318	1	3	0	1	0
John Medich	11.57	1-0	2 0	0	0/0	0	2.1	2	3	3	2	5	1	0	1	.222	0	1	0	0	0
Cort Roedig	54.00	0-0	1 0	0	0/0	0	0.1	1	2	2	2	1	0	0	0	.500	0	1	0	0	0
Totals	6.16	9-5	14 14	0	0/0	2	130.0	143	90	89	74	139	26	6	18	.280	15	21	1	4	7
Opponents	6.47	5-9	14 14	1	0/0	2	128.0	154	103	92	61	129	34	3	22	.296	12	15	1	8	5

PB - Team (1), Parada, K 1, Opp (4). Pickoffs - Team (1), Bartnicki, L 1, Opp (2). SBA/ATT - Parada, K (15-16), Bartnicki, L (5-7), Archer, A (2-3), Hurter, B (3-3), Grissom, M (1-1), Brown, D (1-1), Maxwell, Z (1-1), Huff, C (1-1), Mannelly, J (1-1).

## 2021 Georgia Tech Baseball Overall Statistics for Georgia Tech (as of May 27, 2021) (May Sorted by Fielding pct)

Player	С	ро	а	е	fld%	dp	sba	csb	sba%	pb	ci
Luke Waddell	54	21	33	0	1.000	4	0	0	.000	0	0
Cameron Turley	50	50	0	0	1.000	0	0	0	.000	0	0
Tres Gonzalez	43	41	2	0	1.000	0	0	0	.000	0	0
Stephen Reid	25	24	1	0	1.000	1	0	0	.000	0	0
Brad Grenkoski	12	11	1	Ο	1.000	0	Ο	0	.000	0	0
Luke Bartnicki	4	0	4	0	1.000	0	5	2	.714	0	0
Jadyn Jackson	4	1	3	Ο	1.000	0	0	0	.000	0	0
Marquis Grissom, Jr.	2	1	1	0	1.000	0	1	0	1.000	0	0
John Medich	1	0	1	0	1.000	0	0	0	.000	0	0
Jamie Taylor	1	1	0	0	1.000	0	0	0	.000	0	0
Brody Westbrooks	1	0	1	Ο	1.000	0	Ο	0	.000	0	0
Zach Maxwell	1	1	0	0	1.000	0	1	0	1.000	0	0
Andy Archer	1	0	1	0	1.000	0	2	1	.667	0	0
Charlie Benson	1	1	0	0	1.000	0	0	0	.000	0	0
Andrew Jenkins	97	87	8	2	.979	6	0	0	.000	0	0
Kevin Parada	106	97	6	3	.972	0	15	1	.938	1	0
Austin Wilhite	62	25	35	2	.968	5	0	0	.000	0	0
Jake DeLeo	20	16	3	1	.950	0	0	0	.000	0	0
Justyn-HenryMalloy	25	9	13	3	.880	2	0	0	.000	0	0
Brant Hurter	4	1	2	1	.750	0	3	0	1.000	0	0
Thomas, H	3	2	0	1	.667	0	0	0	.000	0	0
Joseph Mannelly	2	1	0	1	.500	0	1	0	1.000	0	0
Sam Crawford	0	0	0	0	.000	0	0	0	.000	0	0
Drew Compton	0	0	0	0	.000	0	0	0	.000	0	0
Hugh Chapman	0	0	0	0	.000	0	0	0	.000	0	0
Dalton Smith	0	0	0	0	.000	0	0	0	.000	0	0
Dawson Brown	0	0	0	0	.000	0	1	0	1.000	0	0
John Anderson	0	0	0	0	.000	0	0	0	.000	0	0
Chance Huff	0	0	0	0	.000	0	1	0	1.000	0	0
Tervell Johnson	0	0	0	0	.000	0	0	0	.000	0	0
Cort Roedig	0	0	0	0	.000	0	0	0	.000	0	0
Josiah Siegel	0	0	0	0	.000	0	0	0	.000	0	0
Totals	519	390	115	14	.973	7	15	3	.833	1	0
Opponents	536	384	135	17	.968	9	3	3	.500	4	0

Hitting minimums - 1 Games 1.5 AB/Game Pitching minimums - 1 Games 0.8 IP/Game