

2019-20 GEORGIA TECH WOMEN'S BASKETBALL

Georgia Tech Athletic Association Communications & Public Relations • WBB Contact: Liz Ryan Office: 404-894-5445 • Cell: 404-431-9619 • Email: Iryan@athletics.gatech.edu • @GTWBB

2019-20 SCHEDULE

Overall: 19-10**ACC:** 10-8 Streak: W2 **Home:** 9-4 **Away:** 7-4 **Neutral:** 2-2 CLAYTON STATE (Exh.) Oct. 30 W. 73-35 Nov. 5 HOUSTON W. 69-38 Nov. 10 **GRAMBLING STATE** W, 89-42 Nov. 17 at Georgia W. 73-40 Nov. 20 **GEORGIA STATE** W, 69-28 Nov. 28 vs. Seton Hall^ W, 79-54 Nov 30 vs. Rutgers^ L. 46-43 WISCONSIN# W, 60-41 Dec. 5 Dec. 8 at Kennesaw State W, 63-47 **ETSU** W. 87-48 Dec. 15 vs. No. 11/12 Texas A&M& L, 60-48 Dec. 20 vs. Rice& W. 54-52 Dec. 21 Dec. 29 VIRGINIA' W, 61-51 Jan. 2 No. 23/RV MIAMI* W, 61-54 Jan 5 at Wake Forest* L. 65-60 Jan. 9 at No. 11/11 Florida State* W. 67-52 Jan. 12 **CLEMSON*** W, 49-47 W, 82-64 Jan 16 at Syracuse* Jan. 19 **BOSTON COLLEGE*** L, 55-48 **NORTH CAROLINA*** L, 67-60 (OT) Jan. 23 Jan. 26 at Duke* L, 58-46 L, 54-49 (OT) Jan. 30 at Miami* **NOTRE DAME*** L, 59-51 Feb. 2 Feb. 6 at Pittsburgh* W. 77-48 **WAKE FOREST*** Feb. 9 W ,62-52 Feb. 13 at Virginia Tech* L, 64-61 (OT) W. 65-61 Feb. 16 at No. 4 NC State* Feb. 20 No. 5/6 LOUISVILLE* L, 58-47 No. 17/18 FLORIDA STATE* W, 65-62 Feb. 23 March 1 at Clemson* W, 56-44 March 5 vs. Notre Dame or Pitt! 6 p.m. vs. No. 10 NC State! March 6 6 p.m. vs. TBA! 2:30 p.m. March 7 vs. TBA! March 8 Noon

Home games in BOLD

- ^ Junkanoo Jam (Bimini, Bahamas)
- # Big Ten/ACC Challenge
- & Coqui Classic (San Juan, Puerto Rico)
- * ACC Conference Game
- ! ACC Tournament (Greensboro, N.C.)



Head Coach: Nell Fortner Record at GT: 19-10 (1st season) Career Record: 181-127 (10th)

Notre Dame

(13-17, 8-10 ACC) or

Head Coach: Muffet McGraw **Record at ND:** 848-251 (33rd season) Career Record: 936-292 (38th season)

Pittsburgh (4-25, 1-17 ACC)

Head Coach: Lance White Record at Pitt: 15-45 (2nd season) Career Record: 15-45 (2nd season)

STARTING FIVE

- 1. Georgia Tech, the No. 7 seed, opens the 43rd annual ACC Tournament on Thursday at 6 p.m. in the second round, facing either 10th-seeded Notre Dame or 15th-seeded Pittsburgh at the Greensboro Coliseum. Tip is slated for 6 p.m. on RSN.
- 2. Georgia Tech was picked to finish 11th by the leagues head coaches and 12th by the Blue Ribbon Panel in the 2019-20 preseason predicted order of finish. The Jackets finished in sole possession of seventh-place after capping the regular season with a two-game win streak over No. 17/18 Florida State and Clemson.
- 3. Georgia Tech has played in the second round of the ACC Tournament the past six seasons consecutively. The Yellow Jackets have never faced Notre Dame or Pitt in the ACC Tournament. The winner of Thursday's matchup will advance to the quarterfinals on Friday to face second-seeded NC State at 6 p.m.
- 4. Georgia Tech closed the regular season winning three of its last four games and topped two top-25 opponents in NC State and Florida State. The Yellow Jackets played their final regular season game at Clemson, completing the sweep of the Tigers with a 56-44 win after On Senior Day, Francesca Pan closing the game with a 13-0 run.



dropped 23 points in Tech's win over Florida State.

5. Four Yellow Jackets are averaging double-figure scoring numbers on the season, led by Francesca Pan with a 12.9 points per game average. Jasmine Carson and Kierra Fletcher follow with 10.2 ppg, while Lorela Cubaj adds 10.0 ppg.

TECH IN THE ACC TOURNAMENT

Georgia Tech makes its 41st appearance in the ACC Tournament in 2020, having first competed in the championship in 1980. The Yellow Jackets have played in the second round six times, going 2-4 in the round with wins over Virginia (2014) and Wake Forest (2016), Overall, Tech is 18-40 in the ACC Tournament, has competed in the guarterfinals 30 times and advanced to the championship game twice. Last season, the Jackets earned a first-round bye and opened the touranment, falling by seven to North Carolina in the second round.

LAST TIME OUT

The Yellow Jackets wrapped up the regular season last Sunday, completing the sweep of Clemson with a 56-44 victory in Littlejohn Coliseum. Clemson took its first and only lead of the game in the fourth quarter, but the Jackets closed the game with a 13-0 run to seal the victory. Lotta-Maj Lahtinen finished with a career-night, recording her first-ever double-double behind 18 points and 12 rebounds. The sophomore matched her career-high in scoring, while setting a new personal best on the glass with a team-high 12 rebounds. Lahtinen was one of three Jackets to finish in double-figures, as Kierra Fletcher added 11 points and Francesca Pan contributed 10. Tech shot 42.4 percent from the field and won the rebounding battle, 34-28. Clemson was held to a 39.6 percent shooting efficiency and had only one Tiger in double-figures - Kobi Thornton with 11 points.

PAN COLLECTS ALL-ACC ACCOLADES

Georgia Tech's Ione senior on the court, Francesca Pan collected a pair of All-ACC accolades to cap her collegiate career being named All-ACC second team by the leagues head coaches and All-ACC honorable mention by the Blue Ribbon Panel. Pan leads the Jackets in scoring, averaging 12.9 points per game, has posted 18 games scoring in double figures and ranks in the top 20 in the league in scoring. She has recorded seven games scoring 20-plus points, including a career-high 30 points in Tech's win at No. 4 NC State. In her collegiate career, Pan has played in 126 games and started 122.

PR	OBA	ABLY STARTERS (BASED ON LAST GAME)	GP-GS	PPG	RPG	MPG	NOTES
4	F	Anne Diouf (r-Jr., 6-4, Dakar, Senegal)	27-10	1.4	3.2	12.5	Pulled down 87 rebounds combined in Tech's games
13	F	Lorela Cubaj (Jr., 6-4, Terni, Italy)	29-28	10.0	7.8	34.2	Leads Tech on the glass with an 7.8 rpg average
31	G	Lotta-Maj Lahtinen (So., 5-9, Helsinki, Finland)	29-28	9.3	4.2	32.4	Posted double-double in Tech's win at Clemson
33	G	Francesca Pan (Sr., 6-1, Bassano del Grappa, Italy)	29-29	12.9	3.9	35.3	Dropped career-high 30 points at NC State
41	G	Kierra Fletcher (Jr., 5-9, Warren, Mich.)	29-29	10.2	6.2	34.9	Recorded double-double in win at Virginia Tech
0F	F TH	IE BENCH					
00	F	Daijah Jefferson (r-So., 6-2, Hopewell, Va.)	22-0	1.2	1.0	6.5	Added six points and three rebounds against Grambling State
2	G	Jasmine Carson (So., 5-10, Memphis, Tenn.)	29-6	10.2	3.3	22.8	Scored career-high 26 points against ETSU
3	G	Sarah Bates (r-So., 5-9, Fresno, Calif.)	17-0	1.1	0.4	4.8	Made debut as a Yellow Jacket against Houston
12	G	Kondalia Montgomery (So., 5-7, Tacoma, Wash.)	17-0	0.6	0.7	5.3	Played in 17 games this season
20	С	Nerea Hermosa (Fr., 6-5, Vitoria, Spain)	29-15	6.3	3.9	20.8	Scored 16 points at Pittsburgh
21	F/0	C Ronni Nwora (Fr., 6-2, Buffalo, N.Y.)					
24	G	Chanin Scott (Sr., 6-0, Charlotte, N.C.)					



QUICK FACTS

GENERAL	
Full Name:	Georgia Institute of Technology
Location:	Atlanta, Ga.
Founded:	
Enrollment:	32,700
Nicknames:	Ramblin' Wreck, Yellow Jackets
Colors:	Old Gold and White
Arena (Cap.):	McCamish Pavilion (8,600)
President:	Dr. Ángel Cabrera
Athletics Director:	Todd Stansbury
Faculty Ath. Representative:	Dr. Charles L. Isbell, Jr.
Sport Administrator:	Joeleen Akin

COACHING STAFF

Head Coach:	Nell Fortner
Years at Tech:	1st
Twitter:	@NellOnWheels
Career Record:	181-127 (.581)
Record at Tech:	19-10 (1st)
Alma Mater:	Texas, 1982
Assistant Coaches:	Tasha Butts, Blanche Alverson,
	Brandy Manning
	Ashlee Villarreal

TEAM INFORMATION

2018-19 Overall Record:
2018-19 ACC Record:
2018-19 Home Record:
2018-19 Road Record:
2018-19 Neutral Record
Letterwinners R/L: 9/4
Starters R/L:
Newcomers

HISTORY

1974-75 (46th season)
18-40
. 21-24 (NCAA, WNIT & AIAW)
9, 2014
5-9
14-7
379-216
175-286
81-81

ATHLETIC COMMUNICATIONS & PUBLIC RELATIONS

Liz Ryan
Iryan@athletics.gatech.edu
404-894-5445
404-431-9619
404-894-5458
www.ramblinwreck.com

It is incorrect to call it "Georgia Tech University."

Officially, it's The Georgia Institute of Technology.

But just call us "Georgia Tech."

2019-20 GEORGIA TECH WOMEN'S BASKETBALL ROSTER

Numerical

No.	Name	YR	HT	POS	Hometown	High School/Previous School
00	Daijah Jefferson	r-So.	6-2	F	Hopewell, Va.	Hopewell
2	Jasmine Carson	So.	5-10	G	Memphis, Tenn.	McEachern Powder Springs
3	Sarah Bates	r-So.	5-9	G	Fresno, Calif.	Clovis West/Kansas State
4	Anne Diouf	r-Jr.	6-4	F	Dakar, Senegal	IMG Academy
12	Kondalia Montgomery	So.	5-7	G	Tacoma, Wash.	Lincoln
13	Lorela Cubaj	Jr.	6-4	F	Terni, Italy	Istituto Paritario G. Parini
20	Nerea Hermosa	Fr.	6-5	С	Vitoria, Spain	IES Joaquim Blume
21	Ronni Nwora	Fr.	6-2	F/C	Buffalo, N.Y.	The Park School of Buffalo
24	Chanin Scott	Sr.	6-0	G	Charlotte, N.C.	Myers Park
31	Lotta-Maj Lahtinen	So.	5-9	G	Helsinki, Finland	Makelanrinne Sports
33	Francesca Pan	Sr.	6-1	G	Bassano del Grappa, Italy	Istituto G. Parini Mestre
41	Kierra Fletcher	Jr.	5-9	G	Warren, Mich.	Warren Cousino

Alphabetical

No.	Name	YR	HT	POS	Hometown	High School/Previous School
3	Sarah Bates	r-So.	5-9	G	Fresno, Calif.	Clovis West/Kansas State
2	Jasmine Carson	So	5-10	G	Memphis, Tenn.	McEachern Powder Springs
13	Lorela Cubaj	Jr.	6-4	F	Terni, Italy	Istituto Paritario G. Parini
4	Anne Diouf	r-Jr.	6-4	F	Dakar, Senegal	IMG Academy
41	Kierra Fletcher	Jr.	5-9	G	Warren, Mich.	Warren Cousino
20	Nerea Hermosa	Fr.	6-5	С	Vitoria, Spain	IES Joaquim Blume
5	Daijah Jefferson	r-So.	6-2	F	Hopewell, Va.	Hopewell
31	Lotta-Maj Lahtinen	So.	5-9	G	Helsinki, Finland	Makelanrinne Sports
12	Kondalia Montgomery	So.	5-7	G	Tacoma, Wash.	Lincoln
22	Ronni Nwora	Fr.	6-2	F/C	Buffalo, N.Y.	The Park School of Buffalo
33	Francesca Pan	Sr.	6-1	G	Bassano del Grappa, Italy	Istituto G. Parini Mestre
24	Chanin Scott	Sr.	6-0	G	Charlotte, N.C.	Myers Park

Head Coach: Nell Fortner (Texas, 1982), 1st season **Assistant Coach:** Tasha Butts (Tennessee, 2004), 1st season **Assistant Coach:** Blanche Alverson (Auburn, 2013), 1st season **Assistant Coach:** Brandy Manning (Clark Atlanta, 2002), 1st season

Chief of Staff: Mickie DeMoss (Louisiana Tech, 1977)

Director of Operations: Ashlee Villarreal (Texas Tech, 2017)

Assistant Director of Operations: Brittni Oliver (Tusculum College, 2011)

Director of Video: Sydney Durrah (Maryland, 2015) **Recruiting Operations:** Cortnee Walton (Louisville, 2015)

Athletic Trainer: Rachel Matthews

Player Development Coach: Yolanda Berryhill

	HOW TO SAY IT	Ronni Nwora	WOR-uh ('N' is silent)
Lorela Cubaj	low-rell-UH coo-BYE	Francesca Pan	Pawn
Anne Diouf	ON Dioof		
Nerea Hermosa	nu-RAY-uh her-MOS-a		
Daijah Jefferson	day-JUH		
Lotta-Maj Lahtinen	LOW-tah MY LAW-tin-in		

BY CLASS:

Nwora

Seniors (2): Francesca Pan, Chanin Scott Juniors (3): Lorela Cubaj, Anne Diouf, Kierra Fletcher Sophomores (5): Sarah Bates, Jasmine Carson, Daijah Jefferson, Lotta-Maj Lahtinen, Kondalia Montgomery Freshman (2): Nerea Hermosa, Ronni

BY STATE/COUNTRY:

California: Sarah Bates
Finland: Lotta-Maj Lahtinen
Italy: Francesca Pan, Lorela Cubaj
Michigan: Kierra Fletcher
New York: Ronni Nwora
North Carolina: Chanin Scott
Senegal: Anne Diouf
Spain: Nerea Hermosa
Tennessee: Jasmine Carson
Virginia: Daijah Jefferson
Washington: Kondalia Montgomery

BY POSITION:

Guards: Sarah Bates, Jasmine Carson, Kierra Fletcher, Lotta-Maj Lahtinen, Kondalia Montgomery, Francesca Pan, Chanin Scott

Forwards: Lorela Cubaj, Anne Diouf, Daijah Jefferson, Ronni Nwora Center: Nerea Hermosa



SERIES HISTORY

Overall: Notre Dame leads 13-0 Current Streak: L13 Home Games: Notre Dame leads 7-0 Last: 2/2/20- ND 59, GT 51 Away Games: Notre Dame leads 6-0

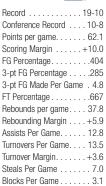
Last: 2/3/19 - ND 90, GT 50 **Neutral Sites:** N/A

LAST FIVE MEETINGS VS. NOTRE DAME

Feb. 2, 2020	h	L	59-51
Feb. 3, 2019	а	L	90-50
Jan. 6, 2019	h	L	76-55
Jan. 11, 2018	а	L	85-69
Jan. 7, 2018	h	L	77-54

TEAM COMPARISON







SERIES HISTORY

Overall: Tech leads 5-3 Current Streak: W2 Home Games: Series tied 2-2

Last: 2/7/19 - Georgia Tech 67, Pittsburgh 55 Away Games: Georgia Tech leads 3-1 Last: 2/6/20 - Georgia Tech 77, Pitt 48

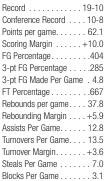
Neutral Sites: N/A

LAST FIVE MEETINGS VS. PITTSBURGH

Feb. 6, 2020	а	W	77-48
Feb. 7, 2019	h	W	67-55
Jan. 14, 2018	а	L	62-68
Feb. 19, 2017	h	W	71-51
Feb. 25, 2016	а	W	66-60

TEAM COMPARISON







Record 4-25
Conference Record1-17
Points per game 57.1
Scoring Margin13.6
FG Percentage348
3-pt FG Percentage 284
3-pt FG Made Per Game . 5.1
FT Percentage
Rebounds per game 40.0
Rebounding Margin1.5
Assists Per Game 10.1
Turnovers Per Game 17.9
Turnover Margin4.7
Steals Per Game 6.3
Blocks Per Game 3.8

TECH AS THE NO. 7 SEED

In the ACC Tournament, Georgia Tech has earned the No. 7 seed 11 times dating back to 1981. As the No. 7 seed, the Yellow Jackets have gone 2-0 in the second round and played in the quarterfinals 10 times, going 1-9. Tech's lone victory in the quarterfinal round was in 1992 when the Jackets became the lowest seeded team in ACC Tournament history to qualify for the championship game. Tech fell in the championship to top-seeded Virginia, 70-69.

Tech has appeared in the championship game twice in program history - 1992 and 2012. The Jackets were last seeded seventh in the tournament in 2016, defeating Wake Forest in the second round before falling to Louisville in the quarters.

SWEEPING THE SEMINOLES

Tech's win over Florida State on Feb. 23 completed the regular season sweep over the Seminoles. It marked the first time since the 2011 season the Jackets swept a nationally ranked opponent in a season. In 2011, Tech topped a No. 8/8 North Carolina team on Jan. 6 and then again in the second meeting on Feb. 24 (No. 13/16 UNC). While not a home-and-home partner since 2005, it was the first time since 2004 the Jackets had swept the Seminoles in the regular season.

FINAL REGULAR SEASON STRETCH

In its final regular season stretch, Georgia Tech faced a challenging schedule. The Yellow Jackets, who played three of the final five games on the road, also faced three-straight nationally ranked opponents. Additionally, four of the final five opponents sat in the top-35 RPI.

This season, Tech has collected seven wins over opponents ranked in the top 75 of RPI (as of March 2) - Florida State twice, NC State, Virginia, Georgia, Rice and Seton Hall.

DROPPING A CAREER-NIGHT

As Georgia Tech senior Francesca Pan winds down her collegiate career on The Flats, the Italian native recorded one of her best collegiate games at No. 4 NC State on Feb. 16. Pan exploded for a career-high 30 points on 11-of-24 from the field, including a 4-for-9 effort from three-point range, and 4-of-5 at the free throw line. She pulled down seven rebounds and finished with four assists.

The 30 points marked Pan's first-ever 30-point performance in her career. Her 11 made field goals also marked a personal-best, as did the 24 attempts. Pan led the Jackets with eight points at halftime in Raleigh and ignited for 22 second-half points, leading Tech to its highest upset on the road in program history.

On Senior Day on Feb. 23, Pan scored a team-high 23 points, hitting six three-pointers to match her career-high. She also swiped six steals to match her personal-best.

In the last seven games (dating back to Pittsburgh on Feb. 6), Pan has scored in double-figures six times to average a teambest 17.1 points per game. She has shot 36.3 percent from the field and recorded 20 rebounds, 18 assists and 10 steals.

MAKING PROGRAM HISTORY

On Feb. 16, Georgia Tech recorded its highest-ever ranked win on the road, defeating No. 4/4 NC State, 65-61. It marked the first top-10 victory for the Jackets since a 71-70 decision over No. 8/8 North Carolina on Jan. 6, 2011. It also marked the first-ever top-10 victory on the road in program history for Georgia Tech.

This season, Tech is 4-2 when facing ranked opponents, having already topped: No. 23/RV Miami (Jan. 2) and No. 11/11 Florida State (Jan. 9) on the road, before defeating the Wolfpack on their home court. In non-conference action, Tech dropped a decision to No. 11/12 Texas A&M in the Coqui

ACC POSTSEASON AWARDS

BLUE RIBBON PANEL

ACC Player of the Year: Dana Evans, Jr., G, Louisville ACC Freshman of the Year: Elizabeth Kitley, C, Virginia Tech ACC Coach of the Year: Joanna Bernabei-McNamee, BC

2019-20 All-ACC Team First Team

Haley Gorecki, Gr., G, Duke Kiah Gillespie, Sr., F, Florida State Nicki Ekhomu, Sr., G, Florida State Dana Evans, Jr., G, Louisville Jazmine Jones, Sr., G, Louisville Kylee Shook, Sr., F, Louisville Elissa Cunane, So., C, NC State Janelle Bailey, Jr., C, North Carolina Kiara Lewis, Jr., G, Syracuse Jocelyn Willoughby, Sr., G, Virginia

Second Team

Emma Guy, Sr., F, Boston College Taylor Soule, So., F, Boston College Leaonna Odom, Sr., F, Duke Aisha Sheppard, Sr., G, Virginia Tech Ivana Raca, Sr., F, Wake Forest

Honorable Mention Francesca Pan, Sr., G, Georgia Tech

Aislinn Konig, Sr., G, NC State
Taylor Koenen, Sr., G, North Carolina
Destinee Walker, Gr., G, Notre Dame
Taja Cole, Gr., G, Virginia Tech

All-ACC Freshman Team

Amari Robinson, G, Clemson Jakia Brown-Turner, G, NC State Malu Tshitenge, F, North Carolina Sam Brunelle, F, Notre Dame Katlyn Gilbert, G, Notre Dame Anaya Peoples, G, Notre Dame Dayshanette Harris, G, Pitt Elizabeth Kitley, C, Virginia Tech

HEAD COACHES

ACC Defensive Player of the Year: Kylee Shook, Sr., F, Louisville ACC Sixth Player of the Year: Trinity Baptiste, Jr., F, Virginia Tech ACC Most Improved Player: Taylor Soule, So., F, Boston College

2019-20 All-ACC Team

Emma Guy, Sr., F, Boston College Haley Gorecki, Gr., G, Duke Kiah Gillespie, Sr., F, Florida State Nicki Ekhomu, Sr., G, Florida State Dana Evans, Jr., G, Louisville Jazmine Jones, Sr., G, Louisville Elissa Cunane, So., C, NC State Kiara Lewis, Jr., G, Syracuse Jocelyn Willoughby, Sr., G, Virginia Aisha Sheppard, Sr., G, Virginia Tech

Second Team

Leaonna Odom, Sr., F, Duke **Francesca Pan, Sr., G, Georgia Tech** Kylee Shook, Sr., F, Louisville Aislinn Konig, Sr., G, NC State Ivana Raca, Sr., F, Wake Forest

Honorable Mention

Taylor Soule, So., F, Boston College Janelle Bailey, Jr., C, North Carolina Taylor Koenen, Sr., G, North Carolina

All-ACC Freshman Team

Amari Robinson, G, Clemson Jada Boyd, F, NC State Jakia Brown-Turner, G, NC State Malu Tshitenge, F, North Carolina Sam Brunelle, F, Notre Dame Katlyn Gilbert, G, Notre Dame Dayshanette Harris, G, Pitt Elizabeth Kitley, C, Virginia Tech

All-ACC Defensive Team

Haley Gorecki, Gr., G, Duke Jazmine Jones, Sr., G, Louisville Kylee Shook, Sr., F, Louisville Mykea Gray, Jr., G, Miami Taja Cole, Gr., G, Virginia Tech



TOP 25 POLLS

AS	SOCIATED PRESS	US	A TODAY COACHES
1	South Carolina	1	South Carolina
2	Balyor	2	Baylor
3	Oregon	3	Oregon
4	Louisville	4	UConn
5	UConn	5	Louisville
6	Maryland	6	Stanford
7	Stanford	7	Maryland
8	UCLA	8	UCLA
9	Mississippi State	9	Mississippi State
10	NC State		Gonzaga
11	Northwestern		NC State
12	Gonzgaga	12	South Dakota
13	Arizona	13	Arizona
14	Oregon State	14	Texas A&M
15	Texas A&M	15	DePaul
16	Kentucky		Kentucky
17	South Dakota	17	Missouri State
18	DePaul	18	Oregon State
19	lowa	19	Northwestern
20	Indiana	20	lowa
21	Princeton	21	Princeton
22	Florida State	22	Florida State
23	Missouri State	23	FGCU
24	Arizona State	24	Indiana
25	Arkansas	25	TCU

Bold = 2019-20 Opponent // Rankings as of 3/2/20

WINS AGAINST RANKED FOES

WINS AG	AINST RANKE	D FO	ES
Jan. 6, 1987	#13 Maryland	Н	81-80 (OT)
Jan. 21, 1989	#13 Virginia	Н	105-80
Jan. 2, 1990	#6 NC State	Н	79-78
Jan. 18, 1990	#15 Maryland	Н	70-68
Jan. 17, 1992	#16 NC State	Н	83-72
Feb. 4, 1992	at #18 Clemson	Α	59-57
March 7, 1992	vs. #4 Maryland	Ν	68-67
March 8, 1992	vs. #18 Clemson	Ν	74-73
Jan. 15, 1993	#15 North Carolina	Н	73-63
Jan. 25, 1996	#18 Clemson	Н	55-38
Feb. 25, 1996	at #17 Clemson	Α	72-62
Jan. 5, 1997	#7 NC State	Н	73-72
Feb. 13, 1997	#9 Virginia	Н	72-60
Dec. 6, 1997	#9 Virginia	Н	84-65
Dec. 5, 1998	at #17/14 NC State	Α	74-73
Jan. 24, 1999	#7/6 North Carolina	Н	91-84
Jan. 13, 2000	#15/12 North Carolina	Н	55-44
Feb. 24, 2000	at #14/t11 NC State	Α	69-52
March 4, 2000	vs. #15/14 NC State	N	71-62
Jan. 7, 2001	#25 Virginia	Н	70-65
Feb. 8, 2001	at #24 Virginia	Α	87-70
Jan. 17, 2002	at #17/15 North Carolina	Α	81-62
Dec. 27, 2002	vs. #24/22 Georgia	N	55-49
Dec. 3, 2004	#6/6 Georgia	Н	55-49
Feb. 1, 2007	#4/4 Maryland	Н	77-72
Dec. 3, 2008	#21/24 Michigan St.	Н	70-57
Jan. 22, 2009	#2/3 North Carolina	Н	66-62
March 1, 2009	#22/19 Virginia	Н	74-66
Dec. 5, 2010	#21/22 Georgia	Н	69-53
Jan. 6, 2011	#8/8 North Carolina	Н	71-70
Feb. 24, 2011	at #13/16 North Carolina	A N	64-57
March 4, 2011	vs. #13/15 Maryland		70-64
Feb. 12, 2012	at #23/RV North Carolina	A N	56-64
March 20, 2012 Feb. 6, 2014	vs. #17/16 Georgetown #13/11 North Carolina	H	76-64
Feb. 26, 2015	#16/17 Duke	Н	94-91 71-62
Jan. 15, 2017	#24 Syracuse	Н	71-62 75-66
Nov. 18, 2018	#14 Georgia	Н	63-53
Jan. 20, 2019	#12/12 Syracuse	Н	65-55
Jan. 2, 2020	#23/RV Miami	Н	61-54
Jan. 9, 2020	#11/11 Florida State	A	67-52
Feb. 16, 2020	#4/4 NC State	A	65-61
Feb. 23, 2020	#17/18 Florida State	Ĥ	65-62
			00 02

LAST WIN VS. RANKED OPPONENT

Tech picked up its fourth win over a ranked opponent in the 2019-20 season, sweeping No. 17/18 Florida State on Feb. 23, 2020. Francesca Pan dropped 23 points in her final regular season home game on The Flats.

Classic in Puerto Rico. Tech picked up its fourth win over a ranked opponent on Feb. 23, defeating No. 17/18 Florida State.

The last time Georgia Tech defeated four or more nationally ranked opponents in a season dates back to the 2010-11 campaign when it defeated: No. 21/22 Georgia (Dec. 5), No. 8/8 UNC (Jan. 6), No. 13/16 UNC (Feb. 24) and No. 13/15 Maryland (March 4). It total, the Jackets faced 14 ranked foes during that season and finished with an overall record of 24-11 and reached the second round of the NCAA Tournament.

LENDING A HELPING HAND

Georgia Tech ranks 11th in the ACC in assists, having compiled 371 on the season for a 12.8 average per game. Louisville leads the league, averaging 16.1 apg. The Jackets have dished out 15-plus assists in eight contests and have gone 8-0 in those contests. Kierra Fletcher leads the Jackets in assists with 87 on the season, averaging 3.0 per game.

In ACC play, Francesca Pan leads the Jackets with 49 assists for a 2.7 assists per game average. The senior has recorded five assists in four ACC games and five games overall this season. She has nine ACC games of three or more assists -- 14 games overall this season.

OVERTIME

Georgia Tech has played three overtime games this season, going 0-3 in the extra period. The Jackets have played overtime against North Carolina, at Miami and at Virginia Tech.

The last time Tech won an overtime game dates back to Jan. 31, 2013, edging Wake Forest at home by seven, 89-82.

CUBAJ POSTS CAREER-HIGH

Junior Lorela Cubaj came out of the Wake Forest win with a career-high in scoring, dropping 21 points, going 8-for-16 from the field and 5-for-8 from the free throw line. Cubaj nearly missed a double-double with a team-high eight rebounds. Inside the paint against the Deacs, Cubaj was 8-for-11 for 16 points.

In ACC play, Cubaj is third on the team in scoring, averaging 9.9 points, and is first with 7.3 rebounds per game.

HERMOSA DROPS SEASON-BEST

In Tech's game at Pittsburgh, freshman Nerea Hermosa dropped a season-best performance with 16 points to go along with seven rebounds. She finished 8-of-10 from the field with two blocks and two steals.

Additionally, Jasmine Carson nearly missed her first double-double at Pitt, posting 17 points and nine rebounds. Carson hit 50.0 percent from three-point range, going 5-for-10 and recorded two assists and a steal. Carson led the Jackets in both scoring and rebounds against the Panthers.

FLETCHER IN THE CLUTCH

Junior Kierra Fletcher has hit two prominent buckets in the clutch this season. Her first moment occurred in the Coqui Classic in Puerto Rico during Tech's second game against Rice. Tied at 52-52 with nine seconds left to play, Fletcher hit a jumper just outside the paint with 1.9 ticks left on the clock, handing Tech the game-winning shot for a 54-52 victory.

Fletcher proved to be clutch once again in Tech's game against North Carolina. With the Jackets trailing by three, 54-51, Lotta-Maj Lahtinen found an open Fletcher in the far corner across from Tech's bench as the junior drained her second career three-pointer to tie the game at 54-54 with 11.2 seconds left in regulation. Tech would fall to UNC in overtime.

BREAKING IN TO THE TOP 10

As senior Francesca Pan continues to climb the all-time three-point career leaderboard, she also broke into the top-10 all-time in career scoring with her 17 point performance against Clemson on Jan. 12. Now with 1,597 career points, Pan is the sixth leading scorer in Georgia Tech women's basketball's program history. She broke into the top 10, surpassing Janie Mitchell and Kate Brandt who were tied for 10th with 1,422 career points. She needs 74 points to tie Carla Munnion for fifth place with 1,671 points.

FALLING LIKE SNOW

Tech's win at Syracuse on Jan. 16 marked the first-ever win for the Yellow Jackets at Syracuse. All five Tech starters finished in double-figure scoring numbers led by Jasmine Carson with 18 points. It marked the first time since Nov. 11, 2018 at Houston (double-overtime) all five Tech starters scored in double-figures. The last time Tech had all five starters in double-figures in a regulation game dates back to a 77-73 win over Miami on Feb. 21, 2010.

Tech has had five players score in double-figures two times this season: Grambling State and at Syracuse.

CAREER DOUBLE-DOUBLES

LORELA CUBAJ - 8

13 pts, 11 rebs vs. Duke - 1/10/18

17 pts, 13 rebs vs. Bethune-Cookman - 3/15/18

13 pts, 12 rebs vs. Wofford - 12/30/18

17 pts, 12 rebs at UNC - 1/31/19

12 pts, 12 rebs vs. Georgia State - 11/20/19

16 pts, 12 rebs vs. Seton Hall - 11/28/19

20 pts, 11 rebs vs. ETSU - 12/15/19

10 pts, 10 rebs. vs. Miami - 1/2/20

13 pts, 11 rebs. vs. Florida State - 2/23/20

CHANIN SCOTT - 3

13 pts, 11 rebs. vs. Georgia State - 12/3/16 16 pts, 13 rebs. at Princeton - 11/19/17

11 pts, 10 rebs. vs. North Carolina - 3/7/19

KIERRA FLETCHER - 4

11 pts, 14 rebs. vs. Seton Hall - 12/20/18

13 pts, 11 rebs vs. Clemson - 2/21/19 15 pts, 13 rebs vs. Rice - 12/21/19

17 pts, 13 rebs at Virginia Tech - 2/13/20

FRANCESCA PAN - 1

11 pts, 10 rebs vs. Syracuse - 1/20/19

LOTTA-MAJ LAHTINEN - 1

18 pts, 12 rebs at Clemson - 3/1/20

LARGEST HOME CROWDS

1.	11/21/10	#1/1 UConn	L, 71-51	7,325
2.	2/8/95	#11/11 UNC	L, 84-62	6,621
3.	12/5/08	Georgia	W, 57-42	6,212
4.	2/7/99	#9/11 Duke	L, 74-73	6,058
5.	11/11/12	#20/16 Tenn.	L, 54-71	5,517
6.	1/23/93	#10 Virginia	L, 107-81	4,158
7.	2/21/93	Wake Forest	W, 85-72	4,136
8.	2/16/03	Virginia	L, 56-54	4,044
9.	1/26/02	Clemson	W, 83-78	3,965
10.	12/13/09	MVSU	W, 89-41	3,864
11.	1/20/96	#7/7 Virginia	L, 79-58	3,849
12.	1/8/04	#1/2 Duke	L, 45-77	3,833
13.	2/11/96	Wake Forest	W, 75-65	3,827
14.	2/18/99	#17/17 Virginia	L, 73-86	3,812
15.	1/13/03	#1/1 Duke	L, 59-79	3,592
16.	1/9/00	#14/10 Duke	L, 45-64	3,512
17.	2/27/94	Duke	W, 64-56	3,385
18.	2/10/08	#3/3 UNC	L, 61-75	3,257

ACC WEEKLY HONORS

2019-20 ACC Player and Freshman of the Week

Week 1 -Nov. 11

Player: Jocelyn Willoughby, Virgina Freshman: Elizabeth Kitley, Virginia Tech

Week 2- Nov. 18

Player: Nausia Woolfolk, Florida State Co-Freshman: Malu Tshitenge, North Carolina

Week 3- Nov. 26

Player: Haley Gorecki, Duke & Beatrice Mompremier, Miami Freshman: Kylie Kornegay-Lucas, Virginia

Week 4 - Dec. 2

Player: Dana Evans. Louisville Freshman: Anaya Peoples, Notre Dame

Week 5- Dec. 9

Player: Kiah Gillespie, Florida State Freshman: Amber Brown, Pitt

Week 6- Dec. 16

Player: Elissa Cunane, NC State Freshman: Sam Brunelle, Notre Dame

Week 7- Dec. 23

Player: Kiah Gillespie, Florida State & Beatrice Mompremier, Miami

Freshman: River Baldwin, Florida State

Week 8 - Dec. 30

Player: Kendall Spray, Clemson Freshman: River Baldwin, Florida State

Week 9 - Jan. 6

Player: Elissa Cunane, NC State Freshman: Amber Brown, Pitt

Week 10 - Jan. 13

Player: Jocelyn Willoughby, Virginia Freshman: Shemera Williams, Virginia

Week 11 - Jan. 20

Player: Dana Evans, Louisville Freshman: Amari Robinson, Clemson

Week 12- Jan. 27

Player: Leaonna Odom. Duke Freshman: Shemera Williams, Virginia

Week 13 - Feb. 3

Co-Players: Emma Guy, BC and Janelle Bailey, UNC Freshman: Dayshanette Harris, Pitt

Week 14 - Feb. 10 Player: Kiah Gillespie, Florida State Freshman: Katlyn Gilbert, Notre Dame

Week 15 - Feb. 17

Player: Taylor Soule, Boston College Freshman: Elizabeth Kitley, Virginia Tech

Week 15 - Feb. 24

Player: Taylor Soule, Boston College Freshman: Elizabeth Kitley, Virginia Tech

Week 15 - March 2

Player: Haley Gorecki, Duke Freshman: Sam Brunelle, Notre Dame

EARNING A STARTING ROLE

Jasmine Carson earned her first start of the season at Florida State and has started six games for the Jackets. As a starter in those six games, Carson led Tech offensively with 15.3 ppg, hit 13 three-pointers (28.3 percent overall) and went 19-for-23 at the free throw line.

TOPPING THE TOP-25 IN A WEEK

Georgia Tech defeated two opponents ranked in the top-25 within a week of each other - No. 23/RV Miami (1/2) and No. 11/11 Florida State (1/9). Tech's win at Florida State marked the first road win over a top-25 team since Feb. 12, 2012 when GT defeated No. 23/RV North Carolina, 64-56. It

marked the highest road win over a top-25 team since Tech topped No. 14/t11 NC State on Feb. 24, 2000.

The last time Tech defeated two top-25 opponents within a week of each other occurred in 1992 when Tech topped No. 4/5 Maryland on March 7 and No. 20/20 Clemson on March 8. In 2011, Tech defeated two top-25 opponents eight days apart - Feb. 24 at No. 13/16 UNC and March 4 vs. No. 13/15 Maryland.

The last time Tech defeated two consecutive meetings of top-25 opponents was in 2001 when GT edged No. 21/11 Georgia (12/5) and No. 8/8 UNC (1/6).

TURNOVER MARGIN

Georgia Tech leads the ACC in turnover margin (+3.62) and ranks 47th in the nation in the same category. Only five times this season have the Jackets recorded more turnovers than their opponent - against ETSU (11 GT/8 ETSU), Texas A&M (14 GT/8 A&M), at Duke (24 GT/22 Duke), at Miami (GT 23/MIA 19) and at Virginia Tech (GT 20/17 VT), Tech has forced 16 or more turnovers by an opponent in 20 games this season and seven games of 20 or more by an opponent.

POINTING TO FLETCHER

In the last 11 games, Kierra Fletcher has scored in double-figures seven times and pulled down double-figure rebounds against Virginia Tech. She has averaged 11.2 points (second on the team) and 5.8 rebounds since the North Carolina game on Jan. 23. The junior has also recorded 30 assists and shot 43.6 percent from the field, and 74.3 percent (26-35) from the free throw line.

ON THE GLASS

This season, the Yellow Jackets have averaged 37.8 rebounds per game, paced by Lorela Cubaj's 7.8 rpg average. Kierra Fletcher follows Cubaj with 6.2 rpg. Tech ranks 12th in the ACC in rebounding offense, first in defense, allowing 32.97 rpg by its opponents, fourth in rebounding margin (+5.86), and ninth in offensive rpg (13.17).

The Jackets have won the rebounding battle in all but nine contests this season. Virginia marked the first game this season the Jackets captured the victory despite dropping the rebounding battle. The Jackets also picked up the win at Florida State despite dropping the rebounding edge. Tech's other games dropping the battle on the glass include Rutgers and Texas A&M (both decisions played on neutral ground), and at Wake Forest.

Tech's game at Miami (1/30) marked the first of three games this season the Yellow Jackets won the rebounding battle, but fell in the contest. The others were against Notre Dame and at Virginia Tech.

Tech has recorded eight games with a rebounding margin advantage in double-figures, including its largest rebounding advantage of 30 against ETSU.

FLETCHER IN THE CARIBBEAN

In Puerto Rico, Kierra Fletcher nearly averaged a double-double, finishing with 13.0 points (26 pts) and 9.5 (19 rebs) rebounds per game - leading the team in rebounding and second in scoring. She dished out five assists and shot 52.4 percent from the floor and 80.0 percent from the free throw line. Fletcher capped the Coqui Classic hitting the game-winning shot against Rice with 1.9 seconds left on the clock. In the Junkanoo Jam, Fletcher averaged 7.5 points and 6.5 rebounds.

Combined with her performance in the Junkanoo Jam in the Bahamas, Fletcher averaged 10.3 points and 8.0 rebounds per game in the Caribbean. She tied for team-lead in rebounding and second in scoring, shooting 51.6 percent

from the field and 60.0 percent from the free throw line, and dished out 12 assists in the two tournaments.

CARSON DOMINATING OFFENSIVELY

Sophomore Jasmine Carson opened her sophomore campaign in style, having recorded 15 games in double-figures, and topping her career-high in scoring three times on the season. Carson ignited the Tech offense against Georgia State, dropping 21 points in the victory, connecting on eight field goals and going 4-for-5 from three-point range. It marked her first 20-plus point outing of her career.

She topped her career-high in scoring again, dropping 26 points against ETSU, going 10-for-15 from the field including a 6-for-8 performance from three-point distance.

CONQUERING THE STATE

Georgia Tech completed the sweep of state of Georgia opponents with a road win at Kennesaw State. The Yellow Jackets have also picked up victories at Georgia and over Georgia State, marking the fifth time Tech has swept in-state opponents (GSU, KSU, UGA) - 2008, 2010, 2016, 2018 and

DOUBLE-TROUBLE

Junior Lorela Cubaj picked up her fifth double-double of the season against No. 17/18 Florida State on Feb. 23 with 13 points and 11 rebounds. She also picked up double-doubles against No. 23 Miami on Jan. 2, dropping 10 points and 10 rebounds, against ETSU with a career-high 20 points and 11 rebounds, against Georgia State and Seton Hall. She boasts nine double-doubles in her career.

Cubaj has led the Jackets on the glass in 16 games this season and posted 10 games in double-figure scoring numbers.

LAHTINEN SHINES

Sophomore Lotta-Maj Lahtinen has been strong this season, breaking her career-high in scoring twice. Lahtinen set a personal-best, scoring 18 points at Kennesaw State to help the Yellow Jackets pick up the road win. She hit a career-high four three-pointers, while tying her career-best seven field goals and pulling down nine rebounds to set a personal-high.

Lathinen recorded another career-night in the final regular season game at Clemson on March 1, recording her first-ever double-double. Lathinen tied her career-high in scoring with 18 points, while setting a personal-best with 12 rebounds to lead Tech in both categories. She is fifth on the team in scoring, averaging 9.3 ppg.

JUNKANOO JAM ALL-TOURNAMENT TEAM

Junior forward Lorela Cubaj was named to the Junkanoo Jam All-Tournament team after posting a successful tournament. Cubaj finished the tournament with 24 rebounds, 22 points, nine assists, four steals and two blocks. She led the team in rebounding, averaging 12.0 rebounds per game and finished third in scoring. Against Seton Hall, Cubaj nearly missed a triple-double with 16 points, 12 rebounds and seven assists (second double-double of the season). She recorded her third-straight game with double-figure rebounds in the championship against Rutgers, pulling down 12 rebounds. Cubaj is averaging 10.0 pts and 7.8 rbs on the season. She is 10th in the ACC in rebounding - Elissa Cunane from NC State leads the league, averaging 10.0 rpg.

TECH FOR THREE!

Twice this season, Georgia Tech has connected on 12 three-pointers. The first was Tech's win at Georgia (11/17) when five different Yellow Jackets recorded a three-pointer. The Yellow Jackets also recorded 12 treys against ETSU



TECH IN THE NCAA STATS

Team		
Category (Value)	NCAA	ACC
Assist Turnover Ratio (0.95)	. 94	5
Assists (371)	152	11
Assists Per Game (12.8)	183	11
Blocked Shots (90)	167	12
Blocked Shots Per Game (3.1)	184	12
Fewest Fouls (427)	66	2
Fewest Turnovers (391)	56	2
FG Percentage (40.4)	140	8
FG Percentage Defense (38.3)	95	6
Free Throw Attempts (433)	258	14
Free Throws Made (289)		
Free-Throw Percentage (66.7)	245	12
Personal Fouls Per Game (14.7)	32	2
Rebound Margin (5.9)	44	4
Rebounds (1,097)		
Rebounds Per Game (37.83)	167	12
Scoring Defense (52.1)	5	1
Scoring Margin (10.0)	47	4
Scoring Offense (62.1)	232	12
Steals (203)	208	10
Steals Per Game (7.0)	231	10
3-Point FG Defense (29.5)	08	6
3-Point FG Made (138)	254	11
3-Point FG Per Game (4.8)	269	11
3-Point FG Percentage (28.5)	279	12
Turnover Margin (3.62)		
Turnovers Forced (17.10)	121	5
Turnovers Per Game (13.5)	43	2
Won-Lost Percentage (65.5)	78	5

Individu	al (Top-150	Nationally)
Category	(Value)	NCAA ACC

,	
Field Goal Attempts Francesca Pan (379)	11211
Rebounds Lorela Cubaj (227)	11710
Rebounds Per Game Lorela Cuba (7.8)	15610

Francesca Pan (170)......107......12

*Updated 3/2/20

Three-Point FG Attempted

(12/15), also with five Jackets hitting a triple.

The 12 three-pointers marked the sixth and seventh times in program history Tech has hit 12 or more treys in a game. The all-time record is 14 three-pointers (vs. App State, 12/11/16), followed by 13 three-pointers twice and three times sinking 12

VICTORY TO REMEMBER

Tech's first true road game of the season proved to be one for the record books as the Yellow Jackets recorded their first-ever win at Georgia on Nov. 17. The Jackets were 0-17 when competing in Athens entering the contest, snapping the streak. With the win, Tech has now won three of the past four meetings between the in-state rivals. The Jackets were held without a field goal in the opening eight minutes of the game and fell into a 13-1 deficit, but Tech remained confident and outscored the Lady Bulldogs, 72-27 over the remainder of the game.

MAKING HISTORY

In Tech's game against Grambling State, the Yellow Jackets recorded just five turnovers in the outing, which marked a program record for lowest turnovers in a game. The previous record was six turnovers, recorded three times, most recently against Davidson on Dec. 2, 2003.

SCORING DEFENSE

In Tech's first two games (Houston and Grambling State), the Jackets held their opponents to a combined four points in the second quarter (one field goal, two free throws).

In its season-opener, Georgia Tech held Houston to just one point in the second quarter, a free throw early in the frame. The Cougars shot 31.3 percent from the field for the game. Grambling State scored three points in the second quarter, hitting a free throw and field goal. The Tigers shot 33.3 percent for the game.

On the season, Tech ranks first in scoring defense in the ACC, allowing 52.10 points per game. It ranks 12th in scoring offense, averaging 62.10 points per game.

NEW ERA

Georgia Tech begins a new era of women's basketball under head coach Nell Fortner who was hired as the sixth head coach in program history on April 9. One of the most successful coaches in women's basketball history, Fortner has led programs at all levels including collegiate, professional and international stages. Fortner has led teams to Big Ten and Southeastern Conference championships and won three gold medals on the international stage, including the gold medal at the 2000 Summer Olympics in Sydney, Australia.

At the collegiate level, Fortner enters her 10th season as a head coach having led the helm at Purdue (one season) and Auburn (eight seasons).

APPROACHING A MILESTONE

The team's leading returning scorer from last season, senior Francesca Pan became the 31st player in Georgia Tech women's basketball program history to score 1,000-career points last season. Returning to The Flats for her final campaign this season, Pan is approaching another milestone as the Italian native needs to make 26 three-pointers to tie the all-time career three-point leader. Chioma Nnamaka owns the program record having recorded 269 three-pointers from 2005-08. Pan currently sits second all-time with 243 career three-pointers and needs 26 more three-pointer to tie the program record.

BE ON THE LOOKOUT

Senior Francesca Pan was one of 20 candidates tabbed to the

2020 Cheryl Miller Award watch list by the Naismith Memorial Basketball Hall of Fame and the WBCA. The award recognizes the top small forwards in women's NCAA Division I college basketball. It marks the second year Pan was named to the Watch List as the Jacket was placed on it as a junior.

WHAT RETURNS

Georgia Tech returns nine letterwinners from last season's squad and welcomes three newcomers. The Jackets return 59 percent of its scoring from last season and 59 percent of its rebounding.

WHAT'S NEW?

Even though Tech returns the core of its roster from last season, the Jackets welcomed three newcomers to the squad. Sarah Bates - A 5-9 redshirt-sophomore guard from Fresno, Calif., Bates redshirted last season at Kansas State and will have three years of eligibility remaining on The Flats. She was granted immediate eligibility from NCAA for this season. Due to NCAA transfer rules, Bates sat out last season at Kansas State after transferring from UC Santa Barbara where she played her freshman season (2017-18). During her inaugural collegiate season, Bates played in 29 games with 25 starts for the Gauchos and averaged 10.9 points per game, ranking 14th in the Big West Conference in scoring. Against Big West opponents, Bates averaged 13.1 points per game to rank 13th in the league in scoring. She shot 41.2 percent from three-point range, going 61-for-148 to lead UC Santa Barbara and rank fourth in the Big West in three-point field goals made. She finished the season with 82 assists, 69 rebounds, 17 steals and 16 double-figure scoring games, including four games with 20 or more points. She opened her collegiate career scoring 25 points at Northern Arizona and matched her season-high again at UC Davis later in the season.

Nerea Hermosa - Member of Spain's National Team...First participated with the National Team with the U14 team, playing in the BAM International Tournament in Slovenia...Earned MVP in round seven for her 27-point, seven-rebound performance against Barça-CBS... Competed in U16 European Championship when Spain finished fifth...Averaged 4.8 points and 3.0 rebounds per game during the tournament...Played with U17 Spanish National Team in World Cup in Belarus...Averaged 10.1 points, 8.7 rebounds and 1.0 blocks per game as Spain finished fifth...Ranked No. 5 international recruit by Prospects Nation, No.6 by Go Global and No. 15 international ranking by Collegiate Girls Basketball Report when she signed with Georgia Tech.

Ronni Nwora - Multi-sport athlete at The Park School of Buffalo, competing in basketball, soccer and tennis...

Basketball team captain all four years...Twice named the Monseignor Martin second team (2016-18) award by Monseignor Martin Class B league...Earned Monseignor Martin first team honors in 2018-19...Scored 1,000 career points during her senior year...Tabbed the school's Female Scholar Athlete of the Year in 2018-19...Earned Monseignor Martin second team accolades in soccer.

COMPETITION AWAITS

The Yellow Jackets have a competitive 2019-20 schedule ahead of them as they have the potential to face 15 teams that reached postseason play last season, nine from the ACC. Eleven teams reached the NCAA Tournament last season including Rutgers (Junkanoo Jam), Texas A&M and Rice in non-conference action, and Miami, Florida State, Clemson, Syracuse, North Carolina, Notre Dame, NC State and Louisville in league play. Three teams competed in the WNIT: Houston, Seton Hall and Virginia Tech.

HOME SWEET HOME

All time, the Yellow Jackets are 377-215 (.620) when playing at home. The Jackets have won the last six-consecutive home openers dating back to the 2012-13 season.



ACC PRESEASON PREDICTIONS

2019-20 Predicted Order of Finish Blue Ribbon Panel Coaches

. Louisville (13) 1. Louisville (34) 2. NC State (8) 2. NC State (2) 3. Florida State 3. Florida State (3) 4. Notre Dame (4) 4. Miami 5. Miami 5. Notre Dame 6. Syracuse 6. Syracuse 7. Duke 7. Duke 8. Clemson 8. Clemson 9. North Carolina 9. North Carolina 10. Virginia Tech 10. Virginia Tech 11. Virginia 11. Georgia Tech 12. Georgia Tech 12. Virginia 13. Boston College 13. Boston College 14. Pitt 15. Wake Forest 15. Wake Forest

Blue Ribbon Panel Preseason Player of the Year

Beatrice Mompremier - Miami

Coaches Preseason Player of the Year

Beatrice Mompremier - Miami

2019-20 Blue Ribbon Panel Preseason All-ACC Team

Kobi Thornton - Clemson Haley Gorecki - Duke Nicki Ekhormu - Florida State Kiah Gillespie - Florida State Elizabeth Balogun - Louisville Dana Evans - Louisville Beatrice Mompremier - Miami Elissa Cunane - NC State Janelle Bailey - North Carolina Jocelyn Willoughby - Virginia

2019-20 Coaches Preseason All-ACC Team

Kobi Thornton - Clemson Haley Gorecki - Duke Nicki Ekhomu - Florida State Kiah Gillespie - Florida State Elizabeth Balogun - Louisville Beatrice Mompremier - Miami Elissa Cunane - NG State Aslinn Konig - NC State Janelle Bailey - North Carolina Jocelyn Willoughby - Virginia

2019-20 Blue Ribbon Panel Newcomer Watch List

River Baldwin - Florida State Nyah Green - Louisville Jakia Brown-Turner - NC State Sam Brunelle - Notre Dame Anaya Peoples - Notre Dame

2019-20 Coaches Newcomer Watch List

River Baldwin - Florida State Nyah Green - Louisville Jakia Brown-Turner - NC State Sam Brunelle - Notre Dame Anaya Peoples - Notre Dame

ALL OVER THE WORLD

Georgia Tech's roster boasts players from seven different states and four different countries. Senior Francesca Pan (Bassano del Grappa, Italy), juniors Anne Francoise Diouf (Dakar, Senegal), Lorela Cubaj (Terni, Italy), sophomore Lotta-Maj Lahtinen (Helsinki, Finland) and freshman Nerea Hermosa (Vitoria, Spain) are Georgia Tech's five international student-athletes.

This past summer, Tech had three student-athletes representing their home countries on their National Teams. Junior Lorela Cubaj competed for the Italian National Senior Team for the first time, while Lotta-Maj Lathtinen and Nerea Hermosa each represented their home countries national teams.

HOW DO YOU SAY...

Between Tech's five international players, several different languages are spoken. Check out who can speak what languages below:

Francesca Pan (Bassano del Grappa, Italy) - Italian, Spanish, English

Lorela Cubaj (Terni, Italy) - Italian, English, Spanish, Albanian

Lotta-Maj Lahtinen (Helsinki, Finland) - Finnish, English, Swedish, Russian



RECORD WHEN...

At home	10-4
On road	
Neutral	2-2
Against ranked teams	4-2
In games decided by 3 pts or less	
In games decided by 4-5 pts	
In games decided by 6-10 pts	3-3
In games decided by 11-20 pts	
In games decided by 21+ pts	
Leading at half	15-5
Tied at half	
Trailing at half	
Leading with 10:00 remaining	18-2
Trailing with 10:00 remaining	1-8
Leading with 5:00 remaining	
Trailing with 5:00 remaining	0-7
GT shoots 40% or better	14-2
GT shoots less than 40%	
GT shoots same/better than opp	16-1
Opp. shoots 40% or better	6-7
Opp. shoots less than 40%	
GT out-rebounds opp	
Opp. out-rebounds GT	2-7
Teams tied in rebounding	3-0
GT shoots 70% or better on FT's	
GT has more/same FT attempts	14-3
Opp. has more FT attempts	5-7
GT shoots 30% or better on 3pt	
GT shoots less than 30% on 3pt	
Opp. shoots 30% or better on 3pt	9-5
Opp. shoots less than 30% on 3pt	
GT has more/same TO than opp	
GT scores 90+ pts	0-0
GT scores 80-89 pts	
GT scores 70-79 pts	
GT scores 60-69 pts	
GT scores 50-59 pts	2-1
GT scores less than 50 pts	1-6
Opp. scores 90+ pts	
Opp. scores 80-89 pts	0-0
Opp. scores 70-79 pts	
Opp. scores 60-69 pts	
Opp. scores 50-59 pts	6-5
Opp. scores less than 50 pts	10-1
On Mondays	
On Tuesdays	1-0
On Wednesdays	1-0
On Thursdays	6-4
On Fridays	
On Saturdays	1-1
On Sundays	
In November	
In December	
In January	4-5
In February	
In March	
In Overtime	0-3

THE LAST TIME...

The Last Time (Team)

The Last Time (Team)	
Tech scored 100 points in a game:	
ech scored 100 points in an ACC game:	
.Tech opponent scored 100 points:	103 at Virginia, March 2, 2008 (2 0
ech scored 60-69 points in a half:	
ech scored 70+ points in a half:	
ech won an overtime game:	vs. Wake Forest (89-82), Jan. 31, 201
ech lost an overtime game:	at Virginia Tech (64-61), Feb. 13, 202
ech played a double overtime game:	at Houston (95-89), Nov. 9, 201
ech played a triple overtime game:	vs. Michigan (89-79), April 1, 201
ech shot 70 percent for a half:	
ech shot 80 percent for a half:	Nev
ech shot 60 percent from the field in a game:	
ech shot 90 percent from the free throw line in a game (min. 10 att.):	
ech shot 100 percent from the free throw line in a game (min. 10 att.):	1.000 (14-14), Virginia, Jan. 25, 201
ech shot less than 40 percent from the field in a game:	29.8 (17-57) vs. Louisville, Feb. 20, 202
ech shot less than 30 percent from the field in a half:	20.0 (6-30) Louisvlle vs. , Feb. 20, 202
ech shot less than 50 percent from the free throw line in a game:	
pponent shot less than 50 percent from the free throw line in a g	ame:46.7 (7-15) at Pitt, Feb. 6, 202
ech did not make a 3-point field goal:	vs Virginia, Jan. 28. 201
ech held an opponent under 30 percent shooting:	16.7 (9-54), vs. Georgia State, Nov. 20, 201
n opponent shot 60 percent:	
ech attempted 50 free throws:	
ech made 40 free throws:	Nev
ech defeated a top-10 opponent:	
ech defeated a top-25 opponent:	
A player scored 40+ points: A player scored 35-39 points:	Elizabeth Balogun (35) at North Carolina, Jan. 31, 201
A player scored 30-34 points:	
wo players scored 20+/same game:France:	
hree players scored 20+/same game: Alex Montgomery (26), c	
our players scored 20+/same game:	
player had back-to-back 30+ point games:	
player had 20+ rebounds:	
player had 15-19 feodunius:	
wo players had a double-double	
hree players had double-figure rebounds in the same game:	
	Zaire O'Neil (11), NC State, Feb. 12, 20
ne player nad a double-double (Pts and Steals):	Zaire Ö'Neil (11), NC State, Feb. 12, 20° Aaliyah Whiteside (14 pts, 11 asts) vs. Prairie View A&M, Dec. 15, 20°
	Zaire Ö'Neil (11), NC State, Feb. 12, 20° Aaliyah Whiteside (14 pts, 11 asts) vs. Prairie View A&M, Dec. 15, 20° Dawnn Maye (23 pts, 10 steals) vs. Marquette, Nov. 18, 20°
DIAVELLIAG A INDIE-DOUDIE (PIS BED ASSL):	
playor had 20 points and 20 rahayanda in the same same.	
player had 20 points and 20 rebounds in the same game:	
, player had 20 points and 20 rebounds in the same game:	
, player had 20 points and 20 rebounds in the same game: , player had 10-14 assists in a game: , player had 15+ assists in a game:	
player had 20 points and 20 rebounds in the same game:	
player had 20 points and 20 rebounds in the same game: player had 10-14 assists in a game: player had 15+ assists in a game: player had 10+ assists in three consecutive games: Nina Bärlin (11) vs. E.	
A player had 20 points and 20 rebounds in the same game: A player had 10-14 assists in a game: A player had 15+ assists in a game: A player had 10+ assists in three consecutive games: A player topped the team in scoring, rebounds, and assists for a g	
A player had 20 points and 20 rebounds in the same game: A player had 10-14 assists in a game: A player had 15+ assists in a game: A player had 10+ assists in three consecutive games: A player topped the team in scoring, rebounds, and assists for a g.ahtinen, 18 pts, 12 reb, 4 ast at Clemson, March 1, 2020	
A player had 20 points and 20 rebounds in the same game: A player had 10-14 assists in a game: A player had 10+ assists in a game: A player had 10+ assists in three consecutive games: A player topped the team in scoring, rebounds, and assists for a gahtinen, 18 pts, 12 reb, 4 ast at Clemson, March 1, 2020 A player played every minute of a game:	
A player had 20 points and 20 rebounds in the same game: A player had 10-14 assists in a game: A player had 15+ assists in a game: A player had 10+ assists in three consecutive games: A player topped the team in scoring, rebounds, and assists for a gahtinen, 18 pts, 12 reb, 4 ast at Clemson, March 1, 2020 A player played every minute of a game: A player had five blocked shots in a game: A player had five blocked shots in back-to-back games: Z	

A player had 10+ steals in a game: Dawnn Maye (10) vs. Marquette, Nov. 18, 2012



SI	ARTING LINE	UPS				
Game		C/F	F/G	G/F	G	G
N5	Houston	Hermosa	Cubaj	Pan	Lahtinen	Fletcher
N10	Grambling State	Hermosa	Cubaj	Pan	Lahtinen	Fletcher
N17	at Georgia	Hermosa	Cubaj	Pan	Lahtinen	Fletcher
N20	Georgia State	Hermosa	Cubaj	Pan	Lahtinen	Fletcher
N28	vs. Seton Hall	Hermosa	Cubaj	Pan	Lahtinen	Fletcher
N30	vs. Rutgers	Hermosa	Cubaj	Pan	Lahtinen	Fletcher
D1	Wisconsin	Hermosa	Cubaj	Pan	Lahtinen	Fletcher
D8	at Kennesaw State	Hermosa	Cubaj	Pan	Lahtinen	Fletcher
D15	ETSU	Hermosa	Cubaj	Pan	Lahtinen	Fletcher
D20	vs. Texas A&M	Hermosa	Cubaj	Pan	Lahtinen	Fletcher
D21	vs. Rice	Hermosa	Cubaj	Pan	Lahtinen	Fletcher
D29	Virginia	Hermosa	Cubaj	Pan	Lahtinen	Fletcher
J2	Miami	Hermosa	Cubaj	Pan	Lahtinen	Fletcher
J5	at Wake Forest	Hermosa	Cubaj	Pan	Lahtinen	Fletcher
J9	at Florida State	Cubaj	Pan	Carson	Lahtinen	Fletcher
J12	Clemson	Cubaj	Pan	Carson	Lahtinen	Fletcher
J16	at Syracuse	Cubaj	Pan	Carson	Lahtinen	Fletcher
J19	Boston College	Cubaj	Pan	Carson	Lahtinen	Fletcher
J23	North Carolina	Cubaj	Pan	Carson	Lahtinen	Fletcher
J26	at Duke	Cubaj	Diouf	Pan	Lahtinen	Fletcher
J30	at Miami	Cubaj	Diouf	Pan	Lahtinen	Fletcher
F2	Notre Dame	Hermosa	Diouf	Carson	Pan	Fletcher
F6	at Pitt	Cubaj	Diouf	Pan	Lahtinen	Fletcher
F9	Wake Forest	Cubaj	Diouf	Pan	Lahtinen	Fletcher
F13	at Virginia Tech	Cubaj	Diouf	Pan	Lahtinen	Fletcher
F16	at NC State	Cubaj	Diouf	Pan	Lahtinen	Fletcher
F20	Louisville	Cubaj	Diouf	Pan	Lahtinen	Fletcher
F23	Florida State	Cubaj	Diouf	Pan	Lahtinen	Fletcher
M1	at Clemson	Cubaj	Diouf	Pan	Lahtinen	Fletcher

Game		Paint	Off TO	2ndCh	FBreak	Bench
N5	Houston	30/24	25/12	12/5	14/3	9/7
N10	Grambling State	42/16	24/6	17/0	17/4	22/11
N17	at Georgia	22/26	27/5	8/8	9/2	15/12
N20	Georgia State	36/8	22/6	11/0	8/4	30/16
N28	vs. Seton Hall	44/24	18/12	10/6	18/17	15/12
N30	vs. Rutgers	28/32	10/11	5/12	7/4	4/4
D1	Wisconsin	40/22	19/6	16/8	4/4	9/13
D8	at Kennesaw State	22/22	10/2	11/7	7/0	9/0
D15	ETSU	32/32	11/10	17/2	17/8	44/11
D20	vs. Texas A&M	16/30	7/18	10/11	0/12	8/11
D21	vs. Rice	18/22	14/12	9/10	2/7	3/5
D29	Virginia	28/22	11/5	13/12	4/6	12/12
J2	Miami	36/16	16/15	6/6	16/13	15/12
J5	at Wake Forest	30/26	13/18	16/8	11/4	11/0
J9	at Florida State	38/24	20/6	10/4	8/2	4/12
J12	Clemson	22/22	22/7	14/5	0/8	6/22
J16	at Syracuse	54/32	16/7	6/17	9/8	8/25
J19	Boston College	24/30	15/18	11/8	9/10	11/10
J23	North Carolina	32/30	10/14	8/8	4/15	5/0
J26	at Duke	20/28	22/23	4/0	8/12	6/11
J30	at Miami	24/22	7/15	13/6	0/10	20/13
F2	Notre Dame	20/36	12/12	16/4	9/11	18/0
F6	at Pitt	28/20	24/15	12/2	11/18	41/16
F9	Wake Forest	28/20	11/7	12/13	3/6	2/14
F13	at Virginia Tech	22/30	15/21	5/14	0/6	10/7
F16	at NC State	24/32	18/14	8/12	8/13	15/16
F20	Louisville	30/26	11/9	12/12	5/11	15/5
F23	Florida State	26/28	15/22	11/3	6/11	10/21
M1	at Clemson	26/26	10/10	6/2	4/0	7/17



LAST MEETING VS. NOTRE DAME - Feb. 2, 2020



Official Basketball Box Score - Final **Notre Dame at Georgia Tech** 02/02/20 McCarrish Pavilion, Atlanta

02/02/20 McCarrish Pavilion, Atlanta Georgia Tech vs. Notre Dame Game Time: 2:00 PM Game Duration: 1:59 Attendance: 1,749

Officials: Bryan Brunette, Carla Fountain, Robert Enterline

Notre Dame - 59 Record: 8-14 (3-7)																		
				FG	3P	FT	Rebounds		ounds Fouls		ouls TP		D VC	то	ст	Blocks		+/-
NO.	Name		Min	M-A	M-A	M-A	OR	DR	TOT	PF	FD		2	2	5	BS	BA	-/-
33	Sam Brunelle	F	37:33	2-7	0-2	3-3	0	4	4	2	2	7	3	1	0	2	1	5
30	Mikayla Vaughn	С	29:12	10-15	0-0	0-0	2	5	7	4	3	20	0	1	1	1	3	2
10	Katlyn Gilbert	G	36:07	4-9	0-0	3-6	0	2	2	2	3	11	5	4	2	0	1	9
13	Marta Sniezek	G	38:14	1-1	0-0	4-6	0	4	4	1	7	6	2	6	2	0	0	8
24	Destinee Walker	G	40:00	4-11	0-3	7-8	0	4	4	3	5	15	2	1	2	0	1	8
2	Kaitlin Cole		08:59	0-0	0-0	0-0	0	0	0	2	0	0	0	0	1	0	0	2
22	Danielle Cosgrove		09:55	0-2	0-2	0-0	0	3	3	2	0	0	1	0	0	0	0	6
Tear	Team						2	5	7			0		3				
Tota	als			21-45	0-7	17-23	4	27	31	16	20	59	13	16	8	3	6	8

Technical Fouls: NONE

	Shooti	ng By P	eriod
1 st	FG%	6-16	37.5%
	3PT%	0-1	0.0%
	FT%	0-0	0%
2 nd	FG%	5-10	50.0%
	3PT%	0-2	0.0%
	FT%	1-2	50%
3rd	FG%	6-11	54.5%
	3PT%	0-3	0.0%
	FT%	7-8	87.5%
4 th	FG%	4-8	50.0%
	3PT%	0-1	0.0%
	FT%	9-13	69.2%
GM	FG%	21-45	46.7%
	3PT%	0-7	0.0%
	FT%	17-23	73.9%

Dead Ball Rebounds: 6, 0

	Georgia Tech - 51	Record: 14-8 (5-6)
--	-------------------	--------------------

			FG	3P	FT	Re	bou	nds	Fo	uls	TP	Λς.	то	ст	Blo	cks	+/-
NO.	Name	Min	M-A	M-A	M-A	OR	DR	TOT	PF	FD	11	?	2	5	BS	BA	/-
4	Anne Francoise Diouf F	16:12	1-6	0-0	0-0	4	3	7	1	0	2	0	1	0	2	1	-8
20	Nerea Hermosa C	14:49	2-4	0-0	0-0	1	1	2	0	0	4	1	2	0	0	0	-11
2	Jasmine Carson G	22:29	5-13	2-8	5-6	0	3	3	2	3	17	0	2	1	1	0	-1
33	Francesca Pan G	26:18	1-7	0-3	0-2	1	1	2	5	1	2	1	2	0	1	0	-2
41	Kierra Fletcher G	36:38	2-11	0-1	4-6	4	3	7	4	3	8	5	3	3	1	1	-6
13	Lorela Cubaj	34:48	5-12	0-0	0-1	4	1	5	4	4	10	3	1	0	1	1	-5
31	Lotta-Maj Lahtinen	28:28	2-4	0-1	2-5	2	6	8	3	5	6	1	3	1	0	0	-6
00	Daijah Jefferson	11:45	0-1	0-1	0-0	0	0	0	0	0	0	1	0	0	0	0	1
12	Kondalia Montgomery	06:18	1-3	0-1	0-0	2	0	2	1	0	2	0	0	0	0	0	-4
3	Sarah Bates	02:15	0-2	0-1	0-0	0	1	1	0	0	0	0	0	0	0	0	2
Tear	n					1	1	2			0		2				
Tota	ıls		19-63	2-16	11-20	19	20	39	20	16	51	12	16	5	6	3	-8

Technical Fouls: NONE

	Shooti	ng By Po	eriod
1 st	FG%	6-18	33.3%
	3PT%	0-1	0.0%
	FT%	0-1	0%
2 nd	FG%	5-17	29.4%
	3PT%	0-6	0.0%
	FT%	2-2	100%
3 rd	FG%	2-10	20.0%
	3PT%	0-0	0.0%
	FT%	7-14	50%
4 th	FG%	6-18	33.3%
	3PT%	2-9	22.2%
	FT%	2-3	66.7%
GM	FG%	19-63	30.2%
	3PT%	2-16	12.5%
	FT%	11-20	55.0%

Dead Ball Rebounds: 7, 0

	ND	GT				
Biggest lead	13 (4 th 5:34)	4 (2 nd 5:20)				
Best Scoring Run	6 (3 rd 8:11)	6 (3 rd 6:58)				
Lead Changes	8					
Times Tied	14					
Time with Lead	20:21 07:09					

Points from	ND	GT
Turnovers	12	12
Paint	36	20
Second Chance	4	16
Fast Breaks	11	9
Bench	0	18

Period by Period Scoring							
	1st	2nd	3rd	4th	TOT		
ND	12	11	19	17	59		
GT	12	12	11	16	51		



LAST MEETING VS. PITTSBURGH - Feb. 7, 2020



Official Basketball Box Score - Final

Georgia Tech at Pitt

02/07/20 Petersen Events Center, Pittsburgh, Pa. 2019-20 Women's Basketball

Game Time: 12:00 AM Game Duration: 1:44 Attendance: 591

Officials: Karen Preato, Jules Gallien, Nic Cappel

Georgia Tech - 77	Record: 15-8 (6-6)
acorgia recir-11	1166014. 13-0 (0-0)

			FG	3P	FT	Re	bou	ınds	Fo	uls	ТР	۸۵	то	ST	Blo	cks	. /-
NO.	Name	Min	M-A	M-A	M-A	OR	DR	тот	PF	FD	IF	AS	.0	5	BS	ВА	+/-
4	Anne Francoise Diouf F	06:32	0-1	0-0	0-0	2	1	3	0	0	0	0	2	0	0	0	2
13	Lorela Cubaj F	31:35	2-8	0-0	5-6	1	7	8	0	5	9	5	4	1	1	0	23
31	Lotta-Maj Lahtinen G	13:43	2-6	0-0	2-4	0	0	0	2	3	6	1	2	2	0	1	-2
33	Francesca Pan G	31:31	4-13	1-6	2-3	0	3	3	2	4	11	5	0	1	0	0	20
41	Kierra Fletcher G	31:49	4-7	0-0	2-2	3	2	5	3	1	10	4	0	2	0	0	27
2	Jasmine Carson	26:38	5-11	5-10	2-2	2	7	9	2	1	17	2	2	1	0	0	30
20	Nerea Hermosa	30:19	8-10	0-0	0-0	5	2	7	0	3	16	1	2	2	2	0	23
00	Daijah Jefferson	11:37	1-3	0-0	0-0	2	0	2	0	0	2	1	2	1	0	0	10
12	Kondalia Montgomery	10:08	0-0	0-0	3-4	4	1	5	2	3	3	0	0	0	0	0	7
3	Sarah Bates	06:08	1-3	0-1	1-1	0	0	0	0	1	3	0	0	0	0	0	5
Tear	Team					1	0	1			0		0				
Tota	ls		27-62	6-17	17-22	20	23	43	11	21	77	19	14	10	3	1	29

	Shooti	ng By Pe	eriod
1 st	FG%	6-12	50.0%
	3PT%	1-2	50.0%
	FT%	1-2	50%
2 nd	FG%	6-22	27.3%
	3PT%	2-8	25.0%
	FT%	3-4	75%
3 rd	FG%	10-16	62.5%
	3PT%	3-5	60.0%
	FT%	4-5	80%
4 th	FG%	5-12	41.7%
	3PT%	0-2	0.0%
	FT%	9-11	81.8%
GM	FG%	27-62	43.5%
	3PT%	6-17	35.3%
	FT%	17-22	77.3%

Dead Ball Rebounds: 3, 0

Pitt - 48	Record: 4-18 (1-10)
	,

			FG	3P	FT	Re	bou	nds	Fo	uls	TP	۸6	то	ет	Blo	cks	+/-
NO.	Name	Min	M-A	M-A	M-A	OR	DR	тот	PF	FD	IF	AS	10	51	BS	ВА	+/-
11	Cara Judkins C	15:24	3-5	0-0	0-0	1	0	1	3	0	6	0	0	1	0	0	-15
1	Dayshanette Harris G	23:50	3-8	1-2	1-4	1	1	2	5	3	8	2	5	0	1	0	-15
4	Emy Hayford G	28:07	3-8	2-4	0-0	1	3	4	2	1	8	4	5	0	0	1	-13
5	Amber Brown G	30:54	0-4	0-0	0-0	1	2	3	1	1	0	0	0	1	0	1	-21
12	Gabbie Green G	29:08	3-5	2-3	2-3	0	1	1	1	1	10	0	2	1	0	0	-18
23	Rita Igbokwe	25:10	4-6	0-0	2-3	1	2	3	3	2	10	0	1	3	0	1	-16
0	Jahsyni Knight	27:47	1-6	0-0	2-5	1	4	5	3	3	4	7	6	1	0	0	-31
21	Marcella Lamark	10:30	1-2	0-1	0-0	0	2	2	3	0	2	0	3	0	0	0	-8
10	Ismini Prapa	09:10	0-3	0-1	0-0	0	1	1	0	0	0	0	1	0	0	0	-8
Tear	n					3	1	4			0		0				
Tota	ls		18-47	5-11	7-15	9	17	26	21	11	48	13	23	7	1	3	-29

Technical Fouls::NONE

	Shooti	ng By P	eriod
1 st	FG%	7-15	46.7%
	3PT%	3-5	60.0%
	FT%	0-1	0%
2 nd	FG%	2-12	16.7%
	3PT%	1-2	50.0%
	FT%	1-2	50%
3 rd	FG%	6-8	75.0%
	3PT%	0-1	0.0%
	FT%	6-12	50%
4 th	FG%	3-12	25.0%
	3PT%	1-3	33.3%
	FT%	0-0	0%
GM	FG%	18-47	38.3%
	3PT%	5-11	45.5%
	FT%	7-15	46.7%
		Dall Dala	

Dead Ball Rebounds: 5, 0

	GT	Pitt				
Biggest lead	29 (4 th 0:20)	5 (1 st 1:24)				
Best Scoring Run	14(3 rd 3:14)	5(1 st 7:17)				
Lead Changes	6					
Times Tied	2					
Time with Lead	30:32	07:54				

Points from	GT	Pitt		
Turnovers	24	15		
Paint	28	20		
Second Chance	12	2		
Fast Breaks	11	18		
Bench	41	16		

Per	Period by Period Scoring											
	1st	2nd	2nd 3rd 4th									
GT	14	17	27	19	77							
Pitt	17	6	18	7	48							



ACC TOURNAMENT RESULTS

YEAR-BY-YEAR RESULTS

1980, College Park, Md.

QF #1 NC State def. #8 GT, 99-48

1981, Clemson, S.C.

QF #2 Virginia def. #7 GT, 61-49

1982, Raleigh, N.C.

QF #4 Clemson def. #5 GT, 62-54

1983, Fayetteville, N.C.

QF #2 UNC def. #7 GT, 85-80

1984, Fayetteville, N.C.

QF #1 Virginia def. #8 GT, 75-58

1985, Fayetteville, N.C.

QF #1 NC State def. #8 GT, 87-60

1986, Fayetteville, N.C.

QF #1 Virginia def. #8 GT, 90-64

1987, Fayetteville, N.C.

QF #3 UNC def. #6 GT, 64-54

1988, Fayetteville, N.C.

QF #2 Maryland def. #7 GT, 102-74

1989, Fayetteville, N.C.

QF #3 Clemson def. #6 GT, 94-74

1990, Fayetteville, N.C.

QF #2 Virginia def. #7 GT, 73-65

1991, Fayetteville, N.C.

QF #2 Maryland def. #7 GT, 91-73

1992, Rock Hill, S.C.

QF #7 GT def. #2 Maryland, 68-67 SF #7 GT def. #3 Clemson, 74-73 CG #1 Virginia def. #7 GT, 70-69

1993, Rock Hill, S.C.

QF #5 Clemson def. #4 GT, 87-66

1994, Rock Hill, S.C.

QF #2 UNC def. #7 GT, 78-55

1995, Rock Hill, S.C.

QF #3 NC State def. #6 GT, 88-70

1996, Rock Hill, S.C.

1R #9 FSU def. #8 GT, 64-51

1997, Charlotte, N.C.

QF #2 Virginia def. #7 GT, 77-63

1998, Charlotte, N.C.

1R #8 GT def. #9 Wake Forest, 78-67 QF #1 Duke def. #8 GT, 100-56

1999, Charlotte, N.C.

QF #3 UNC def. #6 GT, 87-71

2000, Greensboro, N.C.

QF #6 GT def. #3 NC State, 71-62 SF #2 Duke def. #6 GT, 77-56

2001, Greensboro, N.C.

1R #7 UNC def. #8 GT, 79-64

2002, Greensboro, N.C.

QF #4 Virginia def. #5 GT, 60-58

2003, Greensboro, N.C.

QF #5 GT def. #4 FSU, 64-59

SF #1 Duke def. #5 GT, 76-52

2004, Greensboro, N.C.

#9 Wake Forest def. #8 GT, 61-59

2005, Greensboro, N.C.

R #9 Miami def. #8 GT, 60-58

2006, Greensboro, N.C.

1R #11 GT def. #6 Miami, 79-62 QF #3 Maryland def. #11 GT, 71-66

2007, Greensboro, N.C.

1R #6 GT def. #11 Miami, 66-52 QF #3 Maryland def. #6 GT, 75-59

2008, Greensboro, N.C.

1R #5 GT def. #12 Miami, 76-49 QF #4 Virginia def. #5 GT, 52-43

2009, Greensboro, N.C.

1R #12 Clemson def. #5 GT, 81-69

2010, Greensboro, N.C.

QF #4 GT def. #5 Wake Forest, 52-45 SF #1 Duke def. #4 GT, 67-55

2011, Greensboro, N.C.

1R #5 GT def. #12 VT, 81-58 QF #5 GT def. #4 Maryland, 70-64 SF #1 Duke def. #5 GT, 74-66

2012, Greensboro, N.C.

QF #4 GT def. #5 UNC, 54-53 SF #4 GT def. #9 NCSU, 81-67 CG #3 Maryland def. #4 GT, 68-65

2013, Greensboro, N.C.

1R #10 WF def. #7 GT, 86-67

2014, Greensboro, N.C.

2R #7 GT def. #10 Virginia, 77-76 QF #2 Duke def. #7 GT, 82-52

2015: Greensboro, N.C.

1R #11 GT def. #14 Clemson, 80-53 2R #6 North Carolina def. #11 GT, 84-64

2016: Greensboro, N.C.

2R #7 GT def. #10 Wake Forest, 67-65 QF #2 Louisville def. #7 GT, 60-50

2017: Conway, S.C.

1R #10 GT def. #15 Boston College, 71-67 2R #7 Miami def. #10 GT, 87-71

2018: Greensboro, N.C.

1R #10 GT def. #15 Clemson, 61-52 2R #7 Virginia def. #10 GT, 60-58

2019: Greensboro, N.C.

2R #8 North Carolina def. #9 GT, 80-73

ROUND-BY-ROUND RESULTS

ACC First Round (8-6)

1996 #9 FSU def. #8 GT, 64-51 1998 #8 GT def. #9 WF, 78-67 2001 #7 UNC def. #8 GT, 79-64 2004 #9 WF def. #8 GT, 61-59 2005 #9 Miami def. #8 GT, 60-58 2006 #11 GT def. #6 Miami, 79-62 2007 #6 GT def. #11 Miami, 66-52

2008 #5 GT def. #12 Miami, 76-49 2009 #12 CU def. #5 GT, 81-69 2011 #5 GT def. #12 VT, 81-58

2013 #10 WF def. #7 GT, 86-67

2015 #11 GT def. #14 Clemson, 80-53 2017 #10 GT def. #15 Boston College, 71-67 2018 #10 GT def. #15 Clemson, 61-52

ACC Second Round (2-4)

#7 GT def. #10 Virginia, 77-76
2015 #6 UNC def. #11 GT, 84-64
2016 #7 GT def. #10 Wake Forest, 67-65
2017 #7 Miami def. #10 GT, 87-71
2018 #7 Virginia def. #10 GT, 60-58
2019 #8 North Carolina def. #9 GT, 80-73

ACC Quarterfinals (6-24)

1980 #1 NCST def. #8 GT, 99-48 #2 Virginia def. #7 GT, 61-49 1981 1982 #4 CU def. #5 GT, 62-54 1983 #2 UNC def. #7 GT, 85-80 1984 #1 Virginia def. #8 GT, 75-58 1985 #1 NCST def. #8 GT, 87-60 #1 Virginia def. #8 GT, 90-64 1986 1987 #3 UNC def. #6 GT, 64-54 #2 Md def. #7 GT, 102-74 1988 1989 #3 CU def. #6 GT, 94-74 1990 #2 Virginia def. #7 GT, 73-65 #2 Md def. #7 GT, 91-73 1991 #7 GT def. #2 Md, 68-67 1992 #5 CU def. #4 GT, 87-66 1993 1994 #2 UNC def. #7 GT, 78-55 #3 NCST def. #6 GT, 88-70 1995 1997 #2 Virginia def. #7 GT, 77-63 #1 Duke def. #8 GT, 100-56 1998 1999 #3 UNC def. #6 GT, 87-71 2000 #6 GT def. #3 NCST, 71-62 #4 Virginia def. #5 GT, 60-58 2002 2003 #5 GT def. #4 FSU, 64-59 2006 #3 Md def. #11 GT, 71-66 #3 Md def. #6 GT, 75-59 2007 #4 Virginia def. #5 GT, 52-43 2008 #4 GT def. #5 WF, 52-45 2010 2011 #5 GT def. #4 Md, 70-64 #4 GT def. #5 UNC, 54-53 2012 #2 Duke def. #7 GT, 82-52 2014 2016 #2 Louisville def. #7 GT, 60-50

ACC Semifinals (2-4)

1992 #7 GT def. #3 CU, 74-73 2000 #2 Duke def. #6 GT, 77-56 2003 #1 Duke def. #5 GT, 76-52 2010 #1 Duke def. #4 GT, 67-55 2011 #1 Duke def. #5 GT, 74-66 2012 #4 GT def. #9 NCST, 81-67

ACC Championship Game (0-2)

1992 #1 Virginia def. #7 GT, 70-69 2012 #3 Md def. #4 GT, 68-65

ACC Tournament Fact

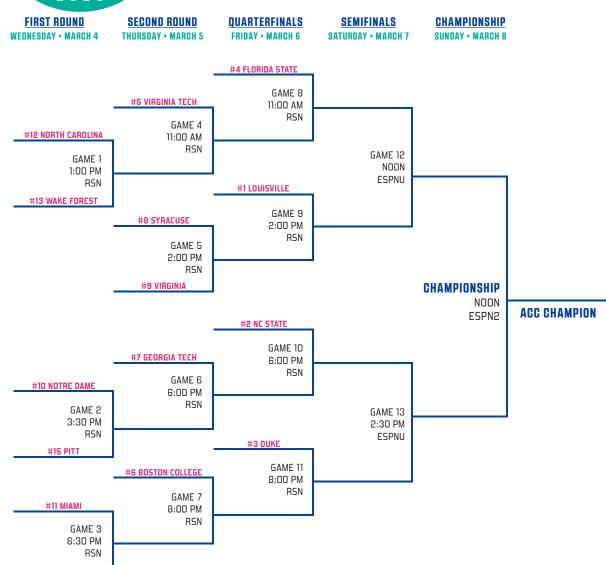
Georgia Tech became the lowest seeded team in ACC Tournament history to qualify for the championship game in 1992 when the seventh-seeded Jackets scored a pair of one-point victories over nationally-ranked Maryland and Clemson to reach the final. Tech topped the second-seeded and fourth-ranked Terrapins, 68-67, in the first round and edged the third-seeded and 18th-ranked Tigers, 74-73, in the semifinals. In the championship game, Tech battled top-seeded and top-ranked Virginia tough, before falling by a one-point margin, 70-69.





#14 CLEMSON

2020 ACC WOMEN'S BASKETBALL TOURNAMENT



The ACC's Regional Sports Networks for the 2019-20 season is comprised of FOX Sports South, FOX Sports Florida, FOX Sports Sun, FOX Sports Midwest, and FOX Sports Indiana. All games will also be available via the FOX Sports 60 app. but are subject to blackout.

GREENSBORO COLISEUM | MARCH 4-8 | #ACCWBB | @ACCWBB | THEACC.COM



2019-20 GEORGIA TECH STATISTICS



2019-20 Georgia Tech Women's Basketball Combined Team Statistics All games

Page 1/1 as of Mar 02, 2020

Game Records											
Record	Overall	Home	Away	Neutral							
ALL GAMES	19-10	10-4	7-4	2-2							
CONFERENCE	10-8	5-4	5-4	0-0							
NON-CONFERENCE	9-2	5-0	2-0	2-2							

Score by Periods	core by Periods											
Team	1st	2nd	3rd	4th	ОТ	тот						
Georgia Tech	423	406	479	476	17	1801						
Opponents	377	328	375	399	32	1511						

Team Box Score

	III DOX SCOLE																					
NI.	Player				Total		3-Poi	nt	F-Thr	ow		Reb	ounds									
NO.	Player	GP-GS	MIN	AVG	FG-FGA	FG%	3FG-FGA	3FG%	FT-FTA	FT%	OFF	DEF	TOT	AVG	PF	DQ	Α	то	BLK	STL	PTS	AVG
33	PAN, Francesca	29-29	1024:28	35.3	132-379	.348	43-170	.253	67-82	.817	27	87	114	3.9	73	1	75	53	10	38	374	12.9
02	CARSON, Jasmine	29-6	662:05	22.8	106-293	.362	52-152	.342	32-41	.780	20	77	97	3.3	27	0	20	57	3	29	296	10.2
41	FLETCHER, Kierra	29-29	1012:03	34.9	110-249	.442	2-13	.154	73-99	.737	78	103	181	6.2	62	1	87	62	6	36	295	10.2
13	CUBAJ, Lorela	29-28	991:33	34.2	119-261	.456	7-24	.292	45-78	.577	58	169	227	7.8	85	1	73	55	33	34	290	10.0
31	LAHTINEN, Lotta-Maj	29-28	938:43	32.4	104-258	.403	29-99	.293	34-64	.531	47	76	123	4.2	64	0	77	62	4	36	271	9.3
20	HERMOSA , Nerea	29-15	602:09	20.8	82-148	.554	0-0	.000	20-36	.556	51	62	113	3.9	54	0	23	45	21	18	184	6.3
04	DIOUF, Anne Francoise	27-10	336:19	12.5	16-51	.314	0-1	.000	5-14	.357	30	57	87	3.2	32	0	5	21	10	4	37	1.4
00	JEFFERSON, Daijah	22-0	142:14	6.5	10-28	.357	2-8	.250	4-4	1.000	10	12	22	1.0	11	0	3	9	3	4	26	1.2
03	BATES, Sarah	17-0	81:32	4.8	6-24	.250	3-16	.188	3-5	.600	0	6	6	0.4	6	0	3	5	0	3	18	1.1
12	MONTGOMERY, Kondalia	17-0	89:57	5.3	2-9	.222	0-1	.000	6-10	.600	9	3	12	0.7	13	0	5	5	0	1	10	0.6
Tea	im										52	63	115					17				
Tot	tal	29	5881		687-1700	.404	138-484	.285	289-433	.667	382	715	1097	37.8	427	3	371	391	90	203	1801	62.1
Op	ponents	29	5874		570-1488	.383	120-407	.295	251-404	.621	251	676	927	32.0	472	7	279	496	84	178	1511	52.1

Team Statistics

	GATECH	OP
Scoring	1801	1511
Points per game	62.1	52.1
Scoring margin	+10.0	
Field goals-att	687-1700	570-1488
Field goal pct	.404	.383
3 point fg-att	138-484	120-407
3-point FG pct	.285	.295
3-pt FG made per game	4.8	4.1
Free throws-att	289-433	251-404
Free throw pct	.667	.621
F-Throws made per game	10.0	8.7
Rebounds	1097	927
Rebounds per game	37.8	32.0
Rebounding margin	+5.9	
Assists	371	279
Assists per game	12.8	9.6
Turnovers	391	496
Turnovers per game	13.5	17.3
Turnover margin	+3.6	
Assist/turnover ratio	0.9	0.6
Steals	203	178
Steals per game	7.0	6.3
Blocks	90	84
Blocks per game	3.1	2.9
Winning streak	2	
Home win streak	1	
Attendance	19927	22618
Home games-Avg/Game	14-1423	11-205
Neutral site-Avg/Game	-	4-125

Team Results

Date	Opponent		Score	Att.
11/05/2019	Houston	w	69-38	921
11/10/2019	Grambling	W	89-42	1120
11/17/2019	at Georgia	w	73-40	3362
11/20/2019	Georgia St.	w	69-28	871
11/28/2019	vs Seton Hall	w	79-54	150
11/30/2019	vs Rutgers	L	43-46	150
12/05/2019	Wisconsin	w	60-41	1016
12/08/2019	at Kennesaw St.	W	63-47	769
12/15/2019	ETSU	w	87-48	1642
12/20/2019	vs Texas A&M	L	48-60	100
12/21/2019	vs Rice	w	54-52	100
12/29/2019	Virginia	W	61-51	1422
01/02/2020	Miami (FL)	w	61-54	1235
01/05/2020	at Wake Forest	L	60-65	863
01/09/2020	at Florida St.	w	67-52	2663
01/12/2020	Clemson	W	49-47	1620
01/16/2020	at Syracuse	w	82-64	1720
01/19/2020	Boston College	L	48-55	2577
01/23/2020	North Carolina	Lot	60-67	1201
01/26/2020	at Duke	L	46-58	3451
01/30/2020	at Miami (FL)	Lot	49-54	847
02/02/2020	Notre Dame	L	51-59	1749
02/06/2020	at Pittsburgh	W	77-48	591
02/09/2020	Wake Forest	W	62-52	1578
02/13/2020	at Virginia Tech	Lot	61-64	1326
02/16/2020	at NC State	W	65-61	5542
02/20/2020	Louisville	L	47-58	1188
02/23/2020	Florida St.	w	65-62	1787
03/01/2020	at Clemson	W	56-44	1484



2019-20 GEORGIA TECH ACC STATISTICS



2019-20 Georgia Tech Women's Basketball Combined Team Statistics In Conference games

Page 1/1 as of Mar 02, 2020

Game Records											
Record	Overall	Home	Away	Neutral							
ALL GAMES	10-8	5-4	5-4	0-0							
CONFERENCE	10-8	5-4	5-4	0-0							
NON-CONFERENCE	0-0	0-0	0-0	0-0							

	Score by Periods											
4	Team	1st	2nd	3rd	4th	ОТ	TOT					
l	Georgia Tech	262	224	288	276	17	1067					
l	Opponents	246	217	259	261	32	1015					

Tea	m Box Score																					
N.	Player				Total		3-Poi	nt	F-Thr	ow		Rebo	ounds	;								
NO.	Player	GP-GS	MIN	AVG	FG-FGA	FG%	3FG-FGA	3FG%	FT-FTA	FT%	OFF	DEF	TOT	AVG	PF	DQ	Α	TO	BLK	STL	PTS	AVG
33	PAN, Francesca	18-18	673:11	37.4	77-234	.329	22-101	.218	36-46	.783	17	49	66	3.7	53	1	49	39	4	26	212	11.8
41	FLETCHER, Kierra	18-18	649:13	36.1	69-170	.406	1-9	.111	51-67	.761	49	57	106	5.9	42	1	43	39	4	26	190	10.6
13	CUBAJ, Lorela	18-17	632:26	35.1	72-156	.462	3-10	.300	31-52	.596	33	98	131	7.3	51	1	41	36	13	18	178	9.9
02	CARSON, Jasmine	18-6	420:51	23.4	59-186	.317	31-105	.295	29-35	.829	14	53	67	3.7	18	0	13	40	2	17	178	9.9
31	LAHTINEN, Lotta-Maj	18-17	590:51	32.8	64-155	.413	13-54	.241	19-43	.442	19	51	70	3.9	46	0	46	44	2	29	160	8.9
20	HERMOSA , Nerea	18-4	359:21	20.0	49-82	.598	0-0	.000	10-21	.476	31	28	59	3.3	29	0	10	23	17	9	108	6.0
04	DIOUF, Anne Francoise	17-10	192:23	11.3	11-29	.379	0-0	.000	2-4	.500	14	29	43	2.5	16	0	2	11	6	2	24	1.4
12	MONTGOMERY, Kondalia	7-0	38:25	5.5	1-6	.167	0-1	.000	3-4	.750	9	1	10	1.4	6	0	2	0	0	0	5	0.7
00	JEFFERSON, Daijah	13-0	89:07	6.9	3-15	.200	1-7	.143	2-2	1.000	8	4	12	0.9	4	0	2	4	0	3	9	0.7
03	BATES, Sarah	9-0	29:11	3.2	1-9	.111	0-4	.000	1-1	1.000	0	1	1	0.1	3	0	1	3	0	1	3	0.3
Tea	ım										31	36	67					10				
Tot	tal	18	3675		406-1042	.390	71-291	.244	184-275	.669	225	407	632	35.1	268	3	209	249	48	131	1067	59.3
Op	ponents	18	3675		380-923	.412	86-243	.354	169-253	.668	161	441	602	33.4	307	6	187	317	52	118	1015	56.4

Team Statistics GATECH OPP Scoring 1067 1015 59.3 56.4 Points per game Scoring margin +2.9 406-1042 380-923 Field goals-att Field goal pct .390 .412 3 point fg-att 71-291 86-243 3-point FG pct .244 .354 3-pt FG made per game 39 4.8 Free throws-att 184-275 169-253 Free throw pct .669 .668 F-Throws made per game 9.4 Rebounds 632 602 Rebounds per game 35.1 33.4 Rebounding margin +1.7 Assists 209 187 Assists per game 11.6 10.4 Turnovers 249 317 Turnovers per game 13.8 17.6 +3.8 Turnover margin 0.6 Assist/turnover ratio 0.8 Steals 131 118 Steals per game 7.3 6.6 Blocks 48 52 Blocks per game 2.7 2.9 Winning streak 2 Home win streak 1 Attendance 14357 18487 9-1595 9-2054 Home games-Avg/Game

Neutral site-Avg/Game

Team Results				
Date	Opponent		Score	Att.
12/29/2019	Virginia	W	61-51	1422
01/02/2020	Miami (FL)	W	61-54	1235
01/05/2020	at Wake Forest	L	60-65	863
01/09/2020	at Florida St.	W	67-52	2663
01/12/2020	Clemson	W	49-47	1620
01/16/2020	at Syracuse	W	82-64	1720
01/19/2020	Boston College	L	48-55	2577
01/23/2020	North Carolina	Lot	60-67	1201
01/26/2020	at Duke	L	46-58	3451
01/30/2020	at Miami (FL)	Lot	49-54	847
02/02/2020	Notre Dame	L	51-59	1749
02/06/2020	at Pittsburgh	W	77-48	591
02/09/2020	Wake Forest	W	62-52	1578
02/13/2020	at Virginia Tech	Lot	61-64	1326
02/16/2020	at NC State	W	65-61	5542
02/20/2020	Louisville	L	47-58	1188
02/23/2020	Florida St.	W	65-62	1787
03/01/2020	at Clemson	W	56-44	1484

0-0



GAME #1: GEORGIA TECH 69, HOUSTON 38



Houston at Georgia Tech 11/08/19 McCamish Pavilion, Allanta Georgia Tech vs. Houston

Hous	ton - 38		Re	cord: 0-	1																
				FG	3P	FT	Re	eboι	ınds	Fo	uls	į		то	^=	Blo	cks	,	Shoo	ting By P	eriod
NO.	Name		Min	M-A	M-A	M-A	OR	DR	TOT	PF	FD	IP	AS	10	31	BS	BA	+/-	1st FG%	7-12	58.3%
3	Dorian Branch	F	33:44	2-7	1-4	1-2	1	2	3	3	3	6	1	2	0	0	1	-17	3PT%	0-2	0.0%
24	Maya Jones	F	25:53	2-9	0-4	1-2	1	1	2	3	1	5	0	4	2	1	2	-24	FT%	1-2	50%
30	Tatyana Hill	F	24:36	4-7	0-0	2-3	2	4	6	3	5	10	1	3	4	0	0	-2	2 nd FG%	0-9	0.0%
4	Jasmyne Harris	G	25:20	3-10	0-5	1-4	0	2	2	5	4	7	0	3	1	2	0	-19	3PT%	0-3	0.0%
23	Julia Blackshell-Fair	G	25:17	1-3	0-0	1-2	0	2	2	1	1	3	3	4	2	0	1	-17	FT%	1-4	25%
5	Dymond Gladney		23:14	1-5	0-0	0-0	0	1	1	1	0	2	2	2	1	0	1	-23	3rd FG%	3-13	23.1%
1	Bria Patterson		21:18	1-1	1-1	0-0	0	4	4	2	0	3	1	2	1	1	0	-24	3PT%	0-6	0.0%
22	Keasja Peace		18:53	1-6	0-3	0-0	0	3	3	1	1	2	0	3	0	1	0	-29	FT%	2-4	50%
44	Jazmaine Lewis		01:45	0-0	0-0	0-0	0	0	0	1	0	0	0	0	0	0	0	0	4th FG%	5-14	35.7%
Tear	n						1	2	3			0		0					3PT%	2-6	33.3%
Tota	ls			15-48	2-17	6-13	5	21	26	20	15	38	8	23	11	5	5	-31	FT%	2-3	66.7%
					•		•			•			Т	echr	nical	Fou	ls::N	IONE	GM FG%	15-48	31.3%
																			3PT%	2-17	11.8%
																			FT%	6-13	46.2%
																			Dear	Ball Reb	ounds: 4, 0
	rie Teels CO		Da.																		

																		Dead	Ball Rebo	un
Georg	jia Tech - 69	Re	cord: 1-	0																
			FG	3P	FT	Re	bou	nds	Fo	uls	TP	AS	то	ст	Blo	cks	+/-	Shootii	ng By Pe	ric
NO.	Name	Min	M-A	M-A	M-A	OR	DR	TOT	PF	FD	11	AS	10	31	BS	BA	+/-	1st FG%	6-14	
13	Lorela Cubaj F	29:53	3-10	0-1	1-4	3	6	9	4	6	7	1	7	1	2	0	21	3PT%	2-4	
20	Nerea Hermosa C	08:39	1-2	0-0	2-4	2	1	3	4	2	4	1	3	0	0	0	5	FT%	2-5	
31	Lotta-Maj Lahtinen G	34:58	7-14	1-5	1-1	6	2	8	1	2	16	4	0	2	1	1	31	2 nd FG%	11-20	
33	Francesca Pan G	35:15	8-16	6-11	2-2	3	4	7	0	2	24	2	1	3	1	0	23	3PT%	2-6	
41	Kierra Fletcher G	28:30	3-8	0-0	3-4	3	4	7	3	4	9	3	4	0	0	0	8	FT%	2-3	
4	Anne Francoise Diouf	28:13	1-5	0-0	0-0	1	5	6	1	1	2	0	1	1	0	1	25	3rd FG%	3-17	
2	Jasmine Carson	21:42	2-10	0-2	1-3	2	2	4	0	3	5	0	1	2	0	3	21	3PT%	2-6	
12	Kondalia Montgomery	12:16	0-0	0-0	0-0	0	0	0	2	0	0	0	3	1	0	0	21	FT%	3-6	
00	Daijah Jefferson	04:38	0-0	0-0	0-0	0	2	2	0	0	0	0	0	0	1	0	1	4th FG%	6-15	
3	Sarah Bates	01:58	1-1	0-0	0-0	0	1	1	0	0	2	0	0	0	0	0	2	3PT%	1-3	
Tear	n					2	4	6			0		0					FT%	3-4	
Tota	ls		26-66	7-19	10-18	22	31	53	15	20	69	11	20	10	5	5	31	GM FG%	26-66	-

	HOU	GaT										
D			Points from	HOU	GaT	Pe	rio	d b	v Pe	riod	Sco	rina
Biggest lead	7 (1 st 6:33)	32 (4 th 8:28)	Turnovers	12	25		T	1st	2nd	3rd	4th	TOT
Best Scoring Run	6(4th 4:02)	17(2 nd 0:42)	Paint	24	30		+				Ė	
Lead Changes		1	Second Chance	5	12	HC	U	15	1	8	14	38
Times Tied		0	Fast Breaks	3	14	_	_	10	26		4.0	
Time with Lead	09:01	30:12	Bench	7	9	Gè	•	10	20	11	10	69

GAME #2: GEORGIA TECH 89, GRAMBLING 42



oram	bling State - 42	_	Ke	cord: 0		_	_		-	-		_	_		_			_			
				FG	3P	FT			ınds			TP	ΔS	то	ST		cks	+/-		ng By Pe	
NO.	Name		Min	M-A	M-A	M-A	OR	DR	TOT	PF	FD				٠.	BS	BA	٠,	1st FG%	6-12	50.0%
33	Kailyn Gideon	С	04:53	0-0	0-0	0-0	0	0	0	4	0	0	0	1	0	0	0	-13	3PT%	3-6	50.0%
3	Brandi Washington	G	25:05	0-4	0-3	2-2	0	1	1	1	1	2	0	2	0	1	1	-38	FT%	4-4	1009
11	Ariel Williams	G	33:16	2-9	2-5	2-2	2	4	6	1	1	8	3	3	0	1	1	-36	2 nd FG%	1-10	10.09
12	Justice Coleman	G	30:08	5-11	2-5	1-2	1	1	2	0	5	13	1	1	0	0	2	-33	3PT%	0-5	0.09
15	Candice Parramore	G	29:42	3-9	2-5	0-0	0	1	1	2	1	8	3	7	1	0	0	-32	FT%	1-4	25%
30	Jemiah Harrison		18:55	3-4	0-0	1-1	1	3	4	2	2	7	0	2	0	1	0	-11	3rd FG%	5-10	50.09
23	Mylashia Yancy		17:52	0-3	0-1	0-2	1	2	3	1	1	0	2	0	0	0	1	-15	3PT%	2-4	50.09
1	Jasmine Forte		11:55	2-3	0-0	0-2	0	2	2	3	2	4	0	1	0	1	0	-21	FT%	1-1	1009
5	Markisha Body		09:52	0-1	0-1	0-0	0	1	1	0	1	0	1	1	0	0	0	-14	4th FG%	3-13	23.19
24	Alexis Vaughn		04:58	0-0	0-0	0-0	0	0	0	0	0	0	0	0	0	0	0	-9	3PT%	1-5	20.09
25	Madison Connally-Banks		04:17	0-0	0-0	0-0	1	0	1	1	0	0	0	1	0	0	0	-2	FT%	0-2	0%
2	Taelor Willard		09:07	0-1	0-0	0-0	0	0	0	1	0	0	0	2	0	0	0	-11	GM FG%	15-45	33.39
Tear	n						1	2	3			0		1					3PT% FT%	6-20 6-11	30.09
Tota	ls			15-45	6-20	6-11	7	17	24	16	14	42	10	22	1	4	5	-47		Ball Rebo	
							_						-	ach	nion	For	ıle: N	IONE	Dead	Dali Neuc	Julius. J

Georg	gia Tech - 89		Re	cord: 2	2-0																
				FG	3P	FT	Re	bou	nds	Fo	uls	ΤD	40	то	ст	Blo	cks	+/-	Shooti	ng By P	eriod
NO.	Name		Min	M-A	M-A	M-A	OR	DR	TOT	PF	FD	IP	AS	10	31	BS	BA	+/-	1st FG%	8-18	44.4%
13	Lorela Cubaj	F	30:38	5-11	0-0	4-4	5	3	8	1	4	14	1	0	2	3	1	32	3PT%	1-6	16.7%
20	Nerea Hermosa	С	25:25	5-6	0-0	5-6	1	4	5	2	4	15	3	0	3	0	0	37	FT%	3-4	75%
31	Lotta-Maj Lahtinen	G	25:11	2-10	2-6	2-2	3	1	4	2	0	8	6	1	0	0	3	35	2nd FG%	9-17	52.9%
33	Francesca Pan	G	28:31	7-17	3-11	0-0	0	2	2	1	2	17	3	1	0	1	0	31	3PT%	1-5	20.0%
41	Kierra Fletcher	G	31:01	5-6	0-0	3-4	5	3	8	0	3	13	7	1	6	0	0	38	FT%	4-4	100%
2	Jasmine Carson		20:17	5-10	1-5	0-0	1	1	2	2	0	11	1	0	1	1	0	20	3rd FG%	7-16	43.8%
4	Anne Francoise Diouf		11:59	1-2	0-0	0-0	1	4	5	4	0	2	1	0	0	0	0	9	3PT%	3-7	42.9%
12	Kondalia Montgomery		04:30	0-0	0-0	0-0	0	1	1	0	0	0	1	1	0	0	0	2	FT%	7-8	87.5%
00	Daiiah Jefferson		11:58	2-3	0-0	2-2	2	1	3	2	2	6	0	1	1	0	0	16	4th FG%	9-18	50.0%
3	Sarah Bates		10:30	1-4	1-3	0-0	0	1	1	0	1	3	0	0	1	0	0	15	3PT%	2-7	28.6%
Tear	n						1	1	2			0		0					FT%	2-2	100%
Tota				33.60	7-25	16-18	10	22	41	1/1	16	89	23	5	14	5	4	47	GM FG%	33-69	47.8%
1010	ii o			33-03	1-23	10-10	10	22	71	17	10	03				-	-	_	3PT%	7-25	28.0%
													Т	echr	nical	Fou	is: N	ONE	FT%	16-18	88.9%

	GSU	GaT		
			Points from	GSI
		47 (4 th 1:13)		6
Best Scoring Run	10 (1st 2:33)	15 (2 nd 2:27)	Paint	16
Lead Changes		2	Second Chance	0
Times Tied		1	Fast Breaks	4
Time with Lead	01:06	37:35	Bench	11

oints from	GSU	GaT	Perio	od b	y Pe	riod	Sco	oring
urnovers	6	24		1st	2nd	3rd	4th	TOT
aint	16	42	GSU	40	٠	40	7	42
econd Chance	0	17	GSU	19	3	13	1	42
ast Breaks	4	17	GaT	20	22	24	22	89
lench	11	22	Gai	20	23	24	22	09

GAME #3: GEORGIA TECH 73, GEORGIA 40

Time with Lead 09:01 30:12



Official Basketball Box Score - Final **Georgia Tech at Georgia** 11/17/19 Stegeman Odiseum, Albens 2019-20 Women's Basketbal

Game Time: 2:02 PM Game Duration: 1:43 Attendance: 3,362

Officials: Beverly	Roberts.	Angelica	Suffren.	Jennifer	Rezac

			FG	3P	FT	Re	bou	nds	Fo	uls	ТР	40	то	СТ	Blo	cks	+/-	Shooti	ng By P	ariod
Name		Min	M-A	M-A	M-A	OR	DR	TOT	PF	FD	IP	AS	10	51	BS	BA	+/-	1st FG%	2-17	11.89
Lorela Cubaj	F	34:52	4-7	1-2	0-0	3	5	8	3	3	9	3	0	0	3	0	31	3PT%	1-6	16.79
Nerea Hermosa	С	18:49	1-6	0-0	0-0	1	2	3	3	0	2	0	0	1	2	1	1		3-4	75%
Lotta-Maj Lahtinen	G	32:31	4-9	2-4	1-2	2	1	3	3	1	11	0	0	0	0	0	26	2 nd FG%	8-14	57.19
Francesca Pan	G	32:12	6-12	4-6	4-4	0	7	7	3	4	20	1	4	0	1	0	26	3PT%	3-3	100.09
Kierra Fletcher	G	37:54	7-16	1-2	1-1	3	4	7	1	2	16	7	3	2	1	1	31			66.79
Anne Francoise Diouf		13:35	0-2	0-1	0-2	1	5	6	0	1	0	0	1	1	2	0	16	3rd FG%	9-19	47.49
Jasmine Carson		23:52	5-9	4-5	1-2	0	1	1	1	1	15	1	0	0	0	1	28	3PT%	3-5	60.09
Daijah Jefferson		02:05	0-0	0-0	0-0	0	0	0	0	1	0	0	0	0	0	0	2			09
Sarah Bates		02:05	0-1	0-1	0-0	0	0	0	0	0	0	0	0	0	0	0	2			66.79
Kondalia Montgomery		02:05	0-0	0-0	0-0	0	0	0	0	1	0	0	1	0	0	0	2			71.49
						1	3	4			0		1				\exists			1009
s			27-62	12-21	7-11	11	28	39	14	14	73	12	10	4	9	3	33			43.59 57.19
														nical	Fou	ls: N	ONE	5P1% FT%	7-11	63.69
	Nerea Hermosa Lotta-Waj Lahtinen Francesca Pan Kierra Fletcher Anne Francoise Diouf Jasmine Carson Daijah Jefferson Sarah Bates Kondalia Montgomery	Nerea Hermosa C cotta-Maj Lahtinen G Francesca Pan G Kierra Fletcher G Kierra Fletcher Diouf Jasmine Carson Daijah Jefferson Sarah Bates Kondala Montgomery	Nerea Hermosa C 18.49 Lotta-Mej Lahtlinen G 32:31 Francesca Pan G 32:12 Gierra Fletcher G 37:54 Anne Francoise Diouf 23:52 Jasmine Carson 23:52 Jagiah Jefferson 92:05 Sarah Bates 02:05 Kondala Montgomery 02:05	Nerea Hermosa C 1849 1.6 Lotta-Mg Lathinen G 32:31 4-9 Franciesca Pan G 32:12 6-12 Gierra Fletcher G 37:54 7-16 Anne Francoise Diouf 13:55 5-2 Jasmine Carson 23:52 5-9 Japaijah, Jefferson 02:05 0-0 Sarah Bates 02:05 0-0 Archadla Montgomery 02:05 0-0	Nerea Hermosa C 1849 1-6 0-0 Lotta-Mg Lahtinen G 32:31 4-9 2-4 Francesca Pan G 32:12 6-12 4-6 Gerra Fletcher G 37:54 7-16 1-2 Arne Francise Diouf 13:35 0-2 0-1 1-2 Jasmine Carson 23:52 5-9 4-5 Jagiah, Leiferson 02:05 0-0 0-0 Sarah Bates 02:05 0-1 0-1 Kondala Montgomery 02:05 0-0 0-0	Nerea Hermosa C 1849 1-6 0-0 0-0 Lotta-Mg Lahtinen G 32:31 4-9 2-4 1-2 Francesca Pan G 32:12 6-12 4-8 4-4 Gerra Fletcher G 37:54 7-16 1-2 1-1 Arne Francoise Diouf 13:35 0-2 0-1 0-2 1-2 Jasmine Carson 23:52 5-9 4-5 1-2 2-1 Jasim Le Garson 02:05 0-0 0-0 0-0 0-8 0-8 Sarah Bates 02:05 0-1 0-1 0-0 0-0 0-0 Kondala Montgomery 02:05 0-1 0-0 0-0 0-0 0-0	Nerea Hermosa C 18:49 1-8 0-0 0-0 1.2 Lotta-Mg Lathtinen G 32:31 4-9 2-4 1-2 2 Francesca Pan G 32:12 6-12 4-8 4-4 0 Gerra Fletcher G 37:54 7-16 1-2 1-1 1-2 Arme Francoise Diouf 13:35 6-2 0-1 0-2 1 2-1 1-2 1-2 Jasmine Carson 23:55 6-9 4-5 1-2 0 </td <td>Nerea Hermosa C 1849 1-8 0-0 0-0 1-2 0-0 0-0 1-2 0-0 0-0 1-2 0-0 0-0 0-0 1-2 0-0 0-0 0-0 0-0 0-0 0-0 0-0 0-0 0-0 0</td> <td> Nereal Hermosa C 18:49 1-46 0-0 0-0 1 2 3 3 3 3 3 3 3 3 3 </td> <td>Nerea Hermosa C 1849 1.6 0.0 0.0 1.2 3.3 3. 3. 2. 0.ta-Mg Lahimen G 32:31 4-9 2.4 1.2 2 1.3 3. 3. 2. 0.ta-Mg Lahimen G 32:31 6-12 4-1 2 2 1.3 3. 3. 2. 0.ta-Mg Lahimen G 32:312 6-12 4-6 4-4 0.7 7. 3. 6. 6. 7. 6. 7. 7. 3. 6. 7. 7. 3. 6. 7. 7. 3. 6. 7. 7. 7. 3. 6. 7. 7. 3. 6. 7. 7. 7. 7. 7. 7. 7. 7. 7. 7. 7. 7. 7.</td> <td>Nereal Hermosa C 1849 1-6 0-0 0-0 1 2 3 3 0 0-0 0-0 1 2 3 3 3 0 0-</td> <td>Nereal Hermosa C 1849 4-8 0-0 0-0 12 3 3 0 2 0 0 0 1 2 3 3 0 2 0 0 0 0 1 2 3 3 0 2 0 0 0 0 0 0 0 0</td> <td>Nerea Hermosa C 18:49 1-6 0-0 0-0 0-0 1 2 1 3 3 0 0 1 2 0 0 0 0 0 0 0 0 0 0 0 0 0 0 0 0</td> <td>Nerea Hermosa C 18:49 1-6 0-0 0-0 1-2 2 3 3 3 0 2 2 0 0 0 0 0 0 0 0 1 3 3 3 0 0 2 0 0 0 0 0 0 0 0 0 0 0 0 0 0</td> <td>Nerea Hermosa C 18:49 1-6 0-0 0-0 1 2 3 3 0 2 0 0 0 0 1 0 0 0 0 0</td> <td>Nerea Hermosa C 1849 1-6 0-0 0-0 1 2 3 3 0 2 0 0 0 1 2 2 2 2 0 0 0 1 2 2 2 0 0 0 1 2 2 2 2 2 2 2 2 2</td> <td>Nerea Hermosa C 1849 1-8 0.0 0.0 1 2 3 3 0 0 2 0 0 1 2 2 1 0 0 0 0 0 0 0 0 0 0 0</td> <td>Nerea Hermosa C 1849 4-8 0-0 0-0 12 3 3 0 2 0 0 1 1 2 1 2 0 1 0 1 0 0 0 0 0 0 0</td> <td> Series Hermoss C 1849 1-8 C-0 C-0 C-0 1 2 3 3 0 2 0 0 1 2 1 1 1 1 1 1 1 1</td> <td> Verea Hermose C 1848 1-6 0-0 0-0 1 2 3 3 0 2 0 0 0 1 2 1 1 1 1 1 1 1 1</td>	Nerea Hermosa C 1849 1-8 0-0 0-0 1-2 0-0 0-0 1-2 0-0 0-0 1-2 0-0 0-0 0-0 1-2 0-0 0-0 0-0 0-0 0-0 0-0 0-0 0-0 0-0 0	Nereal Hermosa C 18:49 1-46 0-0 0-0 1 2 3 3 3 3 3 3 3 3 3	Nerea Hermosa C 1849 1.6 0.0 0.0 1.2 3.3 3. 3. 2. 0.ta-Mg Lahimen G 32:31 4-9 2.4 1.2 2 1.3 3. 3. 2. 0.ta-Mg Lahimen G 32:31 6-12 4-1 2 2 1.3 3. 3. 2. 0.ta-Mg Lahimen G 32:312 6-12 4-6 4-4 0.7 7. 3. 6. 6. 7. 6. 7. 7. 3. 6. 7. 7. 3. 6. 7. 7. 3. 6. 7. 7. 7. 3. 6. 7. 7. 3. 6. 7. 7. 7. 7. 7. 7. 7. 7. 7. 7. 7. 7. 7.	Nereal Hermosa C 1849 1-6 0-0 0-0 1 2 3 3 0 0-0 0-0 1 2 3 3 3 0 0-	Nereal Hermosa C 1849 4-8 0-0 0-0 12 3 3 0 2 0 0 0 1 2 3 3 0 2 0 0 0 0 1 2 3 3 0 2 0 0 0 0 0 0 0 0	Nerea Hermosa C 18:49 1-6 0-0 0-0 0-0 1 2 1 3 3 0 0 1 2 0 0 0 0 0 0 0 0 0 0 0 0 0 0 0 0	Nerea Hermosa C 18:49 1-6 0-0 0-0 1-2 2 3 3 3 0 2 2 0 0 0 0 0 0 0 0 1 3 3 3 0 0 2 0 0 0 0 0 0 0 0 0 0 0 0 0 0	Nerea Hermosa C 18:49 1-6 0-0 0-0 1 2 3 3 0 2 0 0 0 0 1 0 0 0 0 0	Nerea Hermosa C 1849 1-6 0-0 0-0 1 2 3 3 0 2 0 0 0 1 2 2 2 2 0 0 0 1 2 2 2 0 0 0 1 2 2 2 2 2 2 2 2 2	Nerea Hermosa C 1849 1-8 0.0 0.0 1 2 3 3 0 0 2 0 0 1 2 2 1 0 0 0 0 0 0 0 0 0 0 0	Nerea Hermosa C 1849 4-8 0-0 0-0 12 3 3 0 2 0 0 1 1 2 1 2 0 1 0 1 0 0 0 0 0 0 0	Series Hermoss C 1849 1-8 C-0 C-0 C-0 1 2 3 3 0 2 0 0 1 2 1 1 1 1 1 1 1 1	Verea Hermose C 1848 1-6 0-0 0-0 1 2 3 3 0 2 0 0 0 1 2 1 1 1 1 1 1 1 1

Georg	jia - 40		Re	cord: 2-	1																
				FG	3P	FT	Re	bou	nds	Fo	uls	TD	40	то	СТ	Blo	cks	+/-	Shoo	ting By P	eriod
NO.	Name		Min	M-A	M-A	M-A	OR	DR	TOT	PF	FD	IP	AS	10	31	BS	BA	T/-	1st FG%	6-11	54.59
3	Stephanie Paul	F:	28:19	4-7	0-0	0-1	0	4	4	3	1	8	0	1	0	0	3	-14	3PT%	1-1	100.09
14	Jenna Staiti	C	23:15	3-12	1-3	0-0	3	6	9	3	1	7	0	1	0	2	1	-6	FT%	0-1	09
2	Gabby Connally	G	33:16	4-8	0-0	3-4	0	2	2	3	6	11	2	4	2	0	1	-25	2 nd FG%	6-14	42.99
10	Caitlin Hose	G:	20:23	0-4	0-1	0-0	0	5	5	1	1	0	0	2	0	0	1	-14	3PT%		0.09
23	Que Morrison	G	30:17	1-5	0-1	0-0	3	4	7	0	1	2	1	4	1	0	1	-17	FT%	1-2	509
11	Maya Caldwell		32:06	1-6	0-3	0-0	1	0	1	2	0	2	1	2	1	0	1	-36	3rd FG%		20.09
20	Jordan Isaacs		02:59	0-0	0-0	0-0	0	0	0	1	0	0	0	1	0	0	0	-8	3PT%		0.09
35	Javvn Nicholson		04:33	1-1	0-0	0-0	1	0	1	0	0	2	1	0	0	0	0	-12	FT%	2-6	33.39
22	Malury Bates		18:08	3-7	0-0	0-4	1	3	4	0	4	6	1	1	0	1	1	-25	4th FG%		22.29
1	Chloe Chapman		06:44	1-3	0-0	0-0	0	0	0	1	0	2	0	1	0	0	0	-8	3PT%		0.09
Tean	1						1	2	3			0		2					FT%	0-0	09
Tota	s			18-53	1-8	3-9	10	26	36	14	14	40	6	19	4	3	9	-33	GM FG%	18-53	34.09
. 544				00	. 0	- 0							_	_	_	_		IONE	3PT% FT%	1-8 3-9	12.59
																			Dea	d Ball Reb	ounds: 3.

	GT	UGA
Biggest lead	33 (4 th 1:13)	12 (1 st 2:51)
Best Scoring Run	12 (4 th 4:38)	8 (1 st 2:51)
Lead Changes	3	3
Times Tied		3
Time with Lead	23:59	13:54

Points from	GT	UGA	Perio	od b	y Pe	riod	Sco	oring
Turnovers	27	5		1st	2nd	3rd	4th	TOT
Paint	22	26		-			-	
Second Chance	8	8	GT	8	21	21	23	73
Fast Breaks	9	2	UGA	40	40	^	^	40
Bench	15	12	UGA	13	13	ю	8	40

GAME #4: GEORGIA TECH 69, GEORGIA STATE 28



Official Basketball Box Score - Final Georgia State at Georgia Tech 11/20/19 McCarrish Pavilion, Atlanta, GA Georgia Tech vs. Georgia State

Seorgia State - 28		Re	cord:	0-3																
			FG	3P	FT	Re	bou	nds	Fo	uls	TP	۸۵	то	ет	Blo	cks	+/-	Shooti	ng By P	eriod
NO. Name		Min	M-A	M-A	M-A	OR	DR	TOT	PF	FD	11-	~	10	31	BS	BA	+/-	1st FG%	1-14	7.1%
30 Shaq Miller-McCray	С	25:20	0-4	0-0	0-0	5	7	12	4	1	0	2	1	2	3	0	-12	3PT%	1-5	20.0%
1 Moriah Taylor	G	12:45	0-3	0-1	0-0	1	0	1	2	0	0	0	0	1	0	1	-25	FT%	2-8	25%
10 Kamryn Dziak	G	18:40	0-4	0-4	0-0	0	0	0	2	0	0	0	3	0	0	0	-27	2 nd FG%	2-15	13.3%
13 Jada Lewis	G	27:02	2-7	1-4	1-2	0	2	2	2	2	6	0	2	1	0	0	-22	3PT%	0-4	0.0%
32 Taylor Henderson	G	23:51	2-8	0-1	2-2	1	0	1	0	1	6	0	2	0	0	1	-22	FT%	2-2	100%
2 Kennedy Powell		08:58	1-2	1-2	0-0	0	0	0	0	0	3	0	0	0	0	0	-5	3rd FG%	3-12	25.0%
4 Joelle Johnson		17:10	0-7	0-2	2-4	1	2	3	0	2	2	0	0	1	0	1	-18	3PT%	1-6	16.7%
11 Taylor Hosendove		17:38	2-5	0-1	2-6	2	2	4	2	6	6	2	6	0	0	0	-9	FT%	1-2	50%
12 Tehya Lyons		16:31	2-5	1-3	0-2	0	0	0	1	1	5	1	1	0	0	0	-5	4 th FG%	3-13	23.1%
15 Madison Ervin		19:13	0-2	0-1	0-2	0	0	0	0	2	0	0	1	0	0	0	-31	3PT%	1-5	20.0%
33 Rakeah Williams		11:37	0-6	0-0	0-0	1	0	1	2	1	0	0	1	0	0	1	-25	FT%	2-6	33.3%
5 Emma Drash		01:15	0-1	0-1	0-0	0	0	0	0	0	0	0	0	0	0	1	-4	GM FG%	9-54	16.7%
Team						1	3	4			0		2					3PT% FT%	3-20 7-18	15.0% 38.9%
Totals			9-54	3-20	7-18	12	16	28	15	16	28	5	19	5	3	5	-41			30.9% ounds: 7. 2
												_	Tech	nica	l For	le: N	ONE	Dead	Jan I Ve Di	Julius. 1, 2

														ecil	licai	Fou	15. IV	OINE				
eor	gia Tech - 69		Re	cord: 4	-0																	
				FG	3P	FT	Re	bou	nds	Fo	uls	7.0	•	то	0 T	Blo	cks	+/-	ΙГ	Shooti	ng By Pe	priod
10.	Name		Min	M-A	M-A	M-A	OR	DR	TOT	PF	FD	IP	AS	10	51	BS	BA	+/-	1	st FG%	8-18	44.
13	Lorela Cubaj	F	26:32	5-11	1-3	1-2	2	10	12	4	3	12	3	0	4	0	0	28		3PT%	2-4	50.
20	Nerea Hermosa	С	25:43	3-7	0-0	0-0	2	7	9	2	0	6	4	3	2	1	0	23		FT%	0-0	
31	Lotta-Maj Lahtinen	G	27:17	2-4	0-0	1-2	3	4	7	2	2	5	2	0	0	0	1	31	2	nd FG%	6-16	37.
33	Francesca Pan	G	26:21	4-12	0-5	1-2	1	5	6	1	2	9	4	2	0	1	0	25		3PT%	3-8	37.
41	Kierra Fletcher	G	26:52	3-4	0-0	1-2	0	2	2	2	2	7	4	2	0	0	0	24		FT%	1-2	5
2	Jasmine Carson		27:47	8-11	4-6	1-1	3	3	6	0	2	21	1	3	3	0	0	29	3	rd FG%	7-14	50.
4	Anne Francoise Diouf		17:39	1-5	0-0	0-0	3	3	6	2	1	2	1	2	0	1	1	25		3PT%	0-1	0.
00	Daijah Jefferson		09:51	1-3	0-0	0-0	0	1	1	2	0	2	1	1	0	2	1	7	Ш	FT%	3-6	5
3	Sarah Bates		06:40	1-2	0-1	2-4	0	0	0	1	2	4	0	0	1	0	0	6	4	th FG%	7-11	63.
12	Kondalia Montgomery		05:18	0-0	0-0	1-2	0	0	0	0	1	1	1	0	0	0	0	7		3PT%	0-2	0.
ear	n						1	0	1			0		3						FT%	4-7	57.
ota				28-59	5-15	8-15	15	35	50	16	15	69	21	16	10	5	3	41	G	M FG% 3PT%	28-59 5-15	47. 33.
													Т	ech	nical	Fou	le: N	ONE	ш	ET%	9.15	53

	GSU	GaT									
Diament land			Points from	GSU	GaT	Per	iod l	oy Pe	riod	Sco	oring
		41 (4 th 0:21)		6	22		1st	2nd	3rd	4th	TOT
Best Scoring Run	6 (3 rd 9:44)	13 (2 nd 5:59)	Paint	8	36			\vdash			
Lead Changes		0	Second Chance	0	11	GS	J 5	6	8	9	28
Times Tied		0	Fast Breaks	4	8	Gai		40		•	-00
Time with Lead	00:00	39:48	Bench	16	30	Ga	T 18	16	17	18	69



GAME #5: GEORGIA TECH 79, SETON HALL 54



Seton Hall at Georgia Tech 1/28/19 Gateway Christian, Bimini, Bahams 2019-20 Women's Basketball

Game Time: 11:15 PM Game Duration: 1:45

31.3% 0.0%

20.0% 40%

66.7% 100.0% 0% 60.0% 25.0% 81.8% 49.2% 28.6% 68.2%

				FG	3P	FT	Re	ebou	nds	Fo	uls					Blo	cks	,	Shoot	ing By P	eriod
NO.	Name		Min	M-A	M-A	M-A	OR	DR	TOT	PF	FD	TP	AS	то	51	BS	BA	+/-	1st FG%	5-16	31.3%
34	Selena Philoxy	F	25:37	1-5	0-0	0-0	2	10	12	4	2	2	2	5	2	0	0	-5	3PT%	1-5	20.0%
0	Barbara Johnson	G	25:20	3-8	0-2	0-0	1	2	3	0	1	6	0	3	1	0	0	-17	FT%	0-0	0%
3	Lauren Park-Lane	G	26:53	2-5	0-1	2-4	0	0	0	3	5	6	2	1	1	0	0	-16	2 nd FG%	4-12	33.3%
10	Alexis Lewis	G	33:53	5-12	4-8	0-0	2	4	6	0	2	14	0	2	3	0	0	-21	3PT%	2-5	40.0%
25	Desiree Elmore	G	30:18	4-12	0-0	6-8	1	2	3	4	5	14	0	1	1	0	0	-12	FT%	4-6	66.7%
4	Jocelyn Jones		02:26	0-0	0-0	0-0	0	0	0	2	0	0	0	2	0	0	0	-3	3rd FG%	6-15	40.0%
5	Mya Jackson		24:34	2-6	1-4	0-0	1	0	1	3	1	5	0	3	0	0	0	-21	3PT%	1-4	25.0%
1	McKenna Hofschild		08:27	1-5	0-2	1-2	0	0	0	1	1	3	2	1	0	0	0	-4	FT%	3-4	75%
21	Jasmine Smith		11:31	1-3	0-0	0-1	0	1	1	1	1	2	0	1	0	0	0	-10	4th FG%	5-18	27.8%
31	Alexia Allesch		04:22	1-2	0-0	0-0	2	0	2	1	0	2	0	0	0	0	1	-7	3PT%	1-5	20.0%
23	Victoria Keenan		03:36	0-2	0-2	0-0	0	1	1	0	0	0	0	0	1	0	0	-5	FT%	2-5	40%
33	Kailah Harris		03:03	0-1	0-0	0-0	1	0	1	0	0	0	0	0	0	0	0	-4	GM FG%	20-61	32.8%
Tear	n						1	1	2	1 -		0		0				٦	3PT%	5-19	26.3%
Tota	ls			20-61	5-19	9-15	11	21	32	19	18	54	6	19	9	0	1	-25	FT%	9-15	60.0%
													Т	echr	nical	Fou	ls::N	ONE	Dead	Ball Rebi	ounds: 2,

Georg	ia Tech - 79		Re	cord: 5-	0																
	,			FG	3P	FT	Re	ebou	nds	Fo	uls		AS		0 T	Blo	cks		Shootii	ng By P	eri
NO.	Name		Min	M-A	M-A	M-A	OR	DR	тот	PF	FD	IP	AS	10	51	BS	ВА	+/-	1st FG%	5-16	
13	Lorela Cubaj	F	30:13	8-13	0-2	0-1	2	10	12	3	1	16	7	2	3	0	0	22	3PT%	0-3	
20	Nerea Hermosa	C	27:43	6-9	0-0	0-0	3	4	7	2	2	12	2	4	0	0	0	12	FT%	4-6	
31	Lotta-Maj Lahtinen	G	26:44	3-10	1-4	5-6	2	2	4	3	6	12	0	0	1	0	0	16	2 nd FG%	6-15	
33	Francesca Pan	G	24:28	4-10	1-3	7-7	1	2	3	2	4	16	2	1	2	0	0	21	3PT%	1-5	
41	Kierra Fletcher	G	32:03	3-4	0-0	2-4	1	5	6	1	3	8	4	3	0	0	0	14	FT%	2-5	
2	Jasmine Carson		21:20	3-8	1-4	0-0	0	4	4	1	1	7	2	3	1	0	0	16	3rd FG%	10-15	
4	Anne Francoise Diouf		14:34	1-3	0-0	1-2	2	2	4	1	1	3	0	2	0	1	0	14	3PT%	2-2	1
12	Kondalia Montgomery		12:10	0-2	0-0	0-2	0	0	0	2	1	0	1	0	0	0	0	5	FT%	0-0	
00	Daijah Jefferson		07:30	2-2	1-1	0-0	0	0	0	3	0	5	0	1	0	0	0	2	4th FG%	9-15	
3	Sarah Bates		03:15	0-0	0-0	0-0	0	1	1	0	0	0	0	0	0	0	0	3	3PT%	1-4	
Tear	n						0	3	3			0		0					FT%	9-11	
Tota	ls			30-61	4-14	15-22	11	33	44	18	19	79	18	16	7	1	0	25	GM FG%	30-61	
					•								Te	chn	ical	Foul	s::N	ONE	3PT%	4-14	
																			FT%	15-22	
																			Dead	Ball Reb	our

	SHU	GT	Points from	SHU	GT	Peri	ad h	v Do	riod	Con	rina
Biggest lead	2 (1st 7:27)	27 (4 th 0:40)	Turnovers	12	18						TOT
Best Scoring Run	7(2 nd 1:25)	9(3 rd 6:25)	Paint	24	44		-		Ħ		
Lead Changes		2	Second Chance	6	10	SHU	11	14	16	13	54
Times Tied		6	Fast Breaks	17	18	GT	14	4.5	22	00	70
Time with Lead	00:38	33:21	Bench	12	15	GI	14	15	22	20	79

GAME #6: RUTGERS 46, GEORGIA TECH 43

Official Basketball Box Score -- Game Totals -- Final Statistics Rutgers vs Georgia Tech 11/30/19 2:00 pm at Gateway Christian Aca. (Bimini, Bahamas)

Rutgers 46 • 6-1,0-0 Big Ten

ı				Total	. 3-Ptr		Re	boun	ds							
ı	00	Player		FG-FGA	FG-FGA	FT-FTA	Off	Def	Tot	PF	TP	Α	TO	Blk	Stl	Min
	13	Mael Gilles	f	0-4	0-0	1-2	3	6	9	1	1	1	3	0	1	25
	44	Jordan Wallace	С	4-7	0-0	0-0	0	1	- 1	2	8	0	0	1	0	16
	12	Khadaizha Sanders	g	1-7	1-4	1-4	2	1	3	3	4	4	4	0	4	40
	24	Arella Guirantes	g	7-14	0-1	5-9	1	10	11	2	19	3	4	1	2	40
	31	Tekia Mack	g	4-8	0-2	2-5	3	2	5	4	10	1	1	0	2	29
	01	Zipporah Broughton		0-0	0-0	0-0	0	0	0	0	0	0	0	0	0	3
	02	Noga Peleg Pelc		0-2	0-2	0-0	1	2	3	2	0	2	1	0	0	13
	05	Danielle Migliore		0-3	0-3	0-0	0	0	0	0	0	0	0	0	0	6
	15	Maori Davenport		2-4	0-0	0-1	1	4	5	2	4	0	2	1	0	18
	20	Joiya Maddox		0-2	0-2	0-0	0	0	0	0	0	0	0	0	0	7
	22	Tyia Singleton		0-0	0-0	0-0	0	0	0	2	0	0	1	0	0	3
		Team					0	3	3				1_			
		Totals		18-51	1-14	9-21	11	29	40	18	46	11	17	3	9	200
	15	st - FG %: 5-16 31.3% 3FG %: 0-3 0.0% FT %: 1-1 100.0%	2nd: 4-11 0-4 1-7	36.4% 0.0% 14.3%	3rd: 5-14 1-6 0-0	35.7% 16.7% 0.0%	4th	4-10 0-1 7-13		40.0% 0.0% 53.8%	Gam	e: 18 1- 9-	14	35.3% 7.1% 42.9%		Deadbal Rebound 5

Georgia Tech 43 • 5-1,0-0 ACC

- 1			rotai	3-Ptr		Re	Dour	as							
-	00	Player	FG-FGA	FG-FGA	FT-FTA	Off	Def	Tot	PF	TP	Α	TO	Blk	Stl	Min
-	13	Cubaj, Lorela	3-4	0-0	0-3	1	11	12	4	6	2	1	2	1	39
-	20	Hermosa, Nerea	5-9	0-0	3-4	3	4	7	2	13	1	4	0	1	40
-	31	Lahtinen, Lotta-Maj	2-8	1-3	1-2	0	1	- 1	1	6	2	2	0	1	27
-	33	Pan, Francesca	2-16	0-5	3-4	1	5	6	4	7	1	2	- 1	2	37
-	41	Fletcher, Kierra	2-6	0-0	3-6	4	3	7	3	7	3	4	0	0	35
-	02	Carson, Jasmine	2-7	0-2	0-0	0	3	3	2	4	0	2	0	1	21
-	04	Diouf, Anne	0-0	0-0	0-0	1	0	- 1	0	0	0	0	0	0	1
-	12	Montgomery, Kondalia	0-0	0-0	0-0	0	0	0	1	0	0	0	0	0	0+
-		Team				1	1	2							
		Totals	16-50	1-10	10-19	11	28	39	17	43	9	15	3	6	200
	15	st - FG %: 4-16 25.0% 2nd: 6-12 3FG %: 0-4 0.0% 1-1 FT %: 5-8 62.5% 0-1	50.0% 100.0% 0.0%	3rd: 3-9 0-3 0-4	33.3% 0.0% 0.0%	4th	3-13 0-2 5-6		23.1% 0.0% 33.3%	Game	16- 1- 10-	10	32.0% 10.0% 52.6%		Deadball Rebound 3,1

Officials: Maggie Tieman, Natasha Camy, Jules Gallien Technical fouls: Rutgers-None. Georgia Tech-None. Altendance: 150 2019-20 Women's Basketball. Round: 0. Georgia Tech vs Rutgers. Played at .

Score by periods	1st	2nd	3rd	4th	Total
Rutgers	11	9	11	15	46
Georgia Tech	13	13	6	11	43

GAME #7: GEORGIA TECH 60, WISCONSIN 41



Official Basketball Box Score - Final **Wisconsin at Georgia Tech** 12/05/19 McCarrish Pavilion, Atlanta Georgia Tech vs. Wisconsin

Game Time: 7:00 PM Game Duration: 1:51 Attendance: 1.016

7-16 0-3 1-1 5-16 0-1 2-3 7-17 0-2 0-0 7-13 1-2 4-6 26-62 1-8 41.2% 0.0% 0%

53.8% 50.0% 66.7% 41.9% 12.5%

																	01110		<i>y</i>	ur route, Des	Ciria, i c	uu u opui i
Wisc	onsin - 41		Re	cord: 5	-3																	
				FG	3P	FT	Re	bou	nds	Fo	uls	τ.	••	то	0 T	Blo	cks	+/-		Shootin	ng By Pe	riod
NO.	Name		Min	M-A	M-A	M-A	OR	DR	TOT	PF	FD	IP	AS	10	51	BS	BA	+/-	1 st	FG%	2-11	18.2%
14	Abby Laszewski	F	27:03	4-6	0-0	2-2	1	2	3	1	4	10	0	0	0	0	0	-9		3PT%	1-3	33.3%
34	Imani Lewis	F	31:33	3-11	0-0	4-9	1	5	6	2	5	10	1	1	1	0	0	-10		FT%	1-1	100%
3	Suzanne Gilreath	G	16:46	1-4	1-4	0-0	0	1	1	0	0	3	0	0	1	0	1	5	2 nd	FG%	4-11	36.4%
5	Julie Pospisilova	G	25:27	2-7	1-4	0-0	0	3	3	2	1	5	0	2	1	0	0	-4		3PT%	0-3	0.0%
10	Kendra Van Leeuwen	G	25:01	0-4	0-1	0-0	0	2	2	1	1	0	1	3	0	1	0	-17		FT%	6-10	60%
22	Niya Beverley		25:40	2-7	0-2	0-2	0	1	1	0	1	4	1	4	0	0	0	-20	3rc	FG%	4-13	30.8%
30	Sydney Hilliard		23:59	2-4	0-0	1-2	1	3	4	3	1	5	4	2	1	0	2	-18		3PT%	0-3	0.0%
40	Tara Stauffacher		13:43	0-0	0-0	0-0	0	1	1	1	0	0	0	2	1	0	0	-13		FT%	0-0	0%
41	Sara Stapleton		06:36	1-2	0-0	1-1	0	1	1	2	1	3	0	0	0	0	0	-3	4 th	FG%	5-10	50.0%
20	Diamond Bragg		01:31	0-0	0-0	1-2	0	0	0	0	1	1	0	1	0	0	0	-4		3PT%	1-2	50.0%
44	Alex Luehring		01:31	0-0	0-0	0-0	0	0	0	0	0	0	0	0	0	0	0	-4		FT%	2-7	28.6%
13	Sydney Mathiason		00:35	0-0	0-0	0-0	0	0	0	0	0	0	0	0	0	0	0	1	GN	1FG%	15-45	33.3%
15	Kara Crowley		00:35	0-0	0-0	0-0	0	0	0	0	0	0	0	0	0	0	0	1	1	3PT% FT%	2-11 9-18	18.2% 50.0%
Tear	n						2	2	4			0		1					_			
Tota	ıls			15-45	2-11	9-18	5	21	26	12	15	41	7	16	5	1	3	-19		Dead	Ball Rebo	unds: 5, (

eorç	jia Tech - 60		Re	cord: 6-	_		_			_		_	_		_			_	
				FG	3P	FT	Re	bou	nds	Fo	uls	TP	46	то	ет	Blo	cks	+/-	Shootin
NO.	Name		Min	M-A	M-A	M-A	OR	DR	TOT	PF	FD	11	~3	10	31	BS	BA	+/-	1st FG%
13	Lorela Cubaj	F	35:45	4-11	0-0	1-2	1	10	11	4	3	9	3	2	1	2	0	22	3PT%
20	Nerea Hermosa	С	32:55	7-10	0-0	0-0	2	4	6	3	2	14	2	3	1	0	0	27	FT%
31	Lotta-Maj Lahtinen	G	27:13	3-5	0-0	1-1	4	2	6	0	1	7	2	3	1	0	0	13	2 nd FG%
33	Francesca Pan	G	36:35	5-15	0-4	3-5	2	3	5	2	4	13	3	0	1	0	0	22	3PT%
41	Kierra Fletcher	G	32:43	3-6	0-0	2-2	1	4	5	2	2	8	5	1	1	1	0	14	FT%
2	Jasmine Carson		17:48	4-12	1-3	0-0	0	2	2	0	0	9	0	2	0	0	1	5	3rd FG%
4	Anne Francoise Diouf		09:00	0-1	0-0	0-0	3	2	5	3	0	0	0	0	0	0	0	-9	3PT%
12	Kondalia Montgomery		02:56	0-0	0-0	0-0	0	1	1	1	0	0	0	0	0	0	0	2	FT%
3	Sarah Bates		03:25	0-1	0-1	0-0	0	0	0	0	0	0	1	1	0	0	0	1	4th FG%
00	Daijah Jefferson		01:40	0-1	0-0	0-0	0	0	0	0	0	0	0	0	0	0	0	-2	3PT%
Tean	1				•		2	1	3			0		0					FT%
Γota	ls			26-62	1-8	7-10	15	29	44	15	12	60	16	12	5	3	1	19	GM FG% 3PT%
													Т	echi	nical	Fou	ls: N	ONE	FT%

	WIS	GaT
Biggest lead	3 (1st 7:22)	20 (4 th 0:53)
Best Scoring Run	8 (4 th 4:25)	15 (1 st 0:10)
Lead Changes		1
Times Tied		1
Time with Lead	01:56	34:47

oints from	WIS	GaT	Perio	od b	y Pe	riod	Sco	oring
ırnovers	6	19		1st	2nd	3rd	4th	TOT
aint	22	40		•		•	1	
cond Chance	8	16	WIS	6	14	8	13	41
st Breaks	4	4	GaT	45	40	44	40	00
ench	13	٥	Gai	15	12	14	19	60

GAME #8: GEORGIA TECH 63, KENNESAW STATE 47



Official Basketball Box Score - Final Georgia Tech at Kennesaw St. 12/08/19 KSU Convocation Center, Kennesaw 2019-20 Women's Basketbal

Georg	gia Tech - 63		Re	cord: 7	-1																	
				FG	3P	FT	Re	bοι	ınds	Fo	uls	Ŧ	40	то	СТ	Blo	cks	+/-		Shooti	ng By Pe	riod
NO.	Name		Min	M-A	M-A	M-A	OR	DR	TOT	PF	FD	IP	AS	10	31	BS	BA	T/-	1 ^{S1}	FG%	3-15	20.0%
13	Lorela Cubaj	F	36:30	2-7	0-0	4-4	2	3	5	2	2	8	4	4	2	3	0	11		3PT%	1-3	33.3%
20	Nerea Hermosa	С	13:58	0-4	0-0	0-0	0	3	3	1	0	0	0	0	0	1	1	3		FT%	0-0	0%
31	Lotta-Maj Lahtinen	G	35:57	7-14	4-8	0-1	3	6	9	1	2	18	2	3	0	1	0	18	2 ⁿ	FG%	5-16	31.3%
33	Francesca Pan	G	38:06	6-14	3-7	6-7	0	4	4	2	5	21	5	0	1	0	0	18		3PT%	3-6	50.0%
41	Kierra Fletcher	G	40:00	2-5	0-0	3-4	3	6	9	2	6	7	2	2	1	0	1	16		FT%	2-3	66.7%
00	Daijah Jefferson		01:19	0-0	0-0	0-0	0	0	0	0	0	0	0	1	0	0	0	0	3rd	FG%	9-13	69.2%
2	Jasmine Carson		23:50	4-9	1-2	0-0	0	0	0	1	0	9	0	2	1	0	2	18		3PT%	2-4	50.0%
3	Sarah Bates		07:14	0-2	0-2	0-0	0	1	1	0	0	0	0	0	0	0	0	-2		FT%	2-3	66.7%
12	Kondalia Montgomery		03:06	0-0	0-0	0-0	0	0	0	0	0	0	0	0	0	0	0	-2	4th	FG%	4-11	36.4%
Tear	n						4	2	6			0		1						3PT%	2-6	33.3%
Tota	ls			21-55	8-19	13-16	12	25	37	9	15	63	13	13	5	5	4	16		FT%	9-10	90%
. 0.0				2.00	0 10	10 10			٠.	Ü		00				-	•	ONF	GN	/IFG%	21-55	38.2%
														ecni	licai	rou	IS: IN	ONE		3PT%	8-19	42.1%
																				FT%	13-16	81.3%
																				Dead	Ball Rebo	ounds: 3, 1

Kenn	esaw St 47	Re	cord: 5	4														
			FG	3P	FT	Re	bοι	ınds	Fou	ıls	тв	۸۵	то	ет	Blo	cks	+/-	ı
NO.	Name	Min	M-A	M-A	M-A	OR	DR	TOT	PF	FD	11	~3	10	31	BS	BA	+/-	ı
10	Alexis Poole F	29:47	4-8	0-0	3-4	2	8	10	3	4	11	2	4	0	1	3	-6	ı
13	Carlotta Gianolla F	39:32	6-14	0-0	1-2	1	4	5	4	3	13	1	1	1	0	1	-18	ı
0	Amani Johnson G	39:15	4-12	2-4	0-0	1	2	3	4	0	10	5	4	0	0	1	-18	ı
30	Gillian Piccolino G	33:12	3-10	2-4	2-2	3	3	6	2	1	10	1	3	2	1	0	-14	ı
44	Peyton Lewis G	33:46	1-9	1-8	0-0	0	1	1	1	0	3	1	0	0	1	0	-13	ı
14	Simina Avram	08:23	0-0	0-0	0-0	0	1	1	1	0	0	0	0	1	0	0	-5	ı
21	Breanna Hoover	06:04	0-0	0-0	0-0	1	0	1	0	0	0	0	0	0	0	0	-6	ı
11	Kate Head	00:45	0-0	0-0	0-0	0	0	0	0	0	0	0	0	0	0	0	2	ı
33	Lexi Mann	08:11	0-0	0-0	0-0	0	0	0	0	1	0	0	0	0	1	0	-2	ı
Tear	n					1	3	4			0		2					ı
Tota	ls		18-53	5-16	6-8	9	22	31	15	9	47	10	14	4	4	5	-16	

)	1	2	3	4	0	10	5	4	0	0	1	-18	2 nd FG%	3-13	23.1%
2	3	3	6	2	1	10	1	3	2	1	0	-14	3PT%	1-4	25.0%
0	0	1	1	1	0	3	1	0	0	1	0	-13	FT%	1-2	50%
О	0	1	1	1	0	0	0	0	1	0	0	-5	3 rd FG%	7-16	43.8%
О	1	0	1	0	0	0	0	0	0	0	0	-6	3PT%	2-5	40.0%
0	0	0	0	0	0	0	0	0	0	0	0	2	FT%	0-0	0%
0	0	0	0	0	1	0	0	0	0	1	ō	-2	4th FG%	3-11	27.3%
	1	3	4			0		2					3PT%	1-2	50.0%
	9	22	31	15	9	47	10	14	4	4	5	-16	FT%	3-4	75%
2	9	22	31	15	9	47							GM FG%	18-53	34.0%
								Tech	nica	l Fou	ıls: N	NONE	3PT%	5-16	31.3%
													FT%	6-8	75.0%
													Dead	Ball Rebo	ounds: 2, 0
	_		FOL	/ENI	N	_						_			

	GEO	KENN	Points from	CEO	KENN	-			_		_	
Biggest lead	th	et		GEU	VEININ	111	Perio	d by	/Per	lod :	Sco	rıng
		6 (1 st 0:03)		10	2	Т		1st	2nd	3rd	4th	TOT
Best Scoring Run	9 (3 rd 4:57)	11 (1st 0:03)	Paint	22	22	t.						
Lead Changes	1	0	Second Chance	11	7	1	GEO	7	15	22	19	63
Times Tied	4	1	Fast Breaks	7	0		(ENN	40	8	40	10	47
Time with Lead	23:05	12:49	Bench	9	0	ľ	ZEININ	13	0	D	D	47



GAME #9: GEORGIA TECH 87, ETSU 48



Afficial Basketball Box Score - Fin ETSU at Georgia Tech 12/15/19 McCarnish Pavillon, Atlanta Georgia Tech vs. ETSU

Shooting By F
it FG% 9-18
3 FT% 3-7
FT% 1-4
id FG% 9-15
3 FT% 3-4
if FG% 10-17
3 FT% 2-3
FT% 2-3
FT% 3-6
M FG% 33-61
3 FT% 9-17
3 FT% 9-17
Toped FILE Path

2nd FG% 3PT% FT% 3rd FG% 3PT% FT% 4th FG% 3PT% FT% GM FG% 3PT% FT%

50.0% 42.9%

60.0% 66.7% 75%

58.8% 60.0% 66.7% 45.5% 66.7% 50% 54.1% 57.1% 52.9%

etsu	- 48	Re	cord: 3	-9																
			FG	3P	FT	Re	bou	nds	Fo	uls	TD	40	то	ет	Blo	cks	+/-	Shooti	ng By P	eriod
NO.	Name	Min	M-A	M-A	M-A	OR	DR	TOT	PF	FD	112	AS	10	31	BS	BA	- /-	1st FG%	4-11	36.4%
13	Shynia Jackson F	14:24	1-5	0-3	0-0	0	6	6	4	2	2	3	0	0	0	0	-8	3PT%	0-3	0.0%
44	E'Lease Stafford F	11:22	0-3	0-2	0-0	0	0	0	2	0	0	0	1	0	0	0	-15	FT%	1-2	50%
2	Micah Scheetz G	34:07	8-16	1-5	3-4	0	3	3	0	4	20	0	1	1	0	1	-30	2 nd FG%	4-12	33.3%
14	Kaia Upton G	37:29	4-12	0-0	5-9	1	1	2	0	5	13	4	2	2	0	0	-45	3PT%	1-2	50.0%
21	Amaya Adams G	32:54	1-5	0-0	0-0	0	1	1	2	1	2	1	0	2	0	0	-31	FT%	5-10	50%
4	Tijuana Kimbro	27:24	4-9	0-0	0-2	1	5	6	2	3	8	0	2	0	1	0	-20	3rd FG%	4-16	25.0%
3	Arielle Harvey	12:58	0-1	0-0	0-0	0	1	1	0	0	0	0	0	0	0	0	-18	3PT%	0-3	0.0%
22	Cierrah Perdue	14:13	0-1	0-0	0-0	0	0	0	1	0	0	0	1	0	0	0	-16	FT%	1-1	100%
12	Gabby Brown	15:09	1-3	1-1	0-0	0	0	0	1	2	3	0	0	0	0	0	-12	4th FG%	7-16	43.8%
Tear	n					0	0	0			0		1					3PT%	1-3	33.3%
Tota			19-55	2-11	8-15		17	19	12	17	48	8	8	5	1	1	-39	FT%	1-2	50%
lott	iia		13-33	2-11	0-10	-	- 17	10	12	"	40						IONE	GM FG%	19-55	34.5%
													ecn	nicai	FOL	IIS: I	IONE	3PT%	2-11	18.2%
																		FT%	8-15	53.3%
		_																Dead	Ball Rebo	ounds: 5, 2

Geor	gia Tech - 87		Re	cord: 8	-1													
				FG	3P	FT	Re	bou	nds	Fo	uls	Ŧ	40	то	ст	Blo	cks	+/-
NO.	Name		Min	M-A	M-A	M-A	OR	DR	TOT	PF	FD	112	AS	10	31	BS	BA	T/-
13	Lorela Cubaj	F	26:57	8-13	1-1	3-6	3	8	11	3	5	20	3	1	0	1	0	40
20	Nerea Hermosa	С	19:56	3-6	0-0	0-1	3	3	6	2	1	6	0	0	1	0	1	30
31	Lotta-Maj Lahtinen	G	32:43	2-8	2-5	0-0	0	4	4	1	1	6	6	1	1	0	0	41
33	Francesca Pan	G	16:23	2-5	1-3	2-2	1	3	4	2	1	7	4	1	2	0	0	26
41	Kierra Fletcher	G	22:21	2-3	0-0	0-0	2	3	5	4	0	4	4	2	0	0	0	21
2	Jasmine Carson		27:12	10-15	6-8	0-0	0	5	5	0	0	26	2	2	2	0	0	29
4	Anne Francoise Diouf		14:14	1-2	0-0	2-6	3	3	6	2	3	4	0	2	0	0	0	-1
3	Sarah Bates		17:14	2-4	2-4	0-0	0	1	1	2	0	6	1	1	0	0	0	12
00	Daijah Jefferson		13:54	2-4	0-0	0-0	0	4	4	0	0	4	0	1	0	0	0	-2
12	Kondalia Montgomery		09:06	1-1	0-0	2-2	0	0	0	1	1	4	0	0	0	0	0	-1
Tear	n	Ξ					1	2	3	1 -		0		0				
Tota	ıls			33-61	12-21	9-17	13	36	49	17	12	87	20	11	6	1	1	39

	ETS	GaT
Biggest lead	0 (1 st 10:00)	43 (4 th 9:06)
Best Scoring Run	7 (4 th 5:47)	11 (3 rd 0:59)
Lead Changes	-)
Times Tied)
Time with Lead	00:00	39:47

Points from	ETS	GaT	Perio
Turnovers	10	11	1
Paint	32	32	
Second Chance	2	17	ETS
Fast Breaks	8	17	GaT 2
Bench	11	44	Gai

Perio					
	1st	2nd	3rd	4th	TOT
ETS	9	14	9	16	48
GaT	22	25	25	15	87

GAME #10: NO. 11/12 TEXAS A&M 60, GEORGIA TECH 48



Texas A&M at Georgia Tech

31 N Idea Jones F 40,00 3.8 0.0 1.2 7 5 12 0 5 7 1 1 1 0 1 1 2 3 3.3 3.3 3.3 40 Ciora Johnson C 30,10 4.5 0.0 7.8 1 1 2 0 5 7 7 1 1 1 1 0 1 1 2 FF% 4.5 87% 3.3 3.3 3.3 3.4 40 Ciora Johnson C 30,10 4.5 0.0 0.5 1.2 0 4 4 4 15 1 2 2 2 1 0 1 6 1 6 6 6 3 4 4 4 1 1 1 2 3 2 2 1 0 1 6 6 6 6 3 4 4 6 6 6 6 6 6 6 6	Texas	A&M - 60		Red	ord: 10	-1																g
NO. Name					FG	3P	FT	Re	bou	nds	Fo	uls					Blo	cks	,	Shoo	ting By P	eriod
40 Clera Johnson C 30:10 4-5 0-0 7-8 1 1 2 4 4 15 1 1 1 0 12 2 2 1 2 2 2 3 3 2 3 3 2 3 3	NO.	Name		Min	M-A	M-A	M-A	OR	DR	TOT	PF	FD	IP	AS	10	SI	BS	ВА	+/-	1 st FG%	4-10	40.0%
3 Chennedy Carter G 29.59 10.20 0.5 1.2 0 4 4 1 21 2 2 1 0 1 6 2 6 6.3 46.2% 4 Is Maylar Wilson 29.39 2.9 0.1 0.0 2 3 5 2 2 4 3 2 1 0 1 6 2 2 2 3 6.2% 2 Aaliyah Wilson 23.26 4.7 1.2 1.1 1 7 8 0 2 10 0 0 0 3 0 0 2 2 1 Aaliyah Jackson 06.43 0.0 0.0 0.1 0 0 0 0 0 0 0 0 0	31	N'dea Jones	F	40:00	3-8	0-0	1-2	7	5	12	0	5	7	1	1	1	0	1	12	3PT%	1-3	33.3%
4 Shambria Washington G 37.05 0.3 0.1 2.2 0 2 2 0 1 2 3 2 0 0 0 8 8 3PT% 0.4 0.09 11 Kayla Welts G 29.39 2.9 0.1 0.0 2 3 5 2 2 4 3 2 1 0 2 2 2 2 3 2 Aaliyah Wisson 23.26 4.7 1.2 1.1 1 7 8 0 2 10 0 0 0 3 0 2 3 1 Aahlyah Jackson 02.58 0.0 0.0 1.2 0 1 1 0 0 0 0 0 0 0	40	Ciera Johnson	С	30:10	4-5	0-0	7-8	1	1	2	4	4	15	1	1	1	1	0	12	FT%	4-5	80%
11 Kayla Wells G 29.39 2-9 0-1 0-0 2 3 5 2 2 4 3 2 1 0 2 2 2 2 2 4 3 2 2 1 0 0 2 2 2 2 4 3 3 2 1 0 0 2 2 2 2 4 3 3 2 1 0 0 2 2 2 2 4 3 3 2 1 0 0 2 2 2 3 3 5 2 2 2 4 3 3 2 1 0 0 2 2 2 3 3 5 2 2 2 4 3 3 2 1 0 0 2 2 2 3 3 5 2 2 2 4 3 3 2 1 0 0 2 2 2 3 3 5 2 2 2 4 3 3 2 1 0 0 2 2 2 3 3 5 2 3 3 5 2 2 2 4 3 3 2 1 0 0 2 2 2 3 3 5 2 3 3 3 3 2 1 0 0 0 0 0 0 0 0 0 0 0 0 0 0 0 0 0 0	3	Chennedy Carter	G	29:59	10-20	0-5	1-2	0	4	4	4	1	21	2	2	1	0	1	6	2 nd FG%	6-13	46.2%
2 Aallyah Wilson 23:26 4-7 1-2 1-1 1 7 8 0 2 10 0 0 0 0 3 0 23 0 24 1 46.7% 1-1 1 2 1-1 1 7 8 0 0 2 10 0 0 0 0 0 3 0 23 0 24 1 4 1 1 2 1 2 1 1 2 1 2 1 1 2 1 1 1 2 1 1 1 2 1	4	Shambria Washington	G	37:05	0-3	0-1	2-2	0	2	2	0	1	2	3	2	0	0	0	8	3PT9	0-4	0.0%
1 Aahilyah Jackson 02:58 0-0 0-0 1-2 0 1 1 0 1 1 0 0 0 0	11	Kayla Wells	G	29:39	2-9	0-1	0-0	2	3	5	2	2	4	3	2	1	0	2	-2	FT%	5-6	83.3%
12 Chean Rael-Whistit 06:43 0-0 0-0 0-0 0-0 0 0 0 2 0 0 0 0 0 0 0 0	2	Aaliyah Wilson		23:26	4-7	1-2	1-1	1	7	8	0	2	10	0	0	0	3	0	23	3rd FG%	7-15	46.7%
Team 0 2 2 0 0 0 0	1	Aahliyah Jackson		02:58	0-0	0-0	1-2	0	1	1	0	1	1	0	0	0	0	0	-2	3PT%	0-2	0.0%
Totals 23-52 1-9 13-17 11 25 36 12 16 60 10 8 4 4 4 1 12 Technical Fouls: NONE F7% 3-4 75% GM F6% 23-52 44.2% GM F6% 12 10 10 10 10 10 10 10 10 10 10 10 10 10	12	Cheah Rael-Whitsitt		06:43	0-0	0-0	0-0	0	0	0	2	0	0	0	0	0	0	0	3	FT%	1-2	50%
Technical Fouls: NONE FT% 3-4 75% GM F6% 23-52 44.2% GM F6% 1-9 11.1%	Tean	1						0	2	2			0		0					4th FG%	6-14	42.9%
GM FG% 23-52 44.2% 3PT% 1-9 11.1%	Tota	ls			23-52	1-9	13-17	11	25	36	12	16	60	10	8	4	4	4	12	3PT9	6 0-0	0.0%
3PT% 1-9 11.1%														Te	echr	ical	Fou	ls::N	ONE	FT%	3-4	75%
																				GM FG%	23-52	44.2%
FT% 13-17 76.5%																				3PT%	1-9	11.1%
																				FT%	13-17	76.5%

				FG	3P	FT	Re	bou	nds	Fo	uls	ΤP	40	то	ст	Blo	cks	+/-
NO.	Name		Min	M-A	M-A	M-A	OR	DR	TOT	PF	FD	11-	AS	10	31	BS	ВА	+/-
13	Lorela Cubaj	F	32:35	1-9	1-4	0-0	1	3	4	4	3	3	0	1	1	3	1	-1
20	Nerea Hermosa	С	20:05	1-3	0-0	0-0	3	1	4	3	1	2	0	2	0	0	0	-5
31	Lotta-Maj Lahtinen	G	37:48	7-13	2-7	0-0	2	2	4	3	3	16	5	4	0	0	0	-8
33	Francesca Pan	G	36:36	3-12	2-8	0-0	0	2	2	3	4	8	1	2	0	1	0	-9
41	Kierra Fletcher	G	37:40	5-8	0-1	1-1	1	5	6	2	1	11	2	0	0	0	0	-14
2	Jasmine Carson 22:00 3-11 2-6 0-0 0 3 3 1 0 8 0 2 1 0 3															-14		
4	Anne Francoise Diouf		13:00	0-0	0-0	0-0	0	1	1	0	0	0	0	1	0	0	0	-7
00	Daijah Jefferson		00:16	0-0	0-0	0-0	0	0	0	0	0	0	0	0	0	0	0	-2
Tear	n						4	3	7			0		2				
Tota	ls			20-56	7-26	1-1	11	20	31	16	12	48	8	14	2	4	4	-12

Shoot FG% 3PT% FT% 7-17 3-7 0-0 41.29 42.99 9.1% 14.3% 0% 50.0% 33.3% nd FG%
3PT%
FT%
rd FG%
3PT%
FT%
th FG%
3PT%
FT%
SM FG%
3PT%
FT% 1-11 1-7 0-0 7-14 2-6 1-1 5-14 1-6 0-0 20-56 7-26 1-1 35.79 16.79 09 35.79 26.99 100.09

TAM GTU
 Points from
 TAM
 GTU

 Turnovers
 18
 7

 Paint
 30
 16

 Second Chance
 11
 10
 14 (3rd 9:20) 7 (1st 4:25) Best Scoring Run | 17(3rd 9:20) | 5(1st 8:17) Lead Changes Time with Lead 25:53 11:37

GAME #11: GEORGIA TECH 54, RICE 52

Official Baskethall Box Score -- Game Totals -- Final Statistics Rice vs Georgia Tech 12/21/19 2:30 pm at San Juan, Puerto Rico

Rice 52 • 5-6,0-0 C-USA

			Total	3-Ptr		Rel	boun	ds							
**	Player		FG-FGA	FG-FGA	FT-FTA	Off	Def	Tot	PF	TP	Α	то	Blk	Stl	Min
15	Lauren Schwartz	f	4-12	2-5	2-2	0	5	5	0	12	2	1	0	2	37
32	Nancy Mulkey	С	1-3	0-0	0-0	1	1	2	3	2	1	0	2	0	26
02	Sydne Wiggins	g	3-7	1-4	0-0	1	0	1	1	7	2	1	0	0	32
10	Jasmine Smith	g	7-10	1-2	2-2	0	3	3	0	17	3	1	0	0	38
13	Erica Ogwumike	g	3-12	1-5	2-2	1	6	7	3	9	- 1	2	2	0	30
03	Katelyn Crosthwait		0-2	0-2	0-0	0	0	0	0	0	0	0	0	0	6
05	Destiny Jackson		0-0	0-0	0-0	1	1	2	0	0	- 1	1	0	0	10
11	Haylee Swayze		0-0	0-0	0-0	0	0	0	0	0	0	3	0	0	2
12	India Bellamy		1-1	1-1	0-0	0	0	0	1	3	0	0	0	0	2
23	Alexah Chrisman		0-0	0-0	0-0	0	0	0	1	0	0	0	0	0	1
25	Kendall Ellig		1-1	0-0	0-0	1	1	2	3	2	1	1	0	1	16
	Team					2	3	5				4			
	Totals		20-48	6-19	6-6	7	20	27	12	52	11	14	4	3	200
1	st - FG %: 6-15 40.0% 3FG %: 2-6 33.3% FT %: 2-2 100.0%	2nd: 4-9 2-5 2-2	44.4% 40.0% 100.0%	3rd: 3-11 0-3 0-0	27.3% 0.0% 0.0%	4th	7-13 2-5 2-2		53.8% 10.0% 00.0%	Gam	e: 20- 6- 6-	19	41.7% 31.6% 100.0%		Deadball Rebounds 0

Georgia Tech 54 • 9-2,0-0 ACC

			IUlai	3-1-11		. ne	Douil	us							
##	Player		FG-FGA	FG-FGA	FT-FTA	Off	Def	Tot	PF	TP	Α	TO	Blk	Stl	Min
13	Cubaj, Lorela	f	4-9	0-1	0-0	2	2	4	2	8	5	1	1	1	37
20	Hermosa, Nerea	С	1-4	0-0	0-0	0	- 1	- 1	1	2	0	3	0	0	10
31	Lahtinen, Lotta-Maj	g	1-8	1-3	3-4	3	0	3	1	6	2	4	0	1	40
33	Pan, Francesca	g	8-16	1-6	3-3	1	- 1	2	0	20	0	0	0	1	40
41	Fletcher, Kierra	g	6-13	0-1	3-4	6	7	13	0	15	3	1	0	0	39
02	Carson, Jasmine		1-5	1-4	0-0	0	0	0	1	3	0	0	0	0	14
04	Diouf, Anne		0-2	0-0	0-0	1	3	4	3	0	- 1	1	0	0	20
12	Montgomery, Kondalia		0-0	0-0	0-0	0	0	0	0	0	0	0	0	0	0+
	Team					4	7	11							
	Totals		21-57	3-15	9-11	17	21	38	8	54	11	10	1	3	200
15	3FG %: 0-3 0.0% (-18)-6 5-6	22.2% 0.0% 83.3%	3rd: 5-15 1-3 1-1	33.3% 33.3% 100.0%	4th	7-12 2-3 2-2		58.3% 56.7% 00.0%	Game	e: 21- 3- 9-	15	36.8% 20.0% 81.8%		Deadball Rebounds

Officials: Alexis Mercado, Neonta William, Bob Enterline Technical fouls: Rice-None. Georgia Tech-None. Attendance: 100 2019-20 Women's Basketball. Round: 0. Georgia Tech vs Rice. Played at .

Score by periods	1st	2nd	3rd	4th	Total
Rice	16	12	6	18	52
Georgia Tech	11	13	12	18	54

GAME #12: GEORGIA TECH 61, VIRGINIA 51



Official Basketball Box Score - Fina Virginia at Georgia Tech 12/29/19 McCarrish Pavilion, Atlanta Georgia Tech vs. Virginia

Officials: Maj Forsberg, Angelica Suffren, Fatou Ossoko-Ste

Virgin	nia - 51		Re	cord: 5	7 (0-1)																	
				FG	3P	FT	Re	bου	ınds	Fo	uls	ΤD	40	то	ст	Blo	cks	+/-		Shootii	ng By P	eriod
NO.	Name		Min	M-A	M-A	M-A	OR	DR	TOT	PF	FD	IP	AS	10	31	BS	BA	- /-	1 ^s	t FG%	6-13	46.2%
1	Carole Miller	G	23:43	2-7	0-0	0-0	0	5	5	1	0	4	1	1	0	0	2	-13		3PT%	0-2	0.0%
4	Dominique Toussaint	G	26:17	1-8	0-1	2-2	0	3	3	4	2	4	4	3	0	0	0	-8		FT%	0-0	0%
13	Jocelyn Willoughby	G	39:14	6-17	3-5	4-6	3	7	10	2	6	19	4	4	0	1	2	-10	2 ⁿ	d FG%	4-14	28.6%
14	Lisa Jablonowski	G	37:18	5-7	0-1	0-1	3	5	8	2	4	10	4	1	2	0	0	-7		3PT%	2-2	100.0%
23	Amandine Toi	G	14:08	1-3	0-0	0-0	0	1	1	1	0	2	0	1	0	0	0	-13		FT%	5-7	71.4%
21	Dani Lawson		08:40	1-1	0-0	0-0	0	0	0	0	0	2	0	0	0	0	0	1	3r	fG%	4-12	33.3%
10	Shemera Williams		25:11	4-7	2-3	0-0	0	1	1	3	1	10	1	2	0	0	0	6		3PT%	1-1	100.0%
15	Kylie Kornegay-Lucas		17:03	0-2	0-0	0-0	0	1	1	1	1	0	0	2	0	0	0	-7		FT%	0-0	0%
5	Tihana Stoisavlievic		08:26	0-0	0-0	0-0	1	2	3	1	0	0	0	1	0	0	0	1	4 ^{ti}	FG%	6-13	46.2%
Tear	n , , , , , , , , , , , , , , , , , , ,						4	0	4			0		0						3PT%	2-5	40.0%
Tota				20-52	5-10	6.0	11	25	36	15	14	_	14	15	2	1	4	-10		FT%	1-2	50%
. 516				20.02	0.10	0-0			50	10	.7	51			_	15-		IONE	GI	ν FG%	20-52	38.5%
														ecn	nica	II FOL	uis: N	IONE		3PT%	5-10	50.0%
																				ET%	6.0	66 7%

Geor	gia Tech - 61		Re	cord: 1	0-2 (1-	0)													•
				FG	3P	FT	Re	ebou	ınds	Fo	uls	тр	۸6	то	ет	Blo	cks	+/-	ſ
NO.	Name		Min	M-A	M-A	M-A	OR	DR	TOT	PF	FD	•••	~		٥.	BS	BA	.,-	ı
13	Lorela Cubaj	F	36:53	8-11	2-4	0-0	0	7	7	2	1	18	3	4	1	2	0	9	
20	Nerea Hermosa	С	10:13	0-3	0-0	0-0	1	0	1	0	1	0	0	1	1	0	0	1	ı
31	Lotta-Maj Lahtinen	G	40:00	5-10	1-4	2-5	1	3	4	3	5	13	4	1	1	2	0	10	ŀ
33	Francesca Pan	G	35:08	3-9	0-3	1-2	0	0	0	4	4	7	4	0	2	0	0	3	ı
41	Kierra Fletcher	G	34:08	4-10	0-2	3-4	3	5	8	2	3	11	1	1	1	0	1	11	ı
4	Anne Francoise Diouf		14:17	1-3	0-0	0-0	1	0	1	1	1	2	1	0	0	0	0	1	ŀ
2	Jasmine Carson		26:38	4-11	2-8	0-0	1	6	7	2	0	10	2	0	1	0	0	9	
3	Sarah Bates		02:43	0-0	0-0	0-0	0	0	0	0	0	0	0	0	0	0	0	6	ı
Tear	n						1	1	2			0		0					ŀ
Tota	ale			25.57	5-21	6.11	8	22	30	1/1	15	61	15	7	7	1	1	10	1

Shooting By F 1st FG% 7-14 3PT% 0-1 2nd FG% 6-15 3PT% 0-3 FT% 2-4 3rd FG% 5-15 3PT% 2-9 FT% 4-6 4h FG% 7-13 3PT% 3-5 FT% 0-5 GM FG% 25-5 521 FT% 6-11 Dead Ball Ret 0.0% 0% 40.0% 50% 33.3% 22.2% 66.7% 53.8% 60.0% 0% 43.9% 23.8% 54.5%

	UVA	GT	1									
		_	ł	Points from	UVA	GT	Peri	od b	v Pe	riod	Sc	orina
		16 (4 th 2:18)		Turnovers	5	11						TOT
Best Scoring Run	6 (4 th 1:12)	16 (3 rd 5:42)		Paint	22	28	_					
Lead Changes		6	1	Second Chance	12	13	UVA	12	15	9	15	51
Times Tied		4	1	Fast Breaks	6	4	GT			40	į	
Time with Lead	05:16	32:03	1	Bench	12	12	GI	14	14	16	17	61



GAME #13: GEORGIA TECH 61, NO. 23 MIAMI 54

Official Basketball Box Score - Final Miami (FL) vs Georgia Tech

Miami	(FL) -	54 ●	9-4	(1-1)

## Player	Total FG-FGA	3-Ptr FG-FGA	FT-FTA	Re	boun Def	ds Tot	PF	TP	Α	то	Blk	Stl	Min
15 Jamir Huston F	2-5	0-0	0-0	1	5	6	2	4	0	0	0	0	22:35
32 Beatrice Mompremier F	3-6	0-1	3-4	0	8	8	4	9	0	5	1	1	26:33
4 Endia Banks G	2-8	1-3	0-0	0	3	3	1	5	2	4	0	0	30:38
5 Mykea Gray G	2-10	2-7	4-6	1	2	3	2	10	4	2	0	4	36:12
20 Kelsey Marshall G	6-12	2-7	0-0	0	0	0	4	14	2	3	0	2	31:45
1 Moulayna Johnson Sidi Baba	0-1	0-1	0-0	2	1	3	0	0	0	1	0	0	10:40
13 Taylor Mason	3-6	1-3	0-0	0	4	4	0	7	2	2	0	0	18:37
44 Sydnee Roby	0-1	0-0	2-2	0	0	0	1	2	1	0	0	0	05:52
21 Brianna Jackson	1-2	0-1	1-1	0	1	1	2	3	0	1	1	1	12:33
 Kenza Salgues 	0-0	0-0	0-0	0	0	0	0	0	0	0	0	0	00:03
3 Destiny Harden	0-1	0-0	0-0	0	0	0	0	0	0	0	0	0	04:32
Team				3	1	4				0			
Totals	19-52	6-23	10-13	7	25	32	16	54	11	18	2	8	200:00
FG % 1st: 9-15 60.0% 2nd: 3-13 3PT % 1st: 3-7 42.9% 2nd: 1-6 FT % 1st: 2-2 100.0% 2nd: 2-2	23.1% 3r 16.7% 3r 100.0% 3r	d: 1-5	28.6% 4th: 20.0% 4th: 100.0% 4th:	1-5	30.0% 20.0% 62.5%	Game Game	: 6-2	3 26.	5% 1% 9%				DeadBall Rebounds 1, 1

Georgia Tech - 61 • 11-2 (2-0)

## Player		Total FG-FGA	3-Ptr FG-FGA	FT-FTA	Reb	oun Def	ds Tot	PF	TP	Α	то	Blk	Stl	Min
13 Lorela Cubaj	F	4-10	0-1	2-4	3	7	10	2	10	0	0	0	0	37:53
20 Nerea Hermosa	С	3-8	0-0	1-2	3	4	7	2	7	1	1	1	0	19:15
31 Lotta-Maj Lahtinen	G	7-11	0-1	1-2	2	3	5	0	15	3	4	0	4	40:00
33 Francesca Pan	G	3-12	0-3	0-0	0	3	3	1	6	3	2	0	1	35:23
41 Kierra Fletcher	G	3-7	0-1	2-4	3	7	10	3	8	2	3	0	1	39:04
2 Jasmine Carson		3-6	2-4	7-8	0	1	1	2	15	2	2	0	2	23:03
00 Daijah Jefferson		0-1	0-1	0-0	0	1	1	0	0	0	0	0	0	01:11
3 Sarah Bates		0-1	0-1	0-0	0	0	0	1	0	0	0	0	0	01:11
4 Anne Francoise Diouf		0-0	0-0	0-0	0	1	1	0	0	0	1	0	0	03:00
Team					1	0	1				0			
Totals		23-56	2-12	13-20	12	27	39	11	61	11	13	1	8	200:00
3PT % 1st: 1-5 20.0% 2nd: (0-3 (11.3% 3rd: 0.0% 3rd: 0.0% 3rd:	0-2 0.	8.6% 4th: 12- .0% 4th: 1-2 1.0% 4th: 5-6	2 50.0	0% G	Same: Same: Same:	23-56 2-12 13-20	41.19 16.79 65.09	6				DeadBall Rebounds 2, 1

Officials: Billy Smith, Jules Gallien, Katie Lukanich Technical fouls: Mami (FL) - NONE Georgia Tech - NONE Attendance: 1235

Score by periods	1st	2nd	3rd	4th	Total
Miami (FL)	23	9	10	12	54
Georgia Tech	9	11	11	30	61

NC
Georg

GAME #14: WAKE FOREST 65, GEORGIA TECH 60



Omicial Basketball Box Score - Final Georgia Tech at Wake Forest 01/05/20 LJVM Coliseum, Winston-Salem 2019-20 Women's Basketball

Geor	gia Tech - 60																					
				FG	3P	FT	Re	bou	ınds	Fo	uls	тп	AS	то	от	Blo	cks	+/-	Γ	Shootii	ng By P	eriod
NO.	Name		Min	M-A	M-A	M-A	OR	DR	TOT	PF	FD	11-	АЗ	10	31	BS	BA	+/-	1	st FG%	5-14	35.7%
13	Lorela Cubaj	F	39:12	6-10	0-0	1-2	1	7	8	3	5	13	1	1	2	1	1	-5	ı	3PT%	0-3	0.0%
20	Nerea Hermosa	С	20:37	4-5	0-0	1-2	2	1	3	0	2	9	1	2	0	0	0	0	П	FT%	0-0	0%
31	Lotta-Maj Lahtinen	G	33:28	4-12	2-3	1-2	0	2	2	3	2	11	2	3	2	0	0	-6	2	nd FG%	5-14	35.7%
33	Francesca Pan	G	27:59	2-5	0-1	0-0	0	2	2	4	3	4	4	2	3	0	0	-9	П	3PT%	2-2	100.0%
41	Kierra Fletcher	G	35:46	2-9	0-0	8-8	3	0	3	5	5	12	4	2	2	0	0	-2	П	FT%	2-2	100%
2	Jasmine Carson		26:49	4-12	2-7	1-2	1	4	5	2	1	11	1	1	1	1	0	0	3	rd FG%	4-13	30.8%
4	Anne Francoise Diouf		10:57	0-2	0-0	0-0	1	2	3	0	1	0	0	0	0	0	0	-4	Γ	3PT%	0-1	0.0%
00	Daijah Jefferson		02:39	0-1	0-0	0-0	0	0	0	0	0	0	0	1	0	0	0	-1	П	FT%	6-8	75%
3	Sarah Bates		02:33	0-0	0-0	0-0	0	0	0	1	2	0	0	1	1	0	0	2	4	th FG%	8-15	53.3%
Tear	n						3	2	5			0		1					Г	3PT%	2-5	40.0%
Tota	ıls			22-56	4-11	12-16	11	20	31	18	21	60	13	14	11	2	1	-5	П	FT%	4-6	66.7%
Technical Fouls::NONE													c	M FG%	22-56	39.3%						
																			ı	3PT%	4-11	36.4%
																			П	FT%	12-16	75.0%

ke Forest - 65	Re	cord: 9-	5 (2-1)	
		FG	3P	Γ

			FG	3P	FT	Re	bou	ınds	Fo	uls	TP	AS	то	ст	Blo	cks	. /
NO.	Name	Min	M-A	M-A	M-A	OR	DR	TOT	PF	FD	IP	AS	10	51	BS	BA	+/-
11	Ivana Raca F	37:28	5-15	3-5	6-8	7	5	12	3	4	19	1	2	4	1	0	4
23	Christina Morra F	34:39	6-10	0-0	6-7	1	5	6	3	9	18	0	2	0	0	1	10
5	Gina Conti G	35:13	8-14	4-5	1-2	0	3	3	3	2	21	4	7	1	0	0	6
14	Alex Sharp G	36:33	2-10	1-5	0-0	2	6	8	2	1	5	2	2	1	0	1	8
32	Alexandria Scruggs G	18:40	0-1	0-1	2-2	2	2	4	4	1	2	0	2	1	0	0	6
10	Ellen Hahne	16:41	0-0	0-0	0-0	0	0	0	3	0	0	1	0	0	0	0	-2
0	Maya Banks	05:21	0-1	0-0	0-0	0	1	1	1	1	0	0	1	0	0	0	-5
2	Kaia Harrison	05:07	0-1	0-0	0-0	0	0	0	0	0	0	1	1	0	0	0	-1
21	Raegyn Branch	05:59	0-0	0-0	0-0	0	1	1	1	0	0	0	1	0	0	0	-2
1	Anaia Hoard	04:19	0-0	0-0	0-0	0	0	0	1	0	0	0	1	0	0	0	1
Tear	n					2	3	5			0		1				
Tota	ls		21-52	8-16	15-19	14	26	40	21	18	65	9	20	7	1	2	5
												Te	chn	ical	Foul	s::N	ONE

33.3% 40.0% 100% 50.0% 0.0% 38.5% 60.0% 50.0% 60.0% 85.7% 40.4% 50.0% 78.9%

	GT	Wake	Point
Biggest lead	4 (ord 7-40)	10 (4 th 3:01)	_
Diggest lead	1 (3.47:12)	10 (4** 3:01)	Turne
Best Scoring Run	7(2 nd 6:04)	7(4 th 7:40)	Paint
Lead Changes		4	Seco
Times Tied		6	Fast
Time with Lead	02:29	32:42	Benc

its from	GT	Wake	Perio	d b	y Per	iod	Sco	ring
novers	13	18		1st	2nd	3rd	4th	TOT
ıt	30	26	GT	40	4.4		00	00
ond Chance	16	8	GI	10	14	14	22	ю
Breaks	11	4	Wake	17	0	15	25	CE
ch	11	0	wake	17	٥	13	23	65

Last FG - MA4(h - 101, GT +4h - 0.10). Largest lead - MA4 by 16 1st - 0.40 (, GT by 10 4th - 2.16 MAIkal for 31.32. GT led for 655. Clame was feel for 01.33	

GAME #15: GEORGIA TECH 67, NO. 11/11 FLORIDA STATE 52



Official Basketball Box Score - Final Georgia Tech at Florida State

13 12

16 15 Score tied - 1 time. Lead changed - 1 time

In Off

16 15

36

MIA

2nd Fast

6

Points Paint T/O Chance Break Bench

Geor	jia Tech - 67		Re	cord: 12	-3 (3-1)															
				FG	3P	FT	Re	bou	nds	Fo	uls	TD	AS	Τ0	СТ	Blo	cks		Shooti	ng By Pe	eriod
NO.	Name		Min	M-A	M-A	M-A	OR	DR	TOT	PF	FD	IP	AS	10	31	BS	BA	+/-	1st FG%	9-20	45.0%
13	Lorela Cubaj	F	37:27	5-10	0-1	0-0	1	2	3	2	4	10	1	0	1	1	0	16	3PT%	0-5	0.0%
2	Jasmine Carson	G	38:27	7-18	3-8	4-4	0	4	4	1	4	21	0	2	1	0	1	13	FT%	1-2	50%
31	Lotta-Maj Lahtinen	G	22:27	2-5	0-2	0-0	1	3	4	4	2	4	0	3	0	0	0	11	2 nd FG%	3-15	20.0%
33	Francesca Pan	G	38:23	5-13	2-5	4-4	0	6	6	4	5	16	5	2	1	0	1	15	3PT%	1-4	25.0%
41	Kierra Fletcher	G	40:00	5-9	0-0	2-4	4	2	6	2	2	12	2	0	4	0	0	15	FT%	2-2	100%
20	Nerea Hermosa		08:20	0-1	0-0	0-0	0	0	0	1	1	0	0	2	0	0	1	0	3rd FG%	7-13	53.8%
3	Sarah Bates		02:13	0-1	0-0	0-0	0	0	0	0	0	0	0	0	0	0	0	2	3PT%	3-4	75.0%
4	Anne Francoise Diouf		12:43	2-2	0-0	0-0	0	0	0	2	0	4	0	0	0	0	0	3	FT%	2-2	100%
Tea	n		3	0	3			0		0		•			4th FG%	7-11	63.6%				
Tota	ls	10-12	9	17	26	16	18	67	8	9	7	1	3	15	3PT%	1-3	33.3%				
													Te	echn	ical	Fou	s::N	ONE	FT%	5-6	83.3%

GM FG% 26-59 44.1% 3PT% 5-16 31.3% FT% 10-12 83.3%

lorio	la State - 52		Re	cord: 14	-2 (3-2	2)																
				FG	3P	FT	Re	bou	ınds	Fo	uls	тр	۸c	то	ет	Blo	cks	+/-	Г	Shootii	ng By P	eriod
NO.	Name		Min	M-A	M-A	M-A	OR	DR	TOT	PF	FD	11-	AS	10	31	BS	BA	+/-	15	t FG%	5-10	50.0%
15	Kiah Gillespie	F	35:53	4-13	0-5	0-0	1	0	1	2	0	8	0	4	0	1	0	-11		3PT%	1-5	20.0%
32	Valencia Myers	F	27:12	0-2	0-0	1-2	2	4	6	4	4	1	1	2	0	0	0	-18	1	FT%	2-2	100%
12	Nicki Ekhomu	G	39:31	6-10	1-3	3-4	0	3	3	2	4	16	3	5	1	0	1	-15	2 ⁿ	d FG%	4-12	33.3%
13	Nausia Woolfolk	G	38:05	3-11	1-4	6-8	1	6	7	3	6	13	3	3	1	1	0	-13		3PT%	1-4	25.0%
24	Mo. Jones	G	17:27	1-1	0-0	0-2	0	3	3	2	2	2	0	3	0	1	0	-14		FT%	2-2	100%
1	River Baldwin		06:27	1-2	0-0	0-0	0	2	2	3	0	2	0	2	0	0	0	3	3rd	FG%	5-10	50.0%
10	Kourtney Weber		20:41	4-5	2-3	0-0	1	3	4	1	0	10	0	1	0	0	0	-1	l'	3PT%	2-2	100.0%
2	Sammie Puisis		06:40	0-0	0-0	0-0	0	1	1	1	0	0	0	1	0	0	0	-2		FT%	2-4	50%
34	London Clarkson		08:04	0-0	0-0	0-0	0	0	0	0	0	0	0	0	0	0	0	-4	∆ti	FG%	5-12	41.7%
Tear	n						2	1	3			0		0					ľ	3PT%	0-4	0.0%
Tota														FT%	4-8	50%						
													T	echn	ical	Fou	ls::N	ONE	GI	M FG%	19-44	43.2%

3PT% 4-15 26.7% **FT%** 10-16 62.5%

	GT	FSU	Points from	GT	FSU					0	
Biggest lead	ar (ath o.an)	0 (1 st 10:00)			_	Peri					
		0 (1 10:00)	Turnovers	20	6		1st	2nd	3rd	4th	TOT
Best Scoring Run	7(4th 3:41)	5(3 rd 9:45)	Paint	38	24			_			
Lead Changes	-	Ö	Second Chance	10	4	GT	19	9	19	20	67
Times Tied		2	Fast Breaks	8	2	FSU	10	11	14		52
Time with Lead	38:57	00:00	Bench	4	12	rau	13	111	14	14	52

GAME #16: GEORGIA TECH 49, CLEMSON 47



Official Basketball Box Score - Final Clemson at Georgia Tech 01/12/20 McCarrish Pavllon, Allanta Georgia Tech vs. Clemson

																0	fficials	: Carla	Fountain, Jen	ifer Rezac,	Timothy Brya
Clem	son - 47		Re	cord: 5	-11 (1	4)															
				FG	3P	FT	Re	bοι	ınds	Fo	uls	ΤP	۸0	то	ет	Blo	cks	+/-	Shoo	ting By P	eriod
NO.	Name		Min	M-A	M-A	M-A	OR	DR	TOT	PF	FD	11	~	10	31	BS	BA	+/-	1st FG%	2-12	16.7%
5	Amari Robinson	F	16:39	2-3	1-1	0-0	1	1	2	5	0	5	1	4	1	0	0	-1	3PT%		0.0%
44	Kobi Thornton	F	30:48	3-7	0-0	2-4	0	3	3	3	3	8	1	5	0	4	0	-2	FT%	1-2	50%
12	Hannah Hank	С	15:05	3-4	0-0	0-0	0	1	1	1	3	6	0	1	1	0	0	-3	2 nd FG%	6-9	66.7%
1	Destiny Thomas	G	31:01	0-2	0-1	1-2	2	2	4	5	1	1	3	3	0	0	0	7	3PT%		50.0%
3	Kendall Spray	G	25:59	2-7	1-4	0-0	0	3	3	0	0	5	0	0	1	0	0	-10	FT%	1-3	33.3%
31	Shania Meertens		25:24	7-11	1-1	2-5	0	5	5	2	4	17	1	3	2	0	1	-2	3rd FG%	5-12	41.7%
55	Tylar Bennett	ı	20:22	0-0	0-0	0-0	0	4	4	3	1	0	1	1	1	1	0	2	3PT%		50.0%
35	Nique Cherry		15:37	1-5	0-0	0-0	2	2	4	1	0	2	0	2	1	0	0	-7	FT%	2-6	33.3%
32	Chyna Cotton		14:45	0-2	0-0	1-2	1	2	3	0	1	1	0	0	0	0	1	1	4th FG%	6-9	66.7%
24	Mikayla Hayes		01:55	1-1	0-0	0-0	0	0	0	0	1	2	0	0	0	0	0	-1	3PT%		50.0%
22	Danae McNeal		02:21	0-0	0-0	0-0	0	1	1	0	0	0	0	0	0	0	0	2	FT%	2-2	100%
11	Isis Lopes		00:02	0-0	0-0	0-0	0	0	0	0	0	0	1	0	0	0	0	2	GM FG%	19-42	45.2%
21	Skylar Blackstock	ı	00:02	0-0	0-0	0-0	0	0	0	0	0	0	0	0	0	0	0	2	3PT%	6-13	42.9% 46.2%
Tear	n	2	2	4			0		3												
Tota	ils			19-42	3-7	6-13	8	26	34	21	14	47	8	22	7	5	2	-2	Dea	a Bail Reb	ounds: 5, 1

											т	echi	nical	Fou	ls: C	oacl	n 2'''	8:24			
Geor	gia Tech - 49		Re	cord: 1	3-3 (4-	1)															
				FG	3P	FT	Re	bou	ınds	Fo	uls	TD	46	то	СТ	Blo	cks	+/-	Shooti	ng By P	eriod
NO.	Name		Min	M-A	M-A	M-A	OR	DR	TOT	PF	FD	IP	AS	10	31	BS	BA	+/-	1st FG%	4-12	33.3%
13	Lorela Cubaj	F	38:59	2-8	0-0	1-3	3	1	4	3	7	5	5	2	1	2	0	0	3PT%	1-4	25.0%
2	Jasmine Carson	G	35:32	5-17	4-10	2-2	2	4	6	0	1	16	0	2	0	0	2	0	FT%	2-3	66.7%
31	Lotta-Maj Lahtinen	G	24:01	0-5	0-2	0-0	2	0	2	3	2	0	3	2	1	0	0	10	2nd FG%	4-16	25.0%
33	Francesca Pan	G	40:00	6-18	1-7	4-5	5	1	6	4	7	17	1	3	2	0	1	2	3PT%	2-8	25.0%
41	Kierra Fletcher	G	40:00	1-6	0-1	3-3	2	3	5	1	3	5	3	3	1	0	1	2	FT%	5-5	100%
4	Anne Françoise Diouf		06:22	1-1	0-0	0-0	0	1	1	3	0	2	0	2	0	0	0	0	3rd FG%	6-16	37.5%
3	Sarah Bates		03:29	0-1	0-0	0-0	0	0	0	0	0	0	0	0	0	0	1	0	3PT%	0-2	0.0%
00	Daijah Jefferson		03:10	0-1	0-0	0-0	1	0	1	0	0	0	0	0	0	0	0	0	FT%	0-1	0%
20	Nerea Hermosa		08:27	2-2	0-0	0-0	1	1	2	0	0	4	0	0	0	0	0	-4	4th FG%	3-15	20.0%
Tear	n						1	6	7			0		0					3PT%	2-6	33.3%
Tota				17-59	5.20	10-13	17	17	34	14	20		12	14	5	2	5	2	FT%	3-4	75%
				00	0 20	10 10		•••	01			-10				_		ONE	GM FG%	17-59	28.8%
														ecnr	ııcaı	rou	is: N	UNE	3PT%	5-20	25.0%
																			FT%	10-13	76.9%

	CLEM	GT	Points from	CLEM	СТ			_		_	
Biggest lead	o rath a oas	11 (2 nd 6:40)		CLEIVI		Perio					
Diggest lead	2 (44:01)	11 (2*** 6:40)	Turnovers	7	22		1st	2nd	3rd	4th	TO:
Best Scoring Run	7 (4 th 4:01)	6 (2 nd 8:24)	Paint	22	22		_				
Lead Changes		4	Second Chance	5	14	CLEM	5	14	13	15	47
Times Tied		4	Fast Breaks	8	0	GT	44	15	40	44	49
Time with Lead	01:20	31.23	Rench	22	9	GI	11	15	12	111	49

Points from	CLEM	GT	Perio	d by	/ Per	iod	Sco	ring
Turnovers	7	22		1st	2nd	3rd	4th	TOT
Paint	22	22	CLEM	-				
Second Chance	5	14	CLEM	5	14	13	15	47
Fast Breaks	8	0	GT	44	15	40	44	40
Bench	22	6	GI	11	15	12	111	49



GAME #17: GEORGIA TECH 82, SYRACUSE 64



Georgia Tech at Syracuse

Georg	gia Tech - 82		Rec	ord: 14	3 (5-1))																
		٦		FG	3P	FT	Re	bou	nds	Fo	uls	TP	AS	Τ0	СТ	Blo	cks	+/-		Shootii	ng By Pe	riod
NO.	Name		Min	M-A	M-A	M-A	OR	DR	TOT	PF	FD	IP	AS	10	51	BS	BA	+/-	1 st	FG%	7-15	46.7%
13	Lorela Cubaj	F	24:29	5-9	0-0	1-2	4	5	9	2	1	11	0	1	3	2	0	18		3PT%	1-4	25.0%
2	Jasmine Carson	G	29:36	7-11	3-5	1-1	0	3	3	3	1	18	1	1	0	0	0	18		FT%	1-2	50%
31	Lotta-Maj Lahtinen	G	38:40	7-13	2-5	1-4	2	0	2	4	3	17	3	3	0	0	1	15	2 nd	FG%	9-13	69.2%
33	Francesca Pan	G	38:40	7-13	0-3	1-3	1	5	6	2	2	15	5	3	1	0	1	15		3PT%	1-2	50.0%
41	Kierra Fletcher	G	39:31	4-8	0-0	5-5	3	4	7	2	4	13	1	3	3	0	1	21		FT%	2-2	100%
4	Anne Francoise Diouf		08:17	0-0	0-0	0-0	0	1	1	0	1	0	0	1	0	0	0	2	3 rd	FG%	12-20	60.0%
20	Nerea Hermosa		13:59	4-6	0-0	0-0	0	1	1	1	0	8	1	0	2	2	1	4	Γ	3PT%	2-5	40.0%
12	Kondalia Montgomery		06:48	0-0	0-0	0-0	1	0	1	2	1	0	1	0	0	0	0	-3		FT%	4-7	57.1%
Tear	n						1	6	7			0		1					4 th	FG%	6-12	50.0%
Tota	ls			34-60	5-13	9-15	12	25	37	16	13	82	12	13	9	4	4	18	ľ	3PT%	1-2	50.0%
													Te	echn	ical	Fou	ls::N	ONE		FT%	2-4	50%
																			GM	FG%	34-60	56.7%
																			1	3PT%	5-13	38.5%
																			1	FT%	9-15	60.0%
																			_	Daniel	0-11 0-1-	

3P1%	5-13	3
FT%	9-15	6

				FG	3P	FT	Re	ebou	nds	Fo	uls					Blo	cks		Shoo	ting By F	Period
NO.	Name		Min	M-A	M-A	M-A	OR	DR	тот	PF	FD	IΡ	AS	10	SI	BS	ВА	+/-	1 st FG%		29.49
45	Digna Strautmane	F	27:09	2-5	2-5	0-0	0	1	1	1	0	6	1	3	0	0	0	-19	3PT9	6 1-5	20.09
22	Amaya Finklea-Guit	ty C	15:53	3-5	0-0	0-2	2	2	4	1	3	6	0	2	0	1	0	3	FT%	0-2	09
11	Gabrielle Cooper	G	27:27	2-5	0-1	0-2	0	5	5	2	2	4	1	0	0	0	0	-22	2 nd FG%	6-14	42.99
21	Emily Engstler	G	24:59	1-5	0-2	0-0	2	5	7	1	0	2	0	3	1	2	0	-11	3PT9	6 1-4	25.09
23	Kiara Lewis	G	35:27	7-15	2-3	5-9	1	0	1	3	7	21	2	3	0	0	1	-9	FT%	0-0	09
3	Maeva Djaldi-Tabdi		22:45	4-13	1-1	0-0	3	2	5	3	0	9	1	0	0	1	1	-16	3rd FG%	6-11	54.59
5	Teisha Hyman		24:19	4-9	2-2	0-0	0	2	2	1	2	10	1	2	1	0	2	-6	3PT ^c	6 1-2	50.09
00	Elemy Colome		13:31	1-2	0-0	0-0	2	0	2	0	1	2	1	2	1	0	0	-1	FT%	3-8	37.5
1	Taleah Washington		05:48	1-2	0-1	2-2	0	0	0	0	1	4	0	0	1	0	0	-1	4th FG%	8-19	42.19
2	Whisper Fisher		01:22	0-0	0-0	0-0	0	0	0	1	0	0	0	0	0	0	0	-5	3PT9	6 4-4	100.09
10	Alisha Lewis		01:20	0-0	0-0	0-0	0	0	0	0	0	0	0	0	0	0	0	-3	FT%	4-5	809
Tear	n						5	0	5			0		0					GM FG%	25-61	41.09
Tota	ıls			25-61	7-15	7-15	15	17	32	14	16	64	7	15	4	4	4	-18	3PT9	6 7-15	46.79
						•						Tec	hnic	al F	nule:	·C036	h 3ľ	d3:39	FT%	7-15	46.79
												100		a	Juis	.ooa	,110	0.00	Dea	d Ball Reb	ounds: 4
	G	TW	SYR				-	0711		_	_						_				
Biaa	est lead 29 (3	rd 0:31) 2	2 /1St a./	10)	Points f	_		_	SYI	н	Per		-	_	_	oring	-				
	(-	/		-/-	Turnov	ers	_	16	7	_		15	t 2n	d 3r	d 4tl	h TO	Т				
	0 0(1	^t 2:31) 7	7(2 nd 9:4		Paint			54	32		GT	W 16	3 21	1 30	15	82					
_eac	l Changes	1		5	Second	Char	ice	6	17	'	Ι	I	1-	100	. 1	100					

Technical Fouls: Coach 3 rd 3:39	F

from	GTW	SYR	Perio	d b	y Pe	riod	Sco	ring
/ers	16	7		1st	2nd	3rd	4th	TOT
	54	32	l .				Ė	

SYR 11 13 16 24 64

GAME #18: BOSTON COLLEGE 55, GEORGIA TECH 48



Officials: Eric Brewton, Angela Lewis, Maggie Tiemar

Bosto	n College - 55	R	ecord: 1	0-8 (3-	4)															
			FG	3P	FT	Re	eboι	ınds	Fo	uls	Ť	•	то	0 T	Blo	cks	+/-	Shooti	ng By Pe	riod
NO.	Name	Min	M-A	M-A	M-A	OR	DR	TOT	PF	FD	IP	AS	10	51	BS	BA	+/-	1st FG%	7-16	43.8%
11	Emma Guy F	16:37	5-8	0-0	1-2	2	2	4	5	1	11	0	1	1	1	0	11	3PT%	1-3	33.3%
13	Taylor Soule F	39:09	6-10	0-0	1-2	1	10	11	4	5	13	0	2	0	0	0	5	FT%	2-4	50%
1	Cameron Swartz C	31:51	2-8	1-3	4-7	0	6	6	3	4	9	3	4	2	0	0	17	2 nd FG%	4-12	33.3%
10	Makayla Dickens G	37:43	3-8	2-4	1-2	0	6	6	3	3	9	2	4	3	0	1	3	3PT%	1-4	25.0%
14	Marnelle Garraud G	19:59	1-4	0-2	1-4	0	2	2	4	2	3	2	2	1	0	0	-1	FT%	5-11	45.5%
4	Taylor Ortlepp	12:37	0-2	0-2	0-0	0	1	1	0	1	0	2	1	1	0	1	-2	3rd FG%	6-12	50.0%
5	Georgia Pineau	18:58	3-4	0-0	2-4	2	2	4	3	5	8	0	2	0	0	0	1	3PT%	1-3	33.3%
3	Jaelyn Batts	17:50	1-3	0-0	0-2	0	0	0	4	1	2	0	2	2	2	0	4	FT%	0-0	0%
23	Milan Bolden-Morris	00:51	0-1	0-0	0-0	0	0	0	0	0	0	0	0	0	0	0	2	4 th FG%	4-10	40.0%
32	Clara Ford	04:25	0-2	0-0	0-0	0	1	1	1	0	0	0	1	0	0	0	-5	3PT%	0-1	0.0%
Tear	n					3	3	6			0		0					FT%	3-8	37.5%
Tota			21-50	3.11	10-23		33	41	27	22	55	9	19	10	3	2	7	GM FG%	21-50	42.0%
100	iia		21-00	J-11	10-20	U	55	71	21		55							3PT%	3-11	27.3%
												Т	echr	nical	Foul	s: N	ONE	FT%	10-23	43.5%
																		Dead	Ball Rebo	unds: 8. 0

Georg	gia Tech - 48		Re	cord: 1	4-4 (5-	2)															
				FG	3P	FT	Re	bοι	ınds	Fo	uls	ŦΩ	40	то	ст	Blo	cks	+/-	Shootin	ng By Pe	ric
NO.	Name		Min	M-A	M-A	M-A	OR	DR	TOT	PF	FD	IP	AS	10	31	BS	BA	- /-	1st FG%	6-19	;
13	Lorela Cubaj	F	26:48	3-7	0-0	3-7	4	6	10	5	6	9	0	4	1	0	0	-9	3PT%	0-8	
2	Jasmine Carson	G	33:04	2-12	0-9	6-8	1	2	3	2	8	10	1	5	3	0	2	0	FT%	3-4	
31	Lotta-Maj Lahtinen	G	33:07	3-8	1-5	3-7	1	1	2	4	4	10	1	0	3	0	0	-10	2 nd FG%	3-11	
33	Francesca Pan	G	35:48	1-9	0-3	0-0	1	5	6	4	1	2	2	3	0	0	1	-6	3PT%	0-3	
41	Kierra Fletcher	G	33:03	2-11	0-1	2-4	0	3	3	2	4	6	0	3	2	2	0	-10	FT%	4-8	
20	Nerea Hermosa		10:36	1-1	0-0	1-2	0	0	0	3	1	3	0	1	0	0	0	-5	3rd FG%	3-13	
00	Daijah Jefferson		19:11	2-5	1-2	2-2	3	1	4	2	2	7	0	0	1	0	0	3	3PT%	1-2	
4	Anne Francoise Diouf		07:25	0-0	0-0	1-2	1	3	4	0	1	1	0	1	0	0	0	2	FT%	4-7	
12	Kondalia Montgomery		00:58	0-1	0-0	0-0	1	0	1	0	0	0	0	0	0	0	0	0	4th FG%	2-11	
Tear	n						1	4	5			0		0					3PT%	1-7	
Tota				14-54	2-20	18-32	13	25	38	22	27	48	4	17	10	2	3	-7	FT%	7-13	
1016	iia			14-04	2-20	10-02	10	20	50	22	21	ť					_		GM FG%	14-54	- 1
													- 1	echi	nical	FOL	ıls: N	IONE	3PT%	2-20	
																			FT%	18-32	

	BC	GT									
			Points from	BC	GT	Per	iod	by P	erio	d Sc	orina
	13 (2 nd 6:03)			18	15		1st	2nd	3rd	4th	тот
Best Scoring Run	11 (2 nd 6:03)	9 (4 th 0:45)	Paint	30	24						
Lead Changes	C)	Second Chance	8	11	BC	17	14	13	11	55
Times Tied	C		Fast Breaks	10	9	GT					
Time with Lead	39:56	00:00	Bench	10	11	GI	15	10	11	12	48

GAME #19: NORTH CAROLINA 67, GEORGIA TECH 60 (OT)



Lead Changes Times Tied

Time with Lead 36:06

Official Basketball Box Score - Final North Carolina at Georgia Tech

Officials: Luis Gonzalez, Kevin Dillard, Fatou Cist

North	Carolina - 67		Re	cord: 1	4-5 (5-	3)																
				FG	3P	FT	Re	bou	nds	Fo	uls	Ŧ	40	то	ст	Blo	cks	+/-	Г	Shooti	ng By P	eriod
NO.	Name		Min	M-A	M-A	M-A	OR	DR	TOT	PF	FD	IP	AS	10	31	BS	BA	- /-	1	st FG%	6-14	42.99
21	Malu Tshitenge	F	41:26	5-12	0-0	0-0	4	5	9	4	0	10	1	1	2	0	2	8		3PT%	2-5	40.09
30	Janelle Bailey	С	45:00	5-11	0-0	10-10	1	10	11	4	6	20	0	6	3	1	2	7	L	FT%	2-2	1009
1	Taylor Koenen	G	45:00	4-11	0-2	0-0	0	5	5	3	3	8	4	4	3	1	1	7	2	nd FG%	4-13	30.89
3	Madinah Muhammad	G	28:25	6-11	3-4	2-2	0	5	5	4	1	17	1	2	1	0	0	9		3PT%	1-3	33.39
22	Shavla Bennett	G	45:00	4-13	1-4	3-4	0	4	4	2	3	12	8	4	1	0	1	7		FT%	0-0	09
20	Leah Church		18:46	0-0	0-0	0-0	0	1	1	0	0	0	0	0	0	0	0	-3	31	rd FG%	7-14	50.0%
4	Kennady Tucker		01:23	0-1	0-0	0-0	0	0	0	0	0	0	0	1	0	0	1	0		3PT%	0-1	0.0%
Tear	n						4	2	6			0		0					L	FT%	4-4	100%
Tota				24-50	4-10	15-16	٥	32	41	17	13	_	14	18	10	2	7	7	41	h FG%	3-10	30.0%
1010	ii o			24-00	4-10	10-10	J	UŁ	71	17	10	01				_	le: N	, 0.1.5		3PT%	0-0	0.0%

/				
7	2	nd FG%	4-13	30.8%
9	Ш	3PT%	1-3	33.3%
7	Ш	FT%	0-0	0%
7	3	rd FG%	7-14	50.0%
0	Ш	3PT%	0-1	0.0%
Ť	H	FT%	4-4	100%
7	4	th FG%	3-10	30.0%
		3PT%	0-0	0.0%
NE	:	FT%	5-6	83.3%
	c	T FG%	4-8	50.0%
		3PT%	1-1	100.0%
		FT%	4-4	100%
	G	M FG%	24-59	40.7%
		3PT%	4-10	40.0%
	L	FT%	15-16	93.8%

			FG	3P	FT	Re	bou	nds	Fo	uls	TP	40	то	СТ	Blo	cks	+/-
NO. Name		Min	M-A	M-A	M-A	OR	DR	TOT	PF	FD	IP	AS	10	31	BS	BA	-/-
13 Lorela Cubaj	F	36:35	5-8	0-1	2-2	0	9	9	4	2	12	5	1	0	1	0	4
2 Jasmine Carson	G	35:04	4-19	1-6	1-2	0	3	3	0	2	10	1	3	3	0	2	-8
31 Lotta-Maj Lahtinen	G	31:00	4-10	2-6	1-4	0	2	2	1	2	11	4	2	0	0	0	-10
33 Francesca Pan	G	45:00	1-9	0-6	1-2	4	2	6	2	5	3	1	3	3	2	0	-7
41 Kierra Fletcher	G	38:53	8-15	1-1	2-2	2	5	7	4	3	19	1	2	2	0	0	-3
20 Nerea Hermosa		32:29	2-5	0-0	1-2	3	1	4	2	2	5	2	2	1	4	0	-5
00 Daijah Jefferson		05:59	0-1	0-1	0-0	1	0	1	0	1	0	0	0	0	0	0	-6
Team						0	3	3			0		2				
Totals			24-67	4-21	8-14	10	25	35	13	17	60	14	15	9	7	2	-7

	UNC	GT									
Biggest lead	et OT	et		UNC	_	Pe	rio	l by l	Peri	od S	30
	7 (1 ^{st OT} 0:50)			14	10		1st	2nd	3rd	4th	C
Best Scoring Run	11 (3 rd 9:05)	6 (1 st 7:05)	Paint	30	32						ľ
Lead Changes	5		Second Chance	8	8	UNC	16	9	18	11	l
Times Tied	3		Fast Breaks	15	4	GT	21	5	40	15	

1st FG9	6 9-17	52.9%
3PT	% 2-5	40.0%
FT%	1-3	33.3%
2 nd FG ⁹	6 2-12	16.7%
3PT	% 0-5	0.0%
FT%	6 1-2	50%
3rd FG9	6 6-17	35.3%
3PT	% 1-6	16.7%
FT%	0-0	0%
4th FG9	6 5-15	33.3%
3PT	% 1-3	33.3%
	4-6	
OT FG9	6 2-6	33.3%
3PT	% 0-2	0.0%
FT%	2-3	66.7%
GM FG%	6 24-67	35.8%
3PT	% 4-21	19.0%
FT%	8-14	57.1%

GAME #20: DUKE 58, GEORGIA TECH 46



Official Basketball Box Score - Final Georgia Tech at Duke 01/26/20 Cameron Indoor Stadium Durham 2019-20 Women's Basketball

Officials: Billy Smith, Daryl Humphrey, Talisa Green

Geor	gia Tech - 46		Re	cord: 1	4-6 (5-4	1)																
				FG	3P	FT	Re	bou	ınds	Fo	uls	тп	40	то	от	Blo	cks	+/-	- :	Shootir	ng By Po	eriod
NO.	Name		Min	M-A	M-A	M-A	OR	DR	TOT	PF	FD	IP	AS	10	31	BS	BA	+/-	1 st	FG%	6-14	42.9%
4	Anne Francoise Diouf	F	14:19	0-1	0-0	0-0	1	1	2	1	0	0	0	1	1	0	0	-3		3PT%	2-5	40.0%
13	Lorela Cubaj	F	40:00	4-5	0-0	0-1	2	7	9	3	3	8	5	3	3	0	0	-12		FT%	0-0	0%
31	Lotta-Maj Lahtinen	G	34:06	4-10	2-7	2-2	0	2	2	2	2	12	3	3	4	0	1	2	2 nd		3-9	33.3%
33	Francesca Pan	G	40:00	4-11	2-6	0-0	0	2	2	2	0	10	0	4	1	0	0	-12		3PT%	1-5	20.0%
41	Kierra Fletcher	G	40:00	5-11	0-1	0-0	2	3	5	1	3	10	1	6	2	0	2	-12		FT%	2-2	100%
2	Jasmine Carson		16:18	1-5	1-4	0-0	0	0	0	0	1	3	2	4	1	0	0	-7	3 rd		8-15	53.3%
00	Daijah Jefferson		01:45	0-1	0-1	0-0	0	0	0	0	0	0	0	0	0	0	0	-4		3PT%	2-6	33,3%
20	Nerea Hermosa		13:32	1-3	0-0	1-2	0	1	1	1	1	3	0	1	0	0	0	-12		FT%	1-3	33,3%
Tear	n						1	3	4			0		2						FG%	2-9	22.29
Tota				19-47	5-19	3.5	6	19	25	10	10	46	11	24	12	0	3	-12		3PT%	0-3	0.0%
TOLL	110			10-47	0-10	0-0	0	10		10	10	40	_			-	_			FT%	0-0	0%
														ecn	nica	FOL	IIS: I	ONE		FG%	19-47	40.4%
																			1 :	3PT%	5-19	26.39
																			1	FT%	3.5	60.0%

				FG	3P	FT	Re	bou	nds	Fo	uls	ΤP	40	то	СТ	Blo	cks	+/-	Shooti	ng By Pe	eriod
NO.	Name		Min	M-A	M-A	M-A	OR	DR	TOT	PF	FD	IP	AS	10	51	BS	BA	+/-	1 st FG%	4-15	26.7%
5	Leaonna Odom	F	37:52	8-11	0-0	0-0	0	6	6	3	0	16	2	3	3	0	0	14	3PT%	1-3	33.3%
24	O. Akinbode-James	F	23:45	0-3	0-0	0-0	6	4	10	2	1	0	1	3	0	1	0	-20	FT%	0-0	0%
25	Jade Williams	F	36:09	3-6	0-0	0-0	0	3	3	0	0	6	3	3	2	2	0	18	2 nd FG%	9-15	60.0%
2	Haley Gorecki	G	37:33	6-16	2-6	4-5	0	4	4	0	6	18	3	5	3	0	0	6	3PT%	4-6	66.7%
15	Kyra Lambert	G	29:22	3-6	1-1	0-0	1	0	1	0	1	7	1	1	1	0	0	19	FT%	2-2	100%
0	Jaida Patrick		03:15	0-2	0-0	0-0	0	0	0	0	0	0	0	0	0	0	0	0	3rd FG%	7-11	63.6%
3	Miela Goodchild		16:20	3-4	3-4	0-0	0	3	3	2	1	9	0	3	0	0	0	7	3PT%	1-2	50.0%
12	Mikayla Bovkin		11:06	1-3	0-2	0-0	0	1	1	1	1	2	0	3	2	0	0	9	FT%	0-0	0%
11	Azana Baines		04:38	0-0	0-0	0-0	0	1	1	2	0	0	2	0	2	0	0	7	4th FG%	4-10	40.0%
Tean	1						1	2	3			0		1					3PT%	0-2	0.0%
Tota				24-51	6-13	4.5	8	24	32	10	10	58	12	22	13	3	0	12	FT%	2-3	66.7%
· Otta	10			2401	0-10	7-0	_		UL.	10	10	00			_	_	<u> </u>		GM FG%	24-51	47,1%
														ecn	nıca	I FOL	ns: L	IONE	3PT%	6-13	46.29
																			FT%	4-5	80.0%

	GT	DU										
			1	Points from	GT	DU	Pe	hoir	hv P	erio	d Sc	orina
Biggest lead	7 (2 nd 8:45)	12 (2 nd 2:15)	1	Turnovers	22	23						тот
Best Scoring Run	9 (3 rd 5:03)	16 (2 nd 3:29)		Paint	20	28	-	-				
Lead Changes		4	Ī	Second Chance	4	0	GT	14	9	19	4	46
Times Tied		4	1	Fast Breaks	8	12	DI	_	24	45	40	
Time with Lead	10:19	26:59	Ī	Bench	6	11	Du	9	24	15	10	30
Times Tied	10:19	4 26:59	1	Fast Breaks	8	12	DU	9	24	15	10	58



GAME #21: MIAMI 54, GEORGIA TECH 49 (OT)

Official Basketball Box Score -- Game Totals -- Final Statistics Georgia Tech vs Miami 01/30/20 6:00 p.m. at Coral Gables, Fla. (Watsco Center)

Georgia Tech 49 • 14-7, 5-5ACC

			Total	3-Ptr		Reb	oun	ds							
##	Player		FG-FGA	FG-FGA	FT-FTA	Off	Def	Tot	PF	TP	Α	TO	Blk	Stl	Min
04	Anne Francoise Diouf	f	1-2	0-0	0-0	2	3	5	1	2	0	0	0	0	16
13	Lorela Cubaj	f	3-8	1-2	0-0	0	7	7	4	7	1	3	0	0	35
31	Lotta-Maj Lahtinen	g	0-7	0-3	0-0	0	0	0	1	0	3	5	0	0	26
33	Francesca Pan	g	3-15	1-10	3-3	1	6	7	4	10	5	5	0	2	40
41	Kierra Fletcher	g	4-13	0-1	2-3	4	4	8	1	10	3	2	0	2	44
02	Jasmine Carson		5-14	2-4	0-0	1	2	3	1	12	0	5	0	1	27
20	Nerea Hermosa		4-7	0-0	0-0	6	2	8	5	8	1	3	1	0	37
	Team					5	4	9							
	Totals		20-66	4-20	5-6	19	28	47	17	49	13	23	1	5	225
15	t - FG %: 5-18 27.8% 2nd: 3FG %: 2-5 40.0% FT %: 2-2 100.0%	8-19 2-5 0-0	42.1% 40.0% 0.0%	3rd: 2-13 0-4 0-0	15.4% 0.0% 0.0%	4th:	3-11 0-4 2-3	- (7.3% 0.0% 6.7%	Game	20- 4-: 5-	20	30.3% 20.0% 83.3%		Deadball ebounds 1

Miami 54 • 12-9, 4-6ACC

			Total	3-Ptr		Rel	oour	ids							
##	Player		FG-FGA	FG-FGA	FT-FTA	Off	Def	Tot	PF	TP	Α	то	Blk	Stl	Min
03	Destiny Harden	f	3-7	1-2	0-0	0	5	5	2	7	1	2	2	2	36
21	Brianna Jackson	f	0-2	0-0	2-2	0	5	5	2	2	0	2	3	0	18
04	Endia Banks	g	2-9	0-2	5-6	1	6	7	0	9	2	3	0	1	42
05	Mykea Gray	g	4-15	1-5	7-8	0	2	2	1	16	2	3	0	5	35
20	Kelsey Marshall	g	3-10	1-5	0-0	0	4	4	2	7	3	2	0	1	33
00	Kenza Salgues		0-0	0-0	0-0	0	0	0	0	0	0	2	0	0	4
01	Moulayna Johnson Sid		0-0	0-0	0-0	0	0	0	0	0	0	1	0	0	3
12	Jacaira Allen		0-0	0-0	0-0	0	0	0	0	0	0	0	0	0	1
13	Taylor Mason		1-1	0-0	3-4	0	0	0	0	5	1	1	0	0	12
15	Jamir Huston		4-8	0-0	0-2	6	4	10	2	8	3	2	0	3	35
22	Yasmeen Chang		0-0	0-0	0-0	0	0	0	0	0	0	0	0	0	3
44	Sydnee Roby		0-0	0-0	0-0	0	0	0	1	0	0	0	0	0	3
	Team					2	1	3				1			
	Totals		17-52	3-14	17-22	9	27	36	10	54	12	19	5	12	225
1st	3FG %: 0-2 0.0%	2-11 0-3 2-2	18.2% 0.0% 100.0%	3rd: 5-13 2-4 2-3	38.5% 50.0% 66.7%	4th:	6-1 1-4 3-4	2	0.0% 5.0% 5.0%	Gam	e: 17- 3- 17-	14	32.7% 21.4% 77.3%		Deadball ebounds 3

Officials: Mark Hardcastle,Angelica Suffren,Ed Sidlasky Technical fouls: Georgia Tech-None. Miami-None. Attendance: 847

Score by periods	1st	2nd	3rd	4th	ОТ	Total
Georgia Tech	14	18	4	8	5	49
Miami	8	6	14	16	10	54

GAME #22: NOTRE DAME 59, GEORGIA TECH 51



Official Basketball BoxScore - Final Notre Dame at Georgia Tech

				-14 (3														
Name		Min	FG M-A	3P M-A	FT M-A						TP	AS	то	ST			+/-	Shoot 1st FG%
Sam Brunelle	F	37:33		0-2		0	4	4	2	2	7	3	1	0	2	1	5	3PT%
Mikavla Vaughn	С	29:12	10-15	0-0	0-0	2	5	7	4	3	20	0	1	1	1	3	2	FT%
Katlyn Gilbert	G	36:07	4-9	0-0	3-6	0	2	2	2	3	11	5	4	2	0	1	9	2 nd FG%
Marta Sniezek	G	38:14	1-1	0-0	4-6	0	4	4	1	7	6	2	6	2	0	0	8	3PT%
Destinee Walker	G	40:00	4-11	0-3	7-8	0	4	4	3	5	15	2	1	2	0	1	8	FT%
Kaitlin Cole		08:59	0-0	0-0	0-0	0	0	0	2	0	0	0	0	1	0	0	2	3rd FG%
Danielle Cosgrove		09:55	0-2	0-2	0-0	0	3	3	2	0	0	1	0	0	0	0	6	3PT%
n						2	5	7			0		3					FT%
als			21-45	0-7	17-23	4	27	31	16	20	59	13	16	8	3	6	8	4 th FG% 3PT%
												Т	echr	nical	Fou	ls: N	ONE	5P1% FT%
	Mikayla Vaughn Katlyn Gilbert Marta Sniezek Destinee Walker Kaitlin Cole	Sam Brunelle F Mikayla Vaughn C Katlyn Gilbert G Marta Sniezek G Destinee Walker G Kaitlin Cole Danielle Cosgrove	Sam Brunelle F 37:33 Mikayla Vaughn C 29:12 Katlyn Gilbert G 36:07 Marta Sniezek G 38:14 Destinee Walker G 40:00 Kaitlin Cole 08:59 Danielle Cosgrove 09:55	Name Min MA Sam Brunelle F 37.33 2.7 Mikayla Vaughn C 29:12 10-15 Katlyn Gilbert G 36:07 4.9 Marta Sniazek G 38:14 1-1 Destinee Walker G 40:00 4-11 Kaitin Cole 08:59 0-0 Danielle Cosgrove 09:50 0-2 Tan 09:50 0-2	Name Min M-A M-A Sam Brunelle F 37.33 2.7 0-2 Mikayla Vaughn C 29:12 10-15 0-0 Katlyn Gilbert G 36.07 4-9 0-0 Marta Sniezek G 38.14 1-1 0-0 Destinee Walker G 40.00 4-11 0-3 Kaitlin Cole 08:59 0-0 0-0 Danielle Cosgrove 09:55 0-2 0-2 Th 0-2 0-2 0-2	Name Min M-A M-A M-A Sam Brunelle F 37:33 2 0.2 3.0 Mikayla Vaughn C 29:12 10-15 0.0 3.0 Katlyn Gilbert G 36:07 4.0 0.0 3.6 Marta Sniezek G 38:14 1.1 0.0 4.6 Destinee Walker G 40:00 4-11 0.3 7-8 Kaitin Cole 08:59 0.0 0.0 0.0 0.0 Danielle Cosgrove 09:55 0.2 0.2 0.0 0.0	Name	Name Min Ms 4k Ms 2k Let Let	Name Min Ms. MeA Ms. QR QR VB TOT Sam Brunelle F 37:33 2 0.2 3.3 0 4 4 Mikalya Vaughn C 29:12 10:15 0.0 0.2 2 5 Katlyn Gilbert G 36:07 4.9 0.0 36.6 0 2 5 2 3 3 3 3 3 3 3 3 3 3	Name Min M-A M-A M-A 0.2 2.7 20 2.3 3.0 4 4 2.2 2.5 7.7 4 4.2 2.7 4 4.2 2.7 4 4.2 2.7 4 4.2 2.7 4 4.2 2.7 4 4.2 2.7 4 4.2 2.7 7.2 4 4.2 2.7 7.7 4 4.2 2.2 2.2 4 4.2 2.2 2.2 2.2 4 4.2 3.2 2.2 2.2 4 4.2 3.2 2.2 2.2 2.2 4.2 4.2 3.2 2.2 2.2 2.2 4.2 4.2 3.2 2.2 2.2 2.2 4.2 3.2 2.2 2.2 2.2 4.2 3.2 3.2 2.2 2.2 2.2 2.2 3.2 3.2 2.2 2.2 2.2 3.2 3.2 2.2 2.2 2.2 2.2 3.2 3.2	Name Fig. 2 Max Max	Name Min	Name	Name	Name	Name	Name	Name Name

Orde Fourses.

Incotting By Period

4G% 6-16 37.5%

8PT% 0-1 0.0%

FFW 0-0 0%

5FW 5-10 50.0%

8PT% 0-2 0.0%

FFW 1-2 50%

FFW 6-11 54.5%

3PT% 0-3 0.0%

FFW 7-8 87.5%

3PT% 0-1 0.0%

FFW 1-1 66.2%

3M FGW 21.45 46.7%

3PTW 0-1 0.0%

FTW 17-2 73.9%

Dead Ball Rebounds: 6.0

F 1 70	17-23	13.3
Door	Rall Rahr	nunde : f

0.0%

29.4% 0.0% 100% 20.0% 50% 33.3% 22.2% 66.7% 30.2% 12.5% 55.0%

t FG% 6-18 3PT% 0-1 FT% 0-1

Geor	gia Tech - 51		FG.	cord: 1	4-6 (5-	6)												
				FG	3P	FT	Re	bou	ınds	Fo	uls	тв	Λς.	то	ет	Blo	cks	+/-
NO.	Name		Min	M-A	M-A	M-A	OR	DR	TOT	PF	FD	115	~3	10	31	BS	BA	+/-
4	Anne Francoise Diouf	F	16:12	1-6	0-0	0-0	4	3	7	1	0	2	0	1	0	2	1	-8
20	Nerea Hermosa	С	14:49	2-4	0-0	0-0	1	1	2	0	0	4	1	2	0	0	0	-11
2	Jasmine Carson	G	22:29	5-13	2-8	5-6	0	3	3	2	3	17	0	2	1	1	0	-1
33	Francesca Pan	G	26:18	1-7	0-3	0-2	1	1	2	5	1	2	1	2	0	1	0	-2
41	Kierra Fletcher	G	36:38	2-11	0-1	4-6	4	3	7	4	3	8	5	3	3	1	1	-6
13	Lorela Cubaj		34:48	5-12	0-0	0-1	4	1	5	4	4	10	3	1	0	1	1	-5
31	Lotta-Maj Lahtinen		28:28	2-4	0-1	2-5	2	6	8	3	5	6	1	3	1	0	0	-6
00	Daijah Jefferson		11:45	0-1	0-1	0-0	0	0	0	0	0	0	1	0	0	0	0	1
12	Kondalia Montgomery		06:18	1-3	0-1	0-0	2	0	2	1	0	2	0	0	0	0	0	-4
3	Sarah Bates		02:15	0-2	0-1	0-0	0	1	1	0	0	0	0	0	0	0	0	2
Tear	n						1	1	2			0		2				
Tota	als			19-63	2-16	11-20	19	20	39	20	16	51	12	16	5	6	3	-8
													_			_		0.15

2nd FG%
3PT%
FT%
3rd FG%
3PT%
FT%
4th FG%
3PT%
FT%
GM FG%
3PT%
FT% 5-17 0-6 2-2 2-10 0-0 7-14 6-18 2-9 2-3 19-63 2-16 11-20

	ND	GT
Biggest lead	13 (4 th 5:34)	4 (2 nd 5:20)
Best Scoring Run	6 (3 rd 8:11)	6 (3 rd 6:58)
Lead Changes	8	
Times Tied	14	4
Time with Lead	20:21	07:09

Points from	ND	GT	Per	iod	by P	erio	d Sc	oring
Turnovers	12	12		1st	2nd	3rd	4th	TOT
Paint	36	20						
Second Chance	4	16	ND	12	11	19	1/	59
Fast Breaks	11	9	0 T	40	12		40	51
Bench	0	18	GI	12	12	11	16	51

GAME #23: GEORGIA TECH 77, PITTSBURGH 48



Georgia Tech at Pitt 02/07/20 Petersen Events Center, Pittsburgh, Pa. 2019-20 Women's Basketball

Officials: Karen	Preato,	Jules	Gallien,	Nic	Cappel

ieo:	gia recii - 77		110	coru. Is	-0 (0-0,	,																
				FG	3P	FT	Re	bou	ınds	Fo	uls	TD	AS	то	ст	Blo	cks	+/-		Shootir	ng By Pe	riod
NO.	Name		Min	M-A	M-A	M-A	OR	DR	TOT	PF	FD	11-	АЗ	10	31	BS	BA	+/-	1 st	FG%	6-12	50.0%
4	Anne Francoise Diouf	T	06:32	0-1	0-0	0-0	2	1	3	0	0	0	0	2	0	0	0	2		3PT%	1-2	50.0%
13	Lorela Cubaj	F	31:35	2-8	0-0	5-6	1	7	8	0	5	9	5	4	1	1	0	23		FT%	1-2	50%
31	Lotta-Maj Lahtinen	G	13:43	2-6	0-0	2-4	0	0	0	2	3	6	1	2	2	0	1	-2	2 nd	FG%	6-22	27.3%
33	Francesca Pan	G	31:31	4-13	1-6	2-3	0	3	3	2	4	11	5	0	1	0	0	20		3PT%	2-8	25.0%
41	Kierra Fletcher	G	31:49	4-7	0-0	2-2	3	2	5	3	1	10	4	0	2	0	0	27		FT%	3-4	75%
2	Jasmine Carson		26:38	5-11	5-10	2-2	2	7	9	2	1	17	2	2	1	0	0	30	3 rd	FG%	10-16	62.5%
20	Nerea Hermosa		30:19	8-10	0-0	0-0	5	2	7	0	3	16	1	2	2	2	0	23	ľ	3PT%	3-5	60.0%
00	Daijah Jefferson		11:37	1-3	0-0	0-0	2	0	2	0	0	2	1	2	1	0	0	10		FT%	4-5	80%
12	Kondalia Montgomery		10:08	0-0	0-0	3-4	4	1	5	2	3	3	0	0	0	0	0	7	⊿th	FG%	5-12	41.7%
3	Sarah Bates		06:08	1-3	0-1	1-1	0	0	0	0	1	3	0	0	0	0	0	5	-	3PT%	0-2	0.0%
Tear	n						1	0	1			0		0						FT%	9-11	81.8%
Tota	ls			27-62	6-17	17-22	20	23	43	11	21	77	19	14	10	3	1	29	GM	FG%	27-62	43.5%
													Te	chn	ical	Foul	s::N	ONE		3PT%	6-17	35.3%
																				FT%	17-22	77.3%

Pitt -	48		Re	cord: 4-	18 (1-1	0)													
				FG	3P	FT			nds	Fo		TP	AS	то	ST		cks	+/-	ſ
NO.	Name		Min	M-A	M-A	M-A	OR	DR	TOT	PF	FD					BS	BA		۱
11	Cara Judkins	С	15:24	3-5	0-0	0-0	1	0	1	3	0	6	0	0	1	0	0	-15	
1	Dayshanette Harris	G	23:50	3-8	1-2	1-4	1	1	2	5	3	8	2	5	0	1	0	-15	
4	Emy Hayford	G	28:07	3-8	2-4	0-0	1	3	4	2	1	8	4	5	0	0	1	-13	
5	Amber Brown	G	30:54	0-4	0-0	0-0	1	2	3	1	1	0	0	0	1	0	1	-21	
12	Gabbie Green	G	29:08	3-5	2-3	2-3	0	1	1	1	1	10	0	2	1	0	0	-18	
23	Rita Igbokwe		25:10	4-6	0-0	2-3	1	2	3	3	2	10	0	1	3	0	1	-16	
0	Jahsyni Knight		27:47	1-6	0-0	2-5	1	4	5	3	3	4	7	6	1	0	0	-31	
21	Marcella Lamark		10:30	1-2	0-1	0-0	0	2	2	3	0	2	0	3	0	0	0	-8	
10	Ismini Prapa		09:10	0-3	0-1	0-0	0	1	1	0	0	0	0	1	0	0	0	-8	
Tear	n						3	1	4			0		0					
Tota	le			18-47	5.11	7-15	a	17	26	21	11	48	13	23	7	1	3	-20	

Technical Fouls::NONE

Shooti	ing By Pe	eriod
1 st FG%	7-15	46.7%
3PT%	3-5	60.0%
FT%	0-1	0%
2 nd FG%	2-12	16.7%
3PT%	1-2	50.0%
FT%	1-2	50%
3 rd FG%	6-8	75.0%
3PT%	0-1	0.0%
FT%	6-12	50%
4th FG%	3-12	25.0%
3PT%	1-3	33.3%
FT%	0-0	0%
GM FG%	18-47	38.3%
3PT%	5-11	45.5%
FT%	7-15	46.7%

3P1%	5-11	45.5%
FT%	7-15	46.7%
Dead I	Ball Reb	ounds: 5, 0

	GT	Pitt	Points from	GT	Pitt	_		_			
Biggest lead	29 (4 th 0:20)	5 (1 st 1:24)	Turnovers	24	15	Per					oring TOT
Best Scoring Run	14(3 rd 3:14)	5(1 st 7:17)		28	20	+		_	_	Ė	_
Lead Changes	6		Second Chance	12	2	GT	14	17	27	19	77
Times Tied	2		Fast Breaks	11	18	Pitt	17	6	18	7	48
Time with Lead	30:32	07:54	Bench	41	16	Fitt	17	0	10	'	40

GAME #24: GEORGIA TECH 62, WAKE FOREST 52



Official Basketball Box Score - Final **Wake Forest at Georgia Tech** 02/09/20 McCarrish Pavilion, Atlanta Georgia Tech vs. Wake Forest

Wake	Forest - 52		Re	cord: 1	2-12 (5	-8)																
				FG	3P	FT	Re	bou	ınds	Fo	uls	ΤP	40	то	ст	Blo	cks	+/-		Shootii	ng By Pe	riod
NO.	Name		Min	M-A	M-A	M-A	OR	DR	TOT	PF	FD	IP	AS	10	31	BS	BA	- /-	181	FG%	6-14	42.9%
11	Ivana Raca	F	37:24	6-12	2-3	1-2	3	4	7	3	2	15	1	2	0	0	2	-7		3PT%	0-0	0.0%
23	Christina Morra	F	19:44	1-6	0-0	3-4	2	3	5	1	3	5	0	2	0	0	2	-9		FT%	1-2	50%
5	Gina Conti	G	34:04	1-5	0-2	0-0	0	1	1	3	0	2	5	3	2	0	0	-14	2 ^{ne}	FG%	4-14	28.6%
14	Alex Sharp	G	32:04	6-12	2-5	2-2	2	7	9	3	1	16	0	0	0	0	0	-6		3PT%	1-5	20.0%
32	Alexandria Scruggs	G	19:36	0-4	0-3	0-0	1	2	3	2	0	0	3	2	0	0	1	-9		FT%	0-0	0%
2	Kaia Harrison		15:31	0-1	0-0	0-0	0	2	2	4	0	0	2	1	0	0	0	-6	3rc	FG%	3-14	21.4%
44	Ona Udoh		15:38	4-8	0-0	0-0	3	1	4	3	1	8	0	0	0	0	0	2		3PT%	1-5	20.0%
1	Anaia Hoard		07:56	2-4	1-2	0-0	0	1	1	1	0	5	0	1	0	0	0	-2		FT%	2-4	50%
10	Ellen Hahne		04:37	0-0	0-0	0-0	0	0	0	0	0	0	0	1	1	0	0	-6	4 th	FG%	7-12	58.3%
0	Maya Banks		03:51	0-1	0-0	0-0	0	0	0	2	1	0	0	0	0	0	0	-3		3PT%	3-5	60.0%
21	Raegyn Branch		01:35	0-1	0-0	1-2	1	0	1	0	1	1	0	1	0	0	0	1		FT%	4-4	100%
20	Olivia Summiel		07:32	0-0	0-0	0-0	0	0	0	1	1	0	0	2	1	0	0	7	GN	1 FG%	20-54	37.0%
3	Mckenzie Maier		00:28	0-0	0-0	0-0	0	0	0	0	0	0	0	0	0	0	0	2		3PT% FT%	5-15 7-10	33.3% 70.0%
Tear	n						1	2	3			0		0					ш			70.0% ounds: 1. 1
Tota	ıls			20-54	5-15	7-10	13	23	36	23	10	52	11	15	4	0	5	-10		Dead	Ball Reoc	unas: 1, 1
. 540				0.	- 10			0			. 0					_	_	IONE				

	l echnical Fouls: NONE																		
Geor	gia Tech - 62		R	cord: 1	6-8 (7-	6)													
				FG	3P	FT	Re	bou	nds	Fo	uls	TD	40	то	СТ	Blo	cks	+/-	ı
NO.	Name		Min	M-A	M-A	M-A	OR	DR	TOT	PF	FD	IP	AS	10	31	BS	BA	+/-	15
4	Anne Francoise Diouf	F	26:33	2-3	0-0	1-2	0	5	5	1	1	5	0	1	1	2	0	17	Н
13	Lorela Cubaj	F	37:02	8-16	0-0	5-8	2	6	8	2	5	21	3	2	0	1	0	10	Ш
31	Lotta-Maj Lahtinen	G	34:51	1-3	1-2	0-0	2	2	4	2	3	3	2	1	2	0	0	19	21
33	Francesca Pan	G	38:29	6-14	2-7	8-8	1	3	4	3	6	22	3	1	1	1	0	10	Ш
41	Kierra Fletcher	G	38:00	2-7	0-0	5-6	3	1	4	1	4	9	3	1	0	0	0	10	Н
2	Jasmine Carson		11:38	0-7	0-4	0-0	3	3	6	0	1	0	0	2	0	0	0	-9	31
20	Nerea Hermosa		11:27	1-4	0-0	0-1	1	0	1	1	3	2	0	1	0	1	0	-7	Н
00	Daijah Jefferson		02:00	0-0	0-0	0-0	0	0	0	0	0	0	0	0	0	0	0	0	Ш
Tear	n			•		•	2	2	4			0		0		•			41
Tota	als			20-54	3-13	19-25	14	22	36	10	23	62	11	9	4	5	0	10	П
_					_		_			_		_	_	_	_	_	_	_	, ,

	ilig by Fe	mou
1st FG%	7-15	46.7%
3PT%	1-3	33.3%
FT%	2-2	100%
2 nd FG%	5-16	31.3%
3PT%	1-5	20.0%
FT%	0-2	0%
3rd FG%	6-12	50.0%
3PT%	1-2	50.0%
FT%	2-4	50%
4th FG%	2-11	18.2%
3PT%	0-3	0.0%
FT%	15-17	88.2%
GM FG%	20-54	37.0%
3PT%	3-13	23.1%
ET9/.	10.25	76.0%

	WFU	GT	Points from	WFU
Biggest lead	3 (2 nd 6:27)	15 (3 rd 3:06)	Turnovers	7
Best Scoring Run	10 (4 th 3:45)	14 (3 rd 4:01)	Paint	20
Lead Changes		5	Second Chance	13
Times Tied		4	Fast Breaks	6
Time with Lead	04:39	32:50	Bench	14

1st 2nd 3rd 4th TO	, ,
	ונ
28 WFU 13 9 9 21 5	2
12	_
3 GT 17 11 15 19 6	2



GAME #25: VIRGINIA TECH 64, GEORGIA TECH 61 (OT)



Georgia Tech at Virginia Tech

Georgia Tech - 61		Rec	ord: 16-																		
			FG	3P	FT	Re	ebou	inds	Fo	uls	тр	A.C.	то	ст	Blo	cks			Shootin	ng By Pe	eriod
NO. Name		Min	M-A	M-A	M-A	OR	DR	TOT	PF	FD	11-	АЗ	10	31	BS	BA	+/-	15	t FG%	5-12	41.7%
4 Anne Francoise Diouf	F	06:30	0-0	0-0	0-0	0	1	1	0	0	0	0	0	0	1	0	-6		3PT%	2-3	66.7%
13 Lorela Cubaj	F	35:31	3-9	0-0	0-0	1	9	10	3	2	6	1	4	2	1	0	-4		FT%	0-0	0%

			FG	3P	FT	Re	bou	nds	Fo	uls	TD	AS	TO	ст	Blo	cks	+/-	
NO.	Name	Min	M-A	M-A	M-A	OR	DR	TOT	PF	FD	11-	АЗ	10	31	BS	BA	+/-	15
4	Anne Francoise Diouf F	06:30	0-0	0-0	0-0	0	1	1	0	0	0	0	0	0	1	0	-6	
13	Lorela Cubaj F	35:31	3-9	0-0	0-0	1	9	10	3	2	6	1	4	2	1	0	-4	
31	Lotta-Maj Lahtinen G	45:00	4-9	1-3	0-0	0	4	4	3	2	9	2	3	2	0	0	-3	2º
33	Francesca Pan G	41:56	7-18	0-5	5-5	0	2	2	4	4	19	0	3	0	0	0	3	
41	Kierra Fletcher G	43:23	8-16	0-0	1-3	5	8	13	1	3	17	3	3	0	1	2	1	
2	Jasmine Carson	14:12	3-5	2-2	0-0	0	5	5	1	0	8	0	6	0	0	0	3	3r
20	Nerea Hermosa	22:13	1-2	0-0	0-0	2	2	4	3	0	2	0	1	1	2	0	-4	Г
12	Kondalia Montgomery	00:55	0-0	0-0	0-0	0	0	0	0	0	0	0	0	0	0	0	-3	
00	Daijah Jefferson	15:20	0-0	0-0	0-0	0	1	1	1	0	0	0	0	0	0	0	-2	Δt
Tear	n					0	0	0			0		0					1
Tota	ıls		26-59	3-10	6-8	8	32	40	16	11	61	6	20	5	5	2	-3	
												_			_			1 -

L	1 st	FG%	5-12	41.7%
1		3PT%	2-3	66.7%
L		FT%	0-0	0%
ı	2 nd	FG%	6-13	46.2%
L		3PT%	0-1	0.0%
ı		FT%	2-3	66.7%
ı	3 rd	FG%	8-14	57.1%
ı		3PT%	0-1	0.0%
L		FT%	2-3	66.7%
1	4 th	FG%	4-13	30.8%
1		3PT%	1-4	25.0%
1		FT%	2-2	100%
Ξ	:01	FG%	3-7	42.9%
		3PT%	0-1	0.0%
		FT%	0-0	0%
	GM	FG%	26-59	44.1%

3PT%	2-3	66.7%
FT%	0-0	0%
2nd FG%	6-13	46.2%
3PT%	0-1	0.0%
FT%	2-3	66.7%
3rd FG%	8-14	57.1%
3PT%	0-1	0.0%
FT%	2-3	66.7%
4th FG%	4-13	30.8%
3PT%	1-4	25.0%
FT%	2-2	100%
:OT FG%	3-7	42.9%
3PT%	0-1	0.0%
FT%	0-0	0%
GM FG%	26-59	44.1%
3PT%	3-10	30.0%
FT%	6-8	75.0%

																		Dead	Ball Reb	ou
Virgir	nia Tech - 64	Re	cord: 18	-6 (8-5)															
			FG	3P	FT	Re	bou	nds	Fo	uls	TP	AS	то.	СТ	Blo	cks		Shootin	ng By P	eri
NO.	Name	Min	M-A	M-A	M-A	OR	DR	TOT	PF	FD	IP	AS	10	31	BS	BA	+/-	1st FG%	5-14	
21	Lydia Rivers F	31:58	4-5	0-0	0-0	5	8	13	1	3	8	0	5	2	0	0	12	3PT%	1-3	
33	Elizabeth Kitley C	32:06	5-11	0-0	4-7	0	4	4	2	5	14	2	1	1	1	3	1	FT%	0-0	
2	Aisha Sheppard G	42:42	5-15	5-9	2-2	0	2	2	1	1	17	2	2	0	0	2	0	2 nd FG%	4-16	
4	Dara Mabrey G	37:59	4-12	2-6	0-0	1	2	3	3	2	10	0	3	1	0	0	0	3PT%	1-5	
5	Taja Cole G	39:41	3-11	1-3	1-3	1	7	8	2	4	8	8	4	3	1	0	4	FT%	0-0	
0	Trinity Baptiste	23:12	2-6	0-0	0-0	1	0	1	2	0	4	0	2	0	0	0	-10	3rd FG%	11-18	
22	Cayla King	14:38	1-2	1-2	0-0	0	0	0	0	1	3	0	0	0	0	0	5	3PT%	5-5	
40	Alex Obouh Fegue	02:44	0-1	0-0	0-0	0	0	0	0	0	0	0	0	0	0	0	3	FT%	0-1	
Tear	n					2	2	4			0		0					4th FG%	2-10	
Tota	ls		24-63	9-20	7-12	10	25	35	11	16	64	12	17	7	2	5	3	3PT%	1-4	
												Т	echr	nical	Fou	ıls::N	ONE	FT%	3-5	
																		:OT FG%	2-5	

0	2	0	0	0	-10	П	3 rd	FG%	11-18	61.1%
0	0	0	0	0	5	П		3PT%	5-5	100.0%
0	0	0	0	0	3	П	1	FT%	0-1	0%
	0					Ш	4 th	FG%	2-10	20.0%
12	17	7	2	5	3	1		3PT%	1-4	25.0%
Т	echr	nical	Fou	ls::N	ONE	1		FT%	3-5	60%
							:01	FG%	2-5	40.0%
							1	3PT%	1-3	33.3%
							1	FT%	4-6	66.7%
							GM	FG%	24-63	38.1%
								3PT%	9-20	45.0%
								FT%	7-12	58.3%
								Dead	Ball Reb	ounds: 2, 0
_						_	_			
	0 0 12 T	0 0 0 0 0 12 17 Techr	0 0 0 0 0 0 12 17 7 Technical	0 0 0 0 0 0 0 0 0 0 0 0 0 0 0 0 0 0 0	0 0 0 0 0 0 0 0 0 0 0 0 0 0 0 0 0 0 0	0 0 0 0 0 5 0 0 0 0 0 3 0 0 0 0 1 3	0 0 0 0 0 0 5 0 0 0 0 0 3 12 17 7 2 5 3 Technical Fouls::NONE	0 0 0 0 0 5 0 0 0 0 0 3 12 17 7 2 5 3 Technical Fouls: NONE	0 0 0 0 0 0 5 5 0 0 0 0 0 0 0 0 0 0 0 0	0 0 0 0 0 0 5 3 3PT% 5 5 1 1 1 1 1 1 1 1 1 1 1 1 1 1 1 1 1

	GT	Hokies										
Dinner lead			Points from	GT	Hokies	Per	iod	by P	erio	d S	corin	q
	,	7 (1 ^{st OT} 3:00)	Turnovers	15	21		1st	2nd	3rd	4th	OT1	тот
Best Scoring Run	10(2 nd 2:37)	12(1st OT 3:00)	Paint	22	30						_	
Lead Changes		12	Second Chance	5	14	GT	12	14	18	11	6	61
Times Tied		3	Fast Breaks	0	6	Hokies		9	27	8	9	64
Time with Lead	28:18	14:24	Bench	10	7	nokies		9	21	٥	9	04

GAME #26: GEORGIA TECH 65, NO. 4/4 NC STATE 61



Georgia Tech at NC State

02/16/20 Revnolds Colliseum Raleigh

				FG	3P	FT	Re	bou	nds	Fo	uls	ТР		то	~=	Blo	cks	Ι,	Г	Shooti	ng By Pe	riod
NO.	Name		Min	M-A	M-A	M-A	OR	DR	тот	PF	FD	IP	AS	10	SI	BS	BA	+/-	15	FG%	7-17	41.2%
4	Anne Francoise Diouf	F	16:20	1-1	0-0	0-0	0	2	2	4	0	2	0	1	0	0	0	16	ı	3PT%	2-5	40.09
13	Lorela Cubaj	F	35:49	0-3	0-0	1-4	1	1	2	3	6	1	2	1	1	0	0	3	ı	FT%	2-2	100%
31	Lotta-Maj Lahtinen	G	36:40	3-8	1-4	2-2	0	7	7	2	3	9	5	3	4	0	0	8	2 ⁿ	d FG%	3-11	27.3%
33	Francesca Pan	G	40:00	11-24	4-9	4-5	3	4	7	2	3	30	4	3	0	0	0	4		3PT%	1-6	16.7%
41	Kierra Fletcher	G	22:14	4-6	0-0	0-0	0	0	0	2	2	8	3	0	0	0	1	14		FT%	0-2	0%
2	Jasmine Carson		13:39	1-6	1-3	0-0	2	1	3	0	0	3	0	1	0	0	2	-15	3rc	FG%	12-15	80.0%
20	Nerea Hermosa		27:05	6-6	0-0	0-2	1	5	6	4	2	12	1	2	1	3	0	-9	ľ	3PT%	1-2	50.0%
00	Daijah Jefferson		04:53	0-0	0-0	0-0	0	0	0	1	0	0	0	0	0	0	0	3	ı	FT%	1-3	33.3%
3	Sarah Bates		03:20	0-1	0-1	0-0	0	0	0	0	0	0	0	0	0	0	0	-4	att	FG%	4-12	33.3%
Tean	n						2	1	3			0		1					1	3PT%	2-4	50.0%
Tota	ls			26-55	6-17	7-13	9	21	30	18	16	65	15	12	6	3	3	4		FT%	4-6	66.7%
													T	echn	ical	Fou	ls::N	ONE	GI	IFG%	26-55	47.3%
																			ı	3PT%	6-17	35.3%
																			ı	FT%	7-13	53.8%

NC S	ate - 61		Rec	cord: 22	2-3 (11-	3)															-	, .
				FG	3P	FT	Re	bou	ınds	Fo	uls	TD	40	то	СТ	Blo	cks	+/-	Г	Shooti	ng By Pe	riod
NO.	Name		Min	M-A	M-A	M-A	OR	DR	TOT	PF	FD	IP	AS	10	31	BS	BA	+/-	1	st FG%	7-15	46.7%
25	Kayla Jones	F	37:13	7-14	1-6	2-3	2	2	4	1	2	17	0	2	1	0	1	-4		3PT%	1-6	16.7%
33	Elissa Cunane	C	27:46	4-8	1-2	8-8	0	5	5	3	8	17	0	5	0	0	1	-15		FT%	2-3	66.7%
1	Aislinn Konig	G	40:00	0-3	0-1	0-0	0	3	3	0	1	0	5	2	1	1	0	-4	2	nd FG%	5-13	38.5%
3	Kai Crutchfield	G	28:10	1-1	0-0	2-3	0	4	4	3	2	4	3	4	0	1	0	-12		3PT%	1-2	50.0%
11	Jakia Brown-Turner	G	26:51	3-6	1-2	0-0	0	3	3	4	1	7	0	1	2	0	0	-3		FT%	2-2	100%
5	Jada Boyd		19:12	5-11	0-2	2-4	4	3	7	3	3	12	1	0	1	1	0	6	3	rd FG%	4-7	57.1%
23	Grace Hunter		12:07	1-3	0-0	0-0	1	0	1	1	1	2	0	0	1	0	0	4	Г	3PT%	1-3	33.3%
41	Camille Hobby		05:49	1-3	0-0	0-0	0	1	1	1	0	2	0	0	0	0	1	3		FT%	6-9	66.7%
2	Kaila Ealey		02:52	0-0	0-0	0-0	0	0	0	0	0	0	1	0	0	0	0	5	a	th FG%	6-14	42.9%
Tear	n						1	1	2			0		0					1	3PT%	0-2	0.0%
Tota	ls			22-49	3-13	14-18	8	22	30	16	18	61	10	14	6	3	3	-4		FT%	4-4	100%
					•								Te	echn	ical	Fou	ls::N	ONE	G	M FG%	22-49	44.9%
																				3PT%	3-13	23.1%
																			1	FT%	14-18	77.8%
																			-	Dead	Rall Rahn	unde: 2 (

	GAT	NCS	2		1100						
Biggest lead	12 (4 th 6:51)	r cond o oou		GAI	NCS	Peri	od b	y Pe	riod	Sco	oring
			Turnovers	18	14		1st	2nd	3rd	4th	TOT
Best Scoring Run	8(4 th 6:51)	8(2 nd 3:54)	Paint	24	32		40	-			05
Lead Changes	7	,	Second Chance	8	12	GAT	18	/	26	14	65
Times Tied	4	ļ	Fast Breaks	8	13	NCS	47	40	15	10	61
Time with Lead	28:55	08:13	Bench	15	16	NCS	17	13	15	16	ы

GAME #27: NO. 5/6 LOUISVILLE 58, GEORGIA TECH 47



Official Basketball BoxScore - Final **Louisville at Georgia Tech** 02/20/20 McCarrish Pavlion, Atlanta Georgia Tech vs. Louisville

				FG	3P	FT	Re	bou	nds	Fo	uls	Τ.	••	то		Blo	cks	.,	ıſ
NO.	Name		Min	M-A	M-A	M-A	OR	DR	TOT	PF	FD	TP	AS	10	51	BS	BA	+/-	ŀ
21	Kylee Shook	F	37:07	6-11	1-2	0-0	1	12	13	4	0	13	1	3	0	4	0	10	П
33	Bionca Dunham	F	28:04	2-4	0-0	0-0	2	2	4	3	1	4	1	2	0	0	0	16	ıl
1	Dana Evans	G	34:18	4-10	3-4	3-4	0	2	2	2	3	14	2	2	0	0	0	6	ŀ
4	Elizabeth Balogun	G	31:19	2-10	0-4	0-0	2	2	4	2	2	4	1	1	0	3	0	12	Н
23	Jazmine Jones	G	34:37	7-10	1-1	3-3	2	5	7	3	6	18	3	3	2	0	0	18	П
2	Yacine Diop		17:35	1-2	1-1	0-0	1	0	1	0	1	3	0	0	0	0	0	-8	
22	Elizabeth Dixon		05:20	0-0	0-0	0-0	0	0	0	1	0	0	0	1	0	0	0	-3	П
5	Mykasa Robinson		11:40	1-2	0-0	0-0	1	1	2	2	1	2	2	2	0	1	0	4	П
Tean	n						0	1	1			0		0					
Γota	ls			23-49	6-12	6-7	9	25	34	17	14	58	10	14	2	8	0	11	П
													Т	ech	nical	Fou	ls: N	ONE	1

ks	.,		Shooti	ng By P	eriod
BA	+/-	1 st	FG%	8-14	57.1%
0	10		3PT%		66.7%
0	16		FT%	1-2	50%
0	6	2 nd	FG%	7-14	50.0%
0	12		3PT%		25.0%
0	18		FT%	2-2	100%
0	-8	3 rd	FG%		42.9%
0	-3		3PT%		100.0%
0	4		FT%		100%
		4th	FG%	5-14	35.7%
0	11		3PT%		33.3%
	ONE	!	FT%	2-2	100%
i IN	UNE	GM		23-49	46.9%
			3PT%		50.0%
			FT%	6-7	85.7%
			Dead	Ball Reb	ounds: 0, 2

				FG	3P	FT	Re	bou	nds	Fo	uls					Blo	cks	
NO.	Name		Min	M-A	M-A	M-A	OR	DR	TOT	PF	FD	IP	AS	то	SI	BS	BA	+/-
4	Anne Francoise Diouf	F	04:26	0-0	0-0	0-0	0	0	0	0	0	0	0	0	0	0	0	-11
13	Lorela Cubaj	F	29:08	2-5	0-0	5-6	0	4	4	4	4	9	1	0	1	0	0	-2
31	Lotta-Maj Lahtinen	G	38:29	5-16	0-3	1-2	2	3	5	2	3	11	2	1	0	0	1	-11
33	Francesca Pan	G	40:00	1-8	1-4	2-2	0	3	3	2	4	5	3	2	2	0	2	-11
41	Kierra Fletcher	G	18:08	2-8	0-0	3-5	4	2	6	4	3	7	0	1	0	0	1	-9
20	Nerea Hermosa		36:49	5-9	0-0	1-2	2	2	4	1	1	11	1	0	0	0	1	-2
2	Jasmine Carson		17:51	2-8	0-4	0-0	0	3	3	0	1	4	0	0	0	0	2	-3
00	Daijah Jefferson		05:09	0-1	0-1	0-0	1	0	1	0	0	0	0	1	0	0	0	-7
12	Kondalia Montgomery		10:00	0-2	0-0	0-0	1	0	1	1	1	0	1	0	0	0	1	1
Tean	n						4	0	4			0		1				
Tota	ls			17-57	1-12	12-17	14	17	31	14	17	47	8	6	3	0	8	-11
													т	echi	nical	Fou	le. V	ONE

nds	Fo	uls	τn	40	то	СТ	Blo	cks	+/-		Shooti	ng By Po	eriod
TOT	PF	FD	IP	AS	10	51	BS	BA	+/-	1	t FG%	6-13	46.2%
0	0	0	0	0	0	0	0	0	-11		3PT%	1-1	100.0%
4	4	4	9	1	0	1	0	0	-2	L	FT%	1-2	50%
5	2	3	11	2	1	0	0	1	-11	2	nd FG%	5-14	35.7%
3	2	4	5	3	2	2	0	2	-11		3PT%	0-5	0.0%
6	4	3	7	0	1	0	0	1	-9		FT%	2-2	100%
4	1	1	11	1	0	0	0	1	-2	31	d FG%	3-14	21.4%
3	0	1	4	0	0	0	0	2	-3		3PT%	0-2	0.0%
1	0	0	0	0	1	0	0	0	-7	L	FT%	4-4	100%
1	1	1	0	1	0	0	0	1	1	41	h FG%	3-16	18.8%
4			0		1						3PT%	0-4	0.0%
31	14	17	47	8	6	3	0	8	-11		FT%	5-9	55.6%
JI	17		71					-		G	M FG%	17-57	29.8%
				- 1	echi	nical	Fou	IIS: N	IONE		3PT%	1-12	8.3%
										1	FT%	12-17	70.6%
											Dead	Ball Rebo	ounds: 4, 1

	UL	GT	Points fr
Biggest lead	13 (4th 0-34)	0 (1 st 10:00)	Turnove
Best Scoring Run	9 (1 st 6:50)	8 (3 ^{ra} 1:54)	Paint
Lead Changes	()	Second
Times Tied	()	Fast Bre
Time with Lead	39:02	00:00	Bench

Points from	UL	GT	Pe	riod	by P	erio	d Sc	oring
Turnovers	9	11		1st	2nd	3rd	4th	TOT
Paint	26	30		1	1	_		58
Second Chance	12	12	U	19	17	9	13	58
Fast Breaks	11	5	_	- 44	40	40	44	47
Bench	5	15	٦	14	12	10	11	4/

GAME #28: GEORGIA TECH 65, NO. 17/18 FLORIDA STATE 62



Official Basketball Box Score - Final Florida St. at Georgia Tech 02/23/20 McCarrish Pavilion, Atlanta Georgia Tech vs. Florida State

Officials: Bryan Brunette, Carla Fountain, Mark Resch

lori	da St 62		Re	cord: 2	1-6 (10	-6)															
				FG	3P	FT	Re	bou	ınds	Fo	uls	TD	40	то	СТ	Blo	cks	+/-	Shooti	ng By Pe	eriod
NO.	Name		Min	M-A	M-A	M-A	OR	DR	TOT	PF	FD	IP	AS	10	31	BS	BA	+ /-	1st FG%	7-15	46.7%
15	Kiah Gillespie	F	38:12	3-8	1-2	2-3	2	8	10	3	3	9	1	0	0	1	0	-3	3PT%	2-3	66.7%
1	River Baldwin	С	13:46	2-4	0-0	0-0	0	1	1	1	0	4	0	0	0	1	1	-1	FT%	1-1	100%
12	Nicki Ekhomu	G	39:07	9-17	2-5	1-2	0	2	2	4	4	21	3	4	0	1	0	-2	2nd FG%	7-13	53.8%
13	Nausia Woolfolk	G	29:51	3-8	1-4	0-0	1	1	2	5	2	7	1	4	0	0	0	-11	3PT%	2-5	40.0%
24	Mo. Jones	G	09:39	0-3	0-0	0-0	0	2	2	1	0	0	0	0	0	0	0	-5	FT%	1-2	50%
2	Sammie Puisis		22:44	1-3	1-2	1-2	0	1	1	0	2	4	0	1	3	0	0	2	3rd FG%	5-14	35.7%
32	Valencia Myers		18:06	2-2	0-0	1-2	1	3	4	5	1	5	0	2	2	1	0	-3	3PT%	2-6	33.3%
10	Kourtney Weber		28:35	4-8	2-5	2-3	0	3	3	3	3	12	4	1	1	0	0	8	FT%	1-2	50%
Tear	n						2	1	3			0		1					4th FG%	5-11	45.5%
Tota				24-53	7-18	7-12	6	22	28	22	15	62	9	13	6	4	1	-3	3PT%	1-4	25.0%
100	MO .			24-55	7-10	1-12	U	22	20	22	10	UZ.				_		ONE	FT%	4-7	57.1%
														ecn	nica	rou	iis: i\	ONE	GM FG%	24-53	45.3%
																			3PT%	7-18	38.9%
																			FT%	7-12	58.3%

																			Dead	Ball Rebr	ounds: 3, 1
eor	gia Tech - 65		Re	cord: 1	8-10 (9	1-8)															
				FG	3P	FT	Re	bou	nds	Fo	uls	TD	40	то	СТ	Blo	cks	+/-		ng By Pe	eriod
NO.	Name		Min	M-A	M-A	M-A	OR	DR	TOT	PF	FD	11	AS	10	31	BS	BA	+/-	1st FG%	8-17	47.1%
4	Anne Francoise Diouf	F	00:27	0-0	0-0	0-0	0	1	1	0	1	0	0	0	0	0	0	0	3PT%	2-4	50.0%
13	Lorela Cubaj	F	38:54	4-9	0-0	5-6	5	6	11	2	5	13	4	4	0	0	0	5	FT%	1-2	50%
31	Lotta-Maj Lahtinen	G	37:49	2-4	0-1	1-4	0	5	5	4	4	5	3	3	1	0	1	5	2 nd FG%	5-13	38.5%
33	Francesca Pan	G	40:00	8-22	6-13	1-2	0	0	0	1	4	23	1	1	6	0	3	3	3PT%	1-5	20.0%
41	Kierra Fletcher	G	36:50	5-9	0-0	4-5	1	4	5	3	5	14	3	3	0	0	0	3	FT%	0-0	0%
20	Nerea Hermosa		23:58	3-4	0-0	4-6	3	5	8	4	3	10	0	0	0	1	0	14	3rd FG%	7-14	50.0%
2	Jasmine Carson		08:57	0-4	0-3	0-0	0	1	1	0	0	0	0	0	0	0	0	-5	3PT%	2-5	40.0%
3	Sarah Bates		05:19	0-0	0-0	0-0	0	0	0	1	0	0	1	2	0	0	0	-2	FT%	6-7	85.7%
00	Daijah Jefferson		04:27	0-0	0-0	0-0	0	1	1	0	0	0	0	0	1	0	0	-4	4th FG%	2-8	25.0%
12	Kondalia Montgomery		03:19	0-0	0-0	0-0	0	0	0	0	0	0	0	0	0	0	0	-4	3PT%	1-3	33.3%
ear	n						3	2	5			0		0				-	FT%	8-14	57.1%
ota				22-52	6.17	15-23	_		37	15	22	•	12	_	8	1	4	3	GM FG%	22-52	42.3%
Ole	115			22-32	0-17	10-23	12	23	31	10	22	03			-		_		3PT%	6-17	35.3%
													T	echr	nical	Fou	ls: N	ONE	FT%	15,23	65.2%

	FSU	0.7									
	F5U	GT	Points from	FSU	GT	Pai	hoir	w Do	riod	Sco	orina
Biggest lead	9 (3 rd 4:34)	8 (4 th 9:18)	Turnovers	22	15						TOT
Best Scoring Run	6 (1 st 1:31)	12 (4 th 9:18)	Paint	28	26	\vdash	+	1			
Lead Changes		4	Second Chance	3	11	FS	J 17	17	13	15	62
Times Tied		7	Fast Breaks	11	6	-		11			05
Time with Lead	12:53	21:44	Bench	21	10	GT	19	11	22	13	65



GAME #29: GEORGIA TECH 56, CLEMSON 44



Official Basketball Box Score - Final Georgia Tech at Clemson 03/01/20 Littlejohn Coiseum, Clemson 2019-20 Women's Basketball

Georgia Tech - 56

			FG	3	г.	ne	DOU	IIIus	FU	uis	TD	40	то	СТ	DIU	CNS		
NO.	. Name	Min	M-A	M-A	M-A	OR	DR	TOT	PF	FD	IP	AS	10	31	BS	BA	+/-	1
4	Anne Francoise Diouf F	21:33	2-7	0-0	0-0	2	4	6	2	1	4	1	0	0	1	1	6	ı
13	Lorela Cubaj F	36:12	3-8	0-1	0-0	1	6	7	3	3	6	1	1	1	0	0	15	ı
31	Lotta-Maj Lahtinen G	32:40	9-14	0-2	0-0	4	8	12	3	3	18	4	2	2	0	0	17	2
33	Francesca Pan G	38:28	4-14	2-7	0-0	0	1	1	3	2	10	2	0	0	0	0	11	
41	Kierra Fletcher G	38:06	4-7	0-0	3-3	3	1	4	1	5	11	4	3	1	0	1	13	
2	Jasmine Carson	13:58	1-7	1-6	0-0	1	1	2	0	0	3	1	2	2	0	0	-7	3
20	Nerea Hermosa	19:03	2-2	0-0	0-0	0	0	0	1	0	4	0	2	1	0	0	5	ľ
Tear	n					1	1	2			0		0					ı
Tota	ıls		25-59	3-16	3-3	12	22	34	13	14	56	13	10	7	1	2	12	١,

Shooting By Period

1st FG% 6-16 37.5

3PT% 1-4 25.5

FT% 0-0 0.0

2nd FG% 7-15 46.7

3PT% 0-3 0.0

2nd FG% 7-15 46.7

3PT% 2-4 50.0

FT% 2-2 100

4pt FG% 9-15 60.0

FT% 1-1 1 100

MFG% 25-59 42.2

MFG% 3-3 16 18.8

FT% 3-3 10.0

Dead Ball Rebounds: 5 Shooti.

1st FG%
3PT%
5 FT%
7 2nd FG%
3PT%
7 2nd FG%
3PT%
6 Shootine **

Shootine 37.5% 25.0% 0% 46.7% 0.0% 0.0% 23.1% 50.0% 100% 60.0% 100% 42.4% 18.8% 100.0%

Technical Fouls::NONE

Clemson - 44	R	ecord: 7-2	22 (3
		FG	31

			FG	35	FI	ne	DOU	IIus	FU	uis	TD	AC	TO	CT	DIU	CNS	+/-	
NO.	Name	Min	M-A	M-A	M-A	OR	DR	TOT	PF	FD	11	АЗ	10	31	BS	BA	+/-	1
5	Amari Robinson F	25:31	1-4	0-2	0-0	0	0	0	3	0	2	0	3	2	0	0	-10	ı
44	Kobi Thornton F	28:02	5-12	0-2	1-2	1	2	3	1	3	11	0	3	0	1	0	-10	ı
12	Hannah Hank C	18:43	2-5	0-0	0-0	1	4	5	3	4	4	0	0	0	0	0	1	2
1	Destiny Thomas G	25:05	1-6	0-4	0-0	0	1	1	2	0	2	1	2	0	0	0	-17	
31	Shania Meertens G	36:51	4-7	0-1	0-0	0	6	6	1	0	8	3	3	1	0	0	-13	
22	Danae McNeal	09:08	1-2	0-0	0-0	0	0	0	0	0	2	0	1	0	0	0	6	9
35	Nique Cherry	15:56	2-6	0-1	3-3	2	4	6	1	3	7	1	2	0	0	0	-2	Г
55	Tylar Bennett	16:46	1-1	0-0	0-0	0	2	2	0	1	2	1	1	0	1	0	-6	
24	Mikayla Hayes	02:28	0-1	0-0	0-0	1	0	1	0	1	0	0	0	0	0	0	-3	4
32	Chyna Cotton	13:42	0-1	0-0	0-0	1	1	2	2	1	0	0	0	0	0	1	-3	Г
2	Kaylee Sticker	07:48	2-3	2-3	0-0	0	1	1	1	0	6	0	1	0	0	0	-3	
Tear	n		•	•	•	0	1	1			0		0					
Tota	ils		19-48	2-13	4-5	6	22	28	14	13	44	6	16	3	2	1	-12	Г

Dead Ball Rebounds: 1

Shooting By Period

1⁸¹ FG% 4-15 26.7

3PT% 0-3 0.0

FT% 1-1 100

2⁹⁴ FG% 5-13 38.7

3PT% 1-5 20.0

FT% 1-1 100

3⁹⁴ FG% 5-9 55.

3PT% 0-1 0.0

5PT% 0-1 40.0

5PT% 0-1 40.0

6PT% 1-1 45.5

3PT% 1-1 45.5

3PTM 1-1 45.5 26.7%
0.0%
100%
38.5%
20.0%
100%
55.6%
0.0%
66.7%
45.5%
25.0%
0%
39.6%
15.4%
80.0%

GaT CLE Biggest lead 12 (4th 0:31) 1 (4th 4:45) Best Scoring Run 13(4th 0:31) 6(4th 7:30) Lead Changes
Times Tied
Time with Lead 38:02 00:04

Points from	GaT	CLE	ĺ	Perio	od b	у Ре	riod	Sco	oring
Turnovers	10	10			1st	2nd	3rd	4th	TOT
Paint	26	26		GaT					
Second Chance	6	2		Gai	13	14	10	19	56
Fast Breaks	4	0		CLE	c	10	10	11	44
Bench	7	17		OLE	9	12	12	111	+4

23





HEAD COACH NELL FORTNER

1st Season • Texas '82

Nell Fortner was named the sixth head coach of Georgia Tech women's basketball on April 9, 2019. One of the most successful coaches in women's basketball history, Fortner has compiled a 324-197 (.620) record as a head coach at the collegiate, professional and international levels. She has led teams to Big Ten (Purdue - 1997) and Southeastern Conference (Auburn - 2009) championships and, perhaps most notably, coached the United States national team to three international titles from 1997-2000, including the gold medal at the 2000 Summer Olympics in Sydney, Australia. Fortner is the winningest coach in the history of the USA women's basketball national team, having compiled a 101-14 (.878) record. In addition to the 2000 Olympics championship, she also led the team to the gold medal at the 1998 World Championship in Berlin, Germany and the 1998 William Jones Cup in Taipei, Taiwan. At the collegiate level, Fortner has nine seasons of experience as a head coach - one at Purdue (1996-97) and eight at Auburn (2004-12) – and has compiled a 181-127 (.581) overall record in the college ranks.

THE FORTNER FILE

PERSONAL

Education Texas, 1982 (Physical Edcuation);

Stephen F. Austin, 1987 (Master's of Education)

COACHING EXPERIENCE

Head Coach, Killen (Texas) H.S. 1983-86 1986-87 Graduate Assistant, Stephen F. Austin 1987-90 Assistant Coach, Stephen F. Austin Assistant Coach, Louisiana Tech 1990-95 Assistant Coach, U.S. National Team 1995-96 1996-97 Head Coach, Purdue 1997-2000 Head Coach, U.S. National Team 2000-03 Head Coach/General Manager, Indiana Fever

2004-12 Head Coach, Auburn 2019-Present Head Coach, Georgia Tech

COLLEGE COACHING RECORD

SEASON	SCH00L	RECORD	ACC FINISH	I POSTSEASON
1987-88	Stephen F. Austin	29-5		NCAA Tourn. 2nd rd.
1988-89	Stephen F. Austin	30-4		NCAA Tourn. 2nd rd.
1989-90	Stephen F. Austin	28-3		NCAA Tourn. 2nd rd.
1990-91	Louisiana Tech	18-12		NCAA Tourn. 1st rd.
1991-92	Louisiana Tech	20-10		NCAA Tourn. 1st rd.
1992-93	Louisiana Tech	26-6		NCAA Tourn. Elite 8
1993-94	Louisiana Tech	31-4		NCAA Tourn. Runners-Up
1994-95	Louisiana Tech	28-5		NCAA Tourn. Sweet 16
1996-97	Purdue	17-11		NCAA Tourn. 2nd rd.
2004-05	Auburn	16-13		
2005-06	Auburn	14-15		
2006-07	Auburn	21-13		WNIT Quarterfinals
2007-08	Auburn	20-12		NCAA Tournament
2008-09	Auburn	30-4		NCAA Tourn. 2nd rd.
2009-10	Auburn	15-16		
2010-11	Auburn	16-16		WNIT 2nd rd.
2011-12	Auburn	13-17		
2019-20	Georgia Tech	19-10		
Bold = Head	Coach			

HEAD COACH (10 SEASONS) ASSISTANT COACH (8 SEASONS) 18 OVERALL SEASONS

Stephen F. Austin (3 seasons) 87-12 (.879) Louisiana Tech (5 seasons) 123-37 (.769) Purude (1 season) Auburn (8 seasons) Georgia Tech (1 season)

181-127 (.581) 210-49 (.811) 391-176 (.691)

17-11 (.607) 145-106 (.578) 19-10 (.667)

FORTNER PROFESSIONAL COACHING

PROFESSIONAL COACHING EXPERIENCE

RECORD SEASON **TEAM** 1997-2000 **USA Basketball** 101-14 2001 Indiana Fever 10-22 2002 Indiana Fever 16-16 2003 **Indiana Fever** 16-18

Overall with U.S. national team 101-14 (.878) **Overall with Indiana Fever** 42-56 (.429)

USA WOMEN'S BASKETBALL TOURNAMENT MEDALS

Tournament	Record	Place
2000 Olympic Games	8-0	Gold
1999 Pan American Games	4-3	Bronze
1998 FIBA World Championship	9-0	Gold
1998 R. William Jones Cup	5-0	Gold

FORTNER HEAD COACHING EXPERIENCE

1996-97	Purdue (17-11, 12-4 Big Ten - Big Ten regular-season champion, NCAA
	Tournament)
1997-2000	U.S. National Team (101-14)
2001	Indiana Fever (10-22)
2002	Indiana Fever (16-16)
2003	Indiana Fever (16-18)
2004-05	Auburn (16-13, 6-8 SEC)
2005-06	Auburn (14-15, 4-10 SEC)
2006-07	Auburn (21-13, 6-8 SEC)
2007-08	Auburn (20-12, 7-7 SEC - NCAA Tournament)
2008-09	Auburn (30-4, 12-2 SEC - SEC regular-season champion, NCAA
	Tournament)
2009-10	Auburn (15-16, 5-11 SEC)
2010-11	Auburn (16-16, 8-8 SEC - WNIT)
2011-12	Auburn (13-17, 5-11 SEC - WNIT)
2019-20	Georgia Tech (19-10)

Overall at Purdue 17-11 (.607) Overall with U.S. national team 101-14 (.878) Overall with Indiana Fever 42-56 (429) **Overall at Auburn** 145-106 (.578) **Overall at Georgia Tech** 19-10 (.667) Overall as a college head coach 181-127 (.571) Overall as a head coach 324-197 (.620)



CAREER STATS

Individual Career History

	Bates, Sarah																		
		- 1	Total		3-Point		F-Throws	s		Rebo	ounds							-	Scoring
Season	gp-gs	min/avg	fg-fga	pct	fg-fga	pct	ft-fta	pct	off	def	tot	avg	pf	fo	ast	to	blk	stl	pts avg
2019-20 TOTAL	17-0 17-0	82/4.8 82/4.8	6-24 6-24	.250 .250	3-16 3-16	.188 .188	3-5 3-5	.600 .600	0	6 6	6 6	0.4 0.4	6 6	0	3 3	5 5	0	3	18 1.1 18 1.1
							Carson, Ja	smine	9										
			Total	1	3-Point	- 1	F-Throws	s		Rebo	ounds							1	Scoring
Season	gp-gs	min/avg	fg-fga	pct	fg-fga	pct	ft-fta	pct	off	def	tot	avg	pf	fo	ast	to	blk	stl	pts avg
2018-19	22-1	120/5.5	14-53	.264	11-38	.289	5-8	.625	0	3	3	0.1	12	0	5	9	0	7	44 2.0
2019-20 TOTAL	29-6 51-7	663/22.9 783/15.4	106-293 120-346	.362 .347	52-152 63-190	.342 .332	32-41 37-49	.780 .755	20 20	77 80	97 100	3.3 2.0	27 39	0	20 25	57 66	3	29 36	296 10.2 340 6.7
							Cubaj, L	orela											
			Total		3-Point F-Throws						ounds		_						Scoring
Season	gp-gs	min/avg	fg-fga	pct	fg-fga	pct	ft-fta	pct	off_	def	tot	avg	pf	fo	ast	to_	blk	stl	pts avg
2017-18 2018-19	34-32 30-29	701/20.6 851/28.4	57-173 90-220	.329 .409	1-6 1-4	.167 .250	12-26 28-56	.462 .500	46 70	104 149	150 219	4.4 7.3	72 96	1 2	50 59	52 70	26 31	46 44	127 3.7 209 7.0
2019-20	29-28	992/34.2	119-261	.456	7-24	.292	45-78	.577	58	169	227	7.8	85	1	73	55	33	34	290 10.0
TOTAL	93-89	2544/27.4	266-654	.407	9-34	.265	85-160	.531	174	422	596	6.4	253	4	182	177	90	124	626 6.7
Diouf, Anne																			
			Total		3-Point		F-Throws	S		Rebo	ounds								Scoring
Season	gp-gs	min/avg	fg-fga	pct	fg-fga	pct	ft-fta	pct	off	def	tot	avg	pf	fo	ast	to	blk	stl	pts avg
2016-17	13-1	31/2.4	1-2	.500	0-0	.000	0-0	.000	2	7	9	0.7	3	0	0	3	2	1	2 0.2
2018-19	26-0	182/7.0	10-31	.323	0-0	.000	12-15	.800	16	30	46	1.8	19	0	4	18	5	8	32 1.2
2019-20 TOTAL	27-10 66-11	335/12.4 548/8.3	16-51 27-84	.314 .321	0-1 0-1	.000	5-14 17-29	.357 .586	30 48	57 94	87 142	3.2 2.2	32 54	0	5 9	21 42	10 17	4 13	37 1.4 71 1.1
							Fletcher,	Kierra											
			Total		3-Point		F-Throws	s		Rebo	ounds								Scoring
Season	gp-gs	min/avg	fg-fga	pct	fg-fga	pct	ft-fta	pct	off	def	tot	avg	pf	fo	ast	to	blk	stl	pts avg
2017-18	34-34	902/26.5 853/31.6	98-233	.421	0-2	.000	61-102	.598	57	120	177 156	5.2	88	2	78 74	60	10	55 47	257 7.6
2018-19 2019-20	27-27 29-29	1012/34.9	81-221 110-249	.367 .442	0-3 2-13	.000	79-111 73-99	.712 .737	60 78	96 103	156 181	5.8 6.2	68 62	2 1	87	67 62	10 6	36	241 8.9 295 10.2
TOTAL		I .	289-703	.411	2-18	.111	213-312	.683	195	319	514	5.7	218	5	239	189	26	138	793 8.8
							Hermosa,	Nerea											
			Total		3-Point		F-Throws	s		Rebo	ounds								Scoring
Season	gp-gs	min/avg	fg-fga	pct	fg-fga	pct	ft-fta	pct	off	def	tot	avg	pf	fo	ast	to	blk	stl	pts avg
2019-20 TOTAL	29-15 29-15	602/20.8 602/20.8	82-148 82-148	.554 .554	0-0 0-0	.000	20-36 20-36	.556 .556	51 51	62 62	113 113	3.9 3.9	54 54	1 1	23 23	45 45	21 21	18 18	184 6.3 184 6.3
,							Jefferson,	•		-								-1	
		1	_	1		ı		1				ı						1	
•			Total		3-Point		F-Throws				ounds		_						Scoring
Season	gp-gs	min/avg	fg-fga	pct	fg-fga	pct	ft-fta	pct	off	def	tot	avg	pf 47	fo	ast	to	blk	stl	pts avg
2018-19 2019-20	23-0 22-0	191/8.3 142/6.5	16-66 10-28	.242 .357	9-38 2-8	.237 .250	5-8 4.4	.625 1.000	11 10	12 12	23 22	1.0 1.0	17 11	0	6 3	18 9	2	4	46 2.0 26 1.2
TOTAL	45-0	333/7.4	26-94	.277	2-o 11-46	.239	9-12	.750	21	24	45	1.0	28	0	9	9 27	3 5	8	72 1.6



CAREER STATS

Individual Career History

						Lahtinen, Lotta-Maj														
			Total	- 1	3-Point	3-Point F-Throws				Rebo	unds							- 1	Scorin	ng
Season	gp-gs	min/avg	fg-fga	pct	fg-fga	pct	ft-fta	pct	off	def	tot	avg	pf	fo	ast	to	blk	stl	pts	avg
2018-19	30-5	602/20.1	53-159	.333	13-49	.265	23-31	.742	31	34	65	2.2	67	3	66	65	2	48	142	4.7
2019-20	29-28	940/32.4	104-258	.403	29-99	.293	34-64	.531	47	76	123	4.2	64	0	77	62	4	36	271	9.3
TOTAL	59-33	1542/26.1	157-417	.376	42-148	.284	57-95	.600	78	110	188	3.2	131	3	143	127	6	84	413	7.0

					montgomery, itomaana															
			Total	1	3-Point	3-Point F-Throws Rebounds						1						1	Scori	ng
Season	gp-gs	min/avg	fg-fga	pct	fg-fga	pct	ft-fta	pct	off	def	tot	avg	pf	fo	ast	to	blk	stl	pts	avg
2018-19	12-0	43/3.6	3-7	.429	0-0	.000	2-2	1.000	2	2	4	0.3	9	0	2	4	0	1	8	0.7
2019-20	17-0	86/5.1	2-9	.222	0-1	.000	6-10	.600	9	3	12	0.7	13	0	5	5	0	1	10	0.6
TOTAL	29-0	129/4.4	5-16	.313	0-1	.000	8-12	.667	11	5	16	0.6	22	0	7	9	0	2	18	0.6

Nwora, Ronni

Pan, Francesca

			Total		3-Point		F-Throw	s		Rebo	unds								Scorii	ng
Season	gp-gs	min/avg	fg-fga	pct	fg-fga	pct	ft-fta	pct	off	def	tot	avg	pf	fo	ast	to	blk	stl	pts	avg
2016-17	36-35	966/26.8	154-420	.367	63-200	.315	43-68	.632	45	90	135	3.8	101	6	40	78	18	42	414	11.5
2017-18	34-34	1056/31.1	156-445	.351	79-242	.326	95-133	.714	25	64	89	2.6	73	0	66	65	19	41	486	14.3
2018-19	27-24	827/30.6	112-341	.328	58-188	.309	41-51	.804	15	89	104	3.9	65	3	49	63	11	55	323	12.0
2019-20	29-29	1021/35.2	132-379	.348	43-170	.253	67-82	.817	27	87	114	3.9	73	1	75	53	10	38	374	12.9
TOTAL	126-122	3870/30.7	554-1585	.350	243-800	.304	246-334	.737	112	330	442	3.5	312	10	230	259	58	176	1597	12.7

						Scott, Chanin														
			Total	1	3-Point	3-Point F-Throws				Rebo	ounds								Scori	ng
Season	gp-gs	min/avg	fg-fga	pct	fg-fga	pct	ft-fta	pct	off	def	tot	avg	pf	fo	ast	to	blk	stl	pts	avg
2016-17	37-9	677/18.3	65-151	.430	6-12	.500	30-54	.556	62	88	150	4.1	91	1	22	52	9	31	166	4.5
2017-18	33-22	598/18.1	93-200	.465	10-33	.303	25-41	.610	61	68	129	3.9	50	0	24	53	9	28	221	6.7
2018-19	28-3	539/19.3	68-138	.493	1-7	.143	21-32	.656	46	57	103	3.7	57	1	30	45	2	29	158	5.6
TOTAL	98-34	1814/18.5	226-489	.462	17-52	.327	76-127	.598	169	213	382	3.9	198	2	76	150	20	88	545	5.6



DAIJAH JEFFERSON

#00

Redshirt-Sophomore • 6'0" • Guard • Hopewell, Va. • Hopewell

THE JEFFERSON FILE

Chipped in six points in Tech's win over Grambling State (11/10)...Played two minutes in Tech's win at Georgia (11/17), marking the first victory in program history in Athens..Blocked personal-best two shots against Georgia State (11/20)...Added four points and pulled down four rebounds in Tech's win over ETSU (12/15)...Came off the bench against Boston College (1/19) to play a season-high 19 minutes and add seven points to the scoreboard for Tech, while pulling down four rebounds...Took the floor for six minutes off the bench against North Carolina (1/23)...Played 11 minutes against Notre Dame (2/2) and dished out an assist...Posted two points, two rebounds, one steal and an assist at Pitt (2/6) in 12 minutes on the floor.

KEY SEASON AVERAGES

Points

Rebounds

Blocks

1.2

1.0

0.1

CAREER & SEASON HIGHS

Points

Season: 7 vs. Boston College (1/19/20) Career: 14 vs. Western Carolina (11/14/18)

Field Goals

Season: 2, 4x, last vs. Boston College (1/19/20) Career: 5 vs. Western Carolina (11/14/18)

Field Goals Attempted

Season: 5 vs. Boston College (1/19/20) Career: 12 vs. Western Carolina (11/14/18)

3- Point Field Goals

Season: 1, 2x, last vs. Boston College (1/19/20) Career: 3 vs. Western Carolina (11/14/18)

3- Point Field Goals Attempted

Season: 2 vs. Boston College (1/19/20) Career: 7 vs. Western Carolina (11/14/18)

Free Throws

Season: 2, 2x, last vs. Boston College (1/19/20) Career: 3 vs. Idaho State (11/23/18)

Free Throws Attempted

Season: 2, 2x, last vs. Boston College (1/19/20) Career: 4 vs. Idaho State (11/23/18)

Rebounds

Season: 4, 2x, last vs. Boston College (1/19/20)

Career: 6 at Notre Dame (2/3/19)

Assists

Season: 1, 3x, last at Pitt (2/6/20) Career: 2 at Notre Dame (2/3/19)

Steals

Season: 1, 4x, last vs. Florida State (2/23/20) Career: 4 vs. Western Carolina (11/14/18)

Blocks

Season: 2 vs. Georgia State (11/20/19) Career: 2 vs. Georgia State (11/20/19)

Turnovers

Season: 2 at Pitt (2/6/20)

Career: 3, 2x, last vs. Wofford (12/30/18)

Minutes

Season: 19 vs. Boston College (1/19/20) Career: 24 vs. Western Carolina (11/14/18)

Miscellaneous

	Career	19-20
Double-Doubles:	-	-
Double Figure Points:	1	-
Double Figure Rebounds:	-	-
Led Team In Points/Rebs:	-	-
20+ Points:	-	-

2019-20 GAME-BY-GAME

#00 JEFFERSON, Daijah

				Tot	al	3-Point	ers	Free throw		F	Rebo	unds	5							
Opponent	Date	GS	MIN	FG-FGA	PCT	3FG-3FGA	PCT	FT-FTA	PCT	OFF	DEF	тот	AVG	PF	A	T/O I	BLK S	TL	PTS	AVG
Houston	11/05/2019		04:38	0-0	.000	0-0	.000	0-0	.000	0	2	2	2.0	0	0	0	1	0	0	0.0
Grambling	11/10/2019		11:54	2-3	.667	0-0	.000	2-2	1.000	2	1	3	2.5	2	0	1	0	1	6	3.0
at Georgia	11/17/2019		02:05	0-0	.000	0-0	.000	0-0	.000	0	0	0	1.7	0	0	0	0	0	0	2.0
Georgia St.	11/20/2019		09:51	1-3	.333	0-0	.000	0-0	.000	0	1	1	1.5	2	1	1	2	0	2	2.0
vs Seton Hall	11/28/2019		07:30	2-2	1.000	1-1	1.000	0-0	.000	0	0	0	1.2	3	0	1	0	0	5	2.6
Wisconsin	12/05/2019		01:40	0-1	.000	0-0	.000	0-0	.000	0	0	0	1.0	0	0	0	0	0	0	2.2
at Kennesaw St.	12/08/2019		01:19	0-0	.000	0-0	.000	0-0	.000	0	0	0	0.9	0	0	1	0	0	0	1.9
ETSU	12/15/2019		13:54	2-4	.500	0-0	.000	0-0	.000	0	4	4	1.3	0	0	1	0	0	4	2.1
vs Texas A&M	12/20/2019		00:16	0-0	.000	0-0	.000	0-0	.000	0	0	0	1.1	0	0	0	0	0	0	1.9
Miami (FL)	01/02/2020		01:11	0-1	.000	0-1	.000	0-0	.000	0	1	1	1.1	0	0	0	0	0	0	1.7
at Wake Forest	01/05/2020		02:39	0-1	.000	0-0	.000	0-0	.000	0	0	0	1.0	0	0	1	0	0	0	1.5
Clemson	01/12/2020		03:10	0-1	.000	0-0	.000	0-0	.000	1	0	1	1.0	0	0	0	0	0	0	1.4
Boston College	01/19/2020		19:11	2-5	.400	1-2	.500	2-2	1.000	3	1	4	1.2	2	0	0	0	1	7	1.8
North Carolina	01/23/2020		05:59	0-1	.000	0-1	.000	0-0	.000	1	0	1	1.2	0	0	0	0	0	0	1.7
at Duke	01/26/2020		01:45	0-1	.000	0-1	.000	0-0	.000	0	0	0	1.1	0	0	0	0	0	0	1.6
Notre Dame	02/02/2020		11:45	0-1	.000	0-1	.000	0-0	.000	0	0	0	1.1	0	1	0	0	0	0	1.5
at Pittsburgh	02/06/2020		11:37	1-3	.333	0-0	.000	0-0	.000	2	0	2	1.1	0	1	2	0	1	2	1.5
Wake Forest	02/09/2020		02:00	0-0	.000	0-0	.000	0-0	.000	0	0	0	1.1	0	0	0	0	0	0	1.4
at Virginia Tech	02/13/2020		15:20	0-0	.000	0-0	.000	0-0	.000	0	1	1	1.1	1	0	0	0	0	0	1.4
at NC State	02/16/2020		04:53	0-0	.000	0-0	.000	0-0	.000	0	0	0	1.0	1	0	0	0	0	0	1.3
Louisville	02/20/2020		05:09	0-1	.000	0-1	.000	0-0	.000	1	0	1	1.0	0	0	1	0	0	0	1.2
Florida St.	02/23/2020		04:27	0-0	.000	0-0	.000	0-0	.000	0	1	1	1.0	0	0	0	0	1	0	1.2
Totals		0	142:14	10-28	.357	2-8	.250	4-4	1.000	10	12	22	1.0	11	3	9	3	4	26	1.2

Games Played	Minutes/ game	Points/ game	FG Pct	3FG Pct	FT Pct	Rebounds/ game	Assists/ game	Turnovers/ game	Assist/Turnover ratio	Steals/ game	Blocks/ game
22		1.2	35.7	25.0	100.0	1.0	0.1	0.4	0.3	0.2	0.1



JASMINE CARSON

#2

Sophomore • 5'10" • Guard • Memphis, Tenn. • McEachern Powder Springs

THE CARSON FILE

Tied for team-lead in scoring against No. 23 Miami (1/2), dropping 15 points, including 10 coming in the fourth quarter comeback, and also hit a career-high 7-of-8 from the free throw line against the Hurricanes...Posted third-straight game scoring in double-figures with 11 points at Wake Forest (1/5) while recording two steals and two assists...Led all scorers with a game-high 21 points in second collegiate start at No. 11/11 Florida State (1/9)...hit three three-pointers and seven field goals, while going 4-for-4 from the free throw line...Hit the go-ahead three-pointer against Clemson (1/12) to give Tech its final lead of the game... Finished with 16 points against the Tigers in her second start of the season...Scored 18 points in the second half at Syracuse (1/16) to help lift Tech to victory... Scored 10 points against Boston College (1/19)...Contributed 10 points and three steals to match her career-high against North Carolina (1/23)...Led Tech with 12 points at Miami (1/30), hitting a pair of three-pointers...Led Tech with 17 points against Notre Dame (2/2), going 5-6 at the free throw line and hitting two three-pointers...Led Jackets with 17 points and nine rebounds at Pitt (2/6), hitting five three-pointers and dishing out two assists and a steal.

KEY SEASON AVERAGES

Points Rebounds Steals 10.2 3.3 1.0

CAREER & SEASON HIGHS

Points

Season: 26 vs. ETSU (12/15/19) Career: 26 vs. ETSU (12/15/19)

Field Goals

Season: 10 vs. ETSU (12/15/19) Career: 10 vs. ETSU (12/15/19)

Field Goals Attempted

Season: 19 vs. North Carolina (1/23/20) Career: 19 vs. North Carolina (1/23/20)

3- Point Field Goals

Season: 6 vs. ETSU (12/15/19) Career: 6 vs. ETSU (12/15/19)

3- Point Field Goals Attempted

Season: 10, 2x, last at Pitt (2/6/20) Career: 10, 2x, last at Pitt (2/6/20)

Free Throws

Season: 7 vs. Miami (1/2/20) Career: 7 vs. Miami (1/2/20) **Free Throws Attempted**

Season: 8, 2x, last vs. Boston College (1/19/20) Career: 8, 2x, last vs. Boston College (1/19/20)

Rebounds

Season: 9 at Pitt (2/6/20) Career: 9 at Pitt (2/6/20)

Assists

Season: 2, 6x, last at Pitt (2/6/20) Career: 2. 6x, last at Pitt (2/6/20)

Steals

Season: 3, 3x, last vs. North Carolina (1/23/20) Career: 3, 3x, last vs. North Carolina (1/23/20)

Blocks

Season: 1, 3x, last vs. Notre Dame (2/2/20) Career: 1, 3x, last vs. Notre Dame (2/2/20)

Turnovers

Season: 6 at Virginia Tech (2/13/20) Career: 6 at Virginia Tech (2/13/20)

Minutes

Season: 38 at Florida State (1/9/20) Career: 38 at Florida State (1/9/20)

Miscellaneous

	Career	19-20	
Double-Doubles:	-	-	
Double Figure Points:	16	15	
Double Figure Rebounds:	-	-	
Led Team In Points/Rebs:	10/2	9/2	
20+ Points:	3	3	

2019-20 GAME-BY-GAME

				Tota	I	3-Point	ers	Free t	hrows	ı	Rebo	und	5							
Opponent	Date	GS	MIN	FG-FGA	PCT	3FG-3FGA	PCT	FT-FTA	PCT	OFF	DEF	тот	AVG	PF	Α	T/O	BLK	STL	PTS	AVG
Houston	11/05/2019		21:42	2-10	.200	0-2	.000	1-3	.333	2	2	4	4.0	0	0	1	0	2	5	5.0
Grambling	11/10/2019		20:17	5-10	.500	1-5	.200	0-0	.000	1	1	2	3.0	2	1	0	1	1	11	8.0
at Georgia	11/17/2019		23:52	5-9	.556	4-5	.800	1-2	.500	0	1	1	2.3	1	1	0	0	0	15	10.3
Georgia St.	11/20/2019		27:47	8-11	.727	4-6	.667	1-1	1.000	3	3	6	3.3	0	1	3	0	3	21	13.0
vs Seton Hall	11/28/2019		21:20	3-8	.375	1-4	.250	0-0	.000	0	4	4	3.4	1	2	3	0	1	7	11.8
vs Rutgers	11/30/2019		21:36	2-7	.286	0-2	.000	0-0	.000	0	3	3	3.3	2	0	2	0	1	4	10.5
Wisconsin	12/05/2019		17:48	4-12	.333	1-3	.333	0-0	.000	0	2	2	3.1	0	0	2	0	0	9	10.3
at Kennesaw St.	12/08/2019		23:50	4-9	.444	1-2	.500	0-0	.000	0	0	0	2.8	1	0	2	0	1	9	10.1
ETSU	12/15/2019		27:12	10-15	.667	6-8	.750	0-0	.000	0	5	5	3.0	0	2	2	0	2	26	11.9
vs Texas A&M	12/20/2019		22:00	3-11	.273	2-6	.333	0-0	.000	0	3	3	3.0	1	0	2	0	1	8	11.5
vs Rice	12/21/2019		13:49	1-5	.200	1-4	.250	0-0	.000	0	0	0	2.7	1	0	0	0	0	3	10.7
Virginia	12/29/2019		26:38	4-11	.364	2-8	.250	0-0	.000	1	6	7	3.1	2	2	0	0	1	10	10.7
Miami (FL)	01/02/2020		23:03	3-6	.500	2-4	.500	7-8	.875	0	1	1	2.9	2	2	2	0	2	15	11.0
at Wake Forest	01/05/2020		26:49	4-12	.333	2-7	.286	1-2	.500	1	4	5	3.1	2	1	1	1	1	11	11.0
at Florida St.	01/09/2020	*	38:27	7-18	.389	3-8	.375	4-4	1.000	0	4	4	3.1	1	0	2	0	1	21	11.7
Clemson	01/12/2020	*	35:32	5-17	.294	4-10	.400	2-2	1.000	2	4	6	3.3	0	0	2	0	0	16	11.9
at Syracuse	01/16/2020	*	29:36	7-11	.636	3-5	.600	1-1	1.000	0	3	3	3.3	3	1	1	0	0	18	12.3
Boston College	01/19/2020	*	33:04	2-12	.167	0-9	.000	6-8	.750	1	2	3	3.3	2	1	5	0	3	10	12.2
North Carolina	01/23/2020	*	35:04	4-19	.211	1-6	.167	1-2	.500	0	3	3	3.3	0	1	3	0	3	10	12.1
at Duke	01/26/2020		16:18	1-5	.200	1-4	.250	0-0	.000	0	0	0	3.1	0	2	4	0	1	3	11.6
at Miami (FL)	01/30/2020		26:59	5-14	.357	2-4	.500	0-0	.000	1	2	3	3.1	1	0	5	0	1	12	11.6
Notre Dame	02/02/2020	*	22:29	5-13	.385	2-8	.250	5-6	.833	0	3	3	3.1	2	0	2	1	1	17	11.9
at Pittsburgh	02/06/2020		26:38	5-11	.455	5-10	.500	2-2	1.000	2	7	9	3.3	2	2	2	0	1	17	12.1
Wake Forest	02/09/2020		11:38	0-7	.000	0-4	.000	0-0	.000	3	3	6	3.5	0	0	2	0	0	0	11.6
at Virginia Tech	02/13/2020		14:12	3-5	.600	2-2	1.000	0-0	.000	0	5	5	3.5	1	0	6	0	0	8	11.4
at NC State	02/16/2020		13:39	1-6	.167	1-3	.333	0-0	.000	2	1	3	3.5	0	0	1	0	0	3	11.1
Louisville	02/20/2020		17:51	2-8	.250	0-4	.000	0-0	.000	0	3	3	3.5	0	0	0	0	0	4	10.9
Florida St.	02/23/2020		08:57	0-4	.000	0-3	.000	0-0	.000	0	1	1	3.4	0	0	0	0	0	0	10.5
at Clemson	03/01/2020		13:57	1-7	.143	1-6	.167	0-0	.000	1	1	2	3.3	0	1	2	0	2	3	10.2
Totals		6	662:05	106-293	.362	52-152	.342	32-41	.780	20	77	97	3.3	27	20	57	3	29	296	10.2

Games Played	Minutes/ game	Points/ game	FG Pct	3FG Pct	FT Pct	Rebounds/ game	Assists/ game	Turnovers/ game	Assist/Turnover ratio	Steals/ game	Blocks/ game
29	22.8	10.2	36.2	34.2	78.0	3.3	0.7	2.0	0.4	1.0	0.1





SARAH BATES

0.2

#3

Redshirt-Sophomore • 5'9" • Guard • Fresno, Calif. • Kansas State

THE BATES FILE

Made debut as a Yellow Jacket in the season-opener against Houston (11/5)...Knocked down first three-pointer at Tech against Grambling State (11/10)... Took the floor for two minutes at Georgia (11/17) in Tech's first-ever win over the Lady Bulldogs in Athens...Added six points, hitting a season-high two three-pointers, in Tech's win over ETSU (12/15)...Took the floor for two minutes off the bench in Tech's win at No. 11/11 Florida State (1/9)...Played three minutes against Notre Dame (2/2) and secured a rebound...Completed an old-fashioned three-point play at Pitt (2/6) palying six minutes.

KEY SEASON AVERAGES

Points Steals Rebounds 0.4

CAREER & SEASON HIGHS

Points

1.1

Season: 6 vs. ETSU (12/15/19) Career: 25, 2x, last at UC Davis (1/27/18) *

Field Goals

Season: 2, 2x, last vs. Notre Dame (2/2/20) Career: 9 at UC Davis (1/27/18) *

Field Goals Attempted

Season: 4, 2x, last vs. ETSU (12/15/19) Career: 17 at UC Davis (1/27/18) *

3- Point Field Goals Season: 2 vs. ETSU (12/15/19)

Career: 7 at UC Davis (1/27/18) * **3- Point Field Goals Attempted**

Season: 4 vs. ETSU (12/15/19) Career: 12 at UC Davis (1/27/18) *

Free Throws

Season: 2 vs. Georgia State (11/20/19) Career: 12 at Northern Arizona (11/10/17) *

Free Throws Attempted

Season: 4 vs. Georgia State (11/20/19) Career: 16 at Northern Arizona (11/10/17) *

Rebounds

Season: 1, 5x, last vs. Notre Dame (2/2/20) Career: 7 vs. San Diego State (12/22/17) *

Season: 1, 3x, last vs. Florida State (2/23/20)

Career: 6 vs. Hawai'i (2/3/18) *

Steals

Season: 1, 3x, last at Wake Forest (1/5/20)

Career: 3 vs. CSUN (1/31/18) *

Blocks

Season:

Career: 1, 3x, last at Hawai'i (3/1/18) *

Turnovers

Season: 2 vs. Florida State (2/23/20) Career: 5, 2x, last at Cal Poly (2/21/18)*

Minutes

Season: 18 vs. ETSU (12/15/19) Career: 40, 2x, last at Cal Poly (2/21/18)*

Miscellaneous

	Career	19-20
Double-Doubles:	-	-
Double Figure Points:	-	-
Double Figure Rebounds:	-	-
Led Team In Points/Rebs:	-	-
20+ Points:	-	-

^{*} Career-high set at UC Santa Barbara

2019-20 GAME-BY-GAME

#03 BATES, Sarah

				Tot	al	3-Point	ers	Free throws			Rebo	unds	5							
Opponent	Date	GS	MIN	FG-FGA	PCT	3FG-3FGA	PCT	FT-FTA	PCT	OFF	DEF	тот	AVG	PF	Α	T/O	BLK	STL	PTS	AVG
Houston	11/05/2019		01:58	1-1	1.000	0-0	.000	0-0	.000	0	1	1	1.0	0	0	0	0	0	2	2.0
Grambling	11/10/2019		10:30	1-4	.250	1-3	.333	0-0	.000	0	1	1	1.0	0	0	0	0	1	3	2.5
at Georgia	11/17/2019		02:05	0-1	.000	0-1	.000	0-0	.000	0	0	0	0.7	0	0	0	0	0	0	1.7
Georgia St.	11/20/2019		06:40	1-2	.500	0-1	.000	2-4	.500	0	0	0	0.5	1	0	0	0	1	4	2.3
vs Seton Hall	11/28/2019		03:15	0-0	.000	0-0	.000	0-0	.000	0	1	1	0.6	0	0	0	0	0	0	1.8
Wisconsin	12/05/2019		03:25	0-1	.000	0-1	.000	0-0	.000	0	0	0	0.5	0	1	1	0	0	0	1.5
at Kennesaw St.	12/08/2019		07:14	0-2	.000	0-2	.000	0-0	.000	0	1	1	0.6	0	0	0	0	0	0	1.3
ETSU	12/15/2019		17:14	2-4	.500	2-4	.500	0-0	.000	0	1	1	0.6	2	1	1	0	0	6	1.9
Virginia	12/29/2019		02:43	0-0	.000	0-0	.000	0-0	.000	0	0	0	0.6	0	0	0	0	0	0	1.7
Miami (FL)	01/02/2020		01:11	0-1	.000	0-1	.000	0-0	.000	0	0	0	0.5	1	0	0	0	0	0	1.5
at Wake Forest	01/05/2020		02:33	0-0	.000	0-0	.000	0-0	.000	0	0	0	0.5	1	0	1	0	1	0	1.4
at Florida St.	01/09/2020		02:13	0-1	.000	0-0	.000	0-0	.000	0	0	0	0.4	0	0	0	0	0	0	1.3
Clemson	01/12/2020		03:29	0-1	.000	0-0	.000	0-0	.000	0	0	0	0.4	0	0	0	0	0	0	1.2
Notre Dame	02/02/2020		02:15	0-2	.000	0-1	.000	0-0	.000	0	1	1	0.4	0	0	0	0	0	0	1.1
at Pittsburgh	02/06/2020		06:08	1-3	.333	0-1	.000	1-1	1.000	0	0	0	0.4	0	0	0	0	0	3	1.2
at NC State	02/16/2020		03:20	0-1	.000	0-1	.000	0-0	.000	0	0	0	0.4	0	0	0	0	0	0	1.1
Florida St.	02/23/2020		05:19	0-0	.000	0-0	.000	0-0	.000	0	0	0	0.4	1	1	2	0	0	0	1.1
Totals		0	81:32	6-24	.250	3-16	.188	3-5	.600	0	6	6	0.4	6	3	5	0	3	18	1.1

Games Played	Minutes/ game	Points/ game	FG Pct	3FG Pct	FT Pct	Rebounds/ game	Assists/ game	Turnovers/ game	Assist/Turnover ratio	Steals/ game	Blocks/ game
17	4.8	1.1	25.0	18.8	60.0	0.4	0.2	0.3	0.6	0.2	0.0





ANNE FRANCOISE DIOUF #4

Redshirt-Junior • 6'4" • Forward • Dakar, Senegal • IMG Academy

THE DIOUF FILE

Played 14 minutes in ACC opener against Virginia (12/29) and hit a field goal, while recording an assist and rebound...Came off the bench at Wake Forest (1/5) and pulled down three rebounds...Hit a pair of field goals off the bench and provided a defensive presence at No. 11/11 Florida State (1/9)...Came off the bench against Clemson (1/12) to add a field goal and a rebound...Came off the bench at Syracuse (1/16) to play eight minutes and pull down a rebound in Tech's win... Earned first start of the season at Duke (1/26) and finished with two rebounds and a steal...Earned second consecutive start at Miami (1/30) and finished with a field goal and five rebounds...Started third-consecutive game against Notre Dame (2/2), secured season-high seven rebounds to match her career-high and finished with two points and two blocks...Started fourth game at Pitt (2/6) and pulled down three rebounds...Tied career-high in scoring, adding five points in win over Wake Forest (2/9), hitting a pair of field goals and also pulling down five rebounds...Added four points and six rebounds in Tech's win at Clemson (3/1).

KEY SEASON AVERAGES

Points Rebounds

Blocks

1.4 3.2

0.4

CAREER & SEASON HIGHS

Points

Season: 5 vs. Wake Forest (2/9/20) Career: 5, 2x, last vs. Wake Forest (2/9/20)

Field Goals

Season: 2, 3x, last at Clemson (3/1/20) Career: 2, 4x, last at Clemson (3/1/20)

Field Goals Attempted

Season: 6 vs. Notre Dame (2/2/20) Career: 6 vs. Notre Dame (2/2/20)

3- Point Field Goals

Season: Career:

3- Point Field Goals Attempted

Season: 1 at Georgia (11/17/19) Career: 1 at Georgia (11/17/19)

Free Throws

Season: 2 vs. ETSU (12/15/19) Career: 4 vs. Idaho State (11/23/18)

Free Throws Attempted

Season: 6 vs. ETSU (12/15/19) Career: 6 vs. ETSU (12/15/19)

Rebounds

Season: 7 vs. Notre Dame (2/2/20) Career: 7, 2x, last vs. Notre Dame (2/2/20)

Assists

Season: 1, 5x, last at Clemson (3/1/20) Career: 1, 9x, last at Clemson (3/1/20)

Steals

Season: 1, 4x, last vs. Wake Forest (2/9/20) Career: 2, 2x, last at Louisville (1/13/19)

Blocks

Season: 2, 3x, last vs. Wake Forest (2/9/20) Career: 2, 5x, last vs. Wake Forest (2/9/20)

Turnovers

Season: 2, 5x, last at Pitt (2/6/20) Career: 3, 2x, last at Notre Dame (2/3/19)

Minutes

Season: 28 vs. Houston (11/5/19) Career: 28 vs. Houston (11/5/19)

Miscellaneous

	Career	19-20
Double-Doubles:	-	-
Double Figure Points:	-	-
Double Figure Rebounds:	-	-
Led Team In Points/Rebs:	0/1	-
20+ Points:	-	-

2019-20 GAME-BY-GAME

#04 DIOUF, Anne Francoise

				Tot	:al	3-Pointe	ers	Free th	rows	1	Rebo	unds	5							
Opponent	Date	GS	MIN	FG-FGA	PCT	3FG-3FGA	PCT	FT-FTA	PCT	OFF	DEF	тот	AVG	PF	Α	T/O	BLK	STL	PTS	AVG
Houston	11/05/2019		28:13	1-5	.200	0-0	.000	0-0	.000	1	5	6	6.0	1	0	1	0	1	2	2.0
Grambling	11/10/2019		12:03	1-2	.500	0-0	.000	0-0	.000	1	4	5	5.5	4	1	0	0	0	2	2.0
at Georgia	11/17/2019		13:35	0-2	.000	0-1	.000	0-2	.000	1	5	6	5.7	0	0	1	2	1	0	1.3
Georgia St.	11/20/2019		17:39	1-5	.200	0-0	.000	0-0	.000	3	3	6	5.8	2	1	2	1	0	2	1.5
vs Seton Hall	11/28/2019		14:34	1-3	.333	0-0	.000	1-2	.500	2	2	4	5.4	1	0	2	1	0	3	1.8
vs Rutgers	11/30/2019		01:16	0-0	.000	0-0	.000	0-0	.000	1	0	1	4.7	0	0	0	0	0	0	1.5
Wisconsin	12/05/2019		08:60	0-1	.000	0-0	.000	0-0	.000	3	2	5	4.7	3	0	0	0	0	0	1.3
ETSU	12/15/2019		14:14	1-2	.500	0-0	.000	2-6	.333	3	3	6	4.9	2	0	2	0	0	4	1.6
vs Texas A&M	12/20/2019		13:00	0-0	.000	0-0	.000	0-0	.000	0	1	1	4.4	0	0	1	0	0	0	1.4
vs Rice	12/21/2019		20:23	0-2	.000	0-0	.000	0-0	.000	1	3	4	4.4	3	1	1	0	0	0	1.3
Virginia	12/29/2019		14:17	1-3	.333	0-0	.000	0-0	.000	1	0	1	4.1	1	1	0	0	0	2	1.4
Miami (FL)	01/02/2020		02:60	0-0	.000	0-0	.000	0-0	.000	0	1	1	3.8	0	0	1	0	0	0	1.3
at Wake Forest	01/05/2020		10:57	0-2	.000	0-0	.000	0-0	.000	1	2	3	3.8	0	0	0	0	0	0	1.2
at Florida St.	01/09/2020		12:43	2-2	1.000	0-0	.000	0-0	.000	0	0	0	3.5	2	0	0	0	0	4	1.4
Clemson	01/12/2020		06:22	1-1	1.000	0-0	.000	0-0	.000	0	1	1	3.3	3	0	2	0	0	2	1.4
at Syracuse	01/16/2020		08:17	0-0	.000	0-0	.000	0-0	.000	0	1	1	3.2	0	0	1	0	0	0	1.3
Boston College	01/19/2020		07:25	0-0	.000	0-0	.000	1-2	.500	1	3	4	3.2	0	0	1	0	0	1	1.3
at Duke	01/26/2020	*	14:19	0-1	.000	0-0	.000	0-0	.000	1	1	2	3.2	1	0	1	0	1	0	1.2
at Miami (FL)	01/30/2020	*	16:30	1-2	.500	0-0	.000	0-0	.000	2	3	5	3.3	1	0	0	0	0	2	1.3
Notre Dame	02/02/2020	*	16:12	1-6	.167	0-0	.000	0-0	.000	4	3	7	3.5	1	0	1	2	0	2	1.3
at Pittsburgh	02/06/2020	*	06:32	0-1	.000	0-0	.000	0-0	.000	2	1	3	3.4	0	0	2	0	0	0	1.2
Wake Forest	02/09/2020	*	26:33	2-3	.667	0-0	.000	1-2	.500	0	5	5	3.5	1	0	1	2	1	5	1.4
at Virginia Tech	02/13/2020	*	06:30	0-0	.000	0-0	.000	0-0	.000	0	1	1	3.4	0	0	0	1	0	0	1.3
at NC State	02/16/2020	*	16:20	1-1	1.000	0-0	.000	0-0	.000	0	2	2	3.3	4	0	1	0	0	2	1.4
Louisville	02/20/2020	*	04:26	0-0	.000	0-0	.000	0-0	.000	0	0	0	3.2	0	0	0	0	0	0	1.3
Florida St.	02/23/2020	*	00:27	0-0	.000	0-0	.000	0-0	.000	0	1	1	3.1	0	0	0	0	0	0	1.3
at Clemson	03/01/2020	*	21:33	2-7	.286	0-0	.000	0-0	.000	2	4	6	3.2	2	1	0	1	0	4	1.4
Totals		10	336:19	16-51	.314	0-1	.000	5-14	.357	30	57	87	3.2	32	5	21	10	4	37	1.4

Games Played	Minutes/ game	Points/ game	FG Pct	3FG Pct	FT Pct	Rebounds/ game	Assists/ game	Turnovers/ game	Assist/Turnover ratio	Steals/ game	Blocks/ game
27	12.5	1.4	31.4	0.0	35.7	3.2	0.2	0.8	0.2	0.1	0.4



KONDALIA MONTGOMERY

#12

Sophomore • 5'7" • Guard • Tacoma, Wash. • Lincoln

THE MONTGOMERY FILE

Took the floor for two minutes in Tech's win at Georgia (11/17), marking the first program win in Athens...Went 2-for-2 from the charity stripe in win over ETSU (12/15) and hit a field goal to finish with four points...Came off the bench at Syracuse (1/16) to play six minutes and finish with one rebound and an assist... Pulled down a rebound against Boston College (1/19)...Played five minutes against Notre Dame (2/2), hit a field goal and pulled down two rebounds...Pulled down a career-high five rebounds and hit a personal-best three free throws at Pitt (2/6) to finish with three points.

KEY SEASON AVERAGES

Points Rebounds Assists **0.6 0.7 0.3**

CAREER & SEASON HIGHS

Points

Season: 4 vs. ETSU (12/15/19) Career: 6 vs. North Carolina (3/7/19)

Field Goals

Season: 1, 2x, last vs. Notre Dame (2/2/20) Career: 2 vs. North Carolina (3/7/19)

Field Goals Attempted

Season: 3 vs. Notre Dame (2/2/20) Career: 3, 2x, last vs. Notre Dame (2/2/20)

3- Point Field Goals

Season: Career:

3- Point Field Goals Attempted

Season: 1 vs. Notre Dame (2/2/20) Career: 1 vs. Notre Dame (2/2/20)

Free Throws

Season: 3 at Pitt (2/6/20) Career: 3 at Pitt (2/6/20) Free Throws Attempted

Season: 4 at Pitt (2/6/20) Career: 4 at Pitt (2/6/20)

Rebounds

Season: 5 at Pitt (2/6/20) Career: 5 at Pitt (2/6/20)

Assists

Season: 1, 5x, last vs Louisville (2/20/20) Career: 1, 7x, last vs Louisville (2/20/20)

Steals

Season: 1 vs. Houston (11/5/19) Career: 1, 2x, last vs. Houston (11/5/19)

Blocks Season: Career:

Turnovers

Season: 3 vs. Houston (11/5/19) Career: 3 vs. Houston (11/5/19)

Minutes

Season: 12 vs. Seton Hall (11/28/19) Career: 15 vs. North Carolina (3/7/19)

Miscellaneous

	Career	19-20
Double-Doubles:	-	-
Double Figure Points:	-	-
Double Figure Rebounds:	-	-
Led Team In Points/Rebs:	-	-
20+ Points:	-	-

2019-20 GAME-BY-GAME

#12 MONTGOMERY, Kondalia

	Total 3-Pointers Free throw		hrows		Rebo	unds	5													
Opponent	Date	GS	MIN	FG-FGA	PCT	3FG-3FGA	PCT	FT-FTA	PCT	OFF	DEF	тот	AVG	PF	Α	T/O	BLK	STL	PTS	AVG
Houston	11/05/2019		12:16	0-0	.000	0-0	.000	0-0	.000	0	0	0	0.0	2	0	3	0	1	0	0.0
Grambling	11/10/2019		04:30	0-0	.000	0-0	.000	0-0	.000	0	1	1	0.5	0	1	1	0	0	0	0.0
at Georgia	11/17/2019		02:05	0-0	.000	0-0	.000	0-0	.000	0	0	0	0.3	0	0	1	0	0	0	0.0
Georgia St.	11/20/2019		05:18	0-0	.000	0-0	.000	1-2	.500	0	0	0	0.3	0	1	0	0	0	1	0.3
vs Seton Hall	11/28/2019		12:10	0-2	.000	0-0	.000	0-2	.000	0	0	0	0.2	2	1	0	0	0	0	0.2
vs Rutgers	11/30/2019		00:02	0-0	.000	0-0	.000	0-0	.000	0	0	0	0.2	1	0	0	0	0	0	0.2
Wisconsin	12/05/2019		02:56	0-0	.000	0-0	.000	0-0	.000	0	1	1	0.3	1	0	0	0	0	0	0.1
at Kennesaw St.	12/08/2019		03:06	0-0	.000	0-0	.000	0-0	.000	0	0	0	0.3	0	0	0	0	0	0	0.1
ETSU	12/15/2019		09:06	1-1	1.000	0-0	.000	2-2	1.000	0	0	0	0.2	1	0	0	0	0	4	0.6
vs Rice	12/21/2019		00:02	0-0	.000	0-0	.000	0-0	.000	0	0	0	0.2	0	0	0	0	0	0	0.5
at Syracuse	01/16/2020		06:48	0-0	.000	0-0	.000	0-0	.000	1	0	1	0.3	2	1	0	0	0	0	0.5
Boston College	01/19/2020		00:58	0-1	.000	0-0	.000	0-0	.000	1	0	1	0.3	0	0	0	0	0	0	0.4
Notre Dame	02/02/2020		06:18	1-3	.333	0-1	.000	0-0	.000	2	0	2	0.5	1	0	0	0	0	2	0.5
at Pittsburgh	02/06/2020		10:08	0-0	.000	0-0	.000	3-4	.750	4	1	5	0.8	2	0	0	0	0	3	0.7
at Virginia Tech	02/13/2020		00:55	0-0	.000	0-0	.000	0-0	.000	0	0	0	0.7	0	0	0	0	0	0	0.7
Louisville	02/20/2020		10:00	0-2	.000	0-0	.000	0-0	.000	1	0	1	0.8	1	1	0	0	0	0	0.6
Florida St.	02/23/2020		03:19	0-0	.000	0-0	.000	0-0	.000	0	0	0	0.7	0	0	0	0	0	0	0.6
Totals		0	89:57	2-9	.222	0-1	.000	6-10	.600	9	3	12	0.7	13	5	5	0	1	10	0.6

Games Played	Minutes/ game	Points/ game	FG Pct	3FG Pct	FT Pct	Rebounds/ game	Assists/ game	Turnovers/ game	Assist/Turnover ratio	Steals/ game	Blocks/ game
17	5.3	0.6	22.2	0.0	60.0	0.7	0.3	0.3	1.0	0.1	0.0



LORELA CUBAJ

#13

Junior • 6'4" • Forward • Terni, Italy • Istituto Paritario G. Parini

THE CUBAJ FILE

Named to Junkanoo Jam All-Tournament Team...Added 12 points and a team-high nine rebounds against North Carolina (1/23), while dishing out five assists... Played the full 40 minutes at Duke (1/26), recording nine rebounds, eight points, five assists and three steals while shooting 4-for-5 from the field...Recorded seven points and seven rebounds at Miami (1/30), hitting a three-pointer and recording an assist...Posted 10 points, five rebounds and three assists against Notre Dame (2/2)...Just missed a double-double at Pittsburgh (2/6) with nine points and eight rebounds...Added five assists, a steal and a block against the Panthers...Recorded a career-high in scoring with 21 points against Wake Forest (2/9), hitting eight field goals and five free throws...Led team with eight rebounds against Deacs and also dished out three assists...Secured 10 rebounds at Virginia Tech (2/13) with six points...Recorded her fifth double-double of the season in Tech's win over No. 17/18 Florida State (2/23) with 13 points and 11 rebounds...Also dished out four assists against the Seminoles and went 5-for-6 at the free throw line.

KEY SEASON AVERAGES

Points Rebounds Assists **10.0 7.8 2.5**

CAREER & SEASON HIGHS

Points

Season: 21 vs. Wake Forest (2/9/20) Career: 21 vs. Wake Forest (2/9/20)

Field Goals

Season: 8, 4x, last vs. Wake Forest (2/9/20) Career: 8, 6x, last vs. Wake Forest (2/9/20)

Field Goals Attempted

Season: 16 vs. Wake Forest (2/9/20) Career: 16, 2x, last vs. Wake Forest (2/9/20)

3- Point Field Goals

Season: 2 vs. Virginia (12/29/19) Career: 2 vs. Virginia (12/29/19)

3- Point Field Goals Attempted

Season: 4, 2x, last vs. Virginia (12/29/19) Career: 4, 2x, last vs. Virginia (12/29/19)

Free Throws

Season: 5, 4x, last vs. Florida State (2/23/20) Career: 5, 5x, last vs. Florida State (2/23/20)

Free Throws Attempted

Season: 8 vs. Wake Forest (2/9/20) Career: 11 vs. Duke (1/10/19)

Rebounds

Season: 12, 3x, last vs. Rutgers (11/30/19) Career: 13 vs Bethune-Cookman (3/15/18)

Assists

Season: 7 vs. Seton Hall (11/28/19) Career: 7, 2x, last vs. Seton Hall (11/28/19)

Steals

Season:4 vs. Georgia State (11/20/19)

Career: 5, twice

Blocks

Season: 3, 4x, last vs. Texas A&M (12/20/19) Career: 3, 8x, last vs. Texas A&M (12/20/19)

Turnovers

Season: 7 vs. Houston (11/5/19) Career: 7 vs. Houston (11/5/19)

Minutes

Season: 40 at Duke (1/26/20) Career: 50 at Houston (11/9/18)

Miscellaneous

	Career	19-20	
Double-Doubles:	9	5	
Double Figure Points:	23	13	
Double Figure Rebounds:	15	7	
Led Team In Points/Rebs:	5/30	3/16	
20+ Points:	2	2	

2019-20 GAME-BY-GAME

#13 CUBAI. Lorela

				Tota	I	3-Point	ers	Free tl	nrows		Rebo	unds	;							
Opponent	Date	GS	MIN	FG-FGA	PCT	3FG-3FGA	PCT	FT-FTA	PCT	OFF	DEF	TOT	AVG	PF	Α	T/O	BLK S	STL	PTS	AVG
Houston	11/05/2019	*	29:53	3-10	.300	0-1	.000	1-4	.250	3	6	9	9.0	4	1	7	2	1	7	7.0
Grambling	11/10/2019	*	30:38	5-11	.455	0-0	.000	4-4	1.000	5	3	8	8.5	1	1	0	3	2	14	10.5
at Georgia	11/17/2019	*	34:52	4-7	.571	1-2	.500	0-0	.000	3	5	8	8.3	3	3	0	3	0	9	10.0
Georgia St.	11/20/2019	*	26:32	5-11	.455	1-3	.333	1-2	.500	2	10	12	9.3	4	3	0	0	4	12	10.5
vs Seton Hall	11/28/2019	*	30:13	8-13	.615	0-2	.000	0-1	.000	2	10	12	9.8	3	7	2	0	3	16	11.6
vs Rutgers	11/30/2019	*	38:44	3-4	.750	0-0	.000	0-3	.000	1	11	12	10.2	4	2	1	2	1	6	10.7
Wisconsin	12/05/2019	*	35:45	4-11	.364	0-0	.000	1-2	.500	1	10	11	10.3	4	3	2	2	1	9	10.4
at Kennesaw St.	12/08/2019	*	36:30	2-7	.286	0-0	.000	4-4	1.000	2	3	5	9.6	2	4	4	3	2	8	10.1
ETSU	12/15/2019	*	26:57	8-13	.615	1-1	1.000	3-6	.500	3	8	11	9.8	3	3	1	1	0	20	11.2
vs Texas A&M	12/20/2019	*	32:36	1-9	.111	1-4	.250	0-0	.000	1	3	4	9.2	4	0	1	3	1	3	10.4
vs Rice	12/21/2019	*	36:26	4-9	.444	0-1	.000	0-0	.000	2	2	4	8.7	2	5	1	1	1	8	10.2
Virginia	12/29/2019	*	36:53	8-11	.727	2-4	.500	0-0	.000	0	7	7	8.6	2	3	4	2	1	18	10.8
Miami (FL)	01/02/2020	*	37:53	4-10	.400	0-1	.000	2-4	.500	3	7	10	8.7	2	0	0	0	0	10	10.8
at Wake Forest	01/05/2020	*	39:12	6-10	.600	0-0	.000	1-2	.500	1	7	8	8.6	3	1	1	1	2	13	10.9
at Florida St.	01/09/2020	*	37:27	5-10	.500	0-1	.000	0-0	.000	1	2	3	8.3	2	1	0	1	1	10	10.9
Clemson	01/12/2020	*	38:59	2-8	.250	0-0	.000	1-3	.333	3	1	4	8.0	3	5	2	2	1	5	10.5
at Syracuse	01/16/2020	*	24:29	5-9	.556	0-0	.000	1-2	.500	4	5	9	8.1	2	0	1	2	3	11	10.5
Boston College	01/19/2020	*	26:48	3-7	.429	0-0	.000	3-7	.429	4	6	10	8.2	5	0	4	0	1	9	10.4
North Carolina	01/23/2020	*	36:35	5-8	.625	0-1	.000	2-2	1.000	0	9	9	8.2	4	5	1	1	0	12	10.5
at Duke	01/26/2020	*	40:00	4-5	.800	0-0	.000	0-1	.000	2	7	9	8.3	3	5	3	0	3	8	10.4
at Miami (FL)	01/30/2020	*	35:11	3-8	.375	1-2	.500	0-0	.000	0	7	7	8.2	4	1	3	0	0	7	10.2
Notre Dame	02/02/2020		34:48	5-12	.417	0-0	.000	0-1	.000	4	1	5	8.0	4	3	1	1	0	10	10.2
at Pittsburgh	02/06/2020	*	31:35	2-8	.250	0-0	.000	5-6	.833	1	7	8	8.0	0	5	4	1	1	9	10.2
Wake Forest	02/09/2020	*	37:02	8-16	.500	0-0	.000	5-8	.625	2	6	8	8.0	2	3	2	1	0	21	10.6
at Virginia Tech	02/13/2020	*	35:31	3-9	.333	0-0	.000	0-0	.000	1	9	10	8.1	3	1	4	1	2	6	10.4
at NC State	02/16/2020	*	35:49	0-3	.000	0-0	.000	1-4	.250	1	1	2	7.9	3	2	1	0	1	1	10.1
Louisville	02/20/2020	*	29:08	2-5	.400	0-0	.000	5-6	.833	0	4	4	7.7	4	1	0	0	1	9	10.0
Florida St.	02/23/2020	*	38:54	4-9	.444	0-0	.000	5-6	.833	5	6	11	7.9	2	4	4	0	0	13	10.1
at Clemson	03/01/2020	*	36:12	3-8	.375	0-1	.000	0-0	.000	1	6	7	7.8	3	1	1	0	1	6	10.0
Totals		28	991:33	119-261	.456	7-24	.292	45-78	.577	58	169	227	7.8	85	73	55	33	34	290	10.0

Games Played	Minutes/ game	Points/ game	FG Pct	3FG Pct	FT Pct	Rebounds/ game	Assists/ game	Turnovers/ game	Assist/Turnover ratio	Steals/ game	Blocks/ game
29	34.2	10.0	45.6	29.2	57.7	7.8	2.5	1.9	1.3	1.2	1.1



NEREA HERMOSA

#20

Freshman • 6'5" • Center • Vitoria, Spain • IES Joaquim Blume

THE HERMOSA FILE

Pulled down season-best nine rebounds in win over Georgia State (11/20), while also dishing out season-high four assists...Added 12 points in win over Seton Hall in Junkanoo Jam (11/28), going 6-for-9 from the field...Led team against Rutgers (11/30) offensively with 13 points in Junkanoo Jam championship game...Scored game-high 14 points in win over Wisconsin (12/5), connecting on 7-for-10 from the field to set season-bests...Finished with nine points, on 4-of-5 shooting, three rebounds and an assist at Wake Forest (1/5)...Came off the bench at Syracuse (1/16) to post eight points, two steals, two blocks and one rebound...Blocked a career-high four shots against North Carolina (1/23) and finished with five points and four rebounds...Finished with eight points and eight rebounds at Miami (1/30) in 37 minutes...Dropped season-high 16 points in win at Pittsburgh (2/6) and finished with seven rebounds, two steals, two blocks and an assist...Contributed 12 points in Tech's win at No. 4 NC State (2/16) and finished with six rebounds, three blocks, an assist and a steal...Went 6-for-6 from the field against the Wolfpack...Led Tech with 11 points against No. 5 Louisville (2/20)...Added 10 points in Tech's win over No. 17/18 Florida State (2/23).

KEY SEASON AVERAGES

Points

Rebounds

Assists

6.3 3.9

0.8

CAREER & SEASON HIGHS

Points

Season: 16 at Pitt (2/6/20)

Field Goals

Season: 8 at Pitt (2/6/20)

Field Goals Attempted

Season: 10, 2x, last at Pitt (2/6/20)

3- Point Field Goals

Season:

3- Point Field Goals Attempted

Season:

Free Throws

Season: 5 vs. Grambling State (11/10/19)

Free Throws Attempted

Season: 6, 2x, last vs. Florida State (2/23/20)

Rebounds

Season: 9 vs. Georgia State (11/20/19)

Assists

Season: 4 vs. Georgia State (11/20/19)

Steals

Season: 3 vs. Grambling State (11/10/19)

Blocks

Season: 4 vs. North Carolina (1/23/20)

Turnovers

Season: 4, 2x, last vs. Rutgers (11/30/19)

Minutes

Season: 40 vs. Rutgers (11/30/19)

Miscellaneous

	Career	19-20
Double-Doubles:	-	-
Double Figure Points:	7	7
Double Figure Rebounds:	-	-
Led Team In Points/Rebs:	3/0	3/0
20+ Points:	-	-

2019-20 GAME-BY-GAME

#20 HERMOSA, Nerea

				Tot	al	3-Point	ers	Free th	rows		Rebo	unds	5							
Opponent	Date	GS	MIN	FG-FGA	PCT	3FG-3FGA	PCT	FT-FTA	PCT	OFF	DEF	тот	AVG	PF	Α	T/O	BLK	STL	PTS	ΑV
Houston	11/05/2019	*	08:39	1-2	.500	0-0	.000	2-4	.500	2	1	3	3.0	4	1	3	0	0	4	4.0
Grambling	11/10/2019	*	25:25	5-6	.833	0-0	.000	5-6	.833	1	4	5	4.0	2	3	0	0	3	15	9.5
at Georgia	11/17/2019	*	18:49	1-6	.167	0-0	.000	0-0	.000	1	2	3	3.7	3	0	0	2	1	2	7.0
Georgia St.	11/20/2019	*	25:43	3-7	.429	0-0	.000	0-0	.000	2	7	9	5.0	2	4	3	1	2	6	6.8
vs Seton Hall	11/28/2019	*	27:43	6-9	.667	0-0	.000	0-0	.000	3	4	7	5.4	2	2	4	0	0	12	7.8
vs Rutgers	11/30/2019	*	39:37	5-9	.556	0-0	.000	3-4	.750	3	4	7	5.7	2	1	4	0	1	13	8.7
Wisconsin	12/05/2019	*	32:55	7-10	.700	0-0	.000	0-0	.000	2	4	6	5.7	3	2	3	0	1	14	9.4
at Kennesaw St.	12/08/2019	*	13:58	0-4	.000	0-0	.000	0-0	.000	0	3	3	5.4	1	0	0	1	0	0	8.3
ETSU	12/15/2019	*	19:56	3-6	.500	0-0	.000	0-1	.000	3	3	6	5.4	2	0	0	0	1	6	8.0
vs Texas A&M	12/20/2019	*	20:04	1-3	.333	0-0	.000	0-0	.000	3	1	4	5.3	3	0	2	0	0	2	7.4
vs Rice	12/21/2019	*	09:58	1-4	.250	0-0	.000	0-0	.000	0	1	1	4.9	1	0	3	0	0	2	6.9
Virginia	12/29/2019	*	10:13	0-3	.000	0-0	.000	0-0	.000	1	0	1	4.6	0	0	1	0	1	0	6.3
Miami (FL)	01/02/2020	*	19:15	3-8	.375	0-0	.000	1-2	.500	3	4	7	4.8	2	1	1	1	0	7	6.4
at Wake Forest	01/05/2020	*	20:37	4-5	.800	0-0	.000	1-2	.500	2	1	3	4.6	0	1	2	0	0	9	6.6
at Florida St.	01/09/2020		08:20	0-1	.000	0-0	.000	0-0	.000	0	0	0	4.3	1	0	2	0	0	0	6.1
Clemson	01/12/2020		08:27	2-2	1.000	0-0	.000	0-0	.000	1	1	2	4.2	0	0	0	0	0	4	6.0
at Syracuse	01/16/2020		13:59	4-6	.667	0-0	.000	0-0	.000	0	1	1	4.0	1	1	0	2	2	8	6.1
Boston College	01/19/2020		10:36	1-1	1.000	0-0	.000	1-2	.500	0	0	0	3.8	3	0	1	0	0	3	5.9
North Carolina	01/23/2020		32:29	2-5	.400	0-0	.000	1-2	.500	3	1	4	3.8	2	2	2	4	1	5	5.9
at Duke	01/26/2020		13:32	1-3	.333	0-0	.000	1-2	.500	0	1	1	3.7	1	0	1	0	0	3	5.8
at Miami (FL)	01/30/2020		36:11	4-7	.571	0-0	.000	0-0	.000	6	2	8	3.9	5	1	3	1	0	8	5.9
Notre Dame	02/02/2020	*	14:49	2-4	.500	0-0	.000	0-0	.000	1	1	2	3.8	0	1	2	0	0	4	5.8
at Pittsburgh	02/06/2020		30:19	8-10	.800	0-0	.000	0-0	.000	5	2	7	3.9	0	1	2	2	2	16	6.2
Wake Forest	02/09/2020		11:27	1-4	.250	0-0	.000	0-1	.000	1	0	1	3.8	1	0	1	1	0	2	6.0
at Virginia Tech	02/13/2020		22:13	1-2	.500	0-0	.000	0-0	.000	2	2	4	3.8	3	0	1	2	1	2	5.9
at NC State	02/16/2020		27:05	6-6	1.000	0-0	.000	0-2	.000	1	5	6	3.9	4	1	2	3	1	12	6.1
Louisville	02/20/2020		36:49	5-9	.556	0-0	.000	1-2	.500	2	2	4	3.9	1	1	0	0	0	11	6.3
Florida St.	02/23/2020		23:58	3-4	.750	0-0	.000	4-6	.667	3	5	8	4.0	4	0	0	1	0	10	6.4
at Clemson	03/01/2020		19:03	2-2	1.000	0-0	.000	0-0	.000	0	0	0	3.9	1	0	2	0	1	4	6.3
Totals		15	602:09	82-148	.554	0-0	.000	20-36	.556	51	62	113	3.9	54	23	45	21	18	184	6.3

Games Played	Minutes/ game	Points/ game	FG Pct	3FG Pct	FT Pct	Rebounds/ game	Assists/ game	Turnovers/ game	Assist/Turnover ratio	Steals/ game	Blocks/ game
29	20.8	6.3	55.4	0.0	55.6	3.9	0.8	1.6	0.5	0.6	0.7





RONNI NWORA

#21

Freshman • 6'2" • Forward/Center • Buffalo, N.Y. • The Park School of Buffalo

THE NWORA FILE

KEY SEASON AVERAGES

Points

Rebounds

Assists

0.0

0.0

0.0

CAREER & SEASON HIGHS

Points

Season:

Field Goals

Season:

Field Goals Attempted

Season:

3- Point Field Goals

Season:

3- Point Field Goals Attempted

Season:

Free Throws

Season:

Free Throws Attempted

Season:

Rebounds

Season:

Assists

Season:

Steals

Season:

Blocks

Season:

Turnovers

Season:

Minutes

Season:

Miscellaneous

	Career	19-20
Double-Doubles:	-	-
Double Figure Points:	-	-
Double Figure Rebounds:	-	-
Led Team In Points/Rebs:	-	-
20+ Points:	-	-

2019-20 GAME-BY-GAME





CHANIN SCOTT

#24

Senior • 6'0" • Guard • Charlotte, N.C. • Myers Park High School

THE SCOTT FILE

KEY SEASON AVERAGES (2018-19)

Points

Rebounds

Assists

5.6 3.7

1.1

CAREER & SEASON HIGHS

Points

Season: 14, 2x, last vs. Alabama State (12/5/18) Career: 17, 2x, last vs. Southern Miss (12/21/17)

Field Goals

Season: 7 at Georgia State (12/2/18) Career: 7, 4x, last at Georgia State (12/2/18)

Field Goals Attempted

Season: 12 vs. Georgia (11/18/18) Career: 13 at Kennesaw State (11/16/16)

3- Point Field Goals

Season: 1 vs. North Carolina (3/7/19) Career: 3 vs. Southern Miss (12/21/17)

3- Point Field Goals Attempted

Season: 1, 4x, last vs. NC State (1/27/19) Career: 3, 4x, last vs. North Carolina (3/7/19)

Free Throws

Season: 6 vs. Idaho State (11/23/18) Career: 6 vs. Idaho State (11/23/18)

Free Throws Attempted

Season: 8 vs. Idaho State (11/23/18) Career: 8 vs. Idaho State (11/23/18)

Rebounds

Season: 10 vs. North Carolina (3/7/19) Career: 13 at Princeton (11/19/17)

Assists

Season: 4, 2x, last vs. Virginia Tech (2/17/19) Career: 4, 2x, last vs. Virginia Tech (2/17/19)

Steals

Season: 6 vs. GW (11/22/18) Career: 6 vs. GW (11/22/18)

Blocks

Season: 1, 2x, last vs. Virginia Tech (2/17/19)

Career: 3 vs. Clemson (12/31/17)

Turnovers

Season: 5 at Boston College (1/3/19) Career: 5, 2x, last at Boston College (1/3/19)

Minutes

Season: 37 vs. North Carolina (3/7/19) Career: 37 vs. North Carolina (3/7/19)

Miscellaneous

	Career	18-19
Double-Doubles:	3	1
Double Figure Points:	23	6
Double Figure Rebounds:	4	1
Led Team In Points/Rebs:	5/3	0/2
20+ Points:	-	-

2019-20 GAME-BY-GAME



LOTTA-MAJ LAHTINEN

#31

Sophomore • 5'9" • Guard • Helsinki, Finland • Makelanrinne Sports

THE LAHTINEN FILE

2.7

Chipped in 10 points against Boston College (1/19) and recorded three steals... Added 11 points, four assists and two rebounds against North Carolina (1/23)... Led Tech with 12 points at Duke (1/26) and recorded four steals, three assists and two rebounds...Led Tech with eight rebounds against Notre Dame (2/2) and finished with six points...Contributed six points and two steals in win at Pittsburgh (2/6)...Hit a three-pointer and added nine points at Virginia Tech (2/13) with two assists and two steals...Dished out team-high five assists in Tech's win at NC State (2/16), while recording four steals and seven rebounds...Finished with nine points in win over Wolfpack...Attempted a career-high 16 field goals to finish with 11 points against No. 5 Louisville (2/20)...Posted first career doubledouble at Clemson (3/1), matching career-high with 18 points and setting career-high with 12 rebounds... Also dished out four assists and two steals.

KEY SEASON AVERAGES

Points Rebounds Assists 4.2

CAREER & SEASON HIGHS

Points

9.3

Season: 18, 2x, last at Clemson (3/1/20) Career: 18, 2x, last at Clemson (3/1/20)

Field Goals

Season: 9 at Clemson (3/1/20) Career: 9 at Clemson (3/1/20) **Field Goals Attempted**

Season: 16 vs Louisville (2/20/20) Career: 16 vs Louisville (2/20/20)

3- Point Field Goals

Season: 4 at Kennesaw State (12/8/19) Career: 4 at Kennesaw State (12/8/19)

3- Point Field Goals Attempted

Season: 8 at Kennesaw State (12/8/19) Career: 8 at Kennesaw State (12/8/19)

Free Throws

Season: 5 vs. Seton Hall (11/28/19) Career: 6 at UNC (1/31/19)

Free Throws Attempted

Season: 7 vs. Boston College (1/19/20) Career: 7 vs. Boston College (1/19/20)

Rebounds

Season: 12 at Clemson (3/1/20) Career: 12 at Clemson (3/1/20)

Season: 6, 2x, last vs. ETSU (12/15/19) Career: 7 vs. Florida State (3/3/19)

Steals

Season: 4, 3x, last at NC State (2/16/20) Career: 6, 2x, last at Virginia (2/24/19)

Blocks

Season: 2 vs. Virginia (12/29/19) Career: 2 vs. Virginia (12/29/19)

Turnovers

Season: 5 at Miami (1/30/20) Career: 8 at Houston (11/9/18)

Minutes

Season: 45 at Virginia Tech (2/13/20) Career: 45 at Virginia Tech (2/13/20)

Miscellaneous

	Career	19-20
Double-Doubles:	1	1
Double Figure Points:	17	14
Double Figure Rebounds:	1	1
Led Team In Points/Rebs:	7/3	6/3
20+ Points:	_	-

2019-20 GAME-BY-GAME

#31 LAHTINEN, Lotta-Maj

				Tota	I	3-Point	ers	Free ti	irows		Rebo	unds	;							
Opponent	Date	GS	MIN	FG-FGA	PCT	3FG-3FGA	PCT	FT-FTA	PCT	OFF	DEF	TOT	AVG	PF	Α	T/O	BLK	STL	PTS	AVG
Houston	11/05/2019	*	34:58	7-14	.500	1-5	.200	1-1	1.000	6	2	8	8.0	1	4	0	1	2	16	16.0
Grambling	11/10/2019	*	25:11	2-10	.200	2-6	.333	2-2	1.000	3	1	4	6.0	2	6	1	0	0	8	12.0
at Georgia	11/17/2019	*	32:31	4-9	.444	2-4	.500	1-2	.500	2	1	3	5.0	3	0	0	0	0	11	11.7
Georgia St.	11/20/2019	*	27:17	2-4	.500	0-0	.000	1-2	.500	3	4	7	5.5	2	2	0	0	0	5	10.0
vs Seton Hall	11/28/2019	*	26:44	3-10	.300	1-4	.250	5-6	.833	2	2	4	5.2	3	0	0	0	1	12	10.4
vs Rutgers	11/30/2019	*	27:31	2-8	.250	1-3	.333	1-2	.500	0	1	1	4.5	1	2	2	0	1	6	9.7
Wisconsin	12/05/2019	*	27:13	3-5	.600	0-0	.000	1-1	1.000	4	2	6	4.7	0	2	3	0	1	7	9.3
at Kennesaw St.	12/08/2019	*	35:57	7-14	.500	4-8	.500	0-1	.000	3	6	9	5.3	1	2	3	1	0	18	10.4
ETSU	12/15/2019	*	32:43	2-8	.250	2-5	.400	0-0	.000	0	4	4	5.1	1	6	1	0	1	6	9.9
vs Texas A&M	12/20/2019	*	37:48	7-13	.538	2-7	.286	0-0	.000	2	2	4	5.0	3	5	4	0	0	16	10.5
vs Rice	12/21/2019	*	40:00	1-8	.125	1-3	.333	3-4	.750	3	0	3	4.8	1	2	4	0	1	6	10.1
Virginia	12/29/2019	*	40:00	5-10	.500	1-4	.250	2-5	.400	1	3	4	4.8	3	4	1	2	1	13	10.3
Miami (FL)	01/02/2020	*	40:00	7-11	.636	0-1	.000	1-2	.500	2	3	5	4.8	0	3	4	0	4	15	10.7
at Wake Forest	01/05/2020	*	33:28	4-12	.333	2-3	.667	1-2	.500	0	2	2	4.6	3	2	3	0	2	11	10.7
at Florida St.	01/09/2020	*	22:27	2-5	.400	0-2	.000	0-0	.000	1	3	4	4.5	4	0	3	0	0	4	10.3
Clemson	01/12/2020	*	24:01	0-5	.000	0-2	.000	0-0	.000	2	0	2	4.4	3	3	2	0	1	0	9.6
at Syracuse	01/16/2020	*	38:40	7-13	.538	2-5	.400	1-4	.250	2	0	2	4.2	4	3	3	0	0	17	10.1
Boston College	01/19/2020	*	33:07	3-8	.375	1-5	.200	3-7	.429	1	1	2	4.1	4	1	0	0	3	10	10.1
North Carolina	01/23/2020	*	30:60	4-10	.400	2-6	.333	1-4	.250	0	2	2	4.0	1	4	2	0	0	11	10.1
at Duke	01/26/2020	*	34:06	4-10	.400	2-7	.286	2-2	1.000	0	2	2	3.9	2	3	3	0	4	12	10.2
at Miami (FL)	01/30/2020	*	26:22	0-7	.000	0-3	.000	0-0	.000	0	0	0	3.7	1	3	5	0	0	0	9.7
Notre Dame	02/02/2020		28:28	2-4	.500	0-1	.000	2-5	.400	2	6	8	3.9	3	1	3	0	1	6	9.5
at Pittsburgh	02/06/2020	*	13:43	2-6	.333	0-0	.000	2-4	.500	0	0	0	3.7	2	1	2	0	2	6	9.4
Wake Forest	02/09/2020	*	34:51	1-3	.333	1-2	.500	0-0	.000	2	2	4	3.8	2	2	1	0	2	3	9.1
at Virginia Tech	02/13/2020	*	45:00	4-9	.444	1-3	.333	0-0	.000	0	4	4	3.8	3	2	3	0	2	9	9.1
at NC State	02/16/2020	*	36:40	3-8	.375	1-4	.250	2-2	1.000	0	7	7	3.9	2	5	3	0	4	9	9.1
Louisville	02/20/2020	*	38:29	5-16	.313	0-3	.000	1-2	.500	2	3	5	3.9	2	2	1	0	0	11	9.2
Florida St.	02/23/2020	*	37:49	2-4	.500	0-1	.000	1-4	.250	0	5	5	4.0	4	3	3	0	1	5	9.0
at Clemson	03/01/2020	*	32:40	9-14	.643	0-2	.000	0-0	.000	4	8	12	4.2	3	4	2	0	2	18	9.3
Totals		28	938:43	104-258	.403	29-99	.293	34-64	.531	47	76	123	4.2	64	77	62	4	36	271	9.3

Games Played	Minutes/ game	Points/ game	FG Pct	3FG Pct	FT Pct	Rebounds/ game	Assists/ game	Turnovers/ game	Assist/Turnover ratio	Steals/ game	Blocks/ game
29	32.4	9.3	40.3	29.3	53.1	4.2	2.7	2.1	1.2	1.2	0.1

#33





FRANCESCA PAN

Senior • 6'1" • Guard • Bassano del Grappa, Italy • Istituto G. Parini Mestre

THE PAN FILE

Posted 10 points, seven rebounds, five assists and two steals at Miami (1/30)...Contributed 11 points, five assists, three rebounds and an assist in win at Pittsburgh (2/6)...Led all scorers with 22 points in win over Wake Forest (2/9), hitting six field goals and going 8-for-8 from the free throw line to set a personal best in free throws...Recorded team-high 19 points at Virginia Tech (2/13) with seven field goals and a 5-for-5 FT effort...Exploded with career night at No. 4 NC State (2/16), finishing with a career-high 30 points, hitting a personal-best 11 field goals and attempting a career-high 24...Ignited with 22 points in the second half against the Wolfpack, leading Tech to its highest upset on the road...Finished with four three-pointers, seven rebounds and four assists at NC State... Led Tech with 23 points on Senior Day in win over No. 17/18 Florida State (2/23)...Matched her career-high hitting six three-pointers and recorded six steals to match personal-best...Added 10 points in Tech's win at Clemson (3/1), hitting two three-pointers.

KEY SEASON AVERAGES

Points Rebounds Assists 12.9 3.9 2.6

CAREER & SEASON HIGHS

Points

Season: 30 at NC State (2/16/20) Career: 30 at NC State (2/16/20)

Field Goals

Season: 11 at NC State (2/16/20) Career: 11 at NC State (2/16/20) **Field Goals Attempted**

Season: 24 at NC State (2/16/20) Career: 24 at NC State (2/16/20)

3- Point Field Goals

Season: 6, 2x, last vs. Florida State (2/23/20) Career: 6, 2x, last vs. Florida State (2/23/20)

3- Point Field Goals Attempted

Season: 13 vs. Florida State (2/23/20) Career: 14, 2x, last at Virginia (2/24/19)

Free Throws

Season: 8 vs. Wake Forest (2/9/20) Career: 8 vs. Wake Forest (2/9/20)

Free Throws Attempted

Season: 8 vs. Wake Forest (2/9/20) Career: 10, 2x, last at Syracuse (1/4/18)

Rebounds

Season: 7, 4x, last at NC State (2/16/20) Career: 10 vs. Syracuse (1/20/19)

Assists

Season: 5, 5x, last at Pitt (2/6/20) Career: 5, 5x, last at Pitt (2/6/20)

Steals

Season: 6 vs. Florida State (2/23/20) Career: 6, 3x, last vs. Florida State (2/23/20)

Blocks

Season: 2 vs. North Carolina (1/23/20) Career: 3 vs. Alabama State (11/13/16)

Turnovers

Season: 5 at Miami (1/30/20)

Career: 8, 2x, last at Georgia State (12/2/18)

Minutes

Season: 45 vs. North Carolina (1/23/20) Career: 50 vs. Michigan (4/1/17)

Miscellaneous

Career	19-20
1	-
83	18
1	-
37/7	11/3
22	7
	1 83 1 37/7

2019-20 GAME-BY-GAME

				Tota	I	3-Point	ers	Free ti	rows		Rebo	ounds	,							
Opponent	Date	GS	MIN	FG-FGA	PCT	3FG-3FGA	PCT	FT-FTA	PCT	OFF	DEF	TOT	AVG	PF	Α	T/O	BLK	STL	PTS	AVG
Houston	11/05/2019	*	35:15	8-16	.500	6-11	.545	2-2	1.000	3	4	7	7.0	0	2	1	1	3	24	24.0
Grambling	11/10/2019	*	28:31	7-17	.412	3-11	.273	0-0	.000	0	2	2	4.5	1	3	1	1	0	17	20.5
at Georgia	11/17/2019	*	32:12	6-12	.500	4-6	.667	4-4	1.000	0	7	7	5.3	3	1	4	1	0	20	20.3
Georgia St.	11/20/2019	*	26:21	4-12	.333	0-5	.000	1-2	.500	1	5	6	5.5	1	4	2	1	0	9	17.5
vs Seton Hall	11/28/2019	*	24:28	4-10	.400	1-3	.333	7-7	1.000	1	2	3	5.0	2	2	1	0	2	16	17.2
vs Rutgers	11/30/2019	*	36:50	2-16	.125	0-5	.000	3-4	.750	1	5	6	5.2	4	1	2	1	2	7	15.5
Wisconsin	12/05/2019	*	36:35	5-15	.333	0-4	.000	3-5	.600	2	3	5	5.1	2	3	0	0	1	13	15.1
at Kennesaw St.	12/08/2019	*	38:06	6-14	.429	3-7	.429	6-7	.857	0	4	4	5.0	2	5	0	0	1	21	15.9
ETSU	12/15/2019	*	16:23	2-5	.400	1-3	.333	2-2	1.000	1	3	4	4.9	2	4	1	0	2	7	14.9
vs Texas A&M	12/20/2019	*	36:36	3-12	.250	2-8	.250	0-0	.000	0	2	2	4.6	3	1	2	1	0	8	14.2
vs Rice	12/21/2019	*	40:00	8-16	.500	1-6	.167	3-3	1.000	1	1	2	4.4	0	0	0	0	1	20	14.7
Virginia	12/29/2019	*	35:08	3-9	.333	0-3	.000	1-2	.500	0	0	0	4.0	4	4	0	0	2	7	14.1
Miami (FL)	01/02/2020	*	35:23	3-12	.250	0-3	.000	0-0	.000	0	3	3	3.9	1	3	2	0	1	6	13.5
at Wake Forest	01/05/2020	*	27:59	2-5	.400	0-1	.000	0-0	.000	0	2	2	3.8	4	4	2	0	3	4	12.8
at Florida St.	01/09/2020	*	38:23	5-13	.385	2-5	.400	4-4	1.000	0	6	6	3.9	4	5	2	0	1	16	13.0
Clemson	01/12/2020	*	40:00	6-18	.333	1-7	.143	4-5	.800	5	1	6	4.1	4	1	3	0	2	17	13.3
at Syracuse	01/16/2020	*	38:40	7-13	.538	0-3	.000	1-3	.333	1	5	6	4.2	2	5	3	0	1	15	13.4
Boston College	01/19/2020	*	35:48	1-9	.111	0-3	.000	0-0	.000	1	5	6	4.3	4	2	3	0	0	2	12.7
North Carolina	01/23/2020	*	45:00	1-9	.111	0-6	.000	1-2	.500	4	2	6	4.4	2	1	3	2	3	3	12.2
at Duke	01/26/2020	*	40:00	4-11	.364	2-6	.333	0-0	.000	0	2	2	4.3	2	0	4	0	1	10	12.1
at Miami (FL)	01/30/2020	*	40:08	3-15	.200	1-10	.100	3-3	1.000	1	6	7	4.4	4	5	5	0	2	10	12.0
Notre Dame	02/02/2020	*	26:18	1-7	.143	0-3	.000	0-2	.000	1	1	2	4.3	5	1	2	1	0	2	11.5
at Pittsburgh	02/06/2020	*	31:31	4-13	.308	1-6	.167	2-3	.667	0	3	3	4.2	2	5	0	0	1	11	11.5
Wake Forest	02/09/2020	*	38:29	6-14	.429	2-7	.286	8-8	1.000	1	3	4	4.2	3	3	1	1	1	22	12.0
at Virginia Tech	02/13/2020	*	41:56	7-18	.389	0-5	.000	5-5	1.000	0	2	2	4.1	4	0	3	0	0	19	12.2
at NC State	02/16/2020	*	40:00	11-24	.458	4-9	.444	4-5	.800	3	4	7	4.2	2	4	3	0	0	30	12.9
Louisville	02/20/2020	*	40:00	1-8	.125	1-4	.250	2-2	1.000	0	3	3	4.2	2	3	2	0	2	5	12.6
Florida St.	02/23/2020	*	40:00	8-22	.364	6-13	.462	1-2	.500	0	0	0	4.0	1	1	1	0	6	23	13.0
at Clemson	03/01/2020	*	38:28	4-14	.286	2-7	.286	0-0	.000	0	1	1	3.9	3	2	0	0	0	10	12.9
Totals		29	1024:28	132-379	.348	43-170	.253	67-82	.817	27	87	114	3.9	73	75	53	10	38	374	12.9

Games Played	Minutes/ game	Points/ game	FG Pct	G Pct 3FG Pct		Rebounds/ game	Assists/ game	Turnovers/ game	Assist/Turnover ratio	Steals/ game	Blocks/ game	
29	35.3	12.9	34.8	25.3	81.7	3.9	2.6	1.8	1.4	1.3	0.3	



KIERRA FLETCHER

#41

29 1012:03 110-249 .442

Junior • 5'9" • Guard • Warren, Mich. • Warren Cousino High School

THE FLETCHER FILE

Hit the game-winning shot against Rice with 1.9 seconds left...Dropped a season-high 19 points against North Carolina (1/23), including hitting her second career three-pointer that tied the game with 11 seconds left and forced overtime...Finished with seven rebounds, two steals and an assist against the Tar Heels...Added 10 points at Duke (1/26) playing the full 40 minutes...Played 44 minutes at Miami (1/30) and finished with 10 points, eight rebounds, three assists and two blocks...Finished with eight points, seven rebounds, five assists and three steals against Notre Dame (2/2)...Pitched in 10 points, five rebounds, four assists and two steals at Pittsburgh (2/6)...Dropped double-double at Virginia Tech (2/13) with 17 points and 13 rebounds to match her season-high on the boards...Added 14 points in Tech's win over No. 17/18 Florida State (2/23) hitting five field goals and four free throws...Also pulled down five rebounds and three assists against the Seminoles...Added 11 points in Tech's win at Clemson (3/1) and dished out four assists.

KEY SEASON AVERAGES

Points

Rebounds **6.2**

10.2

Assists **3.0**

CAREER & SEASON HIGHS

Points

Season: 19 vs. North Carolina (1/23/20) Career: 25 at Houston (11/9/18)

Field Goals

Season: 8, 2x, last at Virginia Tech (2/13/20) Career: 10 at Houston (11/9/18)

Field Goals Attempted

Season: 16, 2x, last at Virginia Tech (2/13/20) Career: 16, 2x, last at Virginia Tech (2/13/20)

3- Point Field Goals

Season: 1, 2x, last vs. North Carolina (1/23/20) Career: 1, 2x, last vs. North Carolina (1/23/20)

3- Point Field Goals Attempted

Season: 2, 2x, last vs. Virginia (12/29/19) Career: 2, 3x, last vs. Virginia (12/29/19)

Free Throws

Season: 8 at Wake Forest (1/5/20) Career: 10 vs. Syracuse (1/20/19)

Free Throws Attempted

Season: 8 at Wake Forest (1/5/20) Career: 11, 2x, last vs. Syracuse (1/20/19)

Rebounds

Season: 13, 2x, last at Virginia Tech (2/13/20) Career: 14 vs. Seton Hall (12/20/18)

Assists

Season: 7, 2x, last at Georgia (11/17/19) Career: 7, 4x, last at Georgia (11/17/19)

Steals

Season: 6 vs. Grambling State (11/10/19)

Career: 7 vs. Miami (2/22/18)

Blocks

Season: 2 vs. Boston College (1/19/20) Career: 3 at Notre Dame (2/3/19)

Turnovers

Season: 6 at Duke (1/26/20)

Career: 7, 2x, last at Houston (11/9/18)

Minutes

Season: 44 at Miami (1/30/20) Career: 48 at Houston (11/9/18)

Miscellaneous

	Career	19-20
Double-Doubles:	4	2
Double Figure Points:	34	13
Double Figure Rebounds:	6	3
Led Team In Points/Rebs:	5/12	0/6
20+ Points:	2	-

2019-20 GAME-BY-GAME

				Tota	ı	3-Point	ers	Free ti	hrows		Rebo	unds								
Opponent	Date	GS	MIN	FG-FGA	PCT	3FG-3FGA	PCT	FT-FTA	PCT	OFF	DEF	TOT	AVG	PF	Α	T/O	BLK	STL	PTS	AVG
Houston	11/05/2019	*	28:30	3-8	.375	0-0	.000	3-4	.750	3	4	7	7.0	3	3	4	0	0	9	9.0
Grambling	11/10/2019	*	31:01	5-6	.833	0-0	.000	3-4	.750	5	3	8	7.5	0	7	1	0	6	13	11.0
at Georgia	11/17/2019	*	37:54	7-16	.438	1-2	.500	1-1	1.000	3	4	7	7.3	1	7	3	1	2	16	12.7
Georgia St.	11/20/2019	*	26:52	3-4	.750	0-0	.000	1-2	.500	0	2	2	6.0	2	4	2	0	0	7	11.3
vs Seton Hall	11/28/2019	*	32:03	3-4	.750	0-0	.000	2-4	.500	1	5	6	6.0	1	4	3	0	0	8	10.6
vs Rutgers	11/30/2019	*	34:24	2-6	.333	0-0	.000	3-6	.500	4	3	7	6.2	3	3	4	0	0	7	10.0
Wisconsin	12/05/2019	*	32:43	3-6	.500	0-0	.000	2-2	1.000	1	4	5	6.0	2	5	1	1	1	8	9.7
at Kennesaw St.	12/08/2019	*	40:00	2-5	.400	0-0	.000	3-4	.750	3	6	9	6.4	2	2	2	0	1	7	9.4
ETSU	12/15/2019	*	22:21	2-3	.667	0-0	.000	0-0	.000	2	3	5	6.2	4	4	2	0	0	4	8.8
vs Texas A&M	12/20/2019	*	37:40	5-8	.625	0-1	.000	1-1	1.000	1	5	6	6.2	2	2	0	0	0	11	9.0
vs Rice	12/21/2019	*	39:22	6-13	.462	0-1	.000	3-4	.750	6	7	13	6.8	0	3	1	0	0	15	9.5
Virginia	12/29/2019	*	34:08	4-10	.400	0-2	.000	3-4	.750	3	5	8	6.9	2	1	1	0	1	11	9.7
Miami (FL)	01/02/2020	*	39:04	3-7	.429	0-1	.000	2-4	.500	3	7	10	7.2	3	2	3	0	1	8	9.5
at Wake Forest	01/05/2020	*	35:46	2-9	.222	0-0	.000	8-8	1.000	3	0	3	6.9	5	4	2	0	2	12	9.7
at Florida St.	01/09/2020	*	40:00	5-9	.556	0-0	.000	2-4	.500	4	2	6	6.8	2	2	0	0	4	12	9.9
Clemson	01/12/2020	*	40:00	1-6	.167	0-1	.000	3-3	1.000	2	3	5	6.7	1	3	3	0	1	5	9.6
at Syracuse	01/16/2020	*	39:31	4-8	.500	0-0	.000	5-5	1.000	3	4	7	6.7	2	1	3	0	3	13	9.8
Boston College	01/19/2020	*	33:03	2-11	.182	0-1	.000	2-4	.500	0	3	3	6.5	2	0	3	2	2	6	9.6
North Carolina	01/23/2020	*	38:53	8-15	.533	1-1	1.000	2-2	1.000	2	5	7	6.5	4	1	2	0	2	19	10.1
at Duke	01/26/2020	*	40:00	5-11	.455	0-1	.000	0-0	.000	2	3	5	6.5	1	1	6	0	2	10	10.1
at Miami (FL)	01/30/2020	*	43:39	4-13	.308	0-1	.000	2-3	.667	4	4	8	6.5	1	3	2	0	2	10	10.0
Notre Dame	02/02/2020	*	36:38	2-11	.182	0-1	.000	4-6	.667	4	3	7	6.5	4	5	3	1	3	8	10.0
at Pittsburgh	02/06/2020	*	31:49	4-7	.571	0-0	.000	2-2	1.000	3	2	5	6.5	3	4	0	0	2	10	10.0
Wake Forest	02/09/2020	*	38:00	2-7	.286	0-0	.000	5-6	.833	3	1	4	6.4	1	3	1	0	0	9	9.9
at Virginia Tech	02/13/2020	*	43:23	8-16	.500	0-0	.000	1-3	.333	5	8	13	6.6	1	3	3	1	0	17	10.2
at NC State	02/16/2020	*	22:14	4-6	.667	0-0	.000	0-0	.000	0	0	0	6.4	2	3	0	0	0	8	10.1
Louisville	02/20/2020	*	18:08	2-8	.250	0-0	.000	3-5	.600	4	2	6	6.4	4	0	1	0	0	7	10.0
Florida St.	02/23/2020	*	36:50	5-9	.556	0-0	.000	4-5	.800	1	4	5	6.3	3	3	3	0	0	14	10.1
at Clemson	03/01/2020	*	38:06	4-7	571	0-0	000	3-3	1 000	3	1	4	6.2	1	4	3	0	1	11	10.2

Player Averages

Games Played	Minutes/ game	Points/ game	FG Pct	3FG Pct	FT Pct	FT Pct		Turnovers/ game	Assist/Turnover ratio	Steals/ game	Blocks/ game
29	34.9	10.2	44.2	15.4	73.7	6.2	3.0	2.1	1.4	1.2	0.2

.154 73-99 .737 78 103 181 6.2 62 87 62 6 36 295 10.2





TV/RADIO ROSTER



Daijah JeffersonF • 6-2 • r-So.



Jasmine Carson G • 5-10 • So.



Sarah
Bates
G • 5-9 • r-So.



Anne Francoise
Diouf
F • 6-4 • r-Jr.



Kondalia MontgomeryG • 5-7 • So.



Lorela Cubaj F • 6-4 • Jr.



Nerea Hermosa C • 6-5 • Fr.



Ronni NworaF/C • 6-2 • Fr.



Chanin Scott G • 6-0 • Sr.



Lotta-Maj LahtinenG • 5-9 • So.



Francesca Pan G • 6-1 • Sr.



Kierra Fletcher G • 5-9 • Jr.



Nell Fortner Head Coach



Tasha Butts Assistant Coach



Blanche Alverson Assistant Coach



Brandy ManningAssistant Coach



Mickie DeMoss Chief of Staff



Ashlee VillarrealDirector of Operations



Sydney DurrahDirector of Video



Cortnee WaltonRecruiting Operations



Katie Wilkins Graduate Manager



Yolanda BerryhillPlayer Development Coach



Rachel Matthews
Athletic Trainer