

## **GEORGIA TECH BASKETBALL 2019-20**

ACC Champions 1985, 1990, 1993 · Final Four 1990, 2004 · 16 NCAA Tournament appearances

### 2019-20 Schedule/Results

4	713-20 Juliu	uule/ 1163	uits		
020	GEORGIA COLLEGE (ex	xh) ACCNX	2 p.m.		
027	at Alabama (exh)		1 p.m.		
N5	at NC State	ACCN	8:30 p.m.		
N11	ELON	ACCNX	7:30 p.m.		
N20	at Georgia	SECN+	7 p.m.		
N25	ARKANSAS	ACCN	7 p.m.		
D1	BETHUNE-COOKMAN	RSN	6 p.m.		
D4	NEBRASKA+	ESPNU	7:15 p.m.		
D7	SYRACUSE	ACCN	tba		
D14	at Kentucky	ESPN	5 p.m.		
D18	BALL STATE	RSN	7 p.m.		
D22	Boise State#	ESPNU	5 p.m.		
D23	Houston or Portland#	ESPN2/U	4:30/7 p.m.		
D25	Final round#	ESPN2/U	tba		
D31	at Florida State	ESPN2/U	12 p.m.		
J4	at North Carolina	ACCN	6 p.m.		
J8	DUKE	ACCN	9 p.m		
J11	at Boston College	ACCN	6 p.m		
J15	NOTRE DAME	ACCN	8:30 p.m		
J18	VIRGINIA	ACCN	8 p.m		
J22	at Louisville	RSN	7 p.m		
J25	NC STATE	RSN	4 p.m		
J28	MOREHOUSE	ACCNX	7:30 p.m.		
F1	at Notre Dame	RSN	12 p.m.		
F4	VIRGINIA TECH	ESPN/2/U/ACCN	7 p.m.		
F8	at Pittsburgh	RSN	2 p.m.		
F12	LOUISVILLE	ACCN	8 p.m.		
F19	at Wake Forest	RSN	7 p.m.		
F22	at Syracuse	RSN	4 p.m.		
F25	CLEMSON	ESPN/2/ACCN	9 p.m.		
F29	MIAMI	ACCN	6/8 p.m		
M4	PITTSBURGH	RSN	9 p.m		
M6	at Clemson	ESPN2	7 p.m.		
M10	ACC Tournament (Gree	ensboro, N.C.)			
	burnament, Greensboro, N.C.; +AC				
	and Head Classic, Honolulu, Hawai s Eastem; home games in ALL CA				
	A) - rankings in AP/coaches polls :		rankings for		
upcoming games (rv=receiving votes)					

#### **SPAIN TOUR RESULTS (4-0)**

Saturday, Aug. 10 (Barcelona) – W, 99-78 Sunday, Aug. 11 (Barcelona) – W, 83-47 Tuesday, Aug. 13 (Madrid) – W, 102-86 Thursday, Aug. 15 (Madrid) – W, 87-83

#### **COMMUNICATIONS**

GTMBB	contact	Mike Stamus
Phone	404-894-5446 (ofc	), 404-218-9723 (cell)
E-mail	mstamus	@athletics.gatech.edu

#### **SOCIAL MEDIA: #TogetherWeSwarm**

Official Twitter/in-game updates	@GTMBB
Coach Josh Pastner	@GTJoshPastner
Facebook	gtmensbasketball
Instagram	gtmensbasketball

#### **GEORGIA TECH SEASON PREVIEW**

2019-20 record: 14-18 overall, 6-12 ACC (10th place)

#### Quick 2019-20 Preview

Georgia Tech enters its fourth season under head coach Josh Pastner, having gone 14-18 last season and posting its highest Atlantic Coast Conference finish since 2013.

Pastner welcomes back all five players who started the final two games of the season, and eight players who started a total of 123 games. Tech returns its top three scorers from the 2018-19 season — 6-foot junior guard Jose Alvarado, 6-9 senior center James Banks III and 6-4 sophomore guard Michael Devoe - who accounted for 48.4 percent of the Yellow Jackets' points, 41.6 percent of the rebounds and 47.2 percent of the minutes.

Altogether, Tech returns eight of its top 11 players, who combined for 73.2 percent of its points, 66.4 percent of its points and 73.7 percent of its minutes. Most promising among the rest of the returning group is 6-9 junior forward Moses Wright, who reached double figures in four of his last five games, including a career-high 25 vs. Notre Dame in the ACC Tournament, 19 at Miami and 18 at NC State. He averaged 15.6 points (36-of-58 FG) and 6.2 rebounds over that stretch.

2018-19 rankings (AP/coa	nr   nr   126	
2018-19 record 14-	18 (11-7 home, 3	3-9 away, 0-2 neutral)
ACC record		6-12 (10th place)
ACC Tournament (10 seed)	lost to Notre Dar	me (78-71), 1st round

**GEORGIA TECH AT-A-GLANCE** 

Head coach

Career record/at GT

Starters Returning/Lost \*5/0
Letterwinners Returning/Lost 10/5
\*based on end-of-season starting five

Josh Pastner (Arizona, 1997)

193-125 (11th yr) | 26-52 (4th yr)

#### **ROSTER AT-A-GLANCE** (#indicates last game starters)

■ Jose Alvarado#	G 6-0	179 Jr	Brooklyn, N.Y	12.5 ppg3.9 rpg
Jose Alvarado# > Led Tech in scoring, a	assists, steals; avg.18.	3 ppg, 49.8% FG, -	40% 3pt, 24/8 ast/to i	ast 6 reg-season games
James Banks III#	F 6-10	250 Sr	Decatur, Ga	7.7
Savan dauhla-dauhla	os: 11 4 nna 7 1 rna	55% FG vs ACC: A	ACC All-Defensive team	, led ACC in blocked shots

#### **Newcomers**

4 /	David Didenko F	6-9	232 So	Yakutsk, Russia	3.8	3.4
14	David Didenko F > Transfer from Palm Beach Sta	ate College, has t	three years of eligi	ibility (will not be with the team i	in Spain)	
11	Bubba Parham G	i 5-10	160 Jr	Snellville, Ga	21.4	3.4
	> Transfer from VMI (eligible imi	mediately), All-So	oCon in 2019, lea	l SoCon with 21.4 ppg in 2019	9	
22	Asanti Price 6	i 6-5	177Fr	Columbia, S.C		
<b>Z</b> 3	Asanti Price	ate championship	team at Keenan	HS; 3-star rating		
A	Jordan Usher G	i/F 6-7	220Jr	Canton, Ga	8.6	3.7
4	Jordan Usher 6 > Transfer from Southern Califo.	rnia (eligible in D	ecember): played	in 48 games, 4 starts at USC		

#### **LETTERWINNERS LOST**

А	Brandon Alston
4	> Started 31 games in two seasons as grad transfer; 46.5% FG, 38.9% 3pt, 83.7% FT; made 22-of-last-23 FT
24	Abdoulaye Gueye F 6-9217r-Sr Dakar, Senegal
<b>34</b>	Abdoulaye Gueye F 6-9217r-Sr Dakar, Senegal
12	Curtis Haywood II
13	> Transferred following sophomore year, played 44 games, started 26 in two seasons, both cut short by injury
24	Sylvester Ogbonda C 6-10237r-Jr Port Harcourt, Nigeria1.81.7
<b>Z</b> 4	Sylvester Ogbonda C 6-10237r-Jr Port Harcourt, Nigeria



Tech Team S	Statisti	CS	
Category	2018-19	#ACC	*NCAA
Scoring offense	65.3	15	326
Scoring defense	66.6	5	53
Scoring margin	-1.2	13	236
Field goal pct.	.440	8	194
Field goal pct. def.	.401	3	20
3-pt FG pct.	.307	15	331
3-pt FG made	5.5	15	338
3-pt FG pct. def.	.297	2	11
3-pt FG allowed	6.5		
Free throw pct.	.669	13	239
FT made	12.7	15	245
Rebound average	33.5	13	280
Rebound margin	-2.5	14	282
O-Reb per game	8.2	15	307
D-Reb per game	25.3	9	178
Assists per game	13.5	6	165
Assist/TO ratio	0.9	12	250
Turnover margin	-1.6	14	283
Turnovers per game	14.3	15	294
Turnovers forced	12.8	10	190
Blocks per game	5.2	2	8
Steals per game	6.9	6	92
Personal fouls per game	e 17.5	11	151
#ACC rankings through games *NCAA rankings (352 teams ra		omas of An-11 C	

_			_
Com	100		
Halii	1:40	16:16	I(#I)I

Player	Consec.	2018-19	Career	Conf.		
Jose Alvarado	14	30	54	30		
James Banks III	26	26	26	19		
Evan Cole	0	3	10	7		
Michael Devoe	23	23	23	19		
David Didenko	-	-	-	-		
Khalid Moore	2	10	10	6		
Shembari Phillips	0	6	30	11		
Bubba Parham	62	32	62	36		
Asanti Price	-	-	-	-		
Kristian Sjolund	0	3	3	3		
Jordan Usher	-	2	4	-		
Moses Wright	7	21	30	13		
*includes starts at previ	ous school					
Career ACC includes ACC Tournament starts						

#### **Non-Conference Breakdown**

Team	Conf.	Record	Conf.	NET	Result	
Arkansas	SEC	18-16	-	60	NIT	
Ball State	MAC	16-17	-	133	-	
Bethune-Cookman	MEAC	14-17	-	303	-	
Boise State	MW	13-20	-	149	-	
Elon	BigSouth	11-21	-	278	-	
Georgia	SEC	11-21	-	122	-	
Hawaii	Big West	18-13	-	192	-	
Houston	AAC	33-4	-	6	NCAA	
Kentucky	SEC	30-7	-	4	NCAA	
Nebraska	Big Ten	19-17	-	51	NIT	
Portland	West Coa	st 7-25	-	326	-	
UTEP	C-USA	8-21	-	290	-	
Washington	Pac-12	27-9	-	44	NCAA	
GT strength of schedule rank (overall):						

GT strength of schedule rank (non-conference):

Records and NET ranking final from 2018-19

Tech adds two high-level transfers in 6-7 forward Jordan Usher from Southern California and 5-11 guard Bubba Parham from VMI, both of whom hail from the Atlanta area and were successful with their former schools. Usher, a former 4-star high school prospect, averaged more than eight points a game last year at USC, while Parham, an All-Southern Conference selection, led the SoCon in scoring at 21.4 points per game. The Jackets also signed an all-state high school guard from South Carolina in 6-5 Asanti Price, and 6-8 junior college forward David Didenko.

#### Jackets Down Georgia College in Exhibition

Fifty-two percent field-goal shooting, 48-percent shooting from downtown, and a 15-0 second-half run led Georgia Tech men's basketball to a hot start to its preseason exhibitions as it routed Georgia College 98-76 last Sunday afternoon at McCamish Pavilion.

Thanks largely to terrific ball movement (21 assists on 35 made field goals), the Yellow Jackets were led by six double-digit scorers on the afternoon, topped by junior Bubba Parham's 15 (5-for-5 from three), while the Bobcats were led by junior guard Jordan Thomas (26 points). Also reaching double digits for Tech offensively was Jose Alvarado (14), Khalid Moore and Evan Cole (13) and Moses Wright (12).

Cole finished with a double-double, leading Tech with 11 rebounds as the Jackets showed real prowess down low. The Jackets won the rebounding game overall 51-26, while also getting 16 second-chance points on the day as well.

- Georgia Tech starting lineup: Jose Alvarado, Shembari Phillips, Khalid Moore, Moses Wright, James Banks III
- Tech's starting five in the game combined to hit 19-of-32 shots from the floor. Wright was 5-of-6, Moore was 3-of-4, Banks was 4-of-6 and Alvarado was 6-of-10.
- All 10 of Georgia Tech's available scholarship players competed in the opening half. Michael Devoe, who missed the first three weeks of preseason practice rehabbing a toe injury, was held out as a precaution. Jordan Usher, a transfer from Southern California, is not eligible to play until Dec. 18 vs. Ball State
- All 10 scholarship players scored at least one field goal, and five players reached double figures in scoring.
- Georgia Tech knocked down its first six field goal attempts in the game and finished the first half at 58.8 percent, and 52.2 percent for the game from the floor.
- ◆ Tech connected on 11 three-point field goals in the game, made by five different players. The Jackets hit double digits in threes twice last season – 12 in the opener vs. Lamar and 11 at Virginia Tech. Against Georgia College, their threes were split nearly evenly by half, five in the first, six in the second.

#### Series vs. Alabama

Georgia Tech and Alabama were longtime rivals in the Southeastern Conference who have continued to play occasionally since the Yellow Jackets left the conference following the 1963-64 season. The teams last met in a regular season game on Jan. 3, 2012 at State Farm Arena in Atlanta, a 73-48 Crimson Tide victory at State Farm Arena.

Alabama has won 10 of the 13 meetings between the two teams since Tech left the SEC, and has a 41-28 all-time series lead in games that count. The Jackets are 5-23 in games played in Tuscaloosa; dropping an 88-77 decision on Jan, 3, 2009 in the last meeting at Coleman Coliseum.

#### **Tech 4-0 in Summer Tour of Spain**

Georgia Tech went 4-0 in its seven-day August tour of Spain, winning two games each in Barcelona and Madrid against a collection of players from Spanish professional leagues.

The tour took place from August 8-16, coinciding with the break between summer and fall academic terms. The Yellow Jackets spent the first three days (Aug. 9-11) in Barcelona, took

Table Daniel		
Tech's Record		
	2018-19	CJP era
At home	11-7	40-17
On the road At neutral sites	3-9 0-2	7-28 1-5
Vs. top-10 opponents	0-5	2-10
Vs. top-25 opponents	0-8	5-18
Vs. teams over .500 Vs. teams under .500	8-16 5-2	27-44 18-6
Vs. teams at .500	1-0	2-2
While in the top 25	0-0	0-0
In November	4-2	12-4
In December	3-3	10-11
In January In February	4-5 1-7	5-19
In March/April	2-1	8-5
Wearing white uniforms	9-9	38-19
Wearing gold uniforms	3-5	8-20
Wearing navy uniforms	1-4	3-12
Wearing black uniforms	0-0	0-0
Game is decided by 5 pts./fewer or OT	4-2	11-11
Game is decided by 10/fewer or OT	5-8	22-24
Leading at the half	10-4	37-12
Trailing at the half	4-14	10-40
Tied at the half	0-0	1-0
Leading with 5:00 to play	12-1	43-3
Trailing with 5:00 to play Tied with 5:00 to play	1-17 1-0	3-49
In overtime games	1-0	2-1
After a bye in the ACC schedule	1-1	1-2
Tech scores 100 or more points	0-0	0-0
Tech scores 90-99 points	1-0	1-0
Tech scores 80-89 points	4-0	8-1
Tech scores 70-79 points	6-2	24-7 12-22
Tech scores 60-69 points Tech scored 59 or fewer points	3-6 0-10	3-23
Opponent scores 100 or more points	0-0	0-1
Opponent scores 70 or more	2-10	8-29
Opponent scores fewer than 70 Opponent scores fewer than 50	12-8 2-0	42-21 3-0
Tech shoots 50 pct. or better	9-1	16-5
Opponent shoots 50 pct. or better Opponent shoots under 40 pct.	0-3 11-6	1-11 35-13
Tech has a higher FG% than opponent	13-4	47-11
Tech has a lower FG% than opponent	1-13	1-40
FG percentage is even	0-1	0-2
Tech has more 3-point FGs	6-3	11-10
Tech has fewer 3-point FGs	7-14	34-34
3-point FGs are even	1-1	4-7
Tech attempts more FT than opponent	9-6	39-16
Tech attempts fewer FT than opponent Free throw attempts are even	4-12 1-0	7-32 2-4
Tech outrebounds opponent Opponent outrebounds Tech	6-3 5-15	25-12 18-40
Rebounds are even	3-0	5-0
Tools have forward to the second	. 7 4	00.45
Tech has fewer turnovers than opponent Tech has more turnovers than opponent		22-15 23-29
Turnovers are even	0-2	3-6
Tech has more assists than turnovers	8-3	31-15
Committing more fouls	4-10	5-29
Committing flower fouls	9-7	38-16
Fouls are even	1-1	5-7
4/more Jackets score in double figures	8-2	23-13
A Jacket scores 20 or more	4-7	25-24
A Jacket scores 30 or more	0-0	3-0
Scoring more bench points	8-9	23-21
Scoring fewer bench points	5-9	24-29
Bench scoring is even	1-0	1-2

#### @GTMRR • @GT.IOSHPASTNFR

### **TECH NOTEBOOK**

#### **Just Georgia Tech, please...**

The Georgia Institute of Technology is the official title, but Georgia Tech will work fine, or just Tech (unless you're in Virginia or Texas). We would appreciate it if you would use our name in those ways. Georgia Tech University is incorrect. Thank you.

#### **Georgia Tech Quick Facts**

Official Name: Georgia Institute of Technology Location: Atlanta, Ga. Enrollment: 32,700 Founded: 1885 Colors: Old Gold and White Nickname: Yellow Jackets, Ramblin' Wreck Mascot: Buzz (Yellow Jacket) Fight Songs: Ramblin' Wreck, White and Gold Conference: Atlantic Coast (ACC) Home Arena: McCamish Pavilion (capacity 8,600) President: Dr. Angel Cabrera Director of Athletics: Todd Stansbury Faculty Rep. for Athletics: Dr. Charles L. Isbell, Jr Head Coach: Josh Pastner (Arizona, 1997 Record at Tech: 26-52\* (4th season) Overall: 193-126\* (11th season) ACC Regular Season: 12-34' ACC Tournament: 0-3

Assistant Coaches:

NCAA Tournament: 2-4

Eric Reveno (Stanford, 1989), 4th season Julian Swartz (Carroll College, 2005), 4th season Anthony Wilkins (Kent State, 2013), 2nd season

Assoc. Dir. of Player Personnel: B.J. Elder (Georgia Tech, 2014) Director of Operations: Tyler Benson (St. Bonaventure, 2009) Director of Scouting: Hayden Sheridan (Arizona, 2016) Player Development Coach: Dr. Dan Taylor (Franklin

Athletic Trainer: Richard Stewart (Salisbury, 2005)

### **Basketball History**

105th season: 1st game, Feb. 17, 1906 vs. Auburn All-time Record: 1,354-1,243 Winning/Losing/.500 Seasons: 53 / 47 / 4 NCAA Appearances (16): 23-16 record 1960, 1985, 1986, 1987, 1988, 1989, 1990, 1991, 1992, 1993, 1996, 2001, 2004, 2005, 2007, 2010 Final Fours (2): 1990, 2004 NIT Appearances (9): 14-9 record 1970, 1971, 1984, 1994, 1998, 1999, 2003, 2016, 2017 ACC Championships (3): 1985, 1990, 1993 ACC Regular-Season Titles (2): 1985 (tie), 1996 ACC Regular-Season Record (41st season): 46-378\* (137-142 home, 79-236 road ACC Tournament Record: 26-37 SEC Championships (1): 1938 SEC Regular-Season Titles (1): 193 SEC Regular-Season Record (1932-64): 201-20 Metro Conference Regular-Season Record (1975-78): 9-10 Metro Conference Tournament Record: 4-3 Record at McCamish Pavilion: 65-44\* (7th season)

556-194 (55 seasons, 1956-2011) Record at Philips Arena: 7-1 Record at Arena at Gwinnett Center: 4-1 Record at Georgia Dome: 9-5 All-Time Head Coaches: 14

ACC Head Coaches: 5 All-America Selections: 14 (12 players) Consensus All-Americans: 2

Record at Alexander Memorial Coliseum:

First-Team All-Americans: 5 National Players of the Year: All-ACC Selections: 52 times (31 players) ACC Players of the Year: 2 ACC Rookies of the Year: 1

ACC Coaches of the Year: 5 (3 coaches) ACC Tournament MVPs: 3

ACC All-Freshman Team: 15 \*Georgia Tech had 22 wins and one loss during the 2016-17 and 2017-18 seasons vacated by the NCAA's Committee on Infractions.

a high-speed train to Madrid, where they stayed from Aug. 12-

The Yellow Jackets won their four games by an average of 19.8 points, the closest game being an 87-83 win in the final contest, and averaged 93 points per game while working to play an up-tempo style.

Tech shot 55.8 percent from the floor overall, 34.5 percent from three-point range while hitting an average of 10.5 three-pointers per game.

The Jackets' top three-point shooters in the tour were Jose Alvarado (8-of-16), Shembari Phillips (6-of-12) and Michael Devoe (8-of-19).

Tech assisted on 84 of 138 field goals - 60.8 percent, 21 assists per game.

Along with the basketball competition, the Yellow Jackets visited the professional soccer facilities of FC Barcelona and Real Madrid, and the La Sagrada Familia basilica in Barcelona among

Tech has made summer international tours twice previously, most recently to The Bahamas in 2015. The Jackets traveled to France in August of 1991.

#### **Following the Trends**

- For the last eight games of the season, Georgia Tech started out in a 4-out, 1-in alignment, starting guards Jose Alvarado and Michael Devoe with two wings and post man James Banks III. The two wing forwards rotated, but Moses Wright occupied one of those for the past seven games, and freshman Khalid Moore started the last two. That lineup started eight games during the season and posted a record of 6-2
- · Moore started 10 games last season, while Wright started 21. Devoe, a freshman, started Tech's last 23 games, Banks started the last 26 games in the post, and Alvarado started 30 games.
- · Georgia Tech used 12 different starting lineups in 2018-19. No Yellow Jacket started every game this season, and 10 different players started three or more games.
- Tech utilized its shortest playing rotation of the season seven players - in its final two regular season games, expanding to eight in the ACC Tournament loss to Notre Dame. Tech's bench logged just 68 minutes in the last three games. At least eight Yellow Jackets, and often nine of 10, had played in every previous ACC game.
- · Tech shot 50 percent or better in 10 games last season, one fewer than in the previous two seasons combined. The Jackets hit 50 percent or better five times during conference play and the ACC Tournament, one more than in the previous two seasons combined. The Jackets shot 50 percent in six games in 2017-18 (three ACC games), and five times (once in ACC play) in 2016-17.
- Tech finished the season shooting better than 50 percent in three straight games (53 percent combined) - 50.8 vs. Boston College, 58.1 vs. NC State and 51.7 vs. Notre Dame.
- Tech scored 40 or more points in the paint in each of its final three games - 44 each against Boston College and NC State, 40 against Notre Dame. The Jackets averaged 32.1 points in the paint per game for the year.
- Tech's two best shooting games last season came in its two ACC road wins - 59.5 percent at Syracuse and 58.1 percent at NC State - and in those games attempted just 17 three-point shots and went 43-for-68 inside the arc.
- Tech matched a low for turnovers under Josh Pastner (6) against Notre Dame in the ACC Tournament and committed fewer than 10 in three of its last four games. Conversely, the Jackets managed to win three road games last season despite high turnover counts - 20 at Arkansas, 22 at Syracuse and 16 at NC State.
- Tech (7-for-20 vs. Notre Dame) averaged 6.8 threes and shot 34.4 percent from beyond the arc in its final eight games (Devoe 46.7 pct., Sjolund 38.2 pct. in that stretch). For the season, Tech averaged 5.5 threes and connected on 30.7

#### Career Games With ... **Double-Figure Points** 2018-19 Career Jose Alvarado 36 James Banks III 16 16 2 4 Evan Cole Michael Devoe 15 15 Abdoulaye Gueye 8 16 Curtis Haywood II 6 10 Khalid Moore 3 Shembari Phillips #16 Kristian Sjolund Moses Wright 8 #includes 14 at Tennessee 20-plus Points 2018-19 Career Jose Alvarado James Banks III 3 Michael Devoe 2 2 Shembari Phillips #1 Moses Wright #includes 1 at Tennessee 10-plus Rebounds 2018-19 Career James Banks III 10 Evan Cole

Tech in A	CC Rankin	gs	
All Games	Player	#	Rank
Rebound Avg.	James Banks III	7.7	7
Steals	Jose Alvarado	1.81	7
Blocked Shots	James Banks	2.52	1
Assist/TO Ratio	Jose Alvarado	1.64	9
Off. Rebounds	James Banks	2.65	6
Minutes Played	Jose Alvarado	34.26	11
ACC Games Only	Player	#	Rank

2018-19

Career

**Double-Doubles** 

James Banks III

Evan Cole

ACC Games Only	Player	#	Rank
Rebound Avg.	James Banks III	7.1	13
Steals	Jose Alvarado	1.82	5
Blocked Shots	James Banks	2.56	t1
Assist/TO Ratio	Jose Alvarado	1.85	8
Def. Rebounds	James Banks	5.17	10
Minutes Played	Jose Alvarado	36.24	6
	Michael Devoe	35.39	11

IC	ech Season Blocked Sho	ts
1.	Alvin Jones (1997-98)	141
2.	Ben Lammers (2016-17)	125
3.	Alvin Jones (1998-99)	107
4.	Alvin Jones (2000-01)	101
5.	John Salley (1984-85)	82
6.	Daniel Miller (2013-14)	80
7.	Ben Lammers (2017-18)	78
	James Banks III (2018-19)	78
8.	Alvin Jones (1999-00)	76
9.	Daniel Miller (2011-120	75
10.	Derrick Favors (2009-10)	74



### **Season Superlatives**

Points	92	WAKE FOREST (1/5/19)
FG made	35	KENNESAW STATE (12/28/18)
FG Attempts	65	GEORGIA (12/22/18)
FG pct.	.595 (25-42)	at Syracuse (1/12/19)
3FG made	12	LAMAR (11/9/18)
3FG attempts	30	LAMAR (11/9/18)
3FG pct.	.529 (9-17)	EAST CAROLINA (11/16/18)
FT made	28	WAKE FOREST (1/5/19)
FT attempts	35	UTRGV (11/21/18)
FT pct.	.900 (9-10)	KENNESAW STATE (12/28/18)
Rebounds	43	at Arkansas (12/19/18)
Assists	29	KENNESAW STATE (12/28/18)
Steals	15	at Syracuse (1/12/19)
Blocks	12	PITTSBURGH (2/20/19)
Turnovers	22	at Syracuse (1/12/19)
ouls	30	at Tennessee (11/13/18)

Opponent Ga	me Highs	
Points	81	at Virginia (2/27/19)
FG made	32	BOSTON COLLEGE (3/3/19)
FG attempts	69	at NC State (3/6/19)
FG pct.	.556 (30-54)	at Virginia (2/27/19)
3FG made	13	at Virginia Tech (2/13/19)
	13	NORTH CAROLINA (1/29/19)
3FG attempts	35	at NC State (3/6/19)
3FG pct.	.571 (8-14)	vs. Notre Dame (3/12/19)
FT made	27	vs St. John's (12/1/18)
FT attempts	38	PITTSBURGH (2/20/19)
	38	at Tennessee (11/13/18)
FT pct.	.895 (17-19)	at Miami (2/23/19)
Rebounds	50	FLORIDA STATE (2/16/19)
Assists	21	NORTH CAROLINA (1/29/19)
	21	LOUISVILLE (1/19/19)
Steals	13	at Duke (1/26/19)
Blocks	10	GEORGIA (12/22/18)
Turnovers	25	FLORIDA A&M (12/9/18)
Fouls	26	LITBGV (11/21/18)

Points	42	CLEMSON (2/6/19)
FG made	13	CLEMSON (2/6/19)
G attempts	38	VIRGINIA TECH (1/9/19)
G pct.	.271 (16-59)	FLORIDA STATE (2/16/19)
3FG made	1	LOUISVILLE (1/19/19)
		at NC State (3/6/19)
3FG attempts	10	LOUISVILLE (1/19/19)
	10	at Duke (1/26/19)
3FG pct.	.100 (1-10)	LOUISVILLE (1/19/19)
-T made	2	at Duke (1/26/19)
		vs. Notre Dame (3/12/19)
T attempts	6	at Duke (1/26/19)
T pct.	.333 (2-6)	at Duke (1/26/19)
Rebounds	21	at Virginia (2/27/19)
Assists	5	at Tennessee (11/13/18)
	5	at Florida State (2/2/19)
Steals	2	at Virginia Tech (2/13/19)
Blocks	2	at Tennessee (11/13/18)
	2	NOTRE DAME (1/22/19)
	2	at Florida State (2/2/19)
urnovers	6	vs. Notre Dame (3/12/19)
ouls	9	at NC State (3/6/19)

IUITIUVCIS	U	Vo. INUITE Dallie (3/ 12/ 13)
Fouls	9	at NC State (3/6/19)
<b>Opponent Ga</b>	me Lows	
Points	40	FLORIDA A&M (12/9/18)
FG made	12	UTRGV (11/21/18)
FG attempts	46	FLORIDA A&M (12/9/18)
-	46	at Florida State (2/2/19)
FG pct.	.226 (12-53)	UTRGV (11/21/18)
3FG made	2	EAST CAROLINA (11/16/18)
	2	FLORIDA A&M (12/9/18)
	2	at Duke (1/26/19)
3FG attempts	11	FLORIDA A&M (12/9/18)
3FG pct.	.095 (2-21)	at Duke (1/26/19)
FT made	5	CLEMSON (2/6/19)
FT attempts	9	at Arkansas (12/19/18)
FT pct.	.485 (16-33)	UTRGV (11/21/18)
Rebounds	20	KENNESAW STATE (12/28/18)
Assists	6	FLORIDA A&M (12/9/18)
Steals	3	VIRGINIA TECH (1/9/19)
		Notre Dame (3/12/19)
Blocks	0	LAMAR (11/9/18)
	0	PRAIRIE VIEW (11/23/18)
	0	vs St. John's (12/1/18)
Turnovers	5	vs St. John's (12/1/18)
Fouls	9	at Virginia (2/27/19)

- Tech held 18 opponents last season, and nine ACC opponents, under 40 percent from the floor. The Jackets limited 16 opponents, nine in the ACC, to 30 percent or less from threepoint range.
- Two fouls in the first half? No problem. The Yellow Jackets led the nation, according to KenPom.com, in highest percentage of first-half minutes played by players with two fouls (64.8 pct.). The national average was 21.5 percent.

#### **Personnel Highlights**

- Jose Alvarado scored in double digits in six of Tech's last seven games, averaged 16.1 points over that stretch and leading the Jackets in scoring five times. He hit 38-of-83 shots from the floor (45.7 percent), 13-for-36 from three-point range (36.1 percent). The 6-foot sophomore scored 17 against Florida State, 29 vs. Pittsburgh, 20 at Miami, 12 at Virginia, 21 against Boston College and 11 at NC State. Alvarado had scored a total of 25 points, attempting just two free throws, in the six games prior.
- Alvarado scored (38) or assisted (29) on 67 of Tech's
   154 field goals in the last seven games. In those six games, he also had 32 rebounds and 13 steals.
- Alvarado committed just nine turnovers over his last nine games (349 total minutes).
- Alvarado played all but seven minutes in Tech's last seven games, playing the full 40 minutes against Pittsburgh, Miami and NC State and 44 of 45 in Tech's overtime win over Boston College. The sophomore has 13 complete games in his career, five in 2018-19.
- Moses Wright reached double figures in four of his last five games, tallying more than a third of his season total over that stretch (19 vs. Miami, 10 vs. Boston College, 18 at NC State, career-best 25 against Notre Dame in the ACC Tournament). He averaged 15.6 points and 6.2 rebounds and hit 36-of-58 shots from the floor (62.1 pct.) in those games. Prior to that, Wright had averaged 4.9 points and 3.2 rebounds.
- Going back further, Wright averaged 26 minutes over the final eight games of the season, averaging 11.8 points and 5.1 rebounds, while hitting 42-of-80 field goals (52.5 pct.). Prior to that, Wright had averaged 11.9 minutes, 3.1 points and 2.6 rebounds in the Jackets' first 11 conference games.
- James Banks III rebounded from his first scoreless game as a Yellow Jacket (Feb. 23 at Miami) to finish the season with four straight double-figure games, 11 points and seven rebounds at Virginia followed by 18 and 9 against Boston College, 19 and 9 at NC State, and 12 and 11 against Notre Dame (that's 15.0 ppg and 9.0 rpg). He hit 26-of-35 shots from the floor (74.2 pct.) and 8-of-11 from the foul line in the four cames
- Banks blocked 31 shots over the last 10 games of the season and finished with 78 in 31 games - 2.52 per game, which led the ACΩ.
- Khalid Moore started Tech's final two games and 10 altogether on the season. He played 68 total minutes (career high 36 at NC State) and scored 19 points, including his best in an ACC game, 11 points against Notre Dame in the ACC Tournament. Moore had three double-digit games on the season, and he did not commit a turnover in the season's final five games.
- Michael Devoe finished the season with four double-figure games in the last five, averaging 11.6 points and 3.2 assists. The 6-4 freshman hit 42 percent of his shots from the floor (21-50) and 40.7 from behind the three-point stripe. Devoe hit a team-best 43.8 percent of his three-point tries in regular-season ACC play, leading the Jackets with 32 threes. Devoe was 25-of-54 from three-point land (46.3 pct.) in his last 10 games.
- Devoe played all but one minute in Tech's last three games, playing every minute of Tech's overtime win against Boston College and all 40 against Notre Dame in the ACC Tournament. He finished the season with four complete games and ranked seventh among all freshmen in power conferences

Geo	rgia Tech By the Numbers
1	SEC Championships
1	NCAA Post-Graduate Scholar
1	Naismith Award winner
2	Final Four appearances
2	ACC regular-season titles
2	ACC Players of the Year
2	National Freshmen of the Year
1 2 2 2 2 2 3 3 5 6	ACC Championships
3	Years a Member of the Metro Conference
5	First-team All-America players
6	Jersey numbers retired
	Academic All-Americans
7	NCAA Sweet 16 appearances
8	Wins over teams ranked No. 1
8	NBA lottery picks
12	ACC Rookie of the Year honorees
14	Head coaches in program history
16	NCAA Tournament berths
19	NBA first-round draft picks
25	Total postseason berths (NCAA and NIT)
32	Years a Member of the SEC
39	Years a Member of the ACC
45	Players taken in the NBA Draft
48	Players selected All-ACC
228	Weeks ranked in either AP or Coaches Poll

in minutes played.

#### **Pastner's Key Metrics**

- Assists to made field goals: The Jackets finished at 57.4 percent for the season (49th in the nation) and 56.4 percent in ACC games. Tech, whose nightly goal is 60 percent, averaged 17.3 assists in its final three games and assisted on 59.8 percent of its field goals.
- Free throws made to opponents' attempts: Tech is 39-17 under Josh Pastner when attempting more free throws than its opponent. Tech made more free throws than its opponent (a nightly goal for the team) just six times during the season, and was outscored from the free throw line 13.4-11.4 per game in conference play, 13.8-12.7 per game overall.
- Turnovers: Tech averaged 14.3 turnovers per game in ACC play, and only forced 11.3. The team's target each night is to commit 11 or fewer, which Tech met only three times all season (all in the last four games). More telling for Tech under Josh Pastner is that when Tech has committed fewer turnovers than its opponent, it is 22-15. When it has committed more, it is 23-30
- Guard rebounding: The group of Alvarado, Alston, Devoe, Haywood, Moore and Phillips combined to take 364 of Tech's 809 defensive rebounds (56 percent).

#### **Build the Wall**

Due to its ability to play both zone and man-to-man and keep opponents off-balance, Georgia Tech has been able to rely on its mixture of defenses to win games over Josh Pastner's first three seasons at Georgia Tech.

This Yellow Jacket team played it well enough to rank No. 43 in adjusted defensive efficiency (96.6 ppg/100 possessions). Tech ranked as high as 11th during the season before adjusting its lineup in an effort to boost its offensive output. and was No. 5 in the ACC and No. 53 in the NCAA in scoring defense at 66.6 points per game.

Tech was most effective at shutting down the three, ranking 13th nationally, and rim protection with center James Banks III leading the ACC and ranking No. 11 nationally in blocked shots.



#### The Last Time a Jacket...

Scored 30 or more points:

osh Okogie, 30 vs. Miami, 1/3/18

Led Tech in scoring off the bench:

Evan Cole, 16 vs. USC Upstate, 1/2/19

Grabbed 15 or more rebounds:

Josh Okogie, 16 at Florida State, 1/24/18

Had 10 or more assists:

Josh Heath, 10 vs. NC State, 1/15/17

Had a double-double:

James Banks (24 pts/11 reb) vs. Louisville, 1/19/19

Played 40 minutes in regulation:

Michael Devoe vs. Notre Dame, 3/12/19

Played every minute of an overtime game:

Michael Devoe (45 minutes/1 OT) vs. Boston College,

Played every minute of a multiple-OT game:

Matt Harpring (50 minutes/2 OT) vs. North Carolina, 2-8-98

#### The Last Time the Jackets...

Scored 100 or more points:

vs. Green Bay (107-77) on 11/19/15

Scored 100 or more points in regulation:

vs. Green Bay (107-77) on 11/19/15

Scored 100 or more points in consecutive games: vs. Jackson State (100-70) on 11/13/06, Georgia State

(103-74) on 11/16/06

Scored 100 or more points twice in one season:

vs. Cornell (116-81), 11/13/15, Green Bay (107-77) on

Allowed 100 or more points:

vs. Duke (110-57 loss) on 1/4/17

Allowed 100 or more points in regulation:

7 loss) on 1/4/1 Duke (110-57

Shot 60 percent or better:

.603 (47-78) vs. Cornell, 11/13/15

Failed to make a three-point basket:

0-for-12 vs. Virginia, 1/2

Did not allow a three-point basket: 0-for-11 vs. Pittsburgh, 3/5/16

Failed to make a free throw:

0-for-6 vs. Duke. 1/7/

Grabbed 50 or more rebounds: 50 vs. Arkansas, 11/26/1:

Two players had a double-double:

Ben Lammers (12 pts/10 reb), Josh Okogie (14 pts/10 reb)

at Notre Dame, 2/2

Two players had 10 or more rebounds:

Ben Lammers (10), Josh Okogie (10) at Notre Dame, 2/26/17

Had 25 or more assists:

29 vs. Kennesaw State, 12/28/18 Blocked 10 or more shots:

12 vs. Pittsburgh, 2/20/19

Had 15 or more steals:

15 at Syracuse, 1/12/19

Had fewer than 10 turnovers:

6 vs. Notre Dame, 3/12/19

Had five or more players in double-figures in points:

5 players vs. Kennesaw State, 12/2

Had no player score 10+ points:

Allowed no player to score 10+ points: Florida A&M (won 73-40), 12/9/18

Had no player play 30 minutes:

Florida A&M (won 73-40), 12/9/18

Won by 30 or more points:

Kennesaw State (87-57), 1/28/18

Won by 40 or more points:

Kentucky State (98-50), 1/30/10

Won by 50 or more points:

Winston-Salem State (97-46), 1/3/07

Played an overtime game: at Boston College (lost 80-72), 2/4/18

Defeated a Top 10 team:

#6/8 Florida State (78-56), 1/25/17

Defeated a Top 25 team: #25 Notre Dame (60-53), 1/10/18

Defeated a Top 10 team on the road:

#7/7 Syracuse (67-62), 3/4/14 Defeated a Top 25 team on the road:

#23/23 Miami (70-50), 1/28/15

Had a game postponed:

oston College (in Atlanta), 2/12/14 (weather)

Had a game cancelled:

Fordham (in Atlanta), 11/27/10 (weather)

Tech faced three of the nation's top 15 teams in offensive efficiency as ranked by KenPom.com - Tennessee (3), Duke (6) and Virginia Tech (12) - and held them to an average of 61.3 points. Each posted their lowest efficiency rating of the season against the Jackets. North Carolina was No. 7, and the Jackets held the Tar Heels to their fourth-lowest rating of the season. Tech held Florida State (36th) to two of its three lowest efficiency ratings of the season, and NC State (29th) to its lowest of the season outside of its 24-point game against Virginia Tech.

Tech's NIT finals team from 2017 ranked No. 6 in adjusted offensive efficiency (91.0 points allowed per 100 possessions) according to KenPom.com. That group ranked fourth in the ACC in scoring defense (66.8 ppg) and No. 1 in FG percentage defense (39.8 pct.).

	KenPom.com	NCAA
Scoring defense/efficiency (66.6)	43	53
FG% defense (40%)	15	20
3-point FG% defense (29.7%)	12	11
2-point FG% defense (46.3%)	34	n/a
Blocks (5.2 per game)	13	8
Steals (6.9 per game)	70	93

#### • Said Florida State coach Leonard Hamilton:

"Georgia Tech utilizes a defensive scheme that is probably the best match-up zone defensive scheme that I've seen in my coaching career. They do an outstanding job of taking away so many different spots on the floor that you normally are accustomed to operating in."

- Said Notre Dame coach Mike Brey: "They are really hard to score on. There's a reason why their stats play out as one of the best, if not the best, defensive team in our league. They are just really hard to deal with. They're long, they're athletic, they're in passing lanes and if you do beat them, they've got a shot blocker in the back."
- Said Pittsburgh coach Jeff Capel: "Their defense is difficult. Their defense is different. It's unique. They have length around the basket and they understand how to move in their defense and their zone."

#### **Assisted Living**

Georgia Tech coach Josh Pastner preached and prodded his Yellow Jackets on ball and player movement and hard cutting from the first time he got his team on the practice court. His primary measuring stick on how well the Jackets perform offensively is their ratio of assists to made field goals, and the Jackets' struggle to score last season was not for lack of ball

Tech finished No. 49 in 2018-19 at 57.6 percent (56.4 pct. in ACC games), well above the national average (52.1 pct.) in that category.

The Jackets did not perform as well in that department

in 2017-18, assisting on 54.6 of its made field goals overall, 53.9 against ACC teams, and missing Pastner's 60-percent bar 14 times.

In Pastner's first season, the Yellow Jackets ranked 13th nationally, according to KenPom.com, in highest percentage of assists to made field goals at 62.6 percent, the team's highest rate since the 2000-01 season. Tech's number was 63.2 percent in ACC games. Pastner's nightly goal is 60 percent.

Tech's top assists-to-made field goals ratios: 1987-88 - 68.3; 1988-89 - 65.9; 1986-87 - 65.8; 1992-93 -65.0; 1985-86 - 64.8; 2000-01 - 62.9; 1999-00 - 62.9; 2016-17 - 62.6

#### **Jose Can You See**

Point guard Jose Alvarado, recruited to Georgia Tech primarily for his winning attitude and determination, was given the green light by head coach Josh Pastner to handle the position as a freshman, sink or swim.

The Brooklyn native, the first Tech player from the New York area in nearly 20 years, developed into the Yellow Jackets' engine on the floor in his sophomore season, leading the Jackets in scoring (12.5 ppg), assists (3.6 apg), steals (1.8 pg) and free throw percentage (76.9 pct.) in ACC games. He also took 3.9 rebounds on average in ACC games, tied for second most on the squad.

Alvarado's freshman season was full of promise until it came to an abrupt halt on Feb. 11, when he dislocated his left elbow on a hard fall to the floor trying to contest a breakaway shot from Duke's Javin Delaurier, Until then, he had averaged 12.6 points per game to rank second on the team, 3.9 rebounds and 3.3 assists. He also shot the ball well, making 45 percent of his shots from the floor, 37.4 percent from three-point distance, and 80.2 percent from the foul line on 80 attempts.

Alvarado has posted 36 double-figure scoring games in his career, 10 times scoring 20 or more. And the 6-foot playmaker has averaged more than 34 minutes per game, with 13 complete 40-minute games.

• Said Pittsburgh coach Jeff Capel: "[Jose] Alvarado is a big-time competitor. We told our guys coming into this game, I know that kid and I know his spirit. With his team struggling, I knew that he would try to take it upon himself to be aggressive and have a great game. He was sensational."

#### **Devoe Steadily Grows**

Freshman guard Michael Devoe, the highest-rated high school prospect Georgia Tech has recruited under Josh Pastner, steadily improved for the Yellow Jackets since the season began.

The Orlando, Fla., native suffered a setback by missing six weeks of preseason practice with a toe injury and began the season slowly, but steadily played more minutes and improved his production.

He entered the Tech starting lineup at Arkansas on Dec.

Opponent	Overall	in ACC	Tourney	In McCamish Pavilion	In Opponent Current Venue	Current Streak
Boston College	14-12	10-11	1-3	2-1	3-6	Won 1
Clemson	62-73	34-50	4-1	2-4	8-39	Lost 5
Duke	23-73	19-61	3-7	0-2	5-36	Lost 12
Florida State	28-42	18-28	0-2	0-3	8-15	Lost 3
Louisville	13-21	0-6		0-3	0-2	Lost 8
Miami	9-14	7-13	0-1	1-3	3-6	Lost 1
North Carolina	24-69	22-55	5-4	0-4	4-25	Lost 2
NC State	40-57	32-43	3-3	1-3	4-11	Won 2
Notre Dame	10-10	4-8		4-1	1-7	Lost 2
Pittsburgh	8-4	3-4	0-1	2-1	1-2	Won 2
Syracuse	5-5	5-3		1-1	1-3	Won 2
Virginia	40-42	38-41	5-5	2-2	1-8	Lost 5
Virginia Tech	6-20	5-16	1-3	1-4	1-10	Lost 6
Wake Forest	43-40	42-38	0-4	5-0	8-20	Won 2



### **Tech Highs and Lows Under Josh Pastner**

Longest winning streak: 4 games (2016-17, 2017-18)
Longest ACC winning streak: 3 games (2017-18)
Longest losing streak: 7 games (2017-18, 2018-19)
Longest ACC losing streak: 7 games (2017-18, 2018-19)
Most points scored in a game: 96 vs. Tusculum, 2/7/17
Most points scored - ACC opponent: 92 vs. Wake Forest,

Fewest points scored in a game: 42 vs. Clemson, 2/6/19
Fewest points scored - ACC opponent: 42 vs. Clemson,

Most points allowed in a game: 110 at Duke, 1/4/17
Most points allowed - ACC opponent: 110 at Duke, 1,
Fewest points allowed in a game: 40 vs. Florida A&M,

Fewest points allowed - ACC opponent: 51 vs. Syracuse,

Largest margin of victory: 38 vs. Tusculum (96-58), 2/7/17 Largest margin of victory - ACC opponent: 22 vs. Florida

Largest margin of victory - road game: 15 (69-54) at

Largest margin of victory - ACC road game: 15 (69-54) at

Largest losing margin: 53 (110-57) at Duke, 1/4/17
Largest losing margin - ACC opponent: 53 at Duke, 1/4/17
Most points allowed in a win: 76 at NC State (86-76),

Most points scored in a loss: 81 vs. Wright State, 12/22/17 Fewest points scored in a win: 52 vs. Northwestern (52-51),

Fewest points allowed in a loss: 52 vs. Virginia Tech (52-

Largest deficit overcome to win a game: 15 vs. Boston

Largest 2nd-half deficit overcome to win a game: 9 vs. NC State (17:15), 3/1/18; vs. Prairie View A&M (16:49),

Largest deficit overcome to win a road game: 5 (13:55-

Largest lead given up in a loss: 16 (15:06-2nd half) vs. St.

Largest 2nd-half lead given up in a loss: 16 (15:06-2nd

half) vs. St. John's, 12/1/18

Highest FG pct.: 59.5 (25-42) at Syracuse, 1/12/19

Highest FG pct. - ACC opponent: 59.5 (25-42) at Syracuse,

Lowest FG pct.: 27.1 (16-59) vs. Florida State, 2/16/19 Lowest FG pct. - ACC opponent: 27.1 (16-59) vs. Florida State, 2/16/19

Highest 3-pt pct. : 62.5 (10-16) at NC State, 1/15/17 Highest 3-pt pct. - ACC opponent: 62.5 (10-16) at NC State, 1/15/17

Most 3-pt FG: 12 vs. Lamar, 11/9/2018 Most 3-pt FG - ACC opponent: 11, at Virginia Tech, 2/13/19 Lowest 3-pt pct.: 10.0 (1-10) vs. Miami, 1/3/18, (1-10) vs. Louisville, 1/19/19

Lowest 3-pt pct. - ACC opponent: 10.0 (1-10) vs. Miami,

1/3/18, (1-10) vs. Louisville, 1/19/19 **Highest FG pct. allowed:** 59.3 (32-54) at Florida State,

Highest FG pct. allowed - ACC opponent: 59.3 (32-54) at

.6 (12-53) vs. UTRGV, 11/21/18 Lowest FG pct. allowed: 1 Lowest FG pct. allowed - ACC opponent: 28.2 (20-71) vs.

Highest 3-pt pct. allowed: 60.0 (12-20) at Louisville, 2/8/18 Highest 3-pt pct. allowed - ACC opponent: 60.0 (12-20) at

Lowest 3-pt pct. allowed: 9.5 (2-21) vs. Duke, 1/26/19 Lowest 3-pt pct. allowed - ACC opponent: 9.5 (2-21) vs.

Highest FT pct.: 95.2 (20-21) vs. Coppin State, 12/27/17 Lowest FT pct.: 28.6 (2-7) vs. Notre Dame, 3/12/19

Most free throws made: 28 vs. North Carolina, 12/31/16; vs.

Most free throws attempted: 36 vs. Sam Houston State,

Fewest free throws made: 2 at Miami, 2/15/17; at Duke,

1/26/19; vs. Notre Dame, 3/12/19

Most assists: 29 vs. Kennesaw State, 12/28/18

Fewest assists: 5 at Georgia, 12/19/17; at Tennessee, 1/13/18; at Florida State, 2/2/19

Most turnovers: 22 at Syracuse, 1/13/19
Fewest turnovers: 6 vs. North Texas, 11/24/17; Coppin State,

12/27/17; at Virginia, 2/21/18; vs. Notre Dame, 3/12/19

Most blocked shots: 16 vs. Southern, 11/14/16 (Tech record) Most steals: 15 vs. North Carolina, 12/31/16, at Syracuse,

19, a game Tech won, 69-65, and scored 11 points. He has connected on 43.8 percent of his three-point tries in ACC games (would rank No. 3 in the ACC with enough 3PM) and averaged 35.4 minutes (10th-most).

Devoe scored 16 points in his ACC debut against Wake Forest, and had nine double-digit scoring games in his last 14. He hit 32-of-68 (47.1 pct.) three-point tries in his last 15

#### **Banking Hours**

The most significant development in the direction of this year's Georgia Tech team may have occured Nov. 13, when the NCAA granted James Banks III immediate eligibility after his transfer from Texas.

Tech received that news while conducting its shootaround for its second game of the season, at Tennesee. Arrangements were made to get Banks to Knoxville (transfers do not travel with the team), where he contributed five points and seven rebounds in a 66-53 loss.

The personable 6-9 post player progressed rapidly since that modest start. He posted his first double-double four games later at Northwestern (12 pts/12 rebs), and made his first start the game after that against St. John's (14 pts/12 rebs).

In ACC play, Banks was Tech's No. 2 scorer (11.4 ppg) and top rebounder (7.1 rpg), hitting 55 percent of his shots from the floor and 71.2 percent of his free throws, while leading the conference in blocked shots (2.52 pg).

Defensively, he led the conference and ranked No. 11 nationally in blocked shots (2.52 per game), anchoring one of the nation's top defensive teams (No. 37 nationally in defensive efficiency according to Kenpom.com).

He added three more double-doubles, 24/11 against Louisville, 16/10 and 12/11 in two meetings against Notre Dame, and had six for the season.

It took Banks 23 games at Tech to exceed his 46-game totals at Texas in every offensive category, plus blocks and steals.

#### **Getting it Wright**

Part of Georgia Tech's improvement at the end of the year can be attributed to the emergence of sophomore forward

The 6-9 Raleigh, N.C., native started the Yellow Jackets' last seven games and blossomed in the last four, averaging 15.6 points and 6.2 rebounds while connecting on 36-of-58 shots

Wright came out of William G. Enloe High School in Raleigh with no recruiting rating, but played well in his senior year of varsity basketball and in AAU ball and drew the attnetion of Tech's coaching staff for his athletic ability and his basketball

He is most effective running the floor, attacking the basket to score and rebound, and using his athletic ability and length to be disruptive on defense. Before taking up basketball seriously just a few years ago, he played tennis and swam.

Wright started 14 games early in the year but was inconsistent, posting three double-figure scoring games, but also going scoreless five times.

He began playing more extensively again Feb. 13 at Virginia Tech (24.7 mpg), and scored 19 points at Miami on Feb. 23. In his first trip back to Raleigh in a Tech uniform, he scored 18 points with eight rebounds in a career-high 39 minutes in the Jackets' win at NC State. He finished off the season with a career-high 25 points (12-of-18 FG) in the ACC Tournament against Notre Dame.

#### **Banks Named to ACC All-Defensive Team**

Georgia Tech's James Banks III was named to the ACC's All-Defensive team, the Yellow Jackets' fifth All-Defensive team honoree in the last seven years, joining centers Daniel Miller (2013, 2014) and Ben Lammers (2017, 2018), and the fourth different Tech center to make the team since its establishment in

Tech's	<b>ACC Block Leaders</b>	
1983-84	John Salley	2.3
1997-98	Alvin Jones	4.3
1998-99	Alvin Jones	3.5
1999-00	Alvin Jones	2.5
2002-03	Chris Bosh	2.2
2016-17	Ben Lammers	3.4
2018-19	James Banks III	2.5

The 6-9 junior from Decatur, Ga., led the ACC in blocked shots last season (2.52 in ACC games, 2.52 in all games) and anchored a Tech defense that has ranked as high as 11th nationally in defensive efficiency according to KenPom.com. The pivotman also ranked in the ACC's top 10 in rebound average (7.7) and has scored 10.5 points per game.

#### **Building Depth**

The upward progress of Georgia Tech's program is evident in the development of its last two classes, each of whom has played significant minutes and made significant contributions on the ACC level. Though not highly-rated in terms of rankings, the players have a wide range of skills and are developing into consistent conference-level performers for the next couple of

- a. The 2017-18 class of Jose Alvarado, Evan Cole and Moses Wright combined to start 54 games last season, contributing 20.7 points, 8.7 rebounds and 57.5 minutes per game
- b. The 2018-19 class of Michael Devoe, Khalid Moore and Kristian Sjolund combined to start 37 games last season, contributing 15.7 points, 5.4 rebounds and 54.4 minutes. c. James Banks III, who transferred from Texas, took just 23 games to eclipse his two-year totals at Texas, averaging 10.5 points and 7.7 rebounds and leading the ACC in blocked

#### **Player Development Success**

shots (2.52 per game).

Notable player development successes over the past three seasons include Josh Okogie, Ben Lammers, Tadric Jackson, Abdoulaye Gueye, James Banks III and Moses Wright, who maximized their skill sets and their production under the current coaching staff.

Okogie went from being ranked 11th in the state as a HS senior to a first-round NBA draft pick. In the last two seasons, Gueye, a 6-9 forward, developed from a project player into an ACC-level contributor, Banks, a 6-9 center, exceeded his twoyear totals at Texas in just 23 games and led the ACC in blocked shots. Graduate transfer Brandon Alston had similar statistical numbers at the ACC level as he compiled in two seasons at Lehigh. Wright blossomed at the end of the 2018-19 season and averaged more than 15 points and six rebounds, tripling his season scoring average and doubling his rebound norm.

#### Other Storylines for 2019-20

- 105th season Georgia Tech will play its 105th season of basketball in 2019-20 and has an all-time record of 1,354-1,243.
- Tech was picked to finish 12th in the ACC in the official preseason vote of media covering the conference's Operation Basketball media day.
- For the first time in 2019-20, Georgia Tech's roster is entirely composed of student-athletes recruited by head coach Josh Pastner and his staff.
- · Georgia Tech will returns its top three scorers, and six of its top eight, from the 2018-19 roster. Next year's team will include two seniors, four juniors and three sophomores among its scholarship players.

#### **McCamish Pavilion 411**

Name: McCamish Pavilion (mc-CAME-ish), named for Atlanta insurance executive Hank McCamish who gave the lead gift for the facility

Capacity: approximately 8,600 (6935 court level, 1665 balcony level)

Cost: \$50 million

Contractor: Whiting-Turner

Architect: Populous

Cremins Court: the court remains named for the

former Tech head coach

Alexander Courtyard: located at the Fowler Street entrance, honors the former Tech director of athletics and the history of the former Tech home arena named

Grand entrance: 10th and Fowler Streets, fover includes graphic representations of retired jerseys and Tech's two Final Four appearances

Other entrances: West entrance off Fowler Street (students and media), East entrance from main arena parking (for club patrons)

Features: center-hung scoreboard and video boards, mezzanine fascia ribbon boards, theatrical lighting, primarily chairback seating, club area

#### **Facts and Dates**

- 2,500 cubic yards of concrete removed
- 3,000 cubic yards of concrete installed
- 500 tons of new steel installed
- Over 1 mile of new railing installed
- 20,000 gallons of paint used
- 2,000 feet of new mechanical piping
- 2.500 feet of new ductwork
- \$4M in new audio-visual and scoreboards
- 50 TV's throughout the concourse and Callaway Club
- · Farthest distance material has traveled to get on site: 4,835 miles
- Shortest distance material has traveled to get on site: 1 mile
- · Number of Tech alumni involved in the project: over 100
- Number of days construction took: 520
- Number of 1950's old style Coke bottles found while installing the underground foundations: 11
- Number of new staircases: 13
- Number of new sports lights for the competition floor: Over 300
- · 270-degree court view from concourse

Groundbreaking: May 5, 2011

Opening: October, 2012

First public event: Oct. 21, 2012 - Jacket Jam (men's and women's scrimmages)

First men's game: Nov. 9, 2012 vs. Tulane

Head coaches: Brian Gregory of Georgia Tech, Ed Conroy of Tulane

Officiating crew: Karl Hess, Gary Maxwell, Raymond Styons

TV announce crew: Tom Werme, Cory Alexander (ACC Network)

First Tech points: Marcus Georges-Hunt (2 FT, 18:13, 1st half)

First basket: Tulane's Josh Davis (18:44, 1st half)

Attendance: 8,600 (sellout)

First women's game: Nov. 11, 2012 vs. Tennessee

Tech played 55 seasons in Alexander Memorial Coliseum, compiling a record of 556-194 (.741). Miami was the last team to play Tech there, a game Tech won, and was the first ACC team to play in McCamish Pavilion, which Miami won. For the 2011-12 season, Tech played its home games at Philips Arena and the Arena at Gwinnett.

• Tech has sold out 12 games at McCamish Pavilion over the past three seasons, including a facility-record five games in 2017-18 and four in 2018-19. Tech's 40 homecourt wins over Pastner's first three seasons are more than any three-year period for Tech in its ACC era except the 2004-05 through 2006-07 seasons (also 40).

#### Asanti Price signs in the Spring

Asanti Price, a 6-5, 175-pound guard from Columbia, S.C., and W.J. Keenan High School, signed a national letter-ofintent during the spring signing period.

Rated a three-star prospect and ranked No. 74 among shooting guards nationally in the 247Sports composite rankings, Price led W.J. Keenan High school with 17.9 points per game and was considered one of the top shooters in the area during the 2018-19 season. Price had more than 20 points in the Raiders' final two playoff games including 22 in the state championship game victory over Ridgeland-Hardeeville, a game in which he went 8-of-12 in the second half. He was a Class 3A all-state selection and also selected to play in the Carolinas Classic

Price played his senior year at Keenan for coach Zach Norris and helped lead the Raiders to a 30-1 record after previously attending Eau Claire High School, where he averaged 16 points per game as a junior.

#### **Parham Granted Immediate Eligibility**

Georgia Tech guard Bubba Parham, a 5-11 transfer from VMI, received NCAA approval waiving his required year of residency and will be eligible immediately to compete for the Yellow Jackets. Parham has two seasons of eligibility remaining.

Parham, who is from Snellville, Ga., and attended Brookwood High School, transferred to Tech in June after two standout seasons at VMI in Lexington, Va., where he earned second-team All-South Conference honors in 2018-19 and was named the conference's Freshman of the Year in 2017-18. He started all 62 games for the Keydets over two seasons, scoring 1,125 points and averaging 18.1 points per game. In two seasons, he connected on 37.2 percent of his three-point field goal tries, making 2.8 per game, and 79.5 percent of his free throw attempts.

Last season, Parham led the Southern Conference with 21.4 points per game, scoring 30 points or more nine times, the most for a SoCon player since Stephen Curry logged 15 such games in 2008-09. Among those games was a 35-point effort with a school-record 10 three-pointers at Kentucky, and a career-high 41 points with six three-pointers and 17of-18 performance from the foul line against in the Southern Conference tournament. He led the SoCon with 3.63 three-point field goals per game and made 39.7 percent of his attempts.

#### **USC Transfer Usher Joins Jackets**

Jordan Usher, a 6-7, 225-poind forward, transferred from Southern California and enrolled at Tech for the spring semester.

Usher arrived Tech after playing a season and a half for the Trojans, departing from USC after the fall 2018 semester. He must complete a year of residency at Georgia Tech and will become eligible to play for the Yellow Jackets following the conclusion of the fall 2019 term. He will be eligible for the remainder of the 2019-20 season and all of the 2020-21 season

A native of Canton, Ga., Usher played in all 36 games with two starts for the Trojans as a freshman in 2017-18, averaging 4.8 points and 2.0 rebounds per game while connecting on 40.9 percent of his three-point field goal attempts. In 2018-19, Usher played in 12 games and made two starts, averaging 8.6 points and 3.7 rebounds. A 4-star prospect ranked No. 104 in the nation by 247Sports, Usher played his senior season (2016-17) at Wheeler High School in Marietta, Ga., and prior to that, he attended Sequoyah High School in Canton.

#### **Thin Gold Line**

Some of Georgia Tech's most successful teams in the Atlantic Coast Conference era have had thin benches and a trio of players who averaged more than 35 minutes per game in ACC play, beginning with the Yellow Jackets' first ACC Championship team in 1985, dubbed the "Thin Gold Line."

#### 1985 ACC Champions, NCAA Elite Eight

37.2 mpg
35.6
35.1

#### 1990 ACC Champions, NCAA Final Four

(6-man rotation)	
Dennis Scott	40.3 mpg
Kenny Anderson	39.4
Brian Oliver	38.4

#### 1993 ACC Champions, NCAA

37.1
35.6
35.0

#### 1996 ACC Regular-Season Champions, NCAA Elite Eight

(7-man rotation)	
Stephon Marbury	38.6 mpg
Drew Barry	38.6
Matt Harpring	36.8

#### **Didenko Signs in the Fall**

David Didenko, a 6-8, 230-pound forward from Boca Raton, Fla., who attends Palm Beach State College, signed a national letter-of-intent with Georgia Tech during the early signing period in November.

Didenko attended Boca Raton Community High School before enrolling this year at Palm Beach State, a junior college in Boca Raton. A full academic qualifier in high school, Didenko enrolled at Tech in the summer and has three years of eligibility with the Yellow Jackets.

Born in Russia, Didenko moved to New York in August, 2010, at the age of 10. Prior to his enrollment at Boca Raton, Didenko attended Northeast High School as a junior, and Montverde Academy for his ninth- and 10th-grade years.

#### Wire-to-Wire

Though he expanded his playing rotation last year to reflect the growing level of talent within the program, head coach Josh Pastner remains committed to a tight playing rotation, reminiscent of the way Bobby Cremins coached the Yellow Jackets over his 19 seasons.

Tech utilized its bench for an average of 47.6 minutes (23.6 percent of available minutes) in its regular-season ACC games after averaging 78 minutes in non-conference play.

Jose Alvarado, who had played 96.7 percent of possible ACC minutes prior to his Feb. 11 injury as a freshman, averaged 36.2 minutes in ACC games last season and played 35 or more minutes 18 times last season.

Freshman Michael Devoe averaged 35.4 minutes in ACC games, and James Banks III averaged 32.8. Alvarado and Devoe, who both ranked among the ACC's top 10, each played the full 40 minutes at Notre Dame on Feb. 10. Alvarado also did so against Pittsburgh, Miami and NC State, and Devoe went all 45 minutes in overtime against Boston College and played the



#### **Tech Alumni in the NBA**

Player	Team
Derrick Favors	New Orleans Pelicans
Josh Okogie	Minnesota Timberwolves
Iman Shumpert	Houston Rockets
Thaddeus Young	Chicago Bulls

#### **Tech Alumni Elsewhere**

Brandon Alston	Moncton Magic (Canada)
Alade Aminu	Polski Cukier Torun (Poland)
Tony Akins	KCC Egis (South Korea)
Will Bynum	Bivouac/Big 3 (USA)
Lewis Clinch	Grindavik (Iceland)
Demarco Cox	Quimper (France)
Mouhammad Faye	Crvena Zvezda (Serbia)
Marcus Georges-Hunt	Maine Red Claws (G League)
Dion Glover	Bivouac/Big 3 (USA)
Trae Golden	Bahcesehir Koleji Istanbul (Turkey)
Abdoulaye Gueye	Final Spor Genclik Bursa (Turkey)
Josh Heath	Leuven Bears (Belgium)
Kammeon Holsey	BK Nova Hut Ostrava (Turkey)
Jarrett Jack	Sioux Falls Skyforce (G League)
Tadric Jackson	Sentjur (Slovenia)
Ben Lammers	RETAbet BB (Spain)
Gani Lawal	Krka (Slovenia)
Stephon Marbury	Beijing Fly Dragons (China)
Anthony McHenry	Shinshu BW (Japan)
Daniel Miller	Sendai 89ers (Japan)
Charles Mitchell	Bank of Taiwan (Taiwan)
Anthony Morrow	Bivouac/Big3 (USA)
Zachery Peacock	JL Bourg (France)
Glen Rice, Jr.	Halcones de Ciudad Obregon (Mexico)
Robert Sampson	Team Minnesota (Eurobasket S League)
Avi Schafer	Shiga L-Stars (Japan)
Adam Smith	PAOK (Greece)
Jeremis Smith	Biqua (Uruguay)
Quinton Stephens	Leyma Basquet Coruna (Spain)
James White	Ural Ekaterinburg (Russia)

### **Former Tech Players in Coaching**

	-
Player (at Tech)	Current Position
Kenny Anderson (1989-91)	*Fisk University
Ty Anderson (2006-09)	*Holy Sprit Prep
Rod Balanis (1990-94)	#Notre Dame
Anthony Byrd (1981-84)	*Knightdale (N.C.) HS
Shaun Fein (1999-2001)	#Brooklyn Nets
Dion Glover (1997-98)	#Grand Rapids (NBA G-League)
Pierre Jordan (2011-13)	#Tennessee State
Maurice Miller (2007-11)	*Arlington HS (Memphis)
Winston Neal (1999-01)	*Columbia State (Tenn.)
Mark Price (1982-86)	Denver Nuggets
Fred Vinson (1992-94)	#New Orleans Pelicans
Mfon Udofia (2009-13)	#Erie (NBA G-League)

### **Former Tech Coaches in Coaching**

Coach (at Tech)	Current Position
Amir Abdur-Rahim (2011-12)	*Kennesaw State
Perry Clark (1982-88)	#South Carolina
Sherman Dillard (1988-94)	#lowa
Chad Dollar (2011-16)	#Georgia
Bruce Evans (2012-16)	#North Florida
Brian Gregory (2011-16)	*South Florida
Tavaras Hardy (2016-18)	*Loyola-Maryland
Tom Herrion (2014-16)	#South Florida
Chris Kreider (2007-09)	#Georgia State
Robert McCullum (2010-11)	*Florida A&M
Mamadou N'Diaye (2014-16)	#San Francisco
Billy Schmidt (2011-14)	+OKC Thunder
Cliff Warren (2000-05)	#Georgia State
Charlton Young (2005-09)	#Florida State
*head coach; #assistant coach; +other staff	

full 40 in the ACC Tournament against Notre Dame.

As a freshman, Alvarado had ranked fifth among freshmen nationally in percentage of minutes played and minutes per game before he was injured. He has posted 13 complete, 40-minute games in his career.

Tech players had 20 complete games combined in 2017-18, and had at least one player play the full 40 in 12 of 19 ACC games (regular season plus tournament). Last season, Alvarado had five and Devoe three.

NOTE: Between the Cremins era and the arrival of Pastner, only one Georgia Tech player played every minute of a game, regulation or overtime, and that was Marcus Georges-Hunt on Feb. 20, 2016, in a win over Notre Dame at home. In the final 15 seasons of Cremins' tenure (1985-86 through 1999-2000), a total of 196 players logged a 40-minute game.

#### **Winning Starts at Home**

Georgia Tech and head coach Josh Pastner have made a priority of making McCamish Pavilion a real homecourt advantage for the program, and the Yellow Jackets made a good start on that by setting a program record for wins at home (17) in 2017-18, which included a 7-2 ACC record and two NIT victories.

Tech is 16-11 against ACC teams at home under Pastner, and that includes a 5-5 mark against ranked opponents.

The Jackets' 60-53 win over No. 25 Notre Dame on Jan. 10 was the latest triumph in a list that includes eventual NCAA champion North Carolina (No. 9 at the time), No. 6 Florida State and No. 15 Notre Dame last season, as well as a 64-54 win over No. 15 Miami on Jan. 3 this season. Tech's only losses came to No. 9 Louisville last January and to No. 2 Virginia and No. 18 Clemson this season.

Tech is 40-18 at McCamish Pavilion under Pastner.

#### 20-Game ACC Schedule Rotation Announced

The Atlantic Coast Conference announced the future matchups of the league's 20-game men's basketball schedule, which begins with the 2019-20 season. The 20-game matrix is in effect for three years through the 2021-22 season.

Each team will play its two primary rivals every season both home and away (four games, Clemson and Notre Dame remain Georgia Tech's primary home-and-away opponents) and four repeat opponents both home and away (eight games). The remaining eight opponents will be single games, four at home and four on the road. The full cycle of repeat opponents will be complete following the third year.

Under the former 18-game schedule, each team played four opponents both home and away each season, four at home and four away.

In 2019-20, Georgia Tech will play Louisville, NC State, Pittsburgh and Syracuse both home and away in addition to Clemson and Notre Dame, with Duke, Miami, Virginia and Virginia Tech visiting McCamish Pavilion.

In 2020-21, Tech's home-and-away opponents will be Clemson, Notre Dame, Duke, Florida State, Virginia and Wake Forest, with home games against Boston, North Carolina, Pittsburgh and Syracuse.

In 2021-22, the Yellow Jackets play Clemson, Notre Dame, Boston College, Miami, North Carolina and Virginia Tech both home and on the road, and will host Florida State, Louisville, NC State and Wake Forest.

#### Tech to Open 2019-20 Season at NC State

Georgia Tech will open its 2019-20 season Tuesday, Nov. 5, with an ACC game at NC State as part of the opening slate of conference games. The two-day opening schedule will broadcast games on ACC Network (ACCN), ESPN2 and ESPNU. In all, the ACC will open up with seven conference games to start the season.

ESPN announced four games will be broadcast on the

ACC Network, the new 24/7 national platform that will launch on August 22, 2019. The exclusive early-season basketball broadcasts include: Louisville at Miami and Georgia Tech at NC State (Tuesday, Nov. 5); Notre Dame at North Carolina and Virginia at Syracuse (Wednesday, Nov. 6).

Three additional conference games will be aired on ESPN2 or ESPNU including Virginia Tech at Clemson (Nov. 5), Wake Forest at Boston College (Nov. 6), and Florida State at Pitt (Nov. 6). Duke is set to compete in the State Farm Champions Classic (November 5), which will be aired on ESPN.

#### **Tech to Play in 2019 Diamond Head Classic**

Georgia Tech will make its fifth trip to the state of Hawai'i in program history in December when it will compete in the 2019 Hawaiian Airlines Diamond Head Classic in Honolulu, Hawai'i

The field for the 2019 Hawaiian Airlines Diamond Head Classic features Ball State (Mid-American), Boise State (Mountain West), Georgia Tech (ACC), tournament host school Hawai'i (Big West), Houston (AAC), Portland (WCC), UTEP (Conference USA), and Washington (Pac-12). The 11th annual event will be played at the Stan Sheriff Center on the campus of the University of Hawai'i.

The Jackets will open against Boise State, and will face Houston or Portland in the second round.

Three teams in the 2019 field were a part of the postseason last season – Boise State (NIT), Houston (NCAA) and Washington (NIT). Meanwhile, five teams will make their first-ever appearance in the Hawaiian Airlines Diamond Head Classic.

Tech has a 10-5 record all time in four previous tournament events in Hawai'i, including a 6-3 mark in three appearances in the Rainbow Classic – 1984 champions, 1988, 1994 – which also were held at the University of Hawai'i. The Yellow Jackets also played in the 1998 Big Island Classic in Hilo, and the 2006 Maui Invitational.

#### **Tech and Kentucky to Play 2-Game Series**

Georgia Tech and Kentucky will begin a two-game series this season, beginning with the Yellow Jackets traveling to Lexington this December, and the Wildcats playing in Atlanta during the 2020-21 season.

Kentucky, which has won the NCAA Championship eight times, most recently in 2012, will host the Yellow Jackets Dec. 14 at Rupp Arena this season, and Tech will host the Wildcats in a "Holiday Hoopsgiving" event Nov. 27, 2020, at State Farm Arena in downtown Atlanta. Kentucky becomes the third Southeastern Conference opponent on the Yellow Jackets' preconference schedule this season, joining Georgia (Nov. 20 in Athens) and Arkansas (Nov. 25 at McCamish Pavilion).

The former Southeastern Conference rivals have met 71 times previously, the fifth-most meetings for the Yellow Jackets against any non-ACC opponent. The Wildcats have a 56-15 advantage since the teams first met in 1924, but the Jackets won the most recent contest, 86-84 on Dec. 9, 2000 at Philips Arena in Atlanta.

Nine of Tech's 15 wins over Kentucky came between 1955 and 1964 under legendary coach John "Whack" Hyder, three of those against Wildcat teams ranked No. 1 in the nation. The teams have met 34 times in Lexington, including three games at Rupp Arena, and 29 times in Atlanta.

#### Tech-UGA Game Moves to November Next Two Seasons

The Georgia Tech and Georgia basketball teams have signed an agreement to play the next two games of the series the week before Thanksgiving, giving both teams an opportunity to play the game at home in front of their student bodies before the fall semester ends.

The teams will face off this season on Wednesday, Nov. 20, at Stegeman Coliseum in Athens, and the following season on Thursday, Nov. 19, at McCamish Pavilion in Atlanta.

#### @GTMBB • @GTJOSHPASTNER

### **TECH NOTEBOOK**

#### **Media Guidelines**

Georgia Tech's practices are closed to the public and the media, but coaches and tudent-athletes are made available prior to each game before one of the team's practices. Notices will be distributed weekly to confirm the schedule.

TV stations are allowed to shoot B-roll during the first 10 minutes of those practices.

Media are asked to notify Mike Stamus *the day before* of their need to attend and to make specific student-athlete requests.

Interview requests with student-athletes that need to be conducted at other times must be arranged through the Georgia Tech communications office at least 24 hours in advance. These interviews will be conducted at a time and place convenient to the student-athletes' availability and class schedule.

Media are asked not to contact student-athletes directly either by phone, e-mail, text or social media. They are instructed not to respond. Every effort will be made to make them available.

#### **Interviewing Coach Pastner**

Media wishing to speak with Coach Pastner at times other than scheduled media availabilities must notify Mike Stamus in the communications office in advance to make or confirm arrangements. He also is available each Monday on the ACC Teleconference (10:50 a.m.) beginning January 7.

#### **Post-Game Protocol**

Each head coach will hold a post-game press conference in the designated interview room (Shah Media Room at McCamish Pavilion).

Student-athletes requested by the media will be brought to the interview room following the coaches press conferences, when the team is at home, outside the team's locker room when the team is on the road.

#### **Josh Pastner Radio Show**

Head coach Josh Pastner's weekly radio show airs each Monday from 7-8 p.m. on "680 the Fan" and 93.7 FM, beginning Dec. 3.

# ACC Coaches Weekly Teleconference

The 15 ACC head basketball coaches will be featured on nine Monday teleconferences during the 2018-19 season, beginning on Monday, January 7, and continuing through March 4. Each coach will have 10 minutes to make an opening statement and answer questions. There will be an instant replay of each teleconference on the Conference's internet site TheACC.com each Monday afternoon.

Georgia Tech head coach Josh Pastner will be on the teleconference at 10:50 a.m. each week.

Coaches that play on Monday in January and February are not required to participate in that day's call. Coach Pastner will be on every Monday at the same time. The teleconference schedule for each Monday will differ for the other 14 head coaches, depending on what teams play that Monday night.

Contact the ACC media relations office at 336-851-6062 for the call-in number and for questions on the schedule.

In the 194-game history of the series, Tech and Georgia have played their game before Thanksgiving only twice, on Nov. 15, 2013 in Athens and Nov. 14. 2014 in Atlanta. The Yellow Jackets won both games and lead the all-time series, 105-89.

As Southeastern Conference foes from 1932-64, the games were played in January, February and March. After Tech left the ACC, most of the games remained in January and February until the rivalry became a late December fixture at the Omni arena in downtown Atlanta from 1981-94. The series has been played on the two campuses every year since then, mostly in December.

#### **Arts and Letters**

Beginning with Moe Miller and Lance Storrs in the summer of 2011, every four-year senior in the Georgia Tech program has graduated, with the exception of the Yellow Jackets' 2018 two seniors, who are both expected to return and complete their degrees this summer after a year of pro ball overseas.

Graduate student Brandon Alston (economics), fifth-year senior Abdoulaye Gueye (business administration) and fourth-year junior Sylvester Ogbonda (business administration) all will complete their course work this semester and receive their degrees in May.

Georges-Hunt and Jackson made the Academic All-ACC team twice, and the Yellow Jackets have had at least one player named to that team since it was instituted for the 2010-11 season.

Tech's men's basketball team has recorded the highest Academic Progress Report scores the last five years since the NCAA began tracking academic performance in 2004-05. The Jackets scored a perfect team single year APR score of 1000 three straight years from 2011-13.

#### Basketball graduates

- 2012 Derek Craig, Nick Foreman
- 2013 Mfon Udofia, Pierre Jordan (Master's), Brandon Reed
- 2014 Kammeon Holsey, Daniel Miller, Jason Morris
- 2015 Robert Sampson
- 2016 Marcus George-Hunt, Travis Jorgenson
- 2017 Josh Heath, Corey Heyward, Kellen McCormick (Master's), Jodan Price (Master's). Rand Rowland, Quinton Stephens
- 2018 Tadric Jackson, Ben Lammers (returning to complete degrees this summer)
- 2019 Abdoulaye Gueye, Sylvester Ogbonda, Brandon Alston (Master's)

#### **Four Tech Alumni on NBA Rosters**

Since 1982, Georgia Tech has produced 19 first-round NBA draft picks and 44 draft picks overall. A total of 38 Georgia Tech alumni have played in the NBA.

Four former Georgia Tech basketball stars will be on NBA rosters at the start of the 2019-20 season, including guard **Josh Okogie**, who was drafted 20th overall by for the Minnesota Timberwolves in 2018 and will begin his second season with the team.

Iman Shumpert, an eight-year NBA veteran, played three full seasons in Cleveland after helping the Cavaliers win the NBA championship in 2016, and has been traded twice since, to Sacramento and then to Houston.

**Thaddeus Young**, a 12-year NBA veteran, finished three full seasons with the Indiana Pacers in 2019 after playing seven seasons in Philadelphia, one in Minnesota and two in Brooklyn. He signed with the Chicago Bulls during the off-season

**Derrick Favors** emerged as a key figure in his nine seasons with the Utah Jazz, but became a free agent after the 2018-19 season and signed with the New Orleans Pelicans.

#### **Welcome to The Hank**

Georgia Tech is playing its seventh season in McCamish Pavilion, which was for all intents and purposes, brand new when it opened for the 2012-13 season. The only physical elements of McCamish Pavilion that remain from the venerable Alexander Memorial Coliseum are the roof and the 32 steel ribs that support it.

The capacity of McCamish Pavilion is 8,600, including 1,665 seats in the new balcony level and 6,935 seats in the lower seating bowl. There are no suites, but there is a club area that seats 500. Alexander Memorial Coliseum seated 9,191 spectators in its final configuration.

The most impressive features of McCamish Pavilion are its grand entrance, which fronts 10th and Fowler Streets, the ability for patrons to view the court from the main concourse all the way around, and the theatrical lighting system, which concentrates light on the court while leaving the seating areas dark, modeled after the Staples Center in Los Angeles and Madison Square Garden in New York.

Tech played 55 seasons in Alexander Memorial Coliseum, compiling a record of 556-194 (.741). Miami was the last team to play Tech in Alexander Memorial Coliseum, a game Tech won, and was the first ACC team to play in McCamish Pavilion on Jan. 5, which Miami won. For the 2011-12 season, Tech played its home games at Philips Arena and the Arena at Gwinnett.

#### **Tech's NCAA Tournament History**

Georgia Tech has played in the NCAA Tournament 16 times in its history. Fifteen of those appearances have occurred from 1985 to the present, 10 under head coach Bobby Cremins and five under Paul Hewitt.

Tech has a record of 23-16 in NCAA Tournament play, highlighted by its 2004 trip to the NCAA title game as well as a Final Four berth in 1990. The Yellow Jackets have reached the NCAA Sweet 16 seven times (1960, 1985, 1986, 1990, 1992, 1996, 2004).

The 2004 and 2005 appearances were the Yellow Jackets' first back-to-back appearances since Bobby Cremins led the Institute to the Big Dance nine straight years from 1985-

Georgia Tech has won at least one game in 11 of its 16 NCAA Tournament appearances.

#### **Tech's ACC Tournament History**

Georgia Tech has played in 40 ACC Tournaments, and has a 26-37 all-time record in the event. The Yellow Jackets have won three championships, in 1985 (Atlanta), 1990 (Charlotte) and 1993 (Charlotte).

Tech has been a runner-up four times (1986, 1996, 2005, 2010). The 1986, 1996 and 2010 runs to the finals occurred in Greensboro. Tech also made the finals in 2005 at the Verizon Center in Washington, D.C.

Tech was 0-2 in the ACC Tournament under coach Dwane Morrison, 15-16 under Bobby Cremins (including all three titles), 9-11 under Paul Hewitt (runner-up in 2005 and 2010), 2-5 under Brian Gregory. and 0-3 under Josh Pastner.



# **MISCELLANEOUS**

Game	Opponent	Result	С	F	G/F	G	G	#Lineup	Record
V9	LAMAR	W	Gueye	Cole	Haywood II	Phillips	Alvarado	1	1-0
V13	at Tennessee	L	Gueye	Cole	Haywood II	Phillips	Alvarado	1	1-1
V16	EAST CAROLINA	W	Gueye	Wright	Haywood II	Phillips	Alvarado	2	1-0
V21	UT RIO GRANDE VALLEY	W	Gueye	Wright	Haywood II	Phillips	Alston	3	1-0
V23	PRAIRIE VIEW A&M	W	Gueye	Wright	Haywood II	Phillips	Alvarado	2	2-0
V28	at Northwestern	L	Gueye	Wright	Haywood II	Phillips	Alvarado	2	2-1
01	vs. St. John's	L	Banks III	Wright	Haywood II	Alston	Alvarado	4	0-1
)9	FLORIDA A&M	W	Banks III	Wright	Haywood II	Alston	Alvarado	4	1-1
)17	GARDNER-WEBB	L	Banks III	Wright	Haywood II	Alston	Alvarado	4	1-2
019	at Arkansas	W	Banks III	Wright	Moore	Devoe	Alvarado	5	1-0
)22	GEORGIA	L	Banks III	Wright	Moore	Devoe	Alvarado	5	1-1
028	KENNESAW STATE	W	Banks III	Wright	Moore	Devoe	Alvarado	5	2-1
12	USC UPSTATE	W	Banks III	Wright	Moore	Devoe	Alvarado	5	3-1
15	WAKE FOREST	W	Banks III	Wright	Moore	Devoe	Alvarado	5	4-1
J9	VIRGINIA TECH	L	Banks III	Wright	Moore	Devoe	Alvarado	5	5-1
J12	at Syracuse	W	Banks III	Gueye	Haywood II	Devoe	Alvarado	6	1-0
J16	at Clemson	L	Banks III	Cole	Haywood II	Devoe	Alvarado	7	0-1
J19	LOUISVILLE	L	Banks III	Wright	Haywood II	Devoe	Moore	8	0-1
J22	NOTRE DAME	W	Banks III	Gueye	Haywood II	Devoe	Alvarado	6	2-0
J26	at Duke	L	Banks III	Gueye	Haywood II	Devoe	Alvarado	6	2-1
129	NORTH CAROLINA	L	Banks III	Gueye	Haywood II	Devoe	Alvarado	6	2-2
2	at Florida State	L	Banks III	Gueye	Haywood II	Devoe	Alvarado	6	2-3
-6	CLEMSON	L	Banks III	Gueye	Moore	Devoe	Alvarado	9	0-1
-10	at Notre Dame	L	Banks III	Gueye	Haywood II	Devoe	Alvarado	6	2-4
-13	at Virginia Tech	L	Banks III	Alston	Haywood II	Devoe	Alvarado	10	0-1
16	FLORIDA STATE	L	Banks III	Wright	Sjolund	Devoe	Alvarado	11	0-1
20	PITTSBURGH	W	Banks III	Wright	Sjolund	Devoe	Alvarado	11	1-1
23	at Miami	L	Banks III	Wright	Sjolund	Devoe	Alvarado	11	1-2
27	at Virginia	L	Banks III	Wright	Sjolund	Devoe	Alvarado	11	1-3
<b>/</b> 3	BOSTON COLLEGE	W	Banks III	Wright	Haywood II	Devoe	Alvarado	12	1-0
Л6	at NC State	W	Banks III	Wright	Moore	Devoe	Alvarado	5	6-2
V112	vs. Notre Dame		Banks III	Wright	Moore	Devoe	Alvarado	5	6-2

Sp	ecialty Stats	GT/	Opp)			
Game	Opponent	Paint	OffT0	2ndCh	FBreak	Bench
N9	LAMAR	38/30	22/19	11/15	16/21	41/27
N13	at Tennessee	20/22	12/6	11/10	0/4	34/4
N16	EAST CAROLINA	24/28	23/19	8/8	19/18	35/24
N21	UT RIO GRANDE VALLEY	30/16	24/4	5/9	19/3	31/16
N23	PRAIRIE VIEW A&M	36/22	20/10	2/5	15/6	25/9
N28	at Northwestern	32/26	13/17	12/14	9/13	27/12
D1	vs. St. John's	38/28	7/13	8/10	12/11	11/2
D9	FLORIDA A&M	32/16	31/10	7/6	17/11	36/17
D17	GARDNER-WEBB	36/48	6/9	14/10	19/9	8/20
D19	at Arkansas	30/26	13/23	15/3	11/11	10/14
D22	GEORGIA	32/38	14/11	15/6	13/17	14/26
D28	KENNESAW STATE	50/14	27/13	6/0	28/14	45/33
J2	USC UPSTATE	46/24	11/17	5/10	22/14	45/24
J5	WAKE FOREST	34/28	14/16	9/15	15/20	31/10
J9	VIRGINIA TECH	18/20	14/19	1/7	10/14	18/7
J12	at Syracuse	36/16	17/28	8/11	11/9	8/9
J16	at Clemson	32/26	9/17	2/6	2/4	18/10
J19	LOUISVILLE	34/38	10/16	2/5	8/24	5/25
J22	NOTRE DAME	32/24	16/12	9/18	12/8	7/22
J26	at Duke	40/38	9/24	11/13	8/7	12/5
J29	NORTH CAROLINA	36/22	11/20	9/1	15/24	14/24
F2	at Florida State	28/16	10/13	12/4	4/6	15/25
F6	CLEMSON	14/30	6/14	6/15	7/12	11/5
F10	at Notre Dame	30/24	5/9	7/20	1/10	14/5
F13	at Virginia Tech	22/24	9/17	11/9	2/13	21/11
F16	FLORIDA STATE	12/28	4/9	2/4	19/27	7/35
F20	PITTSBURGH	28/20	11/13	9/13	4/12	18/37
F23	at Miami	34/32	13/14	9/22	13/10	9/12
F27	at Virginia	26/42	9/15	2/12	4/3	7/18
М3	BOSTON COLLEGE	44/48	7/14	19/16	10/4	9/9
M6	at NC State	44/24	9/9	2/20	12/9	2/28
M12	vs. Notre Dame	40/26	10/4	11/16	0/2	10/14
Georgi	a Tech averages	32.1	13.0	8.1	11.2	18.7
<u>Oppon</u>	ent averages	27.0	14.2	10.3	11.6	16.8

Opponent	Uniform Color	Tip	Large Lead	Large Deficit	Ties	Lead Changes	GT Led	Opp Led	Game Tied	1st GT Subs	On the Floor at the End
) LAMAR	White	LU	28				37:37		2:23	Alston for Haywood, 14:28-1st	Alston, Alvarado, Devoe, Haywood II, Wright
3 at Tennessee	Navy	UT	2	15	1	1	0:56	37:20	1:44	Alston, Devoe, Ogbonda, Wright – 15:58-1st	Alston, Devoe, Moore, Ogbonda, Sjolund
6 EAST CAROLINA	White	ECU	32	5	2	5	29:31	9:03	1:26	Alston, Banks, Devoe - 15:04-1st	Jester, Medlock, Ogbonda, Rice, Schafer
1 UTRGV	White	GT	35				38:35		1:25	Alvarado, Banks, Devoe – 14:08-1st	Jester, Moore, Ogbonda, Schafer, Sjolund
3 PRAIRIE VIEW A&M	White	GT	11	10	2	1	10:36	26:54	2:30	Alston, Banks – 16:48-1st	Alvarado, Alston, Haywood II, Gueye, Banks
8 at Northwestern	White	NU		28	1			38:27	1:33	Banks - 19:09-1st	Alston, Alvarado, Devoe, Moore, Gueye
vs. St. John's	White	GT	16	8	2	3	23:30	15:39	0:51	Devoe, Gueye, Moore - 14:21-1st	Alston, Alvarado, Phillips, Wright, Banks III
FLORIDA A&M	White	FAMU	35		1		37:33		2:27	Gueye - 15:56-1st	Cole, Gueye, Ogbonda, Phillips, Sjolund
7 GARDNER-WEBB	White	GT	4	13	4	7	3:43	33:21	2:56	Devoe, Moore, Gueye - 14:40-1st	Alvarado, Alston, Devoe, Moore, Banks III
9 at Arkansas	Gold	ARK	11	5	5	11	23:38	11:45	4:37	Alston, Gueye - 14:07-1st	Alston, Alvarado, Devoe, Moore, Banks III
22 GEORGIA	White*	UGA		16	2			35:49	4:11	Alston – 14:50-1st	Alvarado, Alston, Devoe, Haywood II, Banks I
28 KENNESAW STATE	White	GT	36				38:02		1:58	Haywood II - 12:44-1st	Cole, Medlock, Phillips, Sjolund, Ogbonda
2 USC UPSTATE	White	GT	19	4	3	7	29:57	5:51	4:12	Alston, Gueye – 16:57-1st	Alston, Cole, Phillips, Sjolund, Wright
WAKE FOREST	White	GT	14			1	38:50		1:10	Alston, Haywood, Gueye - 13:03-1st	Alvarado, Devoe, Moore, Cole, Banks III
VIRGINIA TECH	White	GT	2	10	2	3	0:44	36:56	2:50	Alston – 18:23-1st	Alvarado, Devoe, Alston, Gueye, Banks III
2 at Syracuse	Gold	GT	18	5	4	7	25:39	9:02	5:19	Cole, Moore - 13:01-1st	Alvarado, Haywood II, Moore, Cole, Banks III
6 at Clemson	White	GT		19				39:42	0:18	Wright - 18:26-1st	Cole, Moore, Ogbonda, Sjolund, Wright
19 LOUISVILLE	White*	GT	2	38	1	1	0:22	38:24	1:14	Phillips - 17:47-1st	Phillips, Moore, Sjolund, Wright, Ogbonda
22 NOTRE DAME	White	GT	11	2	6	8	30:20	6:39	3:01	Cole, Moore, Phillips, Wright - 10:42-1st	Alvarado, Devoe, Moore, Gueye, Banks III
26 at Duke	Navv	DU	18	8	4	4	7:03	30:01	2:01	Ogbonda - 16:12-1st	Haywood, Phillips, Ogbonda, Sjolund, Wright
29 NORTH CAROLINA	Gold	GT	3	30	1	3	1:05	35:17	3:38	Moore - 14:57-1st	Gueye, Haywood, Moore, Ogbonda, Sjolund
at Florida State	Navv	GT	6	12	5	5	7:23	27:51	4:46	Alston, Moore, Wright - 14:40-1st	Alston, Devoe, Haywood, Phillips, Cole
S CLEMSON	White#	GT	3	25	2	3	1:12	36:55	2:53	Cole, Haywood - 13:37-1st	Phillips, Moore, Sjolund, Wright, Gueye
0 at Notre Dame	Gold	GT	9	13	3	3	18:44	17:21	3:55	Moore - 13:25-1st	Alvarado, Devoe, Haywood II, Gueye, Banks I
13 at Virginia Tech	Navv	VT	5	12	2	4	7:50	30:47	1:23	Sjolund, Wright — 12:41-1st	Alvarado, Alston, Devoe, Sjolund, Banks III
16 FLORIDA STATE	White#	FS	1	27	1	4	1:20	37:18	1:22	Alston – 14:52-1st	Alvarado, Moore, Sjolund, Gueye, Banks III
20 PITTSBURGH	White	GT	18	1	1	2	37:22	0:20	2:18	Havwood - 13:16-1st	Alston, Alvarado, Havwood II, Wright, Gueve
23 at Miami	Gold	GT		20				39:19	0:41	Alston, Haywood, Gueye — 14:43-1st	Alvarado, Devoe, Cole, Wright, Gueye
27 at Virginia	Gold	VA	4	30	1	6	3:29	36:12	0:19	Gueve — 14:17-1st	Alvarado, Haywood II, Moore, Cole, Banks III
3 BOSTON COLLEGE	Navv	BC	9	8	7	7	26:20	13:19	5:21	Moore, Gueye – 13:13-1st	Alvarado, Devoe, Haywood II, Moore, Gueye
6 at NC State	Gold	GT	8	5	2	6	30:44	8:07	1:09	Alston, Gueye — 10:23-1st	Alvarado, Devoe, Moore, Wright, Banks III
12 vs. Notre Dame	White	ND	5	21	2	3	4:52	33:36	1:32	Gueye - 15:31-1st half	Alvarado, Devoe, Moore, Wright, Banks III



### **JOSE ALVARADO**

110

### Guard • 6-0 • 179 • Junior • Brooklyn, N.Y. • Christ the King HS

#### General

Tough, gritty, high motor point guard who has been an ironman and floor general for the Yellow Jackets ... Returned from a season-ending injury as a freshman to lead the team in scoring, assists and steals as a sophomore ... Has started all but one game he has been available to play in his first two seasons (missed eight due to injury) ... Has 36 career double-figure scoring games (16 as a freshman, 20 as a sophomore) ... Has topped 20 points 10 times ... Rarely leaves the floor unless he has foul trouble or is injured, has played the entire 40 minutes (45 in one overtime game) 13 times in his career ... Three-star prospect out of high school who was ranked the No. 9 player in the state of New York and No. 33 in the nation at his position by ESPN ... Follows a pair of legendary New York



point guards into the Tech program -- Kenny Anderson (1989-91) and Stephon Marbury (1995-96) ... Began playing basketball at age 9 ... Enjoys listening to music ... Enrolled in the literature, media and communications program at Tech.

#### 2018-19

Led Tech in scoring (12.5 ppg), assists (3.4 pg) and steals (1.8 pg) ... Averaged team-high 12.5 ppg, 3.9 rpg, 3.6 apg, 1.8 steals in ACC games ... Last six regular-season games, averaged 18.3 points, leading the Jackets in five of those games - 17 points vs. Florida State, a career-high 29 vs. Pittsburgh, 20 at Miami, 12 at Virginia, 21 vs. Boston College, and 11 at NC State ... Converted 37-of-75 field goals (49.3 pct.), 12-of-30 from three-point range (40 pct.), 24-of-32 from the free throw line (75 pct.), adding 29 rebounds, 24 assists and 12 steals ... In previous six games: 24 points, 10-of-59 FG, 3-for-26 from 3-point range, attempted just two free throws ... Committed just four turnovers in 160 minutes in last four games ... Averaged 15.6 points over Tech's first six ACC games (he missed Louisville game with a groin injury) ... Shot 44.7 percent from the floor, 11-of-24 (44 pct.) from three-point range, and 25-of-31 (80.6 pct.) from the foul line ... Averaged 36.2 minutes in ACC games (6th in the conference), played full 40 minutes against Notre Dame (2nd meeting), Pitt, Miami and NC State ... Had five complete games on the season ... Double figures in 20 games, including 24 at Northwestern, 20 at Arkansas. 20 vs. Virginia Tech, 21 vs. Boston College.

#### 2017-18

Had started every game as Tech's primary point guard, ranking fourth in the ACC at 39.2 minutes per game in conference play prior to his injury ... Ranked fourth among freshmen nationwide in overall minutes per game (35.9) and percentage of minutes played (89.3) ... Logged eight complete games (seven in ACC play), including all 45 minutes in Tech's OT loss at Boston College ... Ranked fourth in the ACC in steals (1.8 per game), No. 1 among freshmen at time of injury ... Had team-high 3.1 assists per game ... Third on Tech's scoring chart at 12.1 points per game, 10.2 per game against the ACC ... Ranked fifth among ACC freshmen in scoring, fourth in assists ... Eleven double-figure games in the last 16, 16 altogether as a freshman ... Averaged 13.2 ppg in last six games (27-61 FG, 14-31 on threes) prior to Duke ... Topped 20 points four times (22 vs. Grambling State, 23 vs. Wright State, 23 vs. Yale, 23 at Florida State) ... Shot the ball well from three-point range (37 pct.), knocking down four threes in a game four times, including at North Carolina and Florida State ... Excellent at the foul line (80.2 percent on 81 attempts, third on the team in both) ... Snared season high of seven rebounds three times

#### **High School**

Named New York City Catholic League player of the year as a junior in 2015-16, led Christ the King, the No. 19 team in the nation entering the 2016-17 season, to the New York City title twice ... Averaged 17 points and 6.5 assists per game as a junior ... Posted the first quadruple-double in school history (18 points, 10 rebounds, 10 assists, 10 steals) ... Led his AAU team, the New York Rens, to the Peach Jam quarterfinals in the summer of 2016, averaging 11 points and five assists.



CARE	ER S	/A115	STICS																						
Year	GP	GS	MP	Avg	FG	FGA	Pct	3FG 3	BFGA	Pct	FT	FTA	Pct.	Off	Def	Tot	Avg	PF	F0	Ast	T0	Blk	Stl	Pts	Avç
2017-18	25	25	874	35.0	99	221	.448	40	108	.370	65	81	.802	15	78	93	3.7	60	1	77	59	2	43	303	12.
2018-19	31	30	1062	34.3	132	337	.392	44	154	.286	78	105	.743	21	99	120	3.9	79	2	105	64	3	56	386	12.5
TOTAL	56	55	1936	34.6	231	558	.414	84	262	.321	143	186	.769	36	177	213	3.8	139	2	182	123	5	99	689	12.3
TOTAL	30	33	1930	34.0	231	330	.414	04	202	.021	140	100	.700	- 00		210	3.0	100	<u> </u>	102	123		33	003	12.
CAREL							.414	04	202	.021	140	100	.703	- 50		210	3.0	133	<u> </u>	102	123	J	33	009	12.
							Pct		BFGA	Pct	FT	FTA	Pct.	Off	Def	Tot	Avg		F0	Ast	T0	Blk	Stl	Pts	
CAREL	ER ST	AHS	STICS -	- ACC	GAM	ES													<b>F0</b>			Blk 2			Av
<b>CARE</b> L	ER ST	AHS	STICS -	- <b>ACC</b> Avg	<i>GAM</i> FG	<b>ES</b> FGA	Pct	3FG 3	BFGA	Pct	FT	FTA	Pct.	Off	Def	Tot	Avg	PF	F0 1 1	Ast	TO	Blk 2	Stl	Pts	Avg 10.2



CAREER HIGHS
Points: 29, Pittsburgh 2/20/19
Rebounds: 9, at Arkansas 12/19/18
Assists: 7, Wake Forest 1/5/19; Florida A&M 12/17/17
Steals: 4, 5 times
Blocks: 1, East Carolina 11/16/18; at Northwestern 11/28/18; Pittsburgh 2/20/19
FG made: 9, at Arkansas 12/19/18; Pittsburgh 2/20/19
FG attempts: 20, Georgia 12/22/18
3FG made: 4, 6 times
3FG attempts: 10, Grambling State 12/1/17
FT made: 9, Pittsburgh 2/20/19
FT attempts: 10, 4 times
Minutes: 45 (ot), at Boston College 2/4/18; 40 (regulation), 12 times

Millutes. 45 (ot), at Buston College 2/4/16 ; 40 (regulation), 12 times
CAREER ACC HIGHS
Points: 29 [t-41st], Pittsburgh 2/20/19
Rebounds: 8, at Duke 1/26/19
Assists: 7, Wake Forest 1/5/19
Steals: 4 [t-30th], North Carolina 1/29/19 ; Syracuse 1/31/18
Blocks: 2, Miami 1/3/18
FG made: 9, Pittsburgh 2/20/19
FG attempts: 18, at Florida State 01/24/18; at Florida State 1/24/18
3FG made: 4, 4 times
3FG attempts: 9, at Florida State 01/24/18 ; at Florida State 1/24/18
FT made: 9 [t-34th], Pittsburgh 2/20/19
FT attempts: 10, Pittsburgh 2/20/19; Boston College 3/3/19
Minutes: 45 (ot), at Boston College 2/4/18; 40 (regulation), 7 times



ALVARADO G																	w 2				
2018-19Date	GS	Min		FGA	Pct	3FG		Pct		TA Pc		DR		Avg	PF FO	A	TO	Blk	Stl	Pts	F
s UCLA11/11/17	Ĭ.	28	4	8	.500	2	5	.400	2	21.000		6		7.0	3 0	3	0	0	2	12	12
BETHUNE-COOKMAN11/19/17		39	5	11	.455	0	3	.000	8	10 .800		4		6.5	3 0	5	3	0	1	18	15
JTRGV11/22/17		28	4	6	.667	0	2	.000	0	1 .000		3	3	5.3	4 0	6	3	0	2	8	1
IORTH TEXAS11/24/17		39	7	9	.778	2	4	.500	3	3 1.000		7	7	5.8	2 0	4	1	0	3	19	1
IORTHWESTERN11/28/17		35	3	10	.300	1	5	.200	2	3 .667	0	3	3	5.2	1 0	4	2	0	1	9	1
GRAMBLING STATE12/1/17		30	6	12	.500	4	10	.400	6	7 .857	0	1	1	4.5	3 0	4	1	0	3	22	1
ENNESSEE12/3/17	Ů	35	4		.267	3	6	.500	3	4 .750	3	4	7	4.9	4 0	1	2	0	2	14	1
at Wofford12/06/17		40	3	7	.429	3	4	.750	0	0 .000		5		5.0	3 0	2	4	0	1	9	1
-LORIDA A&M12/17/17		26	0	4	.000	0	1	.000	4	4 1.000		5	-	5.0	3 0	7	1	0	3	4	1
at Georgia12/19/17	*	33	5	9	.556	0	4	.000	2	2 1.000	1	2		4.8	3 0	2	3	0	3	12	1
NRIGHT STATE12/22/17		37	7	14	.500	1	5	.200	8	10 .800	2	2		4.7	3 0	3	3	0	2	23	
OOPPIN STATE12/27/17		22	3	5	.600	0	1	.000	2	2 1.000	0	3	3	4.6	0 0	0	1	0	1	8	
at Notre Dame12/30/17	*	40	4	8	.500	2	6	.333	1	2 .500	0	1	1	4.3	0 0	1	1	0	1	11	
/IIAMI1/3/18	*	39	5	9	.556	0	1	.000	2	2 1.000	0	3		4.2	3 0	0	7	2	2	12	
/ALE1/6/18	*	38	6	12	.500	4	7	.571	7	7 1.000	2	4		4.3	1 0	4	0	0	0	23	
NOTRE DAME1/10/18	*	40	2	6	.333	1	4	.250	1	1 1.000	0	2	2	4.2	1 0	4	4	0	1	6	
at Pittsburgh1/13/18	*	35	3	7	.429	2	6	.333	2	3 .667	0	3	3	4.1	2 0	1	0	0	1	10	
/IRGINIA1/18/18	*	40	1	7	.143	- 1	2	.500	1	2 .500	1	5	6	4.2	1 0	5	3	0	3	4	
at North Carolina1/20/18	*	37	6	11	.545	4	7	.571	1	2 .500	1	2	3	4.2	5 1	2	3	0	0	17	
at Florida State1/24/18	*	36	8	18	.444	4	9	.444	3	5 .600	0	1	1	4.0	4 0	1	4	0	2	23	
CLEMSON1/28/18	*	40	3	6	.500	1	2	.500	4	5 .800	0	3	3	4.0	1 0	5	2	0	2	-11	
SYRACUSE1/31/18	*	40	1	8	.125	1	4	.250	2	3 .667	0	4	4	4.0	3 0	5	1	0	4	5	
at Boston College2/4/18	*	45	5	12	.417	2	6	.333	0	0 .000	0	2	2	3.9	4 0	4	4	0	3	12	
at Louisville2/8/18	*	40	4	6	.667	2	3	.667	1	1 1.000		3	4	3.9	1 0	4	3	0	0	11	
DUKE2/11/18	*	12	0		.000	0	1	.000	0	0 .000	0	0	0	3.7	2 0	0	3	0	0	0	
at Wake Forest2/14/18		DNP																			
/IRGINIA TECH2/17/18		DNP																			
at Virginia2/21/18		DNP																			
at Clemson2/24/18		DNP																			
NC STATE3/1/18		DNP																			
NAKE FOREST 3/3/18		DNP																			
		216																			
vs Boston College3/6/18	25	DNP DNP 874	99	221	.448	40	108	.370	65	81 .802	15	78	93	3.7	60 1	77	59	2	43	303	1
is Boston College3/6/18 Fotals		DNP 874															•••				
rs Boston College3/6/18  Totals		DNP 874 Min	FG	FGA	Pct	3FG	FGA	Pct	FT I	TA Pc	OR	DR	Tot	Avg	PF FO	Α	TO	Blk	Stl	Pts	
s Boston College3/6/18  Totals		DNP 874 Min 34	FG 6	<b>FGA</b> 12	Pct .500	<b>3FG</b> 2	FGA 7	Pct .286	FT I	TA Pc	OR 1	DR 2	Tot 3	<b>Avg</b> 3.0	<b>PFF0</b> 3 0	<b>A</b> 5	T0	Blk ()	Stl 2	Pts 14	
s Boston College		DNP 874 Min 34 30	<b>FG</b> 6 3	FGA 12 11	Pct .500 .273	3FG 2 2	F <b>GA</b> 7 6	Pct .286 .333	FT I	FTA Pci 0 .000 0 .000	<b>OR</b> 1 0	<b>DR</b> 2	<b>Tot</b> 3 1	<b>Avg</b> 3.0 2.0	PFF0 3 0 5 1	<b>A</b> 5	<b>T0</b> 3	<b>Blk</b> 0 0	Stl 2 0	Pts 14 8	
is Boston College3/6/18 Totals		DNP 874 Min 34 30 27	<b>FG</b> 6 3 4	FGA 12 11 7	Pct .500 .273 .571	3FG   2   2   1	F <b>GA</b> 7 6 3	Pct .286 .333 .333	FT I	FTA Pci 0 .000 0 .000 0 .000	0R 1 0	DR 2 1 3	Tot 3 1 4	Avg 3.0 2.0 2.7	PFF0 3 0 5 1 1 0	<b>A</b> 5 1 6	T0 3 1 3	<b>Blk</b> 0 0 1	<b>Stl</b> 2 0 3	Pts 14 8 9	
WWE FOREST 3/3/18 is Boston College 3/6/18 Totals		DNP 874 Min 34 30 27 19	<b>FG</b> 6 3 4 3	FGA 12 11 7 8	Pct .500 .273 .571 .375	3FG 2 2 1 3	FGA 7 6 3 6	Pct .286 .333 .333	FT II 0 0 0 0	FTA Pci 0 .000 0 .000 0 .000 6 .500	OR 1 0 1 0	DR 2 1 3 3	Tot 3 1 4 3	Avg 3.0 2.0 2.7 2.8	PFF0 3 0 5 1 1 0 3 0	A 5 1 6 3	T0 3 1 3 1	<b>Blk</b> 0 0 1 0	Stl 2 0 3 2	Pts 14 8 9 12	
s Boston College		DNP 874 Min 34 30 27 19 36	<b>FG</b> 6 3 4 3 6	FGA 12 11 7 8 11	Pct .500 .273 .571 .375 .545	3FG 2 2 1 3 1	FGA 7 6 3 6 5	Pct .286 .333 .333 .500 .200	FT 1 0 0 0 0 3 2	FTA Pci 0 .000 0 .000 0 .000 6 .500 3 .667	0R 1 0 1 0	DR 2 1 3 3 2	Tot 3 1 4 3 3 3	Avg 3.0 2.0 2.7 2.8 2.8	PF F0 3 0 5 1 1 0 3 0 2 0	<b>A</b> 5 1 6 3 6	T0 3 1 3 1 1	Blk 0 0 1 0 0 0 0 0	Stl 2 0 3 2 4	Pts 14 8 9 12 15	
ss Boston College		DNP 874 Min 34 30 27 19 36 34	FG 6 3 4 3 6 7	FGA 12 11 7 8 11 15	Pct .500 .273 .571 .375 .545 .467	3FG 2 2 1 3 1 2	FGA 7 6 3 6 5	Pct .286 .333 .333 .500 .200 .400	FT I 0 0 0 0 3 2 8	FTA Pc 0 .000 0 .000 0 .000 6 .500 3 .667	OR 1 0 1 0 1 2	DR 2 1 3 3 2 1	Tot 3 1 4 3 3 3 3	Avg 3.0 2.0 2.7 2.8 2.8 2.8	PF F0 3 0 5 1 1 0 3 0 2 0 3 0	A 5 1 6 3 6 0	T0 3 1 3 1 1 4	Blk 0 0 1 0 0 0 1 1	Stl 2 0 3 2 4 2	Pts 14 8 9 12 15 24	
s Boston College		DNP 874 Min 34 30 27 19 36 34 38	FG 6 3 4 3 6 7	FGA 12 11 7 8 11	Pct .500 .273 .571 .375 .545 .467 .333	3FG 2 2 1 3 1	FGA 7 6 3 6 5 5 6	Pct .286 .333 .333 .500 .200	FT 1 0 0 0 0 3 2	FTA Pci 0 .000 0 .000 0 .000 6 .500 3 .667	0R 1 0 1 0	DR 2 1 3 3 2	Tot 3 1 4 3 3 3 3 3	Avg 3.0 2.0 2.7 2.8 2.8	PFF0 3 0 5 1 1 0 3 0 2 0 3 0 4 0	<b>A</b> 5 1 6 3 6	T0 3 1 3 1 1	Blk 0 0 1 0 0 0 0 0	Stl 2 0 3 2 4	Pts 14 8 9 12 15	
s Boston College		DNP 874 Min 34 30 27 19 36 34	FG 6 3 4 3 6 7	FGA 12 11 7 8 11 15	Pct .500 .273 .571 .375 .545 .467 .333 .400	3FG 2 2 1 3 1 2	FGA 7 6 3 6 5 5 6	Pct .286 .333 .500 .200 .400 .000	FT I 0 0 0 0 3 2 8	FTA Pc 0 .000 0 .000 0 .000 6 .500 3 .667	OR 1 0 1 0 1 2	DR 2 1 3 3 2 1	Tot 3 1 4 3 3 3 3 3	Avg 3.0 2.0 2.7 2.8 2.8 2.8	PF F0 3 0 5 1 1 0 3 0 2 0 3 0	A 5 1 6 3 6 0	T0 3 1 3 1 1 4	Blk 0 0 1 0 0 0 1 1	Stl 2 0 3 2 4 2	Pts 14 8 9 12 15 24	
s Boston College		DNP 874 Min 34 30 27 19 36 34 38	FG 6 3 4 3 6 7 5	FGA 12 11 7 8 11 15	Pct .500 .273 .571 .375 .545 .467 .333	3FG   2   2   1   3   1   2   0	FGA 7 6 3 6 5 5 6	Pct .286 .333 .333 .500 .200 .400	FT I 0 0 0 0 3 2 8 7	FTA Pc 0 .000 0 .000 0 .000 6 .500 3 .667 9 .889	0R 1 0 1 0 1 2 0	DR 2 1 3 3 2 1 3	Tot 3 1 4 3 3 3 3 3	Avg 3.0 2.0 2.7 2.8 2.8 2.8 2.9	PFF0 3 0 5 1 1 0 3 0 2 0 3 0 4 0	<b>A</b> 5 1 6 3 6 0 4	T0 3 1 3 1 4 2	Blk 0 0 1 0 0 1 0 0 0	Stl 2 0 3 2 4 2 1	Pts 14 8 9 12 15 24 17	
s Boston College 3/6/18  2018-19 Date AMAR 111/9/18  El Tannessee 11/1/3/18  ASS CAROUNA 11/2/18  FARRIE VEW 11/2/18  S St. John's 12/1/18		DNP 874 Min 34 30 27 19 36 34 38 20	FG 6 3 4 3 6 7 5 2	FGA 12 11 7 8 11 15 15	Pct .500 .273 .571 .375 .545 .467 .333 .400	3FG   2   2   1   3   1   2   0   0	FGA 7 6 3 6 5 5 6 2	Pct .286 .333 .500 .200 .400 .000	FT I 0 0 0 0 3 2 8 7 0	TA Pd 0 .000 0 .000 0 .000 6 .500 3 .667 9 .889 8 .875 0 .000	0R 1 0 1 0 1 2 0	DR 2 1 3 2 1 3 2 2	Tot 3 1 4 3 3 3 3 2 3	Avg 3.0 2.0 2.7 2.8 2.8 2.8 2.9 2.8	PF FO 3 0 5 1 1 0 3 0 2 0 3 0 4 0 2 0	A 5 1 6 3 6 0 4 1	T0 3 1 3 1 1 4 2 2	Blk 0 0 1 0 0 1 0 0 0 0	Stl 2 0 3 2 4 2 1 1	Pts 14 8 9 12 15 24 17 4	
S Boston Callege		DNP 874 Min 34 30 27 19 36 34 38 20 40	FG 6 3 4 3 6 7 5 2 8	FGA 12 11 7 8 11 15 15 5	Pct .500 .273 .571 .375 .545 .467 .333 .400 .500	3FG 2 2 1 3 1 2 0 0 2	FGA 7 6 3 6 5 5 6 2 9	Pct .286 .333 .500 .200 .400 .000 .000	FT I 0 0 0 0 3 2 8 7 0 1	FTA Pc 0 .000 0 .000 0 .000 6 .500 3 .667 9 .889 8 .875 0 .000 1 1.000	0R 1 0 1 0 1 2 0 0	DR 2 1 3 2 1 3 2 3	Tot 3 1 4 3 3 3 3 2 3 9	Avg 3.0 2.0 2.7 2.8 2.8 2.8 2.9 2.8	PF FO 3 0 5 1 1 0 3 0 2 0 3 0 4 0 2 0 4 0	A 5 1 6 3 6 0 4 1 1	TO 3 1 3 1 1 4 2 2 2 2	Blk 0 0 1 0 0 1 0 0 0 0 0 0	Stil 2 0 3 2 4 2 1 1 1 1	Pts 14 8 9 12 15 24 17 4 19	
S Boston College 3/6/18  2018-19 Date AMAP 11/9/18  11/9/18  11/9/18  2/57 CAPOLINA 11/6/18  1/57 CAPOLINA 11/21/18  1/57 CAPOLINA 11/22/18  1/57 CAPO		DNP 874 Min 34 30 27 19 36 34 38 20 40 40	FG 6 3 4 3 6 7 5 2 8 9	FGA 12 11 7 8 11 15 15 15 16 15	Pct .500 .273 .571 .375 .545 .467 .333 .400 .500	3FG   2   2   1   3   1   2   0   0   2   2	FGA 7 6 3 6 5 6 2 9 5	Pct .286 .333 .333 .500 .200 .400 .000 .000 .222 .400	FT I 0 0 0 0 3 2 8 7 0 1 0	FTA Pc 0 .000 0 .000 0 .000 6 .500 3 .667 9 .889 8 .875 0 .000 1 1.000 1 .000	0R 1 0 1 0 1 0 1 0 0 0 0 0 0 0 0 2	DR 2 1 3 2 1 3 2 3 9	Tot 3 1 4 3 3 3 3 3 2 3 9 8	Avg 3.0 2.0 2.7 2.8 2.8 2.8 2.9 2.8 3.4	PF FO 3 0 5 1 1 0 3 0 2 0 3 0 4 0 2 0 4 0 1 0	A 5 1 6 3 6 0 4 1 1 1 1	T0 3 1 3 1 1 4 2 2 2 4 4	Blk 0 0 1 0 0 1 0 0 0 0 0 0 0	Stil 2 0 3 2 4 2 1 1 1 2 2	Pts 14 8 9 12 15 24 17 4 19 20	
S Boston College		DNP 874 Min 34 30 27 19 36 34 38 20 40 40 40	FG 6 3 4 3 6 7 5 2 8 9 3	FGA 12 11 7 8 11 15 15 5 16 15 20	Pct .500 .273 .571 .375 .545 .467 .333 .400 .500 .600	3FG   2   2   1   3   1   2   0   0   2   2   0   0	FGA 7 6 3 6 5 5 6 2 9 5 6	Pct .286 .333 .333 .500 .200 .400 .000 .222 .400 .000	FT I 0 0 0 3 2 8 7 0 1 0 5	FTA Pc 0 .000 0 .000 0 .000 6 .500 3 .667 9 .889 8 .875 0 .000 1 1.000 7 .714	0R 1 0 1 0 1 0 1 0 0 0 0 0 0 0 0 2	DR 2 1 3 3 2 1 3 9 6	Tot 3 1 4 3 3 3 3 3 2 3 9 8	Avg 3.0 2.0 2.7 2.8 2.8 2.8 2.9 2.8 3.4 3.8	PF FO 3 0 5 1 1 0 3 0 2 0 3 0 4 0 2 0 4 0 1 0 3 0	A 5 1 6 3 6 0 4 1 1 1 5	TO 3 1 3 1 1 4 2 2 2 4 4 4	Blk 0 0 1 0 0 1 0 0 0 0 0 0 0 0	Stil 2 0 3 2 4 2 1 1 1 1 2 4	Pts 14 8 9 12 15 24 17 4 19 20 11	
S Boston College 3/6/18  2018-19 Date AMAR 11/9/18  216 I Ennessee 11/3/3/18  24ST CAPOLINA 11/4/6/18  24ST CAPOLINA 11/4/6/18  24ST CAPOLINA 11/2/18  24ST CAPOLINA 11/2/19  24ST CAPO		DNP 874 Min 34 30 27 19 36 34 38 20 40 40 23	FG 6 3 4 3 6 7 5 2 8 9 3 4	FGA 12 11 7 8 11 15 15 16 15 20 7	Pct .500 .273 .571 .375 .545 .467 .333 .400 .500 .600 .571	3FG 2 2 2 1 3 3 1 2 0 0 2 2 2 0 2 2	FGA 7 6 3 6 5 5 6 2 9 5 6 5	Pct .286 .333 .333 .500 .200 .400 .000 .222 .400 .000 .400 .4	FT I 0 0 0 0 3 2 8 7 0 1 0 5 0	FTA Pci 0 .000 0 .000 0 .000 6 .500 3 .667 9 .889 8 .875 0 .000 1 1.000 7 .714 0 .000	OR 1 0 1 0 1 2 0 0 0 0 2 0 0	DR 2 1 3 3 2 1 3 2 3 9 6 3	Tot 3 1 4 3 3 3 3 2 3 9 8 3	Avg 3.0 2.0 2.7 2.8 2.8 2.8 2.9 2.8 3.4 3.8 3.8	PFF0 3 0 5 1 1 0 3 0 2 0 3 0 4 0 2 0 4 0 1 0 3 0 1 0	A 5 1 6 3 6 0 4 1 1 1 5 2	TO 3 1 3 1 1 4 2 2 2 4 4 4 1 1	Blk 0 0 1 0 0 0 0 0 0 0 0 0	Stil 2 0 3 2 4 2 1 1 1 2 4 2	Pts 14 8 9 12 15 24 17 4 19 20 11 10	
S Boston College 3/6/18  2018-19		DNP 874 Min 34 30 27 19 36 34 38 20 40 40 23 26	FG 6 3 4 3 6 7 5 2 8 9 3 4 3	FGA 12 11 7 8 11 15 15 16 15 20 7 6	Pct .500 .273 .571 .375 .545 .467 .333 .400 .500 .150 .571 .500	3FG   2   2   2   1   3   1   2   0   0   2   2   0   2   0   0   2   0   0	FGA 7 6 3 6 5 5 6 2 9 5 6 5 2	Pct .286 .333 .333 .500 .200 .000 .000 .222 .400 .000 .400 .000 .0	FT 1 0 0 0 0 3 2 8 7 0 1 0 5 0 2	7TA Pc 0 .000 0 .000 0 .000 6 .500 3 .667 9 .889 8 .875 0 .000 1 1.000 7 .714 0 .000 3 .667	OR 1 0 1 0 1 1 2 0 0 0 0 0 0 0 0 0 0 0 0 0	DR 2 1 3 3 2 1 3 2 3 9 6 3 5	Tot 3 1 4 3 3 3 3 2 3 9 8 3 5	Avg 3.0 2.0 2.7 2.8 2.8 2.8 2.8 2.8 3.4 3.8 3.8 3.8	PF FO 3 0 5 1 1 0 3 0 2 0 3 0 4 0 2 0 4 0 1 0 3 0 1 0 0 0	A 5 1 6 3 6 0 4 1 1 1 5 2 4	TO 3 1 3 1 1 4 2 2 2 4 4 4 1 2	Blk 0 0 1 0 0 0 0 0 0 0 0 0 0	Stil 2 0 3 2 4 2 1 1 1 2 4 2 0	Pts 14 8 9 12 15 24 17 4 19 20 11 10 8	
S Boston Callege 3/6/18  2018-19 Date AMAP 11/9/18  IT armssee 11/1/3/18  ASST CAPOLINA 11/6/18  JTRGV 11/2/18  HOFTWARD 11/2/18  AND 1		DNP 874 Min 34 30 27 19 36 34 38 20 40 40 40 23 26 37	FG 6 3 4 3 6 7 5 2 8 9 3 4 3 3 3	FGA 12 11 7 8 11 15 15 15 20 7 6 9	Pct .500 .273 .571 .375 .545 .467 .333 .400 .500 .571 .500 .333	3FG   2   2   2   1   3   1   2   0   0   2   2   0   0   2   2   0   1   1	FGA 7 6 3 6 5 5 6 2 9 5 6 5 2 6 5	Pct .286 .333 .333 .500 .200 .000 .000 .222 .400 .000 .400 .000 .167	FT 1 0 0 0 0 3 2 2 8 7 0 1 0 5 0 2 6	FTA Pc 0 .000 0 .000 0 .000 6 .500 3 .667 9 .889 8 .875 0 .000 1 1.000 7 .714 0 .000 3 .667 6 1.000	OR 1 0 1 0 1 2 0 0 0 0 0 0 0 0 0 0 0 0 0 0	DR 2 1 3 3 2 1 3 2 3 9 6 3 5 4	Tot 3 1 4 3 3 3 3 2 3 9 8 3 5 4	Avg 3.0 2.0 2.7 2.8 2.8 2.8 2.8 2.8 3.4 3.8 3.8 3.8 3.8	PFF0 3 0 5 1 1 0 3 0 2 0 3 0 4 0 2 0 4 0 1 0 3 0 1 0 0 0 2 0	A 5 1 6 3 6 0 4 1 1 1 5 2 4 7	TO 3 1 3 1 1 4 2 2 2 4 4 4 1 2 0	Blk 0 0 1 0 0 0 0 0 0 0 0 0 0 0	Stil 2 0 3 2 4 2 1 1 1 2 4 2 0 2	Pts 14 8 9 12 15 24 17 4 19 20 11 10 8 13	
S Boston College 3/6/18  2018-19 Date AMAR 11/9/18  2018-19 Date AMAR 11/9/18  2018-19 11/9/19  2018-19 11/9		DNP 874 Min 34 30 27 19 36 34 38 20 40 40 40 23 26 37 39	FG 6 3 4 3 6 7 5 2 8 9 3 4 4 3 3 6 6	FGA 12 11 7 8 11 15 15 20 7 6 9 11	Pct .500 .273 .571 .375 .545 .467 .500 .500 .600 .150 .571 .500 .333 .545	3FG   2   2   2   1   3   3   1   2   0   0   0   2   2   0   0   2   2	FGA 7 6 3 6 5 5 6 2 9 5 6 5 2 6 5 3 1	Pct .286 .333 .333 .500 .200 .400 .000 .222 .400 .000 .400 .000 .167 .600	FT I 0 0 0 0 3 2 8 7 0 1 0 5 0 2 6 5 5	FTA PC 0 .000 0 .000 6 .500 3 .667 9 .889 8 .875 0 .000 1 1.000 7 .714 0 .000 3 .667 6 1.000 8 .625	0R 1 0 1 0 1 0 0 0 0 0 0 0 0 0 0 0 0 0 0	DR 2 1 3 3 2 1 3 2 3 9 6 3 5 4 1	Tot 3 1 4 3 3 3 3 2 3 9 8 3 5 4 1 3	Avg 3.0 2.0 2.7 2.8 2.8 2.9 2.8 3.4 3.8 3.8 3.9 3.7	PFF0 3 0 5 1 1 0 0 3 0 0 2 0 0 4 0 0 1 0 0 0 0 2 0 0 4 0 0 0 0 0 0 4 0 0 0 0 0	A 5 1 6 3 6 0 4 1 1 1 5 2 4 7 4	TO 3 1 3 1 1 4 2 2 2 4 4 4 1 2 0 4	Blk 0 0 1 0 0 0 0 0 0 0 0 0 0 0 0 0 0 0 0	Stil 2 0 3 2 4 2 1 1 1 1 2 4 2 0 2 2	Pts 14 8 9 12 15 24 17 4 19 20 11 10 8 13 20	
S Boston College 3/6/18  2018-19 Date AMAP 11/9/18  2018-19 11/9/18  AMAP 11/9/18  2018-19 11/9/19  2018-19		DNP 874  Min 34 30 27 19 366 344 38 20 40 40 40 23 266 37 39 38	FG 6 3 4 3 6 7 5 2 8 9 3 4 4 3 3 6 5	FGA 12 11 7 8 11 15 15 16 15 20 7 6 9 11 6	Pct .500 .273 .571 .375 .545 .467 .333 .400 .500 .571 .500 .333 .545 .833	3FG   2   2   2   1   3   3   1   2   0   0   2   2   0   0   2   2   0   0	FGA 7 6 3 6 5 5 6 2 9 5 6 5 2 6 5 3 1	Pct 286 333 333 5500 200 6400 .000 .000 .000 .000 .167 600 .000 .1000 .000 .000 .000 .000 .000	FT 1 0 0 0 0 3 2 2 8 7 0 1 0 5 5 0 2 6 5 5 6	FTA Pc 0 .000 0	0R 1 0 1 0 1 0 1 2 0 0 0 0 0 0 0 0 0 0 0 0	DR 2 1 3 3 2 1 3 2 3 9 6 3 5 4 1 3	Tot 3 1 4 3 3 3 3 2 3 9 8 3 5 4 1 3	Avg 3.0 2.0 2.7 2.8 2.8 2.9 2.8 3.4 3.8 3.8 3.8 3.7 3.6	PFF0 3 0 5 1 1 1 0 0 3 0 0 2 0 0 4 0 0 0 0 0 2 0 0 4 0 0 2 0 0 4 0 0 2 0 0 4 0 0 2 0 0 2 0 0 2 0 0 0 0	A 5 1 6 3 6 0 4 1 1 1 5 2 4 7 4 2	TO 3 1 3 1 1 4 2 2 2 4 4 1 1 2 0 4 4 4	Blk 0 0 1 0 0 0 0 0 0 0 0 0 0 0 0 0 0 0 0	Stil 2 0 3 2 4 2 1 1 1 2 4 2 0 2 2 3	Pts 14 8 9 12 15 24 17 4 19 20 11 10 8 13 20 19	
S Boston College 3/6/18  2018-19		DNP 874 Min 34 30 27 19 36 34 40 40 40 23 26 37 39 38 35 DNP	FG 6 3 4 3 6 7 5 2 8 9 3 4 4 3 3 6 5 3	FGA 12 11 7 8 11 15 15 16 15 20 7 6 9 11 6 9	Pct .500 .273 .571 .375 .545 .467 .333 .400 .500 .501 .501 .503 .333 .545 .833 .333	3FG   2   2   1   3   3   1   2   2   0   0   2   2   0   0   1   3   3   3   2	FGA 7 6 3 6 5 5 6 2 9 5 6 5 2 6 5 3 1	Pct 2866 .333 .333 .500 .200 .400 .000 .222 .400 .000 .167 .600 .1.000 .500	FT 1 0 0 0 0 3 2 2 8 7 0 1 0 5 0 2 6 5 6 2	FTA Pc 0 .0000 0 .0000 0 .0000 0 .0000 0 .0000 0 .0000 0 .0000 0 .0000 0 .0000 0 .0000 1 1.0000 1 1.0000 0 .00	0R 1 0 1 0 1 2 0 0 0 0 0 0 0 0 0 0 0 0 0 0	DR 2 1 3 3 2 1 3 2 3 9 6 3 5 4 1 3 5	Tot 3 1 4 3 3 3 3 2 2 3 9 8 8 3 5 4 4 1 3 5 5	Avg 3.0 2.0 2.7 2.8 2.8 2.8 2.9 2.8 3.4 3.8 3.8 3.8 3.8 3.7 3.6 3.7	PFF0 3 0 5 1 1 0 0 3 0 0 2 0 0 4 0 0 1 0 0 0 0 2 0 0 4 0 0 2 0 0 3 0 0 0 0 0 0 0 0 0 0 0 0 0 0	A 5 1 6 3 6 0 4 1 1 1 5 2 4 4 7 4 2 3	TO 3 1 3 1 1 4 2 2 2 4 4 4 1 2 2 0 4 4 4 2 2	Blk 0 0 0 1 0 0 0 0 0 0 0 0 0 0 0 0 0 0 0	Stil 2 0 3 2 4 2 1 1 1 2 4 2 0 2 2 3 0 0	Pts 14 8 9 12 15 24 17 4 19 20 11 10 8 13 20 19 10	
S Boston College 3/6/18  2018-19 Date AMAR 11/9/18  IT In Internation 11/9/18  AST CAPOLINA 11/16/18  JITROY 11/2/18  AST CAPOLINA 11/16/18  JITROY 11/2/18  AND INTERNATION 11/2/18  CHESTAN 11/2/18  AND INTERNATION 11/2/19  AND INTERNATION 11/2/1		DNP 874  Min 34 30 27 19 36 34 40 40 40 23 26 37 39 38 35 DNP 38	FG 6 3 4 3 6 7 5 2 8 9 3 4 4 3 3 6 6 5 3 4 4	FGA 12 11 7 8 8 11 15 15 16 15 20 7 6 9 11 6 9 12	Pct .500 .273 .571 .375 .545 .467 .333 .400 .500 .571 .500 .533 .545 .833 .333 .333	3FG   2   2   1   3   1   2   0   0   2   2   0   0   1   3   3   2   2   2   2   2   2   2   2	FGA 7 6 3 6 5 5 6 2 9 5 6 5 2 6 5 3 1 4 7	Pct 286 333 333 .500 .200 .400 .000 .222 .400 .000 .400 .000 .167 .600 .500 .500	FT I 0 0 0 0 3 2 2 8 7 0 1 0 5 0 2 2 6 6 5 6 2 2 6 6	TTA Pc 0 .000 0 .000 0 .000 6 .500 3 .667 9 .885 8 .875 0 .000 1 1.000 7 .714 0 .000 8 .625 7 .857 4 .500	0R 1 0 1 0 1 1 0 0 1 1 2 0 0 0 0 0 0 0 0 0	DR 2 1 3 3 2 1 3 2 3 9 6 3 5 4 1 3 3 5 3	Tot 3 1 4 3 3 3 3 2 2 3 9 8 8 3 5 4 1 3 3 5 3 3 5 3	Avg 3.0 2.0 2.7 2.8 2.8 2.8 2.9 2.8 3.4 3.8 3.8 3.8 3.7 3.6 3.7	PFF0 3 0 5 1 1 0 3 0 2 0 3 0 4 0 2 0 4 0 1 0 0 0 2 0 4 0 2 0 3 0 1 0 1 0 1 0 1 0 1 0 1 0 1 0 1 0 1 0 1	A 5 1 6 3 6 0 4 1 1 1 5 2 4 7 7 4 2 3 3 2	TO 3 1 3 1 1 4 2 2 2 4 4 4 1 2 0 4 4 2 2 4 4 4 2 2 4 4 4 4 4 4 4 4 4	Blk 0 0 0 1 0 0 0 0 0 0 0 0 0 0 0 0 0 0 0	Stil 2 0 3 2 4 2 1 1 1 1 2 4 2 0 2 2 3 3 0 3	Pts 14 8 9 12 15 24 17 4 19 20 11 10 8 13 20 19 10	
\$ Boston College		DNP 874  Min 34 30 27 19 36 34 38 20 40 40 40 23 26 37 39 38 35 DNP 38 39	FG 6 3 4 3 6 7 5 2 8 8 9 3 4 4 3 3 6 5 3 3 4 3	FGA 12 11 7 8 8 11 15 5 16 15 20 7 6 9 11 6 9 12 10	Pct .500 .273 .571 .375 .545 .467 .333 .400 .500 .571 .500 .571 .500 .333 .545 .833 .333 .300	3FG 2 2 2 1 3 3 1 2 2 0 0 2 2 2 0 0 1 3 3 3 2 2 2 0 0	FGA 7 6 3 6 5 5 6 2 9 5 6 5 2 6 5 3 1 4 7 3	Pct 286 333 333 .500 .200 .400 .000 .000 .400 .000 .400 .000 .167 .600 .500 .500	FT I 0 0 0 0 3 2 2 8 7 0 1 0 5 6 6 2 6 6 1	TTA Pc 0 .000 0 .000 0 .000 6 .500 3 .667 9 .885 8 .875 0 .000 1 1.000 7 .714 0 .066 6 1.000 8 .625 7 .857 4 .500	0R 1 0 1 0 1 1 0 0 1 1 2 0 0 0 0 0 0 0 0 0	DR 2 1 3 3 2 1 3 2 3 9 6 3 5 4 1 3 3 5 5 5	Tot 3 1 4 3 3 3 3 3 2 3 9 8 8 3 5 5 4 1 1 3 5 5 7	Avg 3.0 2.0 2.7 2.8 2.8 2.9 2.8 3.4 3.8 3.8 3.9 3.7 3.6 3.7 3.6 3.7	PFF0 3 0 5 1 1 0 0 3 0 0 2 0 0 4 0 0 2 0 0 4 0 0 0 0 0 0 0 0	<b>A</b> 5 1 6 3 6 0 4 1 1 1 5 2 4 4 7 4 2 3 2 6	TO 3 1 3 1 1 4 2 2 2 4 4 4 1 2 2 0 4 4 4 2 2 4 5 5	Blk 0 0 1 0 0 0 0 0 0 0 0 0 0 0 0 0 0 0 0	Stil 2 0 3 2 4 2 1 1 1 1 2 4 2 0 2 2 3 0 0 3 1	Pts 14 8 9 12 15 24 17 4 19 20 11 10 8 13 20 19 10 16 7	
S Boston College 3/6/18 (1885)  1018-19		DNP 874  Min 34 30 27 19 36 34 40 40 40 23 26 37 39 38 35 DNP 38 39 28	FG 6 3 4 4 3 6 7 5 2 8 9 3 4 4 3 3 6 5 3 4 4 3 2	FGA 12 11 7 8 11 15 15 5 16 15 20 7 6 9 11 6 9 12 10 9	Pct .500 .273 .571 .375 .545 .467 .333 .400 .500 .600 .150 .571 .500 .333 .545 .833 .300 .222	3FG 2 2 2 1 3 3 1 2 0 0 0 2 2 2 0 0 1 3 3 3 2 2 2 0 1 1	FGA 7 6 3 6 5 5 6 2 9 5 6 5 2 6 5 3 1 4 7 3 4	Pct 286 .333 .333 .500 .200 .400 .000 .222 .400 .000 .400 .000 .167 .600 .500 .500	FT I 0 0 0 0 3 2 2 8 7 0 1 1 0 5 5 6 5 5 6 6 2 2 6 6 1 0	TA Pc 0 .000 0 .000 0 .000 0 .000 0 .000 0 .000 0 .000 0 .000 0 .000 0 .000 0 .000 0 .000 0 .000 1 .000 0 .000 0 .000 0 .000 0 .000 0 .000 0 .000 0 .000 0 .000 0 .000 0 .000 0 .000 0 .000 0 .000 0 .000 0 .000 0 .000 0 .000	0R 1 0 0 1 0 0 1 0 0 0 0 0 0 0 0 0 0 0 0	DR 2 1 3 3 2 1 3 2 2 3 9 6 3 5 4 1 3 5 4	Tot 3 1 4 3 3 3 3 3 3 2 3 9 8 3 5 5 4 1 1 3 5 5 5 5	Avg 3.0 2.0 2.7 2.8 2.8 2.8 2.9 2.8 3.4 3.8 3.8 3.7 3.6 3.7 3.6 3.7	PFF0 3 0 5 1 1 0 0 3 0 0 2 0 0 3 0 0 0 0 0 0 0 0 0 0 0	A 5 1 6 3 6 0 4 1 1 1 5 2 4 7 7 4 2 3 2 6 5	TO 3 1 1 3 1 1 4 2 2 2 2 4 4 4 1 2 0 4 4 2 2 3 3 3	Blk 0 0 1 0 0 0 0 0 0 0 0 0 0 0 0 0 0 0 0	Stil 2 0 3 2 4 2 1 1 1 1 2 4 2 0 2 2 3 3 0 3 1 4	Pts 14 8 9 12 15 24 17 4 19 20 11 10 8 13 20 19 10	
\$\text{SE Boston College}\$ \$\text{.3618}\$ \$\text{Otales}\$ \$\text{.018-19}\$ \$\text{.028-19}\$ \$\text{.028-19}\$ \$\text{.028-19}\$ \$\text{.028-19}\$ \$\text{.028-19}\$ \$\text{.038-19}\$ \$\text{.038-19}\$ \$\text{.038-11/19/18}\$ \$\text{.119/18}\$ \$\text{.119/18}\$ \$\text{.119/18}\$ \$\text{.116/18}\$ \$\text{.116/19}\$ \$\text{.126/18}\$ \$\text{.126/18}\$ \$\text{.126/18}\$ \$\text{.126/18}\$ \$\text{.126/18}\$ \$\text{.126/19}\$ \$.12		DNP 874  Min 34 30 27 19 36 34 38 20 40 40 23 26 37 39 38 35 DNP 38 39 28 24	FG 6 3 4 4 3 3 6 6 7 5 2 8 9 3 4 4 3 3 3 6 5 3 3 4 4 3 2 0	FGA 12 11 7 8 11 15 15 5 16 15 20 7 6 9 11 6 9 10	Pct .500 .273 .571 .375 .545 .467 .333 .400 .500 .551 .550 .551 .500 .333 .545 .833 .300 .222 .000	3FG 2 2 2 1 3 3 1 2 0 0 0 2 2 2 0 0 1 3 3 3 2 2 0 1 0 0 0 0 0 0 0 0 0 0 0 0 0 0 0 0	FGA 7 6 3 6 5 5 6 2 9 5 6 5 2 6 5 3 1 4 7 3 4 5	Pct 286 .333 .333 .500 .200 .400 .000 .222 .400 .000 .167 .600 .500 .500 .226 .000 .250 .000	FT I 0 0 0 0 3 2 2 8 7 0 1 1 0 5 5 6 5 5 6 6 2 2 6 6 1 0 0 0	TA Pc 0 .000 0 .	0R 1 0 0 1 0 0 1 0 0 0 0 0 0 0 0 0 0 0 0	DR 2 1 3 3 2 1 3 2 2 3 9 6 3 5 4 1 3 5 4 3	Tot 3 1 4 3 3 3 3 3 3 2 2 3 9 8 8 3 5 5 4 1 1 3 3 5 5 3 7 5 3 3	Avg 3.0 2.0 2.7 2.8 2.8 2.8 2.9 2.8 3.4 3.8 3.8 3.8 3.7 3.6 3.7 3.7 3.7 3.7 3.8 3.9 3.7	PFF0 3 0 5 1 1 0 3 0 2 0 3 0 4 0 0 1 0 0 0 0 0 0 0 0 0 0 0 0 0 0 0 0 0	A 5 1 6 3 3 6 0 4 1 1 1 5 2 4 7 7 4 2 3 2 6 5 2	TO 3 1 1 3 1 1 4 2 2 2 4 4 4 1 2 0 4 4 2 2 4 5 3 1 1	Blk 0 0 0 1 0 0 0 0 0 0 0 0 0 0 0 0 0 0 0	Stil 2 0 3 2 4 2 1 1 1 1 2 4 2 0 2 2 3 3 0 3 1 4 0 0	Pts 14 8 9 12 15 5 24 17 4 19 20 11 10 8 8 13 20 19 10 16 7 5 0	
S Boston College 3/6/18 (148)  1018-19 Date AMAP 11/9/18 Date Date Date Date Date Date Date Date		DNP 874  Min 34 30 27 19 36 34 38 20 40 40 23 26 37 39 38 35 DNP 38 39 28 24 28	FG 6 3 4 4 3 3 6 6 7 5 2 8 9 3 4 4 3 3 3 6 5 3 3 4 4 3 3 2 0 1	FGA 12 11 7 8 11 15 15 5 16 15 20 7 6 9 11 6 9 10 10 10	Pct .500 .273 .571 .375 .545 .467 .333 .400 .500 .571 .500 .333 .545 .833 .333 .300 .222 .000 .100	3FG 2 2 2 1 3 3 1 2 0 0 0 2 2 2 0 1 3 3 3 2 2 2 0 1 1 0 1 1	FGA 7 6 3 6 5 5 6 2 9 5 6 5 2 6 5 3 1 4 7 3 4 5 2	Pct .286 .333 .333 .500 .200 .000 .000 .000 .000 .167 .600 .500 .500 .500 .500	FT I 0 0 0 0 3 2 2 8 8 7 0 0 1 0 5 0 2 6 5 6 6 2 6 1 0 0 0 0 0	FTA Pc 0 .000 0 .000 0 .000 0 .000 0 .000 1 .000 1 .000 1 .000 1 .000 1 .000 1 .000 1 .000 8 .625 7 .857 4 .500 0 .000 0	OR 1 0 1 0 1 2 0 0 0 0 0 0 0 0 0 0 0 0 0 0	DR 2 1 3 3 2 1 3 2 3 9 6 3 5 4 1 3 5 4 3 2	Tot 3 1 4 3 3 3 3 3 2 2 3 9 8 8 3 5 5 4 1 3 3 5 5 3 4	Avg 3.0 2.0 2.7 2.8 2.8 2.8 2.9 2.8 3.4 3.8 3.8 3.7 3.6 3.7 3.6 3.7 3.7 3.7 3.9 3.9	PFF0 3 0 5 1 1 0 3 0 2 0 3 0 4 0 2 0 3 0 4 0 1 0 0 0 2 0 4 0 2 0 3 0 1 0 0 0 5 1 1 0	<b>A</b> 5 1 6 3 3 6 0 4 1 1 1 5 2 2 4 4 7 7 4 2 3 3 2 6 5 2 4	TO 3 1 1 3 1 1 4 2 2 2 2 4 4 4 1 2 0 4 4 2 2 2 4 5 3 1 2	Blk 0 0 0 1 0 0 0 0 0 0 0 0 0 0 0 0 0 0 0	Stil 2 0 3 2 4 2 1 1 1 1 2 4 2 0 2 2 3 0 3 1 4 0 2 2	Pts 14 8 9 12 15 24 17 4 19 20 11 10 8 8 13 20 19 10 16 7 5 0 3	
S Boston College 3/6/18  2018-19		DNP 874  Min 34 30 27 19 36 34 38 20 40 40 40 23 36 37 39 38 35 DNP 38 39 28 40 40	FG 6 3 4 3 6 7 5 2 8 8 9 3 3 4 4 3 3 6 6 5 3 4 4 3 3 2 0 1 2	FGA 12 11 7 8 11 15 5 16 15 20 7 6 9 11 6 9 10 10 10 10	Pct .500 .273 .571 .375 .545 .467 .333 .400 .500 .600 .150 .571 .503 .333 .333 .333 .333 .300 .222 .000 .100 .200	3FG   2   2   2   1   3   1   2   2   0   0   2   2   0   0   1   3   3   2   2   2   0   1   1   1   1   1   1   1   1   1	FGA 7 6 3 6 5 5 6 2 9 5 6 5 2 6 5 3 1 4 7 3 4 4 5 2 6	Pct 286 .333 .333 .500 .200 .400 .000 .000 .000 .400 .000 .167 .600 .500 .500 .500 .167	FT I 0 0 0 0 3 2 2 8 8 7 0 1 0 5 5 6 5 6 6 2 6 6 1 0 0 0 0 0 0 0	TA Pc 0 .000 0 .000 0 .000 0 .000 1 1 .000 1 1 .000 1 1 .000 1 1 .000 1 1 .000 2 .500 0 .000	OR OR 1 0 1 0 1 2 0 0 0 0 0 0 0 0 0 0 0 0 0 0	DR 2 1 3 3 2 2 3 9 6 3 5 4 1 3 3 5 4 3 2 1	Tot 3 1 4 3 3 3 3 3 2 3 9 8 3 5 4 1 3 3 5 5 3 3 4 2	Avg 3.0 2.0 2.7 2.8 2.8 2.8 2.9 2.8 3.4 3.8 3.8 3.9 3.7 3.6 3.7 3.7 3.8 3.9 3.9 3.9 3.9 3.9 3.9	PFF0 3 0 0 5 1 1 0 0 3 0 0 2 0 0 4 0 0 1 0 0 0 0 0 2 0 0 4 0 0 3 0 1 0 0 0 0 0 3 0 1 0 0 5 1 1 0 0 2 0 2 0 3 0	<b>A</b> 5 1 6 3 3 6 0 0 4 1 1 1 5 2 2 4 7 7 4 2 3 3 2 6 5 2 4 1	T0 3 1 3 1 1 4 2 2 2 4 4 4 1 2 0 4 4 2 2 0 4 5 3 1 2 0	Blk 0 0 0 1 0 0 0 0 0 0 0 0 0 0 0 0 0 0 0	Stil 2 0 3 2 4 2 1 1 1 1 2 4 2 0 2 2 3 0 3 1 4 0 2 2 2	Pts 14 8 9 12 15 24 17 4 19 20 11 10 8 13 20 19 10 16 7 5 0 3 3 5	
S Boston College 3/6/18  2018-19. Date AMAP 11/9/18  AMAP 11/9/18  Tranessee 11/13/18  SAST CAPOLINA 11/21/18  SAST CAPOLINA 11/21/18  SAST CAPOLINA 11/22/18  SAST CAPOLINA 11/22/19  SAST CAPOLINA 1		DNP 874  Min 34 30 27 19 36 34 38 20 40 40 40 23 26 37 39 38 35 DNP 38 39 28 40 31	FG 6 3 4 3 6 6 7 5 2 8 8 9 3 4 4 3 3 6 6 5 3 4 4 3 3 2 0 1 2 2	FGA 12 11 7 8 11 15 15 5 16 15 20 7 6 9 11 6 9 10 10 10 10 10 10	Pct .500 .273 .571 .375 .545 .467 .333 .400 .500 .600 .150 .571 .503 .333 .333 .333 .333 .333 .333 .330 .222 .000 .100 .200 .200	3FG   2   2   2   1   3   3   1   2   2   0   0   2   2   0   0   1   3   3   2   2   2   0   1   1   0   0   1   1   0   0	FGA 7 6 3 6 5 5 6 2 9 5 6 5 2 6 5 3 1 4 7 3 4 5 2 6 6	Pct .286 .333 .333 .500 .200 .400 .000 .222 .400 .000 .167 .600 .500 .250 .000 .500 .500 .167 .000	FT   I   0   0   0   0   3   2   8   8   7   0   1   0   5   6   2   6   5   6   2   6   6   1   0   0   0   0   0   0   0   0   0	FTA Pc 0 .000 0	0R 1 0 1 0 1 1 2 0 0 0 0 0 0 0 0 0 0 0 0 0	DR 2 1 3 3 2 1 3 2 3 9 6 3 5 4 1 3 5 4 3 2 1 1	Tot 3 1 4 3 3 3 3 3 2 3 9 8 3 5 4 1 3 3 5 5 3 4 2 1	Avg 3.0 2.0 2.7 2.8 2.8 2.8 2.8 3.4 3.8 3.8 3.7 3.6 3.7 3.6 3.7 3.8 3.9 3.9 3.9 3.9 3.8 3.7	PFFO 3 0 0 5 1 1 0 0 3 0 0 2 0 0 4 0 0 2 0 0 4 0 0 2 0 0 3 0 0 0 0 0 0 0 0 5 1 1 0 0 2 0 0 2 0 0 2 0 0 0 0 0 0 0 0 0	<b>A</b> 5 1 6 3 3 6 0 4 1 1 1 5 2 4 4 7 7 4 2 3 2 6 5 2 4 1 1	TO 3 1 3 1 1 4 2 2 2 2 4 4 1 2 0 0 4 4 2 2 0 0 0	Blk 0 0 0 1 0 0 0 0 0 0 0 0 0 0 0 0 0 0 0	Stil 2 0 3 2 4 2 1 1 1 1 2 4 2 0 2 2 3 0 3 1 4 0 2 2 0	Pts 14 8 9 12 15 24 17 4 19 20 11 10 8 13 20 19 10 16 7 5 0 3 3 5 4	
2018-19         J6/18           2018-19         Date           JAMAR         11/9/18           JE FORMAN         11/9/18           JE FORMAN         11/19/18           JE FORMAN         11/16/18           JIFEY         11/21/18           JE JOHN         11/21/18           JE NORTH         11/22/18           JE NORTH         11/24/18           JE NORTH         12/9/18           JE ORDBA ABM         12/9/18           JE ORDBA ABM         12/9/18           JE ORDBA ABM         12/9/18           JE ORDBA ABM         12/9/19           JE ORDBA ABM         12/2/19/18           JE ORDBA ABM         11/2/19/19           JE ORDBA ABM         11/2/19/19           JE ORDBA ABM         12/2/19		DNP 874  Min 34 30 27 19 36 34 38 200 40 40 23 26 37 39 38 35 DNP 38 39 28 40 31 38	FG 6 3 4 3 6 7 5 2 8 9 3 4 3 3 6 5 3 4 3 2 0 1 2 2 6	FGA 12 11 7 8 11 15 15 5 16 15 20 7 6 9 11 6 9 10 10 10 10 11 11	Pct .500 .273 .571 .375 .545 .467 .333 .400 .500 .500 .333 .545 .833 .300 .222 .000 .100 .200 .200 .545	3FG   2	FGA 7 6 3 6 5 5 6 2 9 5 6 5 2 6 5 3 1 4 7 3 4 5 2 6 6 7	Pct 286 333 333 .500 200 .400 .000 .000 .222 .400 .000 .167 .600 .500 .250 .000 .500 .500 .429	FT   I   0   0   0   0   3   2   8   8   7   0   1   0   5   6   5   6   2   6   5   6   2   6   6   1   0   0   0   0   0   2   2   6   5   6   2   6   6   1   0   0   0   0   0   0   2   2   6   6   6   7   7   7   7   7   7   7	FTA Pc 0 .000 0	0R 1 0 1 0 1 2 0 0 0 0 0 0 0 0 0 0 0 0 0 0	DR 2 1 3 3 2 1 3 2 3 9 6 3 3 5 4 4 1 3 3 5 4 4 3 2 1 1 4	Tot 3 1 4 3 3 3 3 2 2 3 9 8 8 3 5 4 1 3 3 5 5 3 4 4 2 1 5	Avg 3.0 2.0 2.7 2.8 2.8 2.8 2.8 3.4 3.8 3.8 3.7 3.7 3.6 3.7 3.7 3.8 3.9 3.7 3.7 3.7 3.8 3.9 3.9 3.8 3.7 3.7	PFF0 3 0 0 5 1 1 0 0 3 0 0 4 0 0 2 0 0 4 0 0 0 0 0 0 0 5 1 1 1 0 0 2 0 0 2 0 0 2 0 0 2 0 0 2 0 0 2 0 0 2 0 0 2 0 0 2 0 0 2 0 0 2 0 0 2 0 0 2 0 0 2 0 0 2 0 0 2 0 0 2 0 0 2 0 0 2 0	A 5 1 6 3 6 0 4 4 1 1 1 5 2 4 4 7 7 4 4 2 3 3 2 6 6 5 2 4 1 1 3	TO 3 1 1 3 1 1 1 4 2 2 2 2 4 4 4 1 2 2 0 4 4 4 2 2 0 0 2 2 0 0 2	Blk 0 0 1 0 0 0 1 0 0 0 0 0 0 0 0 0 0 0 0	Stil 2 0 3 2 4 2 1 1 1 1 2 2 4 2 0 2 2 3 3 0 3 1 4 4 0 2 2 2 0 2	Pts 14 8 9 12 15 24 17 4 19 20 11 10 8 13 20 19 10 16 7 5 0 3 3 5 4 17	
S Boston College 3/6/18 (Challege 3/6/18		DNP 874  Min 34 30 27 19 366 344 40 40 23 266 37 39 38 35 DNP 38 39 28 40 40 40 40 40 40 40 40 40 40 40 40 40	FG 6 3 4 3 6 7 5 2 8 9 3 4 3 3 6 5 3 4 3 2 0 1 2 2 6 9	FGA 12 11 7 8 8 11 15 15 5 16 15 20 7 6 9 11 6 9 10 10 10 10 11 13	Pct .500 .273 .571 .375 .545 .467 .333 .400 .500 .500 .551 .500 .333 .545 .833 .303 .222 .000 .100 .200 .200 .545 .692	3FG   2   2   1   3   1   2   0   0   0   2   2   2   0   0   1   3   3   2   2   0   1   1   1   0   0   3   2   2   2   2   2   2   3   3   3	FGA 7 6 3 6 5 5 6 2 9 5 6 5 2 6 5 3 1 4 7 3 4 4 5 2 6 6 7 5	Pct 286 333 333 .500 .200 .400 .000 .000 .000 .400 .000 .167 .600 .500 .500 .167 .000 .429 .400	FT 1 0 0 0 0 0 3 3 2 8 8 7 7 0 1 1 0 0 5 5 6 6 2 6 6 1 0 0 0 0 0 0 2 9 9	FTA Pc 0 .000 0 .000 0 .000 0 .000 0 .000 0 .000 0 .000 0 .000 0 .000 0 .000 0 .000 0 .000 0 .000 0 .000 0 .000 0 .000 1 .000 0 .000 1 .000 1 .000 1 .000 0 .000 0 .000 0 .000 1 .000 0 .000 1 .000 0 .000 1 .000 0 .000 1 .000 0 .000 1 .000 0 .000 1 .000 0 .000 0 .000 1 .000 0	0 OR 1 0 0 1 1 0 0 0 0 0 0 0 0 0 0 0 0 0 0	DR 2 1 3 3 2 2 1 3 2 2 3 9 6 6 3 5 5 4 4 1 3 3 5 4 4 4 4 4 4	Tot 3 1 4 3 3 3 3 2 2 3 3 9 8 8 3 5 5 4 1 1 3 5 5 6	Avg 3.0 2.0 2.7 2.8 2.8 2.8 2.8 2.8 3.4 3.8 3.8 3.9 3.7 3.6 3.7 3.8 3.9 3.7 3.8 3.9 3.7 3.8 3.9 3.7 3.8 3.9 3.7 3.8 3.9 3.7 3.8 3.9 3.9 3.9 3.9 3.9 3.9 3.9 3.9 3.9 3.9	PFF0 3 0 5 1 1 0 3 0 2 0 3 0 4 0 2 0 4 0 1 0 0 0 2 0 4 0 2 0 3 0 1 0 0 0 5 1 1 0 2 0 2 0 2 0 2 0 2 0	A 5 1 6 3 6 0 4 1 1 1 5 2 4 4 7 7 4 4 2 2 3 2 6 6 5 2 4 1 1 3 3 5	TO 3 1 1 3 1 1 1 4 2 2 2 2 4 4 4 1 2 2 0 4 4 4 2 2 0 0 2 1 1	Blk 0 0 1 0 0 0 0 0 0 0 0 0 0 0 0 0 0 0 0	Stil 2 0 3 2 4 2 1 1 1 1 2 2 4 2 0 2 2 3 3 0 3 1 4 4 0 2 2 2 2 2 2 2 2 2 2 2 2 2 2 2 2 2	Pts 14 8 9 12 15 24 17 4 19 20 11 10 8 8 13 20 19 10 16 7 5 0 3 5 4 17 29	
S Boston College 3/6/18  2018-19		DNP 874  Min 34 30 27 19 366 34 40 40 23 38 35 DNP 38 39 28 24 40 40 40 40 40 40 40 40 40 40 40 40 40	FG 6 3 4 3 6 7 5 2 8 8 9 3 3 4 4 3 3 3 6 5 3 4 4 3 3 2 2 0 1 2 2 2 6 9 6	FGA 12 11 7 8 8 11 15 15 5 166 15 20 7 6 9 11 6 9 10 10 10 10 10 11 13 14	Pct .500 .273 .571 .375 .467 .333 .400 .500 .571 .500 .333 .333 .300 .222 .000 .100 .200 .545 .692 .429	3FG   2   2   1   3   1   2   0   0   0   2   2   0   0   1   3   3   2   2   0   1   1   1   0   0   3   2   2   2   2   2   2   2   2   3   3	FGA 7 6 3 6 5 5 6 2 9 5 6 5 5 3 1 4 7 3 4 5 2 6 6 7 5 6	Pct 286 333 333 5500 200 400 000 000 000 167 600 1.000 2252 2400 0.000 2500 2866 0.000 2500 1.167 0.000 429 4400 3333	FT 1 0 0 0 0 3 3 2 2 8 8 7 7 0 1 1 0 5 5 6 6 2 2 6 6 1 0 0 0 0 0 2 2 9 6 6	FTA Pc	0 OR 1 0 0 1 1 0 0 0 0 0 0 0 0 0 0 0 0 0 0	DR 2 1 3 3 2 1 3 2 3 9 6 3 5 4 1 3 5 5 4 3 2 1 1 4 4 5 5	Tot 3 1 4 4 3 3 3 3 3 2 2 3 3 9 8 3 5 4 4 1 3 3 5 5 3 7 5 3 3 4 2 2 1 5 6 6 7	Avg 3.0 2.0 2.7 2.8 2.8 2.8 2.8 2.8 3.4 3.8 3.8 3.9 3.7 3.6 3.7 3.8 3.9 3.9 3.9 3.9 3.9 3.9 3.9 3.9 3.9 3.9	PFF0 3 0 0 5 1 1 1 0 0 0 2 0 0 4 0 0 2 0 0 3 0 0 1 0 0 0 0 2 0 0 3 0 0 0 0 5 1 1 1 0 0 2 0 0 2 0 0 2 0 0 4 0 0 4 0 0 0 0 0	A 5 1 6 3 6 0 4 1 1 1 5 2 4 7 7 4 2 3 3 5 4	TO 3 1 3 1 1 4 2 2 2 4 4 4 1 2 0 4 4 4 2 2 1 2 0 0 2 1 2	Blk 0 0 1 1 0 0 0 0 0 0 0 0 0 0 0 0 0 0 0	Stil 2 0 3 2 4 2 1 1 1 1 2 4 2 0 2 2 3 0 0 2 2 2 2 2 2	Pts 14 8 9 12 15 24 17 4 19 20 11 10 8 13 20 19 10 16 7 5 0 3 3 5 4 17 29 20	
\$\text{Step}\$ s Boston College\$ \tag{3}\text{6/18}\$ \$\text{Otalise}\$ \$\text{3}\text{6/18}\$ \$\text{Otalise}\$ \$\text{00talise}\$ \$00tal		DNP 874 Min 344 300 277 199 366 344 400 400 400 233 266 377 399 388 355 DNP 388 399 288 400 311 388 400 400 37	FG 6 3 4 3 6 7 5 2 8 8 9 3 3 4 4 3 3 6 5 3 4 4 3 2 2 0 1 2 2 2 6 9 6 5	FGA 12 11 7 8 8 11 15 15 5 166 15 20 7 6 9 11 6 9 10 10 10 10 10 11 13 14 11	Pct .500 .273 .571 .375 .545 .545 .467 .333 .400 .500 .571 .500 .333 .545 .333 .300 .222 .000 .100 .200 .200 .200 .429 .455	3FG   2   2   2   1   3   1   2   2   0   0   2   2   2   0   1   3   3   2   2   2   1   1   1   0   0   3   2   2   2   2   2   2   2   2   2	FGA 7 6 3 6 5 5 6 2 9 5 6 5 2 6 5 3 1 4 7 3 4 5 2 6 6 7 5 6 4	Pct 286 333 333 500 600 600 600 600 600 600 600 600 600	FT 1 0 0 0 0 3 3 2 2 8 7 7 0 1 1 0 5 5 6 6 2 6 6 1 0 0 0 0 0 2 2 9 6 6 0 0 0 0 0 0 0 0 0 0 0 0 0 0 0 0 0	FTA Pc	0R 1 0 0 1 1 0 0 0 0 0 0 0 0 0 0 0 0 0 0	DR 2 1 3 2 3 9 6 6 3 5 4 1 3 5 3 5 4 4 5 0	Tot 3 1 4 3 3 3 3 3 2 2 3 9 8 8 3 5 5 4 1 3 3 5 5 3 3 4 2 2 1 5 6 6 7 0	Avg 3.0 2.0 2.7 2.8 2.8 2.8 2.8 2.8 3.4 3.8 3.8 3.7 3.6 3.7 3.7 3.8 3.9 3.7 3.8 3.9 3.7 3.8 3.9 3.7 3.8 3.9 3.9 3.7 3.8 3.9 3.9 3.0 3.0 3.0 3.0 3.0 3.0 3.0 3.0 3.0 3.0	PFF0 3 0 0 5 1 1 0 0 3 0 0 4 0 0 4 0 0 0 0 0 0 0 5 1 1 0 0 2 0 0 0 0 0 0 0 0 0 0 0 0 0 0 0	A 5 1 6 3 6 0 4 1 1 1 1 5 2 4 4 7 7 4 2 2 3 2 6 6 5 2 2 4 1 1 1 3 5 5 4 4 4	TO 3 1 3 1 1 4 2 2 2 4 4 4 1 2 0 4 4 4 2 2 1 2 0 0 2 1 2 0	Blk 0 0 1 0 0 0 0 0 0 0 0 0 0 0 0 0 0 0 0	Stil 2 0 3 2 4 2 1 1 1 1 2 4 2 0 2 2 3 3 0 3 1 4 0 0 2 2 2 1 1	Pts 14 8 9 12 15 24 17 4 19 20 10 16 7 5 0 3 5 4 17 29 20 12	
\$ Boston College 3/6/18 fortals 3/6/19 fo		DNP 874 Min 34 30 27 19 36 34 38 20 40 40 40 23 38 35 DNP 38 39 28 40 31 38 40 40 37 44	FG 6 3 4 3 3 6 6 7 5 2 8 8 9 3 3 4 3 3 3 6 5 3 4 3 2 2 0 6 9 6 5 6	FGA 12 11 7 8 11 15 15 5 16 15 20 7 6 9 11 6 9 10 10 10 10 11 13 14 11 14	Pct .500 .273 .571 .545 .467 .333 .400 .500 .600 .1500 .333 .545 .833 .333 .545 .833 .300 .222 .000 .100 .200 .200 .545 .429 .455 .429	3FG   2   2   2   1   3   3   1   2   2   0   0   2   2   2   0   1   3   3   2   2   2   3   3   2   2   2	FGA 7 6 3 6 5 5 6 2 9 5 6 5 2 6 5 3 1 4 7 3 4 5 2 6 6 7 5 6 4 6	Pct 286 .333 .333 .500 .400 .000 .000 .000 .400 .000 .167 .600 .500 .500 .500 .400 .333 .500 .500 .500 .500 .500 .500 .5	FT 1 0 0 0 0 3 3 2 2 8 8 7 7 0 1 1 0 5 5 6 6 2 2 6 6 1 0 0 0 0 2 2 9 9 6 0 0 6 6	FTA Pc 0 .000 0	0R 1 0 0 1 1 0 0 0 0 0 0 0 0 0 0 0 0 0 0	DR 2 1 3 3 2 1 3 2 3 9 6 6 3 5 4 4 1 3 5 3 5 4 4 4 5 5 0 2	Tot 3 1 4 3 3 3 3 3 2 2 3 9 8 8 3 5 5 4 1 1 3 5 5 6 6 7 0 5	Avg 3.0 2.0 2.7 2.8 2.8 2.8 2.9 2.8 3.4 3.8 3.8 3.7 3.6 3.7 3.7 3.8 3.9 3.7 3.8 3.9 3.7 3.8 3.9 3.7 3.8 3.9 3.7 3.8 3.9 3.9 3.0 3.0 3.0 3.0 3.0 3.0 3.0 3.0 3.0 3.0	PFF0 3 0 0 5 1 1 0 3 0 0 4 0 0 2 0 0 4 0 0 2 0 0 3 0 0 0 0 5 1 1 1 0 0 0 0 0 0 0 5 1 1 1 0 0 2 0 0 2 0 0 4 0 0 2 0 0 4 0 0 2 0 0 4 0 0 0 0	A 5 1 6 3 6 0 4 1 1 1 1 5 2 2 4 4 7 7 4 2 2 3 2 6 5 2 2 4 1 1 1 3 5 5 4 4 4 4 4	TO 3 1 3 1 1 4 2 2 2 4 4 4 1 2 0 0 4 4 4 2 2 0 0 0 2 1 2 0 0 1	Blk 0 0 1 0 0 0 0 0 0 0 0 0 0 0 0 0 0 0 0	Stil 2 0 3 2 4 2 1 1 1 1 2 2 4 4 2 2 0 2 2 3 3 0 3 1 1 4 4 0 0 2 2 2 2 1 2 2 1 2	Pts 14 8 9 12 15 24 17 4 19 20 11 10 8 8 13 20 10 16 7 5 0 3 3 5 4 17 7 29 20 12 21	
s Boston College 3/6/18  2018-19. Date AMAP 11/9/19  AMAP 11/9/19  AMAP 11/9/19  AMAP 11/9/19  AMAP 11/9/19  11/9/18  ASST CAROUNA 11/9/19  11/6/18  ASST CAROUNA 11/2/18  ASST CAROUNA 11/2/18  ASST JOHNS 11/2/18  S St. John's 12/1/18  11/2/18  ASST JOHN'S 11/2/18  EVENT STATE 12/1/18  ASST JOHN'S 13/1/19  ASST JOHN'S 11/1/19  ASST JOHN'S 11/1/		DNP 874  Min 34 30 27 19 36 34 38 20 40 40 23 26 37 39 38 35 DNP 38 39 28 24 28 40 31 38 40 40 37 44 40	FG 6 3 4 3 3 6 6 7 5 2 2 8 9 3 3 4 3 3 3 6 5 3 4 3 2 2 6 9 9 6 5 6 5 5	FGA 12 11 7 8 11 15 15 15 16 15 20 7 6 9 11 6 9 10 10 10 10 11 13 14 11 14 12	Pct .500 .273 .571 .375 .467 .333 .400 .500 .571 .551 .500 .571 .333 .300 .202 .200 .100 .200 .545 .692 .429 .417	3FG   2   2   2   1   3   3   1   2   2   0   0   2   2   2   0   1   3   3   2   2   2   3   0   0   0   1   1   1   0   0   3   2   2   2   2   3   0   0   0   0   0   0   0   0   0	FGA 7 6 3 6 5 5 6 6 2 9 5 6 5 2 6 5 3 1 4 7 3 4 5 2 6 6 6 7 5 6 4 6 2	Pct 286 333 333 .500 .000 .000 .000 .000 .000 .	FT I 0 0 0 0 3 3 2 8 8 7 7 0 1 1 0 5 5 6 2 6 1 0 0 0 0 0 2 9 9 6 0 0 6 1 1	FTA Pc 0 0.000	0R 1 0 0 1 1 0 0 0 0 0 0 0 0 0 0 0 0 0 0	DR 2 1 3 3 2 1 3 2 3 9 6 3 5 4 4 1 3 5 5 4 4 4 5 5 0 2 6	Tot 3 1 4 3 3 3 3 3 3 2 2 3 9 8 3 3 5 4 4 1 3 5 5 6 6 7 0 5 6 6	Avg 3.0 2.0 2.7 2.8 2.8 2.8 2.8 2.8 3.4 3.8 3.8 3.7 3.7 3.7 3.8 3.9 3.9 3.9 3.9 3.9 3.9 3.9 3.9 3.9 3.9	PFF0 3 0 0 5 1 1 0 0 3 0 0 2 0 0 4 0 0 0 0 2 0 0 4 0 0 0 0 0 0	<b>A</b> 5 1 6 3 3 6 0 4 4 1 1 1 1 5 2 2 4 4 7 7 4 2 3 2 6 5 2 2 4 4 1 1 3 5 5 4 4 4 4 4 4 4	TO 3 1 3 1 1 4 2 2 2 4 4 4 1 2 2 0 4 4 4 2 2 2 1 1 2 0 0 2 1 2 0 0 1 2	Blk 0 0 1 0 0 0 0 0 0 0 0 0 0 0 0 0 0 0 0	Stil 2 0 3 2 4 2 2 1 1 1 1 2 4 2 2 0 2 2 2 3 3 0 2 2 2 2 1 2 3 3	Pts 14 8 9 12 15 24 17 4 19 20 11 10 8 13 20 16 7 5 0 3 3 5 4 4 17 7 29 20 12 21 11	
\$ Boston College 3/6/18 fortals 3/6/19 fo		DNP 874 Min 34 30 27 19 36 34 38 20 40 40 40 23 38 35 DNP 38 39 28 40 31 38 40 40 37 44	FG 6 3 4 3 3 6 6 7 5 2 8 8 9 3 3 4 3 3 3 6 5 3 4 3 2 2 0 6 9 6 5 6	FGA 12 11 7 8 11 15 15 5 16 15 20 7 6 9 11 6 9 10 10 10 10 11 13 14 11 14	Pct .500 .273 .571 .545 .467 .333 .400 .500 .600 .1500 .333 .545 .833 .333 .545 .833 .300 .222 .000 .100 .200 .200 .545 .429 .455 .429	3FG   2   2   2   1   3   3   1   2   2   0   0   2   2   2   0   1   3   3   2   2   2   3   3   2   2   2	FGA 7 6 3 6 5 5 6 6 2 9 5 6 5 2 6 5 3 1 4 7 3 4 5 2 6 6 6 7 5 6 4 6 2	Pct 286 .333 .333 .500 .400 .000 .000 .000 .400 .000 .167 .600 .500 .500 .500 .400 .333 .500 .500 .500 .500 .500 .500 .5	FT 1 0 0 0 0 3 3 2 2 8 8 7 7 0 1 1 0 5 5 6 6 2 2 6 6 1 0 0 0 0 2 2 9 9 6 0 0 6 6	FTA Pc 0 .000 0	0R 1 0 0 1 1 0 0 0 0 0 0 0 0 0 0 0 0 0 0	DR 2 1 3 3 2 1 3 2 3 9 6 6 3 5 4 4 1 3 5 3 5 4 4 4 5 5 0 2	Tot 3 1 4 3 3 3 3 3 3 2 2 3 9 8 8 3 5 5 4 1 1 3 5 5 6 6 7 0 5 5 6	Avg 3.0 2.0 2.7 2.8 2.8 2.8 2.9 2.8 3.4 3.8 3.8 3.7 3.6 3.7 3.7 3.8 3.9 3.7 3.8 3.9 3.7 3.8 3.9 3.7 3.8 3.9 3.7 3.8 3.9 3.9 3.0 3.0 3.0 3.0 3.0 3.0 3.0 3.0 3.0 3.0	PFF0 3 0 0 5 1 1 0 3 0 0 4 0 0 2 0 0 4 0 0 2 0 0 3 0 0 0 0 5 1 1 1 0 0 0 0 0 0 0 5 1 1 1 0 0 2 0 0 2 0 0 4 0 0 2 0 0 4 0 0 2 0 0 4 0 0 0 0	A 5 1 6 3 6 0 4 1 1 1 1 5 2 2 4 4 7 7 4 2 2 3 2 6 5 2 2 4 1 1 1 3 5 5 4 4 4 4 4	TO 3 1 3 1 1 4 2 2 2 4 4 4 1 2 0 0 4 4 4 2 2 0 0 0 2 1 2 0 0 1	Blk 0 0 1 0 0 0 0 0 0 0 0 0 0 0 0 0 0 0 0	Stil 2 0 3 2 4 2 1 1 1 1 2 2 4 4 2 2 0 2 2 3 3 0 3 1 1 4 4 0 0 2 2 2 2 1 2 2 1 2	Pts 14 8 9 12 15 24 17 4 19 20 11 10 8 8 13 20 10 16 7 5 0 3 3 5 4 17 7 29 20 12 21	

### **JAMES BANKS III**

### Center • 6-10 • 250 • Senior • Decatur, Ga. • La Lumiere School (LaPorte, Ind.)/Texas

#### General

Imposing physical presence in the middle, proved to be an excellent rim protector and rebounder for the Jackets ... Has a wingspan of 7 feet, 5.35 inches and a standing reach of 9 feet, 3.5 inches ... Joined the Georgia Tech program in the summer of 2018 after playing two seasons at Texas ... Received approval from the NCAA on November 13 granting him immediate eligibility ... In 46 total games at Texas, Banks averaged 1.7 points, 2.3 rebounds and 1.1 blocks in 10.7 minutes per game, and surpassed all of his statistical totals in just 23 games last season at Georgia Tech ... Wore No. 00 as a sophomore for Texas, No. 4 as a freshman ... Studying history, technology and society at Tech.



#### 2018-19 (Georgia Tech)

One of the nation's top rim protectors on one of the nation's best defensive teams ... Ranked 10th nationally in blocked shots (2.52 per game) and led the ACC in all games in conference games only (2.56) ... 31 blocks in his last 10 games, more than a third of his season total ... Finished with 78 total blocks, same total as Ben Lammers accumulated as a senior ... Enabled Tech to rank No. 15 nationally in effective field goal percentage defense and No. 13 in three-point defense, No. 37 in overall defensive efficiency ... Received the most extensive playing time of his career (30.3 minutes per game, 32.8 mpg vs. ACC) ... Started Tech's last 25 games, moving into the lineup Dec. 1 vs. St. John's (game 6) ... Finished regular season strong, averaging 15.0 ppg and 9.0 rebounds in Tech's final four games (11 and 7 at Virginia, 18 and 9 vs. Boston College, 19 and 9 at NC State, 12/11 vs. Notre Dame), while converting 26-of-35 shots from the floor and 8-of-11 from the free throw line ... Tech's No. 2 scorer in ACC games (11.4 ppg) and overall (10.5 ppg) ... Converted 56.4 percent of his field goal tries in all games, 56 percent in ACC games ... Converted 71.2 percent of his free throws in ACC games and took 7.1 rebounds per game ... Scored 20 points and hit 9-of-11 FG in his ACC debut vs. Wake Forest, 16 points each vs. Syracuse and Clemson (1st meeting), 24 (9-17 FG) vs. Louisville, 16 in first meeting vs. Notre Dame ... Posted seven double-doubles - at Northwestern (12 points/12 rebounds), vs. St. John's (14 pts/12 rebs), Gardner-Webb (22 pts, 12 rebs), at Arkansas (14 pts. career-high 14 rebs), Louisville (career-high 24 pts. 11 rebs), Notre Dame (16 pts, 10 rebs in first meeting, 12 pts, 11 rebs in ACC Tournament).

#### 2017-18 (Texas)

Played in 14 games, five in Big 12 play, averaging 6.8 minutes per game ... Averaged 1.6 points, hitting 8-of-14 shots from the floor, and 1.7 rebounds while blocking 11 shots total.

#### 2016-17 (Texas)

Played in 32 games ... Ranked second on the team in blocks (39) ... Averaged 1.7 points and 2.5 rebounds in 12.4 minutes per contest ... Recorded at least one blocked shot in 20 of his 32 games played ... Set the UT freshman debut record for most blocked shots (5) to go along with 9 rebounds in 24 minutes during the season opener against Incarnate Word (Nov. 11) ... Previous mark was 3 (Cameron Ridley vs. Fresno State in 2012; Damion James vs. Alcorn State in 2006) ... Posted 3 blocks in 10 minutes against Kent State (Dec. 27) ... Registered 5 points (2-3 FG, 1-1 FT), 4 rebounds and 1 block in 23 minutes at Georgia (Jan. 28) ... recorded a season-high 6 points (2-3 FG, 2-2 FT) and 5 boards in 16 minutes at Oklahoma State (Feb. 11) ... Posted 5 rebounds and 4 blocks in 22 minutes at No. 12/13 West Virginia (Feb. 20) ... Had 4 points (2-2 FG), 4 boards and 3 blocks in 15 minutes against No. 11/11 West Virginia (Mar. 9) in the Phillips 66 Big 12 Championship quarterfinals ... Named to the 2016-17 Academic All-Big 12 Conference Rookie Team ... Earned a spot on the Spring 2017 Big 12 Commissioner's Honor Roll (minimum 3.0 GPA).

#### **International Basketball**

In the summer of his freshman season, teamed with former UT teammates Jarrett Allen, Mohamed Bamba and Matt Coleman along with coach Shaka Smart to lead Team USA to a gold medal at the 2016 FIBA Americas U18 Championship in Valdivia, Chile ... Played in four of the five games in the tourney and led Team USA in blocks (7) and ranked sixth on the team in rebounding (4.5 rpg) while playing 9.8 minutes per game.

#### **High School**

Attended La Lumiere School in La Porte, Ind. (head coach Shane Heirman) ... Ranked as the No. 49 overall prospect in the nation by Scout, No. 57 by ESPN and No. 83 by Rivals following his senior year ... Led the Lakers to a 27-4 overall mark during his senior season ... Helped La Lumiere to the championship game at the 2016 Dick's Sporting Goods High School Nationals in New York City ... Averaged 23 points and 14 rebounds per game in his junior season while playing at Mount Vernon Presbyterian School (Atlanta, Ga.).



Year	GP	GS	Min	Avg	FG	FGA	Pct	3FG 3	FGA	Pct	FT	FTA	Pct	Off	Def	Tot	Avg	PF	F0	Ast	T0	Blk	Stl	Pts	Avg
2016-17*	32	0	397	12.4	10	23	.435	0	0	.000	9	15	.600	23	58	81	2.5	59	2	7	27	39	8	53	1.7
2017-18*	14	0	95	6.8	8	14	. 571	0	0	.000	7	18	.389	10	14	24	1.7	18	0	0	3	11	1	23	1.6
2018-19	31	26	940	30.3	128	227	.564	0	0	.000	70	103	.680	82	158	240	7.7	91	5	44	71	78	17	326	10.5
TOTAL	77	26	1432	18.6	146	264	.553	0	0	.000	86	136	.632	115	230	345	4.5	168	7	51	101	128	26	402	5.2

Year	GP	GS	MP	Avg	FG	FGA	Pct	3FG 3	BFGA	Pct	FT	FTA	Pct.	Off	Def	Tot	Avg	PF	F0	Ast	T0	Blk	Stl	Pts	Avg
2016-17*	18	0	177	9.8	8	20	.400	0	0	.000	6	10	.600	11	23	34	1.9	35	2	2	15	12	2	22	1.2
2017-18*	5	0	22	4.4	2	4	.500	0	0	.000	1	5	.200	4	3	7	1.4	4	0	0	0	2	0	5	1.0
2018-19	18	18	590	32.8	82	149	.550	0	0	.000	42	59	.712	34	93	127	7.1	55	3	24	42	46	12	206	11.4
TOTAL	41	18	789	19.2	92	173	.532	0	0	.000	49	74	.662	49	119	168	4.1	94	5	26	57	60	14	233	5.7
*at Texas																									



CAREER HIGHS
Points: 24, Louisville 1/19/19
Rebounds: 14, at Arkansas 12/19/18
Assists: 5, Florida A&M 12/9/18
Steals: 3, at Syracuse 1/12/19
Blocks: 7, Clemson 2/6/19
FG made: 10, Gardner-Webb 12/17/18
FG attempts: 17, Louisville 1/19/19
FT made: 7, Clemson 2/6/19
FT attempts: 10, Clemson 2/6/19
Minutes: 38, Notre Dame 1/22/19

r n	I • J = I •	-D /	ICC.	1111	איוא

CAREER ACC HIGHS
Points: 24, Louisville 1/19/19
Rebounds: 12, at Notre Dame 02/10/19 ; at Notre Dame 2/10/19
Assists: 3, Louisville 1/19/19; at Virginia Tech 2/13/19; at NC State 3/6/19
Steals: 3, at Syracuse 1/12/19
Blocks: 7 [t-3rd], Clemson 2/6/19
FG made: 9, Louisville 1/19/19 ; Wake Forest 1/5/19
FG attempts: 17, Louisville 1/19/19
FT made: 7, Clemson 2/6/19
FT attempts: 10, Clemson 2/6/19



2016-17 (at Texas)					ME S							055	DE-		41/2	DE TO	46-		DI	OT:	D=0	
Incarnate Word		GS	MIN 24	FG F	<b>GA</b> % 4 .250	3FG	FGA 0	.000	FT 0	FTA 0	.000	OFF 1	DEF 8	TOT 9	<b>AVG</b> 9.0	PF F0 4 0	AST 1	T/0	BLK 5	STL 1	PTS 2	AVI 2.0
Louisiana-Monroe			17	i	4 .250	0	0		1	2	.500	1	5	6	7.5	2 0	0	0	2	0	3	2.5
Eastern Washington			20	2	3 .667	0		.000	0		.000	3	1	4	6.3	0 0	2	1	3	1	4	3.0
vs. Northwestern	11/21/16		21	0	0.000	0	0	.000	0	0	.000	0	2	2	5.3	2 0	1	0	- 1	0	0	2.5
vs. Colorado			DNP																			
UT Arlington			13	1	1 1.000	0	0		1	2	.500	1	0	1	4.4	3 0	0	2	2	0	3	2.4
Alabama			13	1	2 .500	0	0		0	0	.000	2	1	3	4.2	1 0	0	0	0	0	2	2.
at Michigan			11	0	0 .000	0		.000	0		.000	0	3	3	4.0	0 0	1	1	2	2	0	2.0
Long Beach State vs. Arkansas			12	0	0 .000	0	0		0	0	.000	0	0	0	3.5	1 0	0	2	2	1	0	1.8
VS. Prindi ISdS UAB			23	0	5 .000	0	0		0		.000	2	3	5	3.4	1 0	0	1	1	1	0	1.6
Kent State			10	1	4 .250	0	0		0		.000	0	1	1	3.2	2 0	0	2	3	0	2	1.6
at Kansas State			8	1	1 1.000	0		.000	0		.000	1	0	1	3.0	4 0	0	1	0	0	2	1.3
Oklahoma State			5	0	2 .000	0	0	.000	0	0	.000	0	1	1	2.8	2 0	0	0	2	0	0	1.8
at Iowa State			8	0	0.000	0	0	.000	0	2	.000	0	0	0	2.6	0 0	0	0	1	0	0	1.4
TCU	1/11/17		8	1	2 .500	0	0	.000	0	0	.000	2	0	2	2.6	1 0	0	1	0	0	2	1.5
West Virginia			5	0	0.000	0	0		0		.000	1	1	2	2.6	3 0	0	2	1	0	0	1.4
at Baylor			12	0	2 .000	0		.000	0		.000	2	0	2	2.5	5 1	0	4	0	0	0	1.
at Kansas			8	1	4 .250	0	0		0		.000	1	0	1	2.4	2 0	0	1	1	0	2	1.
Oklahoma			9	0	0 .000	0	0	.000	3	4	.750	0	2	2	2.4	4 0	0	3	0	0	3	1.4
at Georgia			23	2	3 .667	0	0		1		1.000	1	3	4	2.5	4 0	0	0	1	0	5	1.6
Texas Techat TCU			8 16	0	1 .000	0	0	.000	0		.000	0	4	4	2.6	1 0	0	0	1	1	0	1.5 1.5
lowa State			9	1	1 1.000	0	0		0		.000	0	1	1	2.5	1 0	0	1	0	0	2	1.5
at Oklahoma State			16	2	3 .677	0	0	.000	2		1.000	2	3	5	2.6	0.0	0	0	0	0	6	1.5
at Oklahoma			9	1	1 1.000	0	0		0		.000	0	0	0	2.5	5 1	0	0	1	0	2	1.3
Kansas State			8	1	1 1.000	0	0		0		.000	0	3	3	2.5	1 0	0	0	0	0	2	1.
at West Virginia			22	0	1 .000	0		.000	1		.500	0	5	5	2.6	0 0	0	0	4	0	- 1	1.
Kansas			8	0	0 .000	0	0	.000	0	0	.000	0	0	0	2.5	2 0	1	2	0	0	0	1.6
at Texas Tech			6	0	0.000	0	0		0	0	.000	0	0	0	2.4	0 0	0	0	0	0	0	1.6
Baylor			12	0	1 .000	0	0		0	0	.000	1	2	3	2.4	3 0	1	0	0	0	0	1.5
vs. Texas Tech			10	2	2 1.000	0	0		0		.000	1	3	4	2.4	2 0	0	2	1	0	4	1.6
vs. West Virginia			15	2	21.000	0	0		0	0	.000	0	4	4	2.5	0 0	0	0	3	0	4	1.5
Total			397	10	23 .435	0	0	.000	9	15	.600	23	58	81	2.5	59 2	7	27	39	8	53	1.7
2017-18 (at Texas)		GS	MIN	FG F		3FG		%		FTA	%		DEF		AVG	PF FO		T/0	BLK	STL	PTS	AV
Northwestern State			11	3	3 1.000	0	0	.000	1	2	.500	3	3	6	6.0	1 0	0	0	0	1	7	7.
New Hampshire			12	0	0 .000	0	0		0		.000	1	0	1	3.5	4 0	0	1	2	0	0	3.5
Lipscomb			11	2	3 .667	0	0		1		1.000	0	2	2	3.0	1 0	0	0	2	0	5	4.0
vs Gonzaga Florida A&M			8 11	0	0 .000	0	0	.000	0	0	.000	0	0	0	2.3	3 0	0	0	1	0	0	3.0
Louisiana Tech			6	0	1 .000	0	0		2		.333	0	5	5	2.5	0 0	0	0	1	0	2	2.5
at Alabama			6	0	0 .000	0		.000	0		.000	0	0	0	2.1	0 0	0	0	2	0	0	1.9
at West Virginia			2	0	0 .000	0	0		0		.000	0	0	0	1.9	0 0	0	0	0	0	0	1.6
lowa State			2	0	1 .000	0	0	.000	0	0	.000	1	0	1	1.8	1 0	0	0	0	0	0	1.4
Mississippi	1/27/18		2	0	0.000	0	0	.000	2	2	1.000	0	0	0	1.7	1 0	0	0	0	0	2	1.6
Oklahoma State	2/24/18		4	1	1 1.000	0	0	.000	0	- 1	.000	1	0	1	1.5	0 0	0	0	0	0	2	1.6
at Kansas	2/26/18		4	0	1 .000	0	0	.000	0	0	.000	0	0	0	1.4	2 0	0	0	1	0	0	1.5
West Virginia	2/2/10			4		0	0	.000	- 1	4		2	3					U				
			10	1	1 1.000						.250			5	1.6	1 0	0	0	1	0	3	1.6
vs Iowa State	3/7/18		6	1	1 1.000	0	0	.000	0	2	.000	2	0	2	1.7	1 0 0 0	0	0	1	0	2	1.6
vs Iowa State Total	3/7/18			1	1 1.000 <b>14</b> . <b>571</b>		0	.000			.000 .389	2 10				1 0	0	0	1 0 <b>11</b>	1		
vs Iowa State Total 2018-19 (at Tech)	3/7/18 Date	GS	6 95 Min	1	1 1.000 <b>14</b> . <b>571</b>	0	0		0 7	2	.000	2	0	2 <b>24</b>	1.7	1 0 0 0	0	0	1	0	2	1.6
vs Iowa State Total 2018-19 (at Tech) LAMAR	<b>3</b> /7/18 <b>Date</b> 11/9/18	GS	6 95 Min DNP	8 FG F	1 1.000 14 . 571 GA Pct	0 0 3FG	0 FGA	.000 Pct	0 7 FT	2 18 FTA	.000 .389 Pct	2 10 0R	0 14 DR	2 24 Tot	1.7 1.7 Avg	1 0 0 0 18 0 PFF0	0 0 0	0 1 3 T0	1 0 11 Blk	0 1 Stl	2 23 Pts	1.0 1.0 Av
vs Iowa Stale	3/7/18 Date 11/9/18 11/13/18	GS	6 95 Min	1	1 1.000 <b>14</b> . <b>571</b>	0	0	.000 Pct	0 7	2 18	.000 .389	2 10	0 14	2 <b>24</b>	1.7 1.7	1 0 0 0 <b>18 0</b>	0 0	0 1 3	1 0 <b>11</b>	1	2 <b>23</b>	1.6
vs Iowa Štale	3/7/18 Date 11/9/18 11/13/18 11/16/18	GS	6 <b>95</b> <b>Min</b> DNP 16	1 8 FG F	1 1.000 14 . 571 GA Pct 2 .500	0 0 3FG	O FGA	.000 Pct .000	0 7 FT	2 18 FTA	.000 .389 Pct	2 10 OR	0 14 DR	2 24 Tot	1.7 1.7 Avg	1 0 0 0 18 0 PFF0 5 1	0 0 0 A	0 1 3 <b>TO</b>	1 0 11 Blk	0 1 Stl	2 23 Pts	1.0 1.0 Av
vs Iowa State	Date11/9/1811/13/1811/16/1811/21/18	GS	6 95 Min DNP 16 16	1 8 FG F	1 1.000 14 .571 GA Pct 2 .500 5 .200	0 0 3FG	0 FGA 0 0	.000 Pct .000	0 7 FT 3 3	2 18 FTA 4 4 0	.000 .389 Pct .750 .750	2 10 OR 2 1	0 14 DR	2 24 Tot 7 6	1.7 1.7 Avg 7.0 6.5	1 0 0 0 18 0 PFF0 5 1 4 0	0 0 0 <b>A</b>	0 1 3 T0	1 0 11 Blk	0 1 Stl 0 0	2 23 Pts 5 5	1.1 1.1 Av 5.1 5.1
vs Iowa Štate	3/7/18 Date 11/9/18 11/13/18 11/16/18 11/21/18 11/23/18	GS	6 95 Min DNP 16 16 16	1 8 FG F	1 1.000 14 .571 GA Pct 2 .500 5 .200 2 .500	0 0 3FG	0 FGA 0 0 0	.000 Pct .000 .000	0 7 FT 3 3 0	2 18 FTA 4 4 0 4	.000 .389 Pct .750 .750 .000	2 10 0R 2 1 2	0 14 DR 5 5 6	2 24 Tot 7 6 8	1.7 1.7 Avg 7.0 6.5 7.0	1 0 0 0 18 0 PFF0 5 1 4 0 2 0	0 0 <b>0</b> <b>A</b> 0 1	0 1 3 TO 1 0 4	1 0 11 Blk	0 1 Stl 0 0	2 23 Pts 5 5 2	1. Av 5. 5. 4. 4.
is lowa State	3/7/18Date11/9/1811/13/1811/16/1811/23/1811/28/1811/28/18	GS .	6 95 Min DNP 16 16 19 30 27 33	1 8 FG F	1 1.000 14 . 571 GA Pct 2 .500 5 .200 2 .500 4 .500	0 0 3FG	0 FGA 0 0 0	.000 Pct .000 .000 .000	0 7 FT 3 3 0 1	2 18 FTA 4 4 0 4 0 6	.000 .389 Pct .750 .750 .000 .250	2 10 0R 2 1 2 3 4 4	0 14 DR 5 5 6 6	2 24 Tot 7 6 8 9	1.7 1.7 Avg 7.0 6.5 7.0 7.5	1 0 0 0 18 0 PFFO 5 1 4 0 2 0 3 0 5 1 2 0	0 0 0 A 0 1 1 0 0	0 1 3 TO	1 0 11 Blk 1 3 3 3	0 1 Stl	2 23 Pts 5 5 2 5	1. Av. 5. 5. 4. 4. 5.
is lowa State	3/7/18	GS	6 95 Min DNP 16 16 19 30 27 33 27	1 8 FG F 1 1 1 2 6 5	11.000 14 .571 GA Pct 2 .500 5 .200 2 .500 4 .500 8 .750 5 1.000 4 .250	0 0 3FG	0 FGA 0 0 0 0 0	.000 Pct .000 .000 .000 .000 .000	0 7 FT 3 3 0 1 1 0 4 4	2 18 FTA 4 4 0 4 0 6 6	.000 .389 Pct .750 .750 .000 .250 .000 .667	2 10 OR 2 1 2 3 4 4 4 3	0 14 DR 5 5 6 6 8 8 8	2 24 Tot 7 6 8 9 12 12 4	1.7 1.7 Avg 7.0 6.5 7.0 7.5 8.4 9.0 8.3	1 0 0 0 18 0 PFFO 5 1 4 0 2 0 3 0 5 1 2 0 2 0	0 0 0 0 A 0 1 1 1 0 0 0	0 1 3 TO 1 0 4 2 1 3 1	1 0 111 Blk 1 3 3 3 3 1 4	0 1 Stl 0 0 0 0 0	2 23 Pts 5 5 2 5 12 14 6	1.0 1.0 Av 5.0 5.0 4.0 4.0 5.0 7.0 7.0 7.0
is lowa State	3/7/18	GS	6 95 Min DNP 16 16 19 30 27 33 27 34	1 8 FG F 1 1 1 2 6 5 1 10	1.000 14.571 GA Pct 2.500 5.200 2.500 4.500 8.750 51.000 4.250 14.714	0 0 3FG	0 FGA 0 0 0 0 0 0	.000 Pct .000 .000 .000 .000 .000 .000 .000	0 7 FT 3 3 3 0 0 1 1 0 4 4 4 2 2	2 18 FTA 4 4 0 4 0 6 6 5	.000 .389 Pct .750 .750 .000 .250 .000 .667 .400	2 10 OR 2 1 2 3 4 4 4 3 8	0 14 DR 5 5 6 6 8 8 1 4	2 24 Tot 7 6 8 9 12 12 4 12	1.7 1.7 Avg 7.0 6.5 7.0 7.5 8.4 9.0 8.3 8.8	1 0 0 0 18 0 PFFO 5 1 4 0 2 0 3 0 5 1 2 0 2 0 2 0	0 0 0 0 0 1 1 1 0 0 0	0 1 3 TO 1 0 4 2 1 3 1 4	1 0 11 Blk 1 3 3 3 3 1 4 1 1	0 1 Stl 0 0 0 0 0 0 1 2	2 23 Pts 5 5 2 5 12 14 6 6 22	1. Av. 5. 5. 4. 4. 5. 7. 7. 8.
is lowa State	3/7/18	GS	6 95 Min DNP 16 16 19 30 27 33 27 34 34	1 8 FG F 1 1 1 2 6 5 1 1 10 5	1 1.000 14 .571 GA Pct 2 .500 5 .200 2 .500 4 .500 8 .750 5 1.000 4 .250 14 .714 7 .714	0 0 3FG	0 FGA 0 0 0 0 0 0 0	.000 Pct .000 .000 .000 .000 .000 .000 .000 .0	0 7 FT 3 3 0 1 1 0 4 4 4 2 4	2 18 FTA 4 4 0 4 0 6 6 5 4	.000 .389 Pct .750 .000 .250 .000 .667 .400 1.000	2 10 OR 2 1 2 3 4 4 3 8 8	0 14 DR 5 5 6 6 8 8 1 4 6	2 24 Tot 7 6 8 9 12 12 4 12 14	1.7 1.7 Avg 7.0 6.5 7.0 7.5 8.4 9.0 8.3 8.8 9.3	1 0 0 0 18 0 PFFO 5 1 4 0 2 0 3 0 5 1 2 0 2 0 3 0 0 3 0	0 0 0 0 0 1 1 1 0 0 0 3	0 1 3 TO 1 0 4 2 1 3 1 4 4 4	1 0 111 Blk 1 3 3 3 3 1 4 4 1 5	0 1 Stil 0 0 0 0 0 1 2 1	2 23 Pts 5 5 2 5 12 14 6 6 22 14	1. Av 5. 5. 4. 4. 5. 7. 7. 8. 9.
is lowa State	3/7/18	GS	6 95 Min DNP 16 16 19 30 27 33 27 34 34 36	1 8 FG F F 1 1 1 2 6 6 5 1 1 10 5 3	1 1.000 14 .571 GA Pct 2 .500 5 .200 2 .500 4 .500 8 .750 5 1.000 4 .250 14 .714 7 .714 8 .375	0 0 3FG   0 0 0 0 0 0 0	0 FGA 0 0 0 0 0 0 0 0	.000 Pct .000 .000 .000 .000 .000 .000 .000 .0	0 7 FT 3 3 0 1 1 0 4 4 2 4 5 5	2 18 FTA 4 4 4 0 4 0 6 6 6 5 4 6	.000 .389 Pct .750 .000 .250 .000 .667 .400 1.000 .833	2 10 OR 2 1 2 3 4 4 4 3 8 8 8 4	0 14 DR 5 5 6 6 8 8 8 1 4 6 4	2 24 Tot 7 6 8 9 12 12 4 12 14 8	1.7 1.7 Avg 7.0 6.5 7.0 7.5 8.4 9.0 8.3 8.8 9.3 9.2	1 0 0 0 18 0 PFF0 5 1 4 0 0 2 0 0 3 0 0 5 1 2 0 0 2 0 0 3 0 4 0	0 0 0 0 A 0 1 1 1 0 0 0 1 5 0 0 1 1 5 0 0 1 1 0 0 1 1 0 0 1 1 1 1	0 1 3 TO 1 0 4 2 1 3 1 4 4 4 2	1 0 111 Blk 1 3 3 3 3 1 4 1 5 2	0 1 Stil 0 0 0 0 0 0 1 2 1 0	2 23 Pts 5 5 2 5 12 14 6 6 22 14 11	1. Av. 5. 5. 4. 4. 5. 7. 7. 8. 9. 9.
is lowa State	3/7/18	GS	6 95 Min DNP 16 16 19 30 27 34 34 36 19	1 8 FG F 1 1 1 2 6 6 5 1 1 10 5 3 4	1 1.000 14 .571 GA Pct 2 .500 5 .200 2 .500 4 .500 8 .750 5 1.000 4 .250 14 .714 7 .714 8 .375 8 .500	0 0 3FG   0 0 0 0 0 0 0 0	0 FGA 0 0 0 0 0 0 0 0 0	.000 Pct .000 .000 .000 .000 .000 .000 .000 .0	0 7 FT 3 3 3 0 1 1 0 4 4 4 2 4 5 0 0	2 18 FTA 4 4 0 4 0 6 6 6 5 4 6 0	.000 .389 Pct .750 .750 .000 .250 .000 .667 .400 1.000 .833	2 10 OR 2 1 2 3 4 4 4 3 8 8 8 8 4 3	0 14 DR 5 5 6 6 8 8 8 1 4 6 4 2	2 24 Tot 7 6 8 9 12 12 4 12 14 8 5	1.7 1.7 Avg 7.0 6.5 7.0 7.5 8.4 9.0 8.3 8.8 9.3 9.2 8.8	1 0 0 0 18 0 PFF0 5 1 4 0 0 0 5 1 1 2 0 0 2 0 0 3 0 0 0 0 0 0	0 0 0 0 0 1 1 1 0 0 0 1 5 0 0 3 1 1 1 1 1 1 1 1 1 1 1 1 1 1 1 1 1	0 1 3 TO 1 0 4 2 1 3 3 1 4 4 4 2 1	1 0 111 Blk 1 3 3 3 3 1 4 4 1 5 2 0	0 1 Stl 0 0 0 0 0 0 0 1 2 1	2 23 Pts 5 5 2 5 12 14 6 6 22 14 11 8	1.0 1.0 1.0 5.0 5.0 4.0 5.0 7.0 7.0 8.0 9.0 9.0 9.0
is lowa State	3/7/18	GS	6 95 Min DNP 16 16 19 30 27 33 27 34 36 19 23	1 8 FG F 1 1 1 2 6 5 1 1 10 5 3 4 4 1	1 1.000 14 .571 GA Pct 2 .500 5 .200 2 .500 4 .500 8 .750 5 1.000 4 .250 14 .714 7 .714 8 .375 8 .500 2 .500	0 0 3FG 0 0 0 0 0 0 0 0 0 0	0 FGA 0 0 0 0 0 0 0 0 0 0 0 0	.000 Pct .000 .000 .000 .000 .000 .000 .000 .0	0 7 FT 3 3 3 0 1 1 0 4 4 2 4 5 0 0 2	2 18 FTA 4 4 0 4 0 6 6 6 5 4 6 0 4 6 0 4 0 4 0 4 0 4 0 4 0 4 0 0 4 0 0 4 0 0 4 0 0 4 0 0 4 0 0 4 0 0 4 0 0 4 0 0 4 0 0 4 0 0 0 0 4 0 0 0 0 4 0 0 0 0 0 4 0 0 0 0 0 4 0	.000 .389 Pct .750 .750 .000 .250 .000 .667 .400 1.000 .833 .000 .500	2 10 OR 2 1 2 3 4 4 4 4 3 8 8 8 4 4 3 1	0 14 DR 5 5 6 6 8 8 1 4 6 4 2 4	2 24 Tot 7 6 8 9 12 12 4 12 14 8 5 5 5	1.7 1.7 Avg 7.0 6.5 7.0 7.5 8.4 9.0 8.3 8.8 9.3 9.2 8.8 8.5	1 0 0 0 18 0 PFF0 5 1 4 0 0 0 5 1 2 0 0 2 0 0 3 0 0 0 0 0 2 0	0 0 0 0 0 A 0 1 1 1 0 0 0 1 1 5 0 3 3 1 1 1 3 3	0 1 3 TO 1 0 4 2 1 3 1 4 4 4 2 1 3 1 3	1 0 111 Blk 1 3 3 3 3 1 4 4 1 5 2 0 3 3	0 1 Stil 0 0 0 0 0 0 0 1 2 1 0 1	2 23 Pts 5 5 2 5 12 14 6 6 22 14 11 8 8 4	1. Av 5. 5. 4. 4. 5. 7. 7. 8. 9. 9. 9. 9.
is lowa State	3/7/18	GS	6 95 Min DNP 16 16 19 30 27 33 27 34 34 36 19 23 35	1 8 FG F 1 1 1 2 6 5 1 1 10 5 3 4 4 1 9	1 1.000 14 .571 GA Pct 2 .500 5 .200 2 .500 4 .500 8 .750 5 1.000 4 .250 14 .714 7 .714 8 .375 8 .500 2 .500 11 .818	0 0 3FG 0 0 0 0 0 0 0 0 0 0 0 0 0 0 0 0 0 0 0	0 FGA 0 0 0 0 0 0 0 0 0 0 0 0 0	.000 Pct .000 .000 .000 .000 .000 .000 .000 .0	0 7 FT 3 3 3 0 0 1 0 4 4 2 2 4 4 5 5 0 2 2 2	2 18 FTA 4 4 0 4 0 6 6 6 5 4 6 0 4 3	.000 .389 Pct .750 .000 .250 .000 .667 .400 1.000 .833 .000 .500	2 10 OR 2 1 2 3 4 4 4 3 8 8 8 4 3 1 1	0 14 DR 5 5 6 6 8 8 1 4 6 4 2 4 3	2 24 Tot 7 6 8 9 12 12 4 12 14 8 5 5 4	1.7 1.7 Avg 7.0 6.5 7.0 7.5 8.4 9.0 8.3 9.2 8.8 8.5 8.2	1 0 0 0 18 0 PFF0 5 1 4 0 0 0 5 1 1 2 0 0 2 0 0 0 0 0 0 0 0 0	0 0 0 0 A 0 1 1 1 0 0 0 1 5 0 0 3 1 1 1 1 1 1 1 1 1 1 1 1 1 1 1 1 1	1 0 4 4 2 1 3 3 3 3	1 0 11 Blk 1 3 3 3 3 1 4 4 1 5 2 0 3 3 3	0 1 Stil 0 0 0 0 0 0 0 1 1 2 1 0 0	2 23 Pts 5 5 2 5 12 14 6 6 22 14 11 8 4 4 20	1. <b>Av</b> 5. 5. 4. 4. 5. 7. 7. 8. 9. 9. 9. 9.
is lowa State	3/7/18	GS	6 95 Min DNP 16 16 19 30 27 33 27 34 36 19 23 35 36	1 8 FG F 1 1 1 2 6 5 1 1 10 5 3 4 4 1 9 1	1 1.000 14 .571 GA Pct 2 .500 5 .200 2 .500 4 .500 8 .750 5 1.000 4 .250 14 .714 7 .714 8 .375 8 .500 2 .500 11 .818 5 .200	0 0 3FG	0 FGA 0 0 0 0 0 0 0 0 0 0 0 0 0 0 0	.000 Pct .000 .000 .000 .000 .000 .000 .000 .0	0 7 7 FT 3 3 0 0 1 1 0 4 4 4 2 2 4 4 5 5 0 0 2 2 2 0 0	2 18 FTA 4 4 4 0 6 6 6 6 6 0 4 6 0 4 0 0 4 0 0 0 0	.000 .389 Pct .750 .000 .250 .000 .667 .400 .833 .000 .667 .000	2 10 OR 2 1 2 3 4 4 4 3 8 8 4 3 1 1 1	0 14 DR 5 5 6 6 6 8 8 1 4 6 4 2 4 3 4	2 24 Tot 7 6 8 9 12 12 4 12 14 8 5 5 5 4 5 5	1.7 1.7 Avg 7.0 6.5 7.0 7.5 8.4 9.0 8.3 8.8 9.3 9.2 8.8 8.5 7.9	1 0 0 0 18 0 PFF0 5 1 4 0 0 0 5 1 1 2 0 0 2 0 0 0 0 4 0 0	0 0 0 0 A A 0 1 1 1 0 0 0 1 1 5 0 3 3 1 1 1 3 2 2 2	1 3 TO 1 0 4 2 1 1 3 3 1 4 4 4 2 1 1 3 3 2 2	1 0 111 Blk 1 3 3 3 3 1 4 4 1 5 2 0 3 3 3 2 2	0 1 Stl 0 0 0 0 0 0 1 2 1 0 1 0 0	2 23 Pts 5 5 2 5 12 14 6 6 22 14 11 8 4 20 2	1.0 1.0 1.0 1.0 1.0 1.0 1.0 1.0 1.0 1.0
is lowa State  Total  2018-19 (at Tech)	3/7/18	GS	6 95 Min DNP 16 16 19 30 27 34 34 36 19 23 35 36 37	1 8 FG F 1 1 1 2 6 5 1 10 5 3 4 4 1 9 1 6	11.000 114 .571 6A Pct 2 .500 5 .200 2 .500 4 .500 8 .750 5 1.000 4 .250 6 .375 8 .500 1 .345 8 .500 2 .500 1 .818 8 .500 2 .500 1 .818 8 .500 6 .600	0 0 3FG	0 FGA 0 0 0 0 0 0 0 0 0 0 0 0 0 0 0 0 0 0 0	.000 Pct .000 .000 .000 .000 .000 .000 .000 .0	0 7 FT 3 3 3 0 0 1 1 0 4 4 2 2 4 5 5 0 2 2 2 0 0 4	2 18 FTA 4 4 0 6 6 6 5 4 6 6 0 4 3 0 6 6 6 6 6 6 6 6 6 6 6 6 6 6 6 6 6 6	.000 .389 Pct .750 .000 .250 .000 .667 .400 .833 .000 .667 .000 .667	2 10 OR 2 1 2 3 4 4 4 3 8 8 8 4 3 1 1 1 1 1 1 1 1 1 1 1 1 1 1 1 1 1 1	0 14 DR 5 5 6 6 6 8 8 8 1 4 6 6 4 2 4 3 3 4 6 6	2 24 Tot 7 6 8 9 12 12 4 12 14 8 5 5 5 4 5 7	1.7 1.7 Avg 7.0 6.5 7.0 7.5 8.4 9.0 8.3 9.2 8.8 9.2 8.8 8.5 7.9 7.9	1 0 0 0 18 0 PFF0 5 1 4 0 0 0 0 5 1 2 0 0 0 0 4 0 0 4 0 0 4 0 0	0 0 0 0 A A 0 1 1 1 0 0 0 1 1 5 0 3 3 1 1 1 3 2 2 2 1	1 0 1 0 4 2 1 1 3 3 1 4 4 4 2 1 1 3 3 2 2 2	1 0 11 Blk 1 3 3 3 3 1 4 4 1 5 2 0 0 3 3 3 2 3	0 1 Stl 0 0 0 0 0 0 1 1 2 1 0 0 1 0 0 1 0 1 0 0 1 0 0 1 0 0 1 0 0 1 0 0 1 0 0 0 0 1 0 0 0 1 0 0 0 0 0 1 0	2 23 Pts 5 5 2 5 12 14 6 6 22 14 11 8 4 20 2 16	1. <b>Av</b> 5. 5. 4. 4. 5. 7. 7. 8. 9. 9. 9. 9. 9. 9.
is lowa State	3/7/18	GS	6 95 Min DNP 16 16 19 30 27 34 34 36 19 23 35 36 37 32	1 8 FG F 1 1 1 2 6 5 1 10 5 3 4 4 1 9 1 6 6 6	11.000 14 .571 GA Pct 2 .500 6	0 0 0 0 0 0 0 0 0 0 0 0 0 0 0 0 0 0 0	0 FGA 0 0 0 0 0 0 0 0 0 0 0 0 0 0 0 0 0 0 0	.000 Pct .000 .000 .000 .000 .000 .000 .000 .0	0 7 FT 3 3 3 0 0 1 0 4 4 4 2 2 4 4 5 0 0 2 2 2 0 0 4 4 4 4 4 4 5	2 18 FTA 4 4 4 0 6 6 6 5 4 6 0 4 3 0 6 4 4 6 0 4 4 6 6 6 6 6 6 6 7 8 7 8 8 7 8 7 8 8 7 8 7	.000 .389 Pct .750 .000 .250 .000 .667 .400 1.000 .833 .000 .667 .000 .667	2 10 OR 2 1 2 3 4 4 4 3 8 8 4 4 3 1 1 1 1 1 1 1 1 1 1 1 1 1 1 1 1 1	0 14 DR 5 5 6 6 6 8 8 8 1 4 6 6 4 2 4 3 3 4 6 6 0	2 24 Tot 7 6 8 9 12 12 4 12 14 8 5 5 4 4 5 7 1	1.7 1.7 Avg 7.0 6.5 7.0 7.5 8.4 9.0 8.3 9.2 8.8 9.3 9.2 8.8 7.9 7.9 7.4	1 0 0 0 18 0 PFF0 5 1 4 0 0 0 0 5 1 2 0 0 0 0 4 0 0 4 0 3 0 0 3 0 0 3 0 0 0 0	0 0 0 0 A 0 1 1 1 0 0 0 1 1 5 0 0 3 3 1 1 1 3 2 2 2 1 0 0	1 3 TO 1 0 4 2 1 3 3 1 4 4 4 2 1 3 3 3 2 2 4 4	1 0 111 Blk 1 3 3 3 3 1 4 4 1 5 5 2 0 3 3 3 2 2 3 4	0 1 Stil 0 0 0 0 0 0 1 2 1 0 1 0 0 1 1 0 1 1 0 1 1 0 1 1 0 1 1 0 1 1 1 0 1 1 1 0 1 1 1 0 1 1 1 0 1 1 1 1 0 1 1 1 1 0 1	2 23  Pts  5 5 2 5 12 14 6 6 22 14 11 8 4 20 2 16 16 16	1. <b>Av</b> 5. 5. 4. 4. 5. 7. 7. 8. 9. 9. 9. 9. 9. 10.
IS lowa State    State   Cotal	3/7/18	GS	6 95 Min DNP 16 16 19 30 27 33 27 34 36 35 36 37 32 36	1 8 FG F 1 1 1 2 6 5 1 1 10 5 3 4 4 1 9 1 6 6 6 9	11.000 14 .571  GA Pct 2 .500 5 .200 2 .500 4 .500 8 .750 5 .1000 4 .250 14 .714 7 .714 8 .375 8 .500 2 .500 11 .500 10 .600 11 .545	0 0 0 0 0 0 0 0 0 0 0 0 0 0 0 0 0 0 0	0 FGA 0 0 0 0 0 0 0 0 0 0 0 0 0 0 0 0 0 0 0	.000 Pct .000 .000 .000 .000 .000 .000 .000 .0	0 7 FT 3 3 3 0 1 0 4 4 4 2 2 4 4 5 0 2 2 2 0 4 4 4 6 6	2 18 FTA 4 4 4 0 6 6 6 6 6 6 7 4 3 0 6 4 9 9 9 9 9 9 9 9 9 9 9 9 9 9 9 9 9 9	.000 .389 Pct .750 .000 .250 .000 .667 .400 1.000 .833 .000 .500 .667 .000 .667	2 10 0R 2 1 2 3 4 4 4 3 8 8 8 4 3 1 1 1 1 1 1 1 1 1 1 1 1 1 1 1 1 1 1	0 14 DR 5 5 6 6 6 8 8 8 1 4 6 6 4 2 4 3 3 4 6 6 0 6	2 24 Tot 7 6 8 9 12 12 4 12 14 8 5 5 4 4 5 7 1 11	1.7 1.7 Avg 7.0 6.5 7.0 7.5 8.4 9.0 8.3 8.8 9.3 9.2 8.8 8.5 7.9 7.9 7.4 7.6	1 0 0 0 18 0 PFF0 5 1 4 0 0 2 0 0 5 1 1 2 0 0 2 0 0 0 0 4 0 0 4 0 0 3 0 0 3 0 0 3 0 0 3 0 0 0 0	0 0 0 0 A 0 1 1 1 0 0 0 1 1 5 0 0 3 3 1 1 1 3 3 2 2 2 1 1 0 3 3	1 3 TO 1 0 4 2 2 1 3 3 1 4 4 4 2 2 1 3 3 3 2 2 4 4 5	1 0 111 Blk 1 3 3 3 3 1 4 1 1 5 2 0 3 3 3 2 2 3 3 4 3 3	0 1 Stil 0 0 0 0 0 0 0 1 2 1 0 0 1 0 0 0 0 0 0 0	2 23 Pts 5 5 2 5 12 14 6 6 22 14 11 8 4 20 2 16 16 24	1. <b>Av</b> 5. 5. 4. 4. 5. 7. 7. 8. 9. 9. 9. 9. 10. 10.
Is lowa State Total  2018-19 (at Tech) 2018-19 (at Tech) ZONAMAR.  EAST CAROLINA.  JIFROV.  PRAJRIE VEW  AND MORTH CONTROL  AND MORTH CONT		GS	6 95 Min DNP 16 16 19 30 27 33 27 34 36 36 37 32 36 38	1 8 FG F 1 1 1 2 6 5 1 1 10 5 3 4 4 1 9 1 6 6 6 9 8	11.000   14.571   GA Pct   2 .500   5 .200   2 .500   4 .500   8 .750   5 1.000   4 .274   7 .714   8 .375   8 .500   2 .500   11 .818   5 .600   11 .545   17 .529   13 .615	0 0 0 0 0 0 0 0 0 0 0 0 0 0 0 0 0 0 0	0 FGA 0 0 0 0 0 0 0 0 0 0 0 0 0 0 0 0 0 0 0	.000 Pct .000 .000 .000 .000 .000 .000 .000 .0	0 7 FT 3 3 3 0 0 1 0 4 4 2 2 4 5 0 0 2 2 2 0 0 4 4 6 6 0 0	2 18 FTA 4 4 0 6 6 6 5 4 6 0 4 3 0 6 4 9 0 6 6 0 0 0 0 0 0 0 0 0 0 0 0 0 0 0 0	.000 .389 Pct .750 .000 .250 .000 .667 .400 1.000 .833 .000 .667 .000 .667	2 10 0R 2 1 2 3 4 4 4 3 8 8 8 4 1 1 1 1 1 1 1 1 1 1 1 1 1 1 1 1	0 14 DR 5 5 6 6 6 8 8 8 1 4 4 6 6 4 2 4 4 3 3 4 4 6 6 7	2 24 Tot 7 6 8 9 12 12 4 12 14 8 5 5 4 4 5 7 1 11 10	1.7 1.7 Avg 7.0 6.5 7.0 7.5 8.4 9.0 8.3 8.8 9.3 9.2 8.8 8.5 7.9 7.9 7.4 7.6 7.8	1 0 0 0 0 18 0 PFF0 5 1 4 0 0 2 0 0 5 1 1 2 0 0 2 0 0 0 4 0 0 4 0 0 0 3 3 0 0 3 0 0 3 0 0 3 0 0 0 0	0 0 0 0 A 0 1 1 1 0 0 0 1 1 5 0 0 3 3 1 1 1 3 3 2 2 2 1 0 3 3 0 0	1 3 TO 1 0 4 2 2 1 3 3 3 2 2 2 4 4 5 3 3	1 0 111 Blk 1 3 3 3 3 1 4 4 1 5 2 0 0 3 3 3 2 2 3 3 4 3 1 1	0 1 Stl 0 0 0 0 0 0 1 2 1 0 0 0 1 1 0 0 0 0 0 0	2 23  Pts  5 5 2 5 12 14 6 6 22 14 11 8 4 20 2 16 16 16	1. <b>Av</b> 5. 5. 4. 4. 5. 7. 7. 8. 9. 9. 9. 9. 10. 10. 11.
Is lowa State Total  2018-19 (at Tech)		GS	6 95 Min DNP 16 16 19 30 27 33 44 34 36 19 23 35 36 37 32 36 38 20	1 8 FG F 1 1 1 2 6 5 1 10 5 3 4 1 1 9 1 6 6 6 9 8 2 2	11.000 14 .571  GA Pct 2 .500 5 .200 2 .500 5 .51.000 4 .250 14 .714 7 .714 8 .375 2 .500 11 .818 8 .500 11 .600 11 .600 11 .500 11 .500 11 .500 11 .500 11 .500 11 .500 11 .500	0 0 0 0 0 0 0 0 0 0 0 0 0 0 0 0 0 0 0	0 FGA 0 0 0 0 0 0 0 0 0 0 0 0 0 0 0 0 0 0 0	.000 Pct .000 .000 .000 .000 .000 .000 .000 .0	0 7 FT 3 3 3 0 0 1 0 4 4 4 2 2 2 0 0 4 4 6 6 0 0 0	2 18 FTA 4 4 4 0 6 6 6 5 4 6 0 4 3 0 6 6 1 1 1 1 1 1 1 1 1 1 1 1 1 1 1 1 1	.000 .389 Pct .750 .000 .250 .000 .667 .400 .833 .000 .667 .000 .667 .000 .667 .000	2 10 0R 2 1 2 3 4 4 4 3 8 8 8 4 4 3 1 1 1 1 1 1 1 1 1 1 1 1 1 1 1 1 1	0 14 DR 5 5 6 6 6 8 8 8 1 4 4 6 6 4 2 4 4 3 3 4 4 6 6 7 1	2 24 Tot 7 66 88 99 12 12 4 4 12 14 8 5 5 7 1 11 11 10 2	1.7 1.7 Avg 7.0 6.5 7.0 7.5 8.4 9.0 8.3 8.8 9.3 9.2 8.8 8.5 7.9 7.9 7.4 7.6 7.8 7.5	1 0 0 0 0 18 0 PFF0 5 1 4 0 0 2 0 0 0 0 0 0 4 0 0 4 0 0 3 0 0 3 0 0 5 1 1	0 0 0 0 0 0 1 1 1 1 0 0 0 1 1 5 0 0 3 3 1 1 1 3 2 2 2 1 1 0 0 3 3 0 1 1	1 3 TO 1 0 4 2 1 3 3 1 4 4 4 2 2 1 3 3 3 2 2 4 4 5 5 3 3 1	1 0 111 Blk 1 3 3 3 3 1 4 4 1 5 2 0 0 3 3 3 2 2 3 3 4 4 3 3 1 1 1	0 1 Stl 0 0 0 0 0 0 0 1 1 2 1 0 0 0 1 1 0 0 0 0	2 23 Pts 5 5 2 5 12 14 6 6 22 14 11 8 8 4 20 2 16 16 24 16	1. <b>Av</b> 5. 5. 4. 4. 5. 7. 7. 8. 9. 9. 9. 9. 9. 10.
Is lowa State Total  2018-19 (at Tech)  LAMAR  LAMAR  LAMAR  LATEGORIUM  JITFOV.  AT CAPOLIUM  JITFOV.  AT Northwestern  Is St. John's  ROTHORNER  ROTHORNER  LORIDA ASM  SAPDNER-WEBB  LA MAGRESS  SEORGIA  LAMAGRESS  SEORGIA  WAKE FOREST  WAKE FOREST  WIS URSTATE  WAKE FOREST  URS WINATECH  at Clemson  LOUISVILLE  MOTHE DAME  at OLD WEB  AT DE LORIDA  LOUISVILLE  MOTHE DAME  AT DE LORIDA  L	Date 11/9/18 11/9/18 11/9/18 11/9/18 11/9/18 11/9/18 11/9/18 11/9/18 11/9/18 11/9/18 11/9/18 11/9/18 11/9/18 11/9/18 11/9/9/8 11/9/9/8 11/9/9/8 11/9/9/8 11/9/9/8 11/9/9/9 11/9/9 11/9 11	GS	6 95 Min DNP 16 16 19 30 27 33 27 34 36 36 37 32 36 38	1 8 FG F 1 1 1 2 6 5 1 1 10 5 3 4 4 1 9 1 6 6 6 9 8	11.000   14.571   GA Pct   2 .500   5 .200   2 .500   4 .500   8 .750   5 1.000   4 .274   7 .714   8 .375   8 .500   2 .500   11 .818   5 .600   11 .545   17 .529   13 .615	0 0 0 0 0 0 0 0 0 0 0 0 0 0 0 0 0 0 0	0 FGA 0 0 0 0 0 0 0 0 0 0 0 0 0 0 0 0 0 0 0	.000 Pct .000 .000 .000 .000 .000 .000 .000 .0	0 7 FT 3 3 3 0 0 1 0 4 4 2 2 4 5 0 0 2 2 2 0 0 4 4 6 6 0 0	2 18 FTA 4 4 4 0 6 6 6 5 4 4 6 0 4 3 0 6 6 1 1 1 1 1 1 1 1 1 1 1 1 1 1 1 1 1	.000 .389 Pct .750 .000 .250 .000 .667 .400 .500 .667 .000 .667 .000 .667 .000	2 10 0R 2 1 2 3 4 4 4 3 8 8 8 4 3 1 1 1 1 1 1 1 1 1 1 1 1 1 1 1 1 1 1	0 14 DR 5 5 6 6 6 8 8 8 1 4 4 6 6 4 2 4 4 3 3 4 4 6 6 7	2 24 Tot 7 6 8 9 12 12 4 12 14 8 5 5 4 4 5 7 1 11 10	1.7 1.7 Avg 7.0 6.5 7.0 7.5 8.4 9.0 8.3 8.8 9.3 9.2 8.8 8.5 7.9 7.9 7.4 7.6 7.8	1 0 0 0 0 18 0 PFF0 5 1 4 0 0 2 0 0 5 1 1 2 0 0 2 0 0 0 4 0 0 4 0 0 0 3 3 0 0 3 0 0 3 0 0 3 0 0 0 0	0 0 0 0 A 0 1 1 1 0 0 0 1 1 5 0 0 3 3 1 1 1 3 3 2 2 2 1 0 3 3 0 0	1 3 TO 1 0 4 2 2 1 3 3 3 2 2 2 4 4 5 3 3	1 0 111 Blk 1 3 3 3 3 1 4 4 1 5 2 0 0 3 3 3 2 2 3 3 4 3 1 1	0 1 Stl 0 0 0 0 0 0 1 2 1 0 0 0 1 1 0 0 0 0 0 0	2 23  Pts  5 5 2 5 12 14 6 6 22 14 4 11 8 8 4 4 20 2 16 16 24 16 4	1. <b>Av</b> 5. 5. 4. 4. 5. 7. 7. 8. 9. 9. 9. 9. 10. 11. 10.
is lowa State Total  2018-19 (at Tech)  AMMA  AMMA  To It Tennessee  EAST CAROLINA  JITRIO  FRAIRE VIEW  at Northwestern  is St. John's  LORIDA ASM  BARDINER-WEBB  LA Kriarsas  GEORGIA  GEORGIA  SECORGIA  CHORIDA ASM  ANAE FOREST  JIRGINA TECH  at Syracuse  at Oldrison  OLUSVILLE  NOTRE DAME  at Florida State	Date 11/9/18 11/9/18 11/9/18 11/9/18 11/9/18 11/9/18 11/9/18 11/9/18 11/9/18 11/2/19	GS	6 95 Min DNP 16 16 19 30 27 33 34 34 36 35 36 37 32 36 38 20 34	1 8 FG F 1 1 1 2 6 5 1 10 5 3 4 1 1 9 1 6 6 6 9 8 2 3	11.000 14 .571  GA Pct 2 .500 5 .200 2 .500 4 .500 8 .750 14 .714 7 .714 8 .375 8 .500 11 .545 5 .200 10 .600 11 .545 5 .400 6 .500	3FG   0	0 FGA 0 0 0 0 0 0 0 0 0 0 0 0 0 0 0 0 0 0 0	.000 Pct .000 .000 .000 .000 .000 .000 .000 .0	0 7 FT 3 3 3 0 0 1 1 0 4 4 4 5 5 0 2 2 2 0 0 4 4 4 6 6 0 0 0 1 1	2 18 FTA 4 4 4 0 6 6 6 5 4 4 6 0 6 6 6 6 7 1 1 1 1 1 1 1 1 1 1 1 1 1 1 1	.000 .389 Pct .750 .000 .250 .000 .667 .400 1.000 .667 .000 .667 .000 .667 .000 .667	2 10 0R 2 1 2 3 4 4 4 3 8 8 8 4 4 3 1 1 1 1 1 1 1 1 1 1 1 1 1 1 1 1 1	0 14 DR 5 5 6 6 6 8 8 8 1 4 6 6 4 2 2 4 4 3 3 4 6 6 0 6 6 7 1 1 4	2 24 Tot  7 66 8 8 9 12 12 4 12 14 8 5 5 7 1 11 10 2 6	1.7 1.7 Avg 7.0 6.5 7.0 7.5 8.4 9.0 8.3 8.8 9.3 9.2 8.8 8.5 7.9 7.4 7.6 7.8 7.5 7.4	1 0 0 0 0 18 0 PFF0 5 1 4 0 0 2 0 0 0 0 4 0 0 0 2 0 0 0 0 3 0 0 3 0 0 5 1 1 3 0 0 5 1 1 3 0 0 0 0 0 0 0 0 0 0 0 0 0 0 0 0 0	0 0 0 0 0 1 1 0 0 0 1 1 3 2 2 1 1 0 0 3 3 0 1 1 2	1 3 TO 1 0 4 2 2 1 3 3 3 2 2 4 4 5 5 3 3 1 2	1 0 111 Blk 1 3 3 3 3 1 4 4 1 5 2 0 3 3 3 2 2 3 3 4 4 3 3 1 1 1 1 1	0 1 Stl 0 0 0 0 0 0 1 2 1 0 0 0 0 0 0 0 0 0 0 0	2 23  Pts  5 5 2 5 12 14 6 6 22 14 11 8 4 20 2 16 16 24 16 4 7	1. <b>Av</b> 5. 5. 4. 4. 5. 7. 7. 8. 9. 9. 9. 9. 10. 10. 10. 10.
Is lowa State Total  2018-19 (at Tech)  AMAR  at Tennessee  AST CAROLINA  JIFROV  PRAIRE VEW  at Northwestern  is St. John's.  R. ORDA ASM  SAEDNIER-WEB  at Arkansas.  ECORGIA  WAKE FOREST  WAKE FOREST  WAKE FOREST  WAKE FOREST  WOTHER LINE  USC UPSTATE  WAKE FOREST  WOTHER LINE  THER LINE  WAKE FOREST  WOTHER LINE  THER LINE  WAKE FOREST  WOTHER LINE  THER LINE  THER LINE  WAKE FOREST  WAKE		GS	6 95  Min DNP 16 16 19 30 27 33 27 34 34 36 35 36 37 32 36 38 20 34 20	1 8 FG F F 1 1 1 1 2 2 6 6 5 1 1 10 5 3 3 4 4 1 9 9 1 6 6 6 9 9 8 2 2 3 2 2	11.000  14 .571  GA Pct  2 .500 5 .200 4 .505 5 .200 4 .505 5 .1000 4 .250 14 .714 8 .375 8 .500 10 .600 11 .545 17 .529 10 .600 11 .545 17 .529 18 .600 10 .6	3FG   0	0 FGA 0 0 0 0 0 0 0 0 0 0 0 0 0 0 0 0 0 0 0	.000 Pct .000 .000 .000 .000 .000 .000 .000 .0	0 7 FT 3 3 3 0 0 1 1 0 4 4 4 5 5 0 0 2 2 2 0 0 4 4 4 6 6 0 0 0 1 1 1 1	2 18 FTA 4 4 4 0 0 6 6 6 5 4 6 0 0 4 3 0 0 6 4 9 0 0 1 1 1 1 1 1 1 1 1 1 1 1 1 1 1 1 1	.000 .389 Pct .750 .000 .250 .000 .667 .400 1.000 .667 .000 .667 .000 .667 .000 .667	2 10 OR 2 1 2 3 4 4 4 3 3 8 8 4 4 3 3 1 1 1 1 5 3 3 1 2 2 2	0 14 DR 5 5 6 6 6 8 8 8 1 4 6 6 4 2 2 4 4 3 3 4 6 6 0 6 6 7 1 1 4 2	2 24 Tot 7 6 8 9 12 12 4 12 14 8 8 5 5 4 4 5 7 7 1 11 10 2 6 6 4	1.7 1.7 Awg 7.0 6.5 7.0 7.5 8.4 9.0 8.3 8.8 9.3 9.2 8.8 8.5 8.2 7.9 7.4 7.6 7.8 7.5 7.4 7.2	1 0 0 0 0 18 0 PFF0 5 1 1 4 0 0 2 0 0 3 0 0 5 1 1 2 0 0 2 0 0 0 4 0 0 4 0 0 3 3 0 3 3 0 3 5 1 3 0 4 0 0	0 0 0 0 0 A 0 1 1 1 0 0 0 1 1 5 0 0 3 3 1 1 1 3 3 2 2 2 1 1 0 0 3 3 0 0 1 1 2 0 0	1 3 TO 1 0 4 2 2 1 3 3 3 2 2 2 4 4 5 5 3 3 1 2 2 2	1 0 11 Blk 1 3 3 3 3 1 4 1 5 2 0 3 3 3 2 3 4 4 3 1 1 1 0 0	0 1 Stl 0 0 0 0 0 0 1 2 1 1 0 0 0 1 3 0 0 0 0 0 0 2	2 23  Pts  5 5 2 5 12 14 6 6 22 14 11 8 4 20 2 16 16 4 7 5	1. <b>AN</b> 5. 5. 4. 4. 5. 7. 7. 8. 9. 9. 9. 10. 10. 10. 10. 10. 10.
Is lowa State Total  2018-19 (at Tech)  LAMAR  LAMAR  21 Frenesse  LAST CAROLINA  JITROV.  AT STATE CAROLINA  JITROV.  AT STATE  AT STATE  AS STATE  JITROV.  AS STATE  JITROV.  AS STATE  JITROV.  JITROV.  AS STATE  JITROV.  JITROV.  AS STATE  JITROV.  JITROV.  JITROV.  AS STATE  JITROV.  JI	Date 119/918 1119/918 1119/918 1119/918 111/3/18 11/13/18 11/13/18 11/13/18 11/13/18 11/13/18 11/13/18 11/13/18 11/13/18 11/13/18 11/13/18 11/13/19 11/13/18	GS	6 95 Min DNP 16 16 19 30 27 33 27 34 34 36 19 23 36 36 38 20 34 20 31	1 8 FG F 1 1 1 1 2 6 6 5 1 1 10 5 3 3 4 4 1 9 9 1 6 6 6 9 8 2 3 3 2 3	11.000  14 .571  GA Pct  2 .500 5 .200 2 .500 4 .500 5 .1000 4 .250 5 .1000 4 .250 6 .500 11 .818 8 .500 2 .500 11 .604 15 .500 10 .604 17 .529 13 .615 5 .400 6 .500 6 .500 6 .500 9 .333	0 0 0 0 0 0 0 0 0 0 0 0 0 0 0 0 0 0 0	0 FGA 0 0 0 0 0 0 0 0 0 0 0 0 0 0 0 0 0 0 0	.000 Pct .000 .000 .000 .000 .000 .000 .000 .0	0 7 FT 3 3 3 0 0 1 1 0 4 4 4 2 2 4 4 5 0 0 2 2 2 0 0 4 4 6 6 0 0 0 1 1 7 7	2 18 FTA 4 4 4 0 0 6 6 6 5 4 6 0 0 4 3 0 0 6 4 7 9 0 1 1 1 1 1 1 1 1 1 1 1 1 1 1 1 1 1 1	.000 .389 Pct .750 .000 .667 .600 .667 .000 .667 .000 .667 .000 .667 .000 .667 .000 .700 .7	2 10 OR 2 1 2 3 4 4 4 3 3 8 8 4 4 3 3 1 1 1 1 1 5 3 3 1 2 2 2 2	0 14 DR 5 5 6 6 6 8 8 8 1 4 6 6 4 2 2 4 3 3 4 6 6 0 6 6 7 1 4 4 2 6	2 24 Tot 7 6 8 9 12 12 4 12 14 8 8 5 5 4 4 5 7 7 1 11 10 2 6 6 4 8 8	1.7 1.7 Awg 7.0 6.5 7.0 7.5 8.4 9.0 8.3 8.8 9.3 9.2 8.8 8.5 8.2 7.9 7.4 7.6 7.8 7.5 7.4 7.2 7.3	1 0 0 0 18 0 PFF0 5 1 4 0 0 0 0 5 1 1 2 0 0 0 0 0 0 4 0 0 0 3 3 0 0 3 3 0 0 5 5 1 1 0 0 0 0 0 0 0 0 0 0 0 0 0 0	0 0 0 0 0 1 1 1 0 0 0 1 1 5 0 0 3 3 1 1 1 3 2 2 2 1 1 0 0 3 0 0 1 2 0 0 0 0	1 1 0 4 4 2 2 1 1 3 3 3 2 2 2 4 4 5 5 3 3 1 2 2 2 3 3	1 0 111 Blk 1 3 3 3 3 3 1 4 4 1 5 5 2 0 3 3 3 2 2 3 3 4 4 3 3 1 1 1 1 0 7	0 1 Stil 0 0 0 0 0 0 1 2 1 0 0 0 0 0 0 0 0 0 0 0	2 23 Pts 5 5 2 5 12 14 6 6 22 14 11 8 4 20 2 16 16 6 4 7 5 13	1. <b>A</b> N 5. 5. 5. 4. 4. 5. 7. 7. 8. 9. 9. 9. 9. 10. 10. 10. 10. 10. 10. 10. 10.
is lows State	Date 11/9/18 11/9/18 11/9/18 11/9/18 11/13/18 11/13/18 11/13/18 11/13/18 12/14 11/28/18 12/14	GS	6 95 Min DNP 16 16 19 30 27 33 27 34 34 36 19 23 36 36 37 32 36 38 20 34 20 31 33	1 8 FG F 1 1 1 2 6 5 5 1 100 5 3 4 4 1 9 9 1 6 6 6 9 8 8 2 2 3 3 4 4	11.000  14 .571  GA Pct  2 .500  5 .200  2 .500  8 .750  5 1.000  8 .750  5 1.000  4 .550  6 .500  6 .500  6 .500  6 .500  6 .500  6 .500  6 .500  7 .571	0 0 0 0 0 0 0 0 0 0 0 0 0 0 0 0 0 0 0	0 FGA 0 0 0 0 0 0 0 0 0 0 0 0 0 0 0 0 0 0 0	.000 Pct .000 .000 .000 .000 .000 .000 .000 .0	0 7 FT 3 3 3 0 0 1 1 0 4 4 4 2 2 4 4 5 0 0 2 2 2 0 0 4 4 4 6 6 0 0 0 1 1 1 7 7 1 1	2 18 FTA 4 4 4 0 0 6 6 6 5 4 6 0 0 6 6 4 9 9 0 1 1 1 1 1 1 1 1 1 1 1 1 1 1 1 1 1	.000 .389 Pct .750 .000 .250 .000 .667 .400 .667 .000 .667 .000 .667 .000 .667 .000 .333 .000 .333	2 10 OR 2 1 2 3 4 4 4 3 8 8 4 4 3 1 1 1 1 5 3 1 1 2 2 2 5 5	0 14 DR 5 5 6 6 6 8 8 8 1 4 6 6 4 4 2 2 4 4 3 3 4 4 6 6 7 1 1 4 2 6 7	2 24 Tot 7 6 8 9 12 12 4 12 14 8 5 5 7 7 1 11 10 2 6 6 4 8 12	1.7 1.7 Avg 7.0 6.5 7.0 7.5 8.4 9.0 8.3 8.8 9.3 9.2 8.8 8.5 7.9 7.4 7.6 7.8 7.5 7.4 7.5 7.5 7.5	1 0 0 0 0 18 0 PFF0 5 1 4 0 0 0 0 5 1 1 2 0 0 2 0 0 0 0 0 0 0 0 0 0 0 0 0 0	0 0 0 0 1 1 1 0 0 0 1 1 3 2 2 2 1 0 0 3 3 0 1 2 0 0 0 1 1	1 0 1 0 4 2 1 1 3 3 3 2 2 4 4 5 5 3 3 1 2 2 2 3 3 4	1 0 11 Blk 1 3 3 3 3 1 1 4 4 1 5 5 2 0 0 3 3 3 2 2 3 3 4 4 3 3 1 1 1 1 0 0 7 7 4	0 1 Stil 0 0 0 0 0 0 1 2 1 1 0 0 0 0 0 0 0 0 0 0	2 23 Pts 5 5 2 5 12 14 6 6 22 14 11 8 4 20 2 16 16 6 4 7 7 5 13 9	1. <b>Av</b> 5. 5. 4. 4. 5. 7. 7. 8. 9. 9. 9. 9. 10. 10. 10. 10. 10.
is lows State.  Total  2018-19 (at Tech)		GS	6 95 Min DNP 16 16 19 30 27 34 34 36 36 37 32 36 38 20 31 33 36	1 8 FG F 1 1 1 1 2 6 5 1 1 10 5 3 4 4 1 9 9 8 2 2 3 2 4 5 5	11.000  14.571  GA Pct  2 500  2 500  2 500  4 500  5 51.000  14 714  7 714  8 375  5100  10 600  11 545  520  10 60  6 500  6 333  9 333  9 333	0 0 0 0 0 0 0 0 0 0 0 0 0 0 0 0 0 0 0	0 FGA 0 0 0 0 0 0 0 0 0 0 0 0 0 0 0 0 0 0 0	.000 Pct .000 .000 .000 .000 .000 .000 .000 .0	0 7 FT 3 3 3 0 0 1 1 0 0 4 4 4 2 2 4 4 5 5 0 0 2 2 2 0 0 4 4 4 6 6 0 0 0 1 1 1 7 7 1 5 5	2 18 FTA 4 4 4 0 0 6 6 6 5 4 6 0 0 6 6 4 9 9 0 1 1 1 1 1 1 1 1 1 1 1 1 1 1 1 1 1	.000 .389 Pct .750 .000 .250 .000 .667 .400 .500 .667 .000 .667 .000 .667 .000 .500 .000 .1.000 .000 .1.000 .333 .833	2 10 OR 2 1 2 3 4 4 4 3 8 8 4 4 3 1 1 1 1 5 3 1 1 2 2 2 5 5 5	0 14 DR 5 5 6 6 6 8 8 8 1 4 4 6 6 0 6 6 7 1 4 2 2 6 6 7 3	2 24 Tot 7 6 8 9 12 12 4 12 14 8 5 5 7 1 111 10 2 6 6 4 8 8 12 8	1.7 1.7 Avg 7.0 6.5 7.0 7.5 8.4 9.0 8.3 8.8 9.3 9.2 8.8 8.5 7.9 7.4 7.6 7.8 7.5 7.4 7.5 7.5 7.5 7.5	1 0 0 0 18 0 PFF0 5 1 4 0 0 2 0 0 3 0 0 2 0 0 0 4 0 0 4 0 0 3 3 0 0 3 3 0 0 5 1 1 3 0 0 4 0 0 4 0 0 4 0 0 4 0 0 4 0 0 0 0	0 0 0 0 0 1 1 1 0 0 0 1 1 3 2 2 2 1 0 0 3 3 0 1 1 2 2 0 0 0 1 3 3	0 1 3 TO 1 0 4 2 1 3 3 1 4 4 4 2 2 1 3 3 3 2 2 2 4 4 5 3 3 1 2 2 2 3 3 4 2 2	1 0 111 Blk 1 3 3 3 3 3 3 1 4 4 1 1 5 5 2 2 0 3 3 3 2 2 3 3 4 4 3 3 1 1 1 1 1 0 0 7 7 4 2 2 2 5 5	0 1 Stil 0 0 0 0 0 0 0 1 1 2 1 0 0 0 0 0 0 0 0 0	2 23 Pts 5 5 2 5 12 14 6 6 22 14 11 8 4 20 2 16 16 24 16 4 7 7 5 13 9 15	1. <b>Av</b> 5. 5. 4. 4. 5. 7. 7. 8. 9. 9. 9. 10. 10. 10. 10. 10. 10. 10. 10. 10.
is lowa State		GS	6 95 Min DNP 16 16 19 30 27 33 44 346 19 23 36 38 20 34 420 31 33 36 32 37 30	1 8 FG F 1 1 1 1 2 2 6 5 1 1 10 5 3 3 4 4 1 9 9 1 6 6 6 9 8 2 2 3 2 3 3 4 5 1	11.000  GA Pct  2 500  2 500  4 500  4 500  4 500  4 250  14 714  7 714  8 8 500  10 600  11 545  5 400  6 500  6 3333  7 571  8 625  6 600  1 000	0 0 0 0 0 0 0 0 0 0 0 0 0 0 0 0 0 0 0	0 FGA 0 0 0 0 0 0 0 0 0 0 0 0 0 0 0 0 0 0 0	.000 Pct .000 .000 .000 .000 .000 .000 .000 .0	0 7 FT 3 3 3 0 0 1 1 0 0 4 4 4 2 2 4 4 4 6 6 0 0 1 1 1 7 7 1 1 5 2 1 0 0	2 18 FTA 4 4 4 0 0 6 6 6 5 4 6 0 0 4 3 0 0 6 4 9 0 1 1 1 1 1 1 1 1 1 1 1 1 1 1 1 1 1 1	.000 .389 Pct .750 .000 .250 .000 .667 .400 .667 .000 .667 .000 .667 .000 .333 .833 .667 .500 .000 .000 .000 .000 .000 .000 .00	2 10 OR 2 1 2 2 3 3 4 4 4 3 3 8 8 8 4 4 3 3 1 1 1 1 1 5 5 3 3 1 2 2 2 2 5 5 5 1 0 0 0	0 14 DR 5 5 6 6 8 8 8 1 4 4 6 6 4 4 2 2 4 4 3 3 4 4 6 0 6 6 7 7 1 4 2 2 6 6 7 3 9 10 4	2 24 Tot 7 66 88 99 12 12 4 4 12 14 8 8 5 5 4 4 5 5 7 1 1 11 11 10 2 6 6 4 8 8 10 10 4 4 8 8 10 10 4	7.0 6.5 7.0 7.5 8.4 9.0 8.3 8.8 8.5 8.2 7.9 7.4 7.6 7.8 7.5 7.4 7.5 7.5 7.6 7.7	1 0 0 0 18 0 PFF0 5 1 4 0 0 2 0 0 3 0 0 0 0 0 0 0 0 0 0 0 0 0 0	0 0 0 0 0 1 1 1 1 0 0 0 1 1 5 0 0 3 3 1 1 1 3 2 2 2 1 1 0 0 3 3 1 1 2 2 0 0 1 1 3 3 1 1 2 1 1	1 3 3 TO 1 0 4 4 2 2 1 3 3 3 2 2 2 4 4 5 5 3 3 1 1 2 2 2 3 3 4 4 2 1 0 3 3	1 0 111 Blk 1 3 3 3 3 3 3 1 4 4 1 1 5 5 2 2 0 3 3 3 2 2 3 3 4 4 3 3 1 1 1 1 1 0 0 7 7 4 2 2 2 5 5 2	0 1 Stil 0 0 0 0 0 0 1 1 2 1 0 0 0 0 0 0 0 0 0 0	2 23 Pts 5 5 2 2 5 12 14 6 6 22 14 11 8 8 4 20 2 16 16 24 16 4 7 7 5 13 9 15 4 7 0	1. <b>AN</b> 5. 5. 7. 7. 8. 9. 9. 9. 9. 10. 10. 10. 10. 10. 10. 10. 10. 10. 10
is lowa State.  Total  2018-19 (at Tech)		GS	6 95 Min DNP 16 16 19 30 27 33 27 34 34 36 37 32 36 38 20 34 20 31 33 36 32 37 30 30 30	1 8 FG F F 1 1 1 2 2 6 5 5 1 100 5 3 3 4 4 1 9 9 1 6 6 6 9 9 8 2 2 3 3 4 4 5 1 3 3 0 4 4	11.000  44 .571  6A Pct  2 .500 20 .500 3 .500 4 .500 4 .250 6 .500 6 .333 9 .333 7 .500 6 .500 6 .333 9 .333 7 .500 6 .500 6 .333 9 .333 9 .333 9 .333 9 .333 9 .333 9 .333 9 .333	0 0 0 0 0 0 0 0 0 0 0 0 0 0 0 0 0 0 0	0 FGA 0 0 0 0 0 0 0 0 0 0 0 0 0 0 0 0 0 0 0	.000 Pct .000 .000 .000 .000 .000 .000 .000 .0	FT 3 3 3 0 1 1 0 4 4 4 2 2 4 4 4 6 6 0 0 1 1 1 7 7 1 5 2 2 1 0 0 3 3	2 18 FTA 4 4 4 0 0 6 6 6 5 5 4 4 6 6 0 0 4 4 3 3 0 6 6 4 1 1 1 1 1 1 1 1 1 1 1 1 1 1 1 1 1	.000 .389 Pct .750 .000 .000 .667 .400 .667 .000 .667 .000 .667 .000 .667 .000 .667 .000 .667 .000 .333 .667 .500 .000 1	2 10 OR 2 1 2 3 3 4 4 4 3 3 8 8 8 4 4 3 3 1 1 1 1 1 5 5 3 1 1 2 2 2 2 5 5 5 1 0 0 0 1	0 14 DR 5 5 6 6 6 8 8 8 1 4 4 6 6 0 6 6 7 1 4 4 2 2 6 6 7 3 9 9 10 4 6	2 24 Tot 7 66 8 8 9 12 12 4 12 4 14 8 5 5 7 7 1 11 10 2 6 4 8 8 10 10 4 7	7.0 6.5 7.0 7.5 8.4 9.0 8.8 8.8 9.3 9.2 8.8 8.5 7.9 7.4 7.6 7.8 7.5 7.4 7.5 7.5 7.6 7.5 7.6 7.5	1 0 0 0 18 0 PFF0 5 1 4 0 0 0 0 5 1 1 2 0 0 2 0 0 2 0 0 4 0 0 0 0 0 4 0 0 0 0	0 0 0 0 A 0 1 1 1 0 0 0 1 1 3 3 2 2 2 1 1 0 0 3 3 1 1 2 2 1 0 0 0 1 1 3 3 1 1 2 1 0 0 0 1 1 3 1 1 2 1 0 0 0 1 1 3 1 1 2 1 0 0 0 1 1 3 1 1 2 1 1 0 0 0 1 1 1 1 1 1 1 1 1 1 1 1	1 3 TO 1 0 4 4 2 2 1 3 3 3 2 2 2 4 4 5 5 3 3 1 1 2 2 2 3 3 4 4 2 2 1 0 0 3 0 0	1 0 111 Blk 1 3 3 3 3 3 1 1 4 4 1 1 5 2 2 0 3 3 3 2 2 3 3 4 4 3 3 1 1 1 1 0 0 7 7 4 4 2 2 2 5 5 2 0 0	0 1 Stil 0 0 0 0 0 0 0 1 1 2 1 0 0 0 0 0 0 0 0 0	2 23  Pts  5 5 2 5 12 14 6 6 22 14 11 8 4 20 2 16 16 4 7 7 5 13 9 15 4 7 0 11	1. <b>A</b> v. 5. 5. 5. 4. 4. 5. 7. 7. 8. 9. 9. 9. 9. 10. 10. 10. 10. 10. 10. 10. 9. 9.
is lows State.  Total  2018-19 (at Tech)		GS	6 95 Min DNP 16 16 19 30 27 33 35 36 37 32 36 38 32 33 36 32 37 30 30 37	1 8 FG F F 1 1 1 2 2 6 5 5 1 1 1 0 5 3 4 4 1 9 9 1 6 6 6 9 8 2 2 3 2 4 5 5 1 3 0 0 4 8 8	11.000 14 .571 6A Pct 2 .500 5 .200 2 .500 4 .500 5 .1000 4 .500 5 .1000 6 .500	0 0 0 0 0 0 0 0 0 0 0 0 0 0 0 0 0 0 0	0 0 0 0 0 0 0 0 0 0 0 0 0 0 0 0 0 0 0	.000 Pct .000 .000 .000 .000 .000 .000 .000 .0	FT 3 3 3 0 1 1 0 0 4 4 4 5 5 0 0 2 2 2 0 0 4 4 4 6 6 0 0 0 1 1 1 7 7 1 5 2 2 1 1 0 0 3 3 2	2 18 FTA 4 4 4 0 6 6 6 5 4 4 6 0 0 6 6 6 5 1 1 1 1 1 1 1 1 1 1 1 1 1 1 1 1	.000 .389 Pct .750 .000 .667 .667 .400 .500 .667 .000 .667 .000 .667 .000 .667 .000 .667 .000 .667 .000 .1.000 .333 .833 .833 .667 .500 .000 1.0	2 10 OR 2 1 2 3 3 4 4 4 3 3 8 8 8 4 4 3 3 1 1 1 1 1 5 5 3 1 1 2 2 2 2 5 5 5 1 0 0 0 1 3 3	0 14 DR 5 5 6 6 6 8 8 8 1 4 4 6 6 6 7 7 1 4 4 2 2 6 6 7 3 3 9 10 4 6 6 6	2 24 Tot 7 6 8 9 12 12 4 12 14 8 5 5 7 7 1 11 10 2 6 6 4 8 8 12 8 10 10 0 4 7 9	7.0 6.5 7.0 8.4 9.0 8.8 9.3 9.2 8.8 8.5 7.9 7.4 7.6 7.8 7.5 7.4 7.5 7.5 7.5 7.5 7.6 7.5 7.6	1 0 0 0 18 0 PFF0 5 1 1 4 0 0 0 0 5 1 1 2 0 0 0 0 0 0 0 0 0 0 0 0 0 0 0 0 0	0 0 0 0 A 0 1 1 1 0 0 0 1 1 3 3 0 0 1 1 2 0 0 0 1 1 3 3 1 1 2 1 1 0 0 2	1 0 1 0 4 2 2 1 1 3 3 3 2 2 2 4 4 5 3 3 1 1 2 2 2 3 3 4 4 2 2 1 1 0 0 3 0 0 2	1 0 111 Blk 1 3 3 3 3 3 1 4 4 1 5 2 2 0 3 3 3 2 2 3 3 4 4 3 1 1 1 1 0 0 7 7 4 4 2 2 5 5 2 0 0 1	0 1 Stil 0 0 0 0 0 0 0 0 1 1 2 1 0 0 0 0 0 0 0 0	2 23  Pts  5 5 2 5 12 14 6 6 22 14 11 8 4 20 2 16 6 16 24 17 5 13 9 15 4 7 7 0 0 11 18	1. 1. Au 5. 5. 5. 4. 4. 4. 5. 7. 7. 7. 8. 8. 9. 9. 9. 9. 9. 9. 9. 9. 9. 9. 9. 9. 10. 10. 10. 10. 10. 10. 10. 10. 10. 10
Is lowa State Total  Total  2018-19 (at Tech)  AMAR  Total  Total  Total  AMAR  Tarmasse  EAST CAROLINA  JIFROV.  PRAJRIE VEW  HI Northwestern  S. St. John's  ELORIDA ASM  BARDNIER-WEBB  ALA/HARRAS  GEORGIA  SECORGIA  SECORGIA  HORIDA STATE  HORIDA TECH  ALT STATE  HORIDA TECH  ALT STATE  HORIDA		GS	6 95 Min DNP 16 16 19 30 27 33 27 34 34 36 37 32 36 38 20 34 20 31 33 36 32 37 30 30 30	1 8 FG F F 1 1 1 2 2 6 5 5 1 100 5 3 3 4 4 1 9 9 1 6 6 6 9 9 8 2 2 3 3 4 4 5 1 3 3 0 4 4	11.000  44 .571  6A Pct  2 .500 20 .500 3 .500 4 .500 4 .250 6 .500 6 .333 9 .333 7 .500 6 .500 6 .333 9 .333 7 .500 6 .500 6 .333 9 .333 9 .333 9 .333 9 .333 9 .333 9 .333 9 .333	0 0 0 0 0 0 0 0 0 0 0 0 0 0 0 0 0 0 0	0 FGA 0 0 0 0 0 0 0 0 0 0 0 0 0 0 0 0 0 0 0	.000 Pct .000 .000 .000 .000 .000 .000 .000 .0	FT 3 3 3 0 1 1 0 4 4 4 2 2 4 4 4 6 6 0 0 1 1 1 7 7 1 5 2 2 1 0 0 3 3	2 18 FTA 4 4 4 0 6 6 6 5 4 4 6 0 0 6 6 6 5 1 1 1 1 1 1 1 1 1 1 1 1 1 1 1 1	.000 .389 Pct .750 .000 .000 .667 .400 .667 .000 .667 .000 .667 .000 .667 .000 .667 .000 .667 .000 .333 .667 .500 .000 1	2 10 OR 2 1 2 3 3 4 4 4 3 3 8 8 8 4 4 3 3 1 1 1 1 1 5 5 3 1 1 2 2 2 2 5 5 5 1 0 0 0 1	0 14 DR 5 5 6 6 6 8 8 8 1 4 4 6 6 0 6 6 7 1 4 4 2 2 6 6 7 3 9 9 10 4 6	2 24 Tot 7 66 8 8 9 12 12 4 12 4 14 8 5 5 7 7 1 11 10 2 6 4 8 8 10 10 4 7	7.0 6.5 7.0 7.5 8.4 9.0 8.8 8.8 9.3 9.2 8.8 8.5 7.9 7.4 7.6 7.8 7.5 7.4 7.5 7.5 7.6 7.5 7.6 7.5	1 0 0 0 18 0 PFF0 5 1 4 0 0 0 0 5 1 1 2 0 0 2 0 0 2 0 0 4 0 0 0 0 0 4 0 0 0 0	0 0 0 0 A 0 1 1 1 0 0 0 1 1 3 3 2 2 2 1 1 0 0 3 3 1 1 2 2 1 0 0 0 1 1 3 3 1 1 2 1 0 0 0 1 1 3 1 1 2 1 0 0 0 1 1 3 1 1 2 1 0 0 0 1 1 3 1 1 2 1 1 0 0 0 1 1 1 1 1 1 1 1 1 1 1 1	1 3 TO 1 0 4 4 2 2 1 3 3 3 2 2 2 4 4 5 5 3 3 1 1 2 2 2 3 3 4 4 2 2 1 0 0 3 0 0	1 0 111 Blk 1 3 3 3 3 3 1 1 4 4 1 1 5 2 2 0 3 3 3 2 2 3 3 4 4 3 3 1 1 1 1 0 0 7 7 4 4 2 2 2 5 5 2 0 0	0 1 Stil 0 0 0 0 0 0 0 1 1 2 1 0 0 0 0 0 0 0 0 0	2 23  Pts  5 5 2 5 12 14 6 6 22 14 11 8 4 20 2 16 16 4 7 7 5 13 9 15 4 7 0 11	1. <b>A</b> v. 5. 5. 5. 4. 4. 5. 7. 7. 8. 9. 9. 9. 9. 10. 10. 10. 10. 10. 10. 10. 9. 9.

# **EVAN COLE**Forward • 6-10 • 226 • Junior • Cumming, Ga. • South Forsyth HS

#### Conorol

Developing frontcourt player with varied skills who saw significant action late in the ACC season as a freshman, missed significant time as a sophomore due to an ankle injury and the flu ... Success comes from hard cutting offensively and crashing the glass at both ends of the floor ... Highly skilled player with good athleticism and shooting ability ... Able to play multiple positions and can be a difficult matchup for defender ... Originally signed a letter-of-intent to attend UNC-Wilmington, but received a release when the Seahawks coach, Kevin Keatts, left the school to become the head coach at NC State ... Stepson of former Yellow Jacket softball pitcher Jessica Sallinger Cole, a two-time All-American and three-time All-ACC performer from 2002-05



... She was inducted into the Georgia Tech Sports Hall of Fame in 2015 ... Middle of three boys ... Began playing basketball at age 6 ... Enjoys watching movies ... Majoring in business administration.

#### 2018-19

Made the starting lineup to start the season ... Missed seven of the next nine games recovering from a sprained left ankle suffered in game 2 at Tennessee ... Solid play off the bench after return from ankle injury - personal bests of 11 points against Kennesaw State, then 16 against USC Upstate, nine points against Wake Forest, eight at Syracuse, seven at Duke and FSU ... Saw his most extensive playing time since the season's first two games (14.5 mpg) until a run-in with the flu sidelined him for three more games ... 25-of-47 from the floor, 5.3 ppg, 3.0 rpg in those 12 games ... Did not play in the season's final three games.

#### 2017-18

Played in 24 games, averaging 13.8 minutes in those ... Played sparingly in ACC games before working himself back into Tech's rotation the last nine games ... Started Tech's last seven games, averaging 27.4 minutes, 5.7 points and 5.3 rebounds (16-32 FG, 4-9 on 3s) ... Scored a season-best 10 points with five rebounds and two assists in 21 minutes off the bench against Duke ... Scored eight points (3-4 FG) and a season-best seven rebounds in a season-high 35 minutes at Wake Forest, eight points with five boards at Clemson, seven points and five boards vs. NC State ... First career double-double (10/10) vs. Wake Forest in final regular-season game ... Showed promise in early-season games - 15 key minutes in win over Coppin State, grabbing season-high six rebounds and getting a key tip-in basket ... 22 minutes in Tech's opener against UCLA, scoring six points with two rebounds ... Seven points (3-5 FG) in 11 minutes against Texas-Rio Grande Valley.

#### **High School**


Forsyth County player of the year as a senior, two-time all-state and four-time all-region performer on the 6A and 7A level ... Averaged 20 points, 11 rebounds and three blocked shots per game as a senior for coach Scott Givens at South Forsyth High School, which made state playoff appearances in 2016 and 2017, the first back-to-back berths for the school since 2007-08 ... As a junior, he averaged 21 points, 11 rebounds and three blocks ... Finished his career No. 2 in career points at South Forsyth, despite missing 10 games his junior year, and No. 1 in blocked shots ... Named most valuable player in the GACA North-South All-Star Game following his senior year, hitting six three-point field goals and scoring 30 points with nine rebounds and four blocks, and the Forsyth/ Gwinnett all-star game ... Team captain three years.



CAREL	R SI	<u>AHS</u>	1169																						
Year	GP	GS	MP	Avg	FG	FGA	Pct	3FG 3	BFGA	Pct	FT	FTA	Pct.	Off	Def	Tot	Avg	PF	F0	Ast	T0	Blk	Stl	Pts	A۱
2017-18	24	7	332	13.8	29	63	.460	6	22	.273	13	26	.500	18	44	62	2.6	44	3	11	15	8	7	77	3
2018-19	18	3	221	12.3	26	60	.433	4	20	.200	18	26	.692	10	35	45	2.5	28	0	10	21	7	9	74	4
TOTAL	42	10	553	13.2	55	123	.447	10	40	000	01	Ε0	FOC	20	70	107	0.5	70	2	21	20	15	10	151	3
TOTAL	72	10	333	13.2	33	123	.447	10	42	.238	31	52	.596	28	79	107	2.5	72	3	21	36	15	16	131	
CAREL							.447	10	42	.238	31	52	.596		79	107	2.5	12	<u> </u>	21	30	15	10	131	
CARE							Pct		4Z BFGA	.238 Pct	FT	FTA	.596 Pct.	Off	Def	Tot	Avg		F0	Ast	T0	Blk	Stl	Pts	A
<b>CARE</b> Year	R SI	ATIS	TICS -	ACC (	GAM	ES													<b>FO</b> 3						ļ
	<b>G</b> P	/ATT/S	TICS -	ACC (	GAM	<b>F</b> GA	Pct	3FG 3	BFGA	Pct		FTA	Pct.	Off	Def	Tot	Avg	PF	F0 3 0			Blk		Pts	



CAREER ACC HIGHS
Points: 10, Duke 2/11/18 ; Wake Forest 3/3/18
Rebounds: 10, Wake Forest 3/3/18
Assists: 2, 7 times
Steals: 2, at Wake Forest 02/14/18; at Wake Forest 2/14/18
Blocks: 2, Wake Forest 1/5/19; Wake Forest 3/3/18
FG made: 4, Wake Forest 1/5/19; Wake Forest 3/3/18
FG attempts: 8, Wake Forest 3/3/18
3FG made: 2, at Clemson 2/24/18
3FG attempts: 4, Duke 2/11/18
FT made: 4, at Syracuse 1/12/19
FT attempts: 6, at Syracuse 1/12/19
Minutes: 36, Wake Forest 3/3/18



COLE GAME-	B)	Y-G	AN	ΙĒ	ST	41/6	ST	ICS				_											
2017-18Date	GS	Min	FG	FGA	Pct	3FG	FGA	Pct	FT	FTA	Pct	OR	DR	Tot	Avg	PFF	) /	TC	В	llk	Stl	Pts	Avg
vs UCLA11/11/17		22	1	3	.333	1	3	.333	3	4	.750	0	2	2	2.0	2	) (	) (	)	0	1	6	6.0
BETHUNE-COOKMAN 11/19/17		8	1	-1	1.000	0	0	.000	0	0	.000	0	0	0	1.0	2	) (			1	0	2	4.0
UTRGV11/22/17		11	3		.600	0	1	.000	1	3	.333	1	0	1	1.0		) (			0	0	7	5.0
NORTH TEXAS11/24/17		. 7	0	2	.000	0	1	.000	0	0	.000	0	0	0	0.8	0	) (	) (	)	0	0	0	3.8
NORTHWESTERN11/28/17		DNP																					
GRAMBLING STATE12/1/17		5 DND	0	0	.000	0	0	.000	0	2	.000	1	1	2	1.0	0	) (	) (	)	0	0	0	3.0
TENNESSEE		DNP DNP																					
at Wofford		18	1		.250	0	0	.000	2	0	1.000	0	4	4	1.5	3	) (	) 2	,	1	1	4	3.2
FLORIDA A&M12/17/17 at Georgia12/19/17		9	0		.200	0		.000	0		.000	0	2	2	1.6	3				0	0	0	2.7
WRIGHT STATE12/22/17		2	0	-	.000	0		.000	0	-	.000	0	0	0	1.4	0				0	0	0	2.4
COPPIN STATE12/27/17		15	1	-	.500	0			0	0		1	5	6	1.9	-	) (			0	0	2	2.3
at Notre Dame12/30/17		2	0		.000	0		.000	0	0	.000	0	0	0	1.7	0				0	0	0	2.1
MIAMI1/3/18		DNP			.000			.000	0	0	.000				1.7					0	0		L.1
YALE1/6/18		2	0	0	.000	0	0	.000	0	0	.000	0	0	0	1.5	0	) (	) 1		0	0	0	1.9
NOTRE DAME1/10/18		DNP	-	-		-			-	-		-	-			-				-	-	-	
at Pittsburgh 1/13/18		1	1	2	.500	0	1	.000	0	0	.000	1	0	1	1.5	0	) (	) (	)	0	0	2	1.9
VIRGINIA1/18/18		DNP																					
at North Carolina1/20/18		1	0	0	.000	0	0	.000	0	0	.000	0	0	0	1.4	0	) (	) (	)	0	0	0	1.8
at Florida State1/24/18		5	0	1	.000	0	0	.000	0	0	.000	1	1	2	1.4	1	) 1	1		0	0	0	1.6
CLEMSON1/28/18		DNP																					
SYRACUSE1/31/18		DNP																					
at Boston College2/4/18		3	0	- 1	.000	0	1	.000	0	0	.000	0	0	0	1.3	0	) (	) (	)	0	1	0	1.5
at Louisville2/8/18		8	2	3	.667	0	0	.000	0	0	.000	0	0	0	1.3	1	) (	) 1		0	0	4	1.7
DUKE2/11/18		21	3	7	.429	- 1	4	.250	3	4	.750	1	4	5	1.5	5	1 2	? (	)	1	0	10	2.2
at Wake Forest2/14/18	*	35	3		.750	- 1	2	.500	1	4	.250	0	7	7	1.8	1		. 1		1	2	8	2.5
VIRGINIA TECH2/17/18	*	20	2	3	.667	- 1	1	1.000	0	0	.000	1	2	3	1.8	5	1 (	) 1		0	0	5	2.6
at Virginia2/21/18		17	0		.000	0		.000	0		.000	0	2	2	1.9	3				0	0	0	2.5
at Clemson2/24/18		34	3		.500	2		.667	0	0	.000	2	3	5	2.0	5				1	1	8	2.8
NC STATE3/1/18	*	31	3	-	.600	0	-	.000	1		.250	3	2	5	2.1	3				1	0	7	3.0
WAKE FOREST3/3/18		36	4		.500	0		.000	2	3	.667	4	6	10	2.5	3				2	0	10	3.3
vs Boston College3/6/18		19	1	5	.200	0		.000	0	0	.000	2	3	5	2.6	3	) (	) 3	3	0	1	2	3.2
Totals	7	332	29	63	.460	6	22	.273	13	26	.500	18	44	62	2.6	44	3 11	15	i	8	7	77	3.2
2018-19Date	GS	Min		FGA	Pct	3FG	FGA	Pct	FT	FTA	Pct	OR	DR	Tot	Avg	44 PF F	) /	TC		ilk	StI	Pts	Avg
<b>2018-19Date</b> LAMAR	GS			FGA			FGA										) /	TC	) В	•			<b>Avg</b> 5.0
<b>2018-19</b>	GS	<b>Min</b> 16 12	FG	FGA 4	Pct	3FG	FGA 1	Pct	FT	FTA 4	Pct	OR	DR	Tot	Avg 2.0	PFF	) <i>I</i>	. TO	В	ilk	StI	Pts	Avg
<b>2018-19</b>	GS	Min 16 12 DNP	FG 1	FGA 4	Pct .250	3FG	FGA 1	Pct .000	FT 3	FTA 4	Pct .750	OR O	DR 2	Tot 2	Avg 2.0	PFF	) <i>I</i>	. TO	В	ilk 0	Stl 2	Pts 5	<b>Avg</b> 5.0
2018-19	GS	Min 16 12 DNP DNP	FG 1	FGA 4	Pct .250	3FG	FGA 1	Pct .000	FT 3	FTA 4	Pct .750	OR O	DR 2	Tot 2	Avg 2.0	PFF	) <i>I</i>	. TO	В	ilk 0	Stl 2	Pts 5	<b>Avg</b> 5.0
2018-19 Date LAMAR. 11/9/18 at Tennessee. 11/13/18 EAST CAROLINA 11/16/18 UTRGV. 11/21/18 PRAIRIE VIEW 11/23/18	GS	Min 16 12 DNP DNP DNP	FG 1	FGA 4	Pct .250	3FG	FGA 1	Pct .000	FT 3	FTA 4	Pct .750	OR O	DR 2	Tot 2	Avg 2.0	PFF	) <i>I</i>	. TO	В	ilk 0	Stl 2	Pts 5	<b>Avg</b> 5.0
2018-19	GS	Min 16 12 DNP DNP DNP DNP	FG 1	FGA 4	Pct .250	3FG	FGA 1	Pct .000	FT 3	FTA 4	Pct .750	OR O	DR 2	Tot 2	Avg 2.0	PFF	) <i>I</i>	. TO	В	ilk 0	Stl 2	Pts 5	<b>Avg</b> 5.0
2018-19. Date LAMAR 11/9/18 at Tennessee. 11/13/18 EAST CAROLINA. 11/16/18 UTRGV 11/22/18 at Northwestern. 11/28/18 vs St John's 12/1/18	GS	Min 16 12 DNP DNP DNP DNP DNP	<b>FG</b> 1 0	<b>FGA</b> 4 2	Pct .250 .000	3FG   0 0	F <b>GA</b> 1 1	Pct .000 .000	FT 3 0	<b>FTA</b> 4 0	Pct .750 .000	OR 0 0	DR 2 3	Tot 2 3	Avg 2.0 2.5	PF FI 1 2	) <i>I</i>	1 TO	) )		<b>Sti</b> 2 0	Pts 5 0	Avg 5.0 2.5
2018-19. Date LAMAR 11/9/18 at Tennessee. 11/13/18 EAST CAROLINA. 11/16/18 UTRGV. 11/21/18 PRA/RE VIEW 11/28/18 vs. St. John's 12/1/18 FLORIDA A&M 12/9/18	GS	Min 16 12 DNP DNP DNP DNP DNP DNP	<b>FG</b> 1 0	<b>FGA</b> 4 2	Pct .250 .000	3FG   0 0 0	FGA 1 1 0	Pct .000 .000	FT 3 0	<b>FTA</b> 4 0	Pct .750 .000	OR 0 0	DR 2 3	Tot 2 3	Avg 2.0 2.5	PFF 1 2 2	) / ) (	TO 1	) B		<b>Sti</b> 2 0	Pts 5 0	Avg 5.0 2.5
2018-19	GS	Min 16 12 DNP DNP DNP DNP DNP DNP 3	<b>FG</b> 1 0	<b>FGA</b> 4 2	Pct .250 .000	3FG   0 0	FGA 1 1 0	Pct .000 .000	FT 3 0	<b>FTA</b> 4 0	Pct .750 .000	OR 0 0	DR 2 3	Tot 2 3	Avg 2.0 2.5	PF FI 1 2	) / ) (	TO 1	) B		<b>Sti</b> 2 0	Pts 5 0	Avg 5.0 2.5
2018-19         Date           LAMAR         11/9/18           at Tennessee         11/13/18           EAST CAROLINA         11/16/18           UTRIGV         11/2/18           PRARIE VIEW         11/2/18           at Northwestern         11/2/8/18           vs. St. John's         12/1/18           FLORIDA A&M         12/9/18           GARDINER-WEBB         12/17/18           at Arkaress         12/19/18	GS	Min 16 12 DNP DNP DNP DNP DNP S 3 DNP	<b>FG</b> 1 0	<b>FGA</b> 4 2	Pct .250 .000	3FG   0 0 0	FGA 1 1 0	Pct .000 .000	FT 3 0	<b>FTA</b> 4 0	Pct .750 .000	OR 0 0	DR 2 3	Tot 2 3	Avg 2.0 2.5	PFF 1 2 2	) / ) (	TO 1	) B		<b>Sti</b> 2 0	Pts 5 0	Avg 5.0 2.5
2018-19. Date LAMAR 11/9/18 at Tennessee. 11/13/18 EAST CAROLINA. 11/16/18 UTRGV 11/21/18 PRARIE VIEW 11/23/18 at Northwestern. 11/28/18 vs St. John's 12/1/18 FLORIDA ABM. 12/9/18 GARDNER-WEBB 12/17/18 at Arkarrasa. 12/19/18 GEORGIA. 12/22/18	GS	Min 16 12 DNP DNP DNP DNP DNP DNP DNP DNP B 3 DNP DNP	<b>FG</b> 1 0	FGA 4 2	Pct .250 .000	3FG   0	FGA 1 1 0 0 0	Pct .000 .000	FT 3 0	<b>FTA</b> 4 0	Pct .750 .000	0R 0 0 0	DR 2 3	Tot 2 3 0 1	Avg 2.0 2.5	PF FI 1 2 0 0 0 0	) / / () () () () () () () () () () () () ()	1 TO 1 (	) B	1 0	\$tl 2 0 0 0 0 0	Pts 5 0	Avg 5.0 2.5 3.0 2.3
2018-19	GS	Min 16 12 DNP DNP DNP DNP DNP DNP DNP 13	<b>FG</b> 1 0	FGA 4 2 2 0 7	Pct .250 .000	3FG 0 0 0 0 1	FGA 1 1 0 0 0 3	Pct .000 .000	FT 3 0 0 4 0 0 0	FTA 4 0 0 0 0	Pct .750 .000	OR 0 0 0 0 0	DR 2 3 3 0 1 1 3	Tot 2 3 3 0 1 1 3	Avg 2.0 2.5 1.7 1.5	PFFI 1 2 0 0 0 0 0 0 0 0 0 0 0 0 0 0 0 0 0 0	) / / O ( ( ( ) ( ) ( ) ( ) ( ) ( ) ( ) ( ) (	1 TO 1 (	) B	1 0 0	\$tl 2 0 0 0 0 2	Pts 5 0 0 111	Avg 5.0 2.5 3.0 2.3
2018-19.	GS	Min 16 12 DNP DNP DNP DNP DNP DNP DNP 13 19	FG 1 0 0 0 0 5 6	FGA 4 2 2 0 7 8	Pct .250 .000 .000 .000 .714 .750	3FG   0 0 0 0 0 1 1 1 1	FGA 1 1 0 0 0 3 3 3	Pct .000 .000	FT 3 0 0 4 0 0 3	FTA 4 0 0 0 0 4	Pct .750 .000	0R 0 0 0 0 0 1	DR 2 3 3 0 1 1 3 4	Tot 2 3 0 1 1 3 5	Avg 2.0 2.5 1.7 1.5	PFFI 1 2 0 0 0 0 4	) / / · · · · · · · · · · · · · · · · ·	1 TO 1 1 TO 1 TO 1 TO 1 TO 1 TO 1 TO 1	) ) ) ) )	1 0 0 0	\$ti 2 0 0 0 0 0 0 0 0 0 0 0 0 0 0 0 0 0 0	Pts 5 0 11 16	Avg 5.0 2.5 3.0 2.3 4.0 6.0
2018-19	GS	Min 16 12 DNP DNP DNP DNP DNP DNP DNP 13 19 15	FG 1 0 0 0 0 5 6 4	FGA 4 2 2 0 7 8 5	Pct .250 .000 .000 .000 .000 .000 .000	3FG   0 0 0 0 0 1 1 1 1 1 1 1	FGA 1 1 0 0 0 3 3 2	Pct .000 .000 .000 .000 .000 .000 .000 .0	FT 3 0 0 4 0 0 3 0 0	FTA 4 0 0 4 0 0 4 0 0	Pct .750 .000	OR 0 0 0 0 1 0 0	DR 2 3 3 0 1 1 3 4 4 4	Tot 2 3 3 0 1 1 3 5 4	Avg 2.0 2.5 1.7 1.5 1.8 2.3 2.6	PFFI 1 2 0 0 0 0 0 4 4 4		( ( ( ( ( ( ( ( ( ( ( ( ( ( ( ( ( ( (	) B	1 0 0 0 2	\$ti 2 0 0 0 0 0 1 1	Pts 5 0 11 16 9	3.0 2.3 4.0 6.0 6.4
2018-19	GS	Min 16 12 DNP DNP DNP DNP DNP 13 15 6	FG 1 0 0 0 5 6 4 0 0	FGA 4 2 2 0 7 8 5 1	Pct .250 .000 .000 .000 .000 .000 .000 .000	3FG   0 0 0 0 0 0 0 0 0 0 0 0 0 0 0 0 0 0	FGA 1 1 0 0 0 3 3 2 1	Pct .000 .000 .000 .000 .000 .000 .000 .0	FT 3 0 0 0 3 0 0 0 0	### 4 0 0 0 0 4 0 0 0 0 0 0 0 0 0 0 0 0	Pct .750 .000 .000 .000 .000 .000 .000 .000	0R 0 0 0 1 0 0 0 0	DR 2 3 3 0 1 1 3 4 4 0 0	Tot 2 3 0 1 1 3 5 4 0 0	Avg 2.0 2.5 1.7 1.5 1.8 2.3 2.6 2.3	PF FI 1 2 0 0 0 0 0 4 4 1 1 1 1 1 1 1 1 1 1 1 1 1		( ( ( ( ( ( ( ( ( ( ( ( ( ( ( ( ( ( (	) B	1 0 0 2 0	\$ti 2 0 0 0 0 0 1 0 0 0 0 0 0 0 0 0 0 0 0 0	Pts 5 0 11 16 9 0	3.0 2.3 4.0 6.0 6.4 5.6
2018-19	GS	Min 16 12 DNP DNP DNP DNP DNP DNP DNP 13 15 6 20	FG 1 0 0 0 0 5 6 6 4 0 2	FGA 4 2 2 0 7 8 5 1 2	.000 .000 .714 .750 .800 .000	3FG   0	FGA 1 1 0 0 0 3 3 2 1 0	Pct .000 .000 .000 .000 .000 .000 .000 .0	FT 3 0 0 4 0 0 3 0 0 0 4 4	## 4 0 0 0 4 0 0 6	Pct .750 .000 .000 .000 .000 .000 .000 .000	0R 0 0 0 1 0 0 2	DR 2 3 3 0 1 1 3 4 4 4 0 6 6	Tot 2 3 3 0 1 1 3 5 4 0 8	Avg 2.0 2.5 1.7 1.5 1.8 2.3 2.6 2.3 2.9	PF FI 1 2 0 0 0 0 4 4 4 1 1 2 1 2 1 2 1 2 1 2 1 2 1 2 1 2		( ( ( ( ( ( ( ( ( ( ( ( ( ( ( ( ( ( (	) B	1 0 0 0 2 0 0	Stl 2 0 0 0 0 0 1 1 0 1 1 1 1 1 1 1 1 1 1 1	Pts 5 0 11 16 9 0 8	Avg 5.0 2.5 3.0 2.3 4.0 6.0 6.4 5.6 5.9
2018-19	GS	Min 16 12 DNP DNP DNP DNP DNP DNP 13 15 6 20 7	FG 1 0 0 0 0 5 6 6 4 0 2 0 0	FGA 4 2 2 0 7 8 5 1 2 2 2	.000 .000 .714 .750 .000 .000 .000 .000 .000	3FG   0	FGA 1 1 0 0 0 3 3 2 1 0 0	Pct .000 .000 .000 .000 .000 .000 .000 .0	FT 3 0 0 4 0 0 0 4 0 0	FTA 4 0 0 4 0 0 6 0 0 6 0	Pct .750 .000 .000 .000 .000 .000 .000 .000	0R 0 0 0 1 0 0 0 2 0 0	DR 2 3 3 0 1 1 3 4 4 4 0 6 6 1	Tot 2 3 0 1 1 3 5 4 0 8 1 1	Avg 2.0 2.5 1.7 1.5 1.8 2.3 2.6 2.3 2.9 2.7	PF FI 1 2 0 0 0 0 0 4 4 4 1 1 2 2 2 2		10 10 10 10 10 10 10 10 10 10 10 10 10 1	) B	1 0 0 0 0 0 0 0 0 0 0 0 0 0 0 0 0 0 0 0	Stl 2 0 0 0 0 0 1 0 0 1 0 0 1 0 0 0 0 1 0	Pts 5 0 11 16 9 0 8 0	Avg 5.0 2.5 3.0 2.3 4.0 6.4 5.6 5.9 5.3
2018-19	GS	Min 16 12 DNP DNP DNP DNP DNP DNP 13 15 6 20 7 23	FG 1 0 0 0 0 5 6 6 4 0 2 0 2 2	FGA 4 2 2 0 7 8 5 1 2 2 6	.000 .000 .000 .714 .750 .800 .000 .000 .333	3FG 1 0 0 0 0	FGA 1 1 0 0 0 2	Pct .000 .000 .000 .000 .000 .000 .000 .0	FT 3 0 0 4 0 0 0 0 0 0 0 0 0 0 0 0 0 0 0 0	FTA 4 0 0 4 0 0 6 0 2	Pct .750 .000 .000 .000 .000 .000 .000 .000	0R 0 0 0 1 0 0 0 2 0 0 0	DR 2 3 0 1 3 4 4 4 0 6 6 1 5	Tot 2 3 0 1 1 3 5 4 0 0 8 1 5	1.7 1.5 1.8 2.3 2.6 2.3 2.9 2.7 2.9	0 0 0 0 0 0 0 0 0 0 0 0 0 0 0 0 0 0 0	)	(C)	) B	1 0 0 0 0 0 0 0 0 0 0 0 0 0 0 0 0 0 0 0	Stl 2 0 0 0 0 1 0 1 0 1 1 0 1 1 0 1 1 0 1 1 0 1 1 0 1 1 0 1 1 1 0 1	Pts 5 0 11 16 9 0 8 0 4	3.0 2.3 4.0 6.4 5.6 5.9 5.3 5.2
2018-19	GS	Min 16 12 DNP DNP DNP DNP DNP DNP DNP 13 19 15 6 20 7 23 3	FG 1 0 0 0 0 5 6 6 4 0 2 2 0 0 2 0 0	FGA 4 2 2 0 7 8 5 1 2 2 6 0 0	.000 .000 .000 .714 .750 .800 .000 .000 .333 .000	3FG 1 0 0 0 0	FGA 1 1 0 0 0 2 0	Pct .000 .000 .000 .000 .000 .000 .000 .0	FT 3 0 0 4 0 0 0 0 0 0 0 0 0 0 0 0 0 0 0 0	FTA 4 0 0 4 0 0 6 0 2 0	Pct .750 .000 .000 .000 .000 .000 .000 .000	0R 0 0 0 1 0 0 0 0 0 0 0 0 0 0 0 0 0 0 0	DR 2 3 0 1 3 4 4 4 0 6 6 1 5 0	Tot 2 3 0 1 3 5 4 0 8 1 5 0	1.7 1.5 1.8 2.3 2.6 2.3 2.9 2.7 2.9 2.7	0 0 0 0 0 0 0 0 0 0 0 0 0 0 0 0 0 0 0	)	7 TO	) B	1 0 0 0 0 0 0 0 0 0 0 0 0 0 0 0 0 0 0 0	Stl 2 0 0 0 0 0 1 0 1 0 1 0 0 1 0 0 1 0 0 0 0 1 0	Pts 5 0 4 0 11 16 9 0 8 0 4 0	3.0 2.5 3.0 2.3 4.0 6.0 6.4 5.6 5.9 5.3 5.2 4.8
2018-19	GS	Min 16 12 DNP DNP DNP DNP DNP DNP 13 19 15 6 20 7 23 3 24	FG 1 0 0 0 0 5 6 6 4 0 0 2 0 0 3 3	FGA 4 2 2 0 7 8 5 1 2 2 6 0 7	Pct .250 .000 .000 .000 .000 .000 .000 .000	3FG 0 0 0 0 0 0 0 0 0 0 0 0 0 0 0 0 0 0 0	FGA 1 1 0 0 0 2 0 2 0 2	Pct .000 .000 .000 .000 .000 .000 .000 .0	FT 3 0 0 4 0 0 0 0 1 1	FTA 4 0 0 4 0 0 6 0 2 0 2	Pct .750 .000 .000 .000 .000 .000 .000 .000	0R 0 0 0 0 1 0 0 0 2 0 0 0 2	DR 2 3 0 1 1 3 4 4 0 6 6 1 5 0 2	Tot 2 3 3 0 1 1 3 5 4 0 8 8 1 5 0 0 4	1.7 1.5 1.8 2.3 2.6 2.3 2.9 2.7 2.9 2.7 2.8	0 0 0 0 0 0 0 0 0 0 0 0 0 0 0 0 0 0 0		7 TO 10 10 10 10 10 10 10 10 10 10 10 10 10	) B	1 0 0 0 0 0 0 0 1	Stl 2 0 0 0 0 0 1 0 1 0 1 0 1 0 1	Pts 5 0 4 0 11 16 9 0 8 8 0 4 0 7	3.0 2.3 4.0 6.0 6.4 5.6 5.9 5.3 5.2 4.8 4.9
2018-19	GS	Min 16 12 DNP DNP DNP DNP DNP DNP DNP 13 15 6 20 7 23 3 24 10	FG 1 0 0 0 0 0 5 6 6 4 0 2 0 0 2 0 3 1 1	FGA 4 2 2 0 7 8 5 1 2 2 6 6 0 7 2	Pct .250 .000 .000 .000 .000 .000 .000 .000	3FG 0 0 0 0 0 0 0 0 0 0 0 0 0 0 0 0 0 0 0	FGA 1 1 0 0 0 2 0 2 1	Pct .000 .000 .000 .000 .000 .000 .000 .0	FT 3 0 0 4 0 0 0 1 0 0 1 0 0 0 1 0 0 0 0 1 0	FTA 4 0 0 4 0 0 6 0 2 0 2 0 0	Pct .750 .000 .000 .000 .000 .000 .000 .000	0R 0 0 0 0 1 0 0 0 2 0 0 0 2 0 0	DR 2 3 0 1 3 4 4 4 0 6 6 1 5 0 2 2 2	Tot 2 3 3 0 1 1 3 5 4 4 0 8 8 1 5 0 0 4 4 2	2.0 2.5 1.7 1.5 1.8 2.3 2.6 2.3 2.9 2.7 2.9 2.7 2.8 2.7	PFFI 1 2 0 0 0 0 0 0 0 0 0 0 0 0 0 0 0 0 0 0		( TC 1 1 1 1 1 1 1 1 1 1 1 1 1 1 1 1 1 1	) B	1 0 0 0 0 0 0 1 1	Stil 2 0 0 0 0 0 1 0 1 0 1 0 0 1 0 0 1 0 0 1 0 0 1 0 0 1 0 0 1 0 0 0 0 1 0	Pts 5 0 0 4 0 0 8 0 0 4 0 7 2	3.0 2.3 4.0 6.0 6.4 5.6 5.9 5.3 5.2 4.8 4.9 4.7
2018-19	GS	Min 16 12 DNP DNP DNP DNP DNP DNP DNP 13 19 15 6 20 7 23 3 24 10 19	FG 1 0 0 0 0 0 0 0 0 0 0 0 0 0 0 0 0 0 0	FGA 4 2 2 0 7 8 5 1 2 2 6 0 7 2 5 5	Pct .250 .000 .000 .000 .000 .000 .000 .000	3FG   0 0 0 0 0 0 0 0 0 0 0 0 0 0 0 1 1	FGA 1 1 0 0 0 2 1 2	Pct .000 .000 .000 .000 .000 .000 .000 .0	FT 3 0 0 4 0 0 0 0 1 0 2 2	FTA 4 0 0 4 0 0 6 0 2 0 2 0 2	Pct .750 .000 .000 .000 .000 .000 .000 .000	0R 0 0 0 0 0 1 0 0 0 2 0 0 0 2 0 0 3	DR 2 3 0 1 3 4 4 4 0 0 6 6 1 5 0 2 2 2 0	Tot 2 3 3 0 1 1 3 5 4 4 0 8 1 5 0 4 4 2 2 3	2.0 2.5 1.7 1.5 1.8 2.3 2.6 2.3 2.9 2.7 2.9 2.7 2.8 2.7 2.7	PFFI 1 2 0 0 0 0 0 0 0 0 0 0 0 0 0 0 0 0 0 0		( TO 1 1 1 1 1 1 1 1 1 1 1 1 1 1 1 1 1 1	) B	1 0 0 0 0 0 1 1 1 1	Stil 2 0 0 0 0 0 1 0 1 0 0 1 0 0 0 0 0 0 0 0	Pts 5 0 0 4 0 0 8 0 0 4 0 0 7 2 7	3.0 2.5 3.0 2.3 4.0 6.0 6.4 5.6 5.9 5.3 5.2 4.8 4.9 4.7 4.9
2018-19	GS	Min 16 12 DNP DNP DNP DNP DNP 13 19 15 6 20 7 23 3 24 10 19 13	FG 1 0 0 0 0 0 5 6 6 4 0 2 0 0 2 0 3 1 1	FGA 4 2 2 0 7 8 5 1 2 2 6 0 7 2 5 5	Pct .250 .000 .000 .000 .000 .000 .000 .000	3FG 0 0 0 0 0 0 0 0 0 0 0 0 0 0 0 0 0 0 0	FGA 1 1 0 0 0 2 1 2	Pct .000 .000 .000 .000 .000 .000 .000 .0	FT 3 0 0 4 0 0 0 1 0 0 1 0 0 0 1 0 0 0 0 1 0	FTA 4 0 0 4 0 0 6 0 2 0 2 0 2	Pct .750 .000 .000 .000 .000 .000 .000 .000	0R 0 0 0 0 1 0 0 0 2 0 0 0 2 0 0	DR 2 3 0 1 3 4 4 4 0 6 6 1 5 0 2 2 2	Tot 2 3 3 0 1 1 3 5 4 4 0 8 8 1 5 0 0 4 4 2	2.0 2.5 1.7 1.5 1.8 2.3 2.6 2.3 2.9 2.7 2.9 2.7 2.8 2.7	PFFI 1 2 0 0 0 0 0 0 0 0 0 0 0 0 0 0 0 0 0 0		( TO 1 1 1 1 1 1 1 1 1 1 1 1 1 1 1 1 1 1	) B	1 0 0 0 0 0 0 1 1	Stil 2 0 0 0 0 0 1 0 1 0 1 0 0 1 0 0 1 0 0 1 0 0 1 0 0 1 0 0 1 0 0 0 0 1 0	Pts 5 0 0 4 0 0 8 0 0 4 0 7 2	3.0 2.3 4.0 6.0 6.4 5.6 5.9 5.3 5.2 4.8 4.9 4.7
2018-19	GS	Min 16 12 DNP DNP DNP DNP DNP DNP 13 19 15 6 20 7 23 3 24 10 19 13 DNP	FG 1 0 0 0 0 0 0 0 0 0 0 0 0 0 0 0 0 0 0	FGA 4 2 2 0 7 8 5 1 2 2 6 0 7 2 5 5	Pct .250 .000 .000 .000 .000 .000 .000 .000	3FG   0 0 0 0 0 0 0 0 0 0 0 0 0 0 0 1 1	FGA 1 1 0 0 0 2 1 2	Pct .000 .000 .000 .000 .000 .000 .000 .0	FT 3 0 0 4 0 0 0 0 1 0 2 2	FTA 4 0 0 4 0 0 6 0 2 0 2 0 2	Pct .750 .000 .000 .000 .000 .000 .000 .000	0R 0 0 0 0 0 1 0 0 0 2 0 0 0 2 0 0 3	DR 2 3 0 1 3 4 4 4 0 0 6 6 1 5 0 2 2 2 0	Tot 2 3 3 0 1 1 3 5 4 4 0 8 1 5 0 4 4 2 2 3	2.0 2.5 1.7 1.5 1.8 2.3 2.6 2.3 2.9 2.7 2.9 2.7 2.8 2.7 2.7	PFFI 1 2 0 0 0 0 0 0 0 0 0 0 0 0 0 0 0 0 0 0		( TO 1 1 1 1 1 1 1 1 1 1 1 1 1 1 1 1 1 1	) B	1 0 0 0 0 0 1 1 1 1	Stil 2 0 0 0 0 0 1 0 1 0 0 1 0 0 0 0 0 0 0 0	Pts 5 0 0 4 0 0 8 0 0 4 0 0 7 2 7	3.0 2.5 3.0 2.3 4.0 6.0 6.4 5.6 5.9 5.3 5.2 4.8 4.9 4.7 4.9
2018-19	GS	Min 16 12 DNP DNP DNP DNP DNP 13 3 3 24 10 19 13 DNP	FG 1 0 0 0 0 0 0 0 0 0 0 0 0 0 0 0 0 0 0	FGA 4 2 2 0 7 8 5 1 2 2 6 0 7 2 5 5	Pct .250 .000 .000 .000 .000 .000 .000 .000	3FG   0 0 0 0 0 0 0 0 0 0 0 0 0 0 0 1 1	FGA 1 1 0 0 0 2 1 2	Pct .000 .000 .000 .000 .000 .000 .000 .0	FT 3 0 0 4 0 0 0 0 1 0 2 2	FTA 4 0 0 4 0 0 6 0 2 0 2 0 2	Pct .750 .000 .000 .000 .000 .000 .000 .000	0R 0 0 0 0 0 1 0 0 0 2 0 0 0 2 0 0 3	DR 2 3 0 1 3 4 4 4 0 0 6 6 1 5 0 2 2 2 0	Tot 2 3 3 0 1 1 3 5 4 4 0 8 1 5 0 4 4 2 2 3	2.0 2.5 1.7 1.5 1.8 2.3 2.6 2.3 2.9 2.7 2.9 2.7 2.8 2.7 2.7	PFFI 1 2 0 0 0 0 0 0 0 0 0 0 0 0 0 0 0 0 0 0		( TO 1 1 1 1 1 1 1 1 1 1 1 1 1 1 1 1 1 1	) B	1 0 0 0 0 0 1 1 1 1	Stil 2 0 0 0 0 0 1 0 1 0 0 1 0 0 0 0 0 0 0 0	Pts 5 0 0 4 0 0 8 0 0 4 0 0 7 2 7	3.0 2.5 3.0 2.3 4.0 6.0 6.4 5.6 5.9 5.3 5.2 4.8 4.9 4.7 4.9
2018-19	GS	Min 16 12 DNP DNP DNP DNP DNP 13 3 3 24 10 19 DNP	FG 1 0 0 0 0 0 0 0 0 0 0 0 0 0 0 0 0 0 0	FGA 4 2 2 0 7 8 5 1 2 2 6 0 7 2 5 5	Pct .250 .000 .000 .000 .000 .000 .000 .000	3FG   0 0 0 0 0 0 0 0 0 0 0 0 0 0 0 1 1	FGA 1 1 0 0 0 2 1 2	Pct .000 .000 .000 .000 .000 .000 .000 .0	FT 3 0 0 4 0 0 0 0 1 0 2 2	FTA 4 0 0 4 0 0 6 0 2 0 2 0 2	Pct .750 .000 .000 .000 .000 .000 .000 .000	0R 0 0 0 0 0 1 0 0 0 2 0 0 0 2 0 0 3	DR 2 3 0 1 3 4 4 4 0 0 6 6 1 5 0 2 2 2 0	Tot 2 3 3 0 1 1 3 5 4 4 0 8 1 5 0 4 4 2 2 3	1.7 1.5 1.8 2.3 2.6 2.3 2.9 2.7 2.9 2.7 2.8 2.7 2.7	PFFI 1 2 0 0 0 0 0 0 0 0 0 0 0 0 0 0 0 0 0 0		( TO 1 1 1 1 1 1 1 1 1 1 1 1 1 1 1 1 1 1	) B	1 0 0 0 0 0 1 1 1 1	Stil 2 0 0 0 0 0 1 0 1 0 0 1 0 0 0 0 0 0 0 0	Pts 5 0 0 4 0 0 8 0 0 4 0 0 7 2 7	3.0 2.5 3.0 2.3 4.0 6.0 6.4 5.6 5.9 5.3 5.2 4.8 4.9 4.7 4.9
2018-19	GS	Min 16 12 DNP DNP DNP DNP DNP DNP DNP DNP 13 19 15 6 6 20 7 7 23 3 244 10 19 13 DNP	FG 1 0 0 0 0 0 5 6 6 4 0 0 2 2 0 0 3 3 1 2 2 0	FGA 4 2 2 0 7 8 5 1 2 2 6 0 7 2 5 2	.000 .000 .000 .714 .750 .800 .000 .000 .000 .429 .500 .000	3FG 1 0 0 0 0 0 0 0 0 0 0 0 0 0 0 0 0 0 0	FGA 1 1 0 0 0 2 1 0 2 2 2 2 2	Pct .000 .000 .000 .000 .000 .000 .000 .0	FT 3 0 0 4 0 0 0 0 1 0 2 0 0	FTA 4 0 0 4 0 0 6 0 2 0 2 0 2 0 0	Pct .750 .000 .000 .000 .000 .000 .000 .000	0R 0 0 0 0 1 0 0 0 0 2 0 0 3 0 0	DR 2 3 0 1 3 4 4 4 0 6 6 1 5 0 2 2 2 0 1 1	Tot 2 3 0 1 1 3 5 4 4 0 0 8 8 1 5 0 0 4 4 2 3 3 1	2.0 2.5 1.7 1.5 1.8 2.3 2.6 2.3 2.9 2.7 2.9 2.7 2.9 2.7 2.8 2.7 2.6	PFFI 1 2 0 0 0 4 4 1 1 2 2 2 4 1 1 1 1 1 1 1 1 1 1 1 1		TO 1 1 1 1 1 1 1 1 1 1 1 1 1 1 1 1 1 1 1	) B	1 0 0 0 0 0 0 1 1 1 0	Sti 2 0 0 0 0 0 1 0 1 0 0 0 0 0 0 0 0 0 0 0	Pts 5 0 11 16 9 0 8 8 0 4 4 0 7 7 2 7 0	3.0 2.5 4.0 6.0 6.4 5.6 5.9 5.3 5.2 4.9 4.7 4.9
2018-19	GS	Min 16 12 DNP DNP DNP DNP DNP DNP 13 19 15 6 20 7 7 23 3 244 10 19 13 DNP	FG 1 0 0 0 0 5 6 4 0 2 2 0 3 1 1 2 0 0 0	FGA 4 2 2 0 7 8 5 1 2 2 2 6 0 7 2 2 5 2 2 3	Pct .250 .000 .000 .000 .000 .000 .000 .000	3FG 1 0 0 0 0 0 0 0 0 0 0 0 0 0 0 0 0 0 0	FGA 1 1 0 0 0 2 1 2 2 2 0 0	Pct .000 .000 .000 .000 .000 .000 .000 .0	FT 3 0 0 4 0 0 0 1 1 0 0 2 0 0 0 0 0 0 0 0 0 0 0 0	FTA 4 0 0 4 0 0 6 0 2 0 2 0 2 0 0 0 0 0	Pct .750 .000  1.000 .000  .000 .000 .000 .000	0R 0 0 0 0 0 1 0 0 0 0 0 0 0 0 0 0 0 0 0	DR 2 3 0 1 1 3 4 4 4 0 0 6 6 1 5 0 0 2 2 0 0 1 1 0 0	Tot 2 3 0 1 1 3 5 4 0 8 8 1 5 0 0 4 2 2 3 1 1	2.0 2.5 1.7 1.5 1.8 2.3 2.6 2.3 2.9 2.7 2.7 2.9 2.7 2.7 2.6	PFFI 1 2 0 0 0 0 0 0 0 0 0 0 0 0 0 0 0 0 0 0		( TO ) 1 ( ) ( ) ( ) ( ) ( ) ( ) ( ) ( ) ( )	) B	1 0 0 0 0 1 1 1 1 0 0 0	Sti 2 0 0 0 0 0 1 0 0 0 0 1 1 0 0 0 0 1 1	Pts 5 0 11 16 9 0 8 8 0 4 4 0 7 7 2 7 0 0	3.0 2.5 4.0 6.0 6.4 5.6 5.9 5.3 5.2 4.9 4.7 4.9 4.6
2018-19	GS	Min 16 12 DNP DNP DNP DNP DNP 13 19 15 6 20 7 23 3 24 10 19 13 DNP	FG 1 0 0 0 0 0 5 6 6 4 0 0 2 2 0 0 3 3 1 2 2 0	FGA 4 2 2 0 7 8 5 1 2 2 2 6 0 7 2 2 5 2 2 3	.000 .000 .000 .714 .750 .800 .000 .000 .000 .429 .500 .000	3FG 1 0 0 0 0 0 0 0 0 0 0 0 0 0 0 0 0 0 0	FGA 1 1 0 0 0 2 1 2 2 2 0 0	Pct .000 .000 .000 .000 .000 .000 .000 .0	FT 3 0 0 4 0 0 0 0 1 0 2 0 0	FTA 4 0 0 4 0 0 6 0 2 0 2 0 2 0 0	Pct .750 .000 .000 .000 .000 .000 .000 .000	0R 0 0 0 0 1 0 0 0 0 2 0 0 3 0 0	DR 2 3 0 1 3 4 4 4 0 6 6 1 5 0 2 2 2 0 1 1	Tot 2 3 0 1 1 3 5 4 4 0 0 8 8 1 5 0 0 4 4 2 3 3 1	2.0 2.5 1.7 1.5 1.8 2.3 2.6 2.3 2.9 2.7 2.9 2.7 2.9 2.7 2.8 2.7 2.6	PFFI 1 2 0 0 0 4 4 1 1 2 2 2 4 1 1 1 1 1 1 1 1 1 1 1 1		( TO ) 1 ( ) ( ) ( ) ( ) ( ) ( ) ( ) ( ) ( )	) B	1 0 0 0 0 0 0 1 1 1 0	Sti 2 0 0 0 0 0 1 0 1 0 0 0 0 0 0 0 0 0 0 0	Pts 5 0 11 16 9 0 8 8 0 4 4 0 7 7 2 7 0	3.0 2.5 4.0 6.0 6.4 5.6 5.9 5.3 5.2 4.9 4.7 4.9
2018-19	GS	Min 16 12 DNP DNP DNP DNP 13 3 3 244 10 19 13 DNP	FG 1 0 0 0 0 5 6 4 0 2 2 0 3 1 1 2 0 0 0	FGA 4 2 2 0 7 8 5 1 2 2 2 6 0 7 2 2 5 2 2 3	Pct .250 .000 .000 .000 .000 .000 .000 .000	3FG 1 0 0 0 0 0 0 0 0 0 0 0 0 0 0 0 0 0 0	FGA 1 1 0 0 0 2 1 2 2 2 0 0	Pct .000 .000 .000 .000 .000 .000 .000 .0	FT 3 0 0 4 0 0 0 1 1 0 0 2 0 0 0 0 0 0 0 0 0 0 0 0	FTA 4 0 0 4 0 0 6 0 2 0 2 0 2 0 0 0 0 0	Pct .750 .000  1.000 .000  .000 .000 .000 .000	0R 0 0 0 0 0 1 0 0 0 0 0 0 0 0 0 0 0 0 0	DR 2 3 0 1 1 3 4 4 4 0 0 6 6 1 5 0 0 2 2 0 0 1 1 0 0	Tot 2 3 0 1 1 3 5 4 0 8 8 1 5 0 0 4 2 2 3 1 1	2.0 2.5 1.7 1.5 1.8 2.3 2.6 2.3 2.9 2.7 2.7 2.9 2.7 2.7 2.6	PFFI 1 2 0 0 0 0 0 0 0 0 0 0 0 0 0 0 0 0 0 0		( TO ) 1 ( ) ( ) ( ) ( ) ( ) ( ) ( ) ( ) ( )	) B	1 0 0 0 0 1 1 1 1 0 0 0	Sti 2 0 0 0 0 0 1 0 0 0 0 1 1 0 0 0 0 1 1	Pts 5 0 11 16 9 0 8 8 0 4 4 0 7 7 2 7 0 0	3.0 2.5 4.0 6.0 6.4 5.6 5.9 5.3 5.2 4.9 4.7 4.9 4.6
2018-19	GS	Min 16 12 DNP DNP DNP DNP DNP 13 19 15 6 20 7 23 3 24 10 19 13 DNP	FG 1 0 0 0 0 5 6 4 0 2 2 0 3 1 1 2 0 0 0	FGA 4 2 2 0 7 8 5 1 2 2 2 6 0 7 2 2 5 2 2 3	Pct .250 .000 .000 .000 .000 .000 .000 .000	3FG 1 0 0 0 0 0 0 0 0 0 0 0 0 0 0 0 0 0 0	FGA 1 1 0 0 0 2 1 2 2 2 0 0	Pct .000 .000 .000 .000 .000 .000 .000 .0	FT 3 0 0 4 0 0 0 1 1 0 0 2 0 0 0 0 0 0 0 0 0 0 0 0	FTA 4 0 0 4 0 0 6 0 2 0 2 0 2 0 0 0 0 0	Pct .750 .000  1.000 .000  .000 .000 .000 .000	0R 0 0 0 0 0 1 0 0 0 0 0 0 0 0 0 0 0 0 0	DR 2 3 0 1 1 3 4 4 4 0 0 6 6 1 5 0 0 2 2 0 0 1 1 0 0	Tot 2 3 0 1 1 3 5 4 0 8 8 1 5 0 0 4 2 2 3 1 1	2.0 2.5 1.7 1.5 1.8 2.3 2.6 2.3 2.9 2.7 2.7 2.9 2.7 2.7 2.6	PFFI 1 2 0 0 0 0 0 0 0 0 0 0 0 0 0 0 0 0 0 0		( TO ) 1 ( ) ( ) ( ) ( ) ( ) ( ) ( ) ( ) ( )	) B	1 0 0 0 0 1 1 1 1 0 0 0	Sti 2 0 0 0 0 0 1 0 0 0 0 1 1 0 0 0 0 1 1	Pts 5 0 11 16 9 0 8 8 0 4 4 0 7 7 2 7 0 0	3.0 2.5 4.0 6.0 6.4 5.6 5.9 5.3 5.2 4.9 4.7 4.9 4.6

3 221 26 60 .433 4 20 .200 18 26 .692 10 35 45 2.5 28 0 10 21 7 9 74 4.1



### **MICHAEL DEVOE**

## Guard • 6-5 • 193 • Sophomore • Orlando, Fla. • Montverde Academy

Standout guard from the state of Florida who moved into the starting lineup early in his freshman season and steadily improved as the season progressed ... Left-handed guard with a high IQ, excellent playmaker and good positional size, pass first but not pass only ... His outside shot and importance as a scorer improved markedly over the latter half of his freshman season ... Starred on a national powerhouse at Montverde Academy following an all-star career at Oak Ridge High School ... His uncle played college basketball as South Alabama and professionally in Europe ... Majoring in business administration.



#### 2018-19

Steadily improving combo guard with a high IQ who averaged 32.3 minutes per game ... Ranked 11th in ACC in average minutes in conference games (35.4), and seventh among major conference freshmen ... Entered the starting lineup Dec. 19 at Arkansas and started Tech's last 23 games, consistently progressing after missing six weeks of pre-season practice with a right big toe injury ... Tech's third-leading scorer overall (9.7) and in ACC games (10.4 ppg) ... Hit 43.8 percent of his three-point tries on conference play, best on the team and better than all but two of the qualifying ACC players in conference rankings (2.0 made per game minimum) ... Connected on 32-for-68 three-point shots over Tech's last 15 games (47.1 pct.), just 12-of-40 (30 pct.) in his first 17 games Scored career highs in consecutive games with 18 at Notre Dame, then 22 at Virginia Tech (12-24 FG, 8-12 3pt combined) ... Averaged 11.6 ppg in his last five games, including 20 vs. Boston College ... Scored in double digits 15 times, including nine times in his last 14 games -- had 13 at Miami, 10 at Virginia, 10 vs. Notre Dame in the ACC Tournament ... No. 2 on team in steals (44), blocked 16 shots ... Hit 71.0 percent from the foul line (66-of-93), second on team in FT and third in FTA ... Made tremendous improvement in his rebounding, averaging 3.7 in conference play.

#### **High School**

Attended and played his senior year for coach Kevin Boyle at Montverde Academy in Orlando, Fla., which compiled a perfect 36-0 record in 2017-18 and a claim to the Geico National Championship title ... Ranked No. 1 by both USA Today and ESPN Fab 50 ... Scored 21 points with three rebounds and three assists when Montverde beat Davie (Fla.) University School in the national championship game ... Averaged 14.4 points, 2.8 rebounds and 3.6 assists per game while converting 63 percent of his field goal attempts and 52 percent of his threes (68 made) ... Scored 11 points in the national semifinal, a 71-53 win over Findlay Prep (Nev.), a few months after hitting a buzzer-beating 3-pointer as Montverde edged Findlay Prep, 69-67 to win the Montverde Academy Invitational Tournament ... Was named MVP of that tournament with 26 points in the title game.

Prior to that, was a two-time all-area guard at Oak Ridge High School, which went 66-20 in his three seasons as a starter under coach O'Neil Lubin ... Averaged 22.4 points, 6.9 rebounds and 4.8 assists as a junior for the Pioneers ... Also was an honor roll student with a 4.5 GPA.

"He really knows how to play and has a high IQ in the game," said Tech coach Josh Pastner. "He's a very good passer and shooter as well. He's got great size for his position, and he fits what Georgia Tech is about."

#### CAREER HIGHS

Rebounds: 8, at Notre Dame -- 02/10/19 Assists: 7, at NC State -- 3/6/19

Steals: 4, 4 times

Blocks: 2, at Notre Dame -- 02/10/19; at Northwestern -- 11/28/18

FG made: 8, Boston College -- 3/3/19 FG attempts: 17, Boston College -- 3/3/19

3FG made: 4, at Notre Dame -- 02/10/19; at Virginia Tech -- 2/13/19; Boston College -- 3/3/19

3FG attempts: 9, Boston College -- 3/3/19

FT made: 7, UTRGV -- 11/21/18

FT attempts: 8, at Syracuse -- 1/12/19; Wake Forest -- 1/5/19; UTRGV -- 11/21/18

Minutes: 45 (ot), Boston College -- 3/3/19; 40 (regulation), at Notre Dame -- 2/10/19

#### CAREER ACC HIGHS

Points: 22, at Virginia Tech -- 2/13/19

Rehounds: 8. at Notre Dame -- 02/10/19 : at Notre Dame -- 2/10/19

nebounds. 0, at Note Dane 02/10/13, at Note Dane 2/10/13
Assists: 7, at NC State 3/6/19
Steals: 4 [t-30th], at Syracuse 1/12/19; at Duke 1/26/19
Blocks: 2, at Notre Dame 02/10/19 ; at Notre Dame 2/10/19
FG made: 8, Boston College 3/3/19
FG attempts: 17, Boston College 3/3/19
3FG made: 4, 4 times
3FG attempts: 9, Boston College 3/3/19
FT made: 6, at Virginia Tech 2/13/19
FT attempts: 8, at Syracuse 1/12/19; Wake Forest 1/5/19
Minutes: 45 (ot), Boston College 3/3/19 ; 40 (regulation), at Notre Dame 2/10/19
DEVOE GAME-BY-GAME STATISTICS
2018-19Date GS Min FG FGA Pct 3FG FGA Pct FT FTA Pct OR DR Tot Avg PFFO A TO Blk Stl Pts Avg

2018-19Date	GS	Min	FG	FGA	Pct	3FG	FGA	Pct	FT	FTA	Pct	OR	DR	Tot	Avg	PF F0	A	T0	Blk	Stl	Pts	Avg
LAMAR11/9/18		17	3	5	.600	2	4	.500	1	2	.500	0	1	1	1.0	3 0	2	2	1	1	9	9.0
at Tennessee11/13/18		21	0	6	.000	0	2	.000	0	0	.000	0	2	2	1.5	1 0	0	6	0	0	0	4.5
EAST CAROLINA11/16/18		28	4	4	1.000	2	2	1.000	3	4	.750	0	-1	1	1.3	3 0	0	2	0	4	13	7.3
UTRGV11/21/18		21	3	8	.375	- 1	5	.200	7	8	.875	1	-1	2	1.5	2 0	5	1	1	3	14	9.0
PRAIRIE VIEW11/23/18		34	3	7	.429	0	2	.000	0	0	.000	0	4	4	2.0	4 0	3	3	1	0	6	8.4
at Northwestern11/28/18		30	1	5	.200	0	1	.000	5	6	.833	0	4	4	2.3	1 0	2	1	2	3	7	8.2
vs St. John's12/1/18		26	2	6	.333	- 1	4	.250	0	0	.000	0	2	2	2.3	5 1	1	1	1	0	5	7.7
FLORIDA A&M12/9/18		23	3	6	.500	- 1	2	.500	1	- 1	1.000	0	2	2	2.3	1 0	3	1	0	4	8	7.8
GARDNER-WEBB12/17/18		27	0	5	.000	0	2	.000	2	2	1.000	0	6	6	2.7	2 0	4	2	1	1	2	7.1
at Arkansas12/19/18	*	33	3	10	.300	1	4	.250	4	5	.800	1	2	3	2.7	1 0	2	2	0	2	-11	7.5
GEORGIA12/22/18	*	39	6	10	.600	0	0	.000	2	5	.400	1	4	5	2.9	2 0	0	3	0	0	14	8.1
KENNESAW STATE12/28/18	*	23	3	6	.500	0	1	.000	3	3	1.000	0	3	3	2.9	2 0	6	0	1	3	9	8.2
USC UPSTATE1/2/19	*	34	5	8	.625	0	1	.000	4	4	1.000	0	3	3	2.9	0 0	2	2	1	0	14	8.6
WAKE FOREST1/5/19	*	34	4	6	.667	3	4	.750	5	8	.625	1	3	4	3.0	3 0	4	2	0	1	16	9.1
VRGINIA TECH1/9/19	*	40	3	7	.429	- 1	4	.250	0	2	.000	0	6	6	3.2	1 0	3	3	0	2	7	9.0
at Syracuse1/12/19	*	35	1	6	.167	0	3	.000	3	8	.375	1	3	4	3.3	2 0	2	5	0	4	5	8.8
at Clemson	*	35	2	7	.286	0	2	.000	4	4	1.000	0	4	4	3.3	1 0	1	1	1	2	8	8.7
LOUISVILLE1/19/19	*	28	2	5	.400	- 1	1	1.000	3	4	.750	0	0	0	3.1	2 0	2	2	0	1	8	8.7
NOTRE DAME1/22/19	*	39	4	7	.571	2	5	.400	1	2	.500	0	3	3	3.1	2 0	5	1	0	2	11	8.8
at Duke1/26/19	*	37	5	10	.500	1	1	1.000	0	1	.000	0	3	3	3.1	1 0	1	6	0	4	-11	8.9
NORTH CAROLINA1/29/19	*	29	3	10	.300	1	3	.333	2	4	.500	1	4	5	3.2	0 0	2	1	1	0	9	8.9
at Florida State2/2/19	*	37	3	13	.231	2	5	.400	2	2	1.000	1	4	5	3.3	3 0	0	4	0	1	10	9.0
CLEMSON2/6/19	*	34	2	5	.400	2	4	.500	0	0	.000	0	-1	1	3.2	0 0	1	3	0	0	6	8.8
at Notre Dame02/10/19	*	40	6	13	.462	4	5	.800	2	2	1.000	3	5	8	3.4	4 0	6	2	2	1	18	9.2
at Virginia Tech2/13/19	*	37	6	11	.545	4	7	.571	6	7	.857	0	5	5	3.4	2 0	5	2	1	0	22	9.7
FLORIDA STATE2/16/19	*	33	2	11	.182	- 1	4	.250	1	2	.500	1	6	7	3.6	0 0	1	4	0	1	6	9.6
PITTSBURGH2/20/19	*	25	1	4	.250	- 1	2	.500	0	0	.000	0	5	5	3.6	5 1	2	2	0	0	3	9.3
at Miami2/23/19	*	38	4	12	.333	3	7	.429	2	3	.667	0	0	0	3.5	1 0	3	1	0	0	13	9.5
at Virginia2/27/19	*	32	4	8	.500	2	6	.333	0	0	.000	0	0	0	3.4	0 0	1	2	1	0	10	9.5
BOSTON COLLEGE3/3/19	*	45	8	17	.471	4	9	.444	0	0	.000	2	1	3	3.4	0 0	4	0	1	1	20	9.8
at NC State3/6/19	*	39	1	6	.167	0	1	.000	3	4	.750	0	3	3	3.4	1 0	7	4	0	1	5	9.7
vs. Notre Dame3/12/19	*	40	4	8	.500	2	4	.500	0	0	.000	0	2	2	3.3	2 0	1	1	0	2	10	9.7
Totals	23	1033	101	252	.401	42	107	.393	66	93	.710	13	93	106	3.3	57 2	81	72	16	44	310	9.7

Year	GP	GS	MP	Avg	FG	FGA	Pct	3FG :	3FGA	Pct	FT	FTA	Pct.	Off	Def	Tot	Avg	PF	F0	Ast	T0	Blk	Stl	Pts	Avq
2018-19	32	23	1033	32.3	101	252	.401	42	107	.393	66	93	.710	13	93	106	3.3	57	2	81	72	16	44	310	9.7
TOTAL	32	23	1033	32.3	101	252	.401	42	107	.393	66	93	.710	13	93	106	3.3	57	2	81	72	16	44	310	9.7
CAREE	R SI	/ATIS	STICS -	ACC (	GAM	ES																			
	<b>R S</b> T	ATT S	STICS -	ACC (	<i>GAM</i> FG	<b>F</b> GA	Pct	3FG :	3FGA	Pct	FT	FTA	Pct.	Off	Def	Tot	Avg	PF	F0	Ast	T0	Blk	Stl	Pts	Avg
<b>CAREE</b> <b>Year</b> 2018-19							Pct .386	<b>3FG</b> 32	<b>3FGA</b> 73	Pct .438	<b>FT</b> 34	<b>FTA</b> 53	Pct. .642	<b>Off</b> 10	Def 56	<b>Tot</b> 66	<b>Avg</b> 3.7	<b>PF</b> 28	<b>F0</b>	<b>Ast</b> 50	<b>T0</b> 45	Blk 7	<b>Stl</b> 21	<b>Pts</b> 188	<b>Avg</b>



### **SHAHEED MEDLOCK**

### Guard • 6-5 • 196 • Senior • Waycross, Ga. • Ware County HS

#### General

Non-(athletic)-scholarship player who enrolled at Tech and joined the basketball program in the summer of 2016 ... Attending Tech on a Bill Gates Millennium Scholarship ... Earned a reputation as an outstanding defensive player in high school, and plays that role for the jackets' scout team in practice ... Born in Chicago, Ill. , one of eight children ... Father played football (running back) at Purdue from 1984-87 ... Brother played basketball at Chicago State University ... Majoring in business administration.



#### 2018-19

Returned to the team after a year's hiatus and played in three games, including a quick stint at Florida State ... Total of two-plus minutes ... Named to the ACC Academic Honor Roll.

#### 2016-17

Played in three games, scored his first points against Tusculum in a four-minute stint.

#### **High School**

2018-19

TOTAL

0.0

0 0 .000

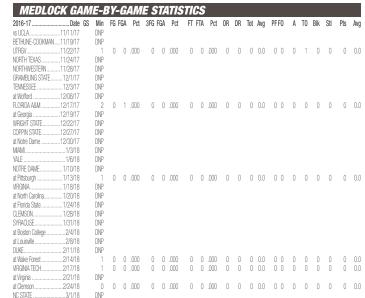
0.0

.000

0 0 .000

Lettered four years at Ware County High School for coach Tre Hill ... Served as team captain his final three years ... Helped Ware County to a 17-14 record, 9-7 in its region, in 2015-16 ... Averaged eight points, seven rebounds and two steals per game ... Member of the Principal's Honor Roll every year, accumulating a 4.0 grade-point average including advanced math and honors history courses among his credits ... Member of the National Honor Society and Student Council.

CAREER HIGHS
Points: 2, Tusculum 2/7/17
Rebounds: 1, vs TCU 3/30/17
FG made: 1, Tusculum 2/7/17
FG attempts: 3, Tusculum 2/7/17
Minutes: 4, Tusculum 2/7/17



Totals	0	6	0	1	.000	0	0	.000	0	0	.000	0	0	0	0.0	0	0	0	1	0	0	0	0.0	
2018-19Date	GS	Min	FG I	FGA	Pct	3FG F	FGA	Pct	FT	FTA	Pct	OR	DR	Tot	Avg	PF	F0	Α	T0	Blk	Stl	Pts	Avg	
LAMAR11/9/18		DNP																					-	
at Tennessee11/13/18		DNP																						
EAST CAROLINA11/16/18		1	0	0	.000	0	0	.000	0	0	.000	0	0	0	0.0	0	0	0	0	0	0	0	0.0	
UTRGV11/21/18		1	0	1	.000	0	0	.000	0	0	.000	0	0	0	0.0	0	0	0	0	0	0	0	0.0	
PRAIRIE VIEW A&M 11/23/18		DNP																						
at Northwestern11/28/18		DNP																						
vs St. John's12/1/18		DNP																						
FLORIDA A&M12/9/18		DNP																						
GARDNER-WEBB12/17/18		DNP																						
at Arkansas12/19/18		DNP																						
GEORGIA12/22/18		DNP																						
KENNESAW STATE12/28/18		1	0	0	.000	0	0	.000	0	0	.000	0	0	0	0.0	1	0	0	0	0	0	0	0.0	
USC UPSTATE1/2/19		DNP																						
WAKE FOREST1/5/19		DNP																						
VRGINIA TECH1/9/19		DNP																						
at Syracuse1/12/19		DNP																						
at Clemson1/16/19		DNP																						
LOUISVILLE1/19/19		DNP																						
NOTRE DAME1/22/19		DNP																						
at Duke1/26/19		DNP																						
NORTH CAROLINA 1/29/19		DNP																						
at Florida State2/2/19		0	0	0	.000	0	0	.000	0	0	.000	0	0	0	0.0	0	0	0	0	0	0	0	0.0	
CLEMSON2/6/19		DNP																						
at Notre Dame2/10/19		DNP																						
at Virginia Tech2/13/19		DNP																						
FLORIDA STATE2/16/19		DNP																						
PITTSBURGH2/20/19		DNP																						
at Miami2/23/19		DNP																						
at Virginia2/27/19		DNP																						
BOSTON COLLEGE3/3/19		DNP																						
at NC State3/6/19		DNP																						
vs. Notre Dame3/12/19		DNP																						
Totals	0	2	0	0	.000	0	0	.000	0	0	.000	0	0	0	0.0	1	0	0	0	0	0	0	0.0	

r st	<b>ATIS</b>	TICS																						
GP	GS	MP	Avg	FG	FGA	Pct	3FG ′	3FGA	Pct	FT	FTA	Pct.	Off	Def	Tot	Avg	PF	F0	Ast	T0	Blk	Stl	Pts	Avg
3	0	6	2.0	1	3	.333	0	0	.000	0	0	.000	0	1	1	0.3	3	0	0	0	0	0	2	0.7
3	0	2	0.7	0	0	.000	0	0	.000	0	0	.000	0	0	0	0.0	1	0	0	0	0	0	0	0.0
6	0	8	1.3	1	3	.333	0	0	.000	0	0	.000	0	1	1	0.2	4	0	0	0	0	0	2	0.3
R SI	/ATIS	TICS																						
GP	GS	MP	Avg	FG	FGA	Pct	3FG ′	3FGA	Pct	FT	FTA	Pct.	Off	Def	Tot	Avg	PF	F0	Ast	T0	Blk	Stl	Pts	Avg
	GP 3 3 6	GP GS 3 0 3 0 6 0	3 0 6 3 0 2 6 0 8	GP         GS         MP         Avg           3         0         6         2.0           3         0         2         0.7           6         0         8         1.3   R STATISTICS	GP         GS         MP         Avg         FG           3         0         6         2.0         1           3         0         2         0.7         0           6         0         8         1.3         1   R STATISTICS	GP         GS         MP         Avg         FG         FGA           3         0         6         2.0         1         3           3         0         2         0.7         0         0           6         0         8         1.3         1         3	GP         GS         MP         Avg         FG         FGA         Pct           3         0         6         2.0         1         3         .333           3         0         2         0.7         0         0         .000           6         0         8         1.3         1         3         .333	GP         GS         MP         Avg         FG         FGA         Pct         3FG           3         0         6         2.0         1         3         .333         0           3         0         2         0.7         0         0         .000         0           6         0         8         1.3         1         3         .333         0	GP         GS         MP         Avg         FG         FGA         Pct         3FG         3FG         3FG           3         0         6         2.0         1         3         .333         0         0           3         0         2         0.7         0         0         .000         0         0           6         0         8         1.3         1         3         .333         0         0	GP         GS         MP         Avg         FG         FGA         Pct         3FG         3FG         Pct           3         0         6         2.0         1         3         .333         0         0         .000           3         0         2         0.7         0         0         .000         0         .000           6         0         8         1.3         1         3         .333         0         0         .000	GP         GS         MP         Avg         FG         FG         FG         Pct         3FG         3FG         3FG         Pct         FT           3         0         6         2.0         1         3         .333         0         0         .000         0           3         0         2         0.7         0         0         .000         0         .000         0           6         0         8         1.3         1         3         .333         0         0         .000         0	GP         GS         MP         Avg         FG         FGA         Pct         3FG         3FGA         Pct         FT         FTA           3         0         6         2.0         1         3         .333         0         0         .000         0         0           3         0         2         0.7         0         0         .000         0         0         0         0           6         0         8         1.3         1         3         .333         0         0         .000         0         0	GP GS         MP         Avg         FG         FGA         Pct         3FG 3FGA         Pct         FT         FTA         Pct.           3 0 6 2.0 1 3 .333 0 0 .000 0 0 0 0 0 0 0 0 0 0 0 0	GP GS         MP Avg         FG FGA         Pct         3FG 3FGA         Pct         FT FTA         Pct.         Off           3 0 6 2.0 1 3 .333 0 0 .000 0 0 0 0 .000 0 0 .000 0 0 .000 0 0 0 .000 0 0 0 .000 0 0 0 0 .000 0 0 0 0 0 0 0 0 0 0 0 0 0 0 0 0 0 0	GP GS         MP Avg         FG FGA         Pct         3FG 3FGA         Pct         FT FTA         Pct.         Off Def           3 0 6 2.0 1 3 .333 0 0 .000 0 0 0 .000 0 0 .000 0 1         0 0 .000 0 0 .000 0 0 .000 0 0 0         0 0 .000 0 0 0         0 0 .000 0 0 0         0 0 .000 0 0 0           6 0 8 1.3 1 3 .333 0 0 0 .000 0 0 .000 0 0 .000 0 0 .000 0 0 .000 0 0 0         0 0 .000 0 0 0         0 0 .000 0 0         0 0 .000 0 0         0 0 .000 0 0	GP GS         MP Avg         FG FGA         Pct         3FG 3FGA         Pct         FT FTA         Pct. 0ff Def         Tot           3 0 6 2.0 1 3 .333 0 0 .0000 0 0 .000 0 0 .000 0 1 1 3 .000 0 0 0 0 .000 0 0 0 0 .000 0 0 0	GP GS         MP         Avg         FG         FGA         Pct         3FG         3FGA         Pct         FT         FTA         Pct.         Off         Def         Tot         Avg           3         0         6         2.0         1         3         .333         0         0         .000         0         0         .000         0         1         1         0.3           3         0         2         0.7         0         0         .000         0         0         0         0.000         0	GP GS         MP Avg         FG FGA         Pct         3FG 3FGA         Pct         FT FTA         Pct. 0ff Def         Tot Avg         PF           3 0 6 2.0 1 3 .333 0 0 0 .000 0 0 0 0 0 0 0 0 0 0 1 1 1 0.3 3         3 0 0 0 0 0 0 0 0 0 0 0 0 0 0 0 0 0 0 0	GP GS         MP Avg         FG         FGA         Pct         3FG 3FGA         Pct         FT         FTA         Pct.         Off         Def         Tot         Avg         PF         FO           3 0 6 2.0 1 3 .333 0 0 0.000 0 0 .000 0 0 .000 0 0 .000 0 0 0 .000 0 0 0 0 0 0 0 0 0 0 0 0 0 0 0 0 0 0	GP GS         MP Avg         FG         FGA         Pct         3FG 3FGA         Pct         FT         FTA         Pct.         Off         Def         Tot         Avg         PF         FO         Ast           3 0 6 2.0 1 3 .333 0 0 0.000 0 0 .000 0 0 .000 0 0 0	GP GS         MP Avg         FG FGA         Pct         3FG 3FGA         Pct         FT FTA         Pct. Off Def         Tot Avg         PF FO         Ast TO           3 0 6 2.0 1 3 .333         0 0 .000	GP GS         MP Avg         FG FGA         Pct         3FG 3FGA         Pct         FT FTA         Pct. 0ff Def         Tot Avg         PF FO         Ast         TO Blk           3 0 6 2.0 1 3 .333         0 0 .000 0 .000 0 .000 0 .000 0 .000 0 1 1 1 0.3 3 0 0 0 0 0 0 0 0 0 0 0 0 0 0 0 0 0	GP GS         MP Avg         FG FGA         Pct         3FG 3FGA         Pct         FT FTA         Pct. 0ff Def         Tot Avg         PF FO         Ast TO Blk         St           3 0 6 2.0 1 3 .333         0 0 .000 0 .0	GP GS         MP Avg         FG FGA         Pct         3FG 3FGA         Pct         FT FTA         Pct. 0ff bef         Tot Avg         PF FO         Ast TO         Blk         StI         Pts           3 0 6 2.0 1 3 .333         0 0 .000 0 0 .000 0 0 .000 0 0 .000 0 0 0 .000 0 0 0 0 0 0 0 0 0 0 0 0 0 0 0 0 0 0

.000

0 0

0.0

0 0

0 0 0 0

0.0

.000

0 0 .000

WAKE FOREST

vs Boston College...

DNP

...3/6/18 DNP

0.0

0.0

### **KHALID MOORE**

### Forward • 6-7 • 203 • Sophomore • Briarwood, N.Y. • Archbishop Molloy HS

Latest in a line of Georgia Tech recruits from the New York area, but the first scholarship player from Archbishop Molloy High School to enroll at Tech since Kenny Anderson in 1989 ... Versatile player recruited to play small forward, but can guard other positions ... Lengthy, athletic (7-foot, 0.5-inch wingspan) forward with good scoring ability and basketball IQ ... Does a lot of things that don't show up in the box score, good passer, moves well without the ball, keeps Tech offense moving, and his length and activity is an asset on defense ... Played on the same AAU team (New York Rens) as teammate Jose Alvarado ... Second-youngest of five children ... Started organized basketball at age 5 ... Studying business administration.



#### 2018-19

Played in all but one game as a freshman (DNP-CD vs. Prairie View A&M), starting 10 times, including the regular-season finale at NC State and the ACC Tournament game vs. Notre Dame ... Finished the season with eight points at NC State and 11 against Notre Dame, hitting 7-of-14 shots from the floor with three assists and no turnovers in 68 minutes ... Averaged 3.2 points and 1.3 rebounds in ACC games, hitting 50 percent of his field goal tries, 55.5 percent from the foul line ... Career-high 14 points (6-6 FG, 2-2 on 3s) vs. Florida A&M, 10 at Arkansas ... Top ACC regular-season games were eight points vs. North Carolina (2-2 FG, 4-4 FT) and at NC State (3-5 FG, 2-6 FT).

#### **High School**

Attended Archbishop Molloy High School in Queens, N.Y., and played four years for coach Michael McCleary ... Helped the Stanners to Brooklyn/Queens diocese championships in 2016 and 2017 ... Earned second-team all-league honors as a senior in 2018 ... Scored over 1,000 points in his four-year career ... Averaged 13 points, four rebounds and four assists last summer for his New York Rens team.

#### CAREER HIGHS

Points: 14, Florida A&M -- 12/9/18

Rebounds: 4, UTRGV -- 11/21/18

Assists: 3, 4 times

Steals: 2, Wake Forest -- 1/5/19; at Northwestern -- 11/28/18; Florida A&M -- 12/9/18

Blocks: 1, Georgia -- 12/22/18 ; Florida A&M -- 12/9/18

FG made: 6. Florida A&M -- 12/9/18

FG attempts: 9, vs. Notre Dame -- 3/12/19

3FG made: 2, Florida A&M -- 12/9/18 ; vs. Notre Dame -- 3/12/19

3FG attempts: 6, vs. Notre Dame -- 3/12/19

FT made: 6. Wake Forest -- 1/5/19

FT attempts: 6, 4 times

Minutes: 36, at NC State -- 3/6/19

#### CAREER ACC HIGHS

Points: 8, North Carolina -- 1/29/19 ; at NC State -- 3/6/19

Rebounds: 3, Louisville -- 1/19/19 ; Virginia Tech -- 1/9/19 ; Boston College -- 3/3/19

Assists: 3, at Virginia Tech -- 2/13/19; Boston College -- 3/3/19

Steals: 2, Wake Forest -- 1/5/19

FG made: 3. Notre Dame -- 1/22/19 : at NC State -- 3/6/19

FG attempts: 5, Louisville -- 1/19/19 ; at NC State -- 3/6/19

3FG made: 1, Notre Dame -- 1/22/19; at Virginia Tech -- 2/13/19

MOORE GAME-BY-GAME STATISTICS

3FG attempts: 2, Boston College -- 3/3/19

FT made: 6, Wake Forest -- 1/5/19

FT attempts: 6, Wake Forest -- 1/5/19; Boston College -- 3/3/19; at NC State -- 3/6/19

Minutes: 36, at NC State -- 3/6/19

MOUNE GAM	-	Ш	U/F	Ш	<i>L</i> - c	11.	Ш	ш	UJ													
2018-19Date	GS	Min	FG	FGA	Pct	3FG	FGA	Pct	FT	FTA	Pct	OR	DR	Tot	Avg	PFF	0 A	TO	Blk	Stl	Pts	Avg
LAMAR11/9/18		7	0	0	.000	0	0	.000	0	0	.000	0	1	1	1.0	1	0 1	0	0	0	0	0.0
at Tennessee11/13/18		10	1	5	.200	0	1	.000	2	2	1.000	0	1	1	1.0	1	0 1	0	0	0	4	2.0
EAST CAROLINA11/16/18		9	1	1	1.000	0	0	.000	2	4	.500	0	1	1	1.0	1	0 1	2	0	0	4	2.7
UTRGV11/21/18		12	0	1	.000	0	0	.000	0	0	.000	1	3	4	1.8	2	0 0	0	0	0	0	2.0
PRAIRIE VIEW A&M 11/23/18		DNP																				
at Northwestern11/28/18		15	0	2	.000	0	0	.000	2	_	1.000	1	2	3	2.0	-	0 3		0	2	2	2.0
vs St. John's12/1/18		15	1		.500	0	0	.000	4		1.000	0	1	1	1.8	4		2 0	0	1	6	2.7
FLORIDA A&M12/9/18		18	6	-	1.000	2	2	1.000	0	-	.000	1	2	3	2.0		0 0	1	1	2	14	4.3
GARDNER-WEBB12/17/18		11	2	_	1.000	0	0	.000	2	2	1.000	0	1	1	1.9	1	0 1	1	0	0	6	4.5
at Arkansas12/19/18	*	34	3		.429	0	1	.000	4	6	.667	0	3	3	2.0	_	0 3		0	0	10	5.1
GEORGIA12/22/18	*	17	1	7	.143	0	2	.000	0	0	.000	1	0	1	1.9	2	-	2	1	0	2	4.8
KENNESAW STATE12/28/18	*	25	1	2	.500	1		1.000	2	_	1.000	0	1	1	1.8		0 1	2	0	0	5	4.8
USC UPSTATE1/2/19	*	20	3	5	.600	0	0	.000	2	_	1.000	0	0	0	1.7		0 1	1	0	1	8	5.1
WAKE FOREST1/5/19	*	18	0	0	.000	0	0	.000	6		1.000	0	2	2	1.7	2	-	-	0	2	6	5.2
VRGINIA TECH1/9/19	*	15	1		.500	0	0	.000	0	0		0	3	3	1.8	4			0	0	2	4.9
at Syracuse1/12/19		7	0	0	.000	0	0	.000	0	0	.000	0	0	0	1.7	2	-		0	1	0	4.6
at Clemson1/16/19		18	2	_	1.000	0	0	.000	1	3	.333	0	1	1	1.6	2			0	0	5	4.6
LOUISVILLE1/19/19	*	30	2		.400	0	1	.000	1	5	.200	0	3	3	1.7	2	-		0	1	5	4.6
NOTRE DAME1/22/19		16	3	-	1.000	- 1		1.000	0	1	.000	0	2	2	1.7	4	-	2	0	0	7	4.8
at Duke1/26/19		14	0		.000	0	0	.000	0	0	.000	1	0	1	1.7	0			0	0	0	4.5
NORTH CAROLINA1/29/19		15	2	_	1.000	0	0	.000	4		1.000	0	0	0	1.6		0 0	-	0	0	8	4.7
at Florida State2/2/19		16	1	4	00	0	1	.000	2	3	.667	0	2	2	1.6	-	0 1	0	0	0	4	4.7
CLEMSON2/6/19	*	17	0	2	.000	0	1	.000	2	_	1.000	0	2	2	1.6	-	0 1	1	0	0	2	4.5
at Notre Dame2/10/19		16	1	_	.500	0	1	.000	0	0	.000	0	1	1	1.6		0 0		0	0	2	4.4
at Virginia Tech2/13/19		10	1	1	1.000	- 1		1.000	0	0	.000	0	0	0	1.5	-	0 3		0	0	3	4.4
FLORIDA STATE2/16/19		22	0	1	.000	0	0	.000	0	2	.000	0	1	1	1.5		0 2	-	0	1	0	4.2
PITTSBURGH2/20/19		4	1		1.000	0	0	.000	0	0	.000	0	0	0	1.5		0 0		0	0	2	4.1
at Miami2/23/19		1	0	0	.000	0	0	.000	0	0	.000	0	0	0	1.4	0			0	0	0	4.0
at Virginia2/27/19		10	0	1	.000	0	0	.000	0	0	.000	0	0	0	1.4		0 0		0	0	0	3.8
BOSTON COLLEGE3/3/19		19	0	2	.000	0	2	.000	3	6	.500	0	3	3	1.4		0 3		0	0	3	3.8
at NC State3/6/19	*	36	3	5	.600	0	1	.000	2	6	.333	0	2	2	1.4	3	0 1	0	0	0	8	3.9

vs. Notre Dame ............3/12/19 \* 32 4 9 .444 2 6 .333 1 2 .500 0 2 2 1.5 5 0 2 0 0

. 10 509 40 83 .482 7 22 .318 42 64 .656 5 40 45 1.5 54 0 36 22 2 11 129 4.2

Year	GP	GS	MP	Avg	FG	FGA	Pct	3FG	3FGA	Pct	FT	FTA	Pct.	Off	Def	Tot	Avg	PF	F0	Ast	T0	Blk	Stl	Pts	Av
2018-19	31	10	509	16.4	40	83	.482	7	22	.318	42	64	.656	5	40	45	1.5	54	1	36	22	2	11	129	4.2
TOTAL	31	10	509	16.4	40	83	.482	7	22	.318	42	64	.656	5	40	45	1.5	54	1	36	22	2	11	129	4.5
-				-		<b>-</b> 0																			
CAREE				-		ES																			
-				-		<b>ES</b> FGA	Pct	3FG	3FGA	Pct	FT	FTA	Pct.	Off	Def	Tot	Avg	PF	F0	Ast	T0	Blk	Stl	Pts	A
CAREE	R SI	/ATI/S	STICS -	- ACC	GAM		Pct .500	<b>3FG</b> 2	<b>3FGA</b> 9	Pct .222	<b>FT</b> 21	<b>FTA</b> 38	Pct. .553	<b>Off</b> 1	Def 22	<b>Tot</b> 23	<b>Avg</b> 1.3	<b>PF</b> 30	<b>F0</b>	<b>Ast</b> 19	<b>T0</b>	Blk 0	Stl 5		<b>A</b> v



# BUBBA PARHAM Guard • 5-10 • 160 • Junior • Snellville, Ga. • Brookwood HS/VMI

#### General

Atlanta-area product who transferred to Georgia Tech following two standout seasons at VMI, where he made the All-Southern Conference team as a sophomore and was named SoCon Freshman of the Year ... Prolific three-point shooter who can score in a variety of ways despite his small stature ... Was granted immediate eligibility by the NCAA on Sept. 11, and has two seasons of eligibility remaining ...Has five brothers and sisters ... Enjoys bowling ... Studied psychology at VMI, plans to study history, technology and society at Tech.



#### 2018-19 (at VMI)

Made the All-Southern Conference second teams by both the league's coaches and media ... Topped the SoCon in scoring with 21.4 points per game, and became the 41st player in VMI history to reach the 1,000-point mark with a career-high 38 points Feb. 23 at Western Carolina ... Ranked third in the SoCon with 3.63 three-point field goals per game, hitting 39.7 percent of his attempts, and had 10 games with five or more three-pointers made during the season ... Led the team in assists with 105 (3.5 per game), which ranked sixth in the SoCon ... Set career high with nine assists against The Citadel Mar. 2, and dished seven in two other games ... Stood sixth in the SoCon in free throw percentage at 79.4 ... Tallied 30-plus points in four consecutive games at one point in the season, becoming the first SoCon player since Stephen Curry of Davidson in 2017-18 to accomplish the feat ... During the string, he scored a then-careerhigh 35 points with school record 10 three-pointers at Kentucky November 18 ... Eclipsed that with 41 points against Western Carolina in the opening round of the SoCon Tournament, hitting 9-of-16 shots from the floor, 6-of-8 from three-point range and 17-of-18 from the free throw line; also had three assists and no turnovers in 36 minutes ... Recorded nine 30-point games on the season, becoming the first conference player to do so since Stephen Curry reached the mark 15 times in 2008-09.

#### 2017-18 (at VMI)

Named SoCon Freshman of the Year by the league media ... Became the first VMI freshman to earn conference FOTY honors since D.J. Covington in 2010-11 (Big South Conference) and the first VMI SoCon FOTY since Jason Conley in 2001-02 ... Topped the team in scoring with a 14.6 points per game average, sixth in the SoCon ... Led or co-led VMI in scoring in 15 games, including eight straight conference games in January ... Had 24 double-figure scoring games on the season ... Had 15-game double-figure scoring streak snapped at Furman Feb. 20 (3 points) ... Averaged 16.6 point in conference play, fourth in the league ... Had seven games of 20 or more points, including a season-high 26 points with a season-high seven assists in win at Chattanooga Jan. 27 ... Hit 50-foot shot at buzzer against Wofford Jan. 24 to preserve double-figures streak ... Started all 30 games as a true freshman ... Led team in free throw percentage with a 79.8 mark, which ranked fourth in the SoCon ... Knocked down 12 of 12 from the free throw line in a 22-point college debut at NC State Nov. 10, marking the most points by a VMI freshman since Q.J. Peterson's 25 points in second round of the CIT ... Scored 21 points, including 17 after halftime to lead VMI past Charleston Southern Nov. 28 and also hit four 3-pointers that night ... Scored 21 points and hit a career-high five 3-pointers against Furman Dec. 30.

#### **High School**

Scored 1,341 points and averaged 14.1 points per game, 2.5 rebounds per game, and 2.2 assists at Brookwood High School in Snellville, Ga., and finished his career as the school's No. 3 all-time leading scorer ... Named 2016-17 Gwinnett Daily Post Player of the Year and 2016-17 Region 7 AAAAAAA Player of the Year ... In 2015-16, Parham was named to the Deep South Classic All-Tournament Team and was selected second-team All-Region 8 AAAAAA ... In his sophomore season, Parham was tabbed Deep South Classic Most Valuable Player, and the following season was named to the 2016 GACA North-South Junior All-Star game.

#### CAREER HIGHS

Points: 2, Tusculum -- 2/7/17 Rebounds: 1, vs TCU -- 3/30/17 FG made: 1, Tusculum -- 2/7/17

FG attempts: 3, Tusculum -- 2/7/1

Minutes: 4, Tusculum -- 2/7/17

	-		177	2.0			7.1	700	100								-						
PARHAM GAI	1//:	-В	<b>Y</b> -(	1/4	17/1:	$\mathbf{S}$	1:1	15	ПĿ	5													
2017-18 (at VMI)Date	GS	Min	FG	FGA	Pct	3FG	FGA	Pct	FT	FTA	Pct	OR	DR	Tot	Avg	PFI	FO	Α	T0	Blk	Stl	Pts	Avg
at NC State11/10/17	*	24	4	11	.364	2	7	.286	12	12	.000	0	3	3	3.0	2	0	0	4	0	1	22	22.0
at Duquesne11/14/17	*	30	4	9	.444	3	5	.600	1	2	.500	1	3	4	3.5	4	0	3	3	0	0	12	17.0
PRESBYTERIAN11/18/17	*	22	0	5	.000	0	3	.000	2	2	.000	0	3	3	3.3	2	0	3	3	0	0	2	12.0
OHIO VALLEY11/21/17	*	29	8	16	.500	0	6	.000	3	3	.000	0	7	7	4.3	1	0	2	5	0	0	19	13.8
at American11/25/17	*	18	1	6	.167	0	3	.000	2	2	.000	1	1	2	3.8	3	0	0	1	0	1	4	11.8
at Charleston Southern 11/28/17	*	34	7	11	.636	4	6	.667	3	4	.750	0	5	5	4.0	3	0	6	2	0	1	21	13.3
RADFORD12/2/17	*	37	5	13	.385	2	6	.333	2	3	.667	0	5	5	4.1	2	0	3	4	0	0	14	13.4
at Davidson12/05/17	*	26	4	9	.444	2	2	1.000	0	0	.000	0	4	4	4.1	1	0	0	3	0	1	10	13.0
LONGWOOD12/9/17	*	27	2	9	.222	2	7	.286	5	8	.625	1	2	3	4.0	3	0	3	1	0	0	11	12.8
SOUTHERN WESLEYAN . 12/14/17	*	20	3	8	.375	1	4	.250	2	2	.000	1	1	2	3.8	2	0	2	2	0	0	9	12.4
at VCU12/22/17	*	29	2	10	.200	- 1	6	.167	4	4	.000	0	5	5	3.9	2	0	3	5	0	1	9	12.1
FURMAN12/30/17	*	30	7	13	.538	5	9	.556	2	2	.000	0	3	3	3.8	3	0	1	3	0	0	21	12.8
at Wofford1/04/18	*	26	4	10	.400	2	5	.400	1	- 1	.000	0	3	3	3.8	0	0	1	2	0	0	11	12.7
UNCG Greensboro 1/06/18	*	34	6	9	.667	2	3	.667	5	7	.714	0	4	4	3.8	3	0	4	0	0	2	19	13.1
at ETSU1/13/18	*	31	5	12	.417	2	5	.400	4	5	.800	0	3	3	3.7	3	0	0	3	0	0	16	13.3
at Western Carolina1/15/18	*	39	6	16	.375	2	7	.286	6	7	.857	4	3	7	3.9	1	0	4	3	0	1	20	13.8
MERCER1/18/18	*	36	7	15	.467	4	9	.444	0	2	.000	0	1	1	3.8	2	0	3	1	0	0	18	14.0
THE CITADEL1/20/18	*	37	8	12	.667	4	7	.571	4	4	.000	0	4	4	3.8	2	0	4	1	0	1	24	14.6
WOFFORD1/24/18	*	21	2	9	.222	- 1	6	.167	6	6	.000	0	0	0	3.6	3	0	0	5	0	0	11	14.4
at Chattanooga1/27/18	*	37	10	25	.400	3	6	.500	3	4	.750	0	4	4	3.6	1	0	7	5	0	0	26	15.0
at Samford1/29/18	*	31	8	17	.471	2	10	.200	0	0	.000	0	2	2	3.5	2	0	2	1	0	3	18	15.1
at UNC Greensboro2/01/18	*	34	5	7	.714	1	2	.500	2	4	.500	0	5	5	3.6	1	0	3	4	0	0	13	15.0
WESTERN CAROLINA2/08/18	*	37	5	21	.238	1	10	.100	1	2	.500	2	2	4	3.6	1	0	2	1	0	2	12	14.9
ETSU2/10/18	*	35	3	14	.214	3	7	.429	2	5	.400	1	5	6	3.7	4	0	3	4	0	2	11	14.7
at Mercer2/15/18	*	30	6	14	.429	1	5	.200	3	5	.600	1	2	3	3.7	1	0	4	1	0	2	16	14.8
at The Citadel2/17/18	*	36	8	18	.444	- 1	6	.167	8	10	.800	0	4	4	3.7	4	0	3	4	0	4	25	15.2
at Furman2/20/18	*	29	1	10	.100	1	7	.143	0	0	.000	0	0	0	3.6	3	0	2	2	0	0	3	14.7
SAMFORD2/23/18	*	28	6	18	.333	3	8	.375	4		.000	0	1	1	3.5		0	1	2	0	1	19	14.9
CHATTANOOGA2/25/18	*	31	5	11	.455	2	6	.333	4	4	.000	0	1	1	3.4	3	0	3	6	0	0	16	14.9
vs The Citadel3/02/18	*	17	3	5	.600	1	2	.500	0	0	.000	0	3	3	3.4	1	0	2	2	0	1	7	14.6
Totals	30	895	145	363	399	58	175	331	91	114	798	12	89	101	34	67	Ω	74	83	Ω	24	439	14.6

2018-19 (at VMI)	CC.	Min	Er	FGA	Pct	3FG	ECA	Pct	СТ	FTA	Pct	OR	DR	Tot	Avg	PF FC		T0	Blk	Stl	Pts	Avg
WASHINGTON COL11/06/18	uo *	26	г <b>и</b> 8	15	.533	oru 2	г <b>и</b> А 7	.286	- FI - 5	6	.833	2	υn 4	6	6.0	0 (		0	DIK ()	0	23	23.0
at Pittsburgh11/09/18	*	30	6	16	.375	3	8	.375	1	4	.250	0	Ó	0	3.0	2 (	_	1	0	1	16	19.5
GOUCHER11/11/18	*	22	6	12	.500	4	7	.571	3		1.000	0	4	4	3.3	0 0		0	0	1	19	19.3
USC UPSTATE11/14/18	*	36	3	12	.250	0	4	.000	8	9	.889	0	0	0	2.5	3 (		4	0	0	14	18.0
at Kentucky11/18/18	*	38	11	20	.550	10	16	.625	3		1.000	1	2	3	2.6	3 (		3	0	0	35	21.4
KY. CHRISTIAN11/20/18	*	34	9	21	.429	5	11	.455	10	11	.909	2	4	6	3.2	0 0		2	0	1	33	23.3
at Stetson11/23/18	*	45	9	24	.375	5	13	.385	7	9	.778	0	9	9	4.0	1 (		4	0	0	30	24.3
AMERICAN11/27/18	*	35	7	18	.389	4	7	.571	12	14	.857	1	4	5	4.1	4 (		5	0	2	30	25.0
at Longwood12-01-18	*	31	2	15	.133	1	10	.100	2	6	.333	0	7	7	4.4	4 (		1	0	0	7	23.0
at Virginia Tech	*	28	5	13	.385	2	9	.222	0	0	.000	0	5	5	4.5	4 (	. 3	4	0	0	12	21.9
at Chattanooga12/09/18	*	35	5	15	.333	1	5	.200	2	2	1.000	0	4	4	4.5	0 0		6	0	0	13	21.1
at Presbyterian	*	36	10	15	.667	5	9	.556	1	1	1.000	0	2	2	4.3	0 0	3	1	0	0	26	21.5
NORTH ALABAMA12/21/18	*	35	8	18	.444	6	12	.500	7	9	.778	0	1	1	4.0	3 (	4	3	0	1	29	22.1
at Samford	*	34	8	20	.400	6	12	.500	2	3	.667	0	2	2	3.9	1 (	3	5	0	2	24	22.2
UNC GREENSBORO1/05/19	*	36	6	12	.500	- 1	6	.167	4	5	.800	0	5	5	3.9	3 (	5	4	1	0	17	21.9
FURMAN1/10/19	*	32	1	6	.167	0	3	.000	4	5	.800	0	1	1	3.8	2 (	3	4	0	0	6	20.9
WOFFORD1/12/19	*	34	2	7	.286	2	6	.333	4	6	.667	0	2	2	3.6	3 (	4	4	0	0	10	20.2
at ETSU1/17/19	*	32	7	15	.467	5	11	.455	6	7	.857	0	4	4	3.7	3 (	6	4	0	1	25	20.5
WESTERN CAROLINA1/19/19	*	40	11	21	.524	4	10	.400	7	10	.700	0	2	2	3.6	3 (	4	1	0	1	33	21.2
at Mercer1/24/19	*	38	6	16	.375	2	11	.182	3	4	.750	0	1	1	3.5	1 (	5	2	0	0	17	21.0
at The Citadel1/26/19	*	38	5	10	.500	3	7	.429	- 11	12	.917	0	6	6	3.6	3 (	1 1	2	0	2	24	21.1
at UNC Greensboro1/31/19	*	30	4	11	.364	3	6	.500	1	2	.500	0	2	2	3.5	1 (	4	0	0	0	12	20.7
CHATTANOOGA2/07/19	*	35	8	17	.471	4	7	.571	1	4	.250	0	4	4	3.5	3 (	2	4	0	0	21	20.7
SAMFORD2/09/19	*	38	5	19	.263	4	15	.267	1	2	.500	1	5	6	3.6	1 (	7	4	0	2	15	20.5
at Wofford2/14/19	*	35	10	17	.588	7	14	.500	3	4	.750	0	4	4	3.6	0 0	2	4	0	0	30	20.8
at Furman2/16/19	*	24	6	13	.462	4	10	.400	0	0	.000	0	1	1	3.5	2 (	3	1	0	1	16	20.7
ETSU2/21/19	*	34	0	12	.000	0	5	.000	2	2	1.000	0	1	1	3.4	2 (	2	1	0	0	2	20.0
at Western Carolina2/23/19	*	34	13	26	.500	4	12	.333	8	11	.727	1	2	3	3.4	3 (	0	3	0	2	38	20.6
MERCER2/28/19	*	35	8	13	.615	6	10	.600	9	9	1.000	0	2	2	3.4	2 (	4	3	0	1	31	21.0
THE CITADEL3/02/19	*	37	4	9	.444	3	7	.429	4	5	.800	0	0	0	3.3	2 (	9	2	0	0	15	20.8
vs Western Carolina3/08/19	*	36	9	16	.563	6	8	.750	17	18	.944	1	4	5	3.3	1 (	3	0	0	0	41	21.4
vs Wofford3/09/19	*	32	8	20	.400	4	14	.286	2	3	.667	1	5	6	3.4	0 0		0	0	2	22	21.4
Totals	32	1085	210	494	.425	116	292	.397	150	189	.794	10	99	109	3.4	60 0	112	82	1	20	686	21.4

Year	GP	GS	MP	Avg	FG	FGA	Pct	3FG	3FGA	Pct	FT	FTA	Pct.	0ff	Def	Tot	Avg	PF	F0	Ast	T0	Blk	Stl	Pts	Αv
2017-18*	30	30	895	29.8	145	363	.399	58	175	.331	91	114	.798	12	89	101	3.4	67	0	74	83	0	24	439	14.
2018-19*	32	32	1085	33.9	210	494	.425	116	292	.397	150	189	.794	10	99	109	3.4	60	0	112	82	1	20	686	21.
TOTAL	62	62	1980	31.9	355	857	.414	174	467	.373	241	303	.795	22	188	210	3.4	127	0	186	165	1	44	1125	18.

поп		11103 -	CUNI	1111	IUE U	AIVIES																		
GP	GS	MP	Avg	FG	FGA	Pct	3FG	3FGA	Pct	FT	FTA	Pct.	Off	Def	Tot	Avg	PF	F0	Ast	T0	Blk	Stl	Pts	Avg
18	18	581	32.3	102	251	.406	40	118	.339	55	72	.764	8	47	55	3.1	41	0	47	48	0	18	299	16.6
18	18	621	34.5	109	259	.421	59	157	.376	72	93	.774	2	48	50	2.8	35	0	68	54	1	12	349	19.4
36	36	1202	33.4	211	510	.414	99	275	.360	127	165	.770	10	95	105	2.9	76	0	115	102	1	30	648	18.0
	<b>GP</b> 18 18	<b>GP GS</b> 18 18	GP         GS         MP           18         18         581           18         18         621	GP         GS         MP         Avg           18         18         581         32.3           18         18         621         34.5	GP         GS         MP         Avg         FG           18         18         581         32.3         102           18         18         621         34.5         109	GP         GS         MP         Avg         FG         FGA           18         18         581         32.3         102         251           18         18         621         34.5         109         259	18     18     581     32.3     102     251     .406       18     18     621     34.5     109     259     .421	GP         GS         MP         Avg         FG         FGA         Pct         3FG           18         18         581         32.3         102         251         .406         40           18         18         621         34.5         109         259         .421         59	GP         GS         MP         Avg         FG         FGA         Pct         3FG         3FGA           18         18         581         32.3         102         251         .406         40         118           18         621         34.5         109         259         .421         59         157	GP         GS         MP         Avg         FG         FGA         Pct         3FG         3FGA         Pct           18         18         581         32.3         102         251         .406         40         118         .339           18         621         34.5         109         259         .421         59         157         .376	GP         GS         MP         Avg         FG         FGA         Pct         3FG         3FGA         Pct         FT           18         18         581         32.3         102         251         .406         40         118         .339         55           18         621         34.5         109         259         .421         59         157         .376         72	GP         GS         MP         Avg         FG         FGA         Pct         3FG         3FGA         Pct         FT         FTA           18         18         581         32.3         102         251         .406         40         118         .339         55         72           18         621         34.5         109         259         .421         59         157         .376         72         93	GP         GS         MP         Avg         FG         FGA         Pct         3FG         3FGA         Pct         FT         FTA         Pct           18         18         581         32.3         102         251         .406         40         118         .339         55         72         .764           18         621         34.5         109         259         .421         59         157         .376         72         93         .774	GP         GS         MP         Avg         FG         FGA         Pct         3FG         3FGA         Pct         FT         FTA         Pct.         0ff           18         18         581         32.3         102         251         .406         40         118         .339         55         72         .764         8           18         61         34.5         109         259         .421         59         157         .376         72         93         .774         2	GP         GS         MP         Avg         FG         FGA         Pct         3FG         3FGA         Pct         FT         FTA         Pct.         Off         Def           18         18         581         32.3         102         251         .406         40         118         .339         55         72         .764         8         47           18         621         34.5         109         259         .421         59         157         .376         72         93         .774         2         48	GP         GS         MP         Avg         FG         FGA         Pct         3FG         3FGA         Pct         FT         FTA         Pct         Off         Def         To           18         581         32.3         102         251         .406         40         118         .339         55         72         .764         8         47         .55           18         621         34.5         109         259         .421         59         157         .376         72         93         .774         2         48         50	GP         GS         MP         Avg         FG         FGA         Pct         3FG         3FGA         Pct         FT         FTA         Pct.         Off         Def         To         Avg           18         18         581         32.3         102         251         .406         40         118         .339         55         72         .764         8         47         55         3.1           18         61         34.5         109         259         .421         59         157         .376         72         93         .774         2         48         50         2.8	GP         GS         MP         Avg         FG         FGA         Pct         3FG         3FGA         Pct         FT         FTA         Pct.         Off         Def         Tot         Avg         PF           18         18         581         32.3         102         251         .406         40         118         .339         55         72         .764         8         47         55         3.1         41           18         61         34.5         109         259         .421         59         157         .376         72         93         .774         2         48         50         2.8         35	GP         GS         MP         Avg         FG         FGA         Pct         3FG         FGA         Pct         FT         FTA         Pct.         Off         Def         Tot         Avg         PF         FO           18         18         581         32.3         102         251         .406         40         118         .339         55         72         .764         8         47         55         3.1         41         0           18         18         621         34.5         109         259         .421         59         157         .376         72         93         .774         2         48         50         2.8         35         0	GP         GS         MP         Avg         FG         FGA         Pct         3FG         FGA         Pct         FT         FTA         Pct.         Off         Def         Tot         Avg         PF         FO         Ast           18         18         581         32.3         102         251         .406         40         118         .339         55         72         .764         8         47         55         3.1         41         0         47           18         61         34.5         109         259         .421         59         157         .376         72         93         .774         2         48         50         2.8         35         0         68	GP         GS         MP         Avg         FG         FGA         Pct         3FGA         Pct         FT         FTA         Pct         Off         Def         Tot         Avg         PF         FO         Ast         TO           18         18         581         32.3         102         251         .406         40         118         .339         55         72         .764         8         47         .55         3.1         41         0         .47         48           18         61         34.5         109         259         .421         59         157         .376         72         93         .774         2         48         50         2.8         35         0         68         54	GP         GS         MP         Avg         FG         FGA         Pct         3FG         FGA         Pct         FT         FTA         Pct         Off         Def         Tot         Avg         PF         FO         Ast         TO         Bla           18         18         581         32.3         102         251         .406         40         118         .339         55         72         .764         8         47         .55         3.1         41         0         47         48         .0           18         7         18         19         259         .421         59         157         .376         72         93         .774         2         48         50         2.8         35         0         68         54         11	GP         GS         MP         Avg         FG         FGA         Pct         3FG         FTA         Pct         Off         Def         Tot         Avg         PF         FO         Ast         TO         Blk         St           18         18         581         32.3         102         251         .406         40         118         .339         55         72         .764         8         47         55         3.1         41         0         48         0         18           18         61         34.5         109         259         .421         59         157         .376         72         93         .774         2         48         50         2.8         35         0         68         54         1         12	GP         GS         MP         Avg         FG         FGA         Pct         3FG         FGA         Pct         FT         FTA         Pct.         0ff         Def         Tot         Avg         PF         FO         Ast         TO         Blk         Stl         Pts           18         18         581         32.3         102         251         .406         40         118         .339         55         72         .764         8         47         55         3.1         41         0         47         48         0         18         299           18         7         18         18         7         25         48         50         28         35         0         68         54         1         12         349

### **SHEMBARI PHILLIPS**

#### Guard • 6-4 • 210 • Redshirt Senior • Atlanta, Ga. • Wheeler HS/Tennessee

#### General

Transfer from Tennessee who sat out the 2017-18 season and has one season of eligibility remaining ... Part-time starter (24 starts, 64 games) over two years with the Volunteers who shot 37.1 percent from three-point range and 77 percent from the free throw line ... Proved himself to be a capable scorer and established a reputation as a good defender ... Born in Atlanta, also has lived in Fort Lauderdale, Fla., and Queens, N.Y. ... Began playing basketball in ninth grade ... Enjoys swimming and riding bicycles ... Studied criminal justice at Tennessee; enrolled in history, technology and society at Tech.



#### 2018-19

Made the starting lineup to start the season, started six games, averaging 19.7 minutes, 4.7 points and 1.3 assists per game ... Scored 10 points against Lamar with four assists in the season opener, which turned out to be his season high ... Played in only 11 of Tech's last 18 games, but played 10 minutes at Clemson and 22 against Louisville in the absences of Brandon Alston and Jose Alvarado ... Played in nine ACC games (DNP last two regular season games) ... Did not travel to Notre Dame (2/10) or Virginia Tech (2/13) because of the flu ... Hit 32.6 percent from the floor and 4-of-22 from three-point range.

#### **2016-17 (at Tennessee)**

Appeared in 31 games and made 13 starts during his sophomore campaign ... Ended the season averaging 6.2 points, 3.1 rebounds, 1.7 assists and 20.9 minutes per game ... Led the Vols in assists seven times and led the team in steals eight times ... Averaged 32.3 mpg over his final four games of the season, posting 8.3 ppg and 5.0 rpg during that span ... Due partly to defensive ability, he saw increased minutes at the point guard position over the final three weeks of the season ... Missed the Vols' SEC Tournament game against Georgia (3/9/17) with a left ankle injury (suffered during practice the previous day) ... Made his second straight start and played a team-high 34 minutes in the win vs. Alabama (3/4/17) ... Matched his season-high with 16 points and seven rebounds in 32 minutes at LSU (3/1/17) ... Scored 14 points and handed out a career-best seven assists against Georgia Tech (12/3/16) ... Made two starts at point guard at the Maui Invitational and finished the tournament with a scoring average of 10.7 ppg and played the second-most minutes on the team at 26.7 per contest ... Scored a team-high 16 points--shooting 5-for-9 overall, 3-for-4 from 3-point range and 3-for-3 from the free-throw line--during Tennessee's loss to No. 16 Wisconsin at the Maui Invitational (11/21/16).

#### **2015-16 (at Tennessee)**

Appeared in 33 games for the Vols during his freshman campaign, getting the starting nod in each of the final 11 games of the season ... Averaged 5.4 points, 1.8 rebounds, and 16.2 minutes per game ... In SEC play, he owned the best 3-point percentage (.459) among all league freshmen with at least 30 attempts ... In 22 games prior to earning his first start, Phillips averaged 10.4 minutes per game. In his 11 starts thereafter, he averaged 27.9 mpg ... Ran off a streak of four consecutive games of double-figure scoring late in the regular season, including a season-best 23 points at Vanderbilt (3/1/16) which included four made 3-pointers ... Scored 13 points in 32 minutes of play in Tennessee's home loss to Arkansas (2/27/16) ... Posted a then-season-best in scoring with 16 points at South Carolina (2/24/16); he also handed out four assists for the second straight game ... With senior Kevin Punter Jr. sidelined with a foot injury, Phillips played a season-high 38 minutes and scored 13 points to help the Volunteers top LSU, 81-65, at home (2/20/16) ... Knocked down three 3-pointers in a then-season-high 23 minutes of action en route to 12 points at Arkansas (2/6/16) ... Recorded his best performance as a Vol against No. 21 Texas A&M (1/9/16), finishing with a then-season-best 15 points in 18 minutes of action (went 9-of-10 at the free throw line).

#### **High School**

Graduated from Wheeler High School in Marietta, Ga., where he was coached by Doug Lipscomb ... Helped lead Wheeler to a 30-2 record the 2015 Class AAAAAA state championship ... Was a 2015 McDonald's All-American nominee ... Made Sportscenter's "Top Plays" by throwing down a posterizing, one-handed transition dunk during the Spalding Hoophall Classic in Springfield, Mass., on Jan. 19, 2015 ... Rated by Hoopseen.com as one of the top 10 prospects in Georgia's Class of 2015 ... Attended Tucker High School in Tucker, Ga., as a junior in 2013-14, averaging 18 points, six rebounds, four assists and two blocks under coach James Hartry ... Played AAU ball with the Georgia Tornadoes program, coached by Steven Bouye.

CAREER HIGHS
Points: 23, at Vanderbilt, 3/1/16
Rebounds: 7 (4 times), last at LSU, 3/1/17
Assists: 7, vs. Georgia Tech, 12/3/16
Steals: 3, Lamar 11/9/18*
Blocks: 1 (11 times), last vs St. John's 12/1/18*
FG made: 8, at Vanderbilt, 3/1/16
FG attempts: 17, at Vanderbilt, 3/1/16
3FG made: 4, at Vanderbilt, 3/1/16
3FG attempts: 5, at Vanderbilt, 3/1/16; Missouri, 2/18/17
FT made: 9, vs. Texas A&M, 1/9/16
FT attempts: 10, vs. Texas A&M, 1/9/16
Minutes: 38, vs. LSU, 2/20/16
*at Georgia Tech

Points: 2, at Clemson 1/16/19	
Rebounds: 2, Louisville 1/19/19	
Assists: 2, Louisville 1/19/19	
Steals: 2, Louisville 1/19/19	
Blocks: 1, Louisville 1/19/19 ; at Duke 1/26/19	
FG made: 1, at Clemson 1/16/19	
FG attempts: 3, Louisville 1/19/19 ; Florida State 2/16/19 ; at Virginia 2/27/19	
3FG attempts: 2, Louisville 1/19/19; Florida State 2/16/19; at Virginia 2/27/19	
Minutes: 22, Louisville 1/19/19	

CAREE	D 61	7/17/6	TIPE																						
Year	GP	GS	Min	Avg	FG	FGA	Pct	3FG	3FGA	Pct	FT	FTA	Pct	Off	Def	Tot	Avg	PF	F0	Ast	T0	Blk	Stl	Pts	Avg
2015-16*	33	11	535	16.2	60	147	.408	21	57	.368	36	47	.766	14	47	61	1.9	72	2	32	44	5	8	177	5.4
2016-17*	31	13	648	20.9	58	151	.384	18	48	.375	58	75	.773	21	74	95	3.1	74	2	52	44	4	19	192	6.2
2018-19	20	6	222	11.1	15	46	.326	4	22	.182	7	9	.778	0	21	21	1.1	25	0	15	16	3	6	41	2.1
TOTAL	84	30	1405	16.7	133	344	.387	43	127	.339	101	131	.771	35	142	177	2.1	171	4	99	104	12	33	410	4.9
CAREE	R SI	/41/5	STICS -	CONI	ERE	NCE G	AMES																		
Year	GP	GS	MP	Avg	FG	FGA	Pct	3FG	3FGA	Pct	FT	FTA	Pct.	Off	Def	Tot	Avg	PF	F0	Ast	T0	Blk	Stl	Pts	Avg
2015-16*	18	3	359	19.9	28	88	.318	6	31	.194	24	32	.750	10	46	56	3.1	49	1	22	19	3	10	86	4.8

Year	GP	GS	MP	Avg	FG	FGA	Pct	3FG 3	BFGA	Pct	FT	FTA	Pct.	Off	Def	Tot	Avg	PF	F0	Ast	T0	Blk	Stl	Pts	Avg
2015-16*	18	3	359	19.9	28	88	.318	6	31	.194	24	32	.750	10	46	56	3.1	49	1	22	19	3	10	86	4.8
2016-17*	18	8	368	20.4	48	111	.432	17	41	.415	27	35	.771	8	35	43	2.4	48	2	20	28	1	5	140	7.8
2018-19	9	0	61	6.8	1	12	.083	0	6	.000	0	0	.000	0	5	5	0.6	5	0	3	2	2	2	2	0.2
TOTAL	45	11	788	17.5	77	211	.365	23	78	.295	51	67	.761	18	86	104	2.3	102	3	45	49	6	17	228	5.1
*at Tennesse	е																								

PHILLIPS GAM	E-B	<b>Y</b> -	G/4	///:	S	<u>/</u>	TIS	TIC	S												
2015-16 (at Tennessee) Date GS			FGA	Pct	3FG		Pct		FTA	Pct	Off	Def	Tot	Avg	PF FO	Α	TO	Blk	Stl	Pts	Avg
UNC ASHEVILLE11/13/15	15	1	3	.333	0	1	.000	0	0	.000	0	0	0	0.0	1 0	0	0	1	1	2	2.0
at Georgia Tech11/16/15	DNP																				
MARSHALL11/19/15	3	0	0	.000	0	0	.000	0	0	.000	0	1	1	0.5	2 0	1	1	0	0	0	1.0
GARDNER-WEBB11/22/15	5	0	0	.000	0	0	.000	0	0	.000	0	1	1	0.7	3 0	3	2	0	0	0	0.7
ARMY WEST POINT11/24/15	9	2	3	.667	1	1	1.000	0	0	.000	0	0	0	0.5	0 0	1	0	0	1	5	1.8
vs George Washington11/27/15	19	1	8	.125	0	2	.000	0	0	.000	1	0	1	0.6	3 0	1	0	1	0	2	1.8
vs Nebraska11/28/15	2	0	-1	.000	0	0	.000	2	2	1.000	0	0	0	0.5	0 0	0	1	0	0	2	1.8
at Butler12/12/15	18	2	3	.667	2	3	.667	2	2	1.000	0	2	2	0.7	3 0	0	1	1	0	8	2.7
FLORIDA ATLANTIC 12/16/15	15	1	2	.500	0	0	.000	0	0	.000	1	0	1	0.8	0 0	2	4	0	0	2	2.6
vs Gonzaga12/19/15	3	0	0	.000	0	0	.000	0	0	.000	0	0	0	0.7	1 0	0	0	1	0	0	2.3
EAST TENNESSEE ST12/22/15	3	1	2	.500	0	0	.000	0	0	.000	0	1	1	0.7	0 0	0	- 1	0	0	2	2.3
TENNESSEE STATE12/29/15	13	0	-1	.000	0	1	.000	1	2	.500	0	2	2	0.8	0 0	0	0	0	0	- 1	2.2
at Aubum1/2/16	9	0	3	.000	0	1	.000	0	0	.000	0	0	0	0.8	1 0	0	2	0	0	0	2.0
FLORIDA1/6/16	11	0	-1	.000	0	0	.000	3	4	.750	0	1	1	0.8	1 0	0	0	0	1	3	2.1
TEXAS A&M1/9/16	18	3	6	.500	0	1	.000	9	10	.900	1	1	2	0.9	3 0	0	1	0	0	15	3.0
at Georgia1/31/16	8	1	-	.333	0	0	.000	1	1	1.000	0	0	0	0.8	2 0	0	2	0	0	3	3.0
at Mississippi State1/16/16	10	1		.500	1	2	.500	0	0	.000	0	2	2	0.9	3 0	0	1	0	0	3	3.0
VANDERBILT1/20/16	9	1	2	.500	0	1	.000	2		1.000	0	1	1	0.9	3 0	1	0	0	1	4	3.1
SOUTH CAROLINA1/23/16	1	0	0	.000	0	0	.000	2	2	1.000	0	0	0	0.8	0 0	0	1	0	0	2	3.0
at Alabama1/26/16	4	1		.000	1	1	1.000	0	0	.000	0	0	0	0.8	0 0	0	1	0	0	3	3.0
at TCU1/30/16	17	2	-	.333	1	4	.250	1	2	.500	3	2	5	1.0	4 0	1	1	0	1	6	3.2
KENTUCKY2/2/16	13	2		1.000	1		1.000	0	0	.000	0	2	2	1.0	4 0	0	0	1	0	5	3.2
at Arkansas2/6/16	23	4	-	.444	3	6	.500	1	2	.500	0	0	0	1.0	5 1	3	0	0	0	12	3.6
AUBURN*2/9/16	* 31	2	9	.222	0	2	.000	2	_	1.000	1	5	6	1.2	1 0	1	0	0	1	6	3.7
at Missouri*2/13/16	* 32	4	7	.571	2		.500	0	0		1	3	4	1.3	5 1	2	0	0	0	10	4.0
at Kentucky*2/18/16	* 26	2		.400	1		1.000	2		1.000	1	1	2	1.4	4 0	0	1	0	0	7	4.1
LSU*2/20/16	* 38	5	9	.556	1	3	.333	2		.500	1	5	6	1.5	3 0	4	2	0	0	13	4.5
at South Carolina*2/24/16	* 36	7		.467	2	7	.286	0	3	.000	0	5	5	1.7	4 0	4	6	0	1	16	4.9
ARKANSAS*2/27/16	* 32	6	14	.429	1	-	.500	0	0	.000	1	2	3	1.7	3 0	2	1	0	0	13	5.2
at Vanderbilt*3/1/16	* 37	8		.471	4	5	.800	3	-	1.000	1	6	7	1.9	2 0	2	5	0	0	23	5.8
MISSISSIPPI*3/5/16	* 30	1		.167	0	4	.000	0	0	.000	1	1	2	1.9	4 0	1	5	0	1	2	5.7
vs Aubum*3/9/16	* 25	1	_	.500	0	1	.000	3	4	.750	1	1	2	1.9	4 0	2	2	0	0	5	5.6
vs Vanderbilt*3/10/16	. 9	0	2	.000	0	1	.000	0	0	.000	0	0	0	1.8	0 0	1	1	0	0	0	5.5
vs LSU*3/11/16	* 11	1	3	.333	0	2	.000	0	0	.000	0	2	2	1.8	3 0	0	2	0	0	2	5.4
Total 1	1 535	60	147	.408	21	57	.368	36	47	.766	14	47	61	1.9	72 2	32	44	5	8	177	5.4



2016-17 (at Tennessee) Date CHATTANOOGA	GS	Min 23	FG 1	FGA 4	Pct .250	3FG 0	FGA 1	Pct .000	FT 6	FTA P 61.00		Def 3	Tot 5	<b>Avg</b> 5.0	PFF0 2 0	<b>A</b> 0	T0 2	Blk 0	Stl 1	Pts 8	<b>Avg</b> 8.0
APPALACHIAN STATE*11/15/16	*	25	4	5	.800	2		1.000	1	2 .50		2	4	4.5	3 0	2	2	1	i	11	9.5
		29	5	9	.556	3		.750	3	3 1.00		2	2	3.7	1 0	1	2	0	1	16	11.7
vs Wisconsin*		29	0	5		0		.000	4	41.00		3	4	3.8	4 0	1	2	0	2	4	9.8
vs Oregon*				7	.000	1						-		4.2	2 0	2			1		10.2
vs Chaminade*11/23/16		27	4		.571			1.000	3	5 .60		3	6				3	0		12	
GEORGIA TECH*12/3/16		30	4	5	.800	2		1.000	4	41.00		4	5	4.3	2 0	7	1	0	0	14	10.8
PRESBYTERIAN*12/6/16		21	2	3	.667	1		1.000	2	2 1.00		3	3	4.1	0 0	4	0	0	1	7	10.3
at North Carolina*	ĵ.	28	2	5	.400	0		.000	3	4 .75		0	0	3.6	2 0	2	4	0	0	7	9.9
TENNESSEE TECH*12/13/16	ĵ.	29	2	5	.400	1		1.000	4	5 .80		2	2	3.4	1 0	5	2	0	2	9	9.8
LIPSCOMB*12/15/16		19	3	5	.600	0	0		3	4 .75		4	4	3.5	5 1	5	2	0	0	9	9.7
vs Gonzaga*		13	1	7	.143	0	1		0	0 .00		1	2	3.4	1 0	1	2	0	0	2	9.0
at East Tennessee State 12/22/16		16	2		1.000	2		1.000	1	4 .25		1	2	3.3	2 0	0	3	0	0	7	8.8
at Texas A&M12/29/16		19	4	8	.500	0		.000	2	4 .50		5	6	3.5	3 0	3	4	1	0	10	8.9
ARKANSAS1/3/17		22	0	2	.000	0	0	.000	0	0 .00		6	7	3.7	2 0	2	1	0	0	0	8.3
at Florida1/7/17		0	0	0	.000	0	0	.000	0	0 .00		0	0	3.5	0 0	0	0	0	0	0	7.7
SOUTH CAROLINA1/11/17		19	0	4	.000	0	2	.000	0	0 .00		2	2	3.4	3 0	1	1	0	0	0	7.3
at Vanderbilt1/14/17		19	2	4	.500	1	2	.500	0	0 .00		2	2	3.3	3 0	0	0	0	2	5	7.1
at Mississippi1/17/17		19	1	3	.333	0	1	.000	3	4 .75		1	3	3.3	5 1	0	0	0	0	5	7.0
MISSISSIPPI STATE1/21/17		14	0	2	.000	0	1	.000	0	0 .00		1	2	3.2	2 0	0	1	0	0	0	6.6
KENTUCKY1/24/17		10	2	3	.667	0	0	.000	0	0 .00		2	2	3.2	3 0	0	1	0	2	4	6.5
KANSAS STATE1/28/17		5	0	1	.000	0	1	.000	0	0 .00		0	0	3.0	0 0	0	0	0	0	0	6.2
at Aubum1/31/17		17	2	5	.400	0	1	.000	0	0 .00		2	3	3.0	3 0	4	0	0	0	4	6.1
at Mississippi State2/4/17		11	0	0	.000	0	0	.000	2	2 1.00		2	2	3.0	2 0	0	0	0	0	2	5.9
MISSISSIPPI2/8/17		13	0	2	.000	0	1	.000	3	4 .75		0	0	2.8	1 0	0	0	0	0	3	5.8
GEORGIA2/11/17		21	1	2	.500	1		1.000	0	0 .00		2	2	2.8	2 0	4	0	0	1	3	5.7
at Kentucky2/14/17		18	2	9	.222	0	3	.000	3	4 .75		3	3	2.8	3 0	0	0	0	2	7	5.7
MISSOURI2/18/17		28	4	7	.571	2	5	.400	0	0 .00		2	2	2.8	3 0	3	1	1	0	10	5.9
VANDERBILT*2/22/17	ĵ.	34	2	13	.154	0	3	.000	2	3 .66		5	7	2.9	4 0	2	3	0	1	6	5.9
at South Carolina2/25/17	ĵ.	29	2	7	.286	0	2	.000	2	3 .66		3	3	2.9	3 0	1	3	0	1	6	5.9
at LSU*3/1/17	ĺ.	32	4	7	.571	2	4	.500	6	6 1.00		6	7	3.1	4 0	1	2	0	0	16	6.2
ALABAMA*3/4/17	13	34 <b>648</b>	2	10 <b>151</b>	.200	0 18	3 48	.000	1	2 .50 75 .77		2 74	3 95	3.1 3.1	3 0 74 2	1 52	2 44	1	1 19	5 192	6.2 6.2
Total									58					0.1		JL					
							ECV	Pct	FT		ct OR	DR		Aura							Aug
	GS	Min 25		FGA 7	Pct 571	3FG								Avg	PF F0	A	TO 3	Blk	Stl	Pts 10	Avg
LAMAR11/9/18	GS	25	4	7	.571	1	3	.333	1	1 1.00	0 0	4	4	4.0	2 0	4	3	0	3	10	10.0
LAMAR11/9/18 at Tennessee11/13/18	GS	25 22	4	7 4	.571 .250	1	3	.333	1	1 1.00	0 0	4	4	4.0	2 0 3 0	4	3	0	3 0	10 2	10.0
LAMAR11/9/18 at Tennessee11/13/18 EAST CAROLINA11/16/18	GS	25 22 17	4 1 2	7 4 4	.571 .250 .500	1 0 1	3 2 2	.333 .000 .500	1 0 0	1 1.00 1 .00 0 .00	0 0 0 0 0 0	4 1 0	4 1 0	4.0 2.5 1.7	2 0 3 0 1 0	4 1 2	3 0 1	0 0	3 0 1	10 2 5	10.0 6.0 5.7
LAMAR	GS	25 22 17 21	4 1 2 2	7 4 4 5	.571 .250 .500 .400	1 0 1 0	3 2 2 3	.333 .000 .500 .000	1 0 0 2	1 1.00 1 .00 0 .00 2 1.00	0 0 0 0 0 0 0 0	4 1 0 0	4 1 0 0	4.0 2.5 1.7 1.3	2 0 3 0 1 0 2 0	4 1 2 0	3 0 1	0 0 0 0	3 0 1 0	10 2 5 6	10.0 6.0 5.7 5.8
LAMAR	GS	25 22 17 21 12	4 1 2 2 2	7 4 4 5 5	.571 .250 .500 .400 .400	1 0 1 0	3 2 2 3 1	.333 .000 .500 .000	1 0 0 2 1	1 1.00 1 .00 0 .00 2 1.00 1 1.00	0 0 0 0 0 0 0 0	4 1 0 0 1	4 1 0 0	4.0 2.5 1.7 1.3 1.2	2 0 3 0 1 0 2 0 3 0	4 1 2 0 0	3 0 1 1	0 0 0 0	3 0 1 0	10 2 5 6 5	10.0 6.0 5.7 5.8 5.6
LAMAR	GS .	25 22 17 21 12 21	4 1 2 2 2 0	7 4 4 5 5	.571 .250 .500 .400 .400	1 0 1 0 0	3 2 2 3 1 0	.333 .000 .500 .000 .000	1 0 0 2 1 0	1 1.00 1 .00 0 .00 2 1.00 1 1.00 0 .00	0 0 0 0 0 0 0 0 0 0	4 1 0 0 1 2	4 1 0 0 1 2	4.0 2.5 1.7 1.3 1.2 1.3	2 0 3 0 1 0 2 0 3 0 2 0	4 1 2 0 0	3 0 1 1 1 0	0 0 0 0 0	3 0 1 0 0	10 2 5 6 5	10.0 6.0 5.7 5.8 5.6 4.7
LAMAR	GS	25 22 17 21 12 21 8	4 1 2 2 2 0 0	7 4 4 5 5 2	.571 .250 .500 .400 .400 .000	1 0 1 0 0 0	3 2 2 3 1 0	.333 .000 .500 .000 .000 .000	1 0 0 2 1 0	1 1.00 1 .00 0 .00 2 1.00 1 1.00 0 .00 0 .00	0 0 0 0 0 0 0 0 0 0 0 0	4 1 0 0 1 2 4	4 1 0 0 1 2 4	4.0 2.5 1.7 1.3 1.2 1.3 1.7	2 0 3 0 1 0 2 0 3 0 2 0 0 0	4 1 2 0 0 1	3 0 1 1 1 0	0 0 0 0 0 0	3 0 1 0 0 0	10 2 5 6 5 0	10.0 6.0 5.7 5.8 5.6 4.7 4.0
LAMAR	GS	25 22 17 21 12 21	4 1 2 2 2 0 0	7 4 4 5 5 2 1	.571 .250 .500 .400 .400 .000 .000	1 0 1 0 0 0 0	3 2 3 1 0 1	.333 .000 .500 .000 .000 .000	1 0 0 2 1 0 0 3	1 1.00 1 .00 0 .00 2 1.00 1 1.00 0 .00 0 .00 4 .75	0 0 0 0 0 0 0 0 0 0 0 0	4 1 0 0 1 2 4 4	4 1 0 0 1 2 4 4	4.0 2.5 1.7 1.3 1.2 1.3 1.7 2.0	2 0 3 0 1 0 2 0 3 0 2 0 0 0 1 0	4 1 2 0 0	3 0 1 1 1 0 1 6	0 0 0 0 0 0	3 0 1 0 0 0 0	10 2 5 6 5 0 0 5	10.0 6.0 5.7 5.8 5.6 4.7 4.0 4.1
LAMAR	68	25 22 17 21 12 21 8 15	4 1 2 2 2 0 0	7 4 4 5 5 2	.571 .250 .500 .400 .400 .000	1 0 1 0 0 0	3 2 2 3 1 0	.333 .000 .500 .000 .000 .000	1 0 0 2 1 0	1 1.00 1 .00 0 .00 2 1.00 1 1.00 0 .00 0 .00	0 0 0 0 0 0 0 0 0 0 0 0	4 1 0 0 1 2 4	4 1 0 0 1 2 4	4.0 2.5 1.7 1.3 1.2 1.3 1.7	2 0 3 0 1 0 2 0 3 0 2 0 0 0 1 0	4 1 2 0 0 1 0	3 0 1 1 1 0	0 0 0 0 0 0	3 0 1 0 0 0	10 2 5 6 5 0	10.0 6.0 5.7 5.8 5.6 4.7 4.0
LAMAR	68	25 22 17 21 12 21 8 15	4 1 2 2 2 0 0	7 4 4 5 5 2 1	.571 .250 .500 .400 .400 .000 .000	1 0 1 0 0 0 0	3 2 3 1 0 1	.333 .000 .500 .000 .000 .000	1 0 0 2 1 0 0 3	1 1.00 1 .00 0 .00 2 1.00 1 1.00 0 .00 0 .00 4 .75	0 0 0 0 0 0 0 0 0 0 0 0	4 1 0 0 1 2 4 4	4 1 0 0 1 2 4 4	4.0 2.5 1.7 1.3 1.2 1.3 1.7 2.0	2 0 3 0 1 0 2 0 3 0 2 0 0 0 1 0	4 1 2 0 0 1 0	3 0 1 1 1 0 1 6	0 0 0 0 0 0	3 0 1 0 0 0 0	10 2 5 6 5 0 0 5	10.0 6.0 5.7 5.8 5.6 4.7 4.0 4.1
LAMAR 11/9/18 at Ternessee. 11/19/18 et Ternessee. 11/19/18 et Ternelma. 11/16/18 futrey. 11/21/18 futrey. 11/21/18 futrey. 11/22/18 to St. John's. 12/9/18 et Ordinary. 11/29/18 futrey. 12/9/18 futrey. 12/9	68	25 22 17 21 12 21 8 15 1 DNP DNP	4 1 2 2 2 0 0 1 0	7 4 4 5 5 2 1 2 0	.571 .250 .500 .400 .400 .000 .000 .500	1 0 1 0 0 0 0	3 2 2 3 1 0 1 1 0	.333 .000 .500 .000 .000 .000 .000	1 0 0 2 1 0 0 3 0	1 1.00 1 .00 0 .00 2 1.00 1 1.00 0 .00 4 .75 0 .00	0 0 0 0 0 0 0 0 0 0 0 0 0 0 0 0	4 1 0 0 1 2 4 4 0	4 1 0 0 1 2 4 4 0	4.0 2.5 1.7 1.3 1.2 1.3 1.7 2.0 1.8	2 0 3 0 1 0 2 0 3 0 2 0 0 0 1 0	4 1 2 0 0 1 0 0	3 0 1 1 1 0 1 6 0	0 0 0 0 0 0 1 0	3 0 1 0 0 0 0	10 2 5 6 5 0 0 5	10.0 6.0 5.7 5.8 5.6 4.7 4.0 4.1 3.7
LAMAP 11/9/18 al Tennessee 11/19/18 al Tennessee 11/19/18 al Tennessee 11/19/18 al Tennessee 11/19/18 al Tennessee 11/2/18 al Tennessee 11/2/18 al Morthwestern 11/28/18 al Morthwestern 11/28/18 al Morthwestern 11/28/18 capadical 12/4/18 al Morthwestern 12/4/18 al Africassa 12/4/18 al Africassa 12/4/18 central 2/28/18	GS	25 22 17 21 12 21 8 15 1 DNP	4 1 2 2 2 0 0	7 4 4 5 5 5 2 1 2 0	.571 .250 .500 .400 .400 .000 .000 .500 .000	1 0 1 0 0 0 0	3 2 2 3 1 0 1 1 0 2	.333 .000 .500 .000 .000 .000 .000 .000	1 0 0 2 1 0 0 3 0	1 1.00 1 .00 0 .00 2 1.00 0 .00 0 .00 4 .75 0 .00	0 0 0 0 0 0 0 0 0 0 0 0 0 0	4 1 0 0 1 2 4 4 0	4 1 0 0 1 2 4 4 4 0	4.0 2.5 1.7 1.3 1.2 1.3 1.7 2.0 1.8	2 0 3 0 1 0 2 0 3 0 2 0 0 0 1 0 1 0	4 1 2 0 0 1 0 0 0 0 0 0	3 0 1 1 1 0 1 6 0	0 0 0 0 0 0 1 0 0	3 0 1 0 0 0 0	10 2 5 6 5 0 0 5 0	10.0 6.0 5.7 5.8 5.6 4.7 4.0 4.1 3.7
LAMAR	GS	25 22 17 21 12 21 8 15 1 DNP DNP 12 7	4 1 2 2 2 0 0 1 0	7 4 4 5 5 5 2 1 2 0	.571 .250 .500 .400 .400 .000 .000 .500	1 0 1 0 0 0 0 0	3 2 2 3 1 0 1 1 0 2	.333 .000 .500 .000 .000 .000 .000	1 0 0 2 1 0 0 3 0	1 1.00 1 .00 0 .00 2 1.00 1 1.00 0 .00 4 .75 0 .00	0 0 0 0 0 0 0 0 0 0 0 0 0 0	4 1 0 0 1 2 4 4 0	4 1 0 0 1 2 4 4 0	4.0 2.5 1.7 1.3 1.2 1.3 1.7 2.0 1.8	2 0 3 0 1 0 2 0 3 0 2 0 0 0 1 0	4 1 2 0 0 1 0 0	3 0 1 1 1 0 1 6 0	0 0 0 0 0 0 1 0	3 0 1 0 0 0 0	10 2 5 6 5 0 0 5	10.0 6.0 5.7 5.8 5.6 4.7 4.0 4.1 3.7
1.1/9/18   1.1/9/18	GS	25 22 17 21 12 21 8 15 1 DNP DNP 12 7	4 1 2 2 2 0 0 1 0	7 4 4 5 5 2 1 2 0	.571 .250 .500 .400 .400 .000 .500 .000	1 0 1 0 0 0 0 0	3 2 2 3 1 0 1 1 0 2 1	.333 .000 .500 .000 .000 .000 .000 .000	1 0 0 2 1 0 0 3 0	1 1.00 1 .00 0 .00 2 1.00 0 .00 0 .00 4 .75 0 .00 0 .00	0 0 0 0 0 0 0 0 0 0 0 0 0 0 0 0	4 1 0 0 1 2 4 4 0	4 1 0 0 1 2 4 4 0	4.0 2.5 1.7 1.3 1.2 1.3 1.7 2.0 1.8	2 0 3 0 1 0 2 0 3 0 2 0 0 0 1 0 1 0 2 0 3 0	4 1 2 0 0 1 0 0 0 0 0 0 0 0	3 0 1 1 1 0 1 6 0	0 0 0 0 0 0 0 1 0 0	3 0 1 0 0 0 0 0 0 0 0	10 2 5 6 5 0 0 5 0	10.0 6.0 5.7 5.8 5.6 4.7 4.0 4.1 3.7
LAMAP 11/9/18 al Ternessee 11/19/18 al Mortiwestern 11/20/18 al Mortiwestern 11/20/18 al Mortiwestern 11/20/18 al Mortiwestern 11/20/18 al Al Mortiwestern 11/20/18 al Al Alexassa 12/19/18 al CEORGIA 12/20/18 al Alexassa 12/19/18 al CEORGIA 12/20/18 al CEORGIA 11/20/19 al Mortimate 11/2	GS	25 22 17 21 12 21 8 15 1 DNP DNP 12 7 DNP 6	4 1 2 2 2 2 0 0 1 0	7 4 4 5 5 2 1 2 0	.571 .250 .500 .400 .400 .000 .000 .500 .000	1 0 1 0 0 0 0 0 0 0	3 2 2 3 1 0 1 1 0 2 1	.333 .000 .500 .000 .000 .000 .000 .000	1 0 0 2 1 0 0 0 3 0	1 1.00 1 .00 0 .00 2 1.00 0 .00 0 .00 4 .75 0 .00	0 0 0 0 0 0 0 0 0 0 0 0 0 0 0 0	4 1 0 0 1 2 4 4 4 0	4 1 0 0 1 2 4 4 4 0	4.0 2.5 1.7 1.3 1.2 1.3 1.7 2.0 1.8	2 0 3 0 1 0 2 0 3 0 2 0 0 0 1 0 1 0	4 1 2 0 0 1 0 0 0 0 0	3 0 1 1 1 0 1 6 0	0 0 0 0 0 0 1 0 0	3 0 1 0 0 0 0	10 2 5 6 5 0 0 5 0	10.0 6.0 5.7 5.8 5.6 4.7 4.0 4.1 3.7
LAMAP    11/9/18	GS	25 22 17 21 12 21 8 15 1 DNP DNP 12 7 DNP 6 DNP	4 1 2 2 2 2 0 0 1 0	7 4 4 5 5 2 1 2 0	.571 .250 .500 .400 .400 .000 .500 .000	1 0 1 0 0 0 0 0 0 0	3 2 2 3 1 0 1 1 0 2 1	.333 .000 .500 .000 .000 .000 .000 .000	1 0 0 2 1 1 0 0 3 0	11.00 0 .00 21.00 0 .00 0 .00 4 .75 0 .00 0 .00	00 0 0 0 0 0 0 0 0 0 0 0 0 0 0 0 0 0 0	4 1 0 0 1 2 4 4 0	4 1 0 0 1 2 4 4 0 0	4.0 2.5 1.7 1.3 1.2 1.3 1.7 2.0 1.8	2 0 3 0 1 0 2 0 3 0 2 0 0 0 1 0 1 0 2 0 3 0	4 1 2 0 0 1 0 0 0 0 3 1	3 0 1 1 1 0 1 6 0	0 0 0 0 0 0 0 1 0 0	3 0 1 0 0 0 0 0	10 2 5 6 5 0 0 5 0	10.0 6.0 5.7 5.8 5.6 4.7 4.0 4.1 3.7
LAWAR 11/9/18 at Ternessee 11/19/18 at Northwestern 11/28/18 as St. John's 12/18 at Northwestern 12/19/18 at Africa 12/19/19/19/19/19/19/19/19/19/19/19/19/19/	GS	25 22 17 21 12 21 8 15 1 DNP DNP 12 7 DNP 6 DNP 10	4 1 2 2 2 0 0 1 0 1 1	7 4 4 5 5 5 2 1 2 0	.571 .250 .500 .400 .400 .000 .000 .500 .000	1 0 1 0 0 0 0 0 0 0	3 2 2 3 1 0 1 1 1 0 2 1	.333 .000 .500 .000 .000 .000 .000 .000	1 0 0 2 1 0 0 3 0 0	11.00 0 .00 21.00 11.00 0 .00 0 .00 0 .00 0 .00 0 .00	00 0 0 0 0 0 0 0 0 0 0 0 0 0 0 0 0 0 0	4 1 0 0 1 2 4 4 0 0	4 1 0 0 1 2 4 4 4 0 0	4.0 2.5 1.7 1.3 1.2 1.3 1.7 2.0 1.8 1.6 1.5	2 0 3 0 1 0 2 0 0 0 0 1 0 0 0 0 0 3 0 0	4 1 2 0 0 1 0 0 0 0 3 1	3 0 1 1 1 0 1 6 0	0 0 0 0 0 0 0 0 0 0	3 0 1 0 0 0 0 0	10 2 5 6 5 0 0 5 0 0 3 3 3	10.0 6.0 5.7 5.8 5.6 4.7 4.0 4.1 3.7 3.6 3.5 3.3
1.1/9/18   1.1/9/19   1.1/9/19	GS	25 22 17 21 12 21 8 15 1 DNP DNP 12 7 DNP 6 DNP	4 1 2 2 2 2 0 0 1 0	7 4 4 5 5 5 2 1 2 0	.571 .250 .500 .400 .400 .000 .000 .500 .000 .0	1 0 1 0 0 0 0 0 0 0 0 0	3 2 2 3 1 0 1 1 0 2 1	.333 .000 .500 .000 .000 .000 .000 .000	1 0 0 2 1 0 0 0 3 0 0	11.00 0 .00 21.00 11.00 0 .00 0 .00 0 .00 0 .00 0 .00 0 .00	00 0 0 0 0 0 0 0 0 0 0 0 0 0 0 0 0 0 0	4 1 0 0 1 2 4 4 4 0 0	4 1 0 0 1 2 4 4 4 0 0	4.0 2.5 1.7 1.3 1.2 1.3 1.7 2.0 1.8 1.6 1.5 1.4 1.4	2 0 3 0 1 0 0 0 0 0 0 1 0 0 1 0 0 1 0 0 1 0 0 1 0 0 1 0 0 1 0 0 0 0 1 0	4 1 2 0 0 0 1 0 0 0 0 0 0 0 0 0 0 0 0 0 0	3 0 1 1 1 1 0 1 6 0 0	0 0 0 0 0 0 0 0 0 0 0 0	3 0 1 0 0 0 0 0	10 2 5 6 5 0 0 5 0	10.0 6.0 5.7 5.8 5.6 4.7 4.0 4.1 3.7 3.6 3.5 3.3
LAMAP    11/9/18   11/9/19   11/9/	GS	25 22 17 21 12 21 8 15 1 DNP DNP 12 7 DNP 6 DNP 10 22 2	4 1 2 2 2 2 0 0 1 0 1 0	7 4 4 5 5 5 2 1 2 0 3 1	.571 .250 .500 .400 .400 .000 .000 .500 .000 .0	1 0 0 0 0 0 0 0 0 0 0	3 2 2 3 1 0 1 1 0 2 1 0 0 0 0 0 0 0	.333 .000 .500 .000 .000 .000 .000 .000	1 0 0 2 1 0 0 0 3 0 0	11.00 1 .00 0 .00 21.00 11.00 0 .00 0 .00 0 .00 0 .00 0 .00 0 .00 0 .00 0 .00 0 .00	00 0 0 0 0 0 0 0 0 0 0 0 0 0 0 0 0 0 0	4 1 0 0 1 1 2 4 4 4 0 0	4 1 0 0 1 2 4 4 0 0 0 1 1 1 2 4 1 0 0 0 1 1 1 1 1 1 1 1 1 1 1 1 1 1 1	4.0 2.5 1.7 1.3 1.2 1.3 1.7 2.0 1.8 1.6 1.5 1.4 1.4 1.4 1.3	2 0 3 0 1 1 0 0 2 0 0 3 0 0 0 0 0 0 0 0 0 0 0 0 0 0	4 1 2 0 0 0 1 0 0 0 0 0 0 0 0 0 0 0 0 0 0	3 0 1 1 1 0 1 6 0 0	0 0 0 0 0 0 0 1 0 0 0	3 0 1 0 0 0 0 0 0	10 2 5 6 6 5 0 0 5 0 0 5 0	10.0 6.0 5.7 5.8 5.6 4.7 4.0 4.1 3.7 3.6 3.5 3.3 3.2 2.9 2.7
LAWAR 11/9/18 at Ternessee 11/19/18 as St. John's 12/18 as Africa State 12/19/18 at Africa State 11/19/19 wave FOREST 1/5/19 wave FOREST 1/5/19 at Clemson 1/16/19 at Clemson 1/16/19 at Clemson 1/16/19 at Oldreson 1/26/19	GS	25 22 17 21 12 21 8 15 1 DNP DNP 12 7 DNP 6 DNP 10 22	4 1 2 2 2 2 0 0 1 0 1 0	7 4 4 5 5 5 2 1 2 0	.571 .250 .500 .400 .400 .000 .000 .500 .000 .0	1 0 1 0 0 0 0 0 0 0 0 0	3 2 2 3 1 0 1 1 0 2 1 0 0 0 2	.333 .000 .500 .000 .000 .000 .000 .000	1 0 0 2 1 0 0 0 3 0 0	11.00 0 .00 21.00 11.00 0 .00 0 .00 0 .00 0 .00 0 .00 0 .00	00 0 0 0 0 0 0 0 0 0 0 0 0 0 0 0 0 0 0	4 1 0 0 1 2 4 4 4 0 0	4 1 0 0 1 2 4 4 4 0 0	4.0 2.5 1.7 1.3 1.2 1.3 1.7 2.0 1.8 1.6 1.5 1.4 1.4	2 0 3 0 1 0 0 0 0 0 0 1 0 0 1 0 0 1 0 0 1 0 0 1 0 0 1 0 0 1 0 0 0 0 1 0	4 1 2 0 0 0 1 0 0 0 0 0 0 0 0 0 0 0 0 0 0	3 0 1 1 1 1 0 1 6 0 0	0 0 0 0 0 0 0 0 0 0 0 0	3 0 1 0 0 0 0 0 0	10 2 5 6 5 0 0 5 0 3 3 3	10.0 6.0 5.7 5.8 5.6 4.7 4.0 4.1 3.7 3.6 3.5 3.3
LAMAR 11/9/18 at Ternessee 11/19/18 at Ternessee 11/20/18 at Northwestern 11/28/18 as St. John's 12/1/18 at Northwestern 11/28/18 as St. John's 12/19/18 cernessee 12/19/18 cernessee 12/19/18 cernessee 12/19/18 at Vernessee 11/20/19 at Oberson 11/20/19 at Oberson 11/60/19 at O	GS	25 22 17 21 12 21 8 15 1 DNP DNP 12 7 DNP 6 DNP 10 22 2 1 DNP	4 1 2 2 2 2 0 0 1 0 1 1 0 0 0 0 0 0 0 0	7 4 4 4 5 5 2 1 2 0 0 3 1 1 0 0 2 3 0 0 0	.571 .250 .500 .400 .400 .000 .000 .500 .000 .0	1 0 0 0 0 0 0 0 0 0 0 0 0 0 0 0 0 0 0 0	3 2 2 3 1 1 0 1 1 1 0 0 2 1 0 0 0 0 0 0 0 0 0 0	.333 .000 .500 .000 .000 .000 .000 .000	1 0 0 2 1 1 0 0 3 3 0	11.00 1.00 0.00 21.00 11.00 0.00 0.00 0.00 0.00 0.00 0.00 0.00 0.00 0.00 0.00		4 1 0 0 1 2 4 4 4 0 0 0 1 1 2 0 0 0 1 1 1 1 0 0 0 0 0 0	4 1 0 0 1 2 4 4 4 0 0 0 1 1 1 2 0 0 0 0 0 0 0 0 0 0 0 0 0	4.0 2.5 1.7 1.3 1.2 1.3 1.7 2.0 1.8 1.6 1.5 1.4 1.4 1.4 1.3 1.3	2 0 3 0 1 0 0 2 0 0 0 0 0 0 0 0 0	4 1 2 0 0 0 1 0 0 0 0 0 0 0 0 0 0 0 0 1	3 0 1 1 1 1 0 0 0 0 0 1 0 0	0 0 0 0 0 0 0 0 0 0 0	3 0 1 0 0 0 0 0 0 0	10 2 5 6 5 0 0 5 0 0 5 0 0 2 0 0 0 0 0 0 0 0	10.0 6.0 5.7 5.8 5.6 4.7 4.0 4.1 3.7 3.6 3.5 3.3 2.9 2.7 2.6
LAMAP	GS	25 22 17 21 12 21 8 15 1 DNP 12 7 DNP 6 DNP 10 22 2 1 DNP 2	4 1 2 2 2 2 0 0 1 0 1 1 0 0 0 0 0 0 0 0 0	7 4 4 5 5 2 1 2 0 0 2 3 0 0 0	.571 .250 .500 .400 .000 .000 .500 .000 .000 .0	1 0 0 0 0 0 0 0 0 0 0 0 0 0 0 0 0 0 0 0	3 2 2 3 1 1 0 1 1 1 0 0 2 1 0 0 0 0 0 0 0	.333 .000 .500 .000 .000 .000 .000 .000	1 0 0 2 1 1 0 0 3 3 0 0 0 0 0 0 0 0 0 0 0 0 0 0	11.00 1.00 0.00 21.00 11.00 0.0		4 1 0 0 1 2 4 4 4 0 0 0 1 1 2 0 0 0 0 0 0 0 0 0 0 0 0 0 0	4 1 0 0 1 2 4 4 4 0 0 0 1 1 2 0 0 0 1 1 0 0 0 0 0 0 0 0 0	4.0 2.5 1.7 1.3 1.2 1.3 1.7 2.0 1.8 1.6 1.5 1.4 1.4 1.4 1.3 1.3 1.3	2 0 3 0 1 0 0 2 0 0 0 0 0 0 0 0 0	4 1 2 0 0 0 1 1 0 0 0 0 0 1 0 0 0 0 1 1 0 0 0 1 0 0 1 0 0 1 0 0 1 0 0 0 1 0 0 0 0 1 0	3 0 1 1 1 1 0 0 0 0 0 1 0 0	0 0 0 0 0 0 0 0 0 0 0 0	3 0 1 0 0 0 0 0 0 0 0	10 2 5 6 5 0 0 5 0 0 5 0 0 0 0 0 0 0 0 0 0	10.0 6.0 5.7 5.8 5.6 4.7 4.0 4.1 3.7 3.6 3.5 3.3 2.9 2.7 2.6
LAMAR 11/9/18 all Ternessee 11/19/18 all Ternessee 11/29/18 all Ternessee 11/29/18 all Africa 12/19/18 all Africa 12/19/19 all Africa 12/19 all Africa 12/19/19 all Africa 12/19/19 all Demonstration 11/19/19 all Demonstration 11/19/	GS	25 22 17 21 12 21 8 15 1 DNP 12 7 DNP 6 DNP 10 22 2 1 DNP 2 2 2	4 1 2 2 2 2 0 0 1 0 1 1 0 0 0 0 0 0 0 0	7 4 4 4 5 5 2 1 2 0 0 3 1 1 0 0 2 3 0 0 0	.571 .250 .500 .400 .400 .000 .000 .500 .000 .0	1 0 0 0 0 0 0 0 0 0 0 0 0 0 0 0 0 0 0 0	3 2 2 3 1 1 0 1 1 1 0 0 2 1 0 0 0 0 0 0 0 0 0 0	.333 .000 .500 .000 .000 .000 .000 .000	1 0 0 2 1 1 0 0 3 3 0	11.00 1.00 0.00 21.00 11.00 0.00 0.00 0.00 0.00 0.00 0.00 0.00 0.00 0.00 0.00		4 1 0 0 1 2 4 4 4 0 0 0 1 1 2 0 0 0 1 1 1 1 0 0 0 0 0 0	4 1 0 0 1 2 4 4 4 0 0 0 1 1 1 2 0 0 0 0 0 0 0 0 0 0 0 0 0	4.0 2.5 1.7 1.3 1.2 1.3 1.7 2.0 1.8 1.6 1.5 1.4 1.4 1.4 1.3 1.3	2 0 3 0 1 0 0 2 0 0 0 0 0 0 0 0 0	4 1 2 0 0 0 1 0 0 0 0 0 0 0 0 0 0 0 0 0 1	3 0 1 1 1 1 0 0 0 0 0 1 0 0	0 0 0 0 0 0 0 0 0 0 0	3 0 1 0 0 0 0 0 0 0	10 2 5 6 5 0 0 5 0 0 5 0 0 2 0 0 0 0 0 0 0 0	10.0 6.0 5.7 5.8 5.6 4.7 4.0 4.1 3.7 3.6 3.5 3.3 2.9 2.7 2.6
1.1/918	GS	25 22 17 21 12 21 8 15 1 DNP DNP 12 7 DNP 6 DNP 10 22 2 1 DNP 2 DNP	4 1 2 2 2 2 0 0 1 0 1 1 0 0 0 0 0 0 0 0 0	7 4 4 5 5 2 1 2 0 0 2 3 0 0 0	.571 .250 .500 .400 .000 .000 .500 .000 .000 .0	1 0 0 0 0 0 0 0 0 0 0 0 0 0 0 0 0 0 0 0	3 2 2 3 1 1 0 1 1 1 0 0 2 1 0 0 0 0 0 0 0	.333 .000 .500 .000 .000 .000 .000 .000	1 0 0 2 1 1 0 0 3 3 0 0 0 0 0 0 0 0 0 0 0 0 0 0	11.00 1.00 0.00 21.00 11.00 0.0		4 1 0 0 1 2 4 4 4 0 0 0 1 1 2 0 0 0 0 0 0 0 0 0 0 0 0 0 0	4 1 0 0 1 2 4 4 4 0 0 0 1 1 2 0 0 0 1 1 0 0 0 0 0 0 0 0 0	4.0 2.5 1.7 1.3 1.2 1.3 1.7 2.0 1.8 1.6 1.5 1.4 1.4 1.4 1.3 1.3 1.3	2 0 3 0 1 0 0 2 0 0 0 0 0 0 0 0 0	4 1 2 0 0 0 1 1 0 0 0 0 0 1 0 0 0 0 1 1 0 0 0 1 0 0 1 0 0 1 0 0 1 0 0 0 1 0 0 0 0 1 0	3 0 1 1 1 1 0 0 0 0 0 1 0 0	0 0 0 0 0 0 0 0 0 0 0 0	3 0 1 0 0 0 0 0 0 0 0	10 2 5 6 5 0 0 5 0 0 5 0 0 0 0 0 0 0 0 0 0	10.0 6.0 5.7 5.8 5.6 4.7 4.0 4.1 3.7 3.6 3.5 3.3 2.9 2.7 2.6
LAMAP	GS	25 22 17 21 12 21 8 15 1 DNP DNP 12 7 DNP 6 DNP 10 22 2 DNP DNP	4 1 2 2 2 0 0 1 0 1 1 0 0 0 0 0 0 0 0 0 0	7 4 4 5 5 5 2 1 2 0 0 2 3 0 0 0 1 0 0 0	.571 .250 .500 .400 .400 .000 .000 .500 .000 .0	1 0 0 0 0 0 0 0 0 0 0 0 0 0 0 0 0 0 0 0	3 2 2 3 3 1 0 0 1 1 1 0 0 2 1 0 0 0 0 0 0 0 0 0 0	.333 .000 .500 .000 .000 .000 .000 .000	1 0 0 2 1 0 0 0 3 0 0 0 0 0 0 0 0 0 0 0 0 0 0 0	11.00 1 .00 0 .00 21.00 11.00 0 .00 0	10	4 1 0 0 1 1 2 4 4 4 0 0 0 0 0 0 0 0 0 0 0 0 0 0 0 0	4 1 0 0 1 2 4 4 4 0 0 0 1 1 2 0 0 0 0 0 0 0 0 0 0 0 0 0 0	1.6 1.7 2.0 1.8 1.4 1.4 1.4 1.3 1.3 1.2 1.1	2 0 3 0 1 0 2 0 0 0 0 0 0 0 0 0 0	4 1 2 0 0 0 1 1 0 0 0 0 0 0 0 0 0 0 0 0 0	3 0 1 1 1 0 0 0 0 0 0 0 0 0	0 0 0 0 0 0 0 0 0 0 0	3 0 1 0 0 0 0 0 0 0 0 0 0 0 0 0 0 0 0 0	10 2 5 6 5 0 0 5 0 0 2 0 0 0 0 0 0	10.0 6.0 5.7 5.8 5.6 4.7 4.0 4.1 3.7 3.6 3.5 3.3 2.9 2.7 2.6 2.4 2.3
LAMAP    11/9/18	GS	25 22 17 21 12 21 8 15 1 DNP DNP 12 7 DNP 6 DNP 10 22 1 1 DNP 2 2 1 DNP 5	4 1 2 2 2 2 0 0 1 0 1 1 0 0 0 0 0 0 0 0 0	7 4 4 5 5 5 2 1 2 0 0 2 3 0 0 0 1 0 0 0 0 0 0 0 0 0 0 0 0 0 0 0	.571 .250 .500 .400 .400 .000 .000 .500 .000 .0	1 0 0 0 0 0 0 0 0 0 0 0 0 0 0 0 0 0 0 0	3 2 2 3 1 0 0 1 1 1 0 0 2 1 0 0 0 0 0 0 2 2	.333 .000 .500 .000 .000 .000 .000 .000	1 0 0 2 1 1 0 0 3 3 0	11.00 1 .00 0 .00 21.00 11.00 0 .00 0	10	4 1 0 0 1 1 2 4 4 4 0 0 0 0 0 0 0 0 0 0 0 0 0 0 0 0	4 1 0 0 1 2 4 4 4 0 0 0 0 1 1 2 0 0 0 0 0 0 0 0 0 0 0 0 0	4.0 2.5 1.7 1.3 1.2 1.3 1.7 2.0 1.8 1.6 1.5 1.4 1.4 1.3 1.3 1.3 1.3	2 0 3 0 1 0 2 0 3 0 0 0 0 1 1 0 0 0 0 0 0 0 0 0 0 0 0	4 1 2 0 0 0 1 1 0 0 0 0 0 0 0 0 0 0 0 0 0	3 0 1 1 1 0 0 0 0 0 0 0 0 0 0 0 0 0 0 0	0 0 0 0 0 0 0 0 0 0 0 0 0 0 0 0 0 0 0	3 0 1 0 0 0 0 0 0 0 0 0 0 0 0 0 0 0 0 0	10 2 5 6 5 0 0 5 0 0 5 0 0 0 0 0 0 0 0 0 0 0	10.0 6.0 5.7 5.8 5.6 4.7 4.0 4.1 3.7 3.6 3.5 3.3 2.9 2.7 2.6 2.4 2.3
LAMAR 11/9/18 at Ternessee 11/19/18 at Northwestern 11/28/18 as St. John's 12/18 at Northwestern 11/28/18 as St. John's 12/18 at Northwestern 11/28/18 as St. John's 12/18 at Northwestern 11/28/18 at Northwestern 12/19/18 cernesse 12/19/18 cernesse 11/29/18 at Northwestern 11/29/19 at Oberson 11/18/19 at Oberson 11/18/19 at Oberson 11/18/19 at Oberson 11/18/19 at Northe Damie 11/29/19 at Northe Damie 12/29/19 at Northe Damie 12/29/19 at Northe Damie 12/29/19 at Northe Damie 2/19/19 at Northe Da	GS	25 22 17 21 12 21 8 15 1 DNP DNP 12 7 DNP 6 DNP 10 22 2 1 DNP DNP 5 11	4 1 2 2 2 0 0 1 0 1 1 0 0 0 0 0 0 0 0 0 0	7 4 4 5 5 5 2 1 2 0 0 2 3 0 0 0 1 0 0 0 0 0 0 0 0 0 0 0 0 0 0 0	.571 .250 .500 .400 .400 .000 .000 .500 .000 .0	1 0 0 0 0 0 0 0 0 0 0 0 0 0 0 0 0 0 0 0	3 2 2 3 1 0 0 1 1 1 0 0 2 1 0 0 0 0 0 0 2 2	.333 .000 .500 .000 .000 .000 .000 .000	1 0 0 2 1 0 0 0 3 0 0 0 0 0 0 0 0 0 0 0 0 0 0 0	11.00 1 .00 0 .00 21.00 11.00 0 .00 0	10	4 1 0 0 1 1 2 4 4 4 0 0 0 0 0 0 0 0 0 0 0 0 0 0 0 0	4 1 0 0 1 2 4 4 4 0 0 0 1 1 2 0 0 0 0 0 0 0 0 0 0 0 0 0 0	1.6 1.7 2.0 1.8 1.4 1.4 1.4 1.3 1.3 1.2 1.1	2 0 3 0 1 0 2 0 0 0 0 0 0 0 0 0 0 0	4 1 2 0 0 0 1 1 0 0 0 0 0 0 0 0 0 0 0 0 0	3 0 1 1 1 0 0 0 0 0 0 0 0 0	0 0 0 0 0 0 0 0 0 0 0	3 0 1 0 0 0 0 0 0 0 0 0 0 0 0 0 0 0 0 0	10 2 5 6 5 0 0 5 0 0 2 0 0 0 0 0 0	10.0 6.0 5.7 5.8 5.6 4.7 4.0 4.1 3.7 3.6 3.5 3.3 2.9 2.7 2.6 2.4 2.3
LAMAR 11/9/18  at Terressee 11/19/18  at Terressee 11/19/18  at Terressee 11/19/18  ITROPINA 11/16/18  ITROPINA 11/16/19  ITROP	GS	25 22 17 21 12 21 8 15 1 DNP 10 22 2 1 DNP 2 2 DNP 5 11 DNP	4 1 2 2 2 2 0 0 1 0 1 1 0 0 0 0 0 0 0 0 0	7 4 4 5 5 5 2 1 2 0 0 2 3 0 0 0 1 0 0 0 0 0 0 0 0 0 0 0 0 0 0 0	.571 .250 .500 .400 .400 .000 .000 .500 .000 .0	1 0 0 0 0 0 0 0 0 0 0 0 0 0 0 0 0 0 0 0	3 2 2 3 1 0 0 1 1 1 0 0 2 1 0 0 0 0 0 0 2 2	.333 .000 .500 .000 .000 .000 .000 .000	1 0 0 2 1 1 0 0 3 3 0	11.00 1 .00 0 .00 21.00 11.00 0 .00 0	10	4 1 0 0 1 1 2 4 4 4 0 0 0 0 0 0 0 0 0 0 0 0 0 0 0 0	4 1 0 0 1 2 4 4 4 0 0 0 0 1 1 2 0 0 0 0 0 0 0 0 0 0 0 0 0	4.0 2.5 1.7 1.3 1.2 1.3 1.7 2.0 1.8 1.6 1.5 1.4 1.4 1.3 1.3 1.3 1.3	2 0 3 0 1 0 2 0 3 0 0 0 0 1 1 0 0 0 0 0 0 0 0 0 0 0 0	4 1 2 0 0 0 1 1 0 0 0 0 0 0 0 0 0 0 0 0 0	3 0 1 1 1 0 0 0 0 0 0 0 0 0 0 0 0 0 0 0	0 0 0 0 0 0 0 0 0 0 0 0 0 0 0 0 0 0 0	3 0 1 0 0 0 0 0 0 0 0 0 0 0 0 0 0 0 0 0	10 2 5 6 5 0 0 5 0 0 5 0 0 0 0 0 0 0 0 0 0 0	10.0 6.0 5.7 5.8 5.6 4.7 4.0 4.1 3.7 3.6 3.5 3.3 2.9 2.7 2.6 2.4 2.3
2018-19 (at Tech)	GS	25 22 17 21 12 21 8 15 1 DNP DNP 12 7 DNP 6 DNP 10 22 2 1 DNP DNP 5 11	4 1 2 2 2 2 0 0 1 0 1 1 0 0 0 0 0 0 0 0 0	7 4 4 5 5 5 2 1 2 0 0 2 3 0 0 0 1 0 0 0 0 0 0 0 0 0 0 0 0 0 0 0	.571 .250 .500 .400 .400 .000 .000 .500 .000 .0	1 0 0 0 0 0 0 0 0 0 0 0 0 0 0 0 0 0 0 0	3 2 2 3 1 0 0 1 1 1 0 0 2 1 0 0 0 0 0 0 2 2	.333 .000 .500 .000 .000 .000 .000 .000	1 0 0 2 1 1 0 0 3 3 0	11.00 1 .00 0 .00 21.00 11.00 0 .00 0	10	4 1 0 0 1 1 2 4 4 4 0 0 0 0 0 0 0 0 0 0 0 0 0 0 0 0	4 1 0 0 1 2 4 4 4 0 0 0 0 1 1 2 0 0 0 0 0 0 0 0 0 0 0 0 0	4.0 2.5 1.7 1.3 1.2 1.3 1.7 2.0 1.8 1.6 1.5 1.4 1.4 1.3 1.3 1.3 1.3	2 0 3 0 1 0 2 0 3 0 0 0 0 1 1 0 0 0 0 0 0 0 0 0 0 0 0	4 1 2 0 0 0 1 1 0 0 0 0 0 0 0 0 0 0 0 0 0	3 0 1 1 1 0 0 0 0 0 0 0 0 0 0 0 0 0 0 0	0 0 0 0 0 0 0 0 0 0 0 0 0 0 0 0 0 0 0	3 0 1 0 0 0 0 0 0 0 0 0 0 0 0 0 0 0 0 0	10 2 5 6 5 0 0 5 0 0 5 0 0 0 0 0 0 0 0 0 0 0	10.0 6.0 5.7 5.8 5.6 4.7 4.0 4.1 3.7 3.6 3.5 3.3 2.9 2.7 2.6 2.4 2.3

PRAIRIE VIEW A&M ......11/23/18 at Northwestern..

vs St. John's. FLORIDA A&M

GARDNER-WEBB..

at Arkansas.....

GEORGIA ... KENNESAW STATE ...... 12/28/18 USC UPSTATE. WAKE FOREST.

11/28/18

..12/9/18

.12/19/18

....1/5/19

DNP DNP

DNP

DNP DNP

### STUDENT-ATHLETE PROFILES

## **MALACHI RICE**

### Guard • 6-0 • 186 • Junior • Indianapolis, Ind. • Brebeuf Jesuit Prep

Non-scholarship point guard who enrolled in classes and joined the Tech program in the summer of 2017 ... Left-handed ... Played in six games for the Jackets ... Born in London, England; is one of three children ... Older brother is a distance runner on the track team at Columbia University ... His twin brother Isaiah is a basketball player at Vanderbilt ... His uncle played basketball at Alabama from 1988-91 ... Began playing basketball in a recreational league at age 4 ... Studying business administration.



Played in two games, one minute each against East Carolina and UT Rio Grande Valley ... Took one shot against the Vaqueros.

Played in six games, including four ACC games, for a total of six minutes ... Took one shot from the floor but did not score.

#### **High School**

Played four years, lettering in three, on the varsity team for coach Todd Howard at Brebeuf Jesuit Preparatory School ... Led Brebeuf to Circle City Conference championships twice, averaging 11.6 points and 2.8 assists as a senior in 2017, and a secional title in 2016, when he averaged 6.8 points and 2.4 assists ... He scored 15 points with four assists in Brebeuf's sectional championship win over Crispus Attucks ... Played in the Marion County all-star game following his senior year.

#### CAREER HIGHS

FG attempts: 1, UTRGV -- 11/21/18 Minutes: 2, Florida A&M -- 12/17/17

2017-18Date (	GS Min	FG	FGA	Pct	3FG	FGA	Pct	FT	FTA	Pct	OR	DR	Tot	Ava	PF FO	A	T0	Blk	Stl	Pts	Α
s UCLA11/11/17	DNP				o. u					. 01	0	5.11		9		.,		5(	0		- "
ETHUNE-COOKMAN 11/19/17	DNP																				
TRGV11/22/17	1	0	0	.000	0	0	.000	0	0	.000	0	0	0	0.0	0 0	0	1	0	0	0	(
ORTH TEXAS11/24/17	DNP																				
ORTHWESTERN11/28/17	DNP																				
RAMBLING STATE12/1/17	DNP																				
ENNESSEE12/3/17	DNP																				
Wofford12/06/17	DNP																				
ORIDA A&M12/17/17	2	0	1	.000	0	0	.000	0	0	.000	0	0	0	0.0	0.0	0	0	0	0	0	
Georgia12/19/17	DNP																				
RIGHT STATE12/22/17	DNP																				
DPPIN STATE12/27/17	DNP																				
Notre Dame12/30/17	DNP																				
AMI1/3/18	DNP																				
LE1/6/18	DNP																				
OTRE DAME1/10/18	DNP																				
Pittsburgh1/13/18	1	0	0	.000	0	0	.000	0	0	.000	0	0	0	0.0	0.0	0	0	0	0	0	
RGINIA1/18/18	DNP																				
North Carolina1/20/18	DNP																				
Florida State1/24/18	DNP																				
EMSON1/28/18	DNP																				
RACUSE1/31/18	DNP																				
Boston College2/4/18	DNP																				
Louisville2/8/18	DNP																				
JKE2/11/18	DNP																				
Wake Forest2/14/18	1	0	0	.000	0	0	.000	0	0	.000	0	0	0	0.0	0 0	0	0	0	0	0	
RGINIA TECH2/17/18	1	0	0	.000	0	0	.000	0	0	.000	0	0	0	0.0	0.0	0	0	0	0	0	
Virginia2/21/18	DNP																				
Clemson2/24/18	0	0	0	.000	0	0	.000	0	0	.000	0	0	0	0.0	0.0	0	0	0	0	0	
STATE3/1/18	DNP																				
AKE FOREST3/3/18	DNP																				
Boston College3/6/18	DNP																				
tals	0 6	0	1	.000	0	0	.000	0	0	.000	0	0	0	0.0	0 0	0	1	0	0	0	
118-19Date (	GS Min	FG !	FGA	Pct	3FG	FGA	Pct	FT	FTA	Pct	OR	DR	Tot	Ava	PF FO	А	TO	Blk	Stl	Pts	
MAR11/9/18	DNP				U. U						0	5.11		9		-11		5(	0		
Tennessee11/13/18	DNP																				
AST CAROLINA11/16/18	1	0	Λ	.000	0	0	.000	0	0	.000	0	0	0	0.0	1.0	Λ	0	0	0	0	
	1	-			-	-		0	-		-	-	0			0	0	0	0	-	
FRGV11/21/18	DAID	0	- 1	.000	0	U	.000	U	U	.000	0	0	U	0.0	0 0	U	U	U	U	0	

Totale	Λ	2	Λ	- 1	nnn	n	Λ	nnn	Λ	Λ	nnn	Λ	Λ	Λ	0.0	- 1	N	Λ	Λ	Λ	Λ	Λ	0.0
vs. Notre Dame3/12/19		DNP																					
at NC State3/6/19		DNP																					
BOSTON COLLEGE3/3/19		DNP																					
at Virginia2/27/19		DNP																					
at Miami2/23/19		DNP																					
PITTSBURGH2/20/19		DNP																					
FLORIDA STATE2/16/19		DNP																					
at Virginia Tech2/13/19		DNP																					
at Notre Dame2/10/19		DNP																					
CLEMSON2/6/19		DNP																					
at Florida State2/2/19		DNP																					
NORTH CAROLINA1/29/19		DNP																					
at Duke1/26/19		DNP																					
NOTRE DAME1/22/19		DNP																					
LOUISVILLE1/19/19		DNP																					
at Clemson 1/16/19		DNP																					
at Syracuse1/12/19		DNP																					
VRGINIA TECH1/9/19		DNP																					

Year	GP	GS	MP	Avg	FG	FGA	Pct	3FG	3FGA	Pct	FT	FTA	Pct.	Off	Def	Tot	Avg	PF	F0	Ast	T0	Blk	Stl	Pts	Avg
2017-18	6	0	6	1.0	0	1	.000	0	0	.000	0	0	.000	0	0	0	0.0	0	0	0	1	0	0	0	0.0
2018-19	2	0	2	1.0	0	1	.000	0	0	.000	0	0	.000	0	0	0	0.0	1	0	0	0	0	0	0	0.0
TOTAL	8	n	ρ	1.0	n	2	.000	0	0	.000	0	0	.000	0	0	0	0.0	1	0	0	1	0	0	0	0.0
		7.1-7.0	TIOC		2484		1000										0.0								
CAREE	R SI																0.0							•	
CAREE		/AT//S	TICS -		GAIM FG	<b>ES</b> FGA	Pct	3FG	3FGA	Pct	FT	FTA	Pct.	Off	Def	Tot	Avg	PF	F0	Ast	TO	Blk	Stl	Pts	Avç
<b>CAREE</b> Year	R SI			ACC (				<b>3FG</b> :	BFGA 0			FTA 0		<b>Off</b> 0	Def 0	Tot 0		<b>PF</b> 0	<b>F0</b> 0	Ast 0	T0 0	Blk 0	Stl 0	•	Av
	R SI			ACC (			Pct	<b>3FG</b> 3	BFGA	Pct	FT	FTA 0	Pct.	Off O	Def 0	Tot 0	Avg	<b>PF</b> 0	<b>FO</b> 0	Ast 0	T0 0	Blk 0	Stl 0	•	



### **KRISTIAN SJOLUND**

### KNISTIAN SJULUND

### Forward • 6-8 • 213 • Sophomore • Katy, Texas • Obra D. Tompkins HS

#### General

Successful and versatile high school player with international experience ... Has the ability to stretch the floor with his jump shot, has impressive shot mechanics, a smooth shooting motion and deep range on his shot ... Runs the floor well, has good athleticism, hands and footwork ... Has a 6-foot, 10.25-inch wingspan, and gained 10 pounds and two inches on his vertical jump since pre-season of his freshman year while doing extra work with strength coach Dan Taylor on practice days ... Enrolled at Tech on the heels of the graduation of San Antonio native Ben Lammers, and followed two other Texans of note in the Tech program, forwards Chris Bosh and Jeremis Smith ... Grew up in Kongsberg, Norway, but has lived in Texas



since 2014 ... Oldest of four children ... Began playing basketball at age nine, following in his father's footsteps ... His father played college basketball at Florida Atlantic from 1993-97 ... Started organized basketball at age 5 ... Studying business administration.

#### 2018-19

Played in 21 games, with his most extensive court time coming in a six-game stretch before Boston College (48 points in 127 minutes) ... Did not play vs. BC, played two minutes at NC State, and scored six points in seven minutes in the ACC Tournament against Notre Dame ... Two double-figure games in that stretch, 11 points each against Virginia Tech and Florida State ... In his 13 games prior to that, scored nine total points in 62 total minutes.

#### **High School/International**

Attended Obra D. Tompkins High School where he played four years for coach Bobby Sanders ... Helped lead the Falcons to the 2018 state finals in the 6A classification ... Earned all-region III 6A honors by the Texas Association of Basketball Coaches as a junior and senior ... Named to the district 19-6A second team in 2015 and 2016 ... Played for the Shooting Stars Red AAU team, coached by Stephon Leary, from 2015-17 ... Played with Norway in the 2015 FIBA U16 European Championships, averaging 18.7 points and 5.9 rebounds a game; then in 2017, he played in the U18 Nordic Championship and scored 7.2 points a game ... Had 30 scholarship offers, according to the Katy Times; his top schools were Georgia Tech, Baylor, Tulane, Tulsa and Ole Miss, among others.

"Kristian is very skilled for his size, with great understanding of the game. He's got a high IQ and can really shoot the ball. Just like the other two, a great fit for our culture at Georgia Tech," said coach Josh Pastner.

#### CAREER HIGHS

Points: 11, at Virginia Tech -- 2/13/19 ; Florida State -- 2/16/19

Rebounds: 6, at Virginia Tech -- 2/13/19

Assists: 1, 4 times

Steals: 2, at Miami -- 2/23/19

Blocks: 1, at Virginia Tech -- 2/13/19 ; Florida State -- 2/16/19

FG made: 4, at Virginia Tech -- 2/13/19

FG attempts: 8, at Virginia Tech -- 2/13/19; Florida State -- 2/16/19

3FG made: 3, at Virginia Tech -- 2/13/19; Florida State -- 2/16/19

3FG attempts: 7, at Virginia Tech -- 2/13/19; Florida State -- 2/16/19; Pittsburgh -- 2/20/19

FT made: 3, Pittsburgh -- 2/20/19

FT attempts: 4, Pittsburgh -- 2/20/19

Minutes: 28, Florida State -- 2/16/19

#### CAREER ACC HIGHS

Points: 11, at Virginia Tech -- 2/13/19; Florida State -- 2/16/19

Rebounds: 6, at Virginia Tech -- 2/13/19

Assists: 1, at Miami -- 2/23/19; at NC State -- 3/6/19

Steals: 2, at Miami -- 2/23/19

Blocks: 1, at Virginia Tech -- 2/13/19; Florida State -- 2/16/19

FG made: 4, at Virginia Tech -- 2/13/19

FG attempts: 8, at Virginia Tech -- 2/13/19; Florida State -- 2/16/19

3FG made: 3, at Virginia Tech -- 2/13/19; Florida State -- 2/16/19

3FG attempts: 7, at Virginia Tech -- 2/13/19; Florida State -- 2/16/19; Pittsburgh -- 2/20/19

FT made: 3, Pittsburgh -- 2/20/19

FT attempts: 4, Pittsburgh -- 2/20/19

Minutes: 28, Florida State -- 2/16/19

SJOLUND GAM									_												
018-19Date GS		FG		Pct	3FG I		Pct	FT		Pct	OR	DR		Avg	PFF		A TO	Blk	Stl	Pts	
AMAR11/9/18	4	0	1	.000	0	1	.000	0	0	.000	0	0	0	0.0	2		0	0	0	0	
t Tennessee11/13/18	1	0	0	.000	0	0	.000	0	0	.000	0	0	0	0.0	3	-	0 (	0	0	0	
AST CAROLINA11/16/18	11	0	2	.000	0	2	.000	2	2	.000	0	3	3	1.0	0	0 1	) 1	0	0	2	
TRGV11/21/18	5	0	2	.000	0	2	.000	0	0	.000	0	1	1	1.0	2	0 1	) 1	0	0	0	
RAIRIE VIEW11/23/18	DNP																				
t Northwestern11/28/18	DNP																				
St. John's12/1/18	DNP																				
.ORIDA A&M12/9/18	9	1	3	.333	- 1	2	.500	0	0	.000	0	1	1	1.0	2	0 1	) 2	0	0	3	
ARDNER-WEBB12/17/18	DNP																				
Arkansas12/19/18	DNP																				
EORGIA12/22/18	6	0	1	.000	0	1	.000	0	0	.000	0	0	0	0.8	0	0 1	0 (	0	0	0	
ENNESAW STATE 12/28/18	6	0	0	.000	0	0	.000	0	0	.000	0	0	0	0.7	1	0	1 0	0	0	0	
SC UPSTATE1/2/19	1	0	0	.000	0	0	.000	0	0	.000	0	0	0	0.6	0	0 1	0 (	0	0	0	
AKE FOREST1/5/19	DNP																				
RGINIA TECH1/9/19	DNP																				
Syracuse1/12/19	DNP																				
t Clemson	5	0	0	.000	0	0	.000	0	0	.000	0	0	0	0.6	1	0 1	0 (	0	0	0	
OUISVILLE1/19/19	6	0	1	.000	0	1	.000	1	2	.500	0	0	0	0.5	2	0 1	) 1	0	0	- 1	
OTRE DAME1/22/19	DNP																				
Duke1/26/19	1	1	1:	1.000	1	1	1.000	0	0	.000	0	0	0	0.5	0	0 1	0 (	0	0	3	
ORTH CAROLINA1/29/19	3	n		.000	0		.000	0	0	.000	0	2	2	0.6	0		) ()	0	0	0	
Florida State2/2/19	DNP			.000			.000			.000		-	-	0.0			, ,				
LEMSON2/6/19	4	0	0	.000	0	0	.000	0	0	.000	0	0	0	0.5	0	0 (	) 1	0	0	0	
Notre Dame	9	3	5	.600	2	3	.667	0	0	000	0	0	0	0.5	1	0 1	) 1	0	1	8	
Virginia Tech2/13/19	26	4	8	.500	3	7	.429	0	0	.000	1	5	6	0.9		0 1		1	0	11	
.ORIDA STATE2/16/19 *	28	3	8	.375	3	7	.429	2	-	.000	0	5	5	1.1	3		) 1	1	0	11	
TTSBURGH2/20/19 *	24	2	7	.286	2	7	.286	3	_	.750	0	0	0	11	2	-	) 3	0	0	9	
Miami2/23/19 *	22	2	7	.286	0	4	.000	0	0	.000	0	1	1	1.1		0	, ,	0	2	4	
t Virginia	18	2		.400	1		.500	0	0	.000	1	2	3	1.2		0 1		0	1	5	
OSTON COLLEGE3/3/19	DNP	_	J	JUUT		2	.000	U	U	.000		2	J	1.4		U	, ,	U	- 1	J	
t NC State3/6/19	2	0	0	.000	0	Λ	.000	0	Ο	.000	0	Λ	Λ	1.1	0	0	1 1	0	0	0	
s. Notre Dame3/12/19	7	2	4	.500	2	4	.500	0	0	.000	0	0	0	1.0	U	0 1	) ()	0	U	6	

Year	GP	GS	MP	Avg	FG	FGA	Pct	3FG	3FGA	Pct	FT	FTA	Pct.	0ff	Def	Tot	Avg	PF	F0	Ast	T0	Blk	Stl	Pts	Αv
2018-19	21	4	198	9.4	20	56	.357	15	45	.333	8	10	.800	2	20	22	1.0	25	0	4	14	2	4	63	3.0
TOTAL	21	4	198	9.4	20	56	.357	15	45	.333	8	10	.800	2	20	22	1.0	25	0	4	14	2	4	63	3.0
0405	'D 01		TIOO	100	2455																				
CAREE	R SI	/ATI/S	TICS -	ACC (	GAM	ES																			
	<b>R S</b> 1	<i>ATIS</i> GS	TICS -	ACC (	GAM FG	<b>ES</b> FGA	Pct	3FG	3FGA	Pct	FT	FTA	Pct.	Off	Def	Tot	Avg	PF	F0	Ast	TO	Blk	Stl	Pts	A
<b>CAREE Year</b> 2018-19							Pct .395	<b>3FG</b> 3	<b>3FGA</b> 33	Pct .364	FT 6	<b>FTA</b> 8	<b>Pct.</b> .750	<b>Off</b> 2	<b>Def</b> 15	<b>Tot</b> 17	<b>Avg</b> 1.4	<b>PF</b> 14	<b>F0</b>	Ast 2	<b>T0</b>	<b>Blk</b> 2	StI 4	<b>Pts</b> 52	<b>Av</b> 4.

### **MOSES WRIGHT**

### Forward • 6-9 • 230 • Junior • Raleigh, N.C. • William G. Enloe HS

#### General

Rapidly developing forward from Raleigh, N.C., described as a "late-bloomer" whose best basketball is ahead of him ... Earned significant playing time early in his freshman season and again late in the year as injuries thinned Tech's ranks ... Blossomed into a major contributor at the end of his sophomore season ... Has gained the ability to impact the game at both ends with his scoring, rebounding and shot-blocking skills ... Has grown four inches and added 40 pounds since his sophomore year in high school ... Has good athleticism and a high basketball IQ, at his best when he attacks the basket on offense and crashes the boards ... First North Carolina native to sign with Tech since Anthony Morrow (Charlotte), who played



at Tech from 2004-08 and is an eight-year NBA veteran ... Wore No. 12 as a freshman, changed to No. 5 as a sophomore ... Began playing basketball by trying out for his high school team at the age of 14 ... Enjoys swimming and working puzzles ... Studying business administration.

#### 2018-19

Finished the season with the best game of his career to date, scoring 25 points in the ACC Tournament against Notre Dame ... Made 12-of-18 shots from the floor, grabbed seven rebounds, had three assists and two blocked shots ... Averaged 15.6 points and 6.2 rebounds in the last five games, four of them away from home, while hitting 36-of-58 shots from the floor (62 pct.) ... Scored a career-high 19 at Miami, 10 against Boston College and 18 in his return home to Raleigh against NC State ... Started the final seven games of the season, 21 altogether ... Initially replaced the injured Evan Cole at the "4" spot, starting 13 games, and was inconsistent despite logging three double-figure games ... Played 21 minutes off the bench at Clemson and started against Louisville with Abdoulaye Gueye absent (16 points, seven rebounds, 7-of-12 FG combined) earlier in the ACC schedule ... Scored 11 points vs. UTRGV (5-of-8 FG), 12 points (5-of-8 FG) vs. St. John's, 10 (5-of-8 FG) vs. Kennesaw State for his only other double-digit games ... Finished as Tech's No. 5 scorer in ACC games (6.1 ppg), while averaging 3.6 rebounds and hitting 47.2 percent of his field goals.

#### 2017-18

Received his most extensive playing time since before Christmas with an average of 23.1 minutes over Tech's final eight games, including a season-high of 35 at Virginia ... Averaged 4.3 points and 4.9 rebounds ... Had played very little in Tech's first 11 ACC games ... Started four straight games (8.3 ppg, 5.5 rpg) around the holiday before seeing his minutes curtailed when ACC play began ... Had played a total of 19 minutes in five games over a 12-game span for Tech before Tech's Feb. 11 game against Duke, in which he had nine points and seven rebounds in 20 minutes ... Scored a season-best 19 points (8-9 FG) with seven rebounds and three steals in a season-high 27 minutes against Florida A&M ... Had four points, six rebounds, one assist, one block and one steal in 26 minutes at Georgia ... Grabbed a season-high eight rebounds against Bethune-Cookman ... Scored six points each against Tennessee and Wofford ... Had five big rebounds in 17 minutes against Northwestern.

#### **High School**

Under head coach Patrick Paye, employed a deft inside-out offensive attack while his 7-foot-2 wingspan allowed him to wreak havoc on the glass ... In his senior season, led his team in scoring (22.0 ppg), rebounding (11.0 rpg), blocks (2.0 bpg) and three-point shooting (41.0 pct.) ... Earned all-conference and all-region honors his senior season and was also selected to play in the North Carolina-South Carolina All-Star game ... Played for the Garner Road Elite in the AAU circuit, from which coach Dwayne West has sent players like Isaiah Hicks (North Carolina) and T.J. Warren (NC State) to ACC programs ... Also played and lettered one year in tennis.



Year	GP	GS	MP	Avg	FG	FGA	Pct	3FG 3	BFGA	Pct	FT	FTA	Pct.	Off	Def	Tot	Avg	PF	F0	Ast	T0	Blk	Stl	Pts	A
2017-18	25	10	414	16.6	35	114	.307	2	31	.065	19	35	.543	25	60	85	3.4	42	2	17	29	13	16	91	3
2018-19	30	21	556	18.5	87	185	.470	5	24	.208	22	45	.489	23	89	112	3.7	37	0	23	34	19	13	201	(
TOTAL	55	31	970	17.6	122	299	.408	7	55	.127	41	80	.513	48	149	197	3.6	79	2	40	63	32	29	292	Ę
CARE	ER S	ATIS	TICS -	ACC	GAMI	ES .																			
	E <b>R S</b> T	/ATT/S	TICS -	ACC Avg	<i>GAM</i> FG	FGA	Pct	3FG 3	BFGA	Pct	FT	FTA	Pct.	Off	Def	Tot	Avg	PF	F0	Ast	T0	Blk	Stl	Pts	-
Year							Pct .250	<b>3FG</b> 3	<b>BFGA</b> 18	Pct .056	<b>FT</b> 9	<b>FTA</b> 17	Pct. .529	<b>Off</b> 11	Def 22	Tot 33	<b>Avg</b> 3.0	<b>PF</b> 21	<b>F0</b>	Ast 7	<b>T0</b>	<b>Blk</b> 5	Stl 6	Pts 34	
				Avg		FGA		<b>3FG</b> 3				<b>FTA</b> 17 19		<b>Off</b> 11 13					<b>F0</b> 2 0	<b>Ast</b> 7 9					ļ



CAREER HIGHS
Points: 25, vs. Notre Dame 3/12/19
Rebounds: 8, 4 times
Assists: 5, Kennesaw State 12/28/18
Steals: 3, at Tennessee 11/13/18
Blocks: 4, Pittsburgh 2/20/19
FG made: 12, vs. Notre Dame 3/12/19
FG attempts: 18, vs. Notre Dame 3/12/19
3FG made: 1, 7 times
3FG attempts: 4, Virginia Tech 2/17/18
FT made: 3, Pittsburgh 2/20/19; at NC State 3/6/19
FT attempts: 7, Florida A&M 12/17/17
Minutes: 39, at NC State 3/6/19

CAREER ACC HIGHS
Points: 19, at Miami 2/23/19
Rebounds: 8, Virginia Tech 2/17/18; Pittsburgh 2/20/19; at NC State 3/6/19
Assists: 3, Wake Forest 1/5/19
Steals: 2, Virginia Tech 2/17/18; at Virginia 2/21/18; at Virginia 2/27/19
Blocks: 4 [t-43rd], Pittsburgh 2/20/19
FG made: 9, at Miami 2/23/19
FG attempts: 13, at Miami 2/23/19
3FG made: 1, 4 times
3FG attempts: 4, Virginia Tech 2/17/18
FT made: 4, at Clemson 2/24/18
FT attempts: 5, at Clemson 2/24/18
Minutes: 39, at NC State 3/6/19



	GAN						_		_														
2017-18		GS	Min	FG		Pct	3FG		Pct		FTA	Pct	OR	DR	Tot	Avg	PF FO	Α	T0	Blk	Stl	Pts	Αv
/s UCLA		•	16	0	6	.000	0	1	.000	0	0	.000	2	0	2	2.0	2 0	0	0	0	1	0	0.
BETHUNE-COOKMAN .			20	2	7	.286	0	1	.000	0	0	.000	1	7	8	5.0	4 0	3	2	1	0	4	2.0
UTRGV			11	1	3	.333	0	0	.000	3	-	.500	0	0	0	3.3	2 0	0	2	1	1	5	3.0
VORTH TEXAS			11	2	5	.400	0		.000	0		.000	1	1	2	3.0	2 0	0	0	3	1	4	3.3
NORTHWESTERN			17	1	3	.333	0	1	.000	1		1.000	1	4	5	3.4	1 0	1	0	0	0	3	3.2
GRAMBLING STATE			6	0	2	.000	0	0	.000	0		.000	1	1	2	3.2	2 0	0	1	0	0	0	2.
TENNESSEE	12/3/17		11	2	4	.500	1	1	1.000	1	2	.500	0	0	0	2.7	0 0	0	0	0	0	6	3.
at Wofford	12/06/17		23	2	6	.333	0	3	.000	2	21	1.000	0	4	4	2.9	0 0	0	1	0	0	6	3.5
FLORIDA A&M	12/17/17	*	27	8	9	.889	0	1	.000	3	7	.429	1	6	7	3.3	1 0	0	1	1	3	19	5.2
at Georgia	12/19/17	*	26	2	5	.400	0	0	.000	0	0	.000	2	4	6	3.6	0 0	1	2	1	1	4	5.
NRIGHT STATE	12/22/17	*	21	1	4	.250	0	2	.000	0		.000	1	4	5	3.7	2 0	2	2	1	2	2	4.8
COPPIN STATE	12/27/17	*	21	2	6	.333	0	0	.000	0	0	.000	2	2	4	3.8	0 0	1	1	0	0	4	4.8
at Notre Dame	12/30/17		DNP																				
VIAMI	1/3/18		2	0	0	.000	0	0	.000	0	0	.000	0	0	0	3.5	1 0	0	0	0	0	0	4.4
/ALE	1/6/18		7	0	0	.000	0	0	.000	0	0	.000	0	1	1	3.3	1 0	0	0	0	0	0	4.
NOTRE DAME			DNP																				
at Pittsburgh			3	0	1	.000	0	0	.000	0	0	.000	0	0	0	3.1	0 0	0	0	0	0	0	3.8
/RGINA			DNP																				
at North Carolina			2	0	0	.000	0	0	.000	0	0	.000	0	0	0	2.9	0 0	0	0	0	0	0	3.6
at Florida State			DNP																				
CLEMSON			DNP																				
SYRACUSE			DNP																				
at Boston College			DNP																				
it Louisville			5	0	1	.000	0	1	.000	0	0	.000	0	0	0	2.7	0 0	0	1	0	0	0	3.4
DUKE			20	3		.500	1	3	.333	2		.500	3	4	7	2.9	3 0	2	1	2	1	9	3.
at Wake Forest			16	0	3	.000	0	2	.000	0		.000	0	0	0	2.8	2 0	1	1	0	0	0	3.5
/RGINIA TECH			28	3		.375	0		.000	1	-	1.000	3	5	8	3.1	1 0	0	i	0	2	7	3.1
et Virginia			35	3	7	.429	0	1	.000	0		.000	2	5	7	3.2	5 1	0	2	0	2	6	3.1
it Virginia it Clemson			30	2	10	.200	0	3	.000	4	5	.800	1	5	6	3.4	5 1	2	2	0	1	8	4.0
IC STATE	01/110		23	1	9	.200	0	3	.000	2	4	.500		2	4	3.4	2 0	1	4	2	0	4	4.0
						-111	U	J	.UUU	2	4	.DUU	2										
					0	nnn	0	4	nnn	Δ.	0	nnn	Λ.										
			9	0	3	.000	0	1	.000	0	0	.000	0	1	1	3.3	2 0	1	3	1	0	0	
vs Boston College	3/6/18		24	0	6	.000	0	3	.000	0	0	.000	2	4	6	3.4	4 0	2	2	0	1	0	3.6
vs Boston College	3/6/18	10		0	6	.000		3			0												3.8 3.6 <b>3.6</b>
WAKE FORESTvs Boston College Totals	3/6/18		24 <b>414</b>	0 35	6 114	.000 . <b>307</b>	0 <b>2</b>	31	.000 .065	0 19	0 35	.000 .543	2 <b>25</b>	4 60	6 <b>85</b>	3.4 3.4	4 0 42 2	2 17	2 <b>29</b>	0 13	16	91	3.6
vs Boston College  Totals  2018-19	3/6/18 Date		24 414 Min	0 35 FG	6 114 FGA	.000 .307 Pct	0 2 3FG	3 31 FGA	.000 .065 Pct	0 19 FT	0 35 FTA	.000 .543 Pct	2 25 OR	4 60 DR	6 85 Tot	3.4 3.4 Avg	4 0 42 2 PFF0	2 17 A	2 29 T0	0 13 Blk	1 16 Stl	0 91 Pts	3.6 3.6 Avg
vs Boston College Totals 2018-19	3/6/18 Date 11/9/18		24 414 Min 17	0 35 FG 4	6 114 FGA 6	.000 .307 Pct .667	0 2 3FG	3 31 FGA 2	.000 .065 Pct .000	0 19 FT 0	0 35 FTA	.000 .543 Pct .000	2 25 OR 0	4 60 DR 4	6 85 Tot 4	3.4 3.4 Avg 4.0	4 0 42 2 PFF0 1 0	2 17 A	2 29 T0	0 13 Blk	1 16 Stl 0	0 91 Pts 8	3.6 3.6 Avg 8.0
vs Boston College  Totals	3/6/18 Date 11/9/18 11/13/18		24 414 Min 17 23	0 35 FG 4 2	6 114 FGA 6 6	.000 .307 Pct .667 .333	0 2 3FG   0 1	3 31 FGA 2 2	.000 .065 Pct .000 .500	0 19 FT 0 2	0 35 FTA 1 21	.000 .543 Pct .000 1.000	2 25 OR 0 2	4 60 DR 4 1	6 85 Tot 4 3	3.4 3.4 Avg 4.0 3.5	4 0 42 2 PFF0 1 0 2 0	2 17 A	2 29 T0 1 2	0 13 Blk 1 0	1 16 Stl 0 3	0 91 Pts 8 7	3.6 3.6 Avg 8.0 7.5
vs Boston College	3/6/18 Date 11/9/18 11/13/18 11/16/18		24 414 Min 17 23 16	0 35 FG 4 2 2	6 114 FGA 6 6 6	.000 .307 Pct .667 .333 .333	0 2 3FG   0 1	3 31 FGA 2 2	.000 .065 Pct .000 .500	0 19 FT 0 2	0 35 FTA 1 21 3	.000 .543 Pct .000 1.000	2 25 OR 0 2 2	4 60 DR 4 1 4	6 85 Tot 4 3 6	3.4 3.4 Avg 4.0 3.5 4.3	4 0 42 2 PFF0 1 0 2 0 1 0	2 17 A 1 1	2 29 T0 1 2 2	0 13 Blk 1 0	1 16 Stl 0 3 0	0 91 Pts 8 7 6	3.6 3.6 Avg 8.0 7.5 7.0
vs Boston College			24 414 Min 17 23 16 23	0 35 FG 4 2 2 5	6 114 FGA 6 6 6 8	.000 .307 Pct .667 .333 .333 .625	3FG   0 1 1 1 0	3 31 FGA 2 2 1	.000 .065 Pct .000 .500 1.000	0 19 FT 0 2 1 1	0 35 FTA 1 21 3 4	.000 .543 Pct .000 1.000 .333 .250	2 25 0R 0 2 2	4 60 DR 4 1 4 4	6 85 Tot 4 3 6 4	3.4 3.4 Avg 4.0 3.5 4.3 4.3	4 0 42 2 PFF0 1 0 2 0 1 0 1 0	2 17 A 1 1 0	2 29 T0 1 2 2 0	0 13 Blk 1 0 1	1 16 Stl 0 3 0 0	0 91 Pts 8 7 6 11	3.6 3.6 Avg 8.0 7.5 7.0 8.0
is Boston College	3/6/18Date11/9/1811/13/1811/16/1811/21/1811/23/18		24 414 Min 17 23 16 23 11	0 35 FG 4 2 2 5 2	6 114 FGA 6 6 6 8 4	.000 .307 Pct .667 .333 .333 .625 .500	0 2 3FG 0 1 1 0 0	3 31 FGA 2 2 1 0 1	.000 .065 Pct .000 .500 1.000 .000	0 19 FT 0 2 1 1 0	0 35 FTA 1 21 3 4 1	.000 .543 Pct .000 1.000 .333 .250 .000	2 25 0R 0 2 2 0 0	4 60 DR 4 1 4 4 4 2	6 85 Tot 4 3 6 4 2	3.4 3.4 Avg 4.0 3.5 4.3 4.3 3.8	4 0 42 2 PFF0 1 0 2 0 1 0 1 0 0 0	2 17 A 1 1 0 1 0	2 29 T0 1 2 2 0 0	0 13 Blk 1 0 1 1	1 16 Stl 0 3 0 0	0 91 Pts 8 7 6 11 4	3.6 3.6 Avg 8.0 7.5 7.0 8.0 7.2
is Boston College	3/6/18 Date 11/9/18 11/13/18 11/16/18 11/21/18 11/23/18 11/28/18		24 414 Min 17 23 16 23 11 16	0 35 FG 4 2 2 5 2 0	6 1114 FGA 6 6 6 8 4 4	.000 .307 Pct .667 .333 .625 .500	0 2 3FG   0 1 1 0 0 0	3 31 FGA 2 2 2 1 0 0 1 0	.000 .065 Pct .000 .500 1.000 .000	0 19 FT 0 2 1 1 0 1	0 35 FTA 1 21 3 4 1 2	.000 .543 Pct .000 1.000 .333 .250 .000	2 25 0R 0 2 2 0 0	4 60 DR 4 1 4 4 2 1	6 85 Tot 4 3 6 4 2 1	3.4 3.4 Avg 4.0 3.5 4.3 4.3 3.8 3.3	4 0 42 2 PFF0 1 0 2 0 1 0 1 0 0 0 1 0	2 17 A 1 1 0 1 0	2 29 T0 1 2 2 0 0 0	0 13 Blk 1 0 1 1 0 0	1 16 Stl 0 3 0 0 0	0 91 Pts 8 7 6 11 4	3.6 3.6 8.0 7.5 7.0 8.0 7.2 6.2
is Boston College  Totals	3/6/18 		24 414 Min 17 23 16 23 11 16 25	0 35 FG 4 2 2 5 2 0 5	6 1114 FGA 6 6 6 8 4 4 8	.000 .307 Pct .667 .333 .625 .500 .000 .625	0 2 3FG 0 1 1 0 0 0	3 31 FGA 2 2 1 0 1 0 2	.000 .065 Pct .000 .500 1.000 .000 .000	0 19 FT 0 2 1 1 0 1 2	0 35 FTA 1 21 3 4 1 2 21	.000 .543 Pct .000 1.000 .333 .250 .000 .500	2 25 0R 0 2 2 0 0 0	60 DR 4 1 4 4 2 1 2	6 85 Tot 4 3 6 4 2 1 3	3.4 3.4 Avg 4.0 3.5 4.3 4.3 3.8 3.3	4 0 42 2 PFF0 1 0 2 0 1 0 0 0 1 0 2 0	2 17 A 1 1 0 1 0 0	2 29 TO 1 2 2 0 0 0 0 1 1	0 13 Blk 1 0 1 1 0 0 0	1 16 Stl 0 3 0 0 0 1	0 91 Pts 8 7 6 11 4 1	3.6 3.6 8.0 7.5 7.0 8.0 7.2 6.2 7.0
is Boston College	3/6/18 Date 11/9/18 11/13/18 11/16/18 11/21/18 11/23/18 11/28/18 12/1/18 12/1/18		24 414 Min 17 23 16 23 11 16 25 17	0 35 FG 4 2 2 5 2 0 5 2	6 1114 FGA 6 6 6 8 4 4 4 8 4	.000 .307 Pct .667 .333 .625 .500 .000 .625 .500	0 2 3FG   0 1 1 0 0 0 0	3 31 FGA 2 2 1 0 1 0 2 1	.000 .065 Pct .000 .500 1.000 .000 .000 .000	0 19 FT 0 2 1 1 0 1 2	0 35 FTA 1 21 3 4 1 2 21 2 21 2	.000 .543 Pct .000 1.000 .333 .250 .000 .500 1.000	2 25 OR 0 2 2 0 0 0 1 1 1	4 60 DR 4 1 4 4 2 1 2 3	6 <b>85 Tot</b> 4 3 6 4 2 1 3 4	3.4 3.4 Avg 4.0 3.5 4.3 4.3 3.8 3.3 3.3	4 0 42 2 PFF0 1 0 2 0 1 0 0 0 1 0 2 0 2 0 2 0 2 0	2 17 A 1 1 0 0 1 0 0 0 0	2 29 TO 1 2 2 0 0 0 1 2 2	0 13 Blk 1 0 1 1 0 0 0	1 16 Sti 0 3 0 0 0 1 1	0 91 Pts 8 7 6 11 4 1 12 5	3.0 <b>Av</b> <sub>1</sub> 8.0 7.1 7.1 6.2 7.1 6.3
is Boston College Totals  2018-19	3/6/18 11/9/18 11/13/18 11/13/18 11/13/18 11/21/18 11/23/18 11/28/18 12/1/18 12/17/18		24 414 Min 17 23 16 23 11 16 25 17 18	0 35 FG 4 2 2 5 2 0 5 2 2	6 1114 FGA 6 6 6 8 4 4 8 4 8	.000 .307 Pct .667 .333 .625 .500 .000 .625 .500 .250	0 2 3FG   0 1 1 0 0 0 0 0	3 31 FGA 2 2 1 0 1 0 2 1 1	.000 .065 Pct .000 .500 1.000 .000 .000 .000	0 19 FT 0 2 1 1 0 1 2 1 0	0 35 FTA 1 21 3 4 1 2 21 2 21 2	.000 .543 Pct .000 1.000 .333 .250 .000 .500 1.000	2 25 OR 0 2 2 0 0 0 1 1 1 1 1	4 60 DR 4 1 4 4 2 1 2 3 4	6 <b>85 Tot</b> 4 3 6 4 2 1 3 4 5	3.4 3.4 4.0 3.5 4.3 4.3 3.8 3.3 3.4 3.6	4 0 42 2 PFF0 1 0 2 0 1 0 0 0 1 0 2 0 2 0 1 0 2 0	2 17 A 1 1 0 0 0 0 0 0 0 1	2 29 TO 1 2 2 0 0 0 1 2 0 0	0 13 Blk 1 0 1 1 0 0 0 0	1 16 Sti 0 3 0 0 0 1 1 1 0	0 91 Pts 8 7 6 11 4 1 12 5 4	3.0 3.0 4vt 8.0 7.1 8.0 7.1 6.1 6.1 6.1 6.1
is Boston College  701al-19  AMAR  It Ternessee  EAST CAPOLINA  TITRGV  PAIRIE VIEW  Is St. John's  C. Orlin's  C. Orlin's  SADNER-WEBB  It Arkansas	3/6/18		24 414 Min 17 23 16 23 11 16 25 17 18 17	0 35 FG 4 2 2 5 2 0 5 2 2 1	6 1114 FGA 6 6 6 8 4 4 8 4 8 6	.000 .307 Pct .667 .333 .625 .500 .000 .625 .500 .250 .167	0 2 3FG I 0 1 1 0 0 0 0 0 0	3 31 FGA 2 2 2 1 0 1 0 2 1 1 1 1	.000 .065 Pct .000 .500 1.000 .000 .000 .000 .000	0 19 FT 0 2 1 1 0 1 2 1 0 2 2	0 35 FTA 1 21 3 4 1 2 21 2 2 0 4	.000 .543 Pct .000 1.000 .333 .250 .000 .500 .500 .500	2 25 OR 0 2 2 0 0 0 1 1 1 1 1 1	4 60 DR 4 1 4 4 2 1 2 3 4 3	6 <b>85 Tot</b> 4 3 6 4 2 1 3 4 5 4	3.4 3.4 Avg 4.0 3.5 4.3 4.3 3.8 3.3 3.3 3.4 3.6 3.6	4 0 42 2 PFF0 1 0 2 0 1 0 0 0 1 0 2 0 2 0 1 0 0 0 0 0 0 0 0 0 0 0 0 0 0 0 0 0 0	2 17 A 1 1 0 0 0 0 0 0 1 1 1	2 29 TO 1 2 2 0 0 0 1 2 0 0 0	0 13 Blk 1 0 1 1 0 0 0 0 0	1 16 Sti 0 3 0 0 0 1 1 1 0 0 0	0 91 Pts 8 7 6 11 4 1 12 5 4 4	3.6 3.8 8.6 7.6 6.3 7.6 6.3 6.4 6.4 6.4
is Boston College  Totals  2018-19  AMAR  at Tennessee  AST CAROLINA  TITRGV  RAIRE VIEW  at Northwestern  is St. John's  LORIDA ASM  SARDNER-WEBB  HAVAINESS  EAPDNER-WEBB  HAVAINESS  EEORGIA	Date11/9/18		24 414 Min 17 23 16 23 11 16 25 17 18 17 23	0 35 FG 4 2 2 5 2 0 5 2 2 1 3	6 114 FGA 6 6 6 8 4 4 8 4 8 6 6 6	.000 .307 Pct .667 .333 .625 .500 .000 .625 .500 .250 .167 .500	0 2 3FG 1 0 1 1 1 0 0 0 0 0 0 0 0 0 0 0 0 0 0	3 31 FGA 2 2 2 1 0 0 2 1 1 1 0 0	.000 .065 Pct .000 .500 1.000 .000 .000 .000 .000 .00	0 19 FT 0 2 1 1 0 1 2 1 0 2 1	0 35 FTA 1 21 3 4 1 2 21 2 0 4 11	.000 .543 Pct .000 1.000 .333 .250 .000 .500 .500 .000 .500	2 25 OR 0 2 2 0 0 0 1 1 1 1 0 0	4 60 DR 4 1 4 4 2 1 2 3 4 3 4 3	6 <b>85 Tot</b> 4 3 6 4 2 1 3 4 5 4 4	3.4 3.4 Avg 4.0 3.5 4.3 4.3 3.8 3.3 3.3 3.4 3.6 3.6 3.6 3.6	4 0 42 2 PFF0 1 0 2 0 1 0 0 0 1 0 2 0 2 0 1 0 2 0 1 0 2 0	2 17 A 1 1 0 0 0 0 0 0 1 1	2 29 TO 1 2 2 0 0 0 1 2 0 0 1 1	0 13 Blk 1 0 1 1 1 0 0 0 0 1 1 1 1 0 0	1 16 Stl 0 3 0 0 0 1 1 1 0 0 0 0	0 91 Pts 8 7 6 11 4 1 12 5 4 4 7	3.7 3.7 7.7 8.7 7.7 6.6 6.6 6.6 6.6
is Boston College.  Totals.  2018-19	3/6/18		24 414 Min 17 23 16 23 11 16 25 17 18 17 23 23 23	0 35 FG 4 2 2 5 2 0 5 2 2 1 3 5	6 114 FGA 6 6 6 8 4 4 8 8 6 6 8 8	.000 .307 Pct .667 .333 .625 .500 .625 .500 .250 .250 .500	0 2 3FG i 0 1 1 0 0 0 0 0 0 0 0	331 FGA 2 2 1 0 1 0 2 1 1 1 0 0 0	.000 .065 Pct .000 .500 .000 .000 .000 .000 .000 .00	0 19 FT 0 2 1 1 0 1 2 1 0 2 1 0 2	0 35 FTA 1 21 3 4 1 2 21 2 0 4 11 0	.000 .543 Pct .000 1.000 .333 .250 .000 .500 .000 .500 1.000 .500 1.000	2 25 OR 0 2 2 0 0 0 1 1 1 1 0 0 0	4 60 DR 4 1 4 4 2 1 2 3 4 3 4 6	6 <b>85 Tot</b> 4 3 6 4 2 1 3 4 5 4 4 6	3.4 3.4 Avg 4.0 3.5 4.3 4.3 3.8 3.3 3.4 3.6 3.6 3.6 3.6 3.8	4 0 42 2 PFF0 1 0 2 0 1 0 0 0 1 0 2 0 2 0 1 0 2 0 2 0 3 0	2 17 A 1 1 0 0 0 0 0 0 1 1 1 1 5	2 29 TO 1 2 2 0 0 0 1 2 0 0 1 3	0 13 Blk 1 0 1 1 0 0 0 0 0 1 1 1 0	1 16 Stil 0 3 0 0 0 1 1 1 0 0 0 1 1	0 91 Pts 8 7 6 11 4 1 12 5 4 4 7 10	3.6 3.0 8.0 7.0 8.0 7.0 6.0 6.0 6.0 6.0
is Boston College.  Totals	3/6/18		24 414 Min 17 23 16 23 11 16 25 17 18 17 23 23 12	0 35 FG 4 2 2 5 2 0 5 2 2 1 3 5 0	6 1114 FGA 6 6 6 8 4 4 8 6 6 6 8 4	.000 .307 Pct .667 .333 .625 .500 .000 .625 .500 .250 .167 .500 .625 .000	0 2 3FG i 0 1 1 1 0 0 0 0 0 0 0 0 0 0 0	3 31 FGA 2 2 2 1 0 0 2 1 1 1 0 0	.000 .065 Pct .000 .500 1.000 .000 .000 .000 .000 .00	0 19 FT 0 2 1 1 0 1 2 1 0 2 1 0 0 0	0 35 FTA 1 21 3 4 1 2 21 2 0 4 11 0 2	.000 .543 Pct .000 1.000 .333 .250 .000 .500 1.000 .500 1.000 .000	2 25 OR 0 2 2 0 0 0 1 1 1 1 0 0	4 60 DR 4 1 4 4 2 1 2 3 4 3 4 6 2	6 <b>85 Tot</b> 4 3 6 4 2 1 3 4 4 6 6 2	3.4 3.4 4.0 3.5 4.3 4.3 3.8 3.3 3.4 3.6 3.6 3.6 3.6 3.6 3.7	4 0 42 2 PFFO 1 0 2 0 1 0 0 0 0 1 0 0 0 2 0 0 1 0 0 0 0	17 A 1 1 0 0 0 0 0 1 1 1 1 5 0	2 29 TO 1 2 2 0 0 0 1 2 0 0 1 3 0	0 13 Blk 1 0 1 1 1 0 0 0 0 1 1 1 1 0 0	1 16 Sti 0 3 0 0 0 1 1 1 0 0 0 1 0	0 91 Pts 8 7 6 6 11 4 1 12 5 4 4 7 7 10 0	3.6 3.6 8.0 7.4 7.4 6.3 7.6 6.3 6.4 6.6 6.6 6.6
is Boston College.  Totals	3/6/18		24 414 Min 17 23 16 23 11 16 25 17 18 17 23 23 23	0 35 FG 4 2 2 5 2 0 5 2 2 1 3 5	6 114 FGA 6 6 6 8 4 4 8 8 6 6 8 8	.000 .307 Pct .667 .333 .625 .500 .625 .500 .250 .250 .500	0 2 3FG i 0 1 1 0 0 0 0 0 0 0 0	331 FGA 2 2 1 0 1 0 2 1 1 1 0 0 0	.000 .065 Pct .000 .500 .000 .000 .000 .000 .000 .00	0 19 FT 0 2 1 1 0 1 2 1 0 2 1 0 2	0 35 FTA 1 21 3 4 1 2 21 2 0 4 11 0 2	.000 .543 Pct .000 1.000 .333 .250 .000 .500 .000 .500 1.000 .500 1.000	2 25 OR 0 2 2 0 0 0 1 1 1 1 0 0 0	4 60 DR 4 1 4 4 2 1 2 3 4 3 4 6	6 <b>85 Tot</b> 4 3 6 4 2 1 3 4 5 4 4 6	3.4 3.4 Avg 4.0 3.5 4.3 4.3 3.8 3.3 3.4 3.6 3.6 3.6 3.6 3.8	4 0 42 2 PFF0 1 0 2 0 1 0 0 0 1 0 2 0 2 0 1 0 2 0 2 0 3 0	2 17 A 1 1 0 0 0 0 0 0 1 1 1 1 5	2 29 TO 1 2 2 0 0 0 1 2 0 0 1 3	0 13 Blk 1 0 1 1 0 0 0 0 0 1 1 1 0	1 16 Stil 0 3 0 0 0 1 1 1 0 0 0 1 1	0 91 Pts 8 7 6 11 4 1 12 5 4 4 7 10	3.6.3 3.6.3 7.5.7 7.6.6 6.6.6 6.6.6 6.6.6 6.6.6 6.6.6
is Boston College.  Totals	Date		24 414 Min 17 23 16 23 11 16 25 17 18 17 23 23 12 20 14	0 35 FG 4 2 2 5 2 0 5 2 2 1 3 5 0	6 1114 FGA 6 6 6 8 4 4 8 8 6 6 6 8 4 8 4 8 8 4 8 8 8 8	.000 .307 Pct .667 .333 .625 .500 .000 .625 .500 .250 .167 .500 .625 .000	0 2 3FG i 0 1 1 1 0 0 0 0 0 0 0 0 0 0 0	331 FGA 2 2 1 1 1 0 0 1 1 0 0 1 1 0 0	.000 .065 Pct .000 .500 1.000 .000 .000 .000 .000 .00	0 19 FT 0 2 1 1 0 1 2 1 0 2 1 0 0 0	0 35 FTA 1 21 3 4 1 2 2 1 2 0 4 1 1 0 2 0	.000 .543 Pct .000 1.000 .333 .250 .000 .500 1.000 .500 1.000 .000	2 25 OR 0 2 2 0 0 0 1 1 1 1 0 0 0 0	4 60 DR 4 1 4 4 2 1 2 3 4 3 4 6 2 4 4 4	6 <b>85 Tot</b> 4 3 6 4 2 1 3 4 4 6 6 2	3.4 3.4 4.0 3.5 4.3 3.8 3.3 3.3 3.6 3.6 3.6 3.6 3.8 3.7 3.8 3.8	4 0 42 2 PFFO 1 0 2 0 1 0 0 0 0 1 0 0 0 2 0 0 1 0 0 0 0	17 A 1 1 0 0 0 0 0 1 1 1 1 5 0	2 29 TO 1 2 2 0 0 0 1 2 0 0 1 3 0	0 13 Blk 1 0 1 1 0 0 0 0 0 1 1 1 0 0 1 1 1 0 0 1 1 1 1 0 0 1	1 16 Sti 0 3 0 0 0 1 1 1 0 0 0 1 0	0 91 Pts 8 7 6 11 4 1 12 5 4 4 7 7 10 0 6 0	3.0 3.0 4vy 8.0 7.5 7.0 6.0 6.0 6.0 6.0 6.0 6.0 6.0 6.0 6.0 6
is Boston College.  Totals.  2018-19	Date		24 414 Min 17 23 16 23 11 16 25 17 18 17 23 23 23 12 20	0 35 FG 4 2 2 5 2 0 5 2 2 1 3 5 0 3	6 1114 FGA 6 6 6 8 4 4 8 8 6 6 8 4 7	.000 .307 Pct .667 .333 .333 .625 .500 .000 .625 .500 .250 .625 .000 .625	0 2 3FG 1 0 1 1 1 0 0 0 0 0 0 0 0 0 0 0 0 0 0	3 31 FGA 2 2 1 0 1 0 2 1 1 1 0 0 0 1 1	.000 .065 Pct .000 .500 .000 .000 .000 .000 .000 .00	0 19 FT 0 2 1 1 0 1 2 1 0 2 1 0 0 0 0 0 0 0 0	0 35 FTA 1 21 3 4 1 1 2 2 1 2 0 4 1 1 0 2 0 0 0 0 0 0 0 0 0 0 0 0 0 0 0 0	.000 .543 Pct .000 1.000 .333 .250 .000 .500 1.000 .500 1.000 .000 .000	2 25 OR 0 2 2 0 0 0 1 1 1 1 0 0 0 1 1	4 60 DR 4 1 4 4 2 1 2 3 4 3 4 6 2 4	6 <b>85 Tot</b> 4 3 6 4 2 1 3 4 4 6 6 2 5	3.4 3.4 4.0 3.5 4.3 4.3 3.8 3.3 3.4 3.6 3.6 3.6 3.6 3.7 3.8	4 0 42 2 PFFO 1 0 2 0 0 1 0 0 0 0 1 0 0 0 0 2 0 0 3 0 0 2 0 0 2 0 0 2 0 0 2 0 0 2 0 0 2 0 0 2 0 0 0 0 2 0	17 A 1 1 0 0 0 0 0 1 1 1 5 0 3 3	2 29 TO 1 2 2 0 0 0 1 2 0 0 1 3 0 1	0 13 Blk 1 0 1 1 0 0 0 0 0 1 1 1 0 0 1 1 1 1 0 0 1	1 16 Stil 0 3 0 0 0 1 1 1 1 0 0 0 1 1 0 1 1	0 91 Pts 8 7 6 11 12 5 4 4 7 7 10 0 6	3.0 3.0 4vy 8.0 7.5 7.0 6.0 6.0 6.0 6.0 6.0 6.0 6.0 6.0 6.0 6
is Boston College  otals.  2018-19  AMAR  AMAR  TEPINSSEE  FAST CAROLINA  JTRGV  AND TRAINE VIEW  AND TOTAL OF THE AMAR  AND TRAINE VIEW  AND THE AMAR  ARDINER-WEBB  AT AKAINSSE  ECORGIA  ECHNISAM STATE  JSC UPSTATE  JSC UPSTATE  MAKE FOREST  JIRGINIA TECH  AT CHIRSON	3/6/18		24 414 Min 17 23 16 23 11 16 25 17 18 17 23 23 12 20 14	0 35 FG 4 2 2 5 2 0 5 2 2 1 3 5 0 0 3 0 0 0 0 0 0 0 0 0 0 0 0 0 0 0	6 1114 FGA 6 6 6 6 8 4 4 8 6 6 6 8 4 7 7	.000 .307 Pct .667 .333 .625 .500 .625 .500 .250 .167 .500 .625 .000 .429	0 2 3FG I 0 0 1 1 1 1 0 0 0 0 0 0 0 0 0 0 0 0 0	331 FGA 2 2 1 1 1 0 0 1 1 0 0 1 1 0 0	.000 .065 Pct .000 .500 1.000 .000 .000 .000 .000 .00	0 19 FT 0 2 1 1 0 0 1 2 1 0 0 0 0 0	0 35 FTA 1 21 3 4 1 2 21 2 0 4 11 0 0 2 0 0 4	.000 .543 Pct .000 1.000 .333 .250 .000 .500 1.000 .500 1.000 .000 .000	2 25 OR 0 2 2 0 0 0 1 1 1 1 0 0 0 0 1 0	4 60 DR 4 1 4 4 2 1 2 3 4 3 4 6 2 4 4 4	6 <b>85</b> Tot 4 3 6 4 2 1 3 4 4 4 6 6 2 5 4	3.4 3.4 4.0 3.5 4.3 3.8 3.3 3.3 3.6 3.6 3.6 3.6 3.8 3.7 3.8 3.8	4 0 42 2 PFFO 1 0 0 0 0 1 0 0 0 0 0 1 0 0 0 0 0 0 0	17 A 1 1 0 0 0 0 0 0 1 1 1 5 0 3 3 1	2 29 TO 1 2 2 0 0 0 1 2 0 0 1 3 0 1 2 2	0 13 Blk 1 0 1 1 0 0 0 0 1 1 1 0 0 1 1 1 0 0 1 1 1 0 0 1 1 0 0 1 1 0 0 1 0 0 1 0 0 1 0 0 1 0 0 0 0 1 0	1 16 Stil 0 3 0 0 0 1 1 1 0 0 0 0 1 1 0 0 0 0 1	0 91 Pts 8 7 6 11 4 1 12 5 4 4 7 7 10 0 6 0	3.0 3.0 8.0 7.0 8.0 7.0 6.3 7.0 6.3 6.3 6.3 6.3 6.3 6.3 6.3 6.3 6.3 6.3
is Boston College.  Iotalis	3/6/18		24 414 Min 17 23 16 23 11 16 25 17 18 17 23 23 12 20 14 21	0 35 FG 4 2 2 5 2 0 5 2 2 1 3 5 0 4 3 0 4 0 4 0 0 0 0 0 0 0 0 0 0 0 0 0	6 1114 FGA 6 6 6 6 8 4 4 8 6 6 6 8 4 7 7	.000 .307 Pct .667 .333 .625 .500 .000 .625 .500 .250 .000 .625 .000 .429 .000	0 2 3FG I 0 1 1 1 0 0 0 0 0 0 0 0 0 0 0 0 0 0 0	331 FGA 2 2 1 0 1 1 1 0 0 1 1 1 0 2	.000 .065 Pct .000 .500 1.000 .000 .000 .000 .000 .00	0 19 FT 0 2 1 1 0 0 1 2 1 0 0 0 0 0 0 0	0 35 FTA 1 21 3 4 1 2 21 2 0 4 11 0 0 2 0 0 4	.000 .543 Pct .000 1.000 .333 .250 .000 .500 1.000 .500 1.000 .000 .000	2 25 OR 0 2 2 0 0 0 1 1 1 1 1 0 0 0 0 1 0 0 0 0	4 60 DR 4 1 4 4 2 1 2 3 4 6 6 2 4 4 4 4 4 4 4 4 4 4 4 4 4 4 4 4	6 <b>85</b> Tot 4 3 6 4 2 1 3 4 4 6 6 2 5 4 4 4	3.4 3.4 4.0 3.5 4.3 3.8 3.3 3.3 3.4 3.6 3.6 3.6 3.6 3.8 3.7 3.8 3.8 3.8 3.8	4 0 42 2 PFF0 1 0 2 0 0 1 0 0 0 0 1 0 0 0 2 0 0 3 0 0 1 0 0 2 0 0 1 0 0 2 0 0 1 0 0 0 0 0	17 A 1 1 0 0 0 0 0 1 1 1 5 0 3 1 1 1	2 29 TO 1 2 2 0 0 0 1 2 0 0 1 3 0 1 2 1	0 13 Blk 1 0 0 0 0 0 1 1 1 0 0 1 1 1 0 0 0 0 0	1 16 Stil 0 3 0 0 0 1 1 1 0 0 0 1 0 0 1 0 0 1 0 0 1 0 0 1 0 0 1 0 0 1 0 0 1 0 0 1 0 1 0 1 0 1 0 1 0 1 0 1 0 1 0 1 0 1 0 1 1 0 1 0 1 1 0 1 1 0 1 1 0 1 1 0 1 1 0 1 1 0 1 1 1 1 0 1 1 1 1 0 1 1 1 1 0 1 1 1 0 1 1 1 0 1 1 1 1 0 1 1 0 1 1 1 0 1 1 1 0 1 1 1 0 1 1 1 1 1 0 1 1 1 1 1 0 1 1 1 1 0 1 1 1 0 1 1 1 0 1 1 1 0 1 1 0 1 1 0 1 1 1 0 1 1 1 0 1 1 1 1 0 1 1 1 1 1 0 1 1 0 1 1 1 0 1 1 1 0 1 1 1 1 1 1 1 1 1 0 1 1 1 1 1 0 1 1 1 1 1 0 1 1 1 0 1 1 1 1 1 1 1 0 1 1 1 1 1 0 1	0 91 Pts 8 7 6 11 4 1 12 5 4 4 7 10 0 6 0 9	3.0 3.0 Ave 8.0 7.0 6.2 6.3 6.3 6.3 6.3 6.3 6.3 6.3 6.3
is Boston College.  Totals.  2018-19	3/6/18		24 414 Min 17 23 16 23 11 16 25 17 18 17 23 23 12 20 14 21 21	0 35 FG 4 2 2 5 2 0 5 2 2 1 3 5 0 3 5 0 0 4 3 0 0 0 0 0 0 0 0 0 0 0 0 0 0 0 0	6 1114 FGA 6 6 6 8 4 4 8 8 6 6 6 8 4 7 1 7 5 0	.000 .307 Pct .667 .333 .333 .625 .500 .000 .625 .500 .250 .005 .625 .000 .429 .000 .571 .600	0 2 3FG   0 1 1 1 0 0 0 0 0 0 0 0 0 0 0 0 0 0 0	3 31 FGA 2 2 1 0 0 1 1 1 0 0 1 1 1 0 2 1	.000 .065  Pct .000 .500 1.000 .000 .000 .000 .000 .00	0 19 FT 0 2 1 1 0 1 2 1 0 0 0 0 0 0 0 0 1 1	0 35 FTA 1 21 3 4 1 2 2 1 2 0 4 1 1 0 2 2 0 0 4 2	.000 .543 Pct .000 1.000 .333 .250 .000 .500 1.000 .500 1.000 .000 .000	2 25 OR 0 2 2 0 0 0 0 1 1 1 1 0 0 0 0 0 0 0 0 0	4 60 DR 4 1 4 4 2 1 2 3 4 6 6 2 4 4 4 3 4 3 4 3 4 3 4 3 4 3 4 3 4 3 4	6 <b>85</b> Tot 4 3 6 4 2 1 3 4 4 6 6 2 5 4 4 4 3	3.4 3.4 4.0 3.5 4.3 3.8 3.3 3.4 3.6 3.6 3.6 3.8 3.7 3.8 3.8 3.8 3.8 3.8 3.8	4 0 42 2 PFF0 1 0 2 0 0 1 0 0 0 0 1 0 0 2 0 0 3 0 0 1 0 0 2 0 0 0 2 0	17 A 1 1 0 0 0 0 0 1 1 1 5 0 3 1 1 0 0	2 29 TO 1 2 2 0 0 0 1 3 0 0 1 2 1 2 1 2	0 13 Blk 1 0 0 0 0 0 1 1 1 0 1 1 0 0 0 0 0 0 0	1 16 Sti 0 3 0 0 0 0 1 1 1 0 0 0 0 1 1 0 0 0 1 1 0 0 0 1 0 0 1 0 0 1 0 0 1 0 0 1 0 0 1 0 0 1 0 0 1 0 0 1 0 0 1 0 0 1 0 0 1 0 0 1 0 0 1 0 0 1 0 0 1 0 0 1 0 0 0 1 0 0 0 0 1 0	0 91 Pts 8 7 6 6 11 1 4 1 12 5 4 4 4 7 7 10 0 6 6 0 0 9 7	3.0 3.0 7.9 7.0 8.0 7.0 6.0 6.0 6.0 6.0 5.0 5.0 5.0 5.0
is Boston College  lotals.  2018-19  AMAR  AMAR  I Brenessee.  FAST CAROLINA.  JTRGV.  ARAILE VIEW  AN Morthwestern.  S. S. John's.  LORIDA A&M.  ASADINER-WEBB.  It Afvansas.  SEOPGIA  SEOPGIA  SEOPGIA  WAKE FOREST  MAKE TOREST  MAKE TOREST  OUISVILLE  OUTRE DAME.  Id Dake.	3/6/18		24 414 Min 17 23 16 23 11 16 25 17 18 17 23 23 12 20 14 21 21 3	0 35 FG 4 2 2 5 2 0 5 2 2 1 3 3 5 0 3 0 4 3 3 0	6 1114 FGA 6 6 6 8 4 4 8 8 6 6 6 8 4 7 1 7 5 0	.000 .307 Pct .667 .333 .333 .625 .500 .000 .625 .500 .250 .000 .429 .000 .571 .600	0 2 3FG   0 1 1 1 0 0 0 0 0 0 0 0 0 0 0 0 0 0 0	331 FGA 2 2 1 0 0 1 1 0 0 1 1 0 0 2 1 0	.000 .065  Pct .000 .500 1.000 .000 .000 .000 .000 .00	0 19 FT 0 2 1 1 0 0 0 0 0 0 1 1 0 0	0 35 FTA 1 21 3 4 1 2 21 2 0 4 11 0 2 0 0 4 11 0 0 0 0 0 0 0 0 0 0 0 0 0 0 0	.000 .543 Pct .000 1.000 .333 .250 .000 .500 1.000 .000 .000 .000 .000	2 25 OR 0 2 2 0 0 0 0 1 1 1 1 0 0 0 0 0 0 0 0 0	4 60 DR 4 1 4 2 1 2 3 4 6 6 2 4 4 4 3 0 0 0 0 0 0 0 0 0 0 0 0 0 0 0 0	6 <b>85</b> Tot 4 3 6 4 2 1 3 4 4 6 6 2 5 4 4 3 0	3.4 4.0 3.5 4.3 3.8 3.3 3.4 3.6 3.6 3.6 3.6 3.8 3.8 3.8 3.8 3.8 3.8	4 0 42 2 PFFO 1 0 0 0 1 0 0 0 1 0 0 0 0 0 0 0 0 0 0	17 A 1 1 0 0 0 0 0 1 1 1 5 0 0 3 1 1 0 0 0	2 29 TO 1 2 2 0 0 0 1 3 0 1 2 1 2 2 2	0 13 Blk 1 0 0 0 0 0 1 1 1 0 0 0 0 1 1 1 0	1 16 Sti 0 3 0 0 0 0 1 1 1 0 0 0 1 0 0 0 1 0 0 0 0	0 91 Pts 8 7 6 6 11 4 1 12 5 4 4 4 7 7 10 0 6 6 0 9 7 0	3.0 <b>Avy</b> 8.0 7.2 7.1 6.2 6.2 6.3 6.3 6.5 5.5 5.6 5.6 5.6
is Boston College.  Iotals			24 414 Min 17 23 16 23 11 16 25 17 18 17 23 23 12 20 14 21 21 3 7	0 35 FG 4 2 2 5 2 0 5 5 2 2 1 1 3 3 5 0 3 0 4 4 3 3 0 1	6 114 FGA 6 6 6 8 4 4 8 8 6 6 6 8 4 7 1 7 5 5 0 1	.000 .307 Pct .667 .333 .333 .625 .500 .000 .625 .500 .250 .625 .000 .429 .000 .571 .600 .000	0 2 3FG 1 0 1 1 1 0 0 0 0 0 0 0 0 0 0 0 0 0 0	331 FGA 2 2 1 0 0 1 1 0 0 0 1 1 0 0 0 0 0 0 0 0	.000 .065  Pct .000 .500 1.000 .000 .000 .000 .000 .00	0 19 FT 0 2 1 1 0 0 0 0 0 1 1 1 0 0 0 0 0 0 0 0	0 35 FTA 1 21 3 4 1 2 2 1 2 0 4 1 1 0 0 4 1 1 0 0 0 0 0 0 0 0 0 0 0	.000 .543 Pct .000 1.000 .333 .250 .000 .500 .000 .500 .000 .000 .000	2 25 OR 0 2 2 0 0 0 0 1 1 1 1 1 0 0 0 0 0 0 0 0	4 60 DR 4 1 4 4 2 1 2 3 4 4 3 4 4 4 4 2 1 2 4 4 4 4 4 4 4 4 4 4 4 4 4	6 <b>85</b> Tot 4 3 6 4 2 1 3 4 4 6 6 2 5 4 4 4 3 0 1	3.4 4.0 3.5 4.3 3.8 3.3 3.4 3.6 3.6 3.6 3.8 3.8 3.8 3.8 3.8 3.8 3.8 3.8 3.8 3.8	4 0 42 2 PFFO 1 0 0 0 1 0 0 0 1 0 0 0 0 1 0 0 0 0 0	17 A 1 1 0 0 0 0 0 1 1 1 5 0 0 3 1 1 0 0 0 0 0 0 0 0 0 0 0 0 0 0 0	2 29 TO 1 2 2 0 0 0 1 3 0 0 1 2 2 1 2 2 0 0	0 13 Blk 1 0 0 0 0 0 1 1 1 0 0 0 0 1 1 1 0	1 16 Stil 0 3 0 0 0 1 1 1 0 0 0 1 1 0 0 0 1 0 0 0 0	0 91 Pts 8 7 6 11 12 5 4 4 7 7 10 0 6 6 0 9 7 0 2	3.0 3.0 8.0 7.2 7.0 6.3 6.0 6.0 6.0 6.0 5.0 5.0 5.0 5.0
is Boston College.  Totals			24 414 Min 17 23 16 23 11 16 25 17 18 17 23 23 12 20 14 21 21 3 7 15	0 35 FG 4 2 2 5 5 2 0 5 2 2 1 3 3 5 0 4 4 3 3 0 1 1	6 1114 FGA 6 6 6 8 4 4 8 8 6 6 8 4 7 1 7 5 5 0 1 5 1	.000 .307 Pct .667 .333 .625 .500 .000 .625 .500 .250 .000 .625 .000 .429 .000 .571 .600 .000 .000	0 2 3FG I 0 1 1 1 0 0 0 0 0 0 0 0 0 0 0 0 0 0 0	331 FGA 2 2 1 0 1 0 0 1 1 0 0 0 0 0 0	.000 .065  Pct .000 .500 1.000 .000 .000 .000 .000 .00	0 19 FT 0 2 1 1 0 0 0 0 0 1 1 1 0 0 0 2 2	0 35 FTA 1 21 3 4 1 1 2 2 0 4 1 1 0 2 0 0 0 4 2 1 0 0 0 0 0 0 0 0 0 0 0 0 0 0 0 0 0 0	.000 .543 Pct .000 1.000 .333 .250 .000 .500 .000 .500 .000 .000 .000	2 25 OR 0 2 2 0 0 0 0 1 1 1 1 1 0 0 0 0 0 0 0 0	4 60 DR 4 1 4 4 2 1 2 3 4 4 3 4 4 4 4 4 4 4 4 4 4 4 4 4 4 4	6 <b>85</b> Tot 4 3 6 4 2 1 3 4 4 6 6 2 5 4 4 4 3 0 1 4	3.4 Avg 4.0 3.5 4.3 3.8 3.3 3.4 3.6 3.6 3.6 3.8 3.7 3.8 3.8 3.8 3.7 3.8 3.8 3.7 3.8 3.8 3.8 3.7 3.8 3.8 3.8 3.8 3.7 3.8 3.8 3.8 3.8 3.8 3.8 3.8 3.8	4 0 42 2 PFFO 1 0 2 0 0 1 0 0 0 0 0 0 0 0 0 0 0 1 0 0 0 0	17 A 1 1 0 0 0 0 0 1 1 1 5 0 0 3 1 1 0 0 0 0 0 0 0 0 0 0 0 0 0 0 0	2 29 TO 1 2 2 0 0 0 1 3 0 1 2 2 0 0 0 0 0 1 2 2 0 0 0 0 1 2 2 1 2 2 0 0 0 0	0 13 Blk 1 0 0 0 0 0 1 1 1 0 0 0 0 1 1 1 0	1 16 Stil 0 3 0 0 0 1 1 1 0 0 0 1 1 0 0 0 0 1 1 0	0 91 Pts 8 7 6 11 12 5 4 4 7 7 10 0 6 6 0 9 7 0 2 4	3.0.3.0 3.0.3.0 8.0.7.2 7.0.6 6.0.6 6.0.6 6.0.6 5.0.5
is Boston College.  Totals.  2018-19.  AMAR.  AMAR.  I Bremssee.  FAST CAROLINA.  JIFROV.  PRAIRE VIEW.  AI Northwestern.  S. St. John's.  LORIDA A&M.  JARDINER-WEBB.  It Afvansas.  SECORGIA  SECORGIA  CHORISAW STATE.  JSC UPSTATE.  HAVE FOREST  MAKE FOREST  MOREN CAROLINA.  I Florida State  J EMBONN.			24 414 Min 17 23 16 25 17 18 17 23 23 12 20 14 21 3 7 15 4	0 35 FG 4 2 2 5 5 2 0 5 2 2 1 3 3 5 0 4 3 3 0 1 1 0	6 1114 FGA 6 6 6 8 4 4 8 8 6 6 8 4 7 1 7 5 5 0 1 5 1	.000 .307 Pct .667 .333 .333 .625 .500 .000 .625 .500 .250 .167 .500 .625 .000 .429 .000 .571 .600 .000 .571 .600 .000	0 2 3FG   0 1 1 1 0 0 0 0 0 0 0 0 0 0 0 0 0 0 0	331 FGA 2 2 1 0 1 0 0 1 1 0 0 0 0 0 0 0	.000 .065  Pct .000 .500 1.000 .000 .000 .000 .000 .00	0 19 FT 0 2 1 1 0 0 0 0 0 1 1 1 0 0 2 0 0	0 35 FTA 1 2 1 3 4 1 1 2 2 2 1 2 0 4 1 1 0 0 0 4 2 0 0 0 0 0 0 0 0 0 0 0 0 0 0 0	.000 .543 Pct .000 1.000 .333 .250 .000 .500 1.000 .000 .000 .000 .000	2 25 OR 0 2 2 0 0 0 0 1 1 1 1 1 1 0 0 0 0 0 0 0	4 60 DR 4 1 4 4 2 1 2 3 4 4 4 4 3 0 1 4 4 2 0	6 <b>85</b> Tot 4 3 6 4 2 1 3 4 4 6 6 2 5 4 4 4 3 0 0 1 4 2	3.4 4.0 3.5 4.3 3.8 3.3 3.4 3.6 3.6 3.8 3.8 3.8 3.8 3.8 3.8 3.8 3.8 3.8 3.8	4 0 42 2 PFFO 1 0 2 0 0 1 0 0 0 0 0 0 0 0 0 0 0 0 1 0 0 1 0	17 A 1 1 0 0 0 0 0 1 1 1 5 0 0 0 0 0 0 0 0 0	2 29 TO 1 2 2 0 0 0 1 2 2 0 0 1 2 2 2 0 0 0 0 0	0 13 Blk 1 0 0 0 0 0 1 1 1 0 0 0 0 1 1 1 0	1 16 Stil 0 3 0 0 0 0 1 1 1 0 0 0 0 0 0 0 0 0 0 0	0 91 Pts 8 7 6 11 4 1 12 5 4 4 7 7 10 0 6 0 9 7 0 2 2 4 0	3.0 3.0 4vy 8.0 7.0 6.0 6.0 6.0 6.0 5.0 5.0 5.0 5.0 5.0 5.0 5.0 5.0 5.0 5
is Boston College  otals			24 414 Min 17 23 16 23 11 16 25 17 18 17 23 23 12 20 14 21 21 3 7 15 4 2 2 4	0 35 FG 4 2 2 5 5 2 0 5 5 2 2 1 1 3 3 5 5 0 0 3 3 0 0 4 4 3 3 0 0 1 1 1 0 0 0 3	6 1114 FGA 6 6 6 8 4 4 8 8 6 6 6 8 4 7 1 7 5 0 1 5 1 0 9	.000 .307  Pct .667 .333 .333 .625 .500 .000 .625 .500 .250 .167 .500 .625 .000 .571 .600 .000 .571 .600 .000 .333	0 2 3FG I 0 1 1 1 0 0 0 0 0 0 0 0 0 0 0 0 0 0 0	33 31 FGA 2 2 1 0 0 1 1 0 0 2 1 0 0 0 0 0 0 0	.000 .065  Pct .000 .500 1.000 .000 .000 .000 .000 .00	0 19 FT 0 2 1 1 0 0 0 0 0 0 1 1 0 0 0 0 0 0 0 0 0 0	0 35 FTA 1 21 3 4 1 2 2 1 2 0 4 1 1 0 2 0 0 0 4 1 0 0 0 0 0 0 0 0 0 0 0 0 0 0 0	.000 .543 .000 .000 .000 .000 .000 .000 .000 .0	2 25 OR 0 2 2 0 0 0 1 1 1 1 1 0 0 0 0 0 0 0 0 0	4 60 DR 4 1 4 4 2 1 2 3 4 4 4 4 4 3 0 1 4 4 2 0 2	6 <b>85</b> Tot 4 3 6 4 2 1 3 4 5 4 4 6 6 2 5 4 4 4 3 0 1 4 2 0 2	3.4 4.0 3.5 4.3 3.8 3.3 3.4 3.6 3.6 3.8 3.8 3.8 3.8 3.8 3.8 3.8 3.8 3.8 3.8	4 0 42 2 PFFO 1 0 0 2 0 0 1 0 0 0 0 2 0 0 3 0 0 0 0 1 0 0 2 0 0 0 1 0 0 0 0 0 0 0 0	17 A 1 1 0 0 0 0 0 1 1 1 1 0 0 0 0 0 0 0 0	2 29 TO 1 2 2 0 0 0 1 3 0 1 2 2 0 0 0 0 0 1 1 2 2 0 0 0 0 1 1 2 2 2 0 0 0 0	0 13 Blk 1 0 0 0 0 0 1 1 1 0 0 0 0 0 0 0 0 0 0	1 16 Sti 0 3 0 0 0 1 1 1 0 0 0 1 1 0 0 0 0 1 1 0	0 91 Pts 8 7 6 11 4 1 12 5 5 4 4 4 7 7 10 0 6 6 0 9 9 7 7 0 2 2 4 4 0 0 7 7	3.0 3.0 3.0 3.0 3.0 3.0 3.0 3.0 3.0 3.0
is Boston College.  Totals			24 414 Min 17 23 16 23 11 16 25 57 7 18 17 23 23 12 20 14 21 21 3 7 7 15 4 2 2 4 7	0 35 FG 4 2 2 5 2 0 5 2 2 1 3 3 5 0 3 0 4 4 3 0 0 1 1 1 0 0 0 3 1 1	6 1114 FGA 6 6 6 8 4 4 8 8 6 6 6 8 8 4 7 1 7 5 0 1 5 1 0 9 4	.000 .307 Pct .667 .333 .333 .625 .500 .000 .625 .000 .625 .000 .625 .000 .571 .600 .000 .571 .600 .000 .500 .200 .000 .200 .000 .200 .2	0 2 3FG i 0 0 1 1 1 0 0 0 0 0 0 0 0 0 0 0 0 0 0	31 FGA 2 2 1 0 0 1 1 0 0 0 0 0 0 0 0 0 0 2 1	.000 .065  Pct .000 .500 1.000 .000 .000 .000 .000 .00	0 19 FT 0 2 1 1 0 0 1 2 1 0 0 0 0 0 0 1 1 1 0 0 0 0	0 35 FTA 1 21 3 4 1 1 2 2 1 2 0 4 1 1 1 0 2 0 0 4 2 2 1 0 0 0 0 0 0 0 0 0 0 0 0 0 0 0 0 0	.000 .543 .000 .000 .000 .000 .000 .000 .000 .0	2 25 OR 0 2 2 0 0 0 0 1 1 1 1 1 0 0 0 0 0 0 0 0	4 60 DR 4 1 4 4 2 1 2 3 3 4 4 4 4 4 3 0 1 4 4 2 0 2 1 1	6 <b>85</b> Tot 4 3 6 4 2 1 3 4 4 6 6 2 5 4 4 4 3 0 1 4 2 0 2 1	3.4 Avg 4.0 3.5 4.3 3.8 3.3 3.4 3.6 3.6 3.8 3.8 3.8 3.8 3.8 3.8 3.8 3.8	4 0 42 2 PFFO 1 0 0 0 0 1 0 0 0 0 0 1 0 0 0 0 1 0 0 0 0 1 0	17 A 1 1 0 0 0 0 0 1 1 1 1 0 0 0 0 0 0 0 0	2 29 TO 1 2 2 0 0 0 1 1 2 2 0 0 0 0 1 1 2 2 2 0 0 0 0	0 13 Blk 1 0 1 1 1 0 0 0 0 1 1 1 1 0 0 0 0 0 0 0	1 16 Sti 0 3 0 0 0 0 1 1 1 0 0 0 0 0 0 0 0 0 0 0	91 Pts 8 7 6 6 11 4 1 12 5 4 4 4 7 7 10 0 6 6 0 9 9 7 0 2 2 4 0 0 0 7 2	3.0 3.0 4.0 8.0 7.0 6.0 6.0 6.0 6.0 6.0 5.0 5.0 5.0 5.0 5.0 5.0 5.0 5.0 5.0 5
is Boston College.  Totals.  2018-19.  AMAR.  AMAR.  The Themssee.  FAST CAROLINA.  JTIFGV.  AND AMAR.  AND AM			24 414 Min 17 23 16 23 11 16 25 57 18 17 23 23 12 20 14 21 21 3 7 7 15 4 2 2 2 4 7 2 7	0 35 FG 4 2 2 5 2 0 5 2 2 1 3 5 5 0 3 0 4 4 3 0 0 1 1 1 0 0 3 3 1 2	6 1114 FGA 6 6 6 8 4 4 8 8 6 6 6 8 4 7 7 5 5 0 1 5 1 0 9 4 9	.000 .307 Pct .667 .333 .333 .625 .500 .000 .625 .000 .625 .000 .429 .000 .571 .600 .000 .571 .600 .000 .333 .250	0 2 3FG i 0 0 1 1 1 0 0 0 0 0 0 0 0 0 0 0 0 0 0	31 31 FGA 2 2 1 0 1 0 0 2 1 1 0 0 0 0 0 0 0 0 0 1 1 1 0 0 0 0	.000 .065  Pct .000 .500 1.000 .000 .000 .000 .000 .00	0 19 FT 0 2 1 1 1 0 0 1 1 2 1 0 0 0 0 0 0 0 0 0	0 35 FTA 1 2 1 3 4 1 2 2 0 4 1 1 0 2 0 0 0 4 1 0 0 0 0 0 0 0 0 0 0 0 0 0 0 0	.000 .543  Pct .000 1.000 1.000 .333 .250 .000 1.000 .500 .000 .000 .000 .000 .	2 25 OR 0 2 2 0 0 0 0 1 1 1 1 1 1 0 0 0 0 0 0 0	4 60 DR 4 1 4 4 2 1 2 3 3 4 4 4 4 4 3 0 0 1 4 4 2 0 2 1 3	6 85 Tot 4 3 6 4 2 1 3 3 4 5 4 4 4 6 6 2 5 5 4 4 4 3 3 0 1 1 4 4 2 0 2 1 7	3.4 Avg 4.0 3.5 4.3 3.8 3.3 3.4 3.6 3.6 3.8 3.8 3.8 3.8 3.8 3.8 3.8 3.8	4 0 42 2 PFFO 1 0 0 0 0 1 0 0 0 2 0 0 2 0 0 0 0 0 1 0 0 0 1 0 0 0 1 0 0 0 0	17 A 1 1 1 0 0 0 0 0 1 1 1 5 0 0 0 0 0 0 0 1 0 2	2 29 TO 1 2 2 0 0 0 1 1 2 2 2 0 0 0 0 1 1 2 2 2 0 0 0 0	0 13 Blk 1 0 0 0 0 0 1 1 1 0 0 0 0 0 0 1 1 1 0	1 16 Stil 0 3 0 0 0 0 1 1 0 0 0 0 0 0 0 0 0 0 0 0	91 Pts 8 7 6 6 11 4 1 12 5 4 4 4 7 7 10 0 6 6 0 9 9 7 0 2 2 4 0 0 0 7 2 7	3.0 3.0 3.0 3.0 3.0 3.0 3.0 3.0
is Boston College.  Iotals			24 414 Min 17 23 16 25 17 18 17 23 23 12 20 0 14 21 21 3 7 15 4 2 2 4 7 27 27	0 35 FG 4 2 2 5 2 0 0 5 5 2 2 2 1 1 3 3 5 0 0 3 3 0 0 1 1 1 0 0 0 3 3 1 2 9	6 1114 FGA 6 6 6 8 4 4 8 8 6 6 8 8 4 7 1 7 5 0 0 1 5 1 0 9 4 9 9 13	.000 .307 Pct .667 .333 .333 .333 .500 .625 .620 .620 .620 .620 .620 .620 .620 .620	0 2 3FG   0 1 1 1 0 0 0 0 0 0 0 0 0 0 0 0 0 0 0	31 FGA 2 2 1 0 1 0 0 0 1 1 1 0 0 0 0 0 0 0 0 0	.000 .065  Pct .000 .500 1.000 .000 .000 .000 .000 .00	0 19 FT 0 2 1 1 0 0 0 0 0 0 0 0 0 0 0 0 0 0 0 0	0 35 FTA 1 21 3 4 1 2 2 0 4 1 1 0 2 0 0 0 4 2 1 0 0 0 0 0 0 0 0 0 0 0 0 0 0 0 0 0 0	.000 .543  Pct .000 1.000 .333 .250 .000 .500 1.000 .500 .000 .000 .000 .	2 25 OR 0 2 2 2 0 0 0 0 1 1 1 1 1 0 0 0 0 0 0 0	4 60 DR 4 1 4 4 2 1 2 3 4 4 4 4 3 0 1 4 4 2 0 2 1 3 3 3	6 85 Tot 4 3 6 4 2 1 3 4 4 6 6 2 5 4 4 4 3 0 0 1 4 2 0 2 1 7 5	3.4 Avg 4.0 3.5 4.3 3.8 3.3 3.4 3.6 3.6 3.8 3.7 3.8 3.8 3.7 3.8 3.8 3.7 3.8 3.8 3.7 3.8 3.8 3.8 3.8 3.8 3.8 3.8 3.8	4 0 42 2 PFFO 1 0 0 0 0 1 0 0 0 0 1 0 0 0 0 1 0 0 0 0 1 0	17 A 1 1 0 0 0 0 0 1 1 1 1 0 0 0 0 0 0 0 0	2 29 TO 1 2 2 0 0 0 1 1 2 2 2 0 0 0 0 1 1 2 2 2 2	0 13 Blk 1 0 0 0 0 0 1 1 1 0 0 0 0 0 1 1 1 0	1 16 Sti 0 3 0 0 0 0 1 1 0 0 0 0 0 0 0 0 0 0 0 0	91  Pts 8 7 6 11 12 5 4 4 4 7 7 10 0 6 6 0 9 7 0 2 2 4 4 0 0 0 7 7 19	3.0 3.0 3.0 3.0 3.0 3.0 3.0 3.0
is Boston College.  Iotals			24 414 Min 17 23 16 25 17 18 17 23 23 12 20 14 21 21 21 3 7 15 4 2 2 2 2 4 7 7 2 7 2 7 2 7 2 7 2 7 2 7	0 35 FG 4 2 2 5 2 0 5 5 2 2 1 1 3 3 5 5 0 3 3 0 0 4 4 3 3 0 1 1 1 0 0 0 3 3 1 2 9 3	6 1114 FGA 6 6 6 6 8 4 4 4 8 8 6 6 6 8 4 7 7 1 7 5 0 0 1 5 1 0 9 4 9 9 13 7	.000 .307 Pct .667 .333 .333 .625 .500 .000 .625 .500 .250 .167 .500 .625 .000 .625 .000 .625 .000 .625 .000 .625 .000 .625 .000 .625 .000 .625 .000 .625 .000 .625 .000 .625 .000 .625 .000 .625 .000 .625 .000 .625 .000 .625 .000 .625 .000 .625 .000 .625 .000 .625 .625 .625 .620 .622 .692 .622	0 2 3FG   0 1 1 1 0 0 0 0 0 0 0 0 0 0 0 0 0 0 0	31 31 FGA 2 2 1 0 0 0 1 1 0 0 0 0 0 0 0 0 0 0 0 0	.000 .065  Pct .000 .500 1.000 .000 .000 .000 .000 .00	0 19 FT 0 2 1 1 0 0 2 1 1 0 0 0 0 0 0 0 0 0 0 0	0 35 FTA 1 2 1 2 2 0 4 1 1 2 2 0 4 1 1 0 2 0 0 0 0 0 0 0 0 0 0 0 0 0 0 0 0	.000 .543  Pct .000 1.000 .333 .250 .500 1.000 .500 .000 .500 .000 .000 .	2 25 OR 0 2 2 2 0 0 0 0 1 1 1 1 1 0 0 0 0 0 0 0	4 60 DR 4 1 4 4 2 1 2 3 4 4 4 4 3 0 1 4 4 2 0 2 1 3 3 5 5	6 <b>85 Tot</b> 4 3 6 4 2 1 3 3 4 4 6 6 2 5 4 4 4 3 3 0 1 1 4 2 2 0 2 1 7 7 5 7	3.4 Avg 4.0 3.5 4.3 3.8 3.3 3.4 3.6 3.6 3.8 3.7 3.8 3.8 3.7 3.8 3.8 3.7 3.8 3.8 3.7 3.8 3.8 3.8 3.8 3.8 3.8 3.8 3.8	4 0 42 2 PFF0 1 0 2 0 0 1 0 0 0 0 1 0 0 1 0 0 1 0 0 1 0	17 A 1 1 0 0 0 0 0 1 1 1 1 0 0 0 0 0 0 0 0	2 29 TO 1 2 2 0 0 0 1 1 2 2 2 0 0 0 0 1 1 2 2 2 2	0 13 Blk 1 0 0 0 0 0 1 1 1 0 0 0 0 0 1 1 1 0	1 16 Sti 0 3 0 0 0 0 1 1 1 1 0 0 0 0 0 0 0 0 0 0	91  Pts 8 7 6 11 1 12 5 4 4 4 7 7 10 0 6 6 0 9 9 7 0 2 2 4 4 0 0 0 7 7 2 7 7 19 6	3.6.3.6.8.0.7.2.2.7.0.0.6.8.0.6.2.6.2.6.2.5.2.5.2.5.4.8.0.5.4.8.0.5.2.5.2.5.2.5.2.5.2.5.2.5.2.5.2.5.2.5
is Boston College.  Totals			24 414 Min 17 23 16 25 17 18 17 23 23 23 12 20 14 21 21 3 7 7 15 4 2 2 24 7 27 27 28 21	0 35 FG 4 2 2 2 5 5 2 2 0 5 5 2 2 1 3 3 5 0 3 0 4 4 3 3 0 1 1 1 0 0 0 3 3 1 2 2 9 3 5 5	6 114 FGA 6 6 6 8 4 4 4 8 8 6 6 8 4 4 7 1 7 5 0 0 1 5 1 0 9 4 4 9 13 7 9	.000 .307 Pct .667 .333 .625 .500 .000 .625 .500 .250 .000 .429 .000 .571 .600 .000 .571 .600 .000 .333 .250 .000 .325 .222 .429 .556	0 2 3FG 1 0 0 1 1 1 0 0 0 0 0 0 0 0 0 0 0 0 0	31 FGA 2 2 1 0 0 0 0 0 0 0 0 0 0 0 0 0 0 0 0 1	.000 .065  Pct .000 .000 .000 .000 .000 .000 .000 .0	0 19 FT 0 2 1 1 0 0 1 1 2 2 1 1 0 0 0 0 0 0 0 0 0 0 0 0 0 0 0 0 0 0	0 35 FTA 1 21 3 4 1 1 2 21 2 0 4 1 1 1 0 2 0 0 0 0 0 0 0 0 0 0 0 0 0 0 0	.000 .543  Pct .000 1.000 .333 .250 .500 .500 .000 .500 .000 .000 .000	2 25 OR 0 2 2 2 0 0 0 0 1 1 1 1 1 1 0 0 0 0 0 0	4 60 DR 4 1 4 4 2 1 2 3 4 4 4 4 4 4 3 3 0 1 1 4 4 2 0 2 1 1 3 3 3 5 1	6 <b>85 Tot</b> 4 3 6 4 2 1 3 4 4 6 6 2 5 4 4 4 3 3 0 1 4 4 2 0 0 2 1 7 7 5 7 4	3.4 3.4 4.0 3.5 4.3 3.3 3.3 3.3 3.3 3.6 3.6 3.8 3.8 3.8 3.8 3.8 3.8 3.8 3.8 3.8 3.8	4 0 42 2 PFF0 1 2 0 0 1 0 0 0 1 0 0 1 0 0 1 0 0 1 0 0 0 1 0 0 0 1 0	2 17 A 1 1 0 0 0 0 0 1 1 1 1 5 0 3 3 1 1 1 0 0 0 0 0 0 0 1 0 2 0 0 1 0 0 0 0	2 29 TO 1 2 2 0 0 0 1 1 2 2 0 0 0 0 1 1 2 2 2 3 3	0 13 Blk 1 0 0 0 0 0 0 1 1 1 0 0 0 0 0 0 0 0 0	1 16 Sti 0 3 0 0 0 0 1 1 1 1 0 0 0 0 0 0 0 0 0 0	91  Pts 8 7 6 6 11 4 1 12 5 5 4 4 4 7 7 10 0 6 6 0 9 7 7 0 2 2 4 0 0 0 7 7 2 7 19 6 10	3.6.3.6.3.6.3.6.3.6.6.6.6.6.6.6.6.6.6.6
is Boston College.  Totals			24 414 Min 17 23 11 16 25 17 18 17 23 23 12 20 14 21 3 7 15 4 4 2 2 2 2 2 3 3 1 3 3 4 4 5 6 7 7 8 7 8 8 8 9 9 9 9 9 9 9 9 9 9 9 9 9	0 35 FG 4 2 2 2 5 5 2 2 0 5 5 2 2 1 3 3 5 5 0 3 0 4 4 3 3 0 1 1 1 0 0 0 3 3 1 2 2 9 3 5 7	6 114 FGA 6 6 6 6 8 4 4 8 8 6 6 6 8 4 7 1 7 5 0 0 1 5 1 0 9 4 9 9 13 7 9 11	.000 .307 Pct .667 .333 .625 .500 .000 .625 .500 .625 .000 .429 .000 .571 .600 .000 .571 .600 .000 .333 .250 .000 .320 .222 .200 .000 .333	0 2 3FG   0 1 1 1 0 0 0 0 0 0 0 0 0 0 0 0 0 0 0	31 FGA 2 2 1 1 1 1 0 0 0 1 1 1 0 0 0 0 2 1 1 1 1	.000 .065  Pct .000 .500 .000 .000 .000 .000 .000 .00	0 19 FT 0 2 1 1 0 0 1 2 1 1 0 0 0 0 0 0 0 0 0 0 0 0 0 0 0 0 0 0	0 35 FTA 1 21 3 4 1 1 2 2 1 2 0 0 4 1 1 1 0 0 0 0 0 0 0 0 0 0 4 0 0 2 1 1 4	.000 .543 Pct .000 .000 .500 .000 .000 .000 .000 .00	2 25 OR 0 2 2 0 0 0 0 1 1 1 1 1 1 1 0 0 0 0 0 0	4 60 DR 4 1 4 4 2 1 2 3 3 4 4 4 4 4 3 0 0 1 4 4 2 0 0 2 1 1 3 3 3 5 1 7	6 <b>85</b> Tot 4 3 6 4 4 2 1 1 3 4 4 4 6 6 2 5 4 4 4 3 0 0 1 1 4 4 2 0 0 2 1 1 7 7 5 7 4 8	3.4 3.4 4.0 3.5 4.3 3.3 3.3 3.3 3.4 3.6 3.6 3.8 3.8 3.8 3.8 3.8 3.8 3.8 3.8 3.8 3.8	4 0 4 42 2 PFF0 1 0 0 2 0 0 1 0 0 0 0 1 0 0 0 0 1 0 0 0 0	2 17 A 1 1 0 0 0 0 0 1 1 1 1 5 0 0 0 0 0 0 1 0 0 0 0	2 29 TO 1 2 2 0 0 0 0 1 1 2 2 2 0 0 0 0 1 1 1 2 2 2 3 3 2	0 13 Blk 1 0 0 0 0 0 1 1 1 0 0 0 0 0 0 0 0 0 0	1 16 Stil 0 3 0 0 0 0 1 1 1 0 0 0 0 0 0 0 0 0 0 0	91 Pts 8 7 6 11 12 5 5 4 4 4 7 7 10 0 6 6 0 9 7 7 0 2 2 4 0 0 0 7 7 2 7 19 9 6 10 18	3.6.3.6.8.0.7.2.6.2.7.0.0.6.8.0.7.2.6.2.7.0.6.8.0.5.5.6.5.4.8.0.5.5.6.6.1.5.7.5.6.6.1.5.7.5.6.6.1.5.7.5.6.6.1.5.7.5.6.6.1.5.7.6.6.1.5.7.5.6.5.6.5.6.5.5.6.6.1.5.5.6.5.5.6.6.1.5.5.5.6.6.1.5.5.5.6.6.1.5.5.5.6.5.5.6.5.5.6.5.5.5.6.5.5.5.5
vs Boston College Totals 2018-19			24 414 Min 17 23 16 25 17 18 17 23 23 23 12 20 14 21 21 3 7 7 15 4 2 2 24 7 27 27 28 21	0 35 FG 4 2 2 5 2 2 1 3 3 5 5 0 3 3 0 4 4 3 3 0 1 1 1 0 0 0 3 3 1 2 9 9 3 5 7 12	6 114 FGA 6 6 6 6 8 4 4 8 8 6 6 6 8 4 7 1 7 5 0 1 5 1 0 9 4 9 9 13 7 9 11 18	.000 .307 Pct .667 .333 .625 .500 .000 .625 .500 .250 .000 .429 .000 .571 .600 .000 .571 .600 .000 .333 .250 .000 .325 .222 .429 .556	0 2 3FG 1 0 0 1 1 1 0 0 0 0 0 0 0 0 0 0 0 0 0	31 FGA 2 2 1 1 1 1 0 0 0 0 0 2 1 1 1 1 1 1 1 1	.000 .065  Pct .000 .000 .000 .000 .000 .000 .000 .0	0 19 FT 0 2 1 1 1 0 0 2 1 1 0 0 0 0 0 0 0 0 0 0 0 0 0 0 0 0 0 0	0 35 FTA 1 21 3 4 1 1 2 2 1 2 0 0 4 1 1 0 0 0 0 0 0 4 2 0 0 0 0 4 0 2 1 1 4 2	.000 .543  Pct .000 1.000 .333 .250 .500 .500 .000 .500 .000 .000 .000	2 25 OR 0 2 2 2 0 0 0 0 1 1 1 1 1 1 0 0 0 0 0 0	4 60 DR 4 1 4 4 2 1 2 3 3 4 4 4 4 4 3 3 0 1 1 4 4 2 0 2 1 1 3 3 3 5 5 1 7 5	6 <b>85 Tot</b> 4 3 6 4 2 1 3 4 4 6 6 2 5 4 4 4 3 3 0 1 4 4 2 0 0 2 1 7 7 5 7 4	3.4 3.4 4.0 3.5 4.3 3.3 3.4 3.6 3.6 3.6 3.8 3.7 3.8 3.8 3.8 3.8 3.8 3.8 3.8 3.8	4 0 42 2 PFF0 1 2 0 0 1 0 0 0 1 0 0 1 0 0 1 0 0 1 0 0 0 1 0 0 0 1 0	2 17 A 1 1 0 0 0 0 0 1 1 1 1 5 0 3 3 1 1 1 0 0 0 0 0 0 0 1 0 2 0 0 1 0 0 0 0	2 29 TO 1 2 2 0 0 0 1 1 2 2 0 0 0 0 1 1 2 2 2 3 3	0 13 Blk 1 0 0 0 0 0 0 1 1 1 0 0 0 0 0 0 0 0 0	1 16 Sti 0 3 0 0 0 0 1 1 1 1 0 0 0 0 0 0 0 0 0 0	91  Pts 8 7 6 6 11 4 1 12 5 5 4 4 4 7 7 10 0 6 6 0 9 7 7 0 2 2 4 0 0 0 7 7 2 7 19 6 10	33 33 AW 83 73 73 83 73 63 63 63 63 63 53 53 53 54 53 53 53 53 53 53 53 53 53 53 53 53 53



### **JORDAN USHER**

### Guard/Forward • 6-7 • 220 • Junior • Canton, Ga. • Wheeler HS/Southern California

Atlanta-area product who transferred to Georgia Tech from the University of Southern California prior to the start of spring semester 2019 ... Becomes eligible following Tech's fall 2018 semester and is eligible through the 2020-21 season ... Strong wing with size and the ability to get to the rim and create scoring opportunities ... His athleticism and strength make him a force both offensively and defensively  $\dots$  Plays with a high motor and is high-caliber academically ... Majored in business at USC, enrolled in business administration at Georgia



#### 2018-19 (at Southern California)

Prior to leaving the USC team, started twice and saw action in 12 games overall ... Averaged a career-high 24.5 minutes per game, with 8.6 points per game and 3.7 rebounds per game ... Hit 45.2 percent of his shots from the floor, and was 8-of-28 from three-point range.

#### 2017-18 (at Southern California)

Averaged 4.8 points and 2.0 rebounds and played in all 36 games for the Trojans ... Made his only two starts of the season in the NIT games, scoring 13 points each in the win vs. UNC Asheville on March 13 and loss vs. Western Kentucky on March 19 ... Was the only Trojan to shoot over 40 percent from the field and three-point range and 75 percent or more from the free throw line ... His 40.9 percent shooting from three-point range tied for third all-time among USC freshmen ... Started the season slowly, scoring one point in USC's first eight games ... Made 1 of 2 free throws vs. North Dakota State on Nov. 13 for his first career point ... His first collegiate field goal was a three-pointer on Dec. 17 vs. UC Santa Barbara, and he finished the game with eight points ... Scored 12 points the next game vs. Princeton on Dec. 19 ... Scored a season-best 14 points three times: at California on Jan. 4, at Oregon State on Jan. 20 and at Utah on Feb. 24 ... In the game at Oregon State, he helped rally USC back from an 8-point deficit by going 4-for-4 from 3-point range in the second half.

#### **High School**

Played the 2016-17 season at Wheeler High in Marietta, Ga. and helped lead his team to a 21-9 record and to the state GHSA 7-A quarterfinals ... Played his first three seasons at Sequoyah High in Canton, Ga., averaging 18.3 points, 8.2 rebounds, 3.2 assists, 2.5 steals and 1.3 blocks per game as a junior, leading his team to a 20-9 record ... Scored 20 or more points 13 times and had a personal-best 23 rebounds vs. Creekview ... Scored 30 or more points four times, including a career-best 37 points vs. North Forsyth in the 2014-15 season ... During the summer between his junior and senior seasons, he played for the Atlanta Celtics, averaging 26.4 points per game ... Averaged 22.3 points as a sophomore at Sequoyah HS ... The four-star prospect was ranked No. 98 on ESPN's Top 100.

CAREER HIGHS
Points: 22, Cal State-Bakersfield 11/25/18; at Santa Clara 12/18/18
Rebounds: 9, Cal State-Bakersfield 11/25/18
Assists: 4, Southern Utah 12/21/18
Steals: 4, at California 1/4/18
Blocks: 1 (7 times), last vs TCU 12/7/18
FG made: 8, Cal State-Bakersfield 11/25/18
FG attempts: 16, Vanderbilt 11/11/18
3FG made: 4, at Oregon State 1/20/18 ; at Utah 2/24/18
3FG attempts: 9, Western Kentucky 3/19/18
FT made: 8, at Santa Clara 12/18/18
FT attempts: 8, Cal State-Bakersfield 11/25/18; at Santa Clara 12/18/18
Minutes: 41, vs. Santa Clara 12/18/18; 31 (regulation), vs. UNC Asheville 3/13/18, Cal State-Bakersfield 11/25/18

USHER GAME		) <b>/</b> -	7!	11/1	E 5	1/4	16		55													
2017-18 (at USC) Date	GS	Min		FGA	Pct	3FG		Pct	FT	FTA	Pct	OR	DR		Avg	PF FO	Α	T0	Blk	Stl	Pts	Avg
CAL ST. FULLERTON 11/10/17		15	0	2	.000	0	1	.000	0	0	.000	1	1	2	-	3 0	0	2	1	0	0	-
NORTH DAKOTA STATE11/13/17		7	0	-1	.000	0	1	.000	1	2	.500	0	1	1	-	2 0	0	0	0	0	1	-
at Vanderbilt11/19/17		3	0	0	.000	0	0	.000	0	0	.000	0	0	0	-	0 0	0	- 1	0	0	0	-
LEHIGH11/22/17		10	0	0	.000	0	0	.000	0	0	.000	1	2	3	-	1 0	3	- 1	0	0	0	-
TEXAS A&M11/26/17		3	0	2	.000	0	0	.000	0	0	.000	0	0	0	-	2 0	0	0	0	0	0	-
at SMU12/2/17		5	0	-1	.000	0	0	.000	0	0	.000	1	1	2	-	1 0	1	1	0	0	0	-
vs. Oklahoma		11	0	2	.000	0	0	.000	0	0	.000	0	3	3		3 0	0	0	0	0	0	-
SANTA CLARA12/14/17		10	0	0	.000	0	0	.000	0	0	.000	0	2	2		1.0	1	2	0	0	0	
UC SANTA BARBARA 12/17/17		18	3	4	.750	1	1	1.000	1	2	.500	1	2	3		1.0	3	0	0	0	8	
Princeton12/19/17		33	4	8	.500	2	5	.400	2		1.000	0	4	4		4 0	0	2	1	0	12	
vs. Akron12/22/17		21	0	2	.000	0	1	.000	2	2	1.000	3	3	6		2 0	0	1	0	0	2	
vs. Middle Tennessee St., 12/23/17		13	1	2	.500	1		1.000	0	0	.000	1	0	1		2 0	1	0	0	0	3	
vs. New Mexico State 12/25/17		7	0	1	.000	0	0	.000	0	0	.000	0	1	1		0 0	0	0	0	0	0	
WASHINGTON		17	1	4	.250	0	1	.000	2		1.000	1	0	1		2 0	1	0	0	0	4	
WASHINGTON STATE12/31/17		18	4	5	.800	0	1	.000	2		1.000	2	3	5		1 0	3	3	1	3	10	
at California1/4/18		19	6	7	.857	2	3	.667	0	1	.000	0	2	2		2 0	1	2	0	4	14	
at Stanford1/7/18		13	1	4	.250	1		.500	0		.000	0	2	2		0 0	i	0	0	0	3	
						1			-	1					-				0	1		
COLORADO1/10/18		13	2		1.000			1.000	0		.000	0	0	0		2 0	0	0	-		5	-
UTAH1/14/18		16	3	6	.500	1		.333	2		1.000	0	1	1	-	3 0	2	0	0	1	9	-
at Oregon1/18/18		11	1	3	.333	0	1	.000	0	0	.000	0	1	1	-	1 0	1	2	0	0	2	-
at Oregon State		19	4	6	.667	4		1.000	2	3	.667	1	1	2	-	1 0	0	1	0	1	14	-
STANFORD1/24/18		18	3		.600	0	1		0		.000	0	1	1	-	2 0	2	0	0	1	6	-
CALIFORNIA1/28/18		15	1	6	.167	1	3	.333	0	0	.000	3	5	8	-	3 0	3	1	0	1	3	-
at UCLA2/3/18		11	0	4	.000	0	2	.000	2		1.000	0	1	1	-	2 0	2	0	0	1	2	-
at Arizona State2/8/18		8	1		1.000	0	0	.000	2		1.000	0	1	1	-	2 0	2	1	0	0	4	-
at Arizona2/10/18		12	0	2	.000	0	2	.000	0	0	.000	0	1	1	-	1 0	1	0	0	0	0	-
OREGON2/15/18		11	1	4	.250	0	2	.000	0	-	.000	1	0	1	-	2 0	1	1	0	1	2	-
OREGON STATE2/17/18		20	3	4	.750	0	0	.000	1	2	.500	1	2	3	-	3 0	1	0	0	0	7	-
at Colorado2/21/18		14	2	4	.500	0	1	.000	1	2	.500	0	3	3	-	2 0	0	0	0	1	5	-
at Utah2/24/18		19	5	7	.714	4	5	.800	0	0	.000	0	1	1	-	3 0	1	1	0	1	14	-
UCLA3/3/18		11	1	2	.500	0	1	.000	2	2	1.000	0	3	3	-	2 0	1	0	0	0	4	-
vs. Oregon State3/6/18		11	1	4	.250	- 1	3	.333	0	0	.000	1	0	1	-	1 0	0	0	0	0	3	-
vs. Oregon3/9/18		4	0	2	.000	0	1	.000	0	0	.000	2	0	2	-	2 0	1	0	0	0	0	-
vs. Arizona3/10/18		14	3	8	.375	2	5	.400	0	0	.000	0	0	0		1 0	0	1	0	1	8	-
UNC ASHEVILLE3/13/18	*	31	5	9	.556	3	5	.600	0	0	.000	1	1	2		1 0	1	1	0	1	13	-
WESTERN KENTUCKY3/19/18	*	28	4	11	.364	3	9	.333	2	3	.667	0	1	1		4 0	0	1	1	0	13	
TOTALS	2	509	60	135	.444	27	66	.409	24	32	.750	21	50	71	2.0	65 0	34	25	4	18	171	4.8
2018-19 (at USC) Date	GS	Min	FG	FGA	Pct	3FG	FGA	Pct	FT	FTA	Pct	OR	DR	Tot	Avg	PF FO	Α	T0	Blk	Stl	Pts	Avg
ROBERT MORRIS11/6/18	*	29	2	6	.333	0	2	.000	3	5	.600	0	2	2		1 0	2	2	0	0	7	/wg
VANDERBILT11/11/18	*	22	5	16	.313	2	5	.400	0	0	.000	3	2	5		5 1	2	0	1	0	12	
STETSON11/14/18		24	3	5	.600	0	1	.000	0	1	.000	1	4	5		2 0	3	4	0	1	6	
vs. Texas Tech		19	1	3	.333	0	0	.000	0	0	.000	0	2	2		0 0	0	0	0	0	0	
						-							1		-				0	0		-
us. Missouri State11/20/18 CAL STBAKERSFIELD11/25/18		17	0	2	.000	0	1	.000	0	0	.000	1 2	7	2	-	2 0	2	0	0	0	0 22	
		31	8	11	.727		4	.250	5	8					-				-	-		-
LONG BEACH STATE 11/28/18		19	1	4	.250	1		1.000	0	0	.000	0	2	2	-	2 0	2	1	1	0	3	-
NEVADA12/1/18		22	3	7	.429	2	4	.500	0	0	.000	0	1	1	-	5 1	0	1	0	1	8	-
vs. TCU12/7/18		21	1	3	.333	0	1	.000	0		.000	0	4	4	-	1 0	1	5	1	0	2	-
vs. Oklahoma12/15/18		19	3	7	.429	2	3	.667	2		1.000	1	3	4	-	5 1	3	1	0	1	7	-
at Santa Clara12/18/18		41	7	15	.467	0	5	.000	8		1.000	2	3	5	-	4 0	1	2	0	2	22	-
SOUTHERN UTAH12/21/18		26	4	5	.800	0	1	.000	1	3	.333	1	2	3	-	2 0	4	3	0	0	9	-
												40			0.7						400	0.0

...... 2 290 38 84 .452 8 28 .286 19 27 .704 10 34 44 3.7 36 3 20 20 3 4 103 8.6

Year	GP	GS	MP	Avg	FG	FGA	Pct	3FG	3FGA	Pct	FT	FTA	Pct.	Off	Def	Tot	Avg	PF	F0	Ast	T0	Blk	Stl	Pts	Avg
2017-18*	36	2	509	14.1	60	135	.444	27	66	.409	24	32	.750	21	50	71	2.0	65	-	34	25	4	18	171	4.8
2018-19*	12	2	290	24.2	38	84	.452	8	28	.286	19	27	.704	10	34	44	3.7	36	3	20	20	3	4	103	8.6
	40		700	16.6	98	219	.447	35	94	.372	43	59	.729	31	84	115	2.4	101		54	45	7	22	274	5.7
CAREE	48 R <b>S</b> T	4 ////////////////////////////////////	799	10.0	90	213		00	J-T	.072	10	00	.720	01	01	110	2.4	101		04	10	,		271	0.7
CAREE				10.0	30	213		00	J-1	.072	10	00	.720	01	01	110	2.4	101		04	10	,		271	0.7
				Avg	FG	FGA	Pct		3FGA	Pct	FT	FTA	Pct.	Off	Def	Tot	Avg	PF	F0	Ast	TO	Blk	Stl	Pts	Avg
CAREE	R ST	ATIS	TICS																F0			Blk 1			
<b>CAREE</b> Year	<b>R S1</b> GP	ATIS	TICS MP	Avg	FG	FGA	Pct	3FG	3FGA	Pct	FT	FTA	Pct.	Off	Def	Tot	Avg	PF	F0 -	Ast	TO	Blk 1	Stl	Pts	Avg

### Gŗ.

### STUDENT-ATHLETE PROFILES

### **COLEMAN BOYD**

### 13

### Guard • 6-1 • 173 • Freshman • Smyrna, Ga. • Mt. Bethel Christian

#### General

All-state point guard from Georgia private school powerhouse Mt. Bethel Christian Academy . . . Enrolled in summer of 2019 as a non-scholarship member of the team . . . Played at Mt. Bethel for his father, Cal, a longtime successful high school coach in the Atlanta area and a standout basketball player at Wake Forest following a legendary high school career at Campbell High School in Smyrna . . . Plans to study business administration and enter the coaching profession following college.



#### **High School**

Four-year letterwinner and captain at Mt. Bethel, which won state Georgia Independent Christian Athletic Association (GICAA) championships in 2017 and 2019, and reached the final four in 2016 and 2019 ... Team went 97-26 in his four years ... Earned all-region and honorable mention all-state honors in 2019 by the Georgia High School Association ... Earned all-region and all-state honors three years in the GICAA ... Holds Mt. Bethel career records for three-point field goals, assists and steals, and finished No. 2 in career points ... Student leader who was president of the school FCA chapter among other activities.

### **NIKO BROADWAY**

34

### Guard • 6-3 • 195 • Freshman • Atlanta, Ga. • St. Pius X HS

#### General

Non-scholarship player from a family of athletes who joined the Tech program for the fall, 2019 semester ... Both parents are Georgia Tech alumni, and his brother, Olin IV, is a linebacker on the Yellow Jackets' football team ... Grandfather, Olin II, played basketball at Wake Forest, and another grandfather, Joseph Obusek, played basketball at the University of Tampa, both in the late 1950s and early 1960s ... Enjoys playing golf, watching and playing football and video games ... Intends to study industrial engineering.



#### **High School**

Two-year starter for coach Aaron Parr who helped St.

Pius X win 102 games while he was on the varsity team ... Second-team all-state and first team all-region as a senior, when he averaged 10.6 points, 5.4 rebounds and 2.1 assists per game, all second-best on the team ... Led St. Pius X to back-to-back runner-up finishes in the state championship in 2017 and 2018 (both at McCamish Pavilion), and three consecutive region titles in 2017, 2018 and 2019 ... Also played baseball for three seasons as a catcher and outfielder ... Member of the National Honor Society who received the Senior Class President's Award.

### **JEHLONI JAMES**

24

#### Forward • 6-6 • 180 • Freshman • Sugar Hill, Ga. • Lanier HS

#### General

Non-scholarship player who joined the Tech program for the fall, 2019 semester ... Older of two children ... His father, Elbridge, played college basketball at Binghamton University ... Was born in queens, N.Y. ... Plans to study aerospace engineering and aspires to be a researcher as NASA ... Plays the piano and saxophone, also enjoys playing video games and watching animals.



#### **High School**

Played four years and lettered three at Lanier High School in Sugar Hill, Ga. ... Served as team captain as a senior, when he averaged 15.2 points and 4.7 rebounds for

the Longhorns' state playoff team ... Earned all-region honors twice (2018, 2019) and helped Lanier to regional titles ... Played in the GACA North-South All-Star game and the Gwinnett County All-Star Game ... Graduated with honors, and was a member of the National Honor Society, Spanish National Honor Society and the Beta Club.

### **DAVID DIDENKO**

14

#### Forward • 6-9 • 232 • Sophomore • Yakutsk, Russia • Palm Beach St.

#### Genera

Native of Russia who attended Boca Raton Community School in Florida and spent the 2018-19 season at Palm Beach State College, a junior college in Boca Raton ... Excellent student and a full academic qualifier out of high school who signed a letter-of-intent to attend Tech in November, 2018 and enrolled for the summer, 2019 term ... Eligible immediately and will have three seasons with the Yellow Jackets ... Excellent physical size with high basketball IQ and skills ... Enjoys watching movies, reading and billiards ... Will study business administration at Tech.



Born in Yakutsk, Russia, came to Brooklyn, N.Y., in August, 2010, at the age of 11, on vacation, and has remained

in the United States ... Began playing basketball for fun, won a championship with his middle school AAU team and cemented his desire to play competitively ... Prior to his enrollment at Boca Raton Community High School, attended Northeast High School as a junior, and Montverde Academy for his ninth- and 10th grade years ... Most memorable non-athletic accomplishment was making his first A on an exam in an English class.

#### At Palm Beach State College

Played in 27 games, starting four, for Palm Beach State, where he averaged 3.8 points and 3.4 rebounds ... Averaged 151.1 points per 40 minutes ... Hit 32.7 percent of his shots from the floor, 21.7 from three-point range and 60.5 percent from the foul line ... Hit double figures three times, scoring 12 points each against Cape Fear CC, Polk State College and Florida National Univ. JV ... Team went 21-9.

### **ASANTI PRICE**



### Guard • 6-5 • 177 • Freshman • Columbia, S.C. • W.J. Keenan HS

#### Genera

High-scoring guard who signed with Georgia tech in the spring of 2019 ... Rated a three-star prospect and was ranked No. 74 among shooting guards nationally in the 247Sports composite rankings ... A high-level shooter and one of the best up-and-coming prospects in the 2019 class ... Has tremendous athleticism and vertical leap, long range on his outside shot and excellent defensive capability, according to his high school coach ... Second of five children ... Enrolled in biology at Tech.



#### **High School**

Class 3A all-state selection for coach Zach Norris at W.J.

Keenan High School, where he helped lead the Raiders to a 30-1 record and a state championship as a senior ... Led Keenan with 17.9 points per game and was considered one of the top shooters in the area during the 2018-19 season ... Had more than 20 points in the Raiders' final two playoff games including 22 in the state championship game victory over Ridgeland-Hardeeville, a game in which he went 8-of-12 in the second half. Also selected to play in the Carolinas Classic ... Attended Eau Claire High School prior to his senior year, where he averaged 16 points per game as a junior.

### **HEAD COACH JOSH PASTNER**



#### **Pastner as a Head Coach**

Season	School	Overall	Conference	Postseason
2009-10	Memphis	24-10	13-3/2nd	NIT second round
2010-11	Memphis	25-10	10-6/4th	NCAA Tournament
2011-12	Memphis	26-9	13-3/1st	NCAA Tournament
2012-13	Memphis	31-5	16-0/1st	NCAA Tournament, round of 32
2013-14	Memphis	24-10	12-6/t-3rd	NCAA Tournament, round of 32
2014-15	Memphis	18-14	10-8/t-5th	
2015-16	Memphis	19-15	8-10/7th	
Memphis	7 years	167-73	82-36	
2016-17	Georgia Tech	*0-15	*0-10/11th	
2017-18	Georgia Tech	*12-19	6-12/13th	
2018-19	Georgia Tech	14-18	6-12/10th	
Georgia Tech	3 years	26-52	12-34	
CAREER	10 years	*193-125	*94-70	

Georgia Tech had 22 wins and one loss during the 2016-17 and 2017-18 seasons vacated by the NCAA's Committee on Infractions.

#### **Pastner Resume**

- Head coach, Memphis (2009-16) 4 NCAA Tournaments, 1 NIT, 4 Conference USA titles
- Assistant coach under John Calipari, Memphis (2008-09) NCAA Sweet 16, C-USA champions
- Assistant coach under Lute Olson, Arizona (2002-08) 6 NCAA Tourtnaments, 2 Pac-10 titles
- Basketball staff assistant under Lute Olson, Arizona (2000-02) Pac-10 champions in 2002
- Played collegiately for Lute Olson, Arizona (1996-2000) 4 NCAA Tournaments, 1997 National Champions, 2 Pac-10 titles

#### Personal

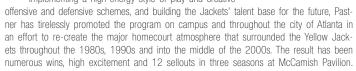
- Master of arts in teaching and teacher education from Arizona, 1999
- · Bachelor of arts in family studies from Arizona, 1998
- Eour-vear letterwinner in basketball for Lute Olson at Arizona
- . Born in Glen Dale, W.Va., grew up in Kingwood, Texas
- Married to the former Kerri Lamas, one stepson (Ethan), three daughters (Payten, Kamryn, Harper)

"Josh is a perfect fit. As a coach, as a leader and as a teacher he excels with today's player. He will build a program that the entire community will be proud of." -- Kentucky head coach John Calipari

"Josh is a good man, honest and a great recruiter. No one will work harder than him. Georgia Tech made a GREAT HIRE!" - retired Arizona coach Lute Olson

fter guiding Memphis to five post-season berths in seven A seasons as the Tigers' head coach, Josh Pastner became Georgia Tech's 14th head basketball coach on April 8, 2016.

Implementing a high-energy style of play and creative



Two of his players - guard Josh Okogie and Ben Lammers - have earned All-Atlantic Coast Conference honors before moving on to the professional ranks. Okogie, in particular, developed from an under-the-radar high school prospect into a highly-regarded NBA rookie, having been selected 20th in the 2018 NBA Draft.

In his first season at the helm, his Yellow Jacket team defied all pre-season expectations by reaching the post-season and advancing to the finals of the National Invitation Tournament. Tech earned victories over No. 9 North Carolina, No. 6 Florida State and No. 14 Notre Dame (later vacated by the NCAA Committee on Infractions), who all finished among the top four in the ACC regular season. He was named Coach of the Year in the ACC and in NABC District 2.

Pastner also was honored as the "Most Positive College Coach" in Georgia by Positive Athlete Georgia, an organization which promotes the benefits of positivity among young athletes.

After the season, Sports Illustrated honored Pastner as "Best At Beating SI's Projections, Major Conference," saying, "Last fall, a certain member of the punditry made the now-infamous claim that Pastner was presiding over one of the worst major-conference rosters ever. SI's projection system wasn't that harsh, but it didn't love the Yellow Jackets, ranking them 204th in the preseason. Pastner proceeded to build the nation's No. 6-ranked defense around rimprotector Ben Lammers. That helped Tech upset North Carolina, Notre Dame, Florida State and Syracuse in the regular season, finish as the NIT runner-up and rank 77th in efficiency."

Two of his players earned all-Atlantic Coast Conference honors; junior center Ben Lammers was named second-team All-ACC and ACC Defensive Player of the Year, while freshman guard Josh Okogie was named to the ACC All-Freshman team.

Though hampered by several significant injuries and other issues in 2017-18, Tech still was able to knock off a pair of top-25 teams while Lammers and Okogie again earned conference honors, and Okogie developed into an NBA first-round draft choice. In 2018-19, the Yellow jackets picked up three significant road wins - at Arkansas, Syracuse and NC State, each of whom made post-season play - and center James Banks III was named to the ACC's All-Defensive team.

He was honored in April of 2019 with his induction into the Jewish Sports Heritage Association. Pastner, who turned 43 in late September, compiled a 167-73 record over seven seasons as the head coach at Memphis, where the Tigers earned bids to the NCAA Tournament four times. He was tied for the 10th most wins for a head coach in his first seven seasons in Division I basketball history, and is the second winningest active coach under the age of 40 in NCAA Division I. He is the 14th head coach in Tech's program history.

"Coach Pastner's accomplishments on the floor speak for themselves but what makes him such a great fit at Georgia Tech is the culture that he has established for our men's basketball program," director of athletics Todd Stansbury said. "His energy, his positivity and his commitment to do things the right way are all attributes that not only lead to success on the court but also set our studentathletes up for success after graduation, and are a source of pride for our alumni, students and fans."

Despite his young age, Pastner has been involved in basketball at the Division I level for 21 years, as a player and an assistant coach at Arizona, and as an assistant coach and the head coach at Memphis. He has been a part of teams that have won 524 games, played in 17 NCAA Tournaments and 19 total post-season events. Teams he has been involved with have won 12 conference tournament or regular-season championships, advanced to seven Sweet Sixteens, five Elite Eights, two Final Fours and two NCAA championship games.

As an NCAA head or assistant coach and an AAU head coach, he has coached nearly 25 NBA draft selections

"I fully understand what it means to be sitting in this chair, what it means to the community and the entire city, and to all the alumni locally and nationally," said Pastner. "When you're in coaching, you want to play for a national championship and compete at the highest level. You want to have a championship program year in and year out. I believe that Georgia Tech and the job here is a true gold mine. You have an opportunity to have the highest level of success that you strive for.

"I love Georgia Tech and the time I've spent here. The success we have had is a direct result of my staff and the unbelievable job they did, the players who bought in and performed so well, and the fans who gave us the home-court advantage we need. I'm grateful to [Georgia Tech] President [G.P. "Bud"] Peterson and Todd Stansbury for the tremendous



#### C<sub>1</sub>

### **HEAD COACH JOSH PASTNER**



support we have, and for seeing the big picture and where we want to go as a program." Pastner's Memphis teams averaged 23.9 wins per season and compiled a conference regular-season record of 82-36, including a conference winning streak of 28 games. The Tigers went 11-4 in Conference USA and American Athletic Conference tournaments, including three championships.

He guided Memphis to five post-season berths, the NIT in 2010 and the NCAA Tournament in 2011, 2012, 2013 and 2014. He became one of three head coaches in Tigers history to earn postseason berths in five of his first seven seasons (Larry Finch, John Calipari are the others), one of two to lead the program to four NCAA Tournaments in his first seven seasons (Dana Kirk is the other) and one of three head coaches in program history to lead the Tigers to four straight NCAA Tournament appearances (2011-14; joins Dana Kirk 1982-85, John Calipari 2006-09).

Pastner twice won Conference USA Coach of the Year honors (2010, 2013) by various organizations and news media. Known as a tireless recruiter, he was named the country's No. 7 high-major recruiter by FoxSports.com following the 2007-08 season, and has signed five straight nationally-ranked recruiting classes including the nation's No. 1 class in 2010 and No. 2 class in 2013.

Pastner was born in Glen Dale, W.Va., and grew up in Kingwood, Texas. He earned his bachelor's degree in family studies in December of 1998, in just two and a half years, from Arizona and his master's degree in teaching and teacher education from Arizona in December of 1999, all while lettering four years in basketball for the Wildcats under head coach Lute Olson.

He married the former Kerri Lamas of Sierra Vista, Ariz., in 2009. He has a stepson (Ethan) and three daughters, Payten, Kamryn and Harper.

### WHAT COACHES SAID ABOUT TECH...

"I cannot say enough, I don't have to say anything -- Josh [Pastner] was coach of the year in the toughest conference in the country -- but I can't say enough really about the job he's done with that team. Their defensive numbers are top 10 in the nation in terms of points per possession." - Belmont coach Rick Byrd

"Tremendous atmosphere. Golly. We love the opportunity to play in the NIT but, as a lot of you know, sometimes places don't get as excited about that as they ought to. This place was excited about an NIT game and it was a great atmosphere." - Belmont coach Rick Byrd

"They've done a great job. I think they play with purpose. They know exactly what they're doing. They're a very difficult team to play against. This team beat North Carolina, Florida State, Notre Dame. Those are three top-20 teams, really top-15 teams. And Josh has done a great job with that team." - Syracuse coach Jim Boeheim

"It shows that, when you have guys working together, really good coaching, the improvement of players ... Josh has done a great job with his staff, and it's a great story. They're five guys playing as one. They're a solid unit that has good concepts offensively and defensively. And then the improvement of a player of Lammers from one year to the other, and Jackson, too. They're great for our league. It shows how strong our league is." - Duke coach Mike Krzyzewski

"Georgia Tech has an outstanding brand that was established by my good friend Bobby Cremins, so it's not a program that's not won. It's a program that won big but hasn't won for a while and they've locked into that and have that spirit back." - Krzyzewski again

"I think Josh has done a fabulous job. He's done some really unique things on both ends of the floor. With what they're doing with their triangle stuff offensively is a difficult preparation. It's very, very hard to guard. And then the changing zone defenses and then you've got the rim protector in (Ben) Lammers back there, they're hard to score against. They're just a really tough preparation and it certainly isn't a fluke." - Notre Dame's Mike Brey

"I was really so frustrated about the way we played down there that day. I didn't give them enough credit. They've had a fantastic year. It's shown. I'm hoping they make the NCAA Tournament." - North Carolina's Roy Williams

"Josh has just taken a team that nobody expected to be even competitive, never mind get an NCAA berth, (to tournament consideration). It's great to see because Josh is a tremendous young man and he's doing an outstanding job." - Louisville coach Rick Pitino

"I said after the first time we played them that they were better than people realized, and it's proven to be true. They're good. I said that this team was more talented than people realized. They don't have as much depth as some of the teams in our league, but they're starting five or six is very good. Josh and his staff have done a great job of creating a system that they can be successful in." - Clemson's Brad Brownell

"He's doing a phenomenal job. He hired a really good staff. Josh has gone a tremendous job of getting them to play together. I don't think they were picked last because of their talent, but Josh and his staff have done a tremendous job of maxing out that talent. Georgia Tech is constantly changing defenses. They play every kind of zone there is, and they do a good job of keeping teams from getting into a flow." - Virginia Tech's Buzz Williams

"Josh Pastner and his staff have done an amazing job. The players have really embraced the schemes, both offensively and defensively. Ben Lammers has got to be seriously considered for most improved player in the league. Josh Heath has done a tremendous job of orchestrating what they are doing at both ends of the floor. Josh Okogie is really something, reminds me of Josh Hart from Villanova the way he plays." — Miami head coach Jim Larranaga

"... You've got to go back and guard that action because they run it for 25 seconds and they're not shooting jump shots. They're coming at your throat with stuff. So it's physical, it's grinding, it's exhausting." - Notre Dame's Mike Brey on Tech's OFFENSE

"The transformation's unbelievable," he said. "It's incredible for a team to be picked last, next to last, and to do what they're doing. To me, it's one of the best stories in college basketball right now. Again, you've got to give Brian (Gregory) some credit, but Josh Pastner has taken this group together, and it's amazing. And everybody feels it." - former Tech coach Bobby Cremins

"I like how he's tweaked his system to fit his players. That lets me know he knows what he's doing. I think that's half the battle. But the energy, the effort, they play hard — that's worth watching. That's worth watching. "- former Tech All-American Dennis Scott

### **HEAD COACH JOSH PASTNER**

### A Closer Look at Josh Pastner

#### Overall (Head Coach/Assistant Coach/Staff/Player)

- Entering 11th season as a head coach in 2019-20
   Overall record: 193-125\* / 10 years
- Record at Georgia Tech: 26-52\* / 3 years
  Record at Memphis: 167-73 / 7 years
- Had never lost as many as three straight games as a head coach until his ninth year as a head coach; only he and Kentucky's John Calipari could claim that distinction over the last eight years, but Calipari also lost four in a row in 2017-18
  • Tied as the 10th-winningest head coach for first seven seasons in NCAA Division I basketball history
- Second-winningest head coach for first seven seasons in Memphis Tigers basketball history
- Second-winningest active coach under the age of 40 in NCAA Division I
   Enters his 25th season at the NCAA Division I level in 2019-20 (since 1996-97)
- Has been a part of more than 500 wins (538-233 record; .698 winning percentage)
- Teams have won 20 or more games 17 seasons, including four 30-win campaigns (1997-98, 2004-05, 2008-09, 2012-13)
   Teams have earned 17 NCAA Tournament berths and one NIT bid; 18 postseason appearances in 21 seasons
- . In NCAA Tournament play, have advanced to seven Sweet Sixteens, five Elite Eights, two Final Fours and two NCAA champion-
- Member of the 1996-97 Arizona squad that won the NCAA title; was first and only team to defeat three No. 1 seeds in the same NCAA Tournament
- Teams have won 12 conference championships (7 regular season, 5 tournament)
   As NCAA head or assistant coach and AAU head coach, has coached nearly 25 NBA Draft selections

#### **Honors and Awards**

- . 2016-17 NABC District 2 Coach of the Year
- 2012-13 Gene Bartow/Conference USA Coach of the Year (coaches vote)
- 2012-13 Conference USA Coach of the Year (collegeinsider.com)
- 2009-10 Conference USA Coach of the Year (The Sporting News/collegeinsider.com)
   Following 2008-09 season, named the nation's No. 5 assistant coach by Basketball Times
- Following 2007-08 season, named the country's No. 7 high-major recruiter by FOXSports.com

#### Georgia Tech Head Coach (2016-present)

- Won more games in his first year at Georgia Tech than any other first-year head coach in program history\*
- Has led Tech to five victories over AP top-25 teams\*
- Guided Tech to its first appearance in the final four of the NIT since 1971, spanning seven appearances\*

\*Georgia Tech had 22 wins and one loss during the 2016-17 and 2017-18 seasons vacated by the NCAA's Committee on

#### **Memphis Head Coach (2009-16)**

- Overall record: 167-73 (.696 winning percentage); averaging 23.9 wins per season
   Conference regular-season record: 82-36 (.695 winning percentage); had a conference win streak of 28-straight games
- Conference tournament record: 11-4 (,733 winning percentage); has three tournament titles
   Conference record (regular season/tournament combined): 93-40 (,699 winning percentage)
   Ninth-winningest head coach for first six seasons in NCAA Division I basketball history (148 wins)
- Tied as the 10th-winningest head coach for first seven seasons in NCAA Division I basketball history (167 wins)
  Tied for the quickest to 150 coaching wins in program history
  Tied as the winningest head coach for the first six seasons in Memphis program history

- Second-most wins as head coach for the first seven seasons in Memphis program history
   Has the second-most career victories of any active coach under the age of 40 in NCAA Division I
- One of two head coaches in Tigers history to have 18 or more victories each of his first seven seasons (John Calipari is the other)
   Guided the program to five postseason berths in his first seven seasons (2010 NIT; 2011, 2012, 2013, 2014 NCAA)
- One of three head coaches in Tigers history to earn postseason berths in five of his first seven seasons (Larry Finch, John
- . One of two head coaches in Tigers history to lead the program to four NCAA Tournaments in his first seven seasons (Dana
- Kirk was the other) One of three head coaches in program history to lead Tigers to four straight NCAA Tournament appearances (2011-14; joins
- Dana Kirk 1982-85, John Calipari 2006-09) • Led Tigers to back-to-back conference regular-season titles (2011-12, 2012-13) and three-consecutive conference tourna-
- ment crowns (2011, 2012, 2013) Won the second-most conference titles (regular season and tournament combined; for Pastner, five total titles) in his first six
- won the second-most conterence uses (regular season and ucumarient contoined, for Pastner, five total uses) in his first six seasons (Dana Kirk won six combined titles in his first six seasons)
   Coached 15 all-conference selections (5 first team, 4 second team, 6 third team)
   Coached two C-USA Players of the Year (Will Barton, 2011-12; Joe Jackson, 2012-13), one C-USA Defensive Player of the Year (D.J. Stephens, 2012-13), one C-USA Newcomer of the Year (Elliot Williams, 2009-10), one C-USA Sixth Man of the Year (Chris Crawford, 2012-13) and three C-USA Tournament MVPs (Joe Jackson, 2011, 2012; Chris Crawford, 2013)
   Coached American Athletic Conference award winners Austin Nichols (Newcomer of the Year), Michael Dixon Jr. (Sixth Man of the Year)
- the Year) in 2013-14, Shaq Goodwin (Sportsmanship Award Winner) in 2014-15, and Dedric Lawson (Newcomer of the Year)
- Coached two NBA Draft selections (Elliot Williams, 2010; Will Barton, 2012)
   Signed five-straight, nationally-ranked recruiting classes, including the nation's No. 1 class in 2010 and No. 2 class in 2013
- Guided Memphis to a 31-5 overall record in 2012-13, only the sixth 30-win season in school history
   2012-13 team swept the Conference USA regular season and tournament titles; posted a 16-0 regular-season record
   2011-12 conference title sweep (regular season and tournament) made Memphis the only program from a top-10 rated
- conference in the nation to win the regular-season crown outright and also claim the tournament championship

   Directed the youngest squad in Memphis history (7th youngest in NCAA Division I that year) to the 2011 Conference USA Tournament title, the program's first league tournament championship won outside the Bluff City since 1987
- Has had four former assistant coaches go on to collegiate head coaching positions: Willis Wilson (Texas A&M-Corpus Christi), Jack Murphy (Northern Arizona), Jason Gardner (IUPUI), and Damon Stoudamire (Pacific). Additionally, former assistant coach Luke Walton spent over half of the 2015-16 NBA season as interim head coach of the Golden State Warriors.

#### In the Memphis and Mid-South Communities

- · Active supporter of Memphis' area firefighters, police, military, and rescue units
- Gives talks to civic clubs, youth organizations and elementary schools throughout the Mid-South region
   Was and continues to be active in his support of both children's hospitals in Memphis, Le Bonheur and St. Jude, as well as the
- Involved with the Child Advocacy Center, Wings Cancer Foundation Bet Against Breast Cancer, Life Choices and Make-A-Wish
- · From 2012-15, was a part of the Infiniti Coaches' Charity Challenge, a contest that raises financial support for coaches
- selected charities
   Served as the 2012 Memphis Maccabi Games opening ceremonies speaker
- · Served as the 2011 Mid-South Susan G. Komen Race for the Cure honorary chairperson



#### **Memphis Assistant Coach (2008-09)**

- Overall record: 33-4 (,892 winning percentage); 30-win season was program's fourth straight
   Helped lead Memphis to a sweep of the Conference USA regular season and tournament titles
- The Tigers posted a perfect 16-0 record in C-USA play for a third-consecutive year
- Memphis finished regular season ranked No. 3 in the final Associated Press Top-25 poll and No. 2 in the ESPN/USA Today coaches poll
- Memphis won a school season record 27 straight games
- The Tigers advanced to the NCAA Tournament Sweet Sixteen for a fourth-straight season
   Coached the consensus National Freshman of the Year (Tyreke Evans)
- · Coached two 2009 NBA Draft selections (Tyreke Evans, Robert Dozier)

### Arizona Assistant Coach (2002-08)

- Served as an assistant for six seasons under Hall of Fame head coach Lute Olson (2002-07) and Kevin O'Neill (2007-08)
- Overall record: 137-60 (.695 winning percentage); averaged nearly 23 wins per season
   Pac-10 Conference record: 73-35 (.676 winning percentage)
- Teams had five 20-win seasons, including a 30-win campaign in 2004-05
- Teams posted double-digit win seasons in Pac-10 Conference play five of the six seasons
   Teams won two Pac-10 Conference regular season titles
- Teams earned NCAA Tournament bids all six seasons and advanced to two Sweet Sixteens and two Elite Eights

- Coached four All-Americans (Luke Walton, Jason Gardner, Andre Iguodala, Salim Stoudamire)
   Coached 12 All-Pac-10 Conference selections (total of 17 times) and seven Pac-10 All-Freshman Team picks
- Coached eight players that were NBA Draft picks (Luke Walton, Andre Iguodala, Salim Stoudamire, Channing Frye, Hassan Adams, Marcus Williams, Jerryd Bayless, Chase Budinger)

#### In the Tucson Community

- Involved in a wealth of charitable organizations, including the Boys and Girls Clubs of Tucson, Boy Scouts of America, Leukemia and Lymphoma Society, Naval Special Warfare Foundation, Special Olympics and various local law enforcement support groups
   Named to the 2007 Tucson Business Edge's "40 Under 40," which recognizes local business leaders under 40 years of age; annual list not only recognizes recipients for professional success, but community involvement, public service and participation

#### **Arizona Staff Member (2000-02)**

- Served on Lute Olson's staff as video coordinator/recruiting coordinator (2001-02) and undergraduate assistant (2000-01)
- Overall record: 49-16 (.754 winning percentage); posted back-to-back 20-win seasons
   Pac-10 Conference record: 27-9 (.750 winning percentage)
- Team won one Pac-10 Conference Tournament title (2002)
- . Team earned consecutive NCAA Tournament berths and advanced to two Sweet Sixteens, one Elite Eight, one Final Four and one championship game
- 2000-01 team finished season as NCAA runner-up

### Arizona Player (1996-2000)

- Named Academic All-Pac-10 second team as a senior in 2000
   Overall record: 104-27 (.794 winning percentage)
   Teams posted four-straight 20-win seasons, including a 30-win campaign in 1997-98
- Pac-10 Conference record: 56-16 (.778 winning percentage)
   Teams won two Pac-10 Conference regular season crowns (1997-98, 1999-2000)
- Teams earned four-straight NCAA Tournament berths, advancing to two Sweet Sixteens, two Elite Eights, one Final Four and one championship game
- 1996-97 team won the NCAA title
- Wildcats had a 42-0 record when Pastner played
- Dubbed the program's "shot specialist," worked with high-profile teammates (Mike Bibby, Miles Simon, Jason Terry, Richard Jefferson) on their shots and shooting motions
- · Also assisted in breaking down tapes and scouting opponents

#### Other Items of Interest

- Earned his bachelor's degree in Family Studies from Arizona in 2.5 years (December of 1998 after enrolling in fall of 1996), which is the fastest an Arizona student-athlete has ever earned a degree
- Earned his master's degree in Teaching and Teacher education in just one year while at Arizona
- Earned his bracked or suggest in location outcomes in just one year white at Public 
   Earned his backelor's degree without taking any summer classes; took as many as 33 hours during multiple semesters
   At the age of 21, applied for Prairie View's head coach position
- At the age of 19, applied for the Los Angeles Clippers head coach position
- At age of 16, organized and coached the Houston Hoops AAU summer program
- . At age of 13, published the Josh Pastner Scouting Report, which provided scouting reports on local high school talent in the
- Has never had alcohol, coffee or soda to drink
- . Has not used a curse word in his seven seasons as head coach



### **HEAD COACH JOSH PASTNER**

### **PASTNER AT-A-GLANCE**

PERSONAL	
tale de la Oranda andrea	Ī

hdate: September 26, 1977 Hometown: Kingwood, Texas

High School: Kingwood

College: Arizona, 1998 (Bachelor's) Arizona, 1999 (Master's)

Family: wife, Kerri; daughters, Payten, Kamryn, and Harper; stepson, Ethan

#### COACHING HISTORY

2000-01: Arizona, Undergraduate Assistant Coach 2001-02: Arizona, Video Coordinator/Recruiting Coord

2002-08: Arizona, Assistant Coach

2008-09: Memphis, Assistant Coach

2009-16: Memphis, Head Coach 2016-present: Georgia Tech, Head Coach

#### POST-SEASON HISTORY

2000-01: Arizona, NCAA Championship Game 2001-02: Arizona, NCAA Sweet Sixteen

2002-03: Arizona, NCAA Elite Eight

2003-04: Arizona, NCAA First Round

2004-05: Arizona, NCAA Elite Eight

2005-06: Arizona, NCAA Second Round

2006-07: Arizona, NCAA First Round

2007-08: Arizona, NCAA First Round

2008-09: Memphis, NCAA Sweet Sixteel 2009-10: Memphis, NIT Second Round

2010-11: Memphis, NCAA Second Round

2011-12: Memphis, NCAA Second Round 2012-13: Memphis, NCAA Third Round

2013-14: Memphis, NCAA Third Round

#### CONFERENCE TITLES

2001-02: Arizona, Pac-10 Conference (tournament) 2002-03: Arizona, Pac-10 Conference (regular season)

2004-05: Arizona, Pac-10 Conference (regular season)

2010-11: Memphis, C-USA (tournament) 2011-12: Memphis, C-USA (regular season/tournament) 2012-13: Memphis, C-USA (regular season/tournament)

#### PLAYING HISTORY

1996-2000: Arizona, Four-year letterwinner

### POST-SEASON (Player)

1996-97: Arizona, NCAA Champion

1997-98: Arizona, NCAA Elite Eight 1998-99: Arizona, NCAA First Round

1999-2000: Arizona, NCAA Second Round

#### CONFERENCE TITLES (Player)

1997-98: Arizona, Pac-10 Conference (regular season)



### **Pastner's Career Experience**

Year	Position	School	W-L	Pct.	W-L	Pct.	Notable
1996-97	Player	Arizona	25-9	.735	11-7	.611	NCAA Champion
1997-98	Player	Arizona	30-5	.857	17-1	.944	Pac-10 Champ (R); NCAA Elite Eight
1998-99	Player	Arizona	22-6	.786	13-5	.722	NCAA First Round
1999-00	Player	Arizona	27-7	.794	15-3	.833	Pac-10 Champ (R); NCAA Second Round
2000-01	Assistant#	Arizona	25-6	.806	15-3	.833	NCAA Title Game
2001-02	Video#	Arizona	24-10	.706	12-6	.667	Pac-10 Champ (T); NCAA Sweet 16
2002-03	Assistant	Arizona	28-4	.875	17-1	.944	Pac-10 Champ (R); NCAA Elite Eight
2003-04	Assistant	Arizona	20-10	.667	11-7	.611	NCAA First Round
2004-05	Assistant	Arizona	30-7	.811	15-3	.833	Pac-10 Champ (R); NCAA Elite Eight
2005-06	Assistant	Arizona	20-13	.606	11-7	.611	NCAA Second Round
2006-07	Assistant	Arizona	20-11	.645	11-7	.611	NCAA First Round
2007-08	Assistant	Arizona	19-15	.559	8-10	.444	NCAA First Round
2008-09	Assistant	Memphis	33-4	.892	16-0	1.000	C-USA Champ (R/T); NCAA Sweet 16
2009-10	Head Coach	Memphis	24-10	.706	13-3	.813	NIT Second Round
2010-11	Head Coach	Memphis	25-10	.714	10-6	.625	C-USA Champ (T); NCAA Second Round
2011-12	Head Coach	Memphis	26-9	.743	13-3	.813	C-USA Champ (R/T); NCAA Second Round
2012-13	Head Coach	Memphis	31-5	.861	16-0	1.000	C-USA Champ (R/T); NCAA Third Round
2013-14	Head Coach	Memphis	24-10	.706	12-6	.667	NCAA Third Round
2014-15	Head Coach	Memphis	18-14	.563	10-8	.556	American Conference First Round
2015-16	Head Coach	Memphis	19-15	.559	8-10	.444	American Conference finals
2016-17	Head Coach	Georgia Tech	0-15!	.000	0-10 !	.000	
2017-18	Head Coach	Georgia Tech	12-19!	.406	6-12	.333	
2018-19	Head Coach	Georgia Tech	14-18	.438	6-12	.333	
Georgia Teo	ch Totals		26-52 !	.329	12-34 !	.261	
Memphis T	otals (HC/AC)		200-77	.745	98-36	.726	7 conference titles (3 R/4 T), 5 NCAA,
							1 Sweet 16, 1 NIT
Arizona Tot	als (Staff/Player)		290-103	.722	156-59	.726	5 conference titles (4 R/1 T), 12 NCAA,
							6 Sweet 16, 5 Elite Eight, 2 Final Four,
							2 NCAA title games, 1 NCAA title
Totals			516-232*	.689	266-129*	.677	

Conference

266-129\* .677 R — denotes conf. regular season title, T — denotes conf. tournament title

# also served as recruiting coordinator, # undergraduate assistant coach ! Georgia Tech had 22 wins and one loss during the 2016-17 and 2017-18 seasons vacated by the NCAA's Committee on Infractions.

### **Pastner's Record** vs. All Opponents

American Athletic	60-27
Cincinnati	2-4
Connecticut	2-6
East Carolina	10-3
Houston	7-4
SMU	4-6
Temple	3-3
Tulane	8-3
Tulsa	7-3
UCF	13-1
USF	4-1

Atlantic 10	1-3
George Washington	1-0
Massachusetts	0-1
Saint Louis	0-1
VCU	0-1

Atlantic Coast	18-41
Boston College	3-2
Clemson	0-5
Duke	0-3
Florida State	0-3
Louisville	2-5
Miami	3-2
North Carolina	0-2
NC State	2-1
Notre Dame	2-4
Pittsburgh	2-1
Syracuse	2-2
Virginia	0-5
Virginia Tech	0-4
Wake Forest	2-2

Atlantic Sun	6-0
Kennesaw State	1-0
Lipscomb	3-0
North Florida	1-0
USC Upstate	1-0

Big 12	1-7
Baylor	0-1
Kansas	0-2
Oklahoma	0-1
Oklahoma State	1-2
TCU	0-0

Big East	2-5
Georgetown	0-3
St. John's	1-1
Xavier	1-1

BIG SOUTH	1-1
Gardner-Webb	0-1
USC Upstate	1-0
Di 01	4.0

Big Ten	4-5
Indiana	0-0
Michigan	0-1
Michigan State	0-1
Minnesota	0-1
Mississippi	0-0
Northwestern	1-1
Ohio State	1-0
Penn State	0-1
Rutgers	2-0

Big West	0-0
CSU Bakersfield	0-0

Conference USA	35-6
Charlotte	1-0
Louisiana Tech	1-0
Marshall	7-1
North Texas	1-0
Rice	3-1
Southern Mississippi	10-1
UAB	8-0
UTEP	3-3
Western Kentucky	1-0

norizon League	1-1
Oakland	1-0
Wright State	0-1
lvv	2-0

Yale	1-0
Metro Atlantic	2-0
Manhattan	1-0

Mid-American	1-1
Ohio	1-1
Mid-Eastern Athletic	4-0
Bethune-Cookman	0-0
Coppin State	1-0
Florida A&M	2-0
North Carolina A&T	0-0
North Carolina Central	1-0

Missouri Valley	3-1
Bradley	1-0
Indiana State	1-0
Northern Iowa	1-0
Wichita State	0-1

Northeast	1-0
Robert Morris	1-0
Ohio Valley	12-1
Austin Peay	4-0
Belmont	1-0
Jacksonville State	1-0

Unio Valley	12-1
Austin Peay	4-0
Belmont	1-0
Jacksonville State	1-0
Murray State	0-1
Southeast Missouri	3-0
Tennessee State	1-0
Tennessee Tech	1-0
Tennessee-Martin	2-0

Pac-12	0-2		
Arizona	0-1		
UCLA	0-1		

Southeastern	6-12		
Arkansas	1-0		
Florida	0-1		
Georgia	0-3		
LSU	2-0		
Mississippi	1-2		
South Carolina	0-1		
Tennessee	3-5		

Southern	1-1
Samford	1-(
Wofford	0-

Joutinanu	0-1
Central Arkansas	1-0
Houston Baptist	1-0
Lamar	1-0
Nicholls	2-0
Northwestern State	2-0
Sam Houston State	0-0
Stephen F. Austin	0-1
Texas A&M-Corpus Christi	1-0

Southwestern Athletic	7-1
Alcorn State	0-0
Grambling State	1-1
Jackson State	3-0
Prairie View A&M	2-0
Southern	1-0
Summit League	5-0

Summit League	5-0
JPUI	2-0
Oral Roberts	2-0
Vestern Illinois	1-0

Sun Belt	4-1
Arkansas-Little Rock	2-0
Arkansas State	2-0
UT-Arlington	0-1

West Coast	3-2
Gonzaga	2-2
Saint Mary's	1-0

Western Athletic	2-0
UTRGV	1-0
Division II	1-0

Dividion ii	
LeMoyne Owen	1-0
Shorter	1-0
Tusculum	0-0
Division III	1-0

\*Records reflect 22 Georgia Tech wins and one loss vacated by the NCAA Committee on Infractions

## **BASKETBALL STAFF**

### **ERIC REVENO**

### **Assistant Coach**

ric Reveno, who served 10 years as the head coach at the University of Portland, joined Josh Pastner's men's basketball staff at Georgia Tech as assistant coach on May 6, 2016.

The former post player oversaw one of the Yellow Jackets' great successes in 2016-17 in the development of 6-10 center Ben Lammers, who became a second-team All-ACC performer and the conference's Defensive Player of the Year. He also helped develop another former reserve forward, Abdoulaye Gueye, into a significant contributor for the Yellow Jackets in his final two seasons, and helped transfer James Banks III develop into one of the ACC's top defensive players in 2018-19, making the ACC's All-Defensive team.



Reveno's penchant for analytics has led to partnering the Jackets with advance technology systems to help the team's

performance, such as the Noah shot-tracking system which was installed in both the Zelnak Practice Facility and the main floor at McCamish Pavilion. In addition to recruiting and on-court coaching, Reveno also handles budget management and game scheduling for the program.

Reveno, 53, spent 10 years spearheading a rebuilding effort at Portland in which the Pilots played in four Collegelnsider.com Postseason Tournaments (CIT) during his tenure and had a three-year span where the Pilots averaged 20 wins from 2008-10. Reveno was named the WCC Coach of the Year in 2009 after leading Portland to back-to-back third-place finishes in the league standings. The Pilots were also one of the best three-point shooting teams in the nation during Reveno's term.

"Eric is known as one of the great developers of big men in the country," said Pastner. "He worked at Pete Newell's Big Man Camp for seven years, and he was on the staff at Stanford during a time when they recruited and developed a number of tremendous big men and were highly successful. He's got a tremendous IQ for the game of basketball and a high level of character."

Twenty Pilots were named to All-WCC teams since 2007, including eight first-team selections, and 16 of the program's graduates since 2009 have gone on to play professionally. Reveno finished with a 140-178 overall record, including a 60-95 mark in West Coast Conference games.

Off the court, the Pilots had 16 WCC All-Academic team selections under Reveno. The team boasted a 100 percent graduation rate, a near-perfect rating in the NCAA's Academic Progress Rate, and 20 Academic All-WCC selections since 2007.

"I have known Coach Pastner since he was a player at Arizona, and he has impressed at every stage of his career," said Reveno. "His commitment and passion for helping each student-athlete become the best he can be and building a championship team is infectious. To be able to join him, at one of the nation's top academic institutions, competing in the best league in college basketball, is an opportunity of a lifetime."

Voted one of the Top 25 Recruiters in the nation by rivals.com in 2006, Reveno has a track record of player development, and respects the role of the student-athlete. He built the foundation for future success through quality recruiting and an emphasis on development, both on the court and in the weight room.

Long recognized as a leader in the use of sports performance analysis technology, Reveno spoke in Sydney, Australia during the fall of 2008 at a worldwide summit hosted by SportsTec, one of the foremost providers of video and technology solutions to the international sports community. The cutting edge

approach to technology became a staple of the Pilot program in teaching, player development and recruiting. As a result, Reveno was the lone representative from the United States asked to speak to an audience of performance professionals from some of the top sports leagues and organizations in the world."

An imposing 6-foot, 8-inch figure, Reveno developed a passion for a disciplined style of play reminiscent of his formative coaching years as an assistant under legendary coach Mike Montgomery at Stanford. He also credits Dr. Tom Davis, the man who recruited and coached him at Stanford his first two years, and legendary coach Pete Newell as major influences on his coaching style. Reveno served as an assistant coach under Montgomery at Stanford for seven years before being promoted to associate head coach during the 2004-05 season alongside Trent Johnson.

A post player for the Cardinal in the late '80s under both Davis and Montgomery, Reveno helped coach his alma mater to seven 20-win seasons, three 30-win seasons, eight NCAA Tournament appearances, an NCAA Final Four in 1998, three years with a No. 1 national ranking and four Pacific-10 Conference Championships. He played in 116 games during his career at Stanford (1985-87, 89), including 30 games as a starter during his senior season. He was a two-time team captain and averaged 9.4 points and 5.1 rebounds per game as a senior, helping the Cardinal to a 26-7 record (15-3 mark in the Pac-10) and a No. 12 national ranking. The Cardinal advanced to the NCAA Tournament, Stanford's first appearance in the tourney since 1942.

Reveno recruited and coached numerous outstanding frontline players for the Cardinal, including Mark Madsen, Jarron Collins, Jason Collins, Curtis Borchardt, Tim Young, Rob Little, Justin Davis and Matt Haryasz. He was also a prominent staff member at the nationally renowned Pete Newell Big Man Camp from 1998-2004. Seven players under Reveno's tutelage at Stanford went on to play in the NBA.

After graduating from Stanford in 1989 with a degree in economics, he spent four years playing professional basketball in Japan. He returned to Stanford and obtained his masters degree in business administration in 1995. Prior to joining the Stanford coaching staff in 1997, he served as president for two years of Riekes Center in Menlo Park, a non-profit mentoring organization that works with athletes of all ages.

Reveno was born in Stanford, Calif. on March 12, 1966 and attended The Menlo School. He and his wife, Amanda, have two children: Katie (16) and Andrew (13).

#### **At-A-Glance**

Full Name: Eric Wendell Reveno | Birthdate: March 12, 1966 in Stanford, Calif.

Family: Wife Amanda, children Katie and Andrew | Joined Tech Staff: May, 2016

**Education:** Master's degree in Business Administration from Stanford in 1995; Bachelor's degree in Economics from Stanford in 1989

**Playing Experience:** Four years of professional basketball in Japan (Japan Energy from 1989-93); played at Stanford from 1985-89 for coaches Tom Davis and Mike Montgomery, two-time team captain, started as a senior and led Stanford to first NCAA Tournament in 42 years

Coaching Experience: Assistant coach at Georgia Tech (2006-present); Head coach at Portland (2006-16); Assistant coach at Stanford

Honors/Accomplishments: West Coast Conference Coach of the Year (2009); led Portland to four post-season appearances and three winningest years in school history; coached 20 Portland players to earn all-West Coast Conference honors; his teams had a 100-percent graduation rate; At Stanford, won four Pac-10 championships and played in a Final Four, coached and developed NBA post players Tim Young, Mark Madsen, Curtis Borchardt, Jason and Jarron Collins; At Tech, developed center Ben Lammers into an All-ACC-caliber player who now plays professionally in Spain



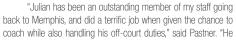
### **BASKETBALL STAFF**

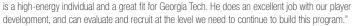
### **JULIAN SWARTZ**

#### **Assistant Coach**

A16-year coaching veteran, including 10 years on the NCAA Division I level, Julian Swartz was named an assistant coach on Josh Pastner's staff in August of 2018.

Swartz, 39, is responsible for on-court development of Tech players and will focus his efforts on the Yellow Jackets' defensive schemes as well as handle recruiting responsibilities. He helped guide Tech's defense to a national ranking of No. 37 in efficiency in 2018-19, according to KenPom. com, and the Yellow Jackets also ranked among the top 15 in effective field goal percentage and three-point defense.





One of two members of head coach Pastner's staff at Memphis to follow him to Georgia Tech, Swartz came to The Flats in May, 2016, after four years with Pastner at Memphis, where he served stints as assistant director of operations, director of player development and interim assistant coach.

He served his first two years at Tech as director of recruiting and compliance, which included serving as the staff liaison with compliance, coordinating on-campus recruiting operations and summer camps. He retained many of those duties during the 2017-18 season even after being named interim assistant coach to fill a vacancy on the coaching staff.

"I am extremely grateful to Coach Pastner, whom I've had the pleasure working for the last six years, and our administration for this tremendous opportunity," said Swartz. "There is simply no better place than Georgia Tech — Atlanta, academics and the ACC. I am honored and excited to invest all my energy and enthusiasm to the culture and standards of our program while pursuing championship excellence in all we do."

During his time at Memphis, the Tigers compiled a 92-44 overall record while transitioning to the American Athletic Conference from Conference USA.

Prior to Memphis, Swartz spent three years as a graduate assistant at Marquette (2005-08) with head coach Tom Crean and one as an intern at Indiana (2008). Among his duties at Marquette were assisting in the areas of video, scouting reports, statistics, student-athletes' academic progress, on-campus recruiting visits and coordinating summer camps. He also assisted in player development, working with All-Big East honorees Lazar Hayward, Dominic James, Wesley Matthews, Jerel McNeal and Steve Novak. Novak, Matthews, McNeal, and Hayward have all played in the NBA. In those three seasons, the Golden Eagles posted a 69-31 overall record and a 31-19 Big East Conference mark and earned three NCAA Tournament berths.

From 2009-12, he served as a counselor in the West Allis/West Milwaukee school district, counseling kids and teaching character education, while also serving as an assistant coach for the Waukesha South High School varsity hoops squad (2003-05, 2009-11) along with coaching youth basketball (2009-12).

A native of Waukesha, Wis., Swartz graduated from Carroll College in 2005 with a bachelor's degree in psychology. He earned his master's degree in school counseling in 2008 from Marquette, which made him the recipient of the 2016 Marquette University Alumni Counselor Education and Counseling Psychology Achievement Award.

A successful high school player, Swartz scored 2,123 points in his career, was a first-team all-state selection three times and was named the 1999 Associated Press Wisconsin High School Player of the Year along with being named academic all-state. He began his collegiate playing career at the University of Wisconsin in 1999-2000 and was a member of the Badgers squad that advanced to the 2000 NCAA Final Four.

#### At-A-Glance

Full Name: Julian MacKenzie Swartz | Birthdate: April 18, 1980 in Waukesha, Wis.

Family: single | Joined Tech Staff: May, 2016

**Education:** Master's degree in School Counseling from Marquette in 2008; Bachelor's degree in Psychology from Carroll College in 2005

Playing Experience: Began his college career at the University of Wisconsin and was a member of the Badgers' 2000 Final Four team

Professional Experience: Assistant coach at Georgia Tech (2018-present); Director of recruiting and compliance at Georgia Tech (2016-18); Served as assistant director of operations, director of player development and interim assistant coach during four years at Memphis (2012-16); Counselor in the West Allis/West Milwaukee school district (2009-12); Men's basketball intern at Indiana (2008); Graduate assistant at Marquette (2005-08); Varsity assistant coach at Waukesha South High School (2003-05, 2009-11)

Honors/Accomplishments: Associated Press Wisconsin High School Player of the Year (1999); Scored 2,123 points in his high school career and made the all-state team in Wisconsin three times; Marquette University Alumni Counselor Education and Counseling Psychology Achievement Award (2016)



#### **Assistant Coach**

Anthony Wilkins, an Atlanta native who spent the past five seasons on the coaching staff at Tulane University, joined Georgia Tech's basketball staff in June of 2018.

Wilkins, 39, served as an assistant coach for four seasons at Tulane under two head coaches -- Ed Conroy and Mike Dunleavy - after serving as director of basketball operations during his first year with the Green Wave. At Tulane, Wilkins handled game strategy and scout prep responsibilities along with player development and recruiting duties. He also had six years of professional playing experience prior to entering the coaching world.

Focusing his on-court efforts with Tech's offense, the Yellow Jackets made significant strides toward the end of his first season on The Flats, and he is credited with the development of sophomore forward

Moses Wright, who averaged more than 15 points and shot 62 percent from the floor over his last five games. "Anthony is an outstanding coach on the court and excellent with player development, which is critical in our program," said Pastner. "He has the ability to evaluate and recruit at a high level and help us continue to build for the future. Anthony has worked for five years at a prestigious academic institution, which should serve him well here, and will be a tremendous representative for Georgia Tech."

He went to Tulane after serving one season as player development director at his alma mater Kent State (2012-13), where he helped guide the Golden Flashes to a 21-14 overall record and an appearance in the Collegelnsider.com Tournament. During that season, he completed studies for his bachelor's degree in communications from Kent State.

"As I was growing up in Atlanta, Georgia Tech set the standard for high-level athletics," said Wilkins. 'I'm humbled to have the opportunity to come home and help Josh restore that feeling in McCamish Pavilion. The storied tradition of excellence in this program calls for the very best in recruiting, coaching and developing high-level student athletes. I'm excited to help bring Georgia Tech basketball back to national prominence."

Prior to that, Wilkins co-founded and served as associate head coach of Stackhouse Elite AAU travel team in 2011 in Atlanta, and he also served as a counselor and coach at the NBA Top 100 camp. His player development background includes training draft eligible players, along with a number of professional players currently playing in the NBA or abroad.

Wilkins began his coaching career after spending six years playing professional basketball in Sweden, Ukraine, Mexico and South Korea. He played in the NBA's Development League (now G League) for Fort Worth and Tulsa (2005-06) and Bakersfield (2007-08). Wilkins also participated in the Atlanta Hawks Vet Camp in 2005 and played on the organization's summer league team in 2006.

As a senior at Kent State, Wilkins was co-captain of the 2002-03 team that went 22-9 and advanced to the NIT. He started all 31 games and was named the team's defensive player of the year while scoring 9.9 points per game and hitting 39 percent of his three-point field goals. As a junior in 2001-02, his Kent State team finished 30-6 and advanced to the Elite Eight in the NCAA Tournament.

Born in Atlanta, Wilkins lived in the city for much of his childhood and attended Therrell High School for two years before finishing his high school studies at Glenville High School in Cleveland, Ohio.

#### **At-A-Glance**

Full Name: Anthony Heywood Wilkins | Birthdate: August 4, 1980, Atlanta, Ga.

Family: single | Joined Tech Staff: June, 2018

Education: Bachelor's degree in Communications from Kent State in 2013

Playing Experience: Six years of professional basketball in Sweden, Ukraine, Mexico and South Korea; NBA's Development League (now G League) for Fort Worth and Tulsa (2005-06) and Bakersfield (2007-08); Atlanta Hawks summer league team (2006); Hawks Vet Camp (2005); Played collegiately at Kent State (2001-03)

Coaching Experience: Assistant coach at Georgia Tech (2018-present); Assistant coach at Tulane for head coaches Ed Conroy and Mike Dunleavy (2014-18); Director of operations at Tulane (2013-14); Director of player development at Kent State (2012-13); co-founded and served as associate head coach of Stackhouse Elite AAU travel team in Atlanta (2011); Counselor and coach at the NBA Top 100 camp

Honors/Accomplishments: Played in the NCAA Tournament and the NIT as a member of the Kent State basketball team; Co-captain and team defensive player of the year as a senior



### **ROSTER AT-A-GLANCE**

#### **NUMERICAL**

No.	Name	Pos.	Ht.	Wt.	CI.	Exp.	Hometown (High School/College)
0	Michael Devoe	G	6-5	193	So.	1VL	Orlando, Fla. (Montverde Academy)
1	James Banks III	F	6-10	250	Sr.	1VL	Decatur, Ga. (La Lumiere School [LaPorte, Ind.]/Texas)
2	Shembari Phillips	G	6-4	210	r-Sr.	1VL	Atlanta, Ga. (Wheeler HS/Tennessee)
3	Evan Cole	F	6-10	226	Jr.	2VL	Cumming, Ga. (South Forsyth HS)
4	Jordan Usher	G/F	6-7	220	Jr.	TR	Canton, Ga. (Wheeler HS/Southern California)
5	Moses Wright	F	6-9	230	Jr.	2VL	Raleigh, N.C. (William G. Enloe HS)
10	Jose Alvarado	G	6-0	179	Jr.	2VL	Brooklyn, N.Y. (Christ the King HS)
11	Bubba Parham	G	5-10	160	Jr.	TR	Snellville, Ga. (Brookwood HS/VMI)
12	Khalid Moore	F	6-7	203	So.	1VL	Briarwood, N.Y. (Archbishop Molloy HS)
13	Coleman Boyd	G	6-1	173	Fr.	HS	Smyrna, Ga. (Mt. Bethel Christian Academy)
14	David Didenko	F	6-9	232	So.	TR	Yakutsk, Russia (Boca Raton [Fla.] Community School/Palm Beach State)
23	Asanti Price	G	6-5	177	Fr.	HS	Columbia, S.C. (W.J. Keenan HS)
24	Jehloni James	F	6-6	180	Fr.	HS	Sugar Hill, Ga. (Lanier HS)
34	Niko Broadway	G	6-3	195	Fr.	HS	Atlanta, Ga. (St. Pius X HS)
35	Kristian Sjolund	F	6-8	213	So.	1VL	Kongsberg, Norway (Obra D. Tompkins HS [Katy, Texas])
45	Shaheed Medlock	G	6-5	196	Sr.	2VL	Waycross, Ga. (Ware County)
55	Malachi Rice	G	6-0	186	Jr.	2VL	Indianapolis, Ind. (Brebeuf Jesuit Preparatory School)

#### **ALPHABETICAL**

No.	Name	Pos.	Ht.	Wt.	CI.	Exp.	Hometown (High School/College)
10	Jose Alvarado	G	6-0	179	Jr.	2VL	Brooklyn, N.Y. (Christ the King HS)
1	James Banks III	F	6-10	250	Sr.	1VL	Decatur, Ga. (La Lumiere School [LaPorte, Ind.]/Texas)
13	Coleman Boyd	G	6-1	173	Fr.	HS	Smyrna, Ga. (Mt. Bethel Christian Academy)
34	Niko Broadway	G	6-3	195	Fr.	HS	Atlanta, Ga. (St. Pius X HS)
3	Evan Cole	F	6-10	226	Jr.	2VL	Cumming, Ga. (South Forsyth HS)
0	Michael Devoe	G	6-5	193	So.	1VL	Orlando, Fla. (Montverde Academy)
14	David Didenko	F	6-9	232	So.	TR	Yakutsk, Russia (Boca Raton [Fla.] Community School/Palm Beach State)
24	Jehloni James	F	6-6	180	Fr.	HS	Sugar Hill, Ga. (Lanier HS)
45	Shaheed Medlock	G	6-5	196	Sr.	2VL	Waycross, Ga. (Ware County)
12	Khalid Moore	F	6-7	203	So.	1VL	Briarwood, N.Y. (Archbishop Molloy HS)
11	Bubba Parham	G	5-10	160	Jr.	TR	Snellville, Ga. (Brookwood HS/VMI)
2	Shembari Phillips	G	6-4	210	r-Sr.	1VL	Atlanta, Ga. (Wheeler HS/Tennessee)
23	Asanti Price	G	6-5	177	Fr.	HS	Columbia, S.C. (W.J. Keenan HS)
55	Malachi Rice	G	6-0	186	Jr.	2VL	Indianapolis, Ind. (Brebeuf Jesuit Preparatory School)
35	Kristian Sjolund	F	6-8	213	So.	1VL	Kongsberg, Norway (Obra D. Tompkins HS [Katy, Texas])
4	Jordan Usher	G/F	6-7	220	Jr.	TR	Canton, Ga. (Wheeler HS/Southern California)
5	Moses Wright	F	6-9	230	Jr.	2VL	Raleigh, N.C. (William G. Enloe HS)

Head Coach: Josh Pastner (Arizona, 1997), 4th season

#### **Assistant Coaches:**

Eric Reveno (Stanford, 1989), 4th season Julian Swartz (Carroll College, 2005), 4th season Anthony Wilkins (Kent State, 2013), 2nd season

Director of Operations: Tyler Benson (St. Bonaventure, 2009), 4th season

**Associate Director of Player Personnel:** B.J. Elder (Georgia Tech, 2014), 1st season

**Director of Scouting:** Hayden Sheridan (Arizona, 2016), 2nd season

Player Development Coach: Dr. Dan Taylor (Franklin Pierce, 2002), 4th season

Athletic Trainer: Richard Stewart (Salisbury, 2005), 13th season

#### **Pronunciations**

Jose Alvarado	AL-vuh-ROD-oh
David Didenko	duh-DENK-oh
Khalid Moore	kuh-LEED
Shembari Phillips	shem-BAR-ee
Asanti Price	uh-SON-tee
Eric Reveno	REV-uh-no
Malachi Rice	MAL-uh-ky
Kristian Sjolund	SHO-lund

Freshmen: Coleman Boyd, Niko Broadway, Jehloni James, Asanti Price Sophomores: Michael Devoe, David Didenko, Khalid Moore, Kristian Sjolund Juniors: Jose Alvarado, Evan Cole, Bubba Parham, Malachi Rice, Jordan Usher,

Seniors: James Banks, Shaheed Medlock, Shembari Phillips (r)

#### BY STATE/COUNTRY

Moses Wright

Florida: Michael Devoe Georgia: James Banks, Coleman Boyd, Niko Broadway, Evan Cole, Jehloni James, Shaheed Medlock, Bubba Parham, Shembari Phillips, Jordan Usher

Indiana: Malachi Rice

New York: Jose Alvarado, Khalid Moore North Carolina: Moses Wright

Russia: David Didenko (by way of Florida)

South Carolina: Asanti Price Texas: Kristian Sjolund

#### BY BIRTHDATE

January 16, 1998	James Banks
January 30, 2000	David Didenko
March 6, 1999	Malachi Rice
March 21, 1997	Shembari Phillips
April 12, 1998	Jose Alvarado
May 11, 1999	Evan Cole
May 21, 1998	Jordan Usher
June 29, 2001	Jehloni James
July 29, 2000	Khalid Moore
September 10, 1999	Kristian Sjolund
October 24, 1999	Coeman Boyd
November 23, 1997	Bubba Parham
December 15, 2000	Niko Broadway
December 17, 1999	Michael Devoe
December 23, 1998	Moses Wright

#### **BY MAJOR**

Aerospace Engineering: Jehloni James Biology: Asanti Price Business Administration: Coleman Boyd,

Evan Cole, Michael Devoe, David Didenko, Shaheed Medlock, Khalid Moore, Malachi Rice, Kristian Sjolund, Jordan Usher, Moses

History, Technology & Society: James Banks III, Bubba Parham, Shembari Phillips Industrial Engineering: Niko Broadway

Literature, Media & Communication: Jose Alvarado

#### RV HEIGHT

DI IILI	uiii
5-10	Bubba Parham
6-0	Jose Alvarado, Malachi Rice
6-1	Coleman Boyd
6-3	Niko Broadway
6-4	Shembari Phillips
6-5	Michael Devoe, Shaheed Medlock,
	Asanti Price
6-6	Jehloni James
6-7	Khalid Moore, Jordan Usher
6-8	Kristian Sjolund
6-9	David Didenko, Moses Wright
6-10	James Banks III, Evan Cole

### **RADIO/TV ROSTER**



Jose **Alvarado** G • 6-0 • Jr.



**James Banks** C • 6-10 • Sr.



Coleman Boyd G • 6-1 • So.



Niko **Broadway** G • 6-3 • Fr.



Evan Cole F • 6-10 • Jr.




Michael Devoe G • 6-5 • So.



David Didenko F • 6-9 • So.



Jehloni **James** F • 6-6 • Fr.



**Shaheed** Medlock G • 6-5 • Sr.



**Khalid** Moore F • 6-7 • So.



Bubba **Parham** G • 5-10 • Jr.



Shembari **Phillips** G • 6-4 • r-Sr.




**Asanti Price** G • 6-5 • Fr.



Malachi **Rice** G • 6-0 • Jr.



Kristian **Sjolund** F • 6-8 • So.



Jordan Usher G/F • 6-7 • Jr.



Moses Wright F • 6-9 • Jr.



**Josh Pastner** Head Coach



**Eric Reveno** Assistant Coach



**Julian Swartz** Assistant Coach



**Anthony Wilkins** Assistant Coach



**Tyler Benson** Director of Operations



**B.J. Elder** Director of Player Personnel



**Hayden Sheridan** Director of Scouting

### 2018-19 Georgia Tech Basketball

### Georgia Tech Combined Team Statistics (as of Mar 26, 2019) All games

Overall record: 14-18 Conf: 6-12 Home: 11-7 Away: 3-9 Neutral: 0-2

					Total		3-Point		F-Throw			Rebounds										
##	Player	gp-gs	min	avg	fg-fga	fg%	3fg-fga	3fg%	ft-fta	ft%	off	def	tot	avg	pf	dq	a	to	blk	stl	pts	avg
10	Alvarado, Jose	31-30	1062	34.3	132-337	.392	44-154	.286	78-105	.743	21	99	120	3.9	79	2	105	64	3	56	386	12.5
01	Banks III, James	31-26	940	30.3	128-227	.564	0-0	.000	70-103	.680	82	158	240	7.7	91	5	44	71	78	17	326	10.5
00	Devoe, Michael	32-23	1033	32.3	101-252	.401	42-107	.393	66-93	.710	13	93	106	3.3	57	2	81	72	16	44	310	9.7
04	Alston, Brandon	26-5	458	17.6	60-130	.462	21-54	.389	41-49	.837	6	38	44	1.7	41	0	27	36	2	7	182	7.0
05	Wright, Moses	30-21	556	18.5	87-185	.470	5-24	.208	22-45	.489	23	89	112	3.7	37	0	23	34	19	13	201	6.7
34	Gueye, Abdoulaye	30-13	519	17.3	84-162	.519	2-9	.222	28-47	.596	36	75	111	3.7	66	2	25	40	28	18	198	6.6
13	Haywood II, Curtis	29-19	629	21.7	56-157	.357	32-116	.276	19-25	.760	7	71	78	2.7	41	1	59	40	3	34	163	5.6
12	Moore, Khalid	31-10	509	16.4	40-83	.482	7-22	.318	42-64	.656	5	40	45	1.5	54	1	36	22	2	11	129	4.2
03	Cole, Evan	18-3	221	12.3	26-60	.433	4-20	.200	18-26	.692	10	35	45	2.5	28	0	10	21	7	9	74	4.1
35	Sjolund, Kristian	21-4	198	9.4	20-56	.357	15-45	.333	8-10	.800	2	20	22	1.0	25	0	4	14	2	4	63	3.0
02	Phillips, Shembari	20-6	222	11.1	15-46	.326	4-22	.182	7-9	.778	0	21	21	1.1	25	0	15	16	3	6	41	2.1
24	Ogbonda, Sylvester	10-0	67	6.7	6-18	.333	0-0	.000	6-10	.600	7	10	17	1.7	13	1	4	6	3	2	18	1.8
55	Rice, Malachi	2-0	2	1.0	0-1	.000	0-0	.000	0-0	.000	0	0	0	0.0	1	0	0	0	0	0	0	0.0
11	Jester, Evan	2-0	3	1.5	0-0	.000	0-0	.000	0-2	.000	0	1	1	0.5	0	0	0	1	0	0	0	0.0
32	Schafer, Avi	2-0	4	2.0	0-0	.000	0-0	.000	0-0	.000	2	0	2	1.0	1	0	0	0	0	0	0	0.0
45	Medlock, Shaheed	3-0	2	0.7	0-0	.000	0-0	.000	0-0	.000	0	0	0	0.0	1	0	0	0	0	0	0	0.0
	Team										48	59	107					22				
	Total	32	6425		755-1714	.440	176-573	.307	405-588	.689	262	809	1071	33.5	560	14	433	459	166	221 .	2091	65.3
	Opponents	32	6426		740-1847	.401	207-697	.297	443-643	.689	375	777	1152	36.0	555	8	452	409	108	225	2130	66.6

TEAM STATISTICS	GT	OPP	_	Date	Opponent		Score	Att.
SCORING	2091	2130		11/9/18	LAMAR	W	88-69	4691
Points per game	65.3	66.6		11/13/18	at Tennessee	L	53-66	16219
Scoring margin	-1.2	-		11/16/18	EAST CAROLINA	W	79-54	4922
FIELD GOALS-ATT	755-1714	740-1847		11/21/18	UTRGV	W	72-44	4175
Field goal pct	.440	.401		11/23/18	PRAIRIE VIEW	W	65-54	4306
3 POINT FG-ATT	176-573	207-697	#	11/28/18	at Northwestern	L	61-67	6378
3-point FG pct	.307	.297	+	12/1/18	vs St. John's	L	73-76	5749
3-pt FG made per game	5.5	6.5		12/9/18	FLORIDA A&M	W	73-40	4951
FREE THROWS-ATT	405-588	443-643		12/17/18	GARDNER-WEBB	L	69-79	4268
Free throw pct	.689	.689		12/19/18	at Arkansas	W	69-65	14368
F-Throws made per game	12.7	13.8		12/22/18	GEORGIA	L	59-70	8600
REBOUNDS	1071	1152		12/28/18	KENNESAW STATE	W	87-57	5589
Rebounds per game	33.5	36.0		1/2/19	USC UPSTATE	W	79-63	4397
Rebounding margin	-2.5	-	*	1/5/19	WAKE FOREST	W	92-79	6397
ASSISTS	433	452	*	1/9/19	VIRGINIA TECH	L	49-52	6166
Assists per game	13.5	14.1	*	1/12/19	at Syracuse	W	73-59	19257
TURNOVERS	459	409	*	1/16/19	at Clemson	L	60-72	6693
Turnovers per game	14.3	12.8	*	1/19/19	LOUISVILLE	L	51-79	8600
Turnover margin	-1.6	-	*	1/22/19	NOTRE DAME	W	63-61	5861
Assist/turnover ratio	0.9	1.1	*	1/26/19	at Duke	L	53-66	9314
STEALS	221	225	*	1/29/19	NORTH CAROLINA	L	54-77	8600
Steals per game	6.9	7.0	*	2/2/19	at Florida State	L	49-59	10181
BLOCKS	166	108	*	2/6/19	CLEMSON	L	42-65	5636
Blocks per game	5.2	3.4	*	2/10/19	at Notre Dame	L	59-69	8438
ATTENDANCE	107003	152259	*	2/13/19	at Virginia Tech	L	68-76	9275
Home games-Avg/Game	18-5945	12-11403	*	2/16/19	FLORIDA STATE	L	47-69	8600
Neutral site-Avg/Game	-	2-7713	*	2/20/19	PITTSBURGH	W	73-65	4959
			*	2/23/19	at Miami	L	65-80	6813
Score by Periods 1st		<u>otals</u>	*	2/27/19	at Virginia	L	51-81	14094
Georgia Tech 960		2091	*	3/3/19	BOSTON COLLEGE	Wot	81-78	6285
Opponents 079	11// 0	2120		01/110	-1 NO CI-I-		10 11	15000

Score by Periods	1st	2nd	OT	Totals
Georgia Tech	960	1120	11	2091
Opponents	978	1144	8	2130

\* 3/6/19

9 3/12/19

at NC State

vs Notre Dame

63-61

71-78

W

15803

9677

<sup>\* =</sup> Conference game

<sup># =</sup> ACC/Big Ten Challenge

<sup>+ =</sup> Miami Hoophall Invitational

<sup>! =</sup> ACC Tournament, Charlotte, N.C.

## **2018-19 Georgia Tech Basketball** Georgia Tech Points-Rebounds-Assists (as of Mar 26, 2019) All games

				00	01	02	03	04	05	10
Opponent	Date	Score		DEVOE,MICH	BANKS III,	PHILLIPS,S	COLE,EVAN	ALSTON,BRA	WRIGHT,MOS	ALVARADO,J
LAMAR	11/9/18	88-69	W	9-1-2	DNP	10-4-4	5-2-1	17-0-2	8-4-1	14-3-5
at Tennessee EAST CAROLINA	11/13/18 11/16/18	53-66 79-54	L W	0-2-0 13-1-0	5-7-0 5-6-1	2-1-1 5-0-2	0-3-0 DNP	16-4-1 9-3-1	7-3-1 6-6-0	8-1-1 9-4-6
UTRGV	11/21/18	72-44	W	14-2-5	2-8-1	6-0-0	DNP	9-2-0	11-4-1	12-3-3
PRAIRIE VIEW	11/23/18	65-54	W	6-4-3	5-9-0	5-1-0	DNP	14-2-0	4-2-0	15-3-6
at Northwestern	11/28/18	61-67	L	7-4-2	12-12-0	0-2-1	DNP	6-2-2	1-1-0	24-3-0
vs St. John's	12/1/18	73-76	L	5-2-1	14-12-1	0-4-0	DNP	14-4-2	12-3-0	17-3-4
FLORIDA A&M GARDNER-WEBB	12/9/18 12/17/18	73-40 69-79	W L	8-2-3 2-6-4	6-4-5 22-12-0	5-4-0 0-0-0	4-0-0 0-1-0	15-3-1 4-3-5	5-4-0 4-5-1	4-2-1 19-3-1
at Arkansas	12/17/18	69-65	W	11-3-2	14-14-3	DNP	DNP	2-0-1	4-4-1	20-9-1
GEORGIA	12/22/18	59-70	L	14-5-0	11-8-1	DNP	DNP	6-1-0	7-4-1	11-8-5
KENNESAW STATE	12/28/18	87-57	W	9-3-6	8-5-1	3-0-3	11-3-1	10-1-4	10-6-5	10-3-2
USC UPSTATE	1/2/19	79-63	W	14-3-2	4-5-3	3-0-1	16-5-2	10-4-1	0-2-0	8-5-4
WAKE FOREST VIRGINIA TECH	1/5/19 1/9/19	92-79 49-52	W L	16-4-4 7-6-3	20-4-2 2-5-2	DNP 0-1-0	9-4-0 0-0-0	14-0-1 7-3-0	6-5-3 0-4-1	13-4-7 20-1-4
at Syracuse	1/12/19	73-59	W	5-4-2	16-7-1	DNP	8-8-2	0-0-0	DNP	19-3-2
at Clemson	1/16/19	60-72	L	8-4-1	16-1-0	2-1-0	0-1-0	DNP	9-4-1	10-5-3
LOUISVILLE	1/19/19	51-79	L	8-0-2	24-11-3	0-2-2	4-5-1	DNP	7-3-0	DNP
NOTRE DAME	1/22/19	63-61	W	11-3-5	16-10-0	0-0-0	0-0-0	DNP	0-0-0	16-3-2
at Duke NORTH CAROLINA	1/26/19 1/29/19	53-66 54-77	L	11-3-1 9-5-2	4-2-1 7-6-2	0-0-1 DNP	7-4-1 2-2-0	DNP DNP	2-1-0 4-4-0	7-7-6 5-5-5
at Florida State	2/2/19	49-59	L L	9-5-2 10-5-0	7-0-2 5-4-0	0-0-0	7-3-0	4-2-0	0-2-0	0-3-2
CLEMSON	2/6/19	42-65	L	6-1-1	13-8-0	0-0-0	0-1-1	11-2-0	0-0-0	3-4-4
at Notre Dame	2/10/19	59-69	L	18-8-6	9-12-1	DNP	DNP	4-0-1	DNP	5-2-1
at Virginia Tech	2/13/19	68-76	L	22-5-5	15-8-3	DNP	DNP	3-3-1	7-2-1	4-1-1
FLORIDA STATE PITTSBURGH	2/16/19 2/20/19	47-69 73-65	L W	6-7-1 3-5-2	4-10-1 7-10-2	0-0-0 DNP	DNP DNP	2-2-2 0-0-0	2-1-0 7-7-2	17-5-3 29-6-5
at Miami	2/20/19	65-80	L VV	13-0-3	0-4-1	DNP	0-2-1	3-1-0	19-5-0	29-0-3
at Virginia	2/27/19	51-81	Ĺ	10-0-1	11-7-0	0-1-0	1-1-0	0-0-0	6-7-1	12-0-4
BOSTON COLLEGE	3/3/19	81-78	W	20-3-4	18-9-2	DNP	DNP	DNP	10-4-0	21-5-4
at NC State	3/6/19	63-61	W	5-3-7	19-9-3	DNP	DNP	2-0-1	18-8-0	11-6-4
vs Notre Dame	3/12/19	71-78	L	10-2-1	12-11-4	DNP	DNP	0-2-1	25-7-3	3-3-5
Opponent	Doto	Coore		11	12	13	24	32	34	35 S IOLUND KD
Opponent	Date	Score		JESTER,EVA	MOORE,KHAL	HAYWOOD II	OGBONDA,SY	SCHAFER,AV	GUEYE,ABDO	SJOLUND,KR
LAMAR	11/9/18	88-69	W	JESTER,EVA DNP	MOORE,KHAL 0-1-1	<b>HAYWOOD II</b> 13-0-4	OGBONDA,SY 7-9-4	SCHAFER,AV DNP	GUEYE,ABDO 5-7-1	SJOLUND,KR 0-0-1
LAMAR at Tennessee	11/9/18 11/13/18	88-69 53-66		Jester,eva DNP DNP	MOORE,KHAL 0-1-1 4-1-1	13-0-4 2-3-0	7-9-4 2-2-0	SCHAFER,AV DNP DNP	GUEYE,ABDO 5-7-1 7-4-0	SJOLUND,KR 0-0-1 0-0-0
LAMAR at Tennessee EAST CAROLINA UTRGV	11/9/18 11/13/18 11/16/18 11/21/18	88-69 53-66 79-54 72-44	W L	DNP DNP 0-0-0 0-1-0	0-1-1 4-1-1 4-1-1 0-4-0	13-0-4 2-3-0 18-3-0 7-7-6	7-9-4 2-2-0 2-3-0 3-1-0	DNP DNP 0-0-0 0-2-0	5-7-1 7-4-0 6-4-1 8-4-0	0-0-1 0-0-0 2-3-0 0-1-0
LAMAR at Tennessee EAST CAROLINA UTRGV PRAIRIE VIEW	11/9/18 11/13/18 11/16/18 11/21/18 11/23/18	88-69 53-66 79-54 72-44 65-54	W L W W	DNP DNP 0-0-0 0-1-0 DNP	0-1-1 4-1-1 4-1-1 0-4-0 DNP	13-0-4 2-3-0 18-3-0 7-7-6 10-4-3	7-9-4 2-2-0 2-3-0 3-1-0 DNP	DNP DNP 0-0-0 0-2-0 DNP	5-7-1 7-4-0 6-4-1 8-4-0 6-5-2	0-0-1 0-0-0 2-3-0 0-1-0 DNP
LAMAR at Tennessee EAST CAROLINA UTRGV PRAIRIE VIEW at Northwestern	11/9/18 11/13/18 11/16/18 11/21/18 11/23/18 11/28/18	88-69 53-66 79-54 72-44 65-54 61-67	W L W W L	DNP DNP 0-0-0 0-1-0 DNP DNP	0-1-1 4-1-1 4-1-1 0-4-0 DNP 2-3-3	13-0-4 2-3-0 18-3-0 7-7-6 10-4-3 3-0-0	7-9-4 2-2-0 2-3-0 3-1-0 DNP DNP	SCHAFER,AV  DNP  DNP  0-0-0  0-2-0  DNP  DNP  DNP	5-7-1 7-4-0 6-4-1 8-4-0 6-5-2 6-3-0	0-0-1 0-0-0 2-3-0 0-1-0 DNP DNP
LAMAR at Tennessee EAST CAROLINA UTRGV PRAIRIE VIEW at Northwestern vs St. John's	11/9/18 11/13/18 11/16/18 11/21/18 11/23/18 11/28/18 12/1/18	88-69 53-66 79-54 72-44 65-54 61-67 73-76	W L W W L L	DNP DNP 0-0-0 0-1-0 DNP DNP DNP	MOORE,KHAL  0-1-1 4-1-1 4-1-1 0-4-0 DNP 2-3-3 6-1-2	13-0-4 2-3-0 18-3-0 7-7-6 10-4-3 3-0-0 5-1-1	7-9-4 2-2-0 2-3-0 3-1-0 DNP DNP DNP	DNP DNP 0-0-0 0-2-0 DNP DNP DNP	5-7-1 7-4-0 6-4-1 8-4-0 6-5-2 6-3-0 0-3-1	0-0-1 0-0-0 2-3-0 0-1-0 DNP DNP DNP
LAMAR at Tennessee EAST CAROLINA UTRGV PRAIRIE VIEW at Northwestern vs St. John's FLORIDA A&M	11/9/18 11/13/18 11/16/18 11/21/18 11/23/18 11/28/18 12/1/18 12/9/18	88-69 53-66 79-54 72-44 65-54 61-67 73-76 73-40	W L W W L L	DNP DNP 0-0-0 0-1-0 DNP DNP DNP DNP DNP DNP DNP	MOORE,KHAL  0-1-1  4-1-1  4-1-1  0-4-0  DNP  2-3-3  6-1-2  14-3-0	13-0-4 2-3-0 18-3-0 7-7-6 10-4-3 3-0-0 5-1-1 7-3-2	7-9-4 2-2-0 2-3-0 3-1-0 DNP DNP DNP 2-0-0	DNP DNP 0-0-0 0-2-0 DNP DNP DNP DNP DNP DNP	5-7-1 7-4-0 6-4-1 8-4-0 6-5-2 6-3-0 0-3-1 0-1-1	0-0-1 0-0-0 2-3-0 0-1-0 DNP DNP DNP 3-1-0
LAMAR at Tennessee EAST CAROLINA UTRGV PRAIRIE VIEW at Northwestern vs St. John's FLORIDA A&M GARDNER-WEBB at Arkansas	11/9/18 11/13/18 11/16/18 11/21/18 11/23/18 11/23/18 11/28/18 12/1/18 12/1/18 12/17/18 12/17/18	88-69 53-66 79-54 72-44 65-54 61-67 73-76 73-40 69-79 69-65	W L W W L L	DNP DNP 0-0-0 0-1-0 DNP	MOORE,KHAL  0-1-1  4-1-1  0-4-0  DNP  2-3-3  6-1-2  14-3-0  6-1-1  10-3-3	HAYWOOD II  13-0-4 2-3-0 18-3-0 7-7-6 10-4-3 3-0-0 5-1-1 7-3-2 12-1-1 6-2-3	7-9-4 2-2-0 2-3-0 3-1-0 DNP DNP DNP DNP 2-0-0 DNP DNP	DNP DNP 0-0-0 0-2-0 DNP DNP DNP DNP DNP DNP DNP DNP DNP	5-7-1 7-4-0 6-4-1 8-4-0 6-5-2 6-3-0 0-3-1 0-1-1 0-0-0 2-2-0	0-0-1 0-0-0 2-3-0 0-1-0 DNP DNP DNP 3-1-0 DNP
LAMAR at Tennessee EAST CAROLINA UTRGV PRAIRIE VIEW at Northwestern vs St. John's FLORIDA A&M GARDNER-WEBB at Arkansas GEORGIA	11/9/18 11/13/18 11/16/18 11/21/18 11/23/18 11/28/18 12/1/18 12/1/18 12/17/18 12/19/18 12/19/18	88-69 53-66 79-54 72-44 65-54 61-67 73-76 73-40 69-79 69-65 59-70	W L W W L L W L	DNP DNP O-0-0 O-1-0 DNP	MOORE,KHAL  0-1-1 4-1-1 4-1-1 0-4-0 DNP 2-3-3 6-1-2 14-3-0 6-1-1 10-3-3 2-1-1	13-0-4 2-3-0 18-3-0 7-7-6 10-4-3 3-0-0 5-1-1 7-3-2 12-1-1 6-2-3 6-0-1	7-9-4 2-2-0 2-3-0 3-1-0 DNP DNP DNP DNP 2-0-0 DNP DNP DNP DNP	SCHAFER,AV  DNP  DNP 0-0-0 0-2-0  DNP DNP DNP DNP DNP DNP DNP DNP DNP DN	5-7-1 7-4-0 6-4-1 8-4-0 6-5-2 6-3-0 0-3-1 0-1-1 0-0-0 2-2-0 2-2-0	0-0-1 0-0-0 2-3-0 0-1-0 DNP DNP DNP 3-1-0 DNP DNP DNP
LAMAR at Tennessee EAST CAROLINA UTRGV PRAIRIE VIEW at Northwestern vs St. John's FLORIDA A&M GARDNER-WEBB at Arkansas GEORGIA KENNESAW STATE	11/9/18 11/13/18 11/16/18 11/21/18 11/23/18 11/28/18 12/1/18 12/1/18 12/17/18 12/19/18 12/19/18 12/19/18	88-69 53-66 79-54 72-44 65-54 61-67 73-76 73-40 69-79 69-65 59-70 87-57	W L W W L L W L W	DIP DNP 0-0-0 0-1-0 DNP DNP DNP DNP DNP DNP DNP DNP DNP DNP	MOORE,KHAL  0-1-1 4-1-1 4-1-1 0-4-0 DNP 2-3-3 6-1-2 14-3-0 6-1-1 10-3-3 2-1-1 5-1-1	13-0-4 2-3-0 18-3-0 7-7-6 10-4-3 3-0-0 5-1-1 7-3-2 12-1-1 6-2-3 6-0-1 5-1-2	7-9-4 2-2-0 2-3-0 3-1-0 DNP DNP DNP DNP 2-0-0 DNP DNP DNP DNP	SCHAFER,AV  DNP  DNP  0-0-0  0-2-0  DNP  DNP  DNP  DNP  DNP  DNP  DNP  DN	GUEYE,ABDO  5-7-1 7-4-0 6-4-1 8-4-0 6-5-2 6-3-0 0-3-1 0-1-1 0-0-0 2-2-0 2-2-0 16-8-3	0-0-1 0-0-0 2-3-0 0-1-0 DNP DNP DNP DNP 3-1-0 DNP DNP DNP ONP ONP ONP ONP
LAMAR at Tennessee EAST CAROLINA UTRGV PRAIRIE VIEW at Northwestern vs St. John's FLORIDA A&M GARDNER-WEBB at Arkansas GEORGIA KENNESAW STATE USC UPSTATE	11/9/18 11/13/18 11/16/18 11/21/18 11/23/18 11/28/18 12/1/18 12/1/18 12/17/18 12/17/18 12/19/18 12/22/18 12/28/18 1/2/19	88-69 53-66 79-54 72-44 65-54 61-67 73-76 73-40 69-79 69-65 59-70 87-57 79-63	W L W W L L W L W W W	DESTER,EVA  DNP  DNP  0-0-0  0-1-0  DNP  DNP  DNP  DNP  DNP  DNP  DNP  DN	MOORE,KHAL  0-1-1 4-1-1 4-1-1 0-4-0 DNP 2-3-3 6-1-2 14-3-0 6-1-1 10-3-3 2-1-1 5-1-1 8-0-1	13-0-4 2-3-0 18-3-0 7-7-6 10-4-3 3-0-0 5-1-1 7-3-2 12-1-1 6-2-3 6-0-1 5-1-2 10-4-4	OGBONDA,SY 7-9-4 2-2-0 2-3-0 3-1-0 DNP DNP DNP DNP 2-0-0 DNP	SCHAFER,AV  DNP  DNP 0-0-0 0-2-0  DNP DNP DNP DNP DNP DNP DNP DNP DNP DN	GUEYE,ABDO  5-7-1 7-4-0 6-4-1 8-4-0 6-5-2 6-3-0 0-3-1 0-1-1 0-0-0 2-2-0 2-2-0 16-8-3 6-5-4	0-0-1 0-0-0 2-3-0 0-1-0 DNP DNP DNP 3-1-0 DNP DNP DNP 0-0-0
LAMAR at Tennessee EAST CAROLINA UTRGV PRAIRIE VIEW at Northwestern vs St. John's FLORIDA A&M GARDNER-WEBB at Arkansas GEORGIA KENNESAW STATE USC UPSTATE WAKE FOREST	11/9/18 11/13/18 11/16/18 11/21/18 11/23/18 11/28/18 12/1/18 12/17/18 12/17/18 12/19/18 12/19/18 12/22/18 12/22/18 12/28/18 1/2/19	88-69 53-66 79-54 72-44 65-54 61-67 73-76 73-40 69-79 69-65 59-70 87-57 79-63 92-79	W L W W L L W L W W W W W W	DNP DNP O-0-0 O-1-0 DNP	MOORE,KHAL  0-1-1 4-1-1 0-4-0 DNP 2-3-3 6-1-2 14-3-0 6-1-1 10-3-3 2-1-1 5-1-1 8-0-1 6-2-2	HAYWOOD II  13-0-4 2-3-0 18-3-0 7-7-6 10-4-3 3-0-0 5-1-1 7-3-2 12-1-1 6-2-3 6-0-1 5-1-2 10-4-4 5-2-1	7-9-4 2-2-0 2-3-0 3-1-0 DNP DNP DNP 2-0-0 DNP	SCHAFER,AV  DNP  DNP  0-0-0  0-2-0  DNP  DNP  DNP  DNP  DNP  DNP  DNP  DN	GUEYE,ABDO  5-7-1 7-4-0 6-4-1 8-4-0 6-5-2 6-3-0 0-3-1 0-1-1 0-0-0 2-2-0 2-2-0 16-8-3 6-5-4 3-2-0	0-0-1 0-0-0 2-3-0 0-1-0 DNP DNP DNP 3-1-0 DNP DNP DNP 0-0-0 0-0-1 0-0-0 DNP
LAMAR at Tennessee EAST CAROLINA UTRGV PRAIRIE VIEW at Northwestern vs St. John's FLORIDA A&M GARDNER-WEBB at Arkansas GEORGIA KENNESAW STATE USC UPSTATE	11/9/18 11/13/18 11/16/18 11/21/18 11/23/18 11/28/18 12/1/18 12/17/18 12/17/18 12/19/18 12/22/18 12/28/18 1/2/19 1/5/19 1/9/19	88-69 53-66 79-54 72-44 65-54 61-67 73-76 73-40 69-79 69-65 59-70 87-57 79-63	W L W W L L W L W W W	DESTER,EVA  DNP  DNP  0-0-0  0-1-0  DNP  DNP  DNP  DNP  DNP  DNP  DNP  DN	MOORE,KHAL  0-1-1 4-1-1 4-1-1 0-4-0 DNP 2-3-3 6-1-2 14-3-0 6-1-1 10-3-3 2-1-1 5-1-1 8-0-1 6-2-2 2-3-2 0-0-1	13-0-4 2-3-0 18-3-0 7-7-6 10-4-3 3-0-0 5-1-1 7-3-2 12-1-1 6-2-3 6-0-1 5-1-2 10-4-4 5-2-1 DNP 15-4-7	7-9-4 2-2-0 2-3-0 3-1-0 DNP DNP DNP 2-0-0 DNP	SCHAFER,AV  DNP DNP 0-0-0 0-2-0 DNP	GUEYE,ABDO  5-7-1 7-4-0 6-4-1 8-4-0 6-5-2 6-3-0 0-3-1 0-1-1 0-0-0 2-2-0 2-2-0 16-8-3 6-5-4 3-2-0 11-6-0 10-2-1	0-0-1 0-0-0 2-3-0 0-1-0 DNP DNP DNP 3-1-0 DNP DNP DNP 0-0-0
LAMAR at Tennessee EAST CAROLINA UTRGV PRAIRIE VIEW at Northwestern vs St. John's FLORIDA A&M GARDNER-WEBB at Arkansas GEORGIA KENNESAW STATE USC UPSTATE WAKE FOREST VIRGINIA TECH at Syracuse at Clemson	11/9/18 11/13/18 11/16/18 11/21/18 11/23/18 11/28/18 12/11/18 12/11/18 12/19/18 12/19/18 12/22/18 12/22/18 1/2/19 1/5/19 1/5/19 1/12/19 1/16/19	88-69 53-66 79-54 72-44 65-54 61-67 73-40 69-79 69-65 59-70 87-57 79-63 92-79 49-52 73-59 60-72	W L W W L W W L W L W L W L W L W L W L	DNP	MOORE,KHAL  0-1-1 4-1-1 0-4-0 DNP 2-3-3 6-1-2 14-3-0 6-1-1 10-3-3 2-1-1 5-1-1 8-0-1 6-2-2 2-3-2 0-0-1 5-1-0	13-0-4 2-3-0 18-3-0 7-7-6 10-4-3 3-0-0 5-1-1 7-3-2 12-1-1 6-2-3 6-0-1 5-1-2 10-4-4 5-2-1 DNP 15-4-7 8-0-2	7-9-4 2-2-0 2-3-0 3-1-0 DNP DNP DNP 2-0-0 DNP	SCHAFER,AV  DNP DNP 0-0-0 0-2-0 DNP	5-7-1 7-4-0 6-4-1 8-4-0 6-5-2 6-3-0 0-3-1 0-1-1 0-0-0 2-2-0 2-2-0 16-8-3 6-5-4 3-2-0 11-6-0 10-2-1 DNP	0-0-1 0-0-0 2-3-0 0-1-0 DNP DNP DNP 3-1-0 DNP DNP 0-0-0 0-0-1 0-0-0 DNP DNP DNP DNP
LAMAR at Tennessee EAST CAROLINA UTRGV PRAIRIE VIEW at Northwestern vs St. John's FLORIDA A&M GARDNER-WEBB at Arkansas GEORGIA KENNESAW STATE USC UPSTATE WAKE FOREST VIRGINIA TECH at Syracuse at Clemson LOUISVILLE	11/9/18 11/13/18 11/16/18 11/21/18 11/23/18 11/28/18 12/17/18 12/17/18 12/19/18 12/22/18 12/22/18 12/28/18 1/2/19 1/5/19 1/5/19 1/12/19 1/16/19 1/19/19	88-69 53-66 79-54 72-44 65-54 61-67 73-76 73-70 69-65 59-70 87-57 79-63 92-79 49-52 73-59 60-72 51-79	W L W W L W W L W W L L W L L L L L L L	DIESTER, EVA  DNP  0.0-0  0-1-0  DNP  DNP  DNP  DNP  DNP  DNP  DNP  DN	MOORE,KHAL  0-1-1 4-1-1 4-1-1 0-4-0 DNP 2-3-3 6-1-2 14-3-0 6-1-1 10-3-3 2-1-1 5-1-1 8-0-1 6-2-2 2-3-2 0-0-1 5-1-0 5-3-2	13-0-4 2-3-0 18-3-0 7-7-6 10-4-3 3-0-0 5-1-1 7-3-2 12-1-1 6-2-3 6-0-1 5-1-2 10-4-4 5-2-1 DNP 15-4-7 8-0-2 2-5-3	7-9-4 2-2-0 2-3-0 3-1-0 DNP DNP DNP 2-0-0 DNP	SCHAFER,AV  DNP DNP 0-0-0 0-2-0 DNP	5-7-1 7-4-0 6-4-1 8-4-0 6-5-2 6-3-0 0-3-1 0-1-1 0-0-0 2-2-0 2-2-0 16-8-3 6-5-4 3-2-0 11-6-0 10-2-1 DNP DNP	0-0-1 0-0-0 2-3-0 0-1-0 DNP DNP DNP 3-1-0 DNP DNP 0-0-0 0-0-1 0-0-0 DNP DNP DNP
LAMAR at Tennessee EAST CAROLINA UTRGV PRAIRIE VIEW at Northwestern vs St. John's FLORIDA A&M GARDNER-WEBB at Arkansas GEORGIA KENNESAW STATE USC UPSTATE WAKE FOREST VIRGINIA TECH at Syracuse at Clemson LOUISVILLE NOTRE DAME	11/9/18 11/13/18 11/16/18 11/21/18 11/23/18 11/28/18 12/11/18 12/17/18 12/19/18 12/19/18 12/22/18 12/22/18 1/2/19 1/5/19 1/5/19 1/16/19 1/19/19	88-69 53-66 79-54 72-44 65-54 61-67 73-76 73-76 69-65 59-70 87-57 79-63 92-79 49-52 73-59 60-72 51-79 63-61	W L W W L L W W L L W W L L W W L L W W L L W W L L W W L L W W M L L W W M M M M	DIP DNP DNP DNP DNP DNP DNP DNP DNP DNP DN	MOORE,KHAL  0-1-1 4-1-1 4-1-1 0-4-0 DNP 2-3-3 6-1-2 14-3-0 6-1-1 10-3-3 2-1-1 5-1-1 8-0-1 6-2-2 2-3-2 0-0-1 5-1-0 5-3-2 7-2-1	13-0-4 2-3-0 18-3-0 7-7-6 10-4-3 3-0-0 5-1-1 7-3-2 12-1-1 6-2-3 6-0-1 5-1-2 10-4-4 5-2-1 DNP 15-4-7 8-0-2 2-5-3 0-3-1	OGBONDA,SY 7-9-4 2-2-0 2-3-0 3-1-0 DNP DNP DNP DNP 2-0-0 DNP	SCHAFER,AV  DNP DNP 0-0-0 0-2-0 DNP	5-7-1 7-4-0 6-4-1 8-4-0 6-5-2 6-3-0 0-3-1 0-1-1 0-0-0 2-2-0 16-8-3 6-5-4 3-2-0 11-6-0 10-2-1 DNP DNP DNP 13-8-2	0-0-1 0-0-0 2-3-0 0-1-0 DNP DNP DNP 3-1-0 DNP DNP 0-0-0 0-0-1 0-0-0 DNP DNP DNP DNP DNP
LAMAR at Tennessee EAST CAROLINA UTRGV PRAIRIE VIEW at Northwestern vs St. John's FLORIDA A&M GARDNER-WEBB at Arkansas GEORGIA KENNESAW STATE USC UPSTATE WAKE FOREST VIRGINIA TECH at Syracuse at Clemson LOUISVILLE NOTRE DAME at Duke	11/9/18 11/13/18 11/16/18 11/21/18 11/23/18 11/28/18 12/1/18 12/17/18 12/19/18 12/19/18 12/22/18 12/22/18 12/28/18 1/2/19 1/5/19 1/12/19 1/16/19 1/19/19 1/16/19 1/26/19	88-69 53-66 79-54 72-44 65-54 61-67 73-76 69-65 59-70 87-57 79-63 92-79 49-52 73-59 60-72 51-79 63-61 53-66	W L W W L W W L W W L L W L L L L L L L	DIESTER, EVA  DNP  0.0-0  0-1-0  DNP  DNP  DNP  DNP  DNP  DNP  DNP  DN	MOORE,KHAL  0-1-1 4-1-1 4-1-1 0-4-0 DNP 2-3-3 6-1-2 14-3-0 6-1-1 10-3-3 2-1-1 5-1-1 8-0-1 6-2-2 2-3-2 0-0-1 5-1-0 5-3-2 7-2-1 0-1-0	13-0-4 2-3-0 18-3-0 7-7-6 10-4-3 3-0-0 5-1-1 7-3-2 12-1-1 6-2-3 6-0-1 5-1-2 10-4-4 5-2-1 DNP 15-4-7 8-0-2 2-5-3 0-3-1 5-5-1	OGBONDA,SY 7-9-4 2-2-0 2-3-0 3-1-0 DNP DNP DNP DNP 2-0-0 DNP	SCHAFER,AV  DNP DNP 0-0-0 0-2-0 DNP	GUEYE,ABDO  5-7-1 7-4-0 6-4-1 8-4-0 6-5-2 6-3-0 0-3-1 0-1-1 0-0-0 2-2-0 16-8-3 6-5-4 3-2-0 11-6-0 10-2-1 DNP DNP 13-8-2 14-8-0	0-0-1 0-0-0 2-3-0 0-1-0 DNP DNP DNP 3-1-0 DNP DNP 0-0-0 0-0-1 0-0-0 DNP
LAMAR at Tennessee EAST CAROLINA UTRGV PRAIRIE VIEW at Northwestern vs St. John's FLORIDA A&M GARDNER-WEBB at Arkansas GEORGIA KENNESAW STATE USC UPSTATE WAKE FOREST VIRGINIA TECH at Syracuse at Clemson LOUISVILLE NOTRE DAME at Duke NORTH CAROLINA at Florida State	11/9/18 11/13/18 11/16/18 11/21/18 11/23/18 11/28/18 12/1/18 12/17/18 12/19/18 12/19/18 12/22/18 12/28/18 1/2/19 1/5/19 1/5/19 1/12/19 1/16/19 1/19/19 1/12/19 1/26/19 1/29/19	88-69 53-66 79-54 72-44 65-54 61-67 73-76 69-65 59-70 87-57 79-63 92-79 49-52 73-59 60-72 51-79 63-61 53-66 54-77 49-59	W L W W L L W W L L W W L L W L L W L L W L L W L L W L L W L L W L L L W L W L L W L W L L W L	DNP	MOORE,KHAL  0-1-1 4-1-1 0-4-0 DNP 2-3-3 6-1-2 14-3-0 6-1-1 10-3-3 2-1-1 5-1-1 8-0-1 6-2-2 2-3-2 0-0-1 5-1-0 5-3-2 7-2-1 0-1-0 8-0-0 4-2-1	HAYWOOD II  13-0-4 2-3-0 18-3-0 7-7-6 10-4-3 3-0-0 5-1-1 7-3-2 12-1-1 6-2-3 6-0-1 5-1-2 10-4-4 5-2-1 DNP 15-4-7 8-0-2 2-5-3 0-3-1 5-5-1 5-4-6 4-2-2	7-9-4 2-2-0 2-3-0 3-1-0 DNP	SCHAFER,AV  DNP DNP O-0-0 0-2-0 DNP	GUEYE,ABDO  5-7-1 7-4-0 6-4-1 8-4-0 6-5-2 6-3-0 0-3-1 0-1-1 0-0-0 2-2-0 2-2-0 16-8-3 6-5-4 3-2-0 11-6-0 10-2-1 DNP DNP DNP 13-8-2 14-8-0 14-4-0 15-7-0	SJOLUND,KR  0-0-1 0-0-0 2-3-0 0-1-0 DNP DNP DNP 3-1-0 DNP DNP 0-0-0 0-0-1 0-0-0 DNP
LAMAR at Tennessee EAST CAROLINA UTRGV PRAIRIE VIEW at Northwestern vs St. John's FLORIDA A&M GARDNER-WEBB at Arkansas GEORGIA KENNESAW STATE USC UPSTATE WAKE FOREST VIRGINIA TECH at Syracuse at Clemson LOUISVILLE NOTRE DAME at Duke NORTH CAROLINA at Florida State CLEMSON	11/9/18 11/13/18 11/16/18 11/21/18 11/23/18 11/28/18 12/1/18 12/17/18 12/19/18 12/19/18 12/22/18 12/28/18 1/2/19 1/5/19 1/5/19 1/16/19 1/16/19 1/22/19 1/26/19 1/26/19	88-69 53-66 79-54 72-44 65-54 61-67 73-76 73-40 69-79 69-65 59-70 87-57 79-63 92-79 49-52 73-59 60-72 51-79 63-61 53-66 54-77 49-59 42-65	W L W W L L W W L L L L L L L L	DNP	MOORE,KHAL  0-1-1 4-1-1 0-4-0 DNP 2-3-3 6-1-2 14-3-0 6-1-1 10-3-3 2-1-1 5-1-1 8-0-1 6-2-2 2-3-2 0-0-1 5-1-0 5-3-2 7-2-1 0-1-0 8-0-0 4-2-1 2-2-1	13-0-4 2-3-0 18-3-0 7-7-6 10-4-3 3-0-0 5-1-1 7-3-2 12-1-1 6-2-3 6-0-1 5-1-2 10-4-4 5-2-1 DNP 15-4-7 8-0-2 2-5-3 0-3-1 5-5-1 5-5-1 5-4-6 4-2-2 0-4-0	7-9-4 2-2-0 2-3-0 3-1-0 DNP	SCHAFER,AV  DNP DNP 0-0-0 0-2-0 DNP	GUEYE,ABDO  5-7-1 7-4-0 6-4-1 8-4-0 6-5-2 6-3-0 0-3-1 0-1-1 0-0-0 2-2-0 16-8-3 6-5-4 3-2-0 11-6-0 10-2-1 DNP DNP DNP 13-8-2 14-8-0 14-4-0 15-7-0 7-2-1	0-0-1 0-0-0 2-3-0 0-1-0 DNP DNP DNP 3-1-0 DNP DNP 0-0-0 0-0-1 0-0-0 DNP DNP DNP DNP DNP 0-0-0 DNP
LAMAR at Tennessee EAST CAROLINA UTRGV PRAIRIE VIEW at Northwestern vs St. John's FLORIDA A&M GARDNER-WEBB at Arkansas GEORGIA KENNESAW STATE USC UPSTATE WAKE FOREST VIRGINIA TECH at Syracuse at Clemson LOUISVILLE NOTRE DAME at Duke NORTH CAROLINA at Florida State CLEMSON at Notre Dame	11/9/18 11/13/18 11/16/18 11/21/18 11/23/18 11/23/18 12/17/18 12/17/18 12/19/18 12/19/18 12/22/18 12/22/18 1/2/19 1/5/19 1/5/19 1/10/19 1/19/19 1/16/19 1/26/19 1/29/19 2/2/19 2/6/19 2/10/19	88-69 53-66 79-54 72-44 65-54 61-67 73-76 73-40 69-79 69-65 59-70 87-57 79-63 92-79 49-52 73-59 60-72 51-79 63-61 53-66 54-77 49-59 42-65 59-69	W L W W W L L W W L L L L L L L L	DIP DNP DNP DNP DNP DNP DNP DNP DNP DNP DN	MOORE,KHAL  0-1-1 4-1-1 0-4-0 DNP 2-3-3 6-1-2 14-3-0 6-1-1 10-3-3 2-1-1 5-1-1 8-0-1 6-2-2 2-3-2 0-0-1 5-1-0 5-3-2 7-2-1 0-1-0 8-0-0 4-2-1 2-2-1 2-1-0	13-0-4 2-3-0 18-3-0 7-7-6 10-4-3 3-0-0 5-1-1 7-3-2 12-1-1 6-2-3 6-0-1 5-1-2 10-4-4 5-2-1 DNP 15-4-7 8-0-2 2-5-3 0-3-1 5-5-1 5-4-6 4-2-2 0-4-0 1-6-1	7-9-4 2-2-0 2-3-0 3-1-0 DNP	SCHAFER,AV  DNP DNP 0-0-0 0-2-0 DNP	GUEYE,ABDO  5-7-1 7-4-0 6-4-1 8-4-0 6-5-2 6-3-0 0-3-1 0-1-1 0-0-0 2-2-0 2-2-0 16-8-3 6-5-4 3-2-0 11-6-0 10-2-1 DNP DNP 13-8-2 14-8-0 14-4-0 15-7-0 7-2-1 12-4-3	SJOLUND,KR  0-0-1 0-0-0 2-3-0 0-1-0 DNP DNP DNP 3-1-0 DNP 0-0-0 0-0-1 0-0-0 DNP
AMAR at Tennessee EAST CAROLINA UTRGV PRAIRIE VIEW at Northwestern vs St. John's FLORIDA A&M GARDNER-WEBB at Arkansas GEORGIA KENNESAW STATE USC UPSTATE WAKE FOREST VIRGINIA TECH at Syracuse at Clemson LOUISVILLE NOTRE DAME at Duke NORTH CAROLINA at Florida State CLEMSON at Notre Dame at Virginia Tech	11/9/18 11/13/18 11/16/18 11/21/18 11/23/18 11/28/18 12/11/18 12/17/18 12/19/18 12/19/18 12/22/18 12/22/18 1/2/19 1/5/19 1/5/19 1/12/19 1/12/19 1/12/19 1/12/19 1/26/19 1/29/19 2/2/19 2/10/19 2/13/19	88-69 53-66 79-54 72-44 65-54 61-67 73-76 73-40 69-79 69-65 59-70 87-57 79-63 92-79 49-52 73-59 60-72 51-79 63-61 53-66 54-77 49-59 42-65 59-69 68-76	W L W W L L W W L L L L L L L L	DNP	MOORE,KHAL  0-1-1 4-1-1 4-1-1 0-4-0 DNP 2-3-3 6-1-2 14-3-0 6-1-1 10-3-3 2-1-1 5-1-1 8-0-1 6-2-2 2-3-2 0-0-1 5-1-0 5-3-2 7-2-1 0-1-0 8-0-0 4-2-1 2-2-1 2-1-0 3-0-3	13-0-4 2-3-0 18-3-0 7-7-6 10-4-3 3-0-0 5-1-1 7-3-2 12-1-1 6-2-3 6-0-1 5-1-2 10-4-4 5-2-1 DNP 15-4-7 8-0-2 2-5-3 0-3-1 5-5-1 5-4-6 4-2-2 0-4-0 1-6-1 3-1-0	7-9-4 2-2-0 2-3-0 3-1-0 DNP	SCHAFER,AV  DNP DNP 0-0-0 0-2-0 DNP	5-7-1 7-4-0 6-4-1 8-4-0 6-5-2 6-3-0 0-3-1 0-1-1 0-0-0 2-2-0 2-2-0 16-8-3 6-5-4 3-2-0 11-6-0 10-2-1 DNP DNP 13-8-2 14-8-0 14-4-0 15-7-0 7-2-1 12-4-3 0-0-1	0-0-1 0-0-0 2-3-0 0-1-0 DNP DNP DNP 3-1-0 DNP DNP 0-0-0 0-0-1 0-0-0 DNP DNP DNP DNP DNP 0-0-0 DNP
AMAR at Tennessee EAST CAROLINA UTRGV PRAIRIE VIEW at Northwestern vs St. John's FLORIDA A&M GARDNER-WEBB at Arkansas GEORGIA KENNESAW STATE USC UPSTATE WAKE FOREST VIRGINIA TECH at Syracuse at Clemson LOUISVILLE NOTRE DAME at Duke NORTH CAROLINA at Florida State CLEMSON at Notre Dame at Virginia Tech FLORIDA STATE	11/9/18 11/13/18 11/16/18 11/21/18 11/23/18 11/28/18 12/11/18 12/19/18 12/19/18 12/19/18 12/22/18 12/22/18 1/2/19 1/5/19 1/5/19 1/12/19 1/12/19 1/12/19 1/26/19 1/29/19 2/2/19 2/10/19 2/10/19 2/13/19	88-69 53-66 79-54 72-44 65-54 61-67 73-76 73-76 69-65 59-70 87-57 79-63 92-79 49-52 73-59 60-72 51-79 63-61 53-66 54-77 49-59 42-65 59-69 68-76 47-69	W L W W L L W W L L L L L L L L	DISTER, EVA  DNP  DNP  0-0-0  0-1-0  DNP  DNP  DNP  DNP  DNP  DNP  DNP  DN	MOORE,KHAL  0-1-1 4-1-1 4-1-1 0-4-0 DNP 2-3-3 6-1-2 14-3-0 6-1-1 10-3-3 2-1-1 5-1-1 8-0-1 6-2-2 2-3-2 0-0-1 5-1-0 5-3-2 7-2-1 0-1-0 8-0-0 4-2-1 2-2-1 2-1-0 3-0-3 0-1-2	13-0-4 2-3-0 18-3-0 7-7-6 10-4-3 3-0-0 5-1-1 7-3-2 12-1-1 6-2-3 6-0-1 5-1-2 10-4-4 5-2-1 DNP 15-4-7 8-0-2 2-5-3 0-3-1 5-5-1 5-4-6 4-2-2 0-4-0 1-6-1 3-1-0 0-0-0	7-9-4 2-2-0 2-3-0 3-1-0 DNP DNP DNP DNP 2-0-0 DNP	SCHAFER,AV  DNP DNP 0-0-0 0-2-0 DNP	5-7-1 7-4-0 6-4-1 8-4-0 6-5-2 6-3-0 0-3-1 0-1-1 0-0-0 2-2-0 2-2-0 16-8-3 6-5-4 3-2-0 11-6-0 10-2-1 DNP DNP 13-8-2 14-8-0 14-4-0 15-7-0 7-2-1 12-4-3 0-0-1 5-6-0	0-0-1 0-0-0 2-3-0 0-1-0 DNP DNP DNP 3-1-0 DNP DNP 0-0-0 0-0-1 0-0-0 DNP
AMAR at Tennessee EAST CAROLINA UTRGV PRAIRIE VIEW at Northwestern vs St. John's FLORIDA A&M GARDNER-WEBB at Arkansas GEORGIA KENNESAW STATE USC UPSTATE WAKE FOREST VIRGINIA TECH at Syracuse at Clemson LOUISVILLE NOTRE DAME at Duke NORTH CAROLINA at Florida State CLEMSON at Notre Dame at Virginia Tech FLORIDA STATE PITTSBURGH at Miami	11/9/18 11/13/18 11/16/18 11/21/18 11/23/18 11/28/18 12/1/18 12/1/18 12/1/18 12/19/18 12/19/18 12/22/18 12/22/18 12/29/19 1/5/19 1/16/19 1/16/19 1/22/19 1/26/19 1/29/19 2/16/19 2/10/19 2/16/19 2/16/19 2/16/19 2/16/19 2/16/19	88-69 53-66 79-54 72-44 65-54 61-67 73-76 73-40 69-79 69-65 59-70 87-57 79-63 92-79 49-52 73-59 60-72 51-79 63-61 53-66 54-77 49-59 42-65 59-69 68-76 47-69 73-65 65-80	W L W W L L W W L L L L L L L L	DNP	MOORE,KHAL  0-1-1 4-1-1 4-1-1 0-4-0 DNP 2-3-3 6-1-2 14-3-0 6-1-1 10-3-3 2-1-1 5-1-1 8-0-1 6-2-2 2-3-2 0-0-1 5-1-0 5-3-2 7-2-1 0-1-0 8-0-0 4-2-1 2-2-1 2-1-0 3-0-3 0-1-2 2-0-0 0-0-0	13-0-4 2-3-0 18-3-0 7-7-6 10-4-3 3-0-0 5-1-1 7-3-2 12-1-1 6-2-3 6-0-1 5-1-2 10-4-4 5-2-1 DNP 15-4-7 8-0-2 2-5-3 0-3-1 5-5-1 5-5-1 5-4-6 4-2-2 0-4-0 1-6-1 3-1-0 0-0-0 8-2-1 0-4-0	7-9-4 2-2-0 2-3-0 3-1-0 DNP	SCHAFER,AV  DNP DNP 0-0-0 0-2-0 DNP	GUEYE,ABDO  5-7-1 7-4-0 6-4-1 8-4-0 6-5-2 6-3-0 0-3-1 0-1-1 0-0-0 2-2-0 2-2-0 16-8-3 6-5-4 3-2-0 11-6-0 10-2-1 DNP DNP 13-8-2 14-8-0 14-4-0 15-7-0 7-2-1 12-4-3 0-0-1 5-6-0 8-3-1 6-3-3	0-0-1 0-0-0 2-3-0 0-1-0 DNP DNP DNP 3-1-0 DNP DNP 0-0-0 0-0-1 0-0-0 DNP DNP DNP DNP DNP 0-0-0 DNP
AMAR at Tennessee EAST CAROLINA UTRGV PRAIRIE VIEW at Northwestern vs St. John's FLORIDA A&M GARDNER-WEBB at Arkansas GEORGIA KENNESAW STATE USC UPSTATE WAKE FOREST VIRGINIA TECH at Syracuse at Clemson LOUISVILLE NOTRE DAME at Duke NORTH CAROLINA at Florida State CLEMSON at Notre Dame at Virginia Tech FLORIDA STATE PITTSBURGH at Miami at Virginia	11/9/18 11/13/18 11/16/18 11/21/18 11/23/18 11/28/18 12/1/18 12/9/18 12/9/18 12/17/18 12/19/18 12/22/18 12/22/18 1/2/19 1/5/19 1/5/19 1/12/19 1/16/19 1/12/19 1/26/19 1/29/19 2/2/19 2/16/19 2/10/19 2/13/19 2/23/19 2/23/19	88-69 53-66 79-54 72-44 65-54 61-67 73-76 73-40 69-79 69-65 59-70 87-57 79-63 92-79 49-52 73-59 60-72 51-79 63-61 53-66 54-77 49-59 42-65 59-69 68-76 47-69 73-65 65-80 51-81	W L W W L L W L L L L L L L L L L L L L	DNP	MOORE,KHAL  0-1-1 4-1-1 4-1-1 0-4-0 DNP 2-3-3 6-1-2 14-3-0 6-1-1 10-3-3 2-1-1 5-1-1 8-0-1 6-2-2 2-3-2 0-0-1 5-1-0 5-3-2 7-2-1 0-1-0 8-0-0 4-2-1 2-2-1 2-1-0 3-0-3 0-1-2 2-0-0 0-0-0	13-0-4 2-3-0 18-3-0 7-7-6 10-4-3 3-0-0 5-1-1 7-3-2 12-1-1 6-2-3 6-0-1 5-1-2 10-4-4 5-2-1 DNP 15-4-7 8-0-2 2-5-3 0-3-1 5-5-1 5-4-6 4-2-2 0-4-0 1-6-1 3-1-0 0-0-0 8-2-1 0-4-0 0-0-1	7-9-4 2-2-0 2-3-0 3-1-0 DNP	SCHAFER,AV  DNP DNP 0-0-0 0-2-0 DNP	GUEYE,ABDO  5-7-1 7-4-0 6-4-1 8-4-0 6-5-2 6-3-0 0-3-1 0-1-1 0-0-0 2-2-0 2-2-0 16-8-3 6-5-4 3-2-0 11-6-0 10-2-1 DNP DNP 13-8-2 14-8-0 14-4-0 15-7-0 7-2-1 12-4-3 0-0-1 5-6-0 8-3-1 6-3-3 6-1-0	SJOLUND,KR  0-0-1 0-0-0 2-3-0 0-1-0 DNP DNP DNP 3-1-0 DNP DNP 0-0-0 0-0-1 0-0-0 DNP DNP DNP DNP 0-0-0 1-0-0 DNP 0-0-0 1-0-0 DNP 3-0-0 0-2-0 DNP 0-0-0 8-0-0 11-5-0 9-0-0 4-1-1 5-3-0
AMAR at Tennessee EAST CAROLINA UTRGV PRAIRIE VIEW at Northwestern vs St. John's FLORIDA A&M GARDNER-WEBB at Arkansas GEORGIA KENNESAW STATE USC UPSTATE WAKE FOREST VIRGINIA TECH at Syracuse at Clemson LOUISVILLE NOTRE DAME at Duke NORTH CAROLINA at Florida State CLEMSON at Notre Dame at Virginia Tech FLORIDA STATE PITTSBURGH at Miami at Virginia BOSTON COLLEGE	11/9/18 11/13/18 11/16/18 11/21/18 11/23/18 11/28/18 12/17/18 12/17/18 12/17/18 12/19/18 12/19/18 12/22/18 12/22/18 1/2/19 1/5/19 1/16/19 1/16/19 1/12/19 1/26/19 1/29/19 2/2/19 2/10/19 2/10/19 2/13/19 2/16/19 2/23/19 2/27/19 3/3/19	88-69 53-66 79-54 72-44 65-54 61-67 73-76 73-40 69-79 69-65 59-70 87-57 79-63 92-79 49-52 73-59 60-72 51-79 63-61 53-66 54-77 49-59 42-65 59-69 68-76 47-69 73-65 65-80 51-81 81-78	W L W W L L W L L L L L L L L W W	DNP	MOORE,KHAL  0-1-1 4-1-1 0-4-0 DNP 2-3-3 6-1-2 14-3-0 6-1-1 10-3-3 2-1-1 5-1-1 8-0-1 6-2-2 2-3-2 0-0-1 5-1-0 5-3-2 7-2-1 0-1-0 8-0-0 4-2-1 2-2-1 2-1-0 3-0-3 0-1-2 2-0-0 0-0-0 0-0-0 3-3-3	13-0-4 2-3-0 18-3-0 7-7-6 10-4-3 3-0-0 5-1-1 7-3-2 12-1-1 6-2-3 6-0-1 5-1-2 10-4-4 5-2-1 DNP 15-4-7 8-0-2 2-5-3 0-3-1 5-5-1 5-4-6 4-2-2 0-4-0 1-6-1 3-1-0 0-0-0 8-2-1 0-4-0 0-0-1 3-7-6	7-9-4 2-2-0 2-3-0 3-1-0 DNP	SCHAFER,AV  DNP DNP O-0-0 0-2-0 DNP	GUEYE,ABDO  5-7-1 7-4-0 6-4-1 8-4-0 6-5-2 6-3-0 0-3-1 0-1-1 0-0-0 2-2-0 2-2-0 16-8-3 6-5-4 3-2-0 11-6-0 10-2-1 DNP DNP 13-8-2 14-8-0 15-7-0 7-2-1 12-4-3 0-0-1 5-6-0 8-3-1 6-3-3 6-1-0 6-3-0	0-0-1 0-0-0 2-3-0 0-1-0 DNP DNP DNP DNP DNP O-0-0 0-0-1 0-0-0 DNP DNP DNP DNP DNP 0-0-0 DNP DNP DNP 0-0-0 1-0-0 DNP DNP 0-0-0 1-0-0 DNP 3-0-0 DNP 3-0-0 11-6-0 11-5-0 9-0-0 4-1-1 5-3-0 DNP
AMAR at Tennessee EAST CAROLINA UTRGV PRAIRIE VIEW at Northwestern vs St. John's FLORIDA A&M GARDNER-WEBB at Arkansas GEORGIA KENNESAW STATE USC UPSTATE WAKE FOREST VIRGINIA TECH at Syracuse at Clemson LOUISVILLE NOTRE DAME at Duke NORTH CAROLINA at Florida State CLEMSON at Notre Dame at Virginia Tech FLORIDA STATE PITTSBURGH at Miami at Virginia	11/9/18 11/13/18 11/16/18 11/21/18 11/23/18 11/28/18 12/1/18 12/9/18 12/9/18 12/17/18 12/19/18 12/22/18 12/22/18 1/2/19 1/5/19 1/5/19 1/12/19 1/16/19 1/12/19 1/26/19 1/29/19 2/2/19 2/16/19 2/10/19 2/13/19 2/23/19 2/23/19	88-69 53-66 79-54 72-44 65-54 61-67 73-76 73-40 69-79 69-65 59-70 87-57 79-63 92-79 49-52 73-59 60-72 51-79 63-61 53-66 54-77 49-59 42-65 59-69 68-76 47-69 73-65 65-80 51-81	W L W W L L W L L L L L L L L L L L L L	DNP	MOORE,KHAL  0-1-1 4-1-1 4-1-1 0-4-0 DNP 2-3-3 6-1-2 14-3-0 6-1-1 10-3-3 2-1-1 5-1-1 8-0-1 6-2-2 2-3-2 0-0-1 5-1-0 5-3-2 7-2-1 0-1-0 8-0-0 4-2-1 2-2-1 2-1-0 3-0-3 0-1-2 2-0-0 0-0-0	13-0-4 2-3-0 18-3-0 7-7-6 10-4-3 3-0-0 5-1-1 7-3-2 12-1-1 6-2-3 6-0-1 5-1-2 10-4-4 5-2-1 DNP 15-4-7 8-0-2 2-5-3 0-3-1 5-5-1 5-4-6 4-2-2 0-4-0 1-6-1 3-1-0 0-0-0 8-2-1 0-4-0 0-0-1	7-9-4 2-2-0 2-3-0 3-1-0 DNP	SCHAFER,AV  DNP DNP 0-0-0 0-2-0 DNP	GUEYE,ABDO  5-7-1 7-4-0 6-4-1 8-4-0 6-5-2 6-3-0 0-3-1 0-1-1 0-0-0 2-2-0 2-2-0 16-8-3 6-5-4 3-2-0 11-6-0 10-2-1 DNP DNP 13-8-2 14-8-0 14-4-0 15-7-0 7-2-1 12-4-3 0-0-1 5-6-0 8-3-1 6-3-3 6-1-0	SJOLUND,KR  0-0-1 0-0-0 2-3-0 0-1-0 DNP DNP DNP 3-1-0 DNP DNP 0-0-0 0-0-1 0-0-0 DNP DNP DNP DNP 0-0-0 1-0-0 DNP 0-0-0 1-0-0 DNP 3-0-0 0-2-0 DNP 0-0-0 8-0-0 11-5-0 9-0-0 4-1-1 5-3-0

### 2018-19 Georgia Tech Basketball Georgia Tech Points-Rebounds-Assists (as of Mar 26, 2019) All games

				45	55
Opponent	Date	Score		MEDLOCK,SH	RICE,MALAC
LAMAR	11/9/18	88-69	W	DNP	DNP
at Tennessee	11/13/18	53-66	L	DNP	DNP
EAST CAROLINA	11/16/18	79-54	W	0-0-0	0-0-0
UTRGV	11/21/18	72-44	W	DNP	0-0-0
PRAIRIE VIEW	11/23/18	65-54	W	DNP	DNP
at Northwestern	11/28/18	61-67	L	DNP	DNP
vs St. John's	12/1/18	73-76	L	DNP	DNP
FLORIDA A&M	12/9/18	73-40	W	DNP	DNP
GARDNER-WEBB	12/17/18	69-79	L	DNP	DNP
at Arkansas	12/19/18	69-65	W	DNP	DNP
GEORGIA	12/22/18	59-70	L	DNP	DNP
KENNESAW STATE	12/28/18	87-57	W	0-0-0	DNP
USC UPSTATE	1/2/19	79-63	W	DNP	DNP
WAKE FOREST	1/5/19	92-79	W	DNP	DNP
VIRGINIA TECH	1/9/19	49-52	L	DNP	DNP
at Syracuse	1/12/19	73-59	W	DNP	DNP
at Clemson	1/16/19	60-72	L	DNP	DNP
LOUISVILLE	1/19/19	51-79	L	DNP	DNP
NOTRE DAME	1/22/19	63-61	W	DNP	DNP
at Duke	1/26/19	53-66	L	DNP	DNP
NORTH CAROLINA	1/29/19	54-77	L	DNP	DNP
at Florida State	2/2/19	49-59	L	0-0-0	DNP
CLEMSON	2/6/19	42-65	L	DNP	DNP
at Notre Dame	2/10/19	59-69	L	DNP	DNP
at Virginia Tech	2/13/19	68-76	L	DNP	DNP
FLORÎDA STATE	2/16/19	47-69	L	DNP	DNP
PITTSBURGH	2/20/19	73-65	W	DNP	DNP
at Miami	2/23/19	65-80	L	DNP	DNP
at Virginia	2/27/19	51-81	L	DNP	DNP
BOSTON COLLEGE	3/3/19	81-78	W	DNP	DNP
at NC State	3/6/19	63-61	W	DNP	DNP
vs Notre Dame	3/12/19	71-78	L	DNP	DNP

# 2018-19 Georgia Tech Basketball Georgia Tech Team Game-by-Game Comparison (as of Mar 26, 2019) All games

Opponent	1st 2	2nd	Score	Mar	Total FG	FG Pct	3-Pointers	3FG Pct	Free Throws	FT Pct	Rebo	unds	Assist	T/Over	Block	Steal	Fouls
LAMAR	44/22 4	4/47	88-69	+19	32-63/23-60	.508/.383	12-30/5-16	.400/.313	12-21/18-33	.571/.545	35/38	(3)	26/13	15/19	8/0	10/11	24/20
Tennessee	25/33 2	8/33	53-66	(13)	16-58/19-48	.276/.396	3-19/4-12	.158/.333	18-21/24-38	.857/.632	37/44	(7)	5/12	14/13	2/4	6/6	30/19
EAST CAROLINA	40/24 3	9/30	79-54	+25	26-53/21-59	.491/.356	9-17/2-17	.529/.118	18-25/10-19	.720/.526	37/37	-	12/7	18/21	5/4	13/8	17/22
UTRGV	42/11 3	0/33	72-44	+28	22-51/12-53	.431/.226	6-21/4-22	.286/.182	22-35/16-33	.629/.485	42/41	+1	16/10	11/16	6/1	12/5	21/26
PRAIRIE VIEW	26/27 3	9/27	65-54	+11	24-51/18-48	.471/.375	4-17/5-18	.235/.278	13-20/13-16	.650/.813	31/29	+2	14/8	11/15	4/0	4/5	17/19
Northwestern	20/40 4	1/27	61-67	(6)	20-53/23-54	.377/.426	4-12/7-20	.333/.350	17-24/14-21	.708/.667	33/34	(1)	8/16	14/15	6/4	9/9	21/21
St. John's	38/29 3	5/47	73-76	(3)	24-53/22-58	.453/.379	4-21/5-19	.190/.263	21-24/27-35	.875/.771	35/30	+5	12/8	16/5	5/0	4/6	25/22
FLORIDA A&M	36/13 3	7/27	73-40	+33	25-46/16-46	.543/.348	6-15/2-11	.400/.182	17-22/6-11	.773/.545	31/26	+5	13/6	18/25	7/1	12/11	14/21
GARDNER-WEBB	38/45 3	1/34	69-79	(10)	28-63/31-59	.444/.525	6-23/6-15	.261/.400	7-10/11-15	.700/.733	34/33	+1	13/19	12/9	4/1	5/7	15/10
Arkansas	31/32 3	8/33	69-65	+4	25-55/24-63	.455/.381	5-17/10-32	.294/.313	14-20/7-9	.700/.778	43/31	+12	14/16	20/16	6/6	8/7	16/17
GEORGIA	19/29 4	0/41	59-70	(11)	21-65/25-55	.323/.455	3-16/5-18	.188/.278	14-20/15-18	.700/.833	34/41	(7)	9/16	13/16	4/10	4/7	16/20
KENNESAW STATE	49/23 3	8/34	87-57	+30	35-62/21-51	.565/.412	8-22/6-18	.364/.333	9-10/9-14	.900/.643	33/20	+13	29/17	12/19	4/2	10/4	16/12
USC UPSTATE	33/25 4	6/38	79-63	+16	29-50/20-65	.580/.308	5-16/7-31	.313/.226	16-23/16-26	.696/.615	35/37	(2)	22/12	16/10	7/1	3/10	18/20
WAKE FOREST	33/28 5	9/51	92-79	+13	29-52/27-68	.558/.397	6-20/9-22	.300/.409	28-34/16-22	.824/.727	32/33	(1)	20/10	12/13	8/2	11/6	19/23
VIRGINIA TECH	24/29 2	5/23	49-52	(3)	17-38/17-57	.447/.298	6-16/5-27	.375/.185	9-16/13-19	.563/.684	32/35	(3)	12/12	18/9	4/2	5/3	22/15
Syracuse	27/26 4	6/33	73-59	+14	25-42/18-57	.595/.316	6-12/7-33	.500/.212	17-27/16-21	.630/.762	32/32	-	16/13	22/19	4/4	15/10	17/19
Clemson	30/35 3	0/37	60-72	(12)	21-44/27-53	.477/.509	4-11/7-16	.364/.438	14-21/11-14	.667/.786	25/30	(5)	7/13	13/10	7/2	6/5	17/18
LOUISVILLE	16/43 3	5/36	51-79	(28)	19-50/31-66	.380/.470	1-10/7-24	.100/.292	12-24/10-14	.500/.714	33/43	(10)	13/21	17/11	6/2	6/5	17/22
NOTRE DAME	28/30 3	5/31	63-61	+2	24-52/21-65	.462/.323	5-19/7-30	.263/.233	10-15/12-15	.667/.800	34/40	(6)	11/15	14/13	2/4	8/9	15/12
Duke	29/27 2	4/39	53-66	(13)	24-58/24-58	.414/.414	3-10/2-21	.300/.095	2-6/16-19	.333/.842	34/38	(4)	11/14	19/13	3/7	10/13	17/13
NORTH CAROLINA	24/31 3	0/46	54-77	(23)	21-60/29-61	.350/.475	2-16/13-27	.125/.481	10-13/6-11	.769/.545	34/39	(5)	15/21	16/15	7/2	8/10	12/13
Florida State	27/33 2	2/26	49-59	(10)	17-60/16-46	.283/.348	3-21/4-16	.143/.250	12-14/23-30	.857/.767	37/39	(2)	5/10	14/14	2/5	3/5	23/19
CLEMSON	24/33 1	8/32	42-65	(23)	13-43/27-55	.302/.491	4-12/6-17	.333/.353	12-16/5-10	.750/.500	24/39	(15)	8/17	16/12	8/7	6/7	11/15
Notre Dame	25/24 3	4/45	59-69	(10)	22-54/21-64	.407/.328	7-23/6-27	.304/.222	8-13/21-25	.615/.840	39/45	(6)	13/12	14/8	7/2	7/8	17/14
Virginia Tech	30/27 3	8/49	68-76	(8)	23-53/25-53	.434/.472	11-27/13-30	.407/.433	11-13/13-18	.846/.722	31/26	+5	15/20	13/9	4/3	2/7	14/16
FLORIDA STATE	23/34 2	4/35	47-69	(22)	16-59/25-64	.271/.391	8-23/9-30	.348/.300	7-11/10-14	.636/.714	38/50	(12)	9/17	14/14	3/6	7/7	10/17
PITTSBURGH	34/27 3	9/38	73-65	+8	24-48/19-57	.500/.333	7-19/7-20	.368/.350	18-24/20-38	.750/.526	34/36	(2)	13/12	13/8	12/1	4/8	24/20
Miami	23/39 4	2/41	65-80	(15)	25-58/27-58	.431/.466	7-21/9-25	.333/.360	8-12/17-19	.667/.895	33/35	(2)	13/20	16/11	3/4	6/10	18/16
Virginia	22/41 2	9/40	51-81	(30)	21-56/30-54	.375/.556	5-17/9-17	.294/.529	4-7/12-17	.571/.706	21/41	(20)	7/17	7/8	3/5	4/3	13/9
BOSTON COLLEGE	40/33 3	0/37	81-78	+3	31-61/32-66	.508/.485	8-25/3-17	.320/.176	11-20/11-15	.550/.733	35/37	(2)	19/20	9/8	3/6	4/5	18/18
NC State	28/33 3	5/28	63-61	+2	25-43/22-69	.581/.319	1-5/8-35	.200/.229	12-20/9-11	.600/.818	35/36	(1)	17/12	16/8	7/5	5/5	9/17
Notre Dame	32/52 3	9/26	71-78	(7)	31-60/27-57	.517/.474	7-20/8-14	.350/.571	2-7/16-23	.286/.696	28/37	(9)	16/16	6/7	5/5	4/3	17/10

Note: Game totals are displayed in the format TEAM/OPPONENT for each category