

GEORGIA TECH BASKETBALL 2018-19

AGC Champions 1985, 1990, 1993 • Final Four 1990, 2004 • 16 NGAA Tournament appearances

2018-19 Schedule/Results

	710 15 Contourie/11c	Jourto
N3	FLORIDA TECH (exhibition)	W, 87-36
N9	LAMAR	W, 88-69
N13	at Tennessee (5/6)	L, 53-66
N16	EAST CAROLINA	W, 79-54
N21	UT RIO GRANDE VALLEY	W, 72-44
N23	PRAIRIE VIEW A&M	W, 65-54
N28	at Northwestern+	L, 61-67
D1	vs. St. John's [Miami, Fla.]# (rv)	L, 73-76
D9	FLORIDA A&M	W, 73-40
D17	GARDNER-WEBB	L, 69-79
D19	at Arkansas	W, 69-65
D22	GEORGIA	L, 59-70
D28	KENNESAW STATE	W, 87-57
J2	USC UPSTATE	W, 79-63
J5	WAKE FOREST	W, 92-79
J9	VIRGINIA TECH (9/7)	L, 49-52
J12	at Syracuse	W, 73-59
J16	at Clemson	L, 60-72
J19	LOUISVILLE (rv)	L, 51-79
J22	NOTRE DAME	W, 63-61
J26	at Duke (2/2)	L, 53-66
J29	NORTH CAROLINA (9/10)	L, 54-77
F2	at Florida State (25/rv)	L, 49-59
F6	CLEMSON	L, 42-65
F10	at Notre Dame	L, 59-69
F13	at Virginia Tech (22/16)	L, 68-76
F16	FLORIDA STATE (17/19)	L, 47-69
F20	PITTSBURGH	W, 73-65
F23	at Miami	L, 65-80
F27	at Virginia (2/2)	L, 51-81
МЗ	BOSTON COLLEGE	W, 81-78 (ot)
M6	at NC State	9 p.m.
M12	ACC Tournament (Charlotte, N.C.	.)
	Big Ten Challenge; #Hoophall Miami Invitational	(Miami, Fla.)
	s Eastern; home games in ALL CAPS A) - rankings in AP/coaches polls at time of gan	ne.
	rankings for upcoming games (rv=receiving vol	

TELEVISION: **RSN/Fox Sports South**

Play-by-play	Wes Durham
Analyst	Mike Gminski

RADIO: Learfield IMG College/680 the Fan

Play-by-play	Andy Demetra
Analyst	Randy Waters
Engineer	Miller Pope
In Atlanta	680 AM, 93.7 FM
Satellite	XM 387, Internet 978
Online	GT Gameday App, Ramblinwreck.com
Tuneln	buzz.gt/LiveTuneIn

COMMUNICATIONS

GTMBB	contact	Mike Stamus
Phone	404-894-5446 (ofc)	, 404-218-9723 (cell)
E-mail	mstamus	@athletics.gatech.edu

SOCIAL MEDIA: #TogetherWeSwarm

Official Twitter/in-game updates	@GTMBB
Coach Josh Pastner	@GTJoshPastner
Facebook	gtmensbasketball
Instagram	gtmensbasketball

GEORGIA TECH (13-17, 5-12 ACC) vs. **NC STATE** (20-9, 8-8 ACC)

GAME 31 • March 6, 2019 • 9 p.m. • PNC Arena • Raleigh, N.C.

About Wednesday's Game

Closing out its regular-season schedule on the road, Georgia Tech visits NC State Wednesday evening for a 9 p.m. regionally-televised Atlantic Coast Conference basketball game at PNC Arena in Raleigh, N.C.

Tech (13-17, 5-12 ACC), in its third season under head coach Josh Pastner, returned to the win column Sunday night with an 81-78 overtime victory over Boston College, the team immediately ahead of Tech in the ACC standings, in the Yellow Jackets' home finale. The Jackets sit alone in 11th place in the standings, a half-game behind the Eagles and a half-game ahead of Miami and Wake Forest. Tech, 2-9 on the road this season, is looking for its second conference win on the road, having beaten Syracuse back on Jan. 12.

NC State (20-9, 8-8 ACC), in its second season under head coach Kevin Keatts, is looking to bolster its NCAA Tournament chances and secure a .500 conference record. The Wolfpack sit in eighth place in the ACC with a road game remaining at Boston College this weekend. NC State, 5-2 at home in the ACC, has won four of its last six games.

Wednesday's game will be broadcast live on the ACC's Regional Sports Network (Fox Sports South in Georgia) and will be streamed live through the ESPN app. Radio coverage is provided on the Georgia Tech IMG Sports Network, airing in Atlanta on 680 AM and 93.7 FM the Fan. The Tech broadcast is available on satellite radio (XM ch. 387, internet ch. 978).

ROSTER AT-A-GLANCE (#indicates last name

Event/Site		Raleigh, N.C.
Venue		PNC Arena (19,700)
Series vs. NC State		Tech trails, 40-57
On the road		Tech trails 11-31
Last meeting	Tech won 78-	-75 (3/1/18 in Atlanta)
GEORGIA TECH	I YELLOW JA	CKETS
2018-19 rankings (AF	//coaches/NET)	nr nr 129
2018-19 record	13-17 (11-7 home,	2-9 away, 0-1 neutral)
Head coach	Josh P	astner (Arizona, 1997)
Career record/at GT	214-125 (10t	h yr) 47-52 (3rd yr)
Pastner vs. NC State		2-1
Next Game	March	12 in ACC Tournament
NC STATE WOI	LFPACK	
2018-19 rankings (AF	//coaches/NET)	nr nr 31
2018-19 record	20-9 (15-3 home,	3-6 away, 2-0 neutral)
Head coach	Kevin k	(eatts (Marshall, 2011)
Career record/at NCSU	113-49 (5	ith yr) 60-29 (2nd yr)
Keatts vs. Georgia Tech	1	0-1
Next Game	Mari	ch 9 at Boston College

4	Brandon Alston
10	Jose Alvarado#
1	James Banks III#
3	Evan Cole
0	Michael Devoe#
34	Abdoulaye Gueye F 6-9213 r-Sr Dakar, Senegal
13	Curtis Haywood II#
11	Evan Jester
45	Shaheed Medlock G 6-5196Jr
12	Khalid Moore
24	Sylvester Ogbonda C 6-10239r-Jr Port Harcourt, Nigeria
2	Shembari Phillips
55	Malachi Rice
35	Kristian Sjolund
5	Moses Wright# F 6-9210So Raleigh, N.C

> Started 19 games, 4 double-digit scoring games, double-figures twice last 3g - 11.7 ppg, 3.2 rpg, 17-29 FG



Tech Team Statistics						
Category	2018-19	#ACC	*NCAA			
Scoring offense	65.2	15	328			
Scoring defense	66.4	5	51			
Scoring margin	-1.1	14	238			
Field goal pct.	.434	11	235			
Field goal pct. def.	.402	4	20			
3-pt FG pct.	.307	15	333			
3-pt FG made	5.6	15	334			
3-pt FG pct. def.	.295	3	7			
3-pt FG allowed	6.4					
Free throw pct.	.697	12	201			
FT made	13.0	10	196			
Rebound average	33.6	13	275			
Rebound margin	-2.4	13	281			
O-Reb per game	8.4	15	295			
D-Reb per game	25.2	9	177			
Assists per game	13.3	7	187			
Assist/TO ratio	0.9	13	268			
Turnover margin	-1.4	14	280			
Turnovers per game	14.6	15	297			
Turnovers forced	13.1	10	178			
Blocks per game	5.1	2	10			
Steals per game	7.1	6	89			
Personal fouls per game	e 17.8	12	180			
#ACC rankings through games of March 3 "NCAA rankings (352 teams ranked) through games of March 3						

Games Started

Player	Consec.	2018-19	Career	Conf.		
Brandon Alston	0	5	34	22		
Jose Alvarado	12	28	52	28		
James Banks III	24	24	24	17		
Evan Cole	0	3	10	7		
Michael Devoe	21	21	21	17		
Abdoulaye Gueye	0	13	39	21		
Curtis Haywood II	1	19	26	10		
Khalid Moore	0	8	8	4		
Sylvester Ogbonda	a 0	0	0	0		
Shembari Phillips	0	6	30	11		
Kristian Sjolund	0	3	3	3		
Moses Wright	5	18	28	11		
*includes starts at previous school						
Career ACC includes AC	Career ACC includes ACC Tournament starts					

Non-Conference Breakdown

Team	Conf.	Record	Conf.	NET	Result		
Arkansas	SEC	15-14	6-10	73	W, 69-65		
East Carolina	AAC	10-18	3-13	253	W, 79-54		
Florida A&M	MEAC	11-19	8-7	320	W, 73-40		
Gardner-Webb	Big South	20-11	10-6	196	L, 69-79		
Georgia	SEC	11-18	2-14	102	L, 59-70		
Kennesaw State	A-Sun	6-25	3-13	341	W, 87-57		
Lamar	Southland	18-12	11-6	218	W, 88-69		
Northwestern	Big Ten	12-17	3-15	95	L, 61-67		
Prairie View A&M+	SWAC	16-12	14-1	229	W, 65-54		
St. John's	Big East	20-10	8-9	61	L, 73-76		
Tennessee+	SEC	26-3	14-2	4	L, 53-66		
USC Upstate	Big South	6-25	1-15	342	W, 79-63		
UTRGV WAC 18-14 9-6 17				170	W, 72-44		
GT strength of schedule rank (overall): 61							

GT strength of schedule rank (non-conference): 263

NET through games of March 3

+first place in conference standings

Starting Lineup

- Bye, bye Georgia Tech's regular season concludes with Wednesday night's game; the Yellow Jackets have their scheduled bye this weekend as they wait to learn their opening round tip time and opponent in the ACC Tournament.
- Tuesday's child Only three games separate the bottom six teams in the ACC standings, with Boston College leading that group at 5-11, followed by Tech at 5-12, Miami and Wake Forest at 4-12, Notre Dame at 3-13 and Pittsburgh at 2-14. The Yellow Jackets own tiebreakers over every team in that group except Miami.
- Stacked Seven ACC teams rank among the top 40 in KenPom.com's offensive efficiency rankings (NC State is No. 26), and nine ACC teams rank among the top 40 in defensive efficiency. Four of those teams are ranked in the top 20 of both categories
- Outpost In an attempt to invigorate its offense, Georgia Tech returned to a one-post starting alignment for its last six games, with James Banks III starting in the middle with four perimeter players. It has helped produce the Yellow Jackets' four highest point totals since Jan. 12 and three of its best shooting efforts since Jan. 22. Tech has averaged 64.2 points and hit on 34.8 percent of its three-point shots in its last six games, compared to 53.9 points and 23.8 percent on threes in the previous eight games.
- 50 (per) Cent Tech has shot 50 percent or better in eight games this season, three during conference play, after connecting on 50.8 percent against Boston College. The Jackets shot 50 percent in six games last season (three ACC games), and five times (once in ACC play) in 2016-17.
- Hola again Jose Alvarado has scored 99 points in Tech's last five games (19.8 ppg), including a career-high 29 against Pittsburgh. In those five games, he has hit 32-of-63 from the floor, 12-of-28 from three-point range.
- I'll be there for you Jose Alvarado has played the full 40 minutes three times in Tech's last seven games, (Notre Dame, Pittsburgh and Miami). The sophomore has logged 12 complete games in his career, four this season. He played 44:17 of a possible 45 minutes in Sunday's OT win over Boston College.
- Wholly Moses Moses Wright arrives in his hometown for the first time as a Yellow Jacket playing the best basketball of his career. He has reached double figures in two of his last three games (19 vs. Miami, 10 vs. Boston College) and averaged 8.5 points and 4.3 rebounds in his last six games (he had scored just six points in the five games prior to that).
- Crack that whip Michael Devoe is 28-for-59 from three-point range in Tech's last 13 games. He had gone 12-for-43 in the first 17 games of the season.
- The Bank is open James Banks has scored 29 points (12-of-18 FG) and grabbed 16 rebounds in his last two names.
- Tech tribunal Alvarado, Devoe and Banks have each scored in double figures in the same game six times this season, and Tech has won four of those games. They combined for 45 of 69 points at Arkansas, 49 of 92 against Wake Forest, 43 of 63 in the first meeting against Notre Dame, and 59 of 81 against Boston College.
- Three's the charm Tech has averaged 7.6 threes and shot 34.2 percent from beyond the arc in its last seven games. In the five games before that, the Jackets shot 14-for-96 (14.6 pct.) from bonus range.
- Guard your yard Georgia Tech ranks No. 8 in the ACC in scoring defense (69.8 ppg), No. 6 in field goal percentage defense (41.5 pct.) and No. 4 in three-point percentage defense (30.8 pct.) against conference opponents. Those rankings have dropped precipitously over the last six games as Tech has altered its playing rotations to emphasize offense.
- Below average Georgia Tech has faced three of the nation's top 10 teams in offensive efficiency as ranked by KenPom.com - Tennessee (2), Duke (3) and Virginia Tech (9) and held them to an average of 61.3 points. Each posted their lowest efficiency rating of the season against the Jackets. North

Series vs. NC State (40-57)

Home: 23-18, Away: 11-31, Neutral: 6-8	8
All Home Games: 23-18	
At McCamish Pavilion: 1-3	Ī
At AMC: 19-14	
At The Omni: 1-0	
At Philips Arena: 0-1	
In Atlanta: 23-18	
All Road Games: 10-31	
At Reynolds Coliseum: 7-18	
At PNC Arena: 4-11	
As ACC members: 32-43	
In the ACC Tournament: 3-3	
All Neutral Games: 6-8	
As SIC members: 1-2	
Under Whack Hyder: 5-7	
Under Dwane Morrison: 1-7	
Under Bobby Cremins: 20-22	
Under Paul Hewitt: 8-12	
Under Brian Gregory: 2-5	
Under Josh Pastner: 2-1	
Vs. Kevin Keatts: 1-0	
Longest Winning Streak: 7 games (1994-97)	
Longest Losing Streak: 9 games (1977-83)	
Most Points Scored: 102 on 1-14-1967	
Fewest Points Scored: 12 on 2-16-1925	
Most Points Allowed: 118 on 2-10-1973	
Fewest Points Allowed: 22 on 1-22-1926	
Largest Margin of Victory: 27 on 12-19-1959	

Recent Series Results

Largest Margin of Defeat: 44 on 2-8-1974

Date	GT rank	Opp rank Site.		Score
1-16-01		a	L	60- 72
2-17-01		h	W	69- 54
1-19-02		a	L	71- 84
2-20-02		h	W	65- 59
1-11-03		h	W	85- 61
2-12-03		a	L	57- 63
		n3	L	65- 71
1-24-04	11/13	a	L	72- 76
		14/19h	L	69- 79
1-16-05	8/8	a	L	68- 76
2-13-05		h	L	51- 53
1-14-06		a	L	78- 87
2-12-06		h	W	71- 68
2-6-07		h	W	74- 65
1-23-08		a	W	77- 74
1-17-09 (ot)		a	L	71- 76
		h	L	65- 86
2-6-10	21/19	h	W	73- 71
3-13-10		n3	W	57- 54
2-26-11		a	L	74- 79
1-11-12		a	W	82- 71
2-9-12		h12	L	52- 61
1-9-13		a	L	70- 83
3-3-13		h14	L	57- 70
		a	L	78- 80
1-31-15 (ot)		h14	L	80- 81
1-27-16		a	W	90- 83
1-15-17		a	W	86- 76
2-21-17		h14	L	69- 71
		h14		
n3-ACC Tournamei Atlanta, Ga.	nt (Greensboro	[N.C.] Coliseum); h12	2-Phi	hilips Arena,



Just Georgia Tech, please...

The Georgia Institute of Technology is the official title, but Georgia Tech will work fine, or just Tech (unless you're in Virginia or Texas). We would appreciate it if you would use our name in those ways. Georgia Tech University is incorrect. Thank you.

Georgia Tech Quick Facts

Official Name: Georgia Institute of Technology Location: Atlanta, Ga. Enrollment: 29,000 Founded: 1885 Colors: Old Gold and White Nickname: Yellow Jackets, Ramblin' Wreck Mascot: Buzz (Yellow Jacket) Fight Songs: Ramblin' Wreck, White and Gold Conference: Atlantic Coast (ACC) Home Arena: McCamish Pavilion (capacity 8,600) President: Dr. G.P. "Bud" Peterson Director of Athletics: Todd Stansbury Faculty Rep. for Athletics: Dr. Charles L. Isbell, Jr Head Coach: Josh Pastner (Arizona, 1997) Record at Tech: 47-52 (3rd season) Overall: 214-125 (10th season) ACC Regular Season: 19-34 ACC Tournament: 0-2

Assistant Coaches:

NCAA Tournament: 2-4

Eric Reveno (Stanford, 1989), 3rd season Julian Swartz (Carroll College, 2005), 3rd season Anthony Wilkins (Kent State, 2013), 1st season

Dir. of Player Personnel: Mario West (Georgia Tech, 2007)
Director of Operations: Tyler Benson (St. Bonaventure, 2009)
Director of Scouting: Hayden Sheridan (Arizona, 2016)
Player Development Coach: Dan Taylor (Franklin Pierce, 2002)
Athletic Trainer: Richard Stewart (Salisbury, 2005)

Basketball History 104th season: 1st game, Feb. 17, 1906 vs. Auburn All-time Record: 1,375-1,243 Winning/Losing/.500 Seasons: 53 / 46 / 4 NCAA Appearances (16): 23-16 record 1960, 1985, 1986, 1987, 1988, 1989, 1990, 1991, 1992, 1993, 1996, 2001, 2004, 2005, 2007, 2010 Final Fours (2): 1990, 2004 NIT Appearances (9): 14-9 record 1971, 1984, 1994, 1998, 1999, 2003, 2016, 2017 ACC Championships (3): 1985, 1990, 1993 ACC Regular-Season Titles (2): 1985 (tie), 1996 ACC Regular-Season Record (40th season): -378 (174-142 home, 79-236 road) ACC Tournament Record: 26-36 SEC Championships (1): 1938 SEC Regular-Season Titles (1): 193 SEC Regular-Season Record (1932-64): 201-207 Metro Conference Regular-Season Record (1975-78): 9-10 Metro Conference Tournament Record: 4-3 Record at McCamish Pavilion: 83-44 (6th season) Record at Alexander Memorial Coliseum: 556-194 (55 seasons, 1956-2011) Record at Philips Arena: 7-11 Record at Arena at Gwinnett Center: 4-1 Record at Georgia Dome: 9-5 All-Time Head Coaches: 14 ACC Head Coaches: 5 All-America Selections: 14 (12 players) Consensus All-Americans: 2 First-Team All-Americans: 5 National Players of the Year: All-ACC Selections: 52 times (31 players) ACC Players of the Year: 2

ACC Rookies of the Year: 11

ACC Tournament MVPs: 3

ACC All-Freshman Team: 15

ACC Coaches of the Year: 5 (3 coaches)

Carolina is No. 7, and the Jackets held the Tar Heels to their fourth-lowest rating of the season. Tech held Florida State (28th) to two of its three lowest efficiency ratings of the season.

- Youts are served Georgia Tech's seven freshmen and sophomores have played 67.6 percent of the minutes for Tech in ACC games.
- Going deep Georgia Tech has deployed 12 different starting lineups this season. Eleven players have started three or more games, and 10 have started at least one ACC game.
- Longer bench Tech's reserves have played 33.7 percent of available minutes, No. 90 in the nation according to KenPom.com (national average is 30.7 pct.).

Series Notes vs. NC State

- NC State has a 57-40 lead in the overall series which dates back to 1925. Georgia Tech has won three of the last four meetings, including 78-75 victory last March 1 at McCamish Pavilion in the teams' only regular-season meeting of 2017-18.
- The Jackets are 11-31 against NC State in Raleigh, including a 4-11 mark at PNC Arena. However, the Yellow Jackets have won their last two games there, a 90-83 win on Jan. 27, 2016 and an 86-76 decision on Jan. 15, 2017, Josh Pastner's first ACC road win at Tech's head coach.
- Pastner is 2-1 against NC State, and NC State coach Kevin Keatts is 0-1 against Tech.
- Twenty of the last 24 meetings in the series have been decided by 10 points or less, with three of those decided in overtime.
- Tech is 23-18 against the Wolfpack in Atlanta, including one home-court meeting that was played at the Omni in 1986 and one at Philips Arena in 2012. NC State had won all three games played at McCamish Pavilion before Tech's victory on March 1, 2018.
- Since it joined the ACC, Tech is 32-43 against NC State, including regular-season and tournament.
- Tech is 3-3 against NC State in ACC Tournament games, the last meeting occurring in 2003 in a 71-65 Wolfpack victory in Greensboro. The Jackets won first-round games in 1996 in Greensboro (88-73) and 1990 in Charlotte (76-67).

Last Game - Tech Downs Boston College

Sophomore Jose Alvarado and freshman Michael Devoe combined to score 41 points, including eight of Georgia Tech's 11 in overtime, to lead the Yellow Jackets to a 81-78 OT win over Boston College on Sunday night at McCamish Pavilion.

Alvarado led all scorers with 21 points while Devoe added 20 in the overtime triumph. James Banks (18 points) and Moses Wright (10) rounded out four scorers in double-figures for the Yellow Jackets. The foursome combined to make 27-of-49 field-goal attempts (55.1 percent).

Tech led by as many as nine points before Boston College (14-14, 5-11 ACC) rallied to force overtime. However, the Jackets never trailed in overtime, thanks in large part to Devoe, who made a layup early in the period that gave Tech a four-point lead and a three-pointer with 1:19 left on the overtime clock that stretched the advantage to five.

Following the Trends

- For the last six games (beginning Feb. 13 at Virginia Tech), Georgia Tech has started out in a 4-out, 1-in alignment, moving Abdoulaye Gueye to the bench in favor of a pair of smaller wings along with guards Jose Alvarado and Michael Devoe and post man James Banks III. Brandon Alston and Curtis Haywood II started at Virginia Tech, giving way to Moses Wright and Kristian Sjolund for the next four games, with Wright and Haywood occupying those positions against Boston College.
- Haywood and Wright have started 19 games each this season. Devoe, a freshman, has started Tech's last 21 games, Banks has started the last 24 games in the post, and Alvarado has started 28 games.
 - No Yellow Jacket has started every game this season,

Last Season vs. NC State

Georgia Tech 78, NC State 75 March 1, 2018 • McCamish Pavilion

Tadric Jackson scored 22 points, Ben Lammers added 20, including eight straight late in the game, and Georgia Tech beat N.C. State 78-75 to end its sevengame losing streak.

Georgia Tech had lost 11 of 12 before taking its first win since beating Syracuse on Jan. 31.

Josh Okogie had 18 points for Georgia Tech, including a 3-pointer for a 78-72 lead. Braxton Beverly cut the lead to three points with a 3-pointer but missed two 3s on the Wolfpack's final possession.

N.C. State had its four-game winning streak end.

Allerik Freeman scored 19 points, including 14 in the second half, to lead the Wolfpack. Omer Yurtseven had 17 points and nine rebounds.

N.C. State took its last lead at 72-71 on a jumper by Torin Dorn, who had 18 points. Lammers answered with a basket and added a layup on Georgia Tech's next possession for a 75-72 lead, giving him eight straight points for the Yellow Jackets.

Yurtseven blocked a shot by Okogie on Georgia Tech's first possession, and the Wolfpack scored the game's first seven points. A 3-pointer by Okogie pulled Georgia Tech to within one point at 24-23. Yurtseven answered with back-to-back baskets, followed by a layup by Freeman, as N.C. State stretched the lead back to seven points.

Georgia Tech pulled even at 55-all on a layup by Brandon Alston and took its first lead on Alston's 3-pointer on the Yellow Jackets' next possession.

NC STATE (20-10, 10-7 ACC)

Player	FG-A	3P-A	FT-A	Reb	PF	Pts	Α	T0	Bk	S	MIN
Yurtseven*	7-16	1-1	2-4	9	2	17	1	0	1	0	35
Dom*	7-15	0-2	4-4	7	3	18	2	0	0	1	29
Beverly*	5-8	3-5	0-0	2	3	13	6	1	0	1	37
Johnson*	2-5	0-1	0-0	1	3	4	5	5	0	1	18
Freeman*	7-16	3-4	2-2	0	2	19	1	4	0	2	40
Abu	1-3	0-0	0-0	3	3	2	0	1	0	0	11
Freeman	0-1	0-0	0-0	1	1	0	0	0	0	1	5
Batts	0-0	0-0	0-0	1	0	0	0	0	0	0	4
Hunt	0-1	0-1	2-2	2	1	2	0	0	0	1	21
Totals	29-65	7-14	10-12	35	19	75	15	11	1	7	200
FG% 1st	Half: 14-	35 40.	0% 2nd	Half:	15-3	30 50	.0%	Gá	ame:	44.	6%
3FG% 1st	Half: 3-6	50.0%	5 2nd	Half:	4-8	50.09	6	Gá	ame:	50.	0%
FT% 1st	Half: 7-9	77.8%	5 2nd	Half:	3-3	100%	,	Gá	ame:	83.	3%

GEORGIA TECH (12-18, 5-12 ACC)

Player	FG-A	3P-A	FI-A	Reb	PF	Pts	Α	10	Bk	S	MIN
Cole*	3-5	0-0	1-4	5	3	7	0	1	1	0	31
Wright*	1-9	0-3	2-4	4	2	4	1	4	2	0	23
Lammers*	9-13	0-0	2-2	9	3	20	7	1	2	4	38
Jackson*	10-19	2-4	0-0	5	2	22	5	3	1	1	39
Okogie*	6-11	3-4	3-6	6	0	18	2	5	0	1	40-
Alston	3-4	1-1	0-1	1	0	7	3	0	0	0	27
Gueye	0-1	0-0	0-0	0	0	0	0	0	1	0	2
Totals	32-62	6-12	8-17	34	10	78	18	14	7	6	200
FG% 1st	Half: 12	-30 40.	0% 2nd	Half:	20-3	32 62.	5%	Gá	ame:	51.	6%
3FG% 1st	Half: 3-7	42.9%	2nc	Half:	3-51	60.09	6	Gá	ame:	50.	0%
FT% 1st	Half: 4-1	1 36.4	% 2nd	Half:	4-61	66.79	6	Gá	ame:	47.	1%

Score by Periods	1st	2nd	Total
NC State	38	37	75
Georgia Tech	31	47	78

Officials: Roger Ayers, Ed Corbett, Ted Valentine

Technical fouls: NC State-Dorn, Torin; TEAM. Georgia Tech-None.

Attendance: 6907

Points in the paint-ST 36,GT 46. Points off turnovers-ST 13,GT 12. 2nd chance points-ST 14,GT 11. Fast break points-ST 9,GT 12.

Bench points-ST 4,GT 7. Score tied-3 times. Lead changed-11 times.

Last FG-ST 2nd-00:24, GT 2nd-00:37.

Largest lead-ST by 9 1st-03:31, GT by 6 2nd-00:37.

ST led for 30:26. GT led for 07:38. Game was tied for 01:36.



	0010 10	0.10
At home	2018-19 11-7	40-17
On the road	2-9	6-28
At neutral sites	0-1	1-4
		2-10
Vs. top-10 opponents	0-5	
Vs. top-25 opponents	0-8	5-18
Vs. teams over .500	7-16	26-44
Vs. teams under .500	5-1	18-5
Vs. teams at .500 While in the top 25	1-0 0-0	2-2
Willie III ale top 20	0 0	
In November	4-2	12-4
In December	3-3	10-11
In January	4-5	13-10
In February	1-7	5-19
In March/April	1-0	7-4
Wearing white uniforms	9-8	38-18
Wearing gold uniforms	2-5	7-20
Wearing navy uniforms	1-4	3-12
Wearing black uniforms	0-0	0-0
Game is decided by 5 pts./fewer or OT	3-2	10-11
Game is decided by 10/fewer or OT	4-7	21-20
Leading at the half	10-4	37-12
Trailing at the half	3-13	9-39
Tied at the half	0-0	1-(
Leading with 5:00 to play	11-1	42-0
Trailing with 5:00 to play	1-16	3-48
Tied with 5:00 to play	1-0	1-(
In overtime games	1-0	2-1
After a bye in the ACC schedule	1-0	1-1
Tech scores 100 or more points	0-0	0-0
Tech scores 70 or more points	10-1	32-7
Tech scores fewer than 70 points	3-16	15-45
Opponent scores 100 or more points	0-0	0-1
Opponent scores 70 or more	2-9	8-28
Opponent scores fewer than 70	11-8	41-2
Opponent scores fewer than 50	2-0	3-(
Tech shoots 50 pct. or better	8-0	15-4
Opponent shoots 50 pct. or better	0-3	1-11
Opponent shoots under 40 pct.	10-6	34-10
Tech has a higher FG% than opponent	12-3	46-10
Tech has a lower FG% than opponent	1-13	1-40
FG percentage is even	0-1	0-2
Took hoo more 2. point ECs	6.0	11 1/
Tech has more 3-point FGs Tech has fewer 3-point FGs	6-3 6-13	11-10 33-30
3-point FGs are even	1-1	4-1
o point i do de ovoir		
Tech attempts more FT than opponent	8-6	38-16
Tech attempts fewer FT than opponent	4-11	7-3
Free throw attempts are even	1-0	2-4
Tash sutrahaunda annanant	6.2	25.17
Tech outrebounds opponent Opponent outrebounds Tech	6-3 4-14	25-12 17-39
Rebounds are even	3-0	5-(
Tech has fewer turnovers than opponent		22-1
Tech has more turnovers than opponent	6-10	22-29
Turnovers are even	0-2	3-6
Tech has more assists than turnovers	7-2	30-14
Committing more fouls	4-9	5-28
Committing fewer fouls	8-7	37-16
Fouls are even	1-1	5-7
TOUID ALO UVOIT	1-1	
4/more Jackets score in double figures	8-1	23-12
A Jacket scores 20 or more	4-6	25-20
A Jacket scores 30 or more	0-0	3-(
Scoring more bench points Scoring fewer bench points	8-9 4-8	23-2

and 10 different players have started three or more games.

- Tech played its first overtime game of the season Sunday against Boston College and first since an 80-72 loss at BC last Feb. 4. The Yellow Jackets are 2-1 in overtime games in three seasons under Josh Pastner (won at VCU 12/7/2016). Tech's last overtime in an ACC game had been an 88-85 win over Clemson in the 2016 ACC Tournament.
- Tech utilized its shortest playing rotation of the season
 – seven players in the win over Boston College. At least eight
 Yellow Jackets, and often nine of 10, had played in every ACC
 game to that point. Freshman Kristian Sjolund, who had started
 four straight games, did not play, nor did senior Brandon Alston
 or sophomore Evan Cole.
- Tech won for the first time this season wearing navy uniforms (had lost to No. 5 Tennessee and No. 2 Duke on the road), and for the first time since Jan. 15, 2017 at NC State.
 Tech is 3-12 when wearing navy uniforms under Josh Pastner.
- Tech posted its highest scoring total (81 vs. Boston College) since the ACC opener against Wake Forest (92-79), and scored 80 or more for the fourth time this season. The Jackets had 70 at the end of regulation, their most in two halves of basketball since Jan. 12 (73-69 win at Syracuse).
- Tech's 31 field goals and 61 attempts against Boston College were season highs in the ACC. Tech has attempted more three-point field goals (25 vs. BC) twice all season.
- Tech 's 40 first-half points were its most in the first half of an ACC game this season, and the fourth-most in any half of a conference game for the Jackets. Tech has led at the half in only six ACC games, and the largest lead has been seven (BC and Pitt).
- Tech matched its season high for second-chance points (15 vs. Arkansas and Georgia) in the first half against Boston College and finished the game with 19, a team high under Josh Pastner.
- Tech, which had averaged more than 15 turnovers per game this season, has held its turnover total under 10 for the last two games, committing a season-low seven turnovers at Virginia (the team's fewest since giving up a season-low six in last season's game at Virginia) and following that with nine against Boston College. The Jackets last committed fewer than 10 turnovers in back-to-back games was last season against Clemson and Syracuse (Jan. 28 and 31, nine in each game).
- Tech has shot 50 percent or better in eight games this season, three during conference play, after connecting on 50.8 percent against Boston College. The Jackets shot 50 percent in six games last season (three ACC games), and five times (once in ACC play) in 2016-17.
- Tech has averaged 7.6 threes and shot 34.2 percent from beyond the arc in its last seven games. In the five games before that, the Jackets shot 14-for-96 (14.6 pct.) from bonus range
- Two fouls in the first half? No problem. Tech ranks No. 1 in the nation, according to KenPom.com, in percentage of firsthalf minutes that Jackets are on the floor with two fouls (64.1 percent). The national average is 21.4 percent.

Personnel Highlights

- Jose Alvarado has led Tech in scoring for five straight games, averaged 19.8 points over that stretch. He has hit 32-of-63 shots from the floor (50.8 percent), 12-for-28 from three-point range (42.9 percent). The 6-foot sophomore scored 17 against Florida State, 29 vs. Pittsburgh, 20 at Miami, 12 at Virginia and 21 against Boston College. Alvarado had scored a total of 25 points, attempting just two free throws, in the six games prior
- Alvarado has scored (32) or assisted (20) on 52 of Tech's 97 field goals in the last five games. In those five games, he also has 23 rebounds and nine steals.
- Alvarado has hit 23-for-31 from the free throw line (74.2 percent) in his last five games after going five straight games without attempting one.
 - Alvarado played more than 44 minutes and committed

Geo	orgia Tech By the Numbers
1	SEC Championships
1	NCAA Post-Graduate Scholar
1	Naismith Award winner
1 2 2 2 2 3 3 5 6 6	Final Four appearances
2	ACC regular-season titles
2	ACC Players of the Year
2	National Freshmen of the Year
3	ACC Championships
3	Years a Member of the Metro Conference
5	First-team All-America players
6	Jersey numbers retired
6	Academic All-Americans
	NCAA Sweet 16 appearances
8 8	Wins over teams ranked No. 1
	NBA lottery picks
12	ACC Rookie of the Year honorees
14	Head coaches in program history
16	NCAA Tournament berths
19	NBA first-round draft picks
25	Total postseason berths (NCAA and NIT)
32	Years a Member of the SEC
39	Years a Member of the ACC
<u>45</u>	Players taken in the NBA Draft
48	Players selected All-ACC

only one turnover against the Eagles. He has just six turnovers over his last seven games.

Weeks ranked in either AP or Coaches Poll

228

- Michael Devoe posted his second 20-point game this season with 20 against Boston College, hitting season highs in field goals made and attempted (8-of-17) and three-pointers made and attempted (4-of-9). The 6-4 freshman has hit a teambest 44.4 percent of his three-point tries, leading the Jackets with 32 threes in conference play.
- Devoe played all 45 minutes against BC, his second complete game this season, and did not commit a turnover for the second time this season (none in 23 minutes vs. Kennesaw State).
- The 41 points combined for **Alvarado and Devoe** (14-for-31 FG, 7-15 3pt, 8 assists, 1 turnover) against Boston College was the highest total between them this season. Each player has scored in double digits in Tech's last three games and combined to score 96 of Tech's 197 points. The BC game marked the first time since March 9, 2016 (ACC Tournament win over Clemson) that two Tech guards each scored 20 or more (Adam Smith and Marcus Georges-Hunt, who did so five times that season).
- James Banks III rebounded from his first scoreless game as a Yellow Jacket with two straight double-figure games, 11 points and seven rebounds at Virginia followed by 18 and nine rebounds against Boston College. He hit 12-of-18 shots from the floor and 5-of-5 from the foul line in the two games.
- Alvarado, Devoe and Banks have each scored in double figures in the same game six times this season, and Tech has won four of those games. They combined for 45 of 69 points at Arkansas, 49 of 92 against Wake Forest, 43 of 63 in the first meeting against Notre Dame, and 59 of 81 against Boston College. The other two games were Georgia (36 of 59) and Virginia (33 of 51).
- Moses Wright has reached double figures in two of his last three games (19 vs. Miami, 10 vs. Boston College) and averaged 8.5 points and 4.3 rebounds in his last six games (he had scored just six points in the five games prior to that). The 6-9 sophomore has connected on 27-of-51 shots (52.9 pct.) from the floor in those six games.
- Curtis Haywood II continued to struggle with his shooting, but was a key cog in Tech's win over Boston College



Season Superlatives

Points	92	WAKE FOREST (1/5/19)
FG made	35	KENNESAW STATE (12/28/18)
FG Attempts	65	GEORGIA (12/22/18)
FG pct.	.595 (25-42)	at Syracuse (1/12/19)
3FG made	12	LAMAR (11/9/18)
3FG attempts	30	LAMAR (11/9/18)
3FG pct.	.529 (9-17)	EAST CAROLINA (11/16/18)
FT made	28	WAKE FOREST (1/5/19)
FT attempts	35	UTRGV (11/21/18)
FT pct.	.900 (9-10)	KENNESAW STATE (12/28/18)
Rebounds	43	at Arkansas (12/19/18)
Assists	29	KENNESAW STATE (12/28/18)
Steals	15	at Syracuse (1/12/19)
Blocks	12	PITTSBURGH (2/20/19)
Turnovers	22	at Syracuse (1/12/19)
Fouls	30	at Tennessee (11/13/18)

Opponent Ga		
Points	81	at Virginia (2/27/19)
FG made	32	BOSTON COLLEGE (3/3/19)
FG attempts	68	WAKE FOREST (1/5/19)
FG pct.	.556 (30-54)	at Virginia (2/27/19)
3FG made	13	at Virginia Tech (2/13/19)
	13	NORTH CAROLINA (1/29/19)
3FG attempts	33	at Syracuse (1/12/19)
3FG pct.	.481 (13-27)	NORTH CAROLINA (1/29/19)
FT made	27	vs St. John's (12/1/18)
FT attempts	38	PITTSBURGH (2/20/19)
	38	at Tennessee (11/13/18)
FT pct.	.895 (17-19)	at Miami (2/23/19)
Rebounds	50	FLORIDA STATE (2/16/19)
Assists	21	NORTH CAROLINA (1/29/19)
	21	LOUISVILLE (1/19/19)
Steals	13	at Duke (1/26/19)
Blocks	10	GEORGIA (12/22/18)
Turnovers	25	FLORIDA A&M (12/9/18)
Fouls	26	UTRGV (11/21/18)

ruuis	20	UINGV (11/21/10)
Georgia Tech	LOWS	
Points	42	CLEMSON (2/6/19)
FG made	13	CLEMSON (2/6/19)
FG attempts	38	VIRGINIA TECH (1/9/19)
FG pct.	.271 (16-59)	FLORIDA STATE (2/16/19)
3FG made	1	LOUISVILLE (1/19/19)
3FG attempts	10	LOUISVILLE (1/19/19)
	10	at Duke (1/26/19)
3FG pct.	.100 (1-10)	LOUISVILLE (1/19/19)
FT made	2	at Duke (1/26/19)
FT attempts	6	at Duke (1/26/19)
FT pct.	.333 (2-6)	at Duke (1/26/19)
Rebounds	21	at Virginia (2/27/19)
Assists	5	at Tennessee (11/13/18)
	5	at Florida State (2/2/19)
Steals	2	at Virginia Tech (2/13/19)
Blocks	2	at Tennessee (11/13/18)
	2	NOTRE DAME (1/22/19)
	2	at Florida State (2/2/19)
Turnovers	7	at Virginia (2/27/19)
Fouls	10	FLORIDA STATE (2/16/19)

Points	40	FLORIDA A&M (12/9/18)
FG made	12	UTRGV (11/21/18)
G attempts	46	FLORIDA A&M (12/9/18)
	46	at Florida State (2/2/19)
G pct.	.226 (12-53)	UTRGV (11/21/18)
3FG made	2	EAST CAROLINA (11/16/18)
	2	FLORIDA A&M (12/9/18)
	2	at Duke (1/26/19)
3FG attempts	11	FLORIDA A&M (12/9/18)
BFG pct.	.095 (2-21)	at Duke (1/26/19)
-T made	5	CLEMSON (2/6/19)
-T attempts	9	at Arkansas (12/19/18)
-T pct.	.485 (16-33)	UTRGV (11/21/18)
Rebounds	20	KENNESAW STATE (12/28/18)
Assists	6	FLORIDA A&M (12/9/18)
Steals	3	VIRGINIA TECH (1/9/19)
Blocks	0	LAMAR (11/9/18)
	0	PRAIRIE VIEW (11/23/18)
	0	vs St. John's (12/1/18)
Turnovers	5	vs St. John's (12/1/18)
ouls	9	at Virginia (2/27/19)

with seven rebounds and six assists. The 6-5 sophomore had a career-high seven assists to go with his 15 points when Tech won at Syracuse on Jan. 12.

- With Tech opting for a 4-out, 1-in approach at Virginia Tech in an effort to inject extra shooting into the lineup, **Abdoulaye Gueye** has not started the last six games. After playing just four minutes at Virginia Tech, however, he has averaged 16 minutes off the bench in Tech's last five games, scoring 31 points (14-of-27 FG) with 16 rebounds. In ACC games, Gueye has averaged 8.7 points and 3.9 rebounds, while hitting a career-high 51.9 percent of his field goal tries.
- Underrated stat line of the night against Boston College belonged to freshman Khalid Moore, who missed both of his field goal attempts and went 3-of-6 from the foul line, but he had three rebounds, three assists and no turnovers in 19:06, and posted Tech's best plus/minus score at plus-15.

Pastner's Key Metrics

- Assists to made field goals: The Jackets are at 57.2
 percent for the season (52nd in the nation) and 55.6 percent in
 ACC games. Tech assisted on 19 of 31 made field goals (61.2
 percent) against Boston College, making its nightly goal of 60
 percent.
- Free throws made to opponents' attempts: Tech is 38-17 under Josh Pastner when attempting more free throws than the opponent. Tech connected on 11-of-20 free throw attempts to BC's 11-of-15 (nightly goal of making more than opponent tries not accomplished).
- Turnovers: Tech has averaged 14.5 turnovers per game in ACC play, and only forced 11.5. Target each night is to commit 11 or fewer, which Tech has met only in its last two games. More telling for Tech under Josh Pastner is that when Tech has committed fewer turnovers than its opponent, it is 22-14. When it has committed more, it is 22-30.
- Guard rebounding: The group of Alvarado, Alston, Devoe, Haywood, Moore and Phillips has combined to take 345 of Tech's 757 defensive rebounds this season (46 percent).
 Tech's guards combined for 13 of Tech's 23 defensive rebounds against BC.

Build the Wall

Due to its ability to play both zone and man-to-man and keep opponents off-balance, Georgia Tech has been able to rely on its mixture of defenses to win games over Josh Pastner's first two-plus seasons at Georgia Tech.

This Yellow Jacket team has played it well enough to rank No. 33 in adjusted defensive efficiency (95.4 ppg/100 possessions). Tech has ranked as high as 11th this season before adjusting its lineup in an effort to boost its offensive output. and is No. 5 in the ACC and No. 51 in the NCAA in scoring defense at 66.4 points per game.

• Tech's effective field goal percentage defense (45.7

pct., taking into account three-point field goals) ranks No. 14 nationally, according to KenPom.com, and the Jackets are No. 20 in the NCAA rankings in field goal percentage defense (40.2 pct.). Tech ranks 39th in KenPom in effective two-point percentage (46.6) defense.

- The Jackets continues to defend the three-point shot well, allowing just 29.5-percent accuracy to rank No. 3 in the ACC and No. 7 nationally. Tech is No. 7 in effective 3-point defense according to KenPom.com.
- Tech has improved markedly in another area takeaways. The Jackets are No. 6 in the ACC and rank No. 89 nationally in steals (7.1 per game) and are No. 2 and 10, respectively, in blocked shots (5.1 per game).
- Said Florida State coach Leonard Hamilton: "Georgia Tech utilizes a defensive scheme that is probably the best match-up zone defensive scheme that I've seen in my coaching career. They do an outstanding job of taking away so many different spots on the floor that you normally are accustomed to operating in."
- Said Notre Dame coach Mike Brey: "They are really hard to score on. There's a reason why their stats play out as one of the best, if not the best, defensive team in our league. They are just really hard to deal with. They're long, they're athletic, they're in passing lanes and if you do beat them, they've got shot blocker in the back."
- Said Pittsburgh coach Jeff Capel: "Their defense is difficult. Their defense is different. It's unique. They have length around the basket and they understand how to move in their defense and their zone."
- Tech's NIT finals team from 2017 ranked No. 6 in adjusted offensive efficiency (91.0 points allowed per 100 possessions) according to KenPom.com. That group ranked fourth in the ACC in scoring defense (66.8 ppg) and No. 1 in FG percentage defense (39.8 pct.).

Assisted Living

Georgia Tech coach Josh Pastner preached and prodded his Yellow Jackets on ball and player movement and hard cutting from the first time he got his team on the practice court. His primary measuring stick on how well the Jackets perform offensively is their ratio of assists to made field goals, and the Jackets' struggle to score this season is not for lack of ball movement.

Tech is No. 50 in 2018-19 at 57.2 percent (55.6 pct. in ACC games), and remains well above the national average (52.1 pct.) in that category. The Jackets did not perform as well in that department in 2017-18, assisting on 54.6 of its made field goals overall, 53.9 against ACC teams, and missing Pastner's 60-percent bar 14 times.

In Pastner's first season, the Yellow Jackets ranked 13th nationally, according to KenPom.com, in highest percentage of assists to made field goals at 62.6 percent, the team's highest

Opponent	Overall	in ACC	Tourney	In McCamish Pavilion	In Opponent Current Venue	Current Streak
Boston College	15-12	11-11	1-3	3-1	3-6	Won 1
Clemson	63-73	35-50	4-1	3-4	8-39	Lost 5
Duke	23-73	19-61	3-7	0-2	5-36	Lost 12
Florida State	29-42	19-28	0-2	1-3	8-15	Lost 3
Louisville	13-21	0-6		0-3	0-2	Lost 8
Miami	9-14	7-13	0-1	1-3	3-6	Lost 1
North Carolina	25-69	23-55	5-4	1-4	4-25	Lost 2
NC State	40-57	32-43	3-3	1-3	4-11	Won 1
Notre Dame	11-9	5-7		5-1	1-7	Lost 1
Pittsburgh	9-4	4-4	0-1	3-1	1-2	Won 2
Syracuse	6-5	6-3		2-1	1-3	Won 2
Virginia	40-42	38-41	5-5	2-2	1-8	Lost 5
Virginia Tech	6-20	5-16	1-3	1-4	1-10	Lost 6
Wake Forest	43-40	42-38	0-4	5-0	8-20	Won 2



The Last Time a Jacket...

Scored 30 or more points:

Josh Okogie, 30 vs. Miami, 1/3/18

Led Tech in scoring off the bench:

Evan Cole, 16 vs. USC Upstate, 1/2/19

Grabbed 15 or more rebounds:

Josh Okogie, 16 at Florida State, 1/24/18

Had 10 or more assists:

Josh Heath, 10 vs. NC State, 1/15/17

Had a double-double:

James Banks (24 pts/11 reb) vs. Louisville, 1/19/19

Played 40 minutes in regulation:

Jose Alvarado vs. Pittsburgh, 2/20/19

Played every minute of an overtime game:

Jose Alvarado, Ben Lammers (45 minutes/1 OT) at Boston

Played every minute of a multiple-OT game:

Matt Harpring (50 minutes/2 OT) vs. North Carolina, 2-8-98

The Last Time the Jackets...

Scored 100 or more points:

vs. Green Bay (107-77) on 11/19/15

Scored 100 or more points in regulation:

vs. Green Bay (107-77) on 11/19/15

Scored 100 or more points in consecutive games:

vs. Jackson State (100-70) on 11/13/06, Georgia State (103-74) on 11/16/06

Scored 100 or more points twice in one season:

vs. Cornell (116-81), 11/13/15, Green Bay (107-77) on

Allowed 100 or more points:

vs. Duke (110-57 loss) on 1/4/17

Allowed 100 or more points in regulation:

vs. Duke (110-57 loss) on 1/4/17

Shot 60 percent or better:

.603 (47-78) vs. Cornell, 11/13/15

Failed to make a three-point basket:

0-for-12 vs. Virginia, 1/22/15

Did not allow a three-point basket:

0-for-11 vs. Pittsburgh, 3/5/16

Failed to make a free throw: 0-for-6 vs. Duke. 1/7/1

Grabbed 50 or more rebounds:

50 vs. Arkansas. 11/26/1 Two players had a double-double:

Ben Lammers (12 pts/10 reb), Josh Okogie (14 pts/10 reb)

at Notre Dame, 2/26/17

Two players had 10 or more rebounds:

Ben Lammers (10), Josh Okogie (10) at Notre Dame, 2/26/17

Had 25 or more assists:

29 vs. Kennesaw State, 12/28/18 Blocked 10 or more shots:

12 vs. Pittsburgh, 2/20/19

Had 15 or more steals:

15 at Syracuse, 1/12/19

Had fewer than 10 turnovers:

9 vs. Boston College. 3/3/19 Had five or more players in double-figures in points:

5 players vs. Kennesaw State, 12/22/18

Had no player score 10+ points:

Allowed no player to score 10+ points: Florida A&M (won 73-40), 12/9/18

Had no player play 30 minutes:

Florida A&M (won 73-40), 12/9/18

Won by 30 or more points: Kennesaw State (87-57), 1/28/18

Won by 40 or more points:

Kentucky State (98-50), 1/30/10

Won by 50 or more points:

Winston-Salem State (97-46), 1/3/07

Played an overtime game:

at Boston College (lost 80-72), 2/4/18

Defeated a Top 10 team: #6/8 Florida State (78-56), 1/25/17

Defeated a Top 25 team:

#25 Notre Dame (60-53), 1/10/18

Defeated a Top 10 team on the road:

#7/7 Syracuse (67-62), 3/4/14 Defeated a Top 25 team on the road:

Had a game postponed:

Boston College (in Atlanta), 2/12/14 (weather)

Had a game cancelled:

Fordham (in Atlanta), 11/27/10 (weather)

rate since the 2000-01 season. Tech's number was 63.2 percent in ACC games. Pastner's nightly goal is 60 percent.

Tech's top assists-to-made field goals ratios: 1987-- 68.3; 1988-89 - 65.9; 1986-87 - 65.8; 1992-93 -65.0; 1985-86 - 64.8; 2000-01 - 62.9; 1999-00 - 62.9;

Jose Can You See

Point guard Jose Alvarado, recruited to Georgia Tech primarily for his winning attitude and determination, was given the green light by head coach Josh Pastner to handle the position, sink or swim, before his freshman season came to an abrupt end Feb. 11 against Duke. He dislocated his left elbow in a fall, and missed the rest of the season.

The Brooklyn native, the first Tech player from the New York area in nearly 20 years, has developed into the Yellow Jackets' engine on the floor in his sophomore season, leading the Jackets in scoring (12.6 ppg), assists (3.5 apg) and steals (1.8 pg) in ACC games. He also has hit 76.6 percent from the free throw line while taking 3.8 rebounds on average in ACC games to date.

Alvarado's freshman season was full of promise until it came to an abrupt halt on Feb. 11, when he dislocated his left elbow on a hard fall to the floor trying to contest a breakaway shot from Duke's Javin Delaurier. Until then, he had averaged 12.6 points per game to rank second on the team, 3.9 rebounds and 3.3 assists. He also shot the ball well, making 45 percent of his shots from the floor, 37.4 percent from three-point distance, and 80.2 percent from the foul line on 80 attempts.

Alvarado has posted 35 double-figure scoring games in his career, 10 times scoring 20 or more. And the 6-foot playmaker has averaged more than 34 minutes per game, with 12 complete 40-minute games.

• Said Pittsburgh coach Jeff Capel: "[Jose] Alvarado is a big-time competitor. We told our guys coming into this game, I know that kid and I know his spirit. With his team struggling, I knew that he would try to take it upon himself to be aggressive and have a great game. He was sensational."

Devoe Getting Comfortable

Freshman guard Michael Devoe, the highest-rated high school prospect Georgia Tech has recruited under Josh Pastner, has steadily improved for the Yellow Jackets since the season

The Orlando, Fla., native suffered a setback by missing six weeks of preseason practice with a toe injury and began the season slowly, but has steadily played more minutes and improved his production.

He entered the Tech starting lineup at Arkansas on Dec. 19, a game Tech won, 69-65, and he scored 11 points. He has connected on 44.4 percent of his three-point tries in ACC games (would lead the ACC with enough 3PM) and averaged 35.2 minutes (10th-most).

Devoe scored 16 points in his ACC debut against Wake Forest, and has eight double-sigit scoring games in his last 12. He has hit 28-of-59 three-point tries in that stretch.

Banking Hours

The most significant development in the direction of this year's Georgia Tech team may have occured Nov. 13, when the NCAA granted James Banks III immediate eligibility after his transfer from Texas.

Tech received that news while conducting its shootaround for its second game of the season, at Tennesee. Arrangements were made to get Banks to Knoxville (transfers to not travel with the team), where he contributed five points and seven rebounds

The personable 6-9 post player has progressed rapidly since that modest start. He posted his first double-double four games later at Northwestern (12 pts/12 rebs), and made his first start the game after that against St. John's (14 pts/12 rebs).

In ACC play, Banks has been Tech's No. 2 scorer (11.0 ppg) and top rebounder (6.9 rpg), hitting 52.5 percent of his shots from the floor and 72.2 percent of his free throws, while ranking No. 2 the conference in blocked shots (2.41 pg).

Defensively, he's No. 2 in the conference in all games and ranks No. 12 nationally in blocked shots (2.41 per game), and has anchored one of the nation's top defensive teams (No. 30 nationally in defensive efficiency according to Kenpom.com).

He added two more double-doubles, 24/11 against Louisville and 16/10 against Notre Dame, and has six for the

It took Banks 23 games at Tech to exceed his 46-game totals at Texas in every offensive category, plus blocks and steals.

Out of Africa

Georgia Tech got a big lift from an unlikely source once ACC play began last season, junior forward Abdoulaye Gueye (pronounced "AB-doo-lie GAY). During the month of January and into February, the Yellow Jackets saw the 6-9 native of Senegal (by way of Birmingham, Ala.) become a legimate offensive force, and not just a disruptor on defense and on the

Known as "A.D." to his teammates and coaches, the likeable Gueye took advantage of a much-improved jump hook shot to average 6.5 points (50 percent from the floor) and 4.5 rebounds in in ACC games.

The fifth-year has made a similar jump from nonconference to ACC play this season as well, averaging 8.7 points and 3.9 rebounds while hitting 51.9 percent shots from the floor. He scored in double figures in six consecutive games, the first time he has done that in his career, and in seven ACC

His role has shifted from starting big forward to backup center as the Jackets have gone 4-out, 1-in on the court in an effort to boost its offense.

	NC 2017	ACC 2018	NC 2018	ACC 2019
Scoring	4.7	6.5	4.9	8.7
Rebounding	4.0	4.5	3.7	3.9
FG%	37%	50%	51%	51.9%
FT%	54%	67.9%	70.6%	53.3%

Building Depth

Georgia Tech has deployed 12 different starting lineups this season, and 11 Yellow Jackets have started three or more games

Tech deployed at least eight players for significant minutes in all of its games so far, including as many as nine or 10 in its ACC games, until Sunday, when coach Josh Pastner went with a seven-man rotation in its victory over Boston College.

Tech's bench has played 33.7 percent of available minutes, No. 90 in the nation according to KenPom.com (national average is 30.7 pct.). Last season, Tech ranked No. 210 with 30.1 minutes played by reserves.

In conference play this season, head coach Josh Pastner has relied on a core group for longer durations - Jose Alvarado and Michael Devoe rank among the conference top 10 in average minutes, yet still has utilized eight or nine players altogether.

Three Seniors' Careers Closing

Sunday night marked the final regular-season home game for three Georgia Tech seniors - Brandon Alston, Abdoulaye Gueye and Sylvester Ogbonda.

Alston, a 6-5 guard from Vienna, Va., is finishing his second season as a graduate transfer after three years at Lehigh, and has played in 56 games as a Yellow jackets, starting 24 while averaging 6.3 points per game. He is finishing his master's degree in ecnomics this semester.

Ogbonda, a 6-10 center from Port Harcourt, Nigeria,

Tech Highs and Lows Under Josh Pastner

Longest winning streak: 4 games (2016-17, 2017-18) Longest ACC winning streak: 3 games (2017-18) Longest losing streak: 7 games (2017-18, 2018-19)
Longest ACC losing streak: 7 games (2017-18, 2018-19)
Most points scored in a game: 96 vs. Tusculum, 2/7/17
Most points scored - ACC opponent: 92 vs. Wake Forest,

Fewest points scored in a game: 42 vs. Clemson, 2/6/19
Fewest points scored - ACC opponent: 42 vs. Clemson,

Most points allowed in a game: 110 at Duke, 1/4/17
Most points allowed - ACC opponent: 110 at Duke, 1
Fewest points allowed in a game: 40 vs. Florida A&M,

Fewest points allowed - ACC opponent: 51 vs. Syracuse,

Largest margin of victory: 38 vs. Tusculum (96-58), 2/7/17 Largest margin of victory - ACC opponent: 22 vs. Florida

Largest margin of victory - road game: 15 (69-54) at Pittsburah.

Largest margin of victory - ACC road game: 15 (69-54) at

Largest losing margin: 53 (110-57) at Duke, 1/4/17
Largest losing margin - ACC opponent: 53 at Duke, 1/4/17
Most points allowed in a win: 76 at NC State (86-76),

Most points scored in a loss: 81 vs. Wright State, 12/22/17 Fewest points scored in a win: 52 vs. Northwestern (52-51),

Fewest points allowed in a loss: 52 vs. Virginia Tech (52-

Largest deficit overcome to win a game: 15 vs. Boston

Largest 2nd-half deficit overcome to win a game: 9 vs. NC State (17:15), 3/1/18; vs. Prairie View A&M (16:49),

Largest deficit overcome to win a road game: 5 (13:55-

Largest lead given up in a loss: 16 (15:06-2nd half) vs. St. Largest 2nd-half lead given up in a loss: 16 (15:06-2nd

half) vs. St. John's, 12/1/18 **Highest FG pct.**: 59.5 (25-42) at Syracuse, 1/12/19

Highest FG pct. - ACC opponent: 59.5 (25-42) at Syracuse,

Lowest FG pct.: 27.1 (16-59) vs. Florida State, 2/16/19 Lowest FG pct. - ACC opponent: 27.1 (16-59) vs. Florida State, 2/16/19

Highest 3-pt pct.: 62.5 (10-16) at NC State, 1/15/17 Highest 3-pt pct. - ACC opponent: 62.5 (10-16) at NC State,

Most 3-pt FG: 12 vs. Lamar, 11/9/2018 Most 3-pt FG - ACC opponent: 11, at Virginia Tech, 2/13/19 Lowest 3-pt pct.: 10.0 (1-10) vs. Miami, 1/3/18, (1-10) vs. Louisville, 1/19/19

Lowest 3-pt pct. - ACC opponent: 10.0 (1-10) vs. Miami,

Highest FG pct. allowed: 59.3 (32-54) at Florida State,

Highest FG pct. allowed - ACC opponent: 59.3 (32-54) at Florida State, 1/24/18

.6 (12-53) vs. UTRGV, 11/21/18 Lowest FG pct. allowed: Lowest FG pct. allowed - ACC opponent: 28.2 (20-71) vs.

Highest 3-pt pct. allowed: 60.0 (12-20) at Louisville, 2/8/18 Highest 3-pt pct. allowed - ACC opponent: 60.0 (12-20) at

Lowest 3-pt pct. allowed: 9.5 (2-21) vs. Duke, 1/26/19 Lowest 3-pt pct. allowed - ACC opponent: 9.5 (2-21) vs.

Highest FT pct.: 95.2 (20-21) vs. Coppin State, 12/27/17 Lowest FT pct.: 38.9 (7-18) at Notre Dame, 12/30/17 Most free throws made: 28 vs. North Carolina, 12/31/16; vs.

Most free throws attempted: 36 vs. Sam Houston State,

Fewest free throws made: 2 at Miami, 2/15/17; at Duke, 1/26/19

Most assists: 29 vs. Kennesaw State, 12/28/18
Fewest assists: 5 at Georgia, 12/19/17; at Tennessee, 1/13/18; at Florida State, 2/2/19

Most turnovers: 22 at Syracuse, 1/13/19
Fewest turnovers: 6 vs. North Texas, 11/24/17; Coppin State,

12/27/17; at Virginia, 2/21/18

Most blocked shots: 16 vs. Southern, 11/14/16 (Tech record) Most steals: 15 vs. North Carolina, 12/31/16, at Syracuse

attended National Christian Academy in Washington, D.C., before coming to Tech, where he is a fourth-year junior in terms of athletic eligibility. After a redshirt year in 2015-16, he has played in 42 games as a backup in the post, and is completing course work this semester for his bachelor's degree in business administration.

Gueye, a 6-9 forward from Dakar, Senegal, is a fifth-year senior who has played in 86 games and started 39 during his career. He attended Central Park Christian School in Birmingham, Ala., before coming to Tech. He took a redshirt year in 2015-16 and has been a part-time starter in the last two seasons. He is finishing his degree requirements in business administration this

Other Storylines for 2018-19

- 104th season Georgia Tech is playing its 104th season of basketball and has an all-time record of 1,375-1,243
- Unlucky 13 Tech was picked to finish 13th in the Atlantic Coast Conference this season in a vote of the ACC media, ahead of Pittsburgh and Wake Forest. The Yellow Jackets finished 13th last season.
- Seven Number of freshmen and sophomores playing significant roles for the Yellow Jackets this season. They have played 67.6 percent of the minutes for Tech in ACC games.
- 1.24 years Average experience of the players on Georgia Tech's current roster, which ranks No. 302 in the nation (No. 1 is the oldest), according to KenPom.com. The national average is 1.67 years.
- Above average Georgia Tech ranks No. 78, according to Kenpom.com, in average height (77.5 inches) among the nation's Division I teams. The national average is
- The upward progress of the program is evident in the development of its 2017-18 freshman class, each of whom received significant playing time last season and made significant contributions on the ACC level. Though not highlyrated in terms of rankings, the four-man class has a wide range of skills and is ripe for development into consistent conferencelevel performers over the next couple of years.
 - a. Point guard Jose Alvarado started every game last season and showed durability and toughness by averaging more than 38 minutes in ACC games until suffering a dislocated elbow Feb. 11.
 - b. Off-guard Curtis Haywood II was developing into a significant shooting threat and excellent defender before suffering stress reaction in his shin and missing the final month of the 2017-18 season.
 - c. Forwards Evan Cole and Moses Wright, both underthe-radar signees, exceeded expectations for their first year when forced into action due to injuries over the final month of the season. With added strength and development this off-season, can be counted on to be in the frontcourt rotation and make significant contributions at both ends of the floor.
- · Coach Pastner, his staff and the student-athletes in the program have carried over a solid, sustainable culture of accountability and dependability from the previous coaching staff which enabled the team to overcome a number of key injuries last season and continue to work hard and remain focused on the court and in the weight room.
- Pastner replaced two assistant coaches Tavaras Hardy and Darryl LaBarrie - over the last year. Hardy was named head coach at Loyola of Maryland in late March, while LaBarrie resigned during the season. Anthony Wilkins, an Atlanta native, ioined the staff after five seasons at Tulane, and Julian Swartz was elevtaed from his position as director of recruiting and compliance.
- Tech added a three-man recruiting class ranked No. 46 in the country according to 247Sports, including consensus four-star guard Michael Devoe and three-star forwards Khalid Moore and Kristian Sjolund, and true to staff's objectives, the class has varied skill sets and are expected to develop into

Thin Gold Line

Some of Georgia Tech's most successful teams in the Atlantic Coast Conference era have had thin benches and a trio of players who averaged more than 35 minutes per game in ACC play, beginning with the Yellow Jackets' first ACC Championship team in 1985, dubbed the "Thin Gold Line."

1985 ACC Champions, NCAA Elite Eight

(7-man rotation)	
Mark Price	37.2 mpg
Bruce Dalrymple	35.6
John Salley	35.1

1990 ACC Champions, NCAA Final Four

(6-man rotation)	
Dennis Scott	40.3 mpg
Kenny Anderson	39.4
Brian Oliver	38.4

1993 ACC Champions, NCAA

37.1
35.6
35.0

1996 ACC Regular-Season Champions, NCAA Elite Eight

(7-man rotation)	
Stephon Marbury	38.6 mpg
Drew Barry	38.6
Matt Harpring	36.8

significant contributors next season and beyond (building through multiple quality recruiting classes)

- Another addition to the roster this season 6-3 guard Shembari Phillips, a high-major conference player who sat out the 2017-18 season as a transfer from Tennessee. He has the size and varied skill set necessary to compete in the ACC (6.2 ppg, 3.1 rpg, 37.5 pct. 3s in 2016-17). He has two years of eligibility.
- Tech also accepted transfer James Banks, a 6-9, 243-pound frontcourt player from Decatur, Ga., ranked as high as No. 49 among high school seniors in the class of 2016. After two years at Texas, he enrolled at Tech for the summer term and was granted immediate eligibility by the NCAA on Nov. 13. He has two seasons of eligibility at Tech.
- · Tech returned six players who received significant playing time in 2017-18-15 or more minutes per ACC game - and combined to start 91 games overall. They accounted for more than 53 percent of total minutes played and 43 percent of Tech's scoring. Five of those players have two or more years of eligibility remaining.
- Tech has a young roster three freshmen, four sophomores, three juniors and two seniors among scholarship players returning or incoming - but the process of getting old and staying old and building a sustainable winning program is
- Player development successes over the past two seasons include Josh Okogie, Ben Lammers and Tadric Jackson, who maximized their skill sets under the current coaching staff, doubling their scoring and rebounding averages over their first two seasons. Okogie went from being ranked the 11th in the state as a HS senior to a first-round NBA draft pick. Last season, 6-9 forward Abdoulaye Gueye developed into an ACC-level contributor, making a similar leap from the non-conference season to conference play. Graduate transfer Brandon Alston, who has a year of eligibility remaining, had similar statistical numbers on the ACC level this season as he



McCamish Pavilion 411

Name: McCamish Pavilion (mc-CAME-ish), named for Atlanta insurance executive Hank McCamish who gave the lead gift for the facility

Capacity: approximately 8,600 (6935 court level, 1665 balcony level)

Cost: \$50 million

Contractor: Whiting-Turner

Architect: Populous

Cremins Court: the court remains named for the former Tech head coach

Alexander Courtyard: located at the Fowler Street entrance, honors the former Tech director of athletics and the history of the former Tech home arena named for him

Grand entrance: 10th and Fowler Streets, foyer includes graphic representations of retired jerseys and Tech's two Final Four appearances

Other entrances: West entrance off Fowler Street (students and media), East entrance from main arena parking (for club patrons)

Features: center-hung scoreboard and video boards, mezzanine fascia ribbon boards, theatrical lighting, primarily chairback seating, club area

Facts and Dates

- 2,500 cubic yards of concrete removed
- 3,000 cubic yards of concrete installed
- 500 tons of new steel installed
- Over 1 mile of new railing installed
- 20,000 gallons of paint used
- 2,000 feet of new mechanical piping
- 2,500 feet of new ductwork
- \$4M in new audio-visual and scoreboards
- 50 TV's throughout the concourse and Callaway Club
- Farthest distance material has traveled to get on site: 4,835 miles
- Shortest distance material has traveled to get on site: 1 mile
- Number of Tech alumni involved in the project: over 100
- Number of days construction took: 520
- Number of 1950's old style Coke bottles found while installing the underground foundations: 11
- Number of new staircases: 13
- Number of new sports lights for the competition floor:
 Over 300
- 270-degree court view from concourse

Groundbreaking: May 5, 2011

Opening: October, 2012

First public event: Oct. 21, 2012 - Jacket Jam (men's and women's scrimmages)

First men's game: Nov. 9, 2012 vs. Tulane

Head coaches: Brian Gregory of Georgia Tech, Ed Conroy of Tulane

Officiating crew: Karl Hess, Gary Maxwell, Raymond Stvons

TV announce crew: Tom Werme, Cory Alexander (ACC Network)

First Tech points: Marcus Georges-Hunt (2 FT, 18:13, 1st half)

First basket: Tulane's Josh Davis (18:44, 1st half)
Attendance: 8,600 (sellout)

First women's game: Nov. 11, 2012 vs. Tennessee

Tech played 55 seasons in Alexander Memorial Coliseum, compiling a record of 556-194 (.741). Miami was the last team to play Tech there, a game Tech won, and was the first ACC team to play in McCamish Pavilion, which Miami won. For the 2011-12 season, Tech played its home games at Philips Arena and the Arena at Gwinnett.

compiled in two seasons at Lehigh and was fundamentally sound in his ballhandling and defense.

- With the addition of Phillips and the arrival of Devoe and Moore, as well as the return of Alston and sophomores Alvarado and Haywood, Tech is deep and talented across the perimeter and wings. Tech has Gueye, rising junior Sylvester Ogbonda and Banks to rotate through the post, with Cole and Wright rotating in the big forward position. This gives Pastner the option of playing a bigger lineup when necessary.
- Tech won 34 games overall and 14 ACC games in Josh Pastner's first two seasons, on par or better than the first two years of each of Josh Pastner's predecessors in the ACC era. For comparison, Buzz Williams won 12 ACC games in his first two years at Virginia Tech, same with Tony Bennett at Virginia. Leonard Hamilton and Mike Krzyzewski each won 10. Pastner has won 14.
- Head coach Josh Pastner's Georgia Tech teams were
 5-14 against top-25 teams (5-5 at home) in his first two-plus seasons.
- Tech has sold out 12 games at McCamish Pavilion over the past three seasons, including a facility-record five games in 2017-18. Tech's 28 homecourt wins over Pastner's first two seasons were more than any two-year period in the Jackets' ACC era except the 2015-16 and 2016-17 seasons combined (31). That's 43 home wins over the past three seasons, more than 14 per season.

Jackets Add Didenko, Usher

David Didenko, a 6-8, 230-pound forward from Boca Raton, Fla., who attends Palm Beach State College, signed a national letter-of-intent with Georgia Tech during the early signing period in November, while Jordan Usher, a 6-7, 225-poind forward, has transferred from Southern California and enrolled at Tech for the spring semester.

Didenko attended Boca Raton Community High School before enrolling this year at Palm Beach State, a junior college in Boca Raton. A full academic qualifier in high school, Didenko will enroll at Tech in the summer and have three years of eligibility with the Yellow Jackets.

Born in Russia, Didenko moved to New York in August, 2010, at the age of 10, and is a United States citizen. Prior to his enrollment at Boca Raton Community High School, Didenko attended Northeast High School as a junior, and Montverde Academy for his ninth- and 10th-grade years.

Usher comes to Tech after playing a season and a half for the Trojans, departing from USC after the recently completed fall semester and enrolling for the spring semester. He must complete a year of residency at Georgia Tech and will become eligible to play for the Yellow Jackets following the conclusion of the fall, 2019 term. He will be eligible for the remainder of the 2019-20 season and all of the 2020-21 season.

A native of Canton, Ga., Usher played in all 36 games with two starts for the Trojans as a freshman in 2017-18, averaging 4.8 points and 2.0 rebounds per game while connecting on 40.9 percent of his three-point field goal attempts. In 2018-19, Usher played in 12 games and made two starts, averaging 8.6 points and 3.7 rebounds. A 4-star prospect ranked No. 104 in the nation by 247Sports, Usher played his senior season (2016-17) at Wheeler High School in Marietta, Ga., and prior to that, he attended Sequoyah High School in Canton.

Wire-to-Wire

Though he has expanded his playing rotation this year to reflect the growing level of talent within the program, head coach Josh Pastner remains committed to a tight playing rotation, reminiscent of the way Bobby Cremins coached the Yellow Jackets over his 19 seasons.

Tech has utilized its bench for an average of 49.9 minutes (24.8 percent of available minutes) in its ACC games thus far after averaging 78 minutes in non-conference play.

Jose Alvarado, who had played 96.7 percent of possible ACC minutes prior to his Feb. 11 injury last season, is averaging 35.5 minutes in ACC games this season and has played 35 or more minutes 14 times this season.

Freshman Michael Devoe has averaged 35.2 minutes in ACC games, and James Banks III has averaged 32.6. Alvarado and Devoe, who both rank among the ACC's top 10, each played the full 40 minutes at Notre Dame on Feb. 10. Alvarado also did so against Pittsburgh and Miami, and Devoe went all 45 minutes in overtime against Boston College.

Last season, Alvarado had ranked fifth among freshmen nationally in percentage of minutes played and minutes per game before he was injured. He has posted 12 complete, 40-minute games in his career.

Tech players had 20 complete games combined in 2017-18, and had at least one player play the full 40 in 12 of 19 ACC games (regular season plus tournament). This season, Alvarado has four and Devoe two.

NOTE: Between the Cremins era and the arrival of Pastner, only one Georgia Tech player played every minute of a game, regulation or overtime, and that was Marcus Georges-Hunt on Feb. 20, 2016, in a win over Notre Dame at home. In the final 15 seasons of Cremins' tenure (1985-86 through 1999-2000), a total of 196 players logged a 40-minute game.

Winning Starts at Home

Georgia Tech and head coach Josh Pastner have made a priority of making McCamish Pavilion a real homecourt advantage for the program, and the Yellow Jackets made a good start on that by setting a program record for wins at home (17) in 2017-18, which included a 7-2 ACC record and two NIT victories.

Tech is 16-11 against ACC teams at home under Pastner, and that includes a 5-5 mark against ranked opponents.

The Jackets' 60-53 win over No. 25 Notre Dame on Jan. 10 was the latest triumph in a list that includes eventual NCAA champion North Carolina (No. 9 at the time), No. 6 Florida State and No. 15 Notre Dame last season, as well as a 64-54 win over No. 15 Miami on Jan. 3 this season. Tech's only losses came to No. 9 Louisville last January and to No. 2 Virginia and No. 18 Clemson this season.

Tech is 40-18 at McCamish Pavilion under Pastner.

20-Game ACC Schedule Rotation Announced

The Atlantic Coast Conference announced the future matchups of the league's 20-game men's basketball schedule, which begins with the 2019-20 season. The 20-game matrix is in effect for three years through the 2021-22 season.

Each team will play its two primary rivals every season both home and away (four games, Clemson and Notre Dame remain Georgia Tech's primary home-and-away opponents) and four repeat opponents both home and away (eight games). The remaining eight opponents will be single games, four at home and four on the road. The full cycle of repeat opponents will be complete following the third year.

Under the former 18-game schedule, each team played four opponents both home and away each season, four at home and four away.

In 2019-20, Georgia Tech will play Louisville, NC State, Pittsburgh and Syracuse both home and away in addition to Clemson and Notre Dame, with Duke, Miami, Virginia and Virginia

Tech Alumni in the NBA

Player	Team
Derrick Favors	Utah Jazz
Josh Okogie	Minnesota Timberwolves
Iman Shumpert	Houston Rockets
Thaddeus Young	Indiana Pacers

Tech Alumni Elsewhere

Alade Aminu	Hapoel SP (Israel)
Tony Akins	KCC Egis (South Korea)
Chris Bosh	NBA free agent
Will Bynum	Yesilgiresun (Turkey)
Legwis Clinch	Grindavik (Iceland)
Demarco Cox	Quimper (France)
Mouhammad Faye	Crvena Zvezda (Serbia)
Marcus Georges-Hunt	Maine Red Claws (G League)
Trae Golden	Avtodor (Russia)
Josh Heath	Ilirija (Slovenia)
Kammeon Holsey	Craiova (Romania)
Jarrett Jack	NBA free agent
Tadric Jackson	AB Contern (Luxembourg)
Ben Lammers	RETAbet BB (Spain)
Gani Lawal	Shiga L-Stars (Japan)
Stephon Marbury	Beijing Fly Dragons (China)
Anthony McHenry	Shinshu BW (Japan)
Daniel Miller	Sendai 89ers (Japan)
Charles Mitchell	Ferro Carril (Argentina)
Anthony Morrow	NBA free agent
Zachery Peacock	JL Bourg (France)
Glen Rice, Jr.	Instituto (Argentina)
Robert Sampson	Mornar Bar (Montenegro)
Avi Schafer	Alvark Tokyo (Japan)
Adam Smith	Orasi RAV (Italy)
Jeremis Smith	Biqua (Uruguay)
Quinton Stephens	Leyma Basquet Coruna (Spain)
James White	Beroe (Bulgaria)

Former Tech Players in Coaching

,
Current Position
*Fisk University
*Holy Sprit Prep
#Notre Dame
*Knightdale (N.C.) HS
*Clarkston HS (Atlanta)
#Brooklyn Nets
#Grand Rapids (NBA G-League)
#Tennessee State
*Raleigh-Egypt HS (Memphis)
*Columbia State (Tenn.)
Denver Nuggets
#New Orleans Pelicans
#Erie (NBA G-League)

Former Tech Coaches in Coaching

Coach (at Tech)	Current Position
Amir Abdur-Rahim (2011-12)	#Georgia
Perry Clark (1982-88)	#South Carolina
Sherman Dillard (1988-94)	#lowa
Chad Dollar (2011-16)	#Georgia
Bruce Evans (2012-16)	#North Florida
Brian Gregory (2011-16)	*South Florida
Tavaras Hardy (2016-18)	*Loyola-Maryland
Tom Herrion (2014-16)	#South Florida
Robert McCullum (2010-11)	*Florida A&M
Billy Schmidt (2011-14)	+OKC Thunder
Cliff Warren (2000-05)	+Massachusetts
Charlton Young (2005-09)	#Florida State
*head coach; #assistant coach; +other staff	

Tech visiting McCamish Pavilion.

In 2020-21, Tech's home-and-away opponents will be Clemson, Notre Dame, Duke, Florida State, Virginia and Wake Forest, with home games against Boston, North Carolina, Pittsburgh and Syracuse.

In 2021-22, the Yellow Jackets play Clemson, Notre Dame, Boston College, Miami, North Carolina and Virginia Tech both home and on the road, and will host Florida State, Louisville, NC State and Wake Forest.

Tech to Take Summer Tour to Spain

Georgia Tech's men's basketball team will take its first summer tour out of the United State since 2015 when the Yellow Jackets take an eight-day tour of Spain in August.

The tour will take place from August 8-16, coinciding with the break between summer and fall academic terms. The Yellow Jackets will spend the first three days (Aug. 9-11) in Barcelona, then take a high-speed train to Madrid, where they will stay from Aug. 12-16. Tech will play four games, two in each city, against teams to be determined by the Spanish Basketball Federation.

Along with the basketball competition, the Yellow Jackets will have the opportunity for sight-seeing tours of the U.S. Embassy in Barcelona and the Royal Palace in Madrid, visit the professional soccer facilities of FC Barcelona and Real Madrid, and other activities still to be determined.

Per NCAA rules, the Yellow Jackets will be allowed 10 practices to prepare for the tour along in addition to the currently allowable off-season training and skill development.

Tech has made summer international tours twice previously, most recently to The Bahamas in 2015. The Jackets traveled to France in August of 1991.

Tech to Play in 2019 Diamond Head Classic

Georgia Tech will make the fifth trip to the state of Hawai'i in program history next December when it will compete in the 2019 Hawaiian Airlines Diamond Head Classic in Honolulu, Hawai'i.

The field for the 2019 Hawaiian Airlines Diamond Head Classic features Ball State (Mid-American), Boise State (Mountain West), Georgia Tech (ACC), tournament host school Hawai'i (Big West), Houston (AAC), Portland (WCC), UTEP (Conference USA), and Washington (Pac-12). The 11th annual event will be played at the Stan Sheriff Center on the campus of the University of Hawai'i.

Three teams in the 2019 field were a part of the postseason last season – Boise State (NIT), Houston (NCAA) and Washington (NIT). Meanwhile, five teams will make their first-ever appearance in the Hawaiian Airlines Diamond Head Classic.

Tech has a 10-5 record all time in four previous tournament events in Hawai'i, including a 6-3 mark in three appearances in the Rainbow Classic — 1984 champions, 1988, 1994 — which also were held at the University of Hawai'i. The Yellow Jackets also played in the 1998 Big Island Classic in Hilo, and the 2006 Maui Invitational.

Tech-UGA Game Moves to November Next Two Seasons

The Georgia Tech and Georgia basketball teams have signed an agreement to play the next two games of the series the week before Thanksgiving, giving both teams an opportunity to play the game at home in front of their student bodies before the fall semester ends.

The teams will face off next season on Wednesday, Nov. 20, at Stegeman Coliseum in Athens, and the following season on Thursday, Nov. 19, at McCamish Pavilion in Atlanta.

In the 194-game history of the series, Tech and Georgia have played their game before Thanksgiving only twice, on Nov. 15, 2013 in Athens and Nov. 14. 2014 in Atlanta. The Yellow Jackets won both games and lead the all-time series, 105-89.

As Southeastern Conference foes from 1932-64, the games were played in January, February and March. After

Tech left the ACC, most of the games remained in January and February until the rivalry became a late December fixture at the Omni arena in downtown Atlanta from 1981-94. The series has been played on the two campuses every year since then, mostly in December

Four Tech Alumni on NBA Rosters

Since 1982, Georgia Tech has produced 19 first-round NBA draft picks and 44 draft picks overall. A total of 38 Georgia Tech alumni have played in the NBA.

Four former Georgia Tech basketball stars were on NBA rosters at the start of the 2018-19 season, including guard **Josh Okogie**, who was drafted 20th overall by for the Minnesota Timberwolves.

Iman Shumpert, a seven-year NBA veteran, played his third full season in Cleveland after helping the Cavaliers win the NBA championship in 2016, and was traded before the deadline to Sacramento last season, and was traded to Houston this season.

Thaddeus Young, an 11-year NBA veteran, is now in his third season with the Indiana Pacers after playing seven seasons in Philadelphia, one in Minnesota and two in Brooklyn.

Derrick Favors has emerged as a key figure in his eighth season in Utah and re-signed with the team after becoming a free agent.

Arts and Letters

Beginning with Moe Miller and Lance Storrs in the summer of 2011, every four-year senior in the Georgia Tech program has graduated, with the exception of the Yellow Jackets' 2018 two seniors, who are both expected to return and complete their degrees this summer after a year of pro ball overseas.

Graduate student Brandon Alston (economics), fifth-year senior Abdoulaye Gueye (business administration) and fourth-year junior Sylvester Ogbonda (business administration) all will complete their course work this semester and receive their degrees in May.

Georges-Hunt and Jackson made the Academic All-ACC team twice, and the Yellow Jackets have had at least one player named to that team since it was instituted for the 2010-11 season.

Tech's men's basketball team has recorded the highest Academic Progress Report scores the last five years since the NCAA began tracking academic performance in 2004-05. The Jackets scored a perfect team single year APR score of 1000 three straight years from 2011-13.

Basketball graduates

2012 - Derek Craig, Nick Foreman	
----------------------------------	--

2013 - Mfon Udofia, Pierre Jordan (master's), Brandon Reed

2014 - Kammeon Holsey, Daniel Miller, Jason Morris

2015 - Robert Sampson

2016 - Marcus George-Hunt, Travis Jorgenson

2017 - Josh Heath, Corey Heyward, Kellen McCormick (master's), Jodan Price (master's). Rand Rowland, Quinton Stephens

2018 - Tadric Jackson, Ben Lammers (will return to complete degrees this summer)



Media Guidelines

Georgia Tech's practices are closed to the public and the media, but coaches and tudent-athletes are made available prior to each game before one of the team's practices. Notices will be distributed weekly to confirm the schedule.

 $\,$ TV stations are allowed to shoot B-roll during the first 10 minutes of those practices.

Media are asked to notify Mike Stamus *the day before* of their need to attend and to make specific student-athlete requests.

Interview requests with student-athletes that need to be conducted at other times must be arranged through the Georgia Tech communications office at least 24 hours in advance. These interviews will be conducted at a time and place convenient to the student-athletes' availability and class schedule.

Media are asked not to contact student-athletes directly either by phone, e-mail, text or social media. They are instructed not to respond. Every effort will be made to make them available.

Interviewing Coach Pastner

Media wishing to speak with Coach Pastner at times other than scheduled media availabilities must notify Mike Stamus in the communications office in advance to make or confirm arrangements. He also is available each Monday on the ACC Teleconference (10:50 a.m.) beginning January 7.

Post-Game Protocol

Each head coach will hold a post-game press conference in the designated interview room (Shah Media Room at McCamish Pavilion).

Student-athletes requested by the media will be brought to the interview room following the coaches press conferences, when the team is at home, outside the team's locker room when the team is on the road.

Josh Pastner Radio Show

Head coach Josh Pastner's weekly radio show airs each Monday from 7-8 p.m. on "680 the Fan" and 93.7 FM, beginning Dec. 3.

ACC Coaches Weekly Teleconference

The 15 ACC head basketball coaches will be featured on nine Monday teleconferences during the 2018-19 season, beginning on Monday, January 7, and continuing through March 4. Each coach will have 10 minutes to make an opening statement and answer questions. There will be an instant replay of each teleconference on the Conference's internet site TheACC.com each Monday afternoon.

Georgia Tech head coach Josh Pastner will be on the teleconference at 10:50 a.m. each week.

Coaches that play on Monday in January and February are not required to participate in that day's call. Coach Pastner will be on every Monday at the same time. The teleconference schedule for each Monday will differ for the other 14 head coaches, depending on what teams play that Monday night.

Contact the ACC media relations office at 336-851-6062 for the call-in number and for questions on the schedule.

Welcome to The Hank

Georgia Tech is playing its seventh season in McCamish Pavilion, which was for all intents and purposes, brand new when it opened for the 2012-13 season. The only physical elements of McCamish Pavilion that remain from the venerable Alexander Memorial Coliseum are the roof, which was re-covered, and the 32 steel ribs that support it.

The capacity of McCamish Pavilion is 8,600, including 1,665 seats in the new balcony level and 6,935 seats in the lower seating bowl. There are no suites, but there is a premium club area that seats 500. Alexander Memorial Coliseum seated 9,191 spectators in its final configuration.

The most impressive features of McCamish Pavilion are its grand entrance, which fronts 10th and Fowler Streets, the ability for patrons to view the court from the main concourse all the way around, and the theatrical lighting system, which concentrates light on the court while leaving the seating areas dark, modeled after the Staples Center in Los Angeles and Madison Square Garden in New York.

Tech played 55 seasons in Alexander Memorial Coliseum, compiling a record of 556-194 (.741). Miami was the last team to play Tech in Alexander Memorial Coliseum, a game Tech won, and was the first ACC team to play in McCamish Pavilion on Jan. 5, which Miami won. For the 2011-12 season, Tech played its home games at Philips Arena and the Arena at Gwinnett.

Tech's NCAA Tournament History

Georgia Tech has played in the NCAA Tournament 16 times in its history. Fifteen of those appearances have occurred from 1985 to the present, 10 under head coach Bobby Cremins and five under Paul Hewitt.

Tech has a record of 23-16 in NCAA Tournament play, highlighted by its 2004 trip to the NCAA title game as well as a Final Four berth in 1990. The Yellow Jackets have reached the NCAA Sweet 16 seven times (1960, 1985, 1986, 1990, 1992, 1996, 2004).

The 2004 and 2005 appearances were the Yellow Jackets' first back-to-back appearances since Bobby Cremins led the Institute to the Big Dance nine straight years from 1985-

Georgia Tech has won at least one game in 11 of its 16 NCAA Tournament appearances.

Tech's ACC Tournament History

Georgia Tech has played in 39 ACC Tournaments, and has a 26-36 all-time record in the event. The Yellow Jackets have won three championships, in 1985 (Atlanta), 1990 (Charlotte) and 1993 (Charlotte).

Tech has been a runner-up four times (1986, 1996, 2005, 2010). The 1986, 1996 and 2010 runs to the finals occurred in Greensboro. Tech also made the finals in 2005 at the Verizon Center in Washington, D.C.

Tech was 0-2 in the ACC Tournament under coach Dwane Morrison, 15-16 under Bobby Cremins (including all three titles), 9-11 under Paul Hewitt (runner-up in 2005 and 2010), 2-5 under Brian Gregory. and 0-2 under Josh Pastner.

BIO UPDATES

Head Coach Josh Pastner • 3rd season

osh Pastner, who guided Memphis to five post-season berths in seven seasons as the Tigers' head coach, was introduced as Georgia Tech's 14th head basketball coach on April 8, 2016, and wasted no time in getting the Yellow Jackets back to the post-season.

While coaching Tech to 34 wins and building the Jackets' talent base for the future, Pastner has tirelessly promoted the program on campus and throughout the city of Atlanta in an effort to re-create the major homecourt atmosphere that surrounded the Yellow Jackets throughout the 1980s, 1990s and into the middle of the 2000s. The result has been 29 wins and eight sellouts in two seasons at McCamish Pavilion, including a program-record 17 home wins in his first year.

In his first season at the helm, his Yellow Jacket team defied all pre-season expectations by winning 21 games, including four in the National Invitation Tournament. Tech posted an 8-10 ACC record, which included victories over No. 9 North Carolina, No. 6 Florida State and No. 14 Notre Dame, who all finished among the top four in the ACC regular season. He was named Coach of the Year in the ACC and in NABC District 2.

Implementing a high-energy style of play and creative offensive and defensive schemes, Pastner and his staff guided the Yellow Jackets all the way to the finals of the NIT for the first time in 46 years. Two of his players earned all-Atlantic Coast Conference honors; junior center Ben Lammers was named second-team All-ACC and ACC Defensive Player of the Year, while freshman guard Josh Okogie was named to the ACC All-Freshman team.

Though hampered by several significant injuries and other issues in 2017-18, Tech still was able to knock off a pair of top-25 teams while Lammers and Okogie again earned conference honors, and Okogie developed into an NBA first-round draft choice.

Pastner, who turned 41 in the fall, compiled a 167-73 record over seven seasons as the head coach at Memphis, where the Tigers earned bids to the NCAA Tournament four times. He tied for the 10th most wins for a head coach in his first seven seasons in Division I basketball history, and is the second winningest active coach under the age of 40 in NCAA Division I.

Despite his young age, Pastner has been involved in basketball at the Division I level for 21 years, as a player and an assistant coach at Arizona, and as an assistant coach and the head coach at Memphis. He has been a part of teams that have won 524 games, played in 17 NCAA Tournaments and 19 total post-season events. Teams he has been involved with have won 12 conference tournament or regular-season championships, advanced to seven Sweet Sixteens, five Elite Eights, two Final Fours and two NCAA championship games.

As an NCAA head or assistant coach and an AAU head coach, he has coached nearly 25 NBA draft selections.

Pastner's Memphis teams averaged 23.9 wins per season and compiled a conference regular-season record of 82-36, including a conference winning streak of 28 games. The Tigers went 11-4 in Conference USA and American Athletic Conference tournaments, including three championships.

He guided Memphis to five post-season berths, the NIT in 2010 and the NCAA Tournament in 2011, 2012, 2013 and 2014. Pastner twice won Conference USA Coach of the Year honors (2010, 2013) by various organizations and news media.

Pastner was born in Glen Dale, W.Va., and grew up in Kingwood, Texas. He earned his bachelor's degree in family studies in December of 1998, in just two and a half years, from Arizona and his master's degree in teaching and teacher education from Arizona in December of 1999, all while lettering four years in basketball under head coach Lute Olson.

He married the former Kerri Lamas of Sierra Vista, Ariz., in 2009. He has a stepson (Ethan) and three daughters, Payten, Kamryn and Harper.

Pastner as a Head Coach

Season	School	Overall	Conference	Postseason
2009-10	Memphis	24-10	13-3/2nd	NIT second round
2010-11	Memphis	25-10	10-6/4th	NCAA Tournament
2011-12	Memphis	26-9	13-3/1st	NCAA Tournament
2012-13	Memphis	31-5	16-0/1st	NCAA Tournament, round of 32
2013-14	Memphis	24-10	12-6/t-3rd	NCAA Tournament, round of 32
2014-15	Memphis	18-14	10-8/t-5th	
2015-16	Memphis	19-15	8-10/7th	
at Memphis	7 years	167-73	82-37	
2016-17	Georgia Tech	21-16	8-10/11th	NIT finals
2017-18	Georgia Tech	13-19	6-12/13th	
2018-19	Georgia Tech	13-17	5-12	
at Ga. Tech	3rd year	47-52	19-34	
Career	10th year	214-125	101-71	

Pastner Resume

- · Head coach, Georgia Tech (2016-present)
- Head coach, Memphis (2009-16) 4 NCAA Tournaments, 1 NIT, 4 Conference USA titles
- Assistant coach under John Calipari, Memphis (2008-09) NCAA Sweet 16, C-USA champions • Assistant coach under Lute Olson, Arizona (2002-08) - 6 NCAA Tourtnaments, 2 Pac-10 titles
- Basketball staff assistant under Lute Olson, Arizona (2000-02) Pac-10 champions in 2002
 Played collegiately for Lute Olson, Arizona (1996-2000) 4 NCAA Tournaments, 1997 National Champions, 2 Pac-10 titles

4 • Brandon Alston • G • 6-5 • 203 • r-Sr.

- Wing guard who has split time as a starter and a reserve ... Double figures in nine games
- Has played "three-and-D" role, but worked hard to make his game more versatile offensively ... Averaging just under 19 minutes this season (13.3 mpg in ACC games)
- Scored season-high 17 in season-opener against Lamar, 16 at Tennessee, 14 vs. St. John's ... Scored 10, 10, 14, 7 in four-game stretch before Syracuse, 13-25 FG, 10-11 FT)
- Scored 11 in second meeting vs. Clemson (4-6 FG)
- Has made team-best 38.9 percent from three-point land, and 83.7 percent from the free throw
- Connected on 22 of his last 23 free throw attempts dating back to the St. John's game on Dec. 1, and is 12-of-12 dating back to the ACC opener against Wake Forest ... Has not been to the free throw line last four games
- His .461 overall field goal rate best among Tech guards
- Graduate transfer in his last season with Tech after playing two seasons at Lehigh and earning his undergraduate degree in three years

CAREER HIGHS

Points: 20. UTRGV -- 11/22/17

Rebounds: 6, UTRGV -- 11/22/17

Assists: 5, at Pittsburgh -- 1/13/18; Gardner-Webb -- 12/17/18

Steals: 2, at Tennessee -- 11/13/18; Florida A&M -- 12/9/18

Blocks: 1, 4 times

FG made: 6, 4 times

FG attempts: 11, Bethune-Cookman -- 11/19/17

3FG made: 4, Lamar -- 11/9/18

3FG attempts: 8, Kennesaw State -- 12/28/18

FT made: 8, at Tennessee -- 11/13/18

FT attempts: 8, 4 times

Minutes: 38, Coppin State -- 12/27/17; Wake Forest -- 3/3/18

10 • Jose Alvarado • G • 6-0 • 176 • So.

- Tough, determined, high-motor point guard who is an ironman running the Jackets' offense
- Leads Tech in scoring (12.8 ppg), assists (3.3 pg) and steals (1.8 pg)
- Averaging 12.6 ppg, 3.8 rpg, 3.5 apg, 1.8 steals in ACC games
- Surging in last five games by scoring 17 points against Florida state, a career-high 29 against Pittsburgh, 20 at Miami, 12 at Virginia, 21 vs. Boston College, leading the Jackets in each game
- Converted 32-of-63 field goals, 12-of-28 from three-point range, 23-of-31 from the free throw line, adding 23 rebounds, 20 assists and nine steals (previous six games: 24 points, 10-of-59 FG, 3-for-26 from 3-point range, attempted just two free throws)
- One turnover in 81 minutes in last two games
- Averaged 15.6 points over Tech's first six ACC games (he missed Louisville game with a groin injury) ... Shot 44.7 percent from the floor, 11-of-24 (44 pct.) from three-point range, and 25-of-31 (80.6 pct.) from the foul line
- Has averaged 36.0 minutes in ACC games (6th in the conference), played full 40 minutes against Notre Dame (2nd meeting), Pitt and Miami ... Has 12 complete games in his career, three this
- Double figures in 19 games this season, including 24 at Northwestern, 20 at Arkansas. 20 vs. Virginia Tech. 21 vs. Boston College
- Has 35 career double-figure scoring games (16 as a freshman) ... Has topped 20 points 10 times
- Missed final seven games last season after suffering a dislocated left elbow 12 minutes into Tech's Feb. 11 game against Duke ... Had surgery to repair and was sidelined the remainder of the season ... Recovered in time to participate in workouts during summer school

CAREER HIGHS

Points: 29, Pittsburgh -- 2/20/19

Rebounds: 9, at Arkansas -- 12/19/18

Assists: 7, Florida A&M -- 12/17/17; Wake Forest -- 1/5/19

Blocks: 1, East Carolina -- 11/16/18; at Northwestern -- 11/28/18; Pittsburgh -- 2/20/19

FG made: 9, at Arkansas -- 12/19/18; Pittsburgh -- 2/20/19

FG attempts: 20, Georgia -- 12/22/18

3FG made: 4, 6 times

3FG attempts: 10, Grambling State -- 12/1/17

FT made: 9, Pittsburgh -- 2/20/19

FT attempts: 10, Bethune-Cookman -- 11/19/17; Wright State -- 12/22/17; Pittsburgh -- 2/20/19; Boston

Minutes: 45 (ot), at Boston College -- 2/4/18; 40 (regulation), 12 times



BIO UPDATES

1 • James Banks III • C • 6-9 • 243 • Jr.

- Imposing physical presence in the middle, can be an excellent rim protector and rebounder for the Jackets ... Has a wingspan of 7 feet, 5.35 inches and a standing reach of 9 feet, 3.5 inches
- Transferred from Texas after last season and was granted immediate eligibility by the NCAA on Nov. 13, enabling him to join the Jackets on the court for their game at Tennessee ... Moved into the starting lineup in game 6 against St. John's
- Receiving the most extensive playing time of his career (29.9 minutes per game, 32.6 mpg vs. ACC) ... Started Tech's last 24 games
- Tech's No. 2 scorer in ACC games (11.0 ppg) and overall (10.2 ppg) ... Has converted 54.3 percent of his field goal tries in all games, 52.5 percent in ACC games
- Ranks 12th nationally in blocked shots ... Ranks 10th in the ACC in rebound average in all games (7.6) ... 23 blocks in his last eight games
- Has converted 72.2 percent of his free throws in ACC games, 6.9 rebounds and 2.41 blocks per game (No. 2 in the ACC)
- Scored 20 points and hit 9-11 FG in his ACC debut vs. Wake Forest, 16 points each vs. Syracuse and Clemson (1st meeting), 24 (9-17 FG) vs. Louisville, 16 in first meeting vs. Notre Dame, 18 (8-9 FG) vs. Boston College
- Has six double-doubles this season at Northwestern (12 points/12 rebounds), vs. St. John's (14 pts/12 rebs), Gardner-Webb (22 pts, 12 rebs), at Arkansas (14 pts, career-high 14 rebs), Louisville (career-high 24 pts, 11 rebs), Notre Dame (16 pts, 10 rebs)
- Played 46 games (10.7 minutes per game) in two seasons at Texas, averaging 1.7 points and 2.3 rebounds ... Has already surpassed his two-year Texas totals in all offensive categories

CA	•	7 -	-	•	v	η	1	77	13
7.1	m	ы	5	\mathbf{n}		ıl	16		(-5)

Points: 24, Louisville -- 1/19/19

Rebounds: 14, at Arkansas -- 12/19/18

Assists: 5, Florida A&M -- 12/9/18

Steals: 3, at Syracuse -- 1/12/19

Blocks: 7, Clemson -- 2/6/19

FG made: 10, Gardner-Webb -- 12/17/18

FG attempts: 17, Louisville -- 1/19/19

FT made: 6, Louisville -- 1/19/19

FT attempts: 9, Louisville -- 1/19/19 Minutes: 38, Notre Dame -- 1/22/19

3 • Evan Cole • F • 6-9 • 217 • So.

- Solid play off the bench after return from ankle injury personal bests of 11 points against Kennesaw State, then 16 against USC Upstate, nine points against Wake Forest, eight at Syracuse, seven at Duke and ESLI.
- Saw his most extensive playing time since the season's first two games (14.5 mpg) until a run-in with the flu sidelined him for three more games ... 25-of-47 from the floor, 5.3 ppg, 3.0 rpg in those 12 games
- Versatile frontcourt player who started Tech's first two games this season ... Missed seven of the next nine games recovering from a sprained left ankle suffered in game 2 at Tennessee ... Success comes from hard cutting offensively and crashing the glass at both ends of the floor
- Played in 24 games as a freshman, averaging 13.8 minutes in them ... Started the last seven games of the season, averaging 27.4 minutes, 5.7 points and 5.3 rebounds (16-32 FG, 4-9 on 3s) ... First career double-double (10/10) vs. Wake Forest in final regular-season game
- Originally signed a letter-of-intent to attend UNC-Wilmington, but received a release when the Seahawks' coach, Kevin Keatts, left to become the head coach at NC State ... Highly skilled player with good athleticism and shooting ability

CAREER HIGHS

Points: 16, USC Upstate -- 1/2/19

Rebounds: 10, Wake Forest -- 3/3/18

Assists: 2, USC Upstate -- 1/2/19; at Syracuse -- 1/12/19

Steals: 2, Lamar -- 11/9/18; Kennesaw State -- 12/28/18

Blocks: 2, Wake Forest -- 3/3/18 ; Wake Forest -- 1/5/19

FG made: 6, USC Upstate -- 1/2/19

FG attempts: 8, USC Upstate -- 1/2/19 ; Wake Forest -- 3/3/18

3FG made: 2, at Clemson -- 2/24/18

3FG attempts: 3, USC Upstate -- 1/2/19; Kennesaw State -- 12/28/18

FT made: 4, Florida A&M -- 12/9/18 ; at Syracuse -- 1/12/19

FT attempts: 6, at Syracuse -- 1/12/19

Minutes: 36, Wake Forest -- 3/3/18

0 • Michael Devoe • G • 6-4 • 188 • Fr.

- Four-star prep prospect with a high IQ who has averaged 31.3 minutes per game ... Ranks 10th in ACC in average minutes in conference games (35.2)
- Started Tech's last 21 games, beginning Dec. 19 at Arkansas
- Tech's third-leading scorer overall (9.8) and in ACC games (10.8 ppg) ... Has hit 44.4 percent of his three-point tries on conference play, best on the team and better than all but one of the qualifying ACC players in conference rankings (2.0 made per game minimum)
- Has connected on 28-for-59 three-point shots over Tech's last 12 games (47.5 pct.) ... Scored career highs in consecutive games with 18 at Notre Dame, then 22 at Virginia Tech (12-24 FG, 8-12 3pt combined) ... Double figures last three games, including 20 vs. Boston College
- Scored in double digits 14 times, including eight times in his last 12 games -- had 13 at Miami,
 10 at Virginia
- . No. 2 on team in steals (41), has blocked 16 shots
- Hitting 70.8 percent from the foul line (63-of-89), second on team in FT and third in FTA
- Tremendous improvement in his rebounding, averaging 3.7 in conference play, 28 in last seven games
- Missed six weeks of preseason practice with an injured right big toe, but steadily improved after returning to the court
- Consensus four-star prospect listed No. 43 nationally and No. 13 at the point guard position by Rivals; No. 45 overall and No. 9 at his position by 247Sports rankings

CAREER HIGHS

Points: 22, at Virginia Tech -- 2/13/19

Rebounds: 8, at Notre Dame -- 2/10/19

Assists: 6, Kennesaw State -- 12/28/18; at Notre Dame -- 2/10/19

Steals: 4, East Carolina -- 11/16/18; Florida A&M -- 12/9/18; Duke -- 1/26/19

Blocks: 2, at Northwestern -- 11/28/18

FG made: 6, Georgia -- 12/22/18 ; at Notre Dame -- 2/10/19 ; at Virginia Tech -- 2/13/19

FG attempts: 17, Boston College -- 3/3/19

3FG made: 4, at Notre Dame -- 2/10/19 ; at Virginia Tech -- 2/13/19 ; Boston College -- 3/3/19

3FG attempts: 9, Boston College -- 3/3/19

FT made: 7, UTRGV -- 11/21/18

FT attempts: 8, UTRGV -- 11/21/18 ; Wake Forest -- 1/5/19

Minutes: 45 (ot), Boston College -- 3/3/19 ; 40 (regulation), at Notre Dame -- 2/10/19

34 • Abdoulaye Gueye • F • 6-9 • 217 • r-Sr.

- Named is pronounced "ab-doo-LIE GAY"
- Wiry "stretch-4" forward with long arms who plays on the interior but is quick and athletic enough to defend the wing ... Has emerged as a quality complement to James Banks in the frontcourt in conference play
- Has a 7-foot, 1-inch wingspan and a 9-foot, 1-inch reach
- Played very well over eight-game stretch before 2/13 at Virginia Tech (missed Clemson and Louisville with medical condition), scoring in double figures seven times and averaging 12.0 points and 5.1 rebounds while hitting a career-best 52.6 percent of his shots from the floor
- Was Tech's high scorer three times (14 at Duke, 14 vs. UNC, 15 at FSU) during that stretch
- Played off the bench in Tech's last six games as Jackets switched to a 4-out, 1-in alignment ...
 Last 5 games (was scoreless in 4 min at VT): 6.2 ppg, 3.3 rpg, 14-27 FG
- Started Tech's first six games this season (6.3 ppg, 4.5 rpg) ... Gave way to James Banks in the starting lineup, but returned to start alongside Banks in seven ACC games beginning Jan. 12 at Syracuse
- Matched career-high of 16 points (7-7 FG) with eight rebounds in 19 minutes against Kennesaw State on the eve of the conference season
- Disruptive on the defensive end ... Developed into a dependable scorer in the post and a good passer on the offensive end

CAREER HIGHS

Points: 16, at Pittsburgh -- 1/13/18; Kennesaw State -- 12/28/18

Rebounds: 9, Yale -- 1/6/18; Ohio -- 11/18/16; at Louisville -- 2/8/18

Assists: 5, UTRGV -- 11/22/17

Steals: 3, Yale -- 1/6/18 ; East Carolina -- 11/16/18 ; UTRGV -- 11/21/18

Blocks: 5, Syracuse -- 1/31/18; Lamar -- 11/9/18

FG made: 7, at Pittsburgh -- 1/13/18; Clemson -- 1/28/18; Kennesaw State -- 12/28/18; Duke -- 1/26/19; North Carolina -- 1/29/19

FG attempts: 16, Duke -- 1/26/19

3FG made: 2, UTRGV -- 11/22/17

3FG attempts: 3, UTRGV -- 11/22/17

FT made: 6, at Florida State -- 01/24/18; at Florida State -- 1/24/18; Bethune-Cookman -- 11/19/17

FT attempts: 8, Bethune-Cookman -- 11/19/17; UTRGV -- 11/22/17

Minutes: 39, at Louisville -- 2/8/18



13 • Curtis Haywood II • F • 6-5 • 202 • So.

- Gives Tech a three-point threat, high basketball IQ and defensive skills, though he has struggled mightily with his shot since scoring 23 points in back-to-back road games against Syracuse and Clemson in early January
- Tech's sixth-leading scorer (5.6 ppg) with 59 assists (3rd on team) with 34 steals (third on team) ... Has 18 games with one or no turnovers this season
- Scored 15 points at Syracuse, hitting 3-of-6 from three-point range, with a career-high seven assists in the Tech victory ... Scored eight (2-3 on 3s) at Clemson
- · Helped Tech's win over Boston College with seven rebounds and six assists
- Has hit just 5-of-44 from three-point range in Tech's last 13 games (went 3-for-9 combined in wins over Pitt, BC)
- Over the same stretch, he has rebounded well (3.3 per game) and has 22 assists with 12 steals
- Scored career-high 18 points (5-9 FG, 3-5 on 3s, 5-6 FT) vs. East Carolina, 12 vs. Gardner-Webb
- Second behind Alvarado in three-pointers made and attempts (28.2 pct. on 110 attempts)
- Long-armed and athletic wing who played 15 games and started seven before missing the last 11 of the season with a stress reaction in his right leg ... Has a 6-foot, 11-inch wingspan

CAREER HIGHS

Points: 18, East Carolina -- 11/16/18 Rebounds: 8, Tennessee -- 12/3/17

Assists: 7, at Syracuse -- 1/12/19 Steals: 4, UTRGV -- 11/21/18 Blocks: 2, Louisville -- 1/19/19

FG made: 6, at Syracuse -- 1/12/19

FG attempts: 10, at Syracuse -- 1/12/19; North Carolina -- 1/29/19

3FG made: 4, Gardner-Webb -- 12/17/18 3FG attempts: 8, Gardner-Webb -- 12/17/18

FT made: 5, East Carolina -- 11/16/18 FT attempts: 6, East Carolina -- 11/16/18

Minutes: 38, at Syracuse -- 1/12/19; Boston College -- 3/3/19

12 • Khalid Moore • F • 6-6 • 200 • Fr.

- Athletic and long (7-foot, 0.5-inch wingspan) forward with good scoring ability and basketball IQ
- Has played in all but one games this season (DNP-CD vs. Prairie View A&M), starting eight games during that stretch
- Averaged 2.9 points and 1.2 rebounds in ACC games, hitting 48.3 percent of his field goal tries, 59.4 percent from the foul line
- Career-high 14 points (6-6 FG, 2-2 on 3s) vs. Florida A&M, 10 at Arkansas
- Top ACC game was eight points vs. North Carolina (2-2 FG, 4-4 FT)
- Gives Tech two New York natives on the roster ... Came from the same high school (Archbishop Molloy) as Yellow Jackets' legendary point guard Kenny Anderson, and played on the same AAU team as teammate Jose Alvarado
- Rated a three-star prospect by most services, though he was a 4-star by ESPN

CAREER HIGHS

Points: 14, Florida A&M -- 12/9/18 Rebounds: 4. UTRGV -- 11/21/18

Assists: 3, at Northwestern -- 11/28/18; at Arkansas -- 12/19/18; at Virginia Tech -- 2/13/19

Steals: 2, at Northwestern -- 11/28/18 ; Florida A&M -- 12/9/18 ; Wake Forest -- 1/5/19 Blocks: 1, Georgia -- 12/22/18 ; Florida A&M -- 12/9/18

FG made: 6, Florida A&M -- 12/9/18

FG attempts: 7, at Arkansas -- 12/19/18; Georgia -- 12/22/18

3FG made: 2, Florida A&M -- 12/9/18

3FG attempts: 2, Georgia -- 12/22/18 ; Florida A&M -- 12/9/18

FT made: 6, Wake Forest -- 1/5/19

FT attempts: 6, at Arkansas -- 12/19/18; Wake Forest -- 1/5/19; Boston College -- 3/3/19

Minutes: 34, at Arkansas -- 12/19/18

24 • Sylvester Ogbonda • C • 6-10 • 237 • r-Jr.

- Last name pronounced "oh-BOND-uh"
- Remains a backup at the center position, averaging 6.7 minutes, 1.8 points and 1.7 rebounds
- Played 23 minutes against Lamar, two more than he logged all of last season, and set career highs of seven points and nine rebounds
- Minutes evaporated once James Banks became eligible (35 total in eight games) ... Has played 18 minutes in four ACC games
- Played in just nine games, six in the ACC, last season, but saw 10 minutes against Virginia Tech and scored seven points with four rebounds, all season highs
- Sat out the 2015-16 season as a redshirt ... Long and mobile with excellent athletic ability ... Runs the floor well and is agile around the rim ... Good shot blocker who also blocks out well as a rebounder
- Originally from Nigeria, attended the National Christian Academy in Fort Washington, Md.

CAREER HIGHS

Points: 8, Tusculum -- 2/7/17 Rebounds: 9, Lamar -- 11/9/18

Assists: 4, Lamar -- 11/9/18

Steals: 1, Lamar -- 11/9/18; Duke -- 1/26/19

Blocks: 2, at Clemson -- 1/16/19 FG made: 2, Lamar -- 11/9/18

FG attempts: 7, Tusculum -- 2/7/17

FT made: 3, Lamar -- 11/9/18 FT attempts: 5, Lamar -- 11/9/18

Minutes: 23, Lamar -- 11/9/18

2 • Shembari Phillips • G • 6-3 • 202 • r-Jr.

- Sat out last season after transferring from Tennessee, has two years of eligility with Tech
- Started Tech's first six games, averaging 19.7 minutes, 4.7 points and 1.3 assists per game
- Played in 11 of Tech's last 18 games, but played 10 minutes at Clemson and 22 against Louisville in the absences of Brandon Alston and Jose Alvarado
- Did not travel to Notre Dame (2/10) or Virginia Tech (2/13) because of the flu
- Scored 10 points against Lamar with four assists in the season opener
- Has hit 32.6 percent from the floor and 4-of-22 from three-point range
- Part-time starter at Tennessee (24 starts, 64 games) over two years with the Volunteers who shot 37.1 percent from three-point range and 77 percent from the free throw line ... Proved himself to be a capable scorer and established a reputation as a good defender

CAREER HIGHS

Points: 23, at Vanderbilt, 3/1/16

Rebounds: 7 (4 times), last at LSU, 3/1/17

Assists: 7, vs. Georgia Tech, 12/3/16

Steals: 3, Lamar -- 11/9/18*

Blocks: 1 (11 times), last vs St. John's -- 12/1/18*

FG made: 8, at Vanderbilt, 3/1/16

FG attempts: 17, at Vanderbilt, 3/1/16

3FG made: 4, at Vanderbilt, 3/1/16

3FG attempts: 5, at Vanderbilt, 3/1/16; Missouri, 2/18/17

FT made: 9, vs. Texas A&M, 1/9/16

FT attempts: 10, vs. Texas A&M, 1/9/16

Minutes: 38, vs. LSU, 2/20/16

*with Georgia Tech



BIO UPDATES

35 • Kristian Sjolund • F • 6-7 • 200 • Fr.

- Successful and versatile high school performer with international experience
- Has the ability to stretch the floor with his jump shot, has impressive shot mechanics, a smooth shooting motion and deep range on his shot ... Runs the floor well, has good athleticism, hands and footwork
- Has a 6-foot, 10.25-inch wingspan, and has gained 10 pounds and two inches on his vertical jump since pre-season while doing extra work with strength coach on practice days
- Played in 19 games, with his most extensive court time coming in Tech's six games before Boston College (48 points in 127 minutes) ... Did not play vs. BC
- Two double-figure games in that stretch, 11 points each against Virginia Tech and Florida State
- In his 13 games prior to that, scored nine total points in 62 total minutes
- Played with Norway in the 2015 FIBA U16 European Championships, averaging 18.7 points and 5.9 rebounds a game; then in 2017, he played in the U18 Nordic Championship and scored 7.2 points a game

CAREER HIGHS

Points: 11, at Virginia Tech -- 2/13/19; Florida State -- 2/16/19

Rebounds: 6, at Virginia Tech -- 2/13/19

Assists: 1, 3 times

Steals: 2, at Miami -- 2/23/19

Blocks: 1. at Virginia Tech -- 2/13/19 ; Florida State -- 2/16/19

FG made: 4, at Virginia Tech -- 2/13/19

FG attempts: 8, at Virginia Tech -- 2/13/19; Florida State -- 2/16/19

3FG made: 3, at Virginia Tech -- 2/13/19; Florida State -- 2/16/19

3FG attempts: 7, at Virginia Tech -- 2/13/19 ; Florida State -- 2/16/19 ; Pittsburgh -- 2/20/19

FT made: 3, Pittsburgh -- 2/20/19

FT attempts: 4, Pittsburgh -- 2/20/19

Minutes: 28, Florida State -- 2/16/19

5 • Moses Wright • F • 6-9 • 217 • So.

- Raw, but athletic froncourt player who has played basketball competitively only since age 14
 before signing with Tech in spring of 2017 ... Has the ability to impact the game at both ends with
 his shooting, rebounding and shot-blocking ability
- Started 19 games, initially replacing the injured Evan Cole (who started Tech's first two games), before a DNP at Syracuse
- Started last five games against FSU, Pitt, Miami, Virginia and Boston College
- Averaged 11.7 points and 4.3 rebounds in Tech's last six games, hitting 23-of-51 shots from the floor ... Has two double-digit games in last three (career-high 19 at Miami, 10 vs. Boston College)
- Played 21 minutes off the bench at Clemson and started against Louisville with Abdoulaye Gueye absent (16 points, seven rebounds, 7-12 FG) earlier in the ACC schedule
- DNP-CD at Notre Dame (2/10), but came off the bench to score seven points in 24 minutes at Virginia Tech (2.13)
- Scored 11 points vs. UTRGV (5-8 FG), 12 points (5-8 FG) vs. St. John's, 10 (5-8 FG) vs. Kennesaw State for his only other double-digit games
- Averaging 16.1 minutes in ACC games, 5.3 points and 3.3 rebounds, 44.9 percent from the floor
- Grew four inches and added 40 pounds after his sophomore year in high school... has a 6-foot, 11.25-inch wingspan
- First North Carolina native to sign with Tech since Anthony Morrow (Charlotte), who played at Tech from 2004-08 and was an eight-year NBA veteran

CAREER HIGHS

Points: 19, Florida A&M -- 12/17/17; at Miami -- 2/23/19

Rebounds: 8, Bethune-Cookman -- 11/19/17 ; Virginia Tech -- 2/17/18

Assists: 5, Kennesaw State -- 12/28/18

Steals: 3, at Tennessee -- 11/13/18 Blocks: 1, 7 times

FG made: 9, at Miami -- 2/23/19

FG attempts: 13, at Miami -- 2/23/19

3FG made: 1, at Tennessee -- 11/13/18; East Carolina -- 11/16/18; at Miami -- 2/23/19

3FG attempts: 4, Virginia Tech -- 2/17/18

FT made: 2, 5 times

FT attempts: 7, Florida A&M -- 12/17/17

Minutes: 35, at Virginia -- 2/21/18

11 • Evan Jester • F • 6-6 • 191 • So.

- All-state wing forward from suburban Atlanta and one of the top prep programs in the state of Georgia who joined the Yellow Jackets' program as a non-scholarship player for the fall 2017 term
- Played four seasons of basketball at Sandy Creek High School, helping lead the Patriots to a 23-8 record and a berth in the semifinals of the Georgia state AAAA playoffs
- Named to the Georgia Athletic Coaches Association AAAA all-state team and all-region player of the year, also to the all-state team named by Hoopseen

45 • Shaheed Medlock • G • 6-5 • 196 • Jr.

- Non-(athletic)-scholarship player who enrolled at Tech and joined the basketball program in the summer of 2016 ... Was not on the team in 2017-18, but returned this fall ...
- Attending Tech on a Bill Gates Millennium Scholarship
- Earned a reputation as an outstanding defensive player in high school

55 • Malachi Rice • G • 6-0 • 186 • So.

- Left-handed point guard who played four years, lettering in three, on the varsity team at Brebeuf Jesuit Preparatory School ... Led Brebeuf to Circle City Conference championships twice
- Older brother Solomon is a distance runner on the track team at Columbia University .. Twin brother Isaiah is a freshman walk-on basketball player at Vanderbilt ... His uncle, Kenneth Rice, played basketball at Alabama from 1988-91



MISCELLANEOUS

*Winter white uniform, #Harlem Renaissance uniform

N13 at 1 N16 EAM N21 UT N23 PR N28 at I N28 N28 at I N29 N28 N29	MAR Fennessee ST CAROLINA RIO GRANDE VALLEY AIRIE VIEW ASM Northwestern St. John's ORIDA ASM RDNER-WEBB Arkansas ORIGIA NNESAW STATE C UPSTATE KE FOREST TIGINIA TECH Syyracuse Clemson	Gueye Gueye Gueye Gueye Gueye Gueye Banks III	Cole Cole Wright	Haywood II Moore Moore Moore Moore Moore Moore	Phillips Phillips Phillips Phillips Phillips Phillips Phillips Alston Alston Alston Devoe Devoe Devoe Devoe Devoe Devoe	Alvarado
N16 EA. N21 UTT. N23 PR. N28 at I US. D11 vs. D9 FL. D17 GA. D19 at A. D19 US. D17 GA. D19 at A. D19 US. D17 GA. D19 at A. D19 at A. D19 US. D10 US. D10 US. D110 at US. D110	ST CAROLINA RIO GRANDE VALLEY AIRIE VIEW A&M Northwestern St. John's ORIDA A&M RDNER-WEBB Arkansas ORGIA NNESAW STATE C UPSTATE URE FOREST GGINIA TECH Syracuse	Gueye Gueye Gueye Gueye Banks III	Wright	Haywood II Moore Moore Moore Moore	Phillips Phillips Phillips Phillips Phillips Phillips Alston Alston Alston Devoe Devoe Devoe Devoe Devoe Devoe	Alvarado Alston Alvarado
\(\text{V21}\) \(\text{UT}\) \(\text{V23}\) \(\text{PR}\) \(\text{V23}\) \(\text{PR}\) \(\text{V28}\) \(\text{at I}\) \(\text{V32}\) \(\text{V32}\) \(\text{GE}\) \(\text{D22}\) \(\text{GE}\) \(\text{D22}\) \(\text{GE}\) \(\text{D22}\) \(\text{GE}\) \(\text{J2}\) \(\text{US}\) \(\text{J2}\) \(\text{US}\) \(\text{J3}\) \(\text{J5}\) \(\text{W4}\) \(\text{J1}\) \(\text{J1}\) \(\text{at I}\) \(\text{J1}\) \(\text{J1}\) \(\text{at I}\) \(\text{J1}\) \(\text{J2}\) \(\text{M0}\) \(\text{J2}\) \(\text{J2}\) \(\text{M0}\) \(\text{J22}\) \(\text{M0}\) \(\text{M0}\) \(\te	RIO GRANDE VALLEY AIRIE VIEW A&M Northwestern St. John's ORIDA A&M RDNER-WEBB Arkansas ORGIA NNESAW STATE C UPSTATE AKE FOREST RGINIA TECH Syracuse	Gueye Gueye Gueye Banks III	Wright	Haywood II Moore Moore Moore Moore Moore	Phillips Phillips Phillips Phillips Alston Alston Alston Devoe Devoe Devoe Devoe Devoe Devoe	Alston Alvarado
N23 PR N28 at II N29 at II N29 TL N29	AIRIE VIEW A&M Northwestern St. John's ORIDA A&M RDNER-WEBB Arkansas ORGIA NNESAW STATE C UPSTATE AKE FOREST TIGINIA TECH Syracuse	Gueye Gueye Banks III	Wright	Haywood II Haywood II Haywood II Haywood II Haywood II Moore Moore Moore Moore Moore Moore	Phillips Phillips Alston Alston Alston Devoe Devoe Devoe Devoe Devoe Devoe	Alvarado Alvarado Alvarado Alvarado Alvarado Alvarado Alvarado Alvarado Alvarado Alvarado
N28 at II D1 vs. D9 FL(0) D17 GA D19 at A D19 at	Northwestern St. John's ORIDA A&M RDNER-WEBB Arkansas ORGIA NNIESAW STATE C UPSTATE AKE FOREST GIGINA TECH Syracuse	Gueye Banks III	Wright	Haywood II Haywood II Haywood II Haywood II Moore Moore Moore Moore Moore Moore	Phillips Alston Alston Alston Devoe Devoe Devoe Devoe Devoe Devoe Devoe	Alvarado Alvarado Alvarado Alvarado Alvarado Alvarado Alvarado Alvarado Alvarado
D1 vs. D9 FL/D17 GA D19 at A D19 at B D	St. John's ORIDA A&M RDNER-WEBB Arkansas ORGIA NNESAW STATE C UPSTATE AKE FOREST RGINIA TECH Syracuse	Banks III	Wright	Haywood II Haywood II Haywood II Moore Moore Moore Moore Moore Moore Moore	Alston Alston Alston Devoe Devoe Devoe Devoe Devoe Devoe Devoe	Alvarado Alvarado Alvarado Alvarado Alvarado Alvarado Alvarado Alvarado
D9 FL/D17 GAD D17 GAD D19 at // D19 at // D22 GE D28 KEI D28 KEI D2 US D3 VIPI D12 at \(\frac{1}{2} \) US D15 WA D19 VIPI D12 at \(\frac{1}{2} \) US D16 at \(\frac{1}{2} \) US D16 at \(\frac{1}{2} \) US D17 D18 AT \(\frac{1}{2} \) US D18 D19 VIPI D19 US D1	ORIDA A&M RDNER-WEBB Arkansas ORGIA NNESAW STATE C UPSTATE AKE FOREST AGINIA TECH Syracuse	Banks III	Wright	Haywood II Haywood II Moore Moore Moore Moore Moore Moore Moore Moore	Alston Alston Devoe Devoe Devoe Devoe Devoe Devoe Devoe	Alvarado Alvarado Alvarado Alvarado Alvarado Alvarado Alvarado
D17 GAD17 GAD17 GAD17 GAD18 GAD19 at AD22 GED28 KEID2 USD5 WAD19 VIPID GAD18 G	RDNER-WEBB Arkansas ORGIA NNESAW STATE C UPSTATE AKE FOREST GINIA TECH Syracuse	Banks III	Wright Wright Wright Wright Wright Wright Wright Wright Wright	Haywood II Moore Moore Moore Moore Moore Moore Moore	Alston Devoe Devoe Devoe Devoe Devoe Devoe Devoe	Alvarado Alvarado Alvarado Alvarado Alvarado
D19 at A D22 GE D28 KE D28 KE J2 US J5 WA J9 VIFF J12 at \$\frac{1}{2}\text{J16} at (\frac{1}{2}\text{J19} LO) J22 NO J22 NO J26 at i J29 NO F2 at i	Arkansas ORGIA NNESAW STATE C UPSTATE AKE FOREST GINIA TECH Syracuse	Banks III Banks III Banks III Banks III Banks III Banks III	Wright Wright Wright Wright Wright Wright Wright	Moore Moore Moore Moore Moore	Devoe Devoe Devoe Devoe Devoe	Alvarado Alvarado Alvarado Alvarado Alvarado
D22 GE D28 KEI J2 US J5 WA J5 WA J9 VIFI J12 at \$\frac{1}{3}\text{J16} at (\frac{1}{3}\text{J19} \text{J16} at (\frac{1}{3}\text{J19} \text{J29} \text{NO} J22 NO J26 at \frac{1}{3}\text{J29} \text{NO} J29 NO F2 at \frac{1}{3}\text{J29} \text{NO}	ORGIA NNESAW STATE C UPSTATE AKE FOREST RGINIA TECH Syracuse	Banks III Banks III Banks III Banks III Banks III	Wright Wright Wright Wright Wright Wright	Moore Moore Moore Moore	Devoe Devoe Devoe	Alvarado Alvarado Alvarado Alvarado
D28 KE J2 US J5 WA J9 VIFI J12 at \$\frac{1}{2}\$ J16 at (1) J19 LO J22 NO J26 at I J29 NO F2 at I	NNESAW STATE C UPSTATE AKE FOREST RGINIA TECH Syracuse	Banks III Banks III Banks III Banks III	Wright Wright Wright Wright	Moore Moore Moore	Devoe Devoe Devoe	Alvarado Alvarado Alvarado
J2 US J5 WA J9 VIF J12 at 3 J16 at 0 J19 L0 J22 N0 J26 at 1 J29 N0 F2 at 1	C UPSTATE AKE FOREST RGINIA TECH Syracuse	Banks III Banks III Banks III	Wright Wright Wright	Moore Moore	Devoe Devoe	Alvarado Alvarado
J5 WA J9 VIF J12 at \$ J16 at 0 J19 L0 J22 N0 J22 N0 J26 at 1 J29 N0 F2 at 1	AKE FOREST RGINIA TECH Syracuse	Banks III Banks III	Wright Wright	Moore	Devoe	Alvarado
J9 VIF J12 at \$ J16 at (J19 LO J22 NO J26 at I J29 NO F2 at I	RGINIA TECH Syracuse	Banks III	Wright			
J12 at \$ J16 at \$ J19 L0 J19 L0 J22 N0 J26 at L J29 N0 F2 at I	Syracuse			Moore	Devne	A I
J16 at (J19 LO J22 NO J26 at L J29 NO F2 at F		Banks III			DUVUU	Alvarauc
J19 L0 J22 N0 J26 at I J29 N0 F2 at I	Clemson		Gueye	Haywood II	Devoe	Alvarado
J22 NO J26 at I J29 NO F2 at I	OIOITIOOTT	Banks III	Cole	Haywood II	Devoe	Alvarado
J26 at I J29 NO F2 at I	UISVILLE	Banks III	Wright	Haywood II	Devoe	Moore
J29 NO F2 at l	TRE DAME	Banks III	Gueye	Haywood II	Devoe	Alvarado
F2 at I	Duke	Banks III	Gueye	Haywood II	Devoe	Alvarado
	RTH CAROLINA	Banks III	Gueye	Haywood II	Devoe	Alvarado
F6 CL	Florida State	Banks III	Gueye	Haywood II	Devoe	Alvarado
	EMSON	Banks III	Gueye	Moore	Devoe	Alvarado
F10 at I	Notre Dame	Banks III	Gueye	Haywood II	Devoe	Alvarado
F13 at \	Virginia Tech	Banks III	Alston	Haywood II	Devoe	Alvarado
F16 FLO	ORIDA STATE	Banks III	Wright	Sjolund	Devoe	Alvarado
F20 PIT	TSBURGH	Banks III	Wright	Sjolund	Devoe	Alvarado
=23 at I	Miami	Banks III	Wright	Sjolund	Devoe	Alvarado
-27 at \	/irginia	Banks III	Wright	Sjolund	Devoe	Alvarado
M3 B0		Banks III	Wright	Haywood II	Devoe	Alvarado

Game		Paint	OffT0	2ndCh	FBreak	Bench
N9	LAMAR	38/30	22/19	11/15	16/21	41/27
N13	at Tennessee	20/22	12/6	11/10	0/4	34/4
N16	EAST CAROLINA	24/28	23/19	8/8	19/18	35/24
N21	UT RIO GRANDE VALLEY	30/16	24/4	5/9	19/3	31/16
N23	PRAIRIE VIEW A&M	36/22	20/10	2/5	15/6	25/9
N28	at Northwestern	32/26	13/17	12/14	9/13	27/12
D1	vs. St. John's	38/28	7/13	8/10	12/11	11/2
D9	FLORIDA A&M	32/16	31/10	7/6	17/11	36/17
D17	GARDNER-WEBB	36/48	6/9	14/10	19/9	8/20
D19	at Arkansas	30/26	13/23	15/3	11/11	10/14
D22	GEORGIA	32/38	14/11	15/6	13/17	14/26
D28	KENNESAW STATE	50/14	27/13	6/0	28/14	45/33
J2	USC UPSTATE	46/24	11/17	5/10	22/14	45/24
J5	WAKE FOREST	34/28	14/16	9/15	15/20	31/10
J9	VIRGINIA TECH	18/20	14/19	1/7	10/14	18/7
J12	at Syracuse	36/16	17/28	8/11	11/9	8/9
J16	at Clemson	32/26	9/17	2/6	2/4	18/10
J19	LOUISVILLE	34/38	10/16	2/5	8/24	5/25
J22	NOTRE DAME	32/24	16/12	9/18	12/8	7/22
J26	at Duke	40/38	9/24	11/13	8/7	12/5
J29	NORTH CAROLINA	36/22	11/20	9/1	15/24	14/24
F2	at Florida State	28/16	10/13	12/4	4/6	15/25
F6	CLEMSON	14/30	6/14	6/15	7/12	11/5
F10	at Notre Dame	30/24	5/9	7/20	1/10	14/5
F13	at Virginia Tech	22/24	9/17	11/9	2/13	21/11
F16	FLORIDA STATE	12/28	4/9	2/4	19/27	7/35
F20	PITTSBURGH	28/20	11/13	9/13	4/12	18/37
F23	at Miami	34/32	13/14	9/22	13/10	9/12
F27	at Virginia	26/42	9/15	2/12	4/3	7/18
МЗ	BOSTON COLLEGE	44/48	7/14	19/16	10/4	9/9
M6	at NC State					
Georg	ia Tech averages	31.5	13.2	8.2	11.5	19.5
Oppor	nent averages	27.1	14.7	9.9	12.0	16.6

		Uniform		Large	Large		Lead	GT	Орр	Game		
01	pponent	Color	Tip	Lead	Deficit	Ties	Changes	Led	Led	Tied	1st GT Subs	On the Floor at the End
	AMAR	White	LÜ	28				37:37		2:23	Alston for Haywood, 14:28-1st	Alston, Alvarado, Devoe, Haywood II, Wright
113 at	Tennessee	Navy	UT	2	15	1	1	0:56	37:20	1:44	Alston, Devoe, Ogbonda, Wright – 15:58-1st	Alston, Devoe, Moore, Ogbonda, Sjolund
116 EA	AST CAROLINA	White	ECU	32	5	2	5	29:31	9:03	1:26	Alston, Banks, Devoe – 15:04-1st	Jester, Medlock, Ogbonda, Rice, Schafer
l21 UT	TRGV	White	GT	35				38:35		1:25	Alvarado, Banks, Devoe – 14:08-1st	Jester, Moore, Ogbonda, Schafer, Sjolund
123 PF	RAIRIE VIEW A&M	White	GT	11	10	2	1	10:36	26:54	2:30	Alston, Banks – 16:48-1st	Alvarado, Alston, Haywood II, Gueye, Banks
128 at	Northwestern	White	NU		28	1			38:27	1:33	Banks - 19:09-1st	Alston, Alvarado, Devoe, Moore, Gueye
11 vs.	s. St. John's	White	GT	16	8	2	3	23:30	15:39	0:51	Devoe, Gueye, Moore - 14:21-1st	Alston, Alvarado, Phillips, Wright, Banks III
9 FL	ORIDA A&M	White	FAMU	35		1		37:33		2:27	Gueye - 15:56-1st	Cole, Gueye, Ogbonda, Phillips, Sjolund
17 G/	ARDNER-WEBB	White	GT	4	13	4	7	3:43	33:21	2:56	Devoe, Moore, Gueye - 14:40-1st	Alvarado, Alston, Devoe, Moore, Banks III
19 at	Arkansas	Gold	ARK	11	5	5	11	23:38	11:45	4:37	Alston, Gueye - 14:07-1st	Alston, Alvarado, Devoe, Moore, Banks III
22 GE	EORGIA	White*	UGA		16	2			35:49	4:11	Alston – 14:50-1st	Alvarado, Alston, Devoe, Haywood II, Banks II
28 KE	ENNESAW STATE	White	GT	36				38:02		1:58	Haywood II – 12:44-1st	Cole, Medlock, Phillips, Sjolund, Ogbonda
2 US	SC UPSTATE	White	GT	19	4	3	7	29:57	5:51	4:12	Alston, Gueye - 16:57-1st	Alston, Cole, Phillips, Sjolund, Wright
5 W.	AKE FOREST	White	GT	14			1	38:50		1:10	Alston, Haywood, Gueye - 13:03-1st	Alvarado, Devoe, Moore, Cole, Banks III
9 VII	RGINIA TECH	White	GT	2	10	2	3	0:44	36:56	2:50	Alston – 18:23-1st	Alvarado, Devoe, Alston, Gueye, Banks III
12 at	Syracuse	Gold	GT	18	5	4	7	25:39	9:02	5:19	Cole, Moore - 13:01-1st	Alvarado, Haywood II, Moore, Cole, Banks III
16 at	Clemson	White	GT		19				39:42	0:18	Wright - 18:26-1st	Cole, Moore, Ogbonda, Sjolund, Wright
19 LC	DUISVILLE	White*	GT	2	38	1	1	0:22	38:24	1:14	Phillips - 17:47-1st	Phillips, Moore, Sjolund, Wright, Ogbonda
22 NO	OTRE DAME	White	GT	11	2	6	8	30:20	6:39	3:01	Cole, Moore, Phillips, Wright - 10:42-1st	Alvarado, Devoe, Moore, Gueye, Banks III
26 at	Duke	Navy	DU	18	8	4	4	7:03	30:01	2:01	Ogbonda - 16:12-1st	Haywood, Phillips, Ogbonda, Sjolund, Wright
29 NO	ORTH CAROLINA	Gold	GT	3	30	1	3	1:05	35:17	3:38	Moore - 14:57-1st	Gueye, Haywood, Moore, Ogbonda, Sjolund
2 at	Florida State	Navy	GT	6	12	5	5	7:23	27:51	4:46	Alston, Moore, Wright – 14:40-1st	Alston, Devoe, Haywood, Phillips, Cole
6 CL	LEMSON	White#	GT	3	25	2	3	1:12	36:55	2:53	Cole, Haywood - 13:37-1st	Phillips, Moore, Sjolund, Wright, Gueye
10 at	Notre Dame	Gold	GT	9	13	3	3	18:44	17:21	3:55	Moore - 13:25-1st	Alvarado, Devoe, Haywood II, Gueye, Banks I
13 at	Virginia Tech	Navy	VT	5	12	2	4	7:50	30:47	1:23	Sjolund, Wright — 12:41-1st	Alvarado, Alston, Devoe, Sjolund, Banks III
6 FL	ORIDA STATE	White#	FS	1	27	1	4	1:20	37:18	1:22	Alston - 14:52-1st	Alvarado, Moore, Sjolund, Gueye, Banks III
0 Pl	TTSBURGH	White	GT	18	1	1	2	37:22	0:20	2:18	Haywood - 13:16-1st	Alston, Alvarado, Haywood II, Wright, Gueye
3 at	Miami	Gold	GT		20				39:19	0:41	Alston, Haywood, Gueye - 14:43-1st	Alvarado, Devoe, Cole, Wright, Gueye
7 at	Virginia	Gold	VA	4	30	1	6	3:29	36:12	0:19	Gueye - 14:17-1st	Alvarado, Haywood II, Moore, Cole, Banks III
3 BC	OSTON COLLEGE	Navy	BC	9	8	7	7	26:20	13:19	5:21	Moore, Gueye – 13:13-1st half	Alvarado, Devoe, Haywood II, Moore, Gueye
6 at	NC State											

15

2018-19 Georgia Tech Basketball

Georgia Tech Combined Team Statistics (as of Mar 03, 2019) **All games**

Overall record: 13-17 Conf: 5-12 Home: 11-7 Away: 2-9 Neutral: 0-1

					Total		3-Poir	nt	F-Thro	w		Rebou	ınds									
##	Player	gp-gs	min	avg	fg-fga	fg%	3fg-fga	3fg%	ft-fta	ft%	off	def	tot	avg	pf	dq	a	to	blk	stl	pts	avg
10	Alvarado, Jose	29-28	983	33.9	126-317	.397	43-146	.295	77-102	.755	21	90	111	3.8	72	2	96	61	3	52	372	12.8
01	Banks III, James	29-24	868	29.9	114-210	.543	0-0	.000	67-97	.691	77	143	220	7.6	88	5	37	65	70	16	295	10.2
00	Devoe, Michael	30-21	954	31.8	96-238	.403	40-102	.392	63-89	.708	13	88	101	3.4	54	2	73	67	16	41	295	9.8
04	Alston, Brandon	24-5	450	18.8	59-128	.461	21-54	.389	41-49	.837	5	37	42	1.8	39	0	25	35	2	7	180	7.5
34	Gueye, Abdoulaye	28-13	508	18.1	82-159	.516	2-9	.222	28-47	.596	36	71	107	3.8	65	2	25	39	28	18	194	6.9
05	Wright, Moses	28-19			68-156	.436	4-23	.174	18-39	.462	20	77	97	3.5	36	0	20	31	15	12	158	5.6
13	Haywood II, Curtis	29-19			56-157	.357	32-116	.276	19-25	.760	7	71	78	2.7	41	1	59	40	3	34	163	5.6
03	Cole, Evan	18-3		12.3	26-60	.433	4-20	.200	18-26	.692	10	35	45	2.5	28	0	10	21	7	9	74	4.1
12	Moore, Khalid	29-8		15.2		.478	5-15	.333	39-56	.696	5	36	41	1.4	46	0	33	22	2	11	110	3.8
35	Sjolund, Kristian	19-4	189	9.9	18-52	.346	13-41	.317	8-10	.800	2	20	22	1.2	24	0	3	13	2	4	57	3.0
	•						4-22					21	21		25		15				41	2.1
02	Phillips, Shembari	20-6		11.1	15-46	.326		.182	7-9	.778	0			1.1		0		16	3	6		
24	Ogbonda, Sylvester	10-0	67	6.7	6-18	.333	0-0	.000	6-10	.600	7	10	17	1.7	13	1	4	6	3	2	18	1.8
55	Rice, Malachi	2-0	2	1.0	0-1	.000	0-0	.000	0-0	.000	0	0	0	0.0	1	0	0	0	0	0	0	0.0
11	Jester, Evan	2-0	3	1.5	0-0	.000	0-0	.000	0-2	.000	0	1	1	0.5	0	0	0	1	0	0	0	0.0
32	Schafer, Avi	2-0	4	2.0	0-0	.000	0-0	.000	0-0	.000	2	0	2	1.0	1	0	0	0	0	0	0	0.0
45	Medlock, Shaheed	3-0	2	0.7	0-0	.000	0-0	.000	0-0	.000	0	0	0	0.0	1	0	0	0	0	0	0	0.0
	Team										46	57	103					20				
	Total	30	6025		699-1611	.434	168-548	.307	391-561	.697	251	757	1008	33.6	534	13	400	437	154	212	1957	65.2
	Opponents	30	6026		691-1721	.402	191-648	.295	418-609	.686	346	733	1079	36.0	528	7	424	394	98	217	1991	66.4
	AM STATISTICS			GT	OF				Date	0	ppone	ent							Scor	e		Att.
SC	ORING			957	199				11/9/18	L	AMAR						W		88-6	9	4	691
	oints per game			5.2	66	.4			11/13/18	at	Tenn	essee					L		53-6	6	16	219
	coring margin			1.1		-			11/16/18	E	AST C	AROL	INA				W		79-5	4	4	922
	ELD GOALS-ATT		699-1		691-17				11/21/18		TRGV						W		72-4			175
	ield goal pct			434	.40				11/23/18		RAIRII						W		65-5			306
	POINT FG-ATT		168-		191-6				11/28/18		North		rn				L		61-6			378
	point FG pct			307	.20				12/1/18		St. Jo						L		73-7			749
	·pt FG made per game EE THROWS-ATT		391-	5.6	418-60	.4			12/9/18		ORID						W		73-4			951
	ree throw pct			697	410-00				12/17/18		ARDN		FRR				L		69-7			268
	-Throws made per game			3.0	13				12/19/18		Arkar						W		69-6			368
	BOUNDS			008	10				12/22/18 12/28/18		EORG		STATE	-			L W		59-7 87-5			600 589
	ebounds per game			3.6	36				1/2/19		SC UF			_			W		79-6			397
	ebounding margin			2.4		-			1/5/19		'AKE F						W		92-7			397
	SISTS			400	42	24			1/9/19		RGIN						L		49-5			166
A	ssists per game		1	3.3	14	.1			1/12/19		Syrac		011				W		73-5			257
TU	RNOVERŠ			437	30	94		*	1/16/19		Clem						L		60-7			693
T	urnovers per game			4.6	13	.1		*	1/19/19		DUISV						L		51-7			600
	urnover margin			1.4		-			1/22/19		OTRE		Ε				W		63-6	1	5	861
	ssist/turnover ratio			0.9		.1		*	1/26/19	at	Duke						L		53-6	6	9	314
	EALS			212	2			*	1/29/19	N	ORTH	CAR	ANIJC	١			L		54-7	7	8	600
	teals per game			7.1		.2			2/2/19		Florid		:e				L		49-5	9		181
	OCKS			154		98			2/6/19		LEMS						L		42-6			636
	locks per game			5.1		.3			02/10/19		Notre						L		59-6			438
	TENDANCE		1070		1267				2/13/19		Virgin						L		68-7			275
	ome games-Avg/Game		18-5	945	11-110				2/16/19		LORID						L		47-6			600
IV	eutral site-Avg/Game			-	1-57	+7			2/20/19		TTSB		1				W		73-6			959
Scr	ore by Periods 1	st 2nd	d 01	ГТ	otals				2/23/19		Miam						L		65-8			813
		00 104			1957				2/27/19 3/3/19		Virgin		LLEGI	_			L		51-8 81-7			094 285
		93 1090			1991				3/3/17	יט	0310	IN CO	LLLUI	_			Wo	ι	01-/	U	0	200

^{* =} Conference game

Opponents

893 1090

1991

^{# =} ACC/Big Ten Challenge

^{+ =} Miami Hoophall Invitational

2018-19 Georgia Tech Basketball Georgia Tech Combined Team Statistics (as of Mar 03, 2019) ACC games only

RECORD:	OVERALL	HOME	AWAY	NEUTRAL
ALL GAMES	5-12	4-5	1-7	0-0
CONFERENCE	5-12	4-5	1-7	0-0
NON-CONFERENCE	0-0	0-0	0-0	0-0

					Total		3-Poir	nt	F-Thro	W		Rebou	ınds									
##	Player	gp-gs	min	avg	fg-fga	fg%	3fg-fga	3fg%	ft-fta	ft%	off	def	tot	avg	pf	dq	a	to	blk	stl	pts	avg
10	Alvarado, Jose	16-16	576	36.0	63-169	.373	26-79	.329	49-64	.766	14	47	61	3.8	40	1	57	31	1	28	201	12.6
01	Banks III, James	17-17	554	32.6	74-141	.525	0-0	.000	39-54	.722	34	84	118	6.9	54	3	21	39	41	11	187	11.0
00	Devoe, Michael	17-17	598	35.2	60-152	.395	32-72	.444	31-49	.633	10	53	63	3.7	27	1	43	41	7	20	183	10.8
34	Gueye, Abdoulaye	15-7	331	22.1	56-108	.519	2-8	.250	16-30	.533	23	36	59	3.9	42	1	12	24	14	10	130	8.7
05	Wright, Moses	15-8	241	16.1	35-78	.449	2-11	.182	7-15	.467	12	37	49	3.3	19	0	9	19	8	5	79	5.3
35	Sjolund, Kristian	11-4	146	13.3	17-43	.395	12-33	.364	6-8	.750	2	15	17	1.5	14	0	1	9	2	4	52	4.7
04	Alston, Brandon	11-1	146	13.3	16-38	.421	4-16	.250	12-12	1.000	1	12	13	1.2	13	0	5	11	0	0	48	4.4
13	Haywood II, Curtis	16-10	356	22.3	21-76	.276	11-57	.193	6-8	.750	4	45	49	3.1	21	0	32	26	3	21	59	3.7
03	Cole, Evan	12-1	150	12.5	14-37	.378	2-12	.167	8-14	.571	9	22	31	2.6	21	0	6	19	6	5	38	3.2
12	Moore, Khalid	17-4	248	14.6	14-29	.483	2-8	.250	19-32	.594	1	20	21	1.2	27	0	18	12	0	5	49	2.9
24	Ogbonda, Sylvester	4-0	18	4.5	1-5	.200	0-0	.000	0-0	.000	1	1	2	0.5	1	0	0	1	2	1	2	0.5
02	Phillips, Shembari	9-0	61	6.8	1-12	.083	0-6	.000	0-0	.000	0	5	5	0.6	5	0	3	2	2	2	2	0.2
45	Medlock, Shaheed	1-0	0	0.0	0-0	.000	0-0	.000	0-0	.000	0	0	0	0.0	0	0	0	0	0	0	0	0.0
	Team										26	34	60					13				
	Total	17	3425		372-888	.419	93-302	.308	193-286	.675	137	411	548	32.2	284	6	207	247	86	112	1030	60.6
	Opponents	17	3425		416-1002	.415	123-399	.308	232-321	.723	211	427	638	37.5	279	3	264	195	64	121	1187	69.8

TEAM STATISTICS	GT	OPP
SCORING	1030	1187
Points per game	60.6	69.8
Scoring margin	-9.2	-
FIELD ĞOALŠ-ATT	372-888	416-1002
Field goal pct	.419	.415
3 POINT FG-ATT	93-302	123-399
3-point FG pct	.308	.308
3-pt FG made per game	5.5	7.2
FREE THROWS-ATT	193-286	232-321
Free throw pct	.675	.723
F-Throws made per game	11.4	13.6
REBOUNDS	548	638
Rebounds per game	32.2	37.5
Rebounding margin	-5.3	-
ASSISTS	207	264
Assists per game	12.2	15.5
TURNOVERS	247	195
Turnovers per game	14.5	11.5
Turnover margin	-3.1	-
Assist/turnover ratio	0.8	1.4
STEALS	112	121
Steals per game	6.6	7.1
BLOCKS	86	64
Blocks per game	5.1	3.8
ATTENDANCE	61104	84065
Home games-Avg/Game	9-6789	8-10508
Neutral site-Avg/Game	-	0-0

Score by Periods	1st	2nd	OT	Totals
Georgia Tech	459	560	11	1030
Opponents	540	639	8	1187

	Date	Opponent		Score	Att.
*	1/5/19	WAKE FOREST	W	92-79	6397
*	1/9/19	VIRGINIA TECH	L	49-52	6166
*	1/12/19	at Syracuse	W	73-59	19257
*	1/16/19	at Clemson	L	60-72	6693
*	1/19/19	LOUISVILLE	L	51-79	8600
*	1/22/19	NOTRE DAME	W	63-61	5861
*	1/26/19	at Duke	L	53-66	9314
*	1/29/19	NORTH CAROLINA	L	54-77	8600
*	2/2/19	at Florida State	L	49-59	10181
*	2/6/19	CLEMSON	L	42-65	5636
*	02/10/19	at Notre Dame	L	59-69	8438
*	2/13/19	at Virginia Tech	L	68-76	9275
*	2/16/19	FLORIDA STATE	L	47-69	8600
*	2/20/19	PITTSBURGH	W	73-65	4959
*	2/23/19	at Miami	L	65-80	6813
*	2/27/19	at Virginia	L	51-81	14094
*	3/3/19	BOSTON COLLEGE	Wot	81-78	6285

^{* =} Conference game # = ACC/Big Ten Challenge + = Miami Hoophall Invitational

2018-19 Georgia Tech Basketball

Georgia Tech Points-Rebounds-Assists (as of Mar 03, 2019) All games

				00	01	02	03	04	05	10
Opponent	Date	Score		DEVOE,MICH	BANKS III,	PHILLIPS,S	COLE,EVAN	04 ALSTON,BRA	WRIGHT,MOS	ALVARADO,J
LAMAR	11/9/18	88-69	W	9-1-2	DANKS III,	10-4-4	5-2-1	17-0-2	8-4-1	14-3-5
at Tennessee	11/13/18	53-66	L	0-2-0	5-7-0	2-1-1	0-3-0	16-4-1	7-3-1	8-1-1
EAST CAROLINA	11/16/18	79-54	W	13-1-0	5-6-1	5-0-2	DNP	9-3-1	6-6-0	9-4-6
UTRGV	11/21/18	72-44	W	14-2-5	2-8-1	6-0-0	DNP	9-2-0	11-4-1	12-3-3
PRAIRIE VIEW	11/23/18	65-54	W	6-4-3	5-9-0	5-1-0	DNP	14-2-0	4-2-0	15-3-6
at Northwestern	11/28/18	61-67	L	7-4-2	12-12-0	0-2-1	DNP	6-2-2	1-1-0	24-3-0
vs St. John's	12/1/18	73-76	L	5-2-1	14-12-1	0-4-0	DNP	14-4-2	12-3-0	17-3-4
FLORIDA A&M GARDNER-WEBB	12/9/18 12/17/18	73-40 69-79	W	8-2-3 2-6-4	6-4-5 22-12-0	5-4-0 0-0-0	4-0-0 0-1-0	15-3-1 4-3-5	5-4-0 4-5-1	4-2-1 19-3-1
at Arkansas	12/17/18	69-65	W	11-3-2	14-14-3	DNP	DNP	2-0-1	4-4-1	20-9-1
GEORGIA	12/17/18	59-70	L	14-5-0	11-8-1	DNP	DNP	6-1-0	7-4-1	11-8-5
KENNESAW STATE	12/28/18	87-57	W	9-3-6	8-5-1	3-0-3	11-3-1	10-1-4	10-6-5	10-3-2
USC UPSTATE	1/2/19	79-63	W	14-3-2	4-5-3	3-0-1	16-5-2	10-4-1	0-2-0	8-5-4
WAKE FOREST	1/5/19	92-79	W	16-4-4	20-4-2	DNP	9-4-0	14-0-1	6-5-3	13-4-7
VIRGINIA TECH	1/9/19	49-52	L	7-6-3	2-5-2	0-1-0	0-0-0	7-3-0	0-4-1	20-1-4
at Syracuse	1/12/19	73-59	W	5-4-2	16-7-1	DNP	8-8-2	0-0-0	DNP	19-3-2
at Clemson	1/16/19	60-72	L	8-4-1	16-1-0	2-1-0 0-2-2	0-1-0 4-5-1	DNP DNP	9-4-1	10-5-3 DNP
LOUISVILLE NOTRE DAME	1/19/19 1/22/19	51-79 63-61	L W	8-0-2 11-3-5	24-11-3 16-10-0	0-2-2	0-0-0	DNP	7-3-0 0-0-0	16-3-2
at Duke	1/26/19	53-66	L	11-3-1	4-2-1	0-0-0	7-4-1	DNP	2-1-0	7-7-6
NORTH CAROLINA	1/29/19	54-77	L	9-5-2	7-6-2	DNP	2-2-0	DNP	4-4-0	5-5-5
at Florida State	2/2/19	49-59	L	10-5-0	5-4-0	0-0-0	7-3-0	4-2-0	0-2-0	0-3-2
CLEMSON	2/6/19	42-65	L	6-1-1	13-8-0	0-0-0	0-1-1	11-2-0	0-0-0	3-4-4
at Notre Dame	02/10/19	59-69	L	18-8-6	9-12-1	DNP	DNP	4-0-1	DNP	5-2-1
at Virginia Tech	2/13/19	68-76	L	22-5-5	15-8-3	DNP	DNP	3-3-1	7-2-1	4-1-1
FLORIDA STATE	2/16/19	47-69	L	6-7-1	4-10-1	0-0-0	DNP	2-2-2	2-1-0	17-5-3
PITTSBURGH at Miami	2/20/19 2/23/19	73-65 65-80	W	3-5-2 13-0-3	7-10-2 0-4-1	DNP DNP	DNP 0-2-1	0-0-0 3-1-0	7-7-2 19-5-0	29-6-5 20-7-4
at Virginia	2/27/19	51-81	L	10-0-1	11-7-0	0-1-0	1-1-0	0-0-0	6-7-1	12-0-4
BOSTON COLLEGE	3/3/19	81-78	W	20-3-4	18-9-2	DNP	DNP	DNP	10-4-0	21-5-4
				40	40		0.4	0.5		
Oppopopt	Dato	Score		12	13	24 OCRONDA SV	34	35 S IOI UND KB		
Opponent	Date	Score		MOORE,KHAL	HAYWOOD II	OGBONDA,SY	GUEYE,ABDO	SJOLUND,KR	-	
LAMAR	11/9/18	88-69	W	MOORE,KHAL 0-1-1	HAYWOOD II 13-0-4	OGBONDA,SY 7-9-4	GUEYE,ABDO 5-7-1	SJOLUND,KR 0-0-1		
LAMAR at Tennessee	11/9/18 11/13/18	88-69 53-66	W L	MOORE,KHAL 0-1-1 4-1-1	13-0-4 2-3-0	7-9-4 2-2-0	GUEYE,ABDO 5-7-1 7-4-0	0-0-1 0-0-0		
LAMAR at Tennessee EAST CAROLINA	11/9/18 11/13/18 11/16/18	88-69 53-66 79-54	W L W	0-1-1 4-1-1 4-1-1	13-0-4 2-3-0 18-3-0	7-9-4 2-2-0 2-3-0	5-7-1 7-4-0 6-4-1	0-0-1 0-0-0 2-3-0		
LAMAR at Tennessee	11/9/18 11/13/18 11/16/18 11/21/18	88-69 53-66 79-54 72-44	W L	0-1-1 4-1-1 4-1-1 0-4-0	13-0-4 2-3-0	7-9-4 2-2-0	5-7-1 7-4-0 6-4-1 8-4-0	0-0-1 0-0-0		
LAMAR at Tennessee EAST CAROLINA UTRGV PRAIRIE VIEW at Northwestern	11/9/18 11/13/18 11/16/18 11/21/18 11/23/18 11/28/18	88-69 53-66 79-54 72-44 65-54 61-67	W L W	0-1-1 4-1-1 4-1-1	13-0-4 2-3-0 18-3-0 7-7-6 10-4-3 3-0-0	7-9-4 2-2-0 2-3-0 3-1-0 DNP DNP	5-7-1 7-4-0 6-4-1 8-4-0 6-5-2 6-3-0	SJOLUND,KR 0-0-1 0-0-0 2-3-0 0-1-0 DNP DNP		
LAMAR at Tennessee EAST CAROLINA UTRGV PRAIRIE VIEW at Northwestern vs St. John's	11/9/18 11/13/18 11/16/18 11/21/18 11/23/18 11/28/18 12/1/18	88-69 53-66 79-54 72-44 65-54 61-67 73-76	W L W W L L	MOORE,KHAL 0-1-1 4-1-1 4-1-1 0-4-0 DNP 2-3-3 6-1-2	13-0-4 2-3-0 18-3-0 7-7-6 10-4-3 3-0-0 5-1-1	7-9-4 2-2-0 2-3-0 3-1-0 DNP DNP DNP	5-7-1 7-4-0 6-4-1 8-4-0 6-5-2 6-3-0 0-3-1	SJOLUND,KR 0-0-1 0-0-0 2-3-0 0-1-0 DNP DNP DNP		
LAMAR at Tennessee EAST CAROLINA UTRGV PRAIRIE VIEW at Northwestern vs St. John's FLORIDA A&M	11/9/18 11/13/18 11/16/18 11/21/18 11/23/18 11/28/18 12/1/18 12/9/18	88-69 53-66 79-54 72-44 65-54 61-67 73-76 73-40	W L W W L L	MOORE,KHAL 0-1-1 4-1-1 4-1-1 0-4-0 DNP 2-3-3 6-1-2 14-3-0	13-0-4 2-3-0 18-3-0 7-7-6 10-4-3 3-0-0 5-1-1 7-3-2	7-9-4 2-2-0 2-3-0 3-1-0 DNP DNP DNP 2-0-0	5-7-1 7-4-0 6-4-1 8-4-0 6-5-2 6-3-0 0-3-1 0-1-1	SJOLUND,KR 0-0-1 0-0-0 2-3-0 0-1-0 DNP DNP DNP DNP 3-1-0		
LAMAR at Tennessee EAST CAROLINA UTRGV PRAIRIE VIEW at Northwestern vs St. John's FLORIDA A&M GARDNER-WEBB	11/9/18 11/13/18 11/16/18 11/21/18 11/23/18 11/28/18 12/1/18 12/9/18 12/17/18	88-69 53-66 79-54 72-44 65-54 61-67 73-76 73-40 69-79	W L W W L L	MOORE,KHAL 0-1-1 4-1-1 4-1-1 0-4-0 DNP 2-3-3 6-1-2 14-3-0 6-1-1	13-0-4 2-3-0 18-3-0 7-7-6 10-4-3 3-0-0 5-1-1 7-3-2 12-1-1	7-9-4 2-2-0 2-3-0 3-1-0 DNP DNP DNP 2-0-0 DNP	5-7-1 7-4-0 6-4-1 8-4-0 6-5-2 6-3-0 0-3-1 0-1-1 0-0-0	SJOLUND,KR 0-0-1 0-0-0 2-3-0 0-1-0 DNP DNP DNP DNP 3-1-0 DNP		
LAMAR at Tennessee EAST CAROLINA UTRGV PRAIRIE VIEW at Northwestern vs St. John's FLORIDA A&M GARDNER-WEBB at Arkansas	11/9/18 11/13/18 11/16/18 11/21/18 11/23/18 11/28/18 12/11/18 12/9/18 12/17/18 12/17/18	88-69 53-66 79-54 72-44 65-54 61-67 73-76 73-40 69-79 69-65	W L W W L L W	MOORE,KHAL 0-1-1 4-1-1 4-1-1 0-4-0 DNP 2-3-3 6-1-2 14-3-0 6-1-1 10-3-3	13-0-4 2-3-0 18-3-0 7-7-6 10-4-3 3-0-0 5-1-1 7-3-2 12-1-1 6-2-3	7-9-4 2-2-0 2-3-0 3-1-0 DNP DNP DNP 2-0-0 DNP DNP	5-7-1 7-4-0 6-4-1 8-4-0 6-5-2 6-3-0 0-3-1 0-1-1 0-0-0 2-2-0	SJOLUND,KR 0-0-1 0-0-0 2-3-0 0-1-0 DNP DNP DNP 3-1-0 DNP DNP		
LAMAR at Tennessee EAST CAROLINA UTRGV PRAIRIE VIEW at Northwestern vs St. John's FLORIDA A&M GARDNER-WEBB at Arkansas GEORGIA	11/9/18 11/13/18 11/16/18 11/21/18 11/23/18 11/28/18 12/11/18 12/17/18 12/17/18 12/19/18 12/19/18	88-69 53-66 79-54 72-44 65-54 61-67 73-76 73-40 69-79 69-65 59-70	W L W W L L W	MOORE,KHAL 0-1-1 4-1-1 4-1-1 0-4-0 DNP 2-3-3 6-1-2 14-3-0 6-1-1 10-3-3 2-1-1	13-0-4 2-3-0 18-3-0 7-7-6 10-4-3 3-0-0 5-1-1 7-3-2 12-1-1 6-2-3 6-0-1	7-9-4 2-2-0 2-3-0 3-1-0 DNP	5-7-1 7-4-0 6-4-1 8-4-0 6-5-2 6-3-0 0-3-1 0-1-1 0-0-0 2-2-0 2-2-0	SJOLUND,KR 0-0-1 0-0-0 2-3-0 0-1-0 DNP DNP DNP 3-1-0 DNP DNP DNP ONP ONP		
LAMAR at Tennessee EAST CAROLINA UTRGV PRAIRIE VIEW at Northwestern vs St. John's FLORIDA A&M GARDNER-WEBB at Arkansas GEORGIA KENNESAW STATE	11/9/18 11/13/18 11/16/18 11/21/18 11/23/18 11/28/18 12/1/18 12/17/18 12/17/18 12/19/18 12/19/18 12/19/18	88-69 53-66 79-54 72-44 65-54 61-67 73-76 73-40 69-79 69-65 59-70 87-57	W L W W L L W L	MOORE,KHAL 0-1-1 4-1-1 4-1-1 0-4-0 DNP 2-3-3 6-1-2 14-3-0 6-1-1 10-3-3 2-1-1 5-1-1	13-0-4 2-3-0 18-3-0 7-7-6 10-4-3 3-0-0 5-1-1 7-3-2 12-1-1 6-2-3 6-0-1 5-1-2	7-9-4 2-2-0 2-3-0 3-1-0 DNP DNP DNP DNP 2-0-0 DNP DNP DNP DNP	GUEYE,ABDO 5-7-1 7-4-0 6-4-1 8-4-0 6-5-2 6-3-0 0-3-1 0-1-1 0-0-0 2-2-0 2-2-0 16-8-3	SJOLUND,KR 0-0-1 0-0-0 2-3-0 0-1-0 DNP DNP DNP DNP 3-1-0 DNP DNP DNP 0-0-0		
LAMAR at Tennessee EAST CAROLINA UTRGV PRAIRIE VIEW at Northwestern vs St. John's FLORIDA A&M GARDNER-WEBB at Arkansas GEORGIA	11/9/18 11/13/18 11/16/18 11/21/18 11/23/18 11/28/18 12/1/18 12/19/18 12/17/18 12/19/18 12/22/18 12/28/18 1/2/19 1/5/19	88-69 53-66 79-54 72-44 65-54 61-67 73-76 73-40 69-79 69-65 59-70 87-57 79-63 92-79	W L W W L L W L	MOORE,KHAL 0-1-1 4-1-1 4-1-1 0-4-0 DNP 2-3-3 6-1-2 14-3-0 6-1-1 10-3-3 2-1-1	13-0-4 2-3-0 18-3-0 7-7-6 10-4-3 3-0-0 5-1-1 7-3-2 12-1-1 6-2-3 6-0-1 5-1-2 10-4-4 5-2-1	OGBONDA,SY 7-9-4 2-2-0 2-3-0 3-1-0 DNP DNP DNP DNP 2-0-0 DNP	GUEYE,ABDO 5-7-1 7-4-0 6-4-1 8-4-0 6-5-2 6-3-0 0-3-1 0-1-1 0-0-0 2-2-0 2-2-0 16-8-3 6-5-4 3-2-0	SJOLUND,KR 0-0-1 0-0-0 2-3-0 0-1-0 DNP DNP DNP 3-1-0 DNP DNP 0-0-0 0-0-1 0-0-0 DNP		
LAMAR at Tennessee EAST CAROLINA UTRGV PRAIRIE VIEW at Northwestern vs St. John's FLORIDA A&M GARDNER-WEBB at Arkansas GEORGIA KENNESAW STATE USC UPSTATE WAKE FOREST VIRGINIA TECH	11/9/18 11/13/18 11/16/18 11/21/18 11/23/18 11/28/18 12/1/18 12/17/18 12/17/18 12/19/18 12/19/18 12/22/18 12/28/18 1/2/19 1/5/19	88-69 53-66 79-54 72-44 65-54 61-67 73-76 73-40 69-79 69-65 59-70 87-57 79-63 92-79 49-52	W L W W L L W L W L W U W U W W U W W W	MOORE,KHAL 0-1-1 4-1-1 4-1-1 0-4-0 DNP 2-3-3 6-1-2 14-3-0 6-1-1 10-3-3 2-1-1 5-1-1 8-0-1 6-2-2 2-3-2	13-0-4 2-3-0 18-3-0 7-7-6 10-4-3 3-0-0 5-1-1 7-3-2 12-1-1 6-2-3 6-0-1 5-1-2 10-4-4 5-2-1 DNP	7-9-4 2-2-0 2-3-0 3-1-0 DNP DNP DNP 2-0-0 DNP	GUEYE,ABDO 5-7-1 7-4-0 6-4-1 8-4-0 6-5-2 6-3-0 0-3-1 0-1-1 0-0-0 2-2-0 2-2-0 16-8-3 6-5-4 3-2-0 11-6-0	SJOLUND,KR 0-0-1 0-0-0 2-3-0 0-1-0 DNP DNP DNP 3-1-0 DNP DNP 0-0-0 0-0-1 0-0-0 DNP		
LAMAR at Tennessee EAST CAROLINA UTRGV PRAIRIE VIEW at Northwestern vs St. John's FLORIDA A&M GARDNER-WEBB at Arkansas GEORGIA KENNESAW STATE USC UPSTATE WAKE FOREST VIRGINIA TECH at Syracuse	11/9/18 11/13/18 11/16/18 11/21/18 11/23/18 11/28/18 12/1/18 12/17/18 12/17/18 12/19/18 12/19/18 12/22/18 12/22/18 1/21/19 1/5/19 1/9/19	88-69 53-66 79-54 72-44 65-54 61-67 73-76 73-40 69-79 69-65 59-70 87-57 79-63 92-79 49-52 73-59	W L W W W L L W L W L W W L W W W W W W	MOORE,KHAL 0-1-1 4-1-1 4-1-1 0-4-0 DNP 2-3-3 6-1-2 14-3-0 6-1-1 10-3-3 2-1-1 5-1-1 8-0-1 6-2-2 2-3-2 0-0-1	13-0-4 2-3-0 18-3-0 7-7-6 10-4-3 3-0-0 5-1-1 7-3-2 12-1-1 6-2-3 6-0-1 5-1-2 10-4-4 5-2-1 DNP 15-4-7	7-9-4 2-2-0 2-3-0 3-1-0 DNP DNP DNP 2-0-0 DNP	GUEYE,ABDO 5-7-1 7-4-0 6-4-1 8-4-0 6-5-2 6-3-0 0-3-1 0-1-1 0-0-0 2-2-0 2-2-0 16-8-3 6-5-4 3-2-0 11-6-0 10-2-1	SJOLUND,KR 0-0-1 0-0-0 2-3-0 0-1-0 DNP DNP DNP 3-1-0 DNP DNP 0-0-0 0-0-1 0-0-0 DNP DNP		
LAMAR at Tennessee EAST CAROLINA UTRGV PRAIRIE VIEW at Northwestern vs St. John's FLORIDA A&M GARDNER-WEBB at Arkansas GEORGIA KENNESAW STATE USC UPSTATE WAKE FOREST VIRGINIA TECH at Syracuse at Clemson	11/9/18 11/13/18 11/16/18 11/21/18 11/23/18 11/23/18 11/28/18 12/17/18 12/17/18 12/19/18 12/22/18 12/22/18 1/2/19 1/5/19 1/9/19 1/19/19 1/16/19	88-69 53-66 79-54 72-44 65-54 61-67 73-40 69-79 69-65 59-70 87-57 79-63 92-79 49-52 73-59 60-72	W U W W U L W U W U U W U U W U U W U U W U U W U	MOORE,KHAL 0-1-1 4-1-1 4-1-1 0-4-0 DNP 2-3-3 6-1-2 14-3-0 6-1-1 10-3-3 2-1-1 5-1-1 8-0-1 6-2-2 2-3-2 0-0-1 5-1-0	13-0-4 2-3-0 18-3-0 7-7-6 10-4-3 3-0-0 5-1-1 7-3-2 12-1-1 6-2-3 6-0-1 5-1-2 10-4-4 5-2-1 DNP 15-4-7 8-0-2	7-9-4 2-2-0 2-3-0 3-1-0 DNP DNP DNP 2-0-0 DNP	GUEYE,ABDO 5-7-1 7-4-0 6-4-1 8-4-0 6-5-2 6-3-0 0-3-1 0-1-1 0-0-0 2-2-0 2-2-0 16-8-3 6-5-4 3-2-0 11-6-0 10-2-1 DNP	SJOLUND,KR 0-0-1 0-0-0 2-3-0 0-1-0 DNP DNP DNP 3-1-0 DNP 0-0-0 0-0-1 0-0-0 DNP DNP DNP		
LAMAR at Tennessee EAST CAROLINA UTRGV PRAIRIE VIEW at Northwestern vs St. John's FLORIDA A&M GARDNER-WEBB at Arkansas GEORGIA KENNESAW STATE USC UPSTATE WAKE FOREST VIRGINIA TECH at Syracuse at Clemson LOUISVILLE	11/9/18 11/13/18 11/16/18 11/21/18 11/23/18 11/28/18 12/11/18 12/11/18 12/19/18 12/19/18 12/22/18 12/22/18 1/2/19 1/5/19 1/5/19 1/19/19	88-69 53-66 79-54 72-44 65-54 61-67 73-76 69-79 69-65 59-70 87-57 79-63 92-79 49-52 73-59 60-72 51-79	W L W W L L W L W L L W L L L L L L L L	MOORE,KHAL 0-1-1 4-1-1 4-1-1 0-4-0 DNP 2-3-3 6-1-2 14-3-0 6-1-1 10-3-3 2-1-1 5-1-1 8-0-1 6-2-2 2-3-2 0-0-1 5-1-0 5-3-2	13-0-4 2-3-0 18-3-0 7-7-6 10-4-3 3-0-0 5-1-1 7-3-2 12-1-1 6-2-3 6-0-1 5-1-2 10-4-4 5-2-1 DNP 15-4-7 8-0-2 2-5-3	7-9-4 2-2-0 2-3-0 3-1-0 DNP DNP DNP 2-0-0 DNP	GUEYE,ABDO 5-7-1 7-4-0 6-4-1 8-4-0 6-5-2 6-3-0 0-3-1 0-1-1 0-0-0 2-2-0 2-2-0 16-8-3 6-5-4 3-2-0 11-6-0 10-2-1 DNP DNP	SJOLUND,KR 0-0-1 0-0-0 2-3-0 0-1-0 DNP DNP DNP 3-1-0 DNP DNP 0-0-0 0-0-1 0-0-0 DNP DNP DNP DNP		
LAMAR at Tennessee EAST CAROLINA UTRGV PRAIRIE VIEW at Northwestern vs St. John's FLORIDA A&M GARDNER-WEBB at Arkansas GEORGIA KENNESAW STATE USC UPSTATE WAKE FOREST VIRGINIA TECH at Syracuse at Clemson LOUISVILLE NOTRE DAME	11/9/18 11/13/18 11/16/18 11/21/18 11/23/18 11/28/18 12/11/18 12/19/18 12/19/18 12/19/18 12/22/18 12/22/18 1/2/19 1/5/19 1/12/19 1/16/19 1/19/19 1/19/19	88-69 53-66 79-54 72-44 65-54 61-67 73-76 69-65 59-70 87-57 79-63 92-79 49-52 73-59 60-72 51-79 63-61	W L W W U L W U U W U U W U U W W W U U W W W U U W W U U W W U U W W U U W W W U U W W W W U U W	MOORE,KHAL 0-1-1 4-1-1 4-1-1 0-4-0 DNP 2-3-3 6-1-2 14-3-0 6-1-1 10-3-3 2-1-1 5-1-1 8-0-1 6-2-2 2-3-2 0-0-1 5-1-0 5-3-2 7-2-1	13-0-4 2-3-0 18-3-0 7-7-6 10-4-3 3-0-0 5-1-1 7-3-2 12-1-1 6-2-3 6-0-1 5-1-2 10-4-4 5-2-1 DNP 15-4-7 8-0-2 2-5-3 0-3-1	7-9-4 2-2-0 2-3-0 3-1-0 DNP DNP DNP 2-0-0 DNP	GUEYE,ABDO 5-7-1 7-4-0 6-4-1 8-4-0 6-5-2 6-3-0 0-3-1 0-1-1 0-0-0 2-2-0 2-2-0 16-8-3 6-5-4 3-2-0 11-6-0 10-2-1 DNP DNP 13-8-2	SJOLUND,KR 0-0-1 0-0-0 2-3-0 0-1-0 DNP DNP DNP 3-1-0 DNP DNP 0-0-0 0-0-1 0-0-0 DNP DNP DNP DNP DNP DNP DNP		
LAMAR at Tennessee EAST CAROLINA UTRGV PRAIRIE VIEW at Northwestern vs St. John's FLORIDA A&M GARDNER-WEBB at Arkansas GEORGIA KENNESAW STATE USC UPSTATE WAKE FOREST VIRGINIA TECH at Syracuse at Clemson LOUISVILLE NOTRE DAME at Duke	11/9/18 11/13/18 11/16/18 11/21/18 11/23/18 11/28/18 12/11/18 12/17/18 12/19/18 12/19/18 12/22/18 12/22/18 12/28/18 1/2/19 1/5/19 1/16/19 1/16/19 1/22/19 1/22/19	88-69 53-66 79-54 72-44 65-54 61-67 73-76 69-65 59-70 87-57 79-63 92-79 49-52 73-59 60-72 51-79 63-61 53-66	W L W W L L W L W L W L W L W L W L W L	MOORE,KHAL 0-1-1 4-1-1 4-1-1 0-4-0 DNP 2-3-3 6-1-2 14-3-0 6-1-1 10-3-3 2-1-1 5-1-1 8-0-1 6-2-2 2-3-2 0-0-1 5-1-0 5-3-2	13-0-4 2-3-0 18-3-0 7-7-6 10-4-3 3-0-0 5-1-1 7-3-2 12-1-1 6-2-3 6-0-1 5-1-2 10-4-4 5-2-1 DNP 15-4-7 8-0-2 2-5-3	7-9-4 2-2-0 2-3-0 3-1-0 DNP DNP DNP 2-0-0 DNP	GUEYE,ABDO 5-7-1 7-4-0 6-4-1 8-4-0 6-5-2 6-3-0 0-3-1 0-1-1 0-0-0 2-2-0 2-2-0 16-8-3 6-5-4 3-2-0 11-6-0 10-2-1 DNP DNP 13-8-2 14-8-0	SJOLUND,KR 0-0-1 0-0-0 2-3-0 0-1-0 DNP DNP DNP 3-1-0 DNP DNP 0-0-0 0-0-1 0-0-0 DNP DNP DNP DNP		
LAMAR at Tennessee EAST CAROLINA UTRGV PRAIRIE VIEW at Northwestern vs St. John's FLORIDA A&M GARDNER-WEBB at Arkansas GEORGIA KENNESAW STATE USC UPSTATE WAKE FOREST VIRGINIA TECH at Syracuse at Clemson LOUISVILLE NOTRE DAME	11/9/18 11/13/18 11/16/18 11/21/18 11/23/18 11/28/18 12/11/18 12/19/18 12/19/18 12/19/18 12/22/18 12/22/18 1/2/19 1/5/19 1/12/19 1/16/19 1/19/19 1/19/19	88-69 53-66 79-54 72-44 65-54 61-67 73-76 69-65 59-70 87-57 79-63 92-79 49-52 73-59 60-72 51-79 63-61	W L W W U L W U U W U U W U U W W W U U W W W U U W W U U W W U U W W U U W W W U U W W W W U U W	MOORE,KHAL 0-1-1 4-1-1 4-1-1 0-4-0 DNP 2-3-3 6-1-2 14-3-0 6-1-1 10-3-3 2-1-1 5-1-1 8-0-1 6-2-2 2-3-2 0-0-1 5-1-0 5-3-2 7-2-1 0-1-0	13-0-4 2-3-0 18-3-0 7-7-6 10-4-3 3-0-0 5-1-1 7-3-2 12-1-1 6-2-3 6-0-1 5-1-2 10-4-4 5-2-1 DNP 15-4-7 8-0-2 2-5-3 0-3-1 5-5-1	7-9-4 2-2-0 2-3-0 3-1-0 DNP DNP DNP 2-0-0 DNP DNP DNP DNP DNP DNP DNP DNP 0-0-0 DNP	GUEYE,ABDO 5-7-1 7-4-0 6-4-1 8-4-0 6-5-2 6-3-0 0-3-1 0-1-1 0-0-0 2-2-0 2-2-0 16-8-3 6-5-4 3-2-0 11-6-0 10-2-1 DNP DNP 13-8-2 14-8-0 14-4-0 15-7-0	SJOLUND,KR 0-0-1 0-0-0 2-3-0 0-1-0 DNP DNP DNP 3-1-0 DNP DNP 0-0-0 0-0-1 0-0-0 DNP		
LAMAR at Tennessee EAST CAROLINA UTRGV PRAIRIE VIEW at Northwestern vs St. John's FLORIDA A&M GARDNER-WEBB at Arkansas GEORGIA KENNESAW STATE USC UPSTATE WAKE FOREST VIRGINIA TECH at Syracuse at Clemson LOUISVILLE NOTRE DAME at DUKE NORTH CAROLINA at Florida State CLEMSON	11/9/18 11/13/18 11/16/18 11/21/18 11/23/18 11/28/18 12/1/18 12/17/18 12/17/18 12/19/18 12/19/18 12/22/18 12/28/18 1/2/19 1/5/19 1/5/19 1/12/19 1/16/19 1/19/19 1/22/19 1/29/19 2/2/19 2/2/19	88-69 53-66 79-54 72-44 65-54 61-67 73-76 73-40 69-79 69-65 59-70 87-57 79-63 92-79 49-52 73-59 60-72 51-79 63-66 54-77 49-59 42-65	W L W W L L W L W L W L W L W L W L W L	MOORE,KHAL 0-1-1 4-1-1 0-4-0 DNP 2-3-3 6-1-2 14-3-0 6-1-1 10-3-3 2-1-1 5-1-1 8-0-1 6-2-2 2-3-2 0-0-1 5-1-0 5-3-2 7-2-1 0-1-0 8-0-0 4-2-1 2-2-1	13-0-4 2-3-0 18-3-0 7-7-6 10-4-3 3-0-0 5-1-1 7-3-2 12-1-1 6-2-3 6-0-1 5-1-2 10-4-4 5-2-1 DNP 15-4-7 8-0-2 2-5-3 0-3-1 5-5-1 5-5-1 5-4-6 4-2-2 0-4-0	7-9-4 2-2-0 2-3-0 3-1-0 DNP	GUEYE,ABDO 5-7-1 7-4-0 6-4-1 8-4-0 6-5-2 6-3-0 0-3-1 0-1-1 0-0-0 2-2-0 2-2-0 16-8-3 6-5-4 3-2-0 11-6-0 10-2-1 DNP DNP 13-8-2 14-8-0 14-4-0 15-7-0 7-2-1	SJOLUND,KR 0-0-1 0-0-0 2-3-0 0-1-0 DNP DNP DNP 3-1-0 DNP DNP 0-0-0 0-0-1 0-0-0 DNP		
LAMAR at Tennessee EAST CAROLINA UTRGV PRAIRIE VIEW at Northwestern vs St. John's FLORIDA A&M GARDNER-WEBB at Arkansas GEORGIA KENNESAW STATE USC UPSTATE WAKE FOREST VIRGINIA TECH at Syracuse at Clemson LOUISVILLE NOTRE DAME at Duke NORTH CAROLINA at Florida State CLEMSON at Notre Dame	11/9/18 11/13/18 11/16/18 11/21/18 11/23/18 11/23/18 12/17/18 12/17/18 12/19/18 12/19/18 12/19/18 12/22/18 12/28/18 1/2/19 1/5/19 1/5/19 1/10/19 1/10/19 1/10/19 1/10/19 1/10/19 1/26/19 1/26/19 2/2/19 2/2/19 2/2/19	88-69 53-66 79-54 72-44 65-54 61-67 73-76 73-40 69-79 69-65 59-70 87-57 79-63 92-79 63-61 53-61 53-61 53-67 49-59 42-65 59-69	W L W W L L W L L L L L L L	MOORE,KHAL 0-1-1 4-1-1 0-4-0 DNP 2-3-3 6-1-2 14-3-0 6-1-1 10-3-3 2-1-1 5-1-1 8-0-1 6-2-2 2-3-2 0-0-1 5-1-0 5-3-2 7-2-1 0-1-0 8-0-0 4-2-1 2-2-1 2-1-0	13-0-4 2-3-0 18-3-0 7-7-6 10-4-3 3-0-0 5-1-1 7-3-2 12-1-1 6-2-3 6-0-1 5-1-2 10-4-4 5-2-1 DNP 15-4-7 8-0-2 2-5-3 0-3-1 5-5-1 5-5-1 5-5-1 5-4-6 4-2-2 0-4-0 1-6-1	7-9-4 2-2-0 2-3-0 3-1-0 DNP	GUEYE,ABDO 5-7-1 7-4-0 6-4-1 8-4-0 6-5-2 6-3-0 0-3-1 0-1-1 0-0-0 2-2-0 2-2-0 16-8-3 6-5-4 3-2-0 11-6-0 10-2-1 DNP DNP 13-8-2 14-8-0 14-4-0 15-7-0 7-2-1 12-4-3	SJOLUND,KR 0-0-1 0-0-0 2-3-0 0-1-0 DNP DNP DNP 3-1-0 DNP DNP 0-0-0 0-0-1 0-0-0 DNP		
LAMAR at Tennessee EAST CAROLINA UTRGV PRAIRIE VIEW at Northwestern vs St. John's FLORIDA A&M GARDNER-WEBB at Arkansas GEORGIA KENNESAW STATE USC UPSTATE WAKE FOREST VIRGINIA TECH at Syracuse at Clemson LOUISVILLE NOTRE DAME at Duke NORTH CAROLINA at Florida State CLEMSON at Notre Dame at Virginia Tech	11/9/18 11/13/18 11/16/18 11/21/18 11/23/18 11/28/18 12/11/18 12/17/18 12/19/18 12/19/18 12/22/18 1/21/19 1/5/19 1/5/19 1/19/19 1/16/19 1/19/19 1/22/19 1/26/19 1/29/19 2/21/19 2/6/19 02/10/19 2/13/19	88-69 53-66 79-54 72-44 65-54 61-67 73-76 69-79 69-65 59-70 87-57 79-63 92-79 49-52 73-59 60-72 51-79 63-61 53-66 54-77 49-59 59-69 68-76	W L W W L L W W L L L L L L L L	MOORE,KHAL 0-1-1 4-1-1 4-1-1 0-4-0 DNP 2-3-3 6-1-2 14-3-0 6-1-1 10-3-3 2-1-1 5-1-1 8-0-1 6-2-2 2-3-2 0-0-1 5-1-0 5-3-2 7-2-1 0-1-0 8-0-0 4-2-1 2-2-1 2-1-0 3-0-3	13-0-4 2-3-0 18-3-0 7-7-6 10-4-3 3-0-0 5-1-1 7-3-2 12-1-1 6-2-3 6-0-1 5-1-2 10-4-4 5-2-1 DNP 15-4-7 8-0-2 2-5-3 0-3-1 5-5-1 5-4-6 4-2-2 0-4-0 1-6-1 3-1-0	7-9-4 2-2-0 2-3-0 3-1-0 DNP	GUEYE,ABDO 5-7-1 7-4-0 6-4-1 8-4-0 6-5-2 6-3-0 0-3-1 0-1-1 0-0-0 2-2-0 2-2-0 16-8-3 6-5-4 3-2-0 11-6-0 10-2-1 DNP DNP 13-8-2 14-8-0 14-4-0 15-7-0 7-2-1 12-4-3 0-0-1	SJOLUND, KR 0-0-1 0-0-0 2-3-0 0-1-0 DNP DNP DNP 3-1-0 DNP 0-0-0 0-0-1 0-0-0 DNP		
LAMAR at Tennessee EAST CAROLINA UTRGV PRAIRIE VIEW at Northwestern vs St. John's FLORIDA A&M GARDNER-WEBB at Arkansas GEORGIA KENNESAW STATE USC UPSTATE WAKE FOREST VIRGINIA TECH at Syracuse at Clemson LOUISVILLE NOTRE DAME at Duke NORTH CAROLINA at Florida State CLEMSON at Notre Dame at Virginia Tech FLORIDA STATE	11/9/18 11/13/18 11/16/18 11/21/18 11/23/18 11/28/18 12/11/18 12/19/18 12/19/18 12/19/18 12/22/18 12/22/18 1/2/19 1/5/19 1/5/19 1/12/19 1/12/19 1/12/19 1/12/19 1/26/19 1/29/19 2/2/19 2/2/19 2/10/19 2/13/19 2/16/19	88-69 53-66 79-54 72-44 65-54 61-67 73-76 69-65 59-70 87-57 79-63 92-79 49-52 73-59 60-72 51-79 63-61 53-66 54-77 49-59 42-65 59-69 68-76 47-69	W L W W L L W W L L L L L L L L	MOORE,KHAL 0-1-1 4-1-1 4-1-1 0-4-0 DNP 2-3-3 6-1-2 14-3-0 6-1-1 10-3-3 2-1-1 5-1-1 8-0-1 6-2-2 2-3-2 0-0-1 5-1-0 5-3-2 7-2-1 0-1-0 8-0-0 4-2-1 2-2-1 2-1-0 3-0-3 0-1-2	13-0-4 2-3-0 18-3-0 7-7-6 10-4-3 3-0-0 5-1-1 7-3-2 12-1-1 6-2-3 6-0-1 5-1-2 10-4-4 5-2-1 DNP 15-4-7 8-0-2 2-5-3 0-3-1 5-5-1 5-4-6 4-2-2 0-4-0 1-6-1 3-1-0 0-0-0	7-9-4 2-2-0 2-3-0 3-1-0 DNP	GUEYE,ABDO 5-7-1 7-4-0 6-4-1 8-4-0 6-5-2 6-3-0 0-3-1 0-1-1 0-0-0 2-2-0 16-8-3 6-5-4 3-2-0 11-6-0 10-2-1 DNP DNP 13-8-2 14-8-0 14-4-0 15-7-0 7-2-1 12-4-3 0-0-1 5-6-0	SJOLUND, KR 0-0-1 0-0-0 2-3-0 0-1-0 DNP DNP DNP 3-1-0 DNP DNP 0-0-0 0-0-1 0-0-0 DNP		
LAMAR at Tennessee EAST CAROLINA UTRGV PRAIRIE VIEW at Northwestern vs St. John's FLORIDA A&M GARDNER-WEBB at Arkansas GEORGIA KENNESAW STATE USC UPSTATE WAKE FOREST VIRGINIA TECH at Syracuse at Clemson LOUISVILLE NOTRE DAME at Duke NORTH CAROLINA at Florida State CLEMSON at Notre Dame at Virginia Tech FLORIDA STATE	11/9/18 11/13/18 11/16/18 11/21/18 11/23/18 11/28/18 12/11/18 12/17/18 12/19/18 12/19/18 12/22/18 12/22/18 1/2/19 1/5/19 1/12/19 1/12/19 1/12/19 1/22/19 1/29/19 2/2/19 2/2/19 2/13/19 2/13/19 2/13/19 2/16/19 2/16/19 2/16/19	88-69 53-66 79-54 72-44 65-54 61-67 73-76 73-76 69-65 59-70 87-57 79-63 92-79 49-52 73-59 60-72 51-79 63-61 53-66 54-77 49-59 42-65 59-76 87-66 73-65	W L W W L L W W L L L L L L W	MOORE,KHAL 0-1-1 4-1-1 4-1-1 0-4-0 DNP 2-3-3 6-1-2 14-3-0 6-1-1 10-3-3 2-1-1 5-1-1 8-0-1 6-2-2 2-3-2 0-0-1 5-1-0 5-3-2 7-2-1 0-1-0 8-0-0 4-2-1 2-2-1 2-1-0 3-0-3 0-1-2 2-0-0	13-0-4 2-3-0 18-3-0 7-7-6 10-4-3 3-0-0 5-1-1 7-3-2 12-1-1 6-2-3 6-0-1 5-1-2 10-4-4 5-2-1 DNP 15-4-7 8-0-2 2-5-3 0-3-1 5-5-1 5-4-6 4-2-2 0-4-0 1-6-1 3-1-0 0-0-0 8-2-1	7-9-4 2-2-0 2-3-0 3-1-0 DNP DNP DNP 2-0-0 DNP DNP DNP DNP DNP DNP DNP O-0-0 DNP	GUEYE,ABDO 5-7-1 7-4-0 6-4-1 8-4-0 6-5-2 6-3-0 0-3-1 0-1-1 0-0-0 2-2-0 16-8-3 6-5-4 3-2-0 11-6-0 10-2-1 DNP DNP 13-8-2 14-8-0 14-4-0 15-7-0 7-2-1 12-4-3 0-0-1 5-6-0 8-3-1	SJOLUND, KR 0-0-1 0-0-0 2-3-0 0-1-0 DNP DNP DNP 3-1-0 DNP DNP 0-0-0 0-0-1 0-0-0 DNP DNP DNP DNP DNP 0-0-0 1-0-0 DNP 3-0-0 DNP 3-0-0 0-2-0 DNP 3-0-0 0-2-0 DNP 0-0-0 8-0-0 11-6-0 11-5-0 9-0-0		
LAMAR at Tennessee EAST CAROLINA UTRGV PRAIRIE VIEW at Northwestern vs St. John's FLORIDA A&M GARDNER-WEBB at Arkansas GEORGIA KENNESAW STATE USC UPSTATE WAKE FOREST VIRGINIA TECH at Syracuse at Clemson LOUISVILLE NOTRE DAME at Duke NORTH CAROLINA at Florida State CLEMSON at Notre Dame at Virginia Tech FLORIDA STATE PITTSBURGH at Miami	11/9/18 11/13/18 11/16/18 11/21/18 11/23/18 11/28/18 12/11/18 12/17/18 12/19/18 12/19/18 12/22/18 12/22/18 1/2/19 1/5/19 1/16/19 1/12/19 1/22/19 1/26/19 1/29/19 2/21/19/21/19 2/16/19 2/13/19 2/16/19 2/13/19 2/20/19 2/23/19	88-69 53-66 79-54 72-44 65-54 61-67 73-76 69-65 59-70 87-57 79-63 92-79 49-52 73-59 60-72 51-79 63-61 53-66 54-77 49-59 42-65 59-69 68-76 47-69 73-65 65-80	W L W W L L W L L L L L L L L L L L L W L	MOORE,KHAL 0-1-1 4-1-1 4-1-1 0-4-0 DNP 2-3-3 6-1-2 14-3-0 6-1-1 10-3-3 2-1-1 5-1-1 8-0-1 6-2-2 2-3-2 0-0-1 5-1-0 5-3-2 7-2-1 0-1-0 8-0-0 4-2-1 2-2-1 2-1-0 3-0-3 0-1-2 2-0-0 0-0-0	13-0-4 2-3-0 18-3-0 7-7-6 10-4-3 3-0-0 5-1-1 7-3-2 12-1-1 6-2-3 6-0-1 5-1-2 10-4-4 5-2-1 DNP 15-4-7 8-0-2 2-5-3 0-3-1 5-5-1 5-5-1 5-4-6 4-2-2 0-4-0 1-6-1 3-1-0 0-0-0 8-2-1 0-4-0	7-9-4 2-2-0 2-3-0 3-1-0 DNP DNP DNP 2-0-0 DNP	GUEYE,ABDO 5-7-1 7-4-0 6-4-1 8-4-0 6-5-2 6-3-0 0-3-1 0-1-1 0-0-0 2-2-0 16-8-3 6-5-4 3-2-0 11-6-0 10-2-1 DNP DNP 13-8-2 14-8-0 14-4-0 15-7-0 7-2-1 12-4-3 0-0-1 5-6-0 8-3-1 6-3-3	SJOLUND,KR 0-0-1 0-0-0 2-3-0 0-1-0 DNP DNP DNP DNP 3-1-0 DNP DNP 0-0-0 0-0-1 0-0-0 DNP DNP DNP DNP DNP 0-0-0 1-0-0 DNP 3-0-0 1-0-0 DNP 3-0-0 11-6-0 11-5-0 9-0-0 4-1-1		
LAMAR at Tennessee EAST CAROLINA UTRGV PRAIRIE VIEW at Northwestern vs St. John's FLORIDA A&M GARDNER-WEBB at Arkansas GEORGIA KENNESAW STATE USC UPSTATE WAKE FOREST VIRGINIA TECH at Syracuse at Clemson LOUISVILLE NOTRE DAME at Duke NORTH CAROLINA at Florida State CLEMSON at Notre Dame at Virginia Tech FLORIDA STATE	11/9/18 11/13/18 11/16/18 11/21/18 11/23/18 11/28/18 12/11/18 12/17/18 12/19/18 12/19/18 12/22/18 12/22/18 1/2/19 1/5/19 1/12/19 1/12/19 1/12/19 1/22/19 1/29/19 2/2/19 2/2/19 2/13/19 2/13/19 2/13/19 2/16/19 2/16/19 2/16/19	88-69 53-66 79-54 72-44 65-54 61-67 73-76 73-76 69-65 59-70 87-57 79-63 92-79 49-52 73-59 60-72 51-79 63-61 53-66 54-77 49-59 42-65 59-76 87-66 73-65	W L W W L L W L L L L L L L L L L L L L	MOORE,KHAL 0-1-1 4-1-1 4-1-1 0-4-0 DNP 2-3-3 6-1-2 14-3-0 6-1-1 10-3-3 2-1-1 5-1-1 8-0-1 6-2-2 2-3-2 0-0-1 5-1-0 5-3-2 7-2-1 0-1-0 8-0-0 4-2-1 2-2-1 2-1-0 3-0-3 0-1-2 2-0-0	13-0-4 2-3-0 18-3-0 7-7-6 10-4-3 3-0-0 5-1-1 7-3-2 12-1-1 6-2-3 6-0-1 5-1-2 10-4-4 5-2-1 DNP 15-4-7 8-0-2 2-5-3 0-3-1 5-5-1 5-4-6 4-2-2 0-4-0 1-6-1 3-1-0 0-0-0 8-2-1	7-9-4 2-2-0 2-3-0 3-1-0 DNP DNP DNP 2-0-0 DNP DNP DNP DNP DNP DNP DNP O-0-0 DNP	GUEYE,ABDO 5-7-1 7-4-0 6-4-1 8-4-0 6-5-2 6-3-0 0-3-1 0-1-1 0-0-0 2-2-0 16-8-3 6-5-4 3-2-0 11-6-0 10-2-1 DNP DNP 13-8-2 14-8-0 14-4-0 15-7-0 7-2-1 12-4-3 0-0-1 5-6-0 8-3-1	SJOLUND, KR 0-0-1 0-0-0 2-3-0 0-1-0 DNP DNP DNP 3-1-0 DNP DNP 0-0-0 0-0-1 0-0-0 DNP DNP DNP DNP DNP 0-0-0 1-0-0 DNP 3-0-0 DNP 3-0-0 0-2-0 DNP 3-0-0 0-2-0 DNP 0-0-0 8-0-0 11-6-0 11-5-0 9-0-0		

2018-19 Georgia Tech Basketball Georgia Tech Team Game-by-Game Comparison (as of Mar 03, 2019) All games

Opponent	1st 2n	d Sco	re Ma	r Total FG	FG Pct	3-Pointers	3FG Pct	Free Throws	FT Pct	Rebo	unds	Assist	T/Over	Block	Steal	Fouls
LAMAR	44/22 44/	17 88-	59 +1	32-63/23-60	.508/.383	12-30/5-16	.400/.313	12-21/18-33	.571/.545	35/38	(3)	26/13	15/19	8/0	10/11	24/20
Tennessee	25/33 28/	33 53-	66 (1) 16-58/19-48	.276/.396	3-19/4-12	.158/.333	18-21/24-38	.857/.632	37/44	(7)	5/12	14/13	2/4	6/6	30/19
EAST CAROLINA	40/24 39/	30 79-	54 +2	26-53/21-59	.491/.356	9-17/2-17	.529/.118	18-25/10-19	.720/.526	37/37	-	12/7	18/21	5/4	13/8	17/22
UTRGV	42/11 30/	33 72-	14 +2	3 22-51/12-53	.431/.226	6-21/4-22	.286/.182	22-35/16-33	.629/.485	42/41	+1	16/10	11/16	6/1	12/5	21/26
PRAIRIE VIEW	26/27 39/	27 65-	54 +1	1 24-51/18-48	.471/.375	4-17/5-18	.235/.278	13-20/13-16	.650/.813	31/29	+2	14/8	11/15	4/0	4/5	17/19
Northwestern	20/40 41/	27 61-	67 (6	20-53/23-54	.377/.426	4-12/7-20	.333/.350	17-24/14-21	.708/.667	33/34	(1)	8/16	14/15	6/4	9/9	21/21
St. John's	38/29 35/	17 73-	76 (3	24-53/22-58	.453/.379	4-21/5-19	.190/.263	21-24/27-35	.875/.771	35/30	+5	12/8	16/5	5/0	4/6	25/22
FLORIDA A&M	36/13 37/	27 73-	10 +3	3 25-46/16-46	.543/.348	6-15/2-11	.400/.182	17-22/6-11	.773/.545	31/26	+5	13/6	18/25	7/1	12/11	14/21
GARDNER-WEBB	38/45 31/	34 69-	79 (1) 28-63/31-59	.444/.525	6-23/6-15	.261/.400	7-10/11-15	.700/.733	34/33	+1	13/19	12/9	4/1	5/7	15/10
Arkansas	31/32 38/	33 69-	55 +	25-55/24-63	.455/.381	5-17/10-32	.294/.313	14-20/7-9	.700/.778	43/31	+12	14/16	20/16	6/6	8/7	16/17
GEORGIA	19/29 40/	11 59-	70 (1) 21-65/25-55	.323/.455	3-16/5-18	.188/.278	14-20/15-18	.700/.833	34/41	(7)	9/16	13/16	4/10	4/7	16/20
KENNESAW STATE	49/23 38/	34 87-	57 +3	35-62/21-51	.565/.412	8-22/6-18	.364/.333	9-10/9-14	.900/.643	33/20	+13	29/17	12/19	4/2	10/4	16/12
USC UPSTATE	33/25 46/	38 79-	53 +1	29-50/20-65	.580/.308	5-16/7-31	.313/.226	16-23/16-26	.696/.615	35/37	(2)	22/12	16/10	7/1	3/10	18/20
WAKE FOREST	33/28 59/	51 92-	79 +1	3 29-52/27-68	.558/.397	6-20/9-22	.300/.409	28-34/16-22	.824/.727	32/33	(1)	20/10	12/13	8/2	11/6	19/23
VIRGINIA TECH	24/29 25/	23 49-	52 (3	17-38/17-57	.447/.298	6-16/5-27	.375/.185	9-16/13-19	.563/.684	32/35	(3)	12/12	18/9	4/2	5/3	22/15
Syracuse	27/26 46/	33 73-	59 +1	1 25-42/18-57	.595/.316	6-12/7-33	.500/.212	17-27/16-21	.630/.762	32/32	-	16/13	22/19	4/4	15/10	17/19
Clemson	30/35 30/	37 60-	72 (1) 21-44/27-53	.477/.509	4-11/7-16	.364/.438	14-21/11-14	.667/.786	25/30	(5)	7/13	13/10	7/2	6/5	17/18
LOUISVILLE	16/43 35/	36 51-	79 (2) 19-50/31-66	.380/.470	1-10/7-24	.100/.292	12-24/10-14	.500/.714	33/43	(10)	13/21	17/11	6/2	6/5	17/22
NOTRE DAME	28/30 35/	31 63-	51 +	24-52/21-65	.462/.323	5-19/7-30	.263/.233	10-15/12-15	.667/.800	34/40	(6)	11/15	14/13	2/4	8/9	15/12
Duke	29/27 24/	39 53-	66 (1) 24-58/24-58	.414/.414	3-10/2-21	.300/.095	2-6/16-19	.333/.842	34/38	(4)	11/14	19/13	3/7	10/13	17/13
NORTH CAROLINA	24/31 30/	16 54-	77 (2) 21-60/29-61	.350/.475	2-16/13-27	.125/.481	10-13/6-11	.769/.545	34/39	(5)	15/21	16/15	7/2	8/10	12/13
Florida State	27/33 22/	26 49-	59 (1) 17-60/16-46	.283/.348	3-21/4-16	.143/.250	12-14/23-30	.857/.767	37/39	(2)	5/10	14/14	2/5	3/5	23/19
CLEMSON	24/33 18/	32 42-	55 (2) 13-43/27-55	.302/.491	4-12/6-17	.333/.353	12-16/5-10	.750/.500	24/39	(15)	8/17	16/12	8/7	6/7	11/15
Notre Dame	25/24 34/	15 59-	59 (1) 22-54/21-64	.407/.328	7-23/6-27	.304/.222	8-13/21-25	.615/.840	39/45	(6)	13/12	14/8	7/2	7/8	17/14
Virginia Tech	30/27 38/	19 68-	76 (8	23-53/25-53	.434/.472	11-27/13-30	.407/.433	11-13/13-18	.846/.722	31/26	+5	15/20	13/9	4/3	2/7	14/16
FLORIDA STATE	23/34 24/	35 47-	59 (2) 16-59/25-64	.271/.391	8-23/9-30	.348/.300	7-11/10-14	.636/.714	38/50	(12)	9/17	14/14	3/6	7/7	10/17
PITTSBURGH	34/27 39/	38 73-	55 +	24-48/19-57	.500/.333	7-19/7-20	.368/.350	18-24/20-38	.750/.526	34/36	(2)	13/12	13/8	12/1	4/8	24/20
Miami	23/39 42/	11 65-	30 (1) 25-58/27-58	.431/.466	7-21/9-25	.333/.360	8-12/17-19	.667/.895	33/35	(2)	13/20	16/11	3/4	6/10	18/16
Virginia	22/41 29/	10 51-	31 (3) 21-56/30-54	.375/.556	5-17/9-17	.294/.529	4-7/12-17	.571/.706	21/41	(20)	7/17	7/8	3/5	4/3	13/9
BOSTON COLLEGE	40/33 30/	37 81-	78 +	31-61/32-66	.508/.485	8-25/3-17	.320/.176	11-20/11-15	.550/.733	35/37	(2)	19/20	9/8	3/6	4/5	18/18

Note: Game totals are displayed in the format TEAM/OPPONENT for each category

#00 Devoe, Michael

				Tota	1	3-Poin	ters	Free th	rows		Rebou	nds	- 1							
Opponent	Date	gs	min	fg-fga	pct	3fg-fga	pct	ft-fta	pct	off	def	tot	avg	pf	a	t/o	blk	stl	pts	avg
LAMAR	11/9/18		17	3-5	.600	2-4	.500	1-2	.500	0	1	1	1.0	3	2	2	1	1	9	9.0
at Tennessee	11/13/18		21	0-6	.000	0-2	.000	0-0	.000	0	2	2	1.5	1	0	6	0	0	0	4.5
EAST CAROLINA	11/16/18		28	4-4	1.000	2-2	1.000	3-4	.750	0	1	1	1.3	3	0	2	0	4	13	7.3
UTRGV	11/21/18		21	3-8	.375	1-5	.200	7-8	.875	1	1	2	1.5	2	5	1	1	3	14	9.0
PRAIRIE VIEW	11/23/18		34	3-7	.429	0-2	.000	0-0	.000	0	4	4	2.0	4	3	3	1	0	6	8.4
at Northwestern	11/28/18		30	1-5	.200	0-1	.000	5-6	.833	0	4	4	2.3	1	2	1	2	3	7	8.2
vs St. John's	12/1/18		26	2-6	.333	1-4	.250	0-0	.000	0	2	2	2.3	5	1	1	1	0	5	7.7
FLORIDA A&M	12/9/18		23	3-6	.500	1-2	.500	1-1	1.000	0	2	2	2.3	1	3	1	0	4	8	7.8
GARDNER-WEBB	12/17/18		27	0-5	.000	0-2	.000	2-2	1.000	0	6	6	2.7	2	4	2	1	1	2	7.1
at Arkansas	12/19/18	*	33	3-10	.300	1-4	.250	4-5	.800	1	2	3	2.7	1	2	2	0	2	11	7.5
GEORGIA	12/22/18	*	39	6-10	.600	0-0	.000	2-5	.400	1	4	5	2.9	2	0	3	0	0	14	8.1
KENNESAW STATE	12/28/18	*	23	3-6	.500	0-1	.000	3-3	1.000	0	3	3	2.9	2	6	0	1	3	9	8.2
USC UPSTATE	1/2/19	*	34	5-8	.625	0-1	.000	4-4	1.000	0	3	3	2.9	0	2	2	1	0	14	8.6
WAKE FOREST	1/5/19	*	34	4-6	.667	3-4	.750	5-8	.625	1	3	4	3.0	3	4	2	0	1	16	9.1
VIRGINIA TECH	1/9/19	*	40	3-7	.429	1-4	.250	0-2	.000	0	6	6	3.2	1	3	3	0	2	7	9.0
at Syracuse	1/12/19	*	35	1-6	.167	0-3	.000	3-8	.375	1	3	4	3.3	2	2	5	0	4	5	8.8
at Clemson	1/16/19	*	35	2-7	.286	0-2	.000	4-4	1.000	0	4	4	3.3	1	1	1	1	2	8	8.7
LOUISVILLE	1/19/19	*	28	2-5	.400	1-1	1.000	3-4	.750	0	0	0	3.1	2	2	2	0	1	8	8.7
NOTRE DAME	1/22/19	*	39	4-7	.571	2-5	.400	1-2	.500	0	3	3	3.1	2	5	1	0	2	11	8.8
at Duke	1/26/19	*	37	5-10	.500	1-1	1.000	0-1	.000	0	3	3	3.1	1	1	6	0	4	11	8.9
NORTH CAROLINA	1/29/19	*	29	3-10	.300	1-3	.333	2-4	.500	1	4	5	3.2	0	2	1	1	0	9	8.9
at Florida State	2/2/19	*	37	3-13	.231	2-5	.400	2-2	1.000	1	4	5	3.3	3	0	4	0	1	10	9.0
CLEMSON	2/6/19	*	34	2-5	.400	2-4	.500	0-0	.000	0	1	1	3.2	0	1	3	0	0	6	8.8
at Notre Dame	02/10/19	*	40	6-13	.462	4-5	.800	2-2	1.000	3	5	8	3.4	4	6	2	2	1	18	9.2
at Virginia Tech	2/13/19	*	37	6-11	.545	4-7	.571	6-7	.857	0	5	5	3.4	2	5	2	1	0	22	9.7
FLORIDA STATE	2/16/19	*	33	2-11	.182	1-4	.250	1-2	.500	1	6	7	3.6	0	1	4	0	1	6	9.6
PITTSBURGH	2/20/19	*	25	1-4	.250	1-2	.500	0-0	.000	0	5	5	3.6	5	2	2	0	0	3	9.3
at Miami	2/23/19	*	38	4-12	.333	3-7	.429	2-3	.667	0	0	0	3.5	1	3	1	0	0	13	9.5
at Virginia	2/27/19	*	32	4-8	.500	2-6	.333	0-0	.000	0	0	0	3.4	0	1	2	1	0	10	9.5
BOSTON COLLEGE	3/3/19	*	45	8-17	.471	4-9	.444	0-0	.000	2	1	3	3.4	0	4	0	1	1	20	9.8
Totals		21	954	96-238	.403	40-102	.392	63-89	.708	13	88	101	3.4	54	73	67	16	41	295	9.8

Games played: 30 Minutes/game: 31.8 Points/game: 9.8 FG Pct: 40.3 3FG Pct: 39.2 FT Pct: 70.8 Rebounds/game: 3.4 Assists/game: 2.4 Turnovers/game: 2.2 Assist/turnover ratio: 1.1 Steals/game: 1.4 Blocks/game: 0.5

2018-19 Georgia Tech Basketball Georgia Tech Individual Game-by-Game (as of Mar 03, 2019) All games

#01 Banks III, James

				Tota	1	3-Point	ters	Free th	rows		Rebou	nds	- 1							
Opponent	Date	gs	min	fg-fga	pct	3fg-fga	pct	ft-fta	pct	off	def	tot	avg	pf	а	t/o	blk	stl	pts	avg
at Tennessee	11/13/18		16	1-2	.500	0-0	.000	3-4	.750	2	5	7	7.0	5	0	1	1	0	5	5.0
EAST CAROLINA	11/16/18		16	1-5	.200	0-0	.000	3-4	.750	1	5	6	6.5	4	1	0	3	0	5	5.0
UTRGV	11/21/18		19	1-2	.500	0-0	.000	0-0	.000	2	6	8	7.0	2	1	4	3	0	2	4.0
PRAIRIE VIEW	11/23/18		30	2-4	.500	0-0	.000	1-4	.250	3	6	9	7.5	3	0	2	3	0	5	4.3
at Northwestern	11/28/18		27	6-8	.750	0-0	.000	0-0	.000	4	8	12	8.4	5	0	1	3	0	12	5.8
vs St. John's	12/1/18	*	33	5-5	1.000	0-0	.000	4-6	.667	4	8	12	9.0	2	1	3	1	0	14	7.2
FLORIDA A&M	12/9/18	*	27	1-4	.250	0-0	.000	4-6	.667	3	1	4	8.3	2	5	1	4	1	6	7.0
GARDNER-WEBB	12/17/18	*	34	10-14	.714	0-0	.000	2-5	.400	8	4	12	8.8	2	0	4	1	2	22	8.9
at Arkansas	12/19/18	*	34	5-7	.714	0-0	.000	4-4	1.000	8	6	14	9.3	3	3	4	5	1	14	9.4
GEORGIA	12/22/18	*	36	3-8	.375	0-0	.000	5-6	.833	4	4	8	9.2	4	1	2	2	0	11	9.6
KENNESAW STATE	12/28/18	*	19	4-8	.500	0-0	.000	0-0	.000	3	2	5	8.8	0	1	1	0	1	8	9.5
USC UPSTATE	1/2/19	*	23	1-2	.500	0-0	.000	2-4	.500	1	4	5	8.5	2	3	3	3	0	4	9.0
WAKE FOREST	1/5/19	*	35	9-11	.818	0-0	.000	2-3	.667	1	3	4	8.2	0	2	3	3	0	20	9.8
VIRGINIA TECH	1/9/19	*	36	1-5	.200	0-0	.000	0-0	.000	1	4	5	7.9	4	2	2	2	1	2	9.3
at Syracuse	1/12/19	*	37	6-10	.600	0-0	.000	4-6	.667	1	6	7	7.9	4	1	2	3	3	16	9.7
at Clemson	1/16/19	*	32	6-11	.545	0-0	.000	4-4	1.000	1	0	1	7.4	3	0	4	4	0	16	10.1
LOUISVILLE	1/19/19	*	36	9-17	.529	0-0	.000	6-9	.667	5	6	11	7.6	3	3	5	3	0	24	10.9
NOTRE DAME	1/22/19	*	38	8-13	.615	0-0	.000	0-0	.000	3	7	10	7.8	3	0	3	1	0	16	11.2
at Duke	1/26/19	*	20	2-5	.400	0-0	.000	0-1	.000	1	1	2	7.5	5	1	1	1	0	4	10.8
NORTH CAROLINA	1/29/19	*	34	3-6	.500	0-0	.000	1-1	1.000	2	4	6	7.4	3	2	2	1	0	7	10.7
at Florida State	2/2/19	*	20	2-6	.333	0-0	.000	1-1	1.000	2	2	4	7.2	4	0	2	0	2	5	10.4
CLEMSON	2/6/19	*	31	3-9	.333	0-0	.000	7-10	.700	2	6	8	7.3	2	0	3	7	2	13	10.5
at Notre Dame	02/10/19	*	33	4-7	.571	0-0	.000	1-3	.333	5	7	12	7.5	4	1	4	4	1	9	10.4
at Virginia Tech	2/13/19	*	36	5-8	.625	0-0	.000	5-6	.833	5	3	8	7.5	4	3	2	2	0	15	10.6
FLORIDA STATE	2/16/19	*	32	1-9	.111	0-0	.000	2-3	.667	1	9	10	7.6	3	1	1	2	2	4	10.4
PITTSBURGH	2/20/19	*	37	3-5	.600	0-0	.000	1-2	.500	0	10	10	7.7	5	2	0	5	0	7	10.2
at Miami	2/23/19	*	30	0-1	.000	0-0	.000	0-0	.000	0	4	4	7.6	1	1	3	2	0	0	9.9
at Virginia	2/27/19	*	30	4-9	.444	0-0	.000	3-3	1.000	1	6	7	7.5	1	0	0	0	0	11	9.9
BOSTON COLLEGE	3/3/19	*	37	8-9	.889	0-0	.000	2-2	1.000	3	6	9	7.6	5	2	2	1	0	18	10.2
Totals		24	868	114-210	.543	0-0	.000	67-97	.691	77	143	220	7.6	88	37	65	70	16	295	10.2

Games played: 29 Minutes/game: 29.9 Points/game: 10.2 FG Pct: 54.3 FT Pct: 69.1 Rebounds/game: 7.6 Assists/game: 1.3 Turnovers/game: 2.2 Assist/turnover ratio: 0.6 Steals/game: 0.6 Blocks/game: 2.4

#02 Phillips, Shembari

				Tota	ı	3-Poin	ters	Free th	rows		Rebou	nds								
Opponent	Date	gs	min	fg-fga	pct	3fg-fga	pct	ft-fta	pct	off	def	tot	avg	pf	a	t/o	blk	stl	pts	avg
LAMAR	11/9/18	*	25	4-7	.571	1-3	.333	1-1	1.000	0	4	4	4.0	2	4	3	0	3	10	10.0
at Tennessee	11/13/18	*	22	1-4	.250	0-2	.000	0-1	.000	0	1	1	2.5	3	1	0	0	0	2	6.0
EAST CAROLINA	11/16/18	*	17	2-4	.500	1-2	.500	0-0	.000	0	0	0	1.7	1	2	1	0	1	5	5.7
UTRGV	11/21/18	*	21	2-5	.400	0-3	.000	2-2	1.000	0	0	0	1.3	2	0	1	0	0	6	5.8
PRAIRIE VIEW	11/23/18	*	12	2-5	.400	0-1	.000	1-1	1.000	0	1	1	1.2	3	0	1	0	0	5	5.6
at Northwestern	11/28/18	*	21	0-2	.000	0-0	.000	0-0	.000	0	2	2	1.3	2	1	0	0	0	0	4.7
vs St. John's	12/1/18		8	0-1	.000	0-1	.000	0-0	.000	0	4	4	1.7	0	0	1	1	0	0	4.0
FLORIDA A&M	12/9/18		15	1-2	.500	0-1	.000	3-4	.750	0	4	4	2.0	1	0	6	0	0	5	4.1
GARDNER-WEBB	12/17/18		1	0-0	.000	0-0	.000	0-0	.000	0	0	0	1.8	1	0	0	0	0	0	3.7
KENNESAW STATE	12/28/18		12	1-3	.333	1-2	.500	0-0	.000	0	0	0	1.6	2	3	0	0	0	3	3.6
USC UPSTATE	1/2/19		7	1-1	1.000	1-1	1.000	0-0	.000	0	0	0	1.5	3	1	1	0	0	3	3.5
VIRGINIA TECH	1/9/19		6	0-0	.000	0-0	.000	0-0	.000	0	1	1	1.4	0	0	0	0	0	0	3.3
at Clemson	1/16/19		10	1-2	.500	0-0	.000	0-0	.000	0	1	1	1.4	3	0	0	0	0	2	3.2
LOUISVILLE	1/19/19		22	0-3	.000	0-2	.000	0-0	.000	0	2	2	1.4	1	2	1	1	2	0	2.9
NOTRE DAME	1/22/19		2	0-0	.000	0-0	.000	0-0	.000	0	0	0	1.3	0	0	0	0	0	0	2.7
at Duke	1/26/19		1	0-0	.000	0-0	.000	0-0	.000	0	0	0	1.3	0	1	1	1	0	0	2.6
at Florida State	2/2/19		2	0-1	.000	0-0	.000	0-0	.000	0	0	0	1.2	0	0	0	0	0	0	2.4
CLEMSON	2/6/19		2	0-0	.000	0-0	.000	0-0	.000	0	0	0	1.1	0	0	0	0	0	0	2.3
FLORIDA STATE	2/16/19		5	0-3	.000	0-2	.000	0-0	.000	0	0	0	1.1	0	0	0	0	0	0	2.2
at Virginia	2/27/19		11	0-3	.000	0-2	.000	0-0	.000	0	1	1	1.1	1	0	0	0	0	0	2.1
Totals		6	222	15-46	.326	4-22	.182	7-9	.778	0	21	21	1.1	25	15	16	3	6	41	2.1

Games played: 20 Minutes/game: 11.1 Points/game: 2.1 FG Pct: 32.6 3FG Pct: 18.2 FT Pct: 77.8

Rebounds/game: 1.1 Assists/game: 0.8 Turnovers/game: 0.8 Assist/turnover ratio: 0.9 Steals/game: 0.3 Blocks/game: 0.2

2018-19 Georgia Tech Basketball Georgia Tech Individual Game-by-Game (as of Mar 03, 2019) All games

#03 Cole, Evan

				Tota	ıl	3-Point	ters	Free th	rows		Rebou	nds	1							
Opponent	Date	gs	min	fg-fga	pct	3fg-fga	pct	ft-fta	pct	off	def	tot	avg	pf	a	t/o	blk	stl	pts	avg
LAMAR	11/9/18	*	16	1-4	.250	0-1	.000	3-4	.750	0	2	2	2.0	1	1	1	0	2	5	5.0
at Tennessee	11/13/18	*	12	0-2	.000	0-1	.000	0-0	.000	0	3	3	2.5	2	0	0	0	0	0	2.5
FLORIDA A&M	12/9/18		8	0-2	.000	0-0	.000	4-4	1.000	0	0	0	1.7	0	0	1	1	0	4	3.0
GARDNER-WEBB	12/17/18		3	0-0	.000	0-0	.000	0-0	.000	0	1	1	1.5	0	0	0	0	0	0	2.3
KENNESAW STATE	12/28/18		13	5-7	.714	1-3	.333	0-0	.000	0	3	3	1.8	0	1	0	0	2	11	4.0
USC UPSTATE	1/2/19		19	6-8	.750	1-3	.333	3-4	.750	1	4	5	2.3	4	2	0	0	0	16	6.0
WAKE FOREST	1/5/19		15	4-5	.800	1-2	.500	0-0	.000	0	4	4	2.6	4	0	1	2	1	9	6.4
VIRGINIA TECH	1/9/19		6	0-1	.000	0-1	.000	0-0	.000	0	0	0	2.3	1	0	1	0	0	0	5.6
at Syracuse	1/12/19		20	2-2	1.000	0-0	.000	4-6	.667	2	6	8	2.9	2	2	2	0	1	8	5.9
at Clemson	1/16/19	*	7	0-2	.000	0-0	.000	0-0	.000	0	1	1	2.7	2	0	0	0	0	0	5.3
LOUISVILLE	1/19/19		23	2-6	.333	0-2	.000	0-2	.000	0	5	5	2.9	4	1	4	0	1	4	5.2
NOTRE DAME	1/22/19		3	0-0	.000	0-0	.000	0-0	.000	0	0	0	2.7	0	0	0	0	0	0	4.8
at Duke	1/26/19		24	3-7	.429	0-2	.000	1-2	.500	2	2	4	2.8	2	1	2	1	1	7	4.9
NORTH CAROLINA	1/29/19		10	1-2	.500	0-1	.000	0-0	.000	0	2	2	2.7	3	0	3	1	0	2	4.7
at Florida State	2/2/19		19	2-5	.400	1-2	.500	2-2	1.000	3	0	3	2.7	1	0	2	1	0	7	4.9
CLEMSON	2/6/19		13	0-2	.000	0-2	.000	0-0	.000	0	1	1	2.6	1	1	3	0	0	0	4.6
at Miami	2/23/19		4	0-3	.000	0-0	.000	0-0	.000	2	0	2	2.6	1	1	1	0	1	0	4.3
at Virginia	2/27/19		6	0-2	.000	0-0	.000	1-2	.500	0	1	1	2.5	0	0	0	1	0	1	4.1
Totals		3	221	26-60	.433	4-20	.200	18-26	.692	10	35	45	2.5	28	10	21	7	9	74	4.1

Games played: 18 Minutes/game: 12.3 Points/game: 4.1 FG Pct: 43.3 3FG Pct: 20.0 FT Pct: 69.2

Rebounds/game: 2.5 Assists/game: 0.6 Turnovers/game: 1.2 Assist/turnover ratio: 0.5 Steals/game: 0.5 Blocks/game: 0.4

#04 Alston, Brandon

				Tota	ıl	3-Poin	ters	Free th	rows		Rebou	nds	- 1							
Opponent	Date	gs	min	fg-fga	pct	3fg-fga	pct	ft-fta	pct	off	def	tot	avg	pf	а	t/o	blk	stl	pts	avg
LAMAR	11/9/18		19	6-10	.600	4-5	.800	1-4	.250	0	0	0	0.0	0	2	1	0	0	17	17.0
at Tennessee	11/13/18		24	4-8	.500	0-1	.000	8-8	1.000	1	3	4	2.0	2	1	1	0	2	16	16.5
EAST CAROLINA	11/16/18		21	3-6	.500	1-1	1.000	2-2	1.000	1	2	3	2.3	0	1	2	0	0	9	14.0
UTRGV	11/21/18	*	26	3-5	.600	0-1	.000	3-4	.750	0	2	2	2.3	2	0	2	0	0	9	12.8
PRAIRIE VIEW	11/23/18		28	4-8	.500	2-3	.667	4-5	.800	0	2	2	2.2	1	0	0	0	0	14	13.0
at Northwestern	11/28/18		26	2-8	.250	1-3	.333	1-3	.333	0	2	2	2.2	2	2	2	0	1	6	11.8
vs St. John's	12/1/18	*	27	4-8	.500	3-4	.750	3-3	1.000	1	3	4	2.4	4	2	4	1	1	14	12.1
FLORIDA A&M	12/9/18	*	25	5-8	.625	1-3	.333	4-4	1.000	0	3	3	2.5	3	1	1	0	2	15	12.5
GARDNER-WEBB	12/17/18	*	36	2-9	.222	0-3	.000	0-0	.000	0	3	3	2.6	4	5	2	1	1	4	11.6
at Arkansas	12/19/18		17	1-2	.500	0-1	.000	0-0	.000	0	0	0	2.3	3	1	4	0	0	2	10.6
GEORGIA	12/22/18		14	2-4	.500	1-2	.500	1-1	1.000	0	1	1	2.2	3	0	1	0	0	6	10.2
KENNESAW STATE	12/28/18		17	3-8	.375	3-8	.375	1-1	1.000	0	1	1	2.1	0	4	2	0	0	10	10.2
USC UPSTATE	1/2/19		24	4-6	.667	1-3	.333	1-2	.500	1	3	4	2.2	2	1	2	0	0	10	10.2
WAKE FOREST	1/5/19		20	4-7	.571	0-3	.000	6-6	1.000	0	0	0	2.1	2	1	1	0	0	14	10.4
VIRGINIA TECH	1/9/19		17	2-4	.500	1-3	.333	2-2	1.000	0	3	3	2.1	3	0	3	0	0	7	10.2
at Syracuse	1/12/19		2	0-1	.000	0-0	.000	0-0	.000	0	0	0	2.0	0	0	0	0	0	0	9.6
at Florida State	2/2/19		9	1-5	.200	0-2	.000	2-2	1.000	0	2	2	2.0	1	0	1	0	0	4	9.2
CLEMSON	2/6/19		22	4-6	.667	1-2	.500	2-2	1.000	0	2	2	2.0	0	0	0	0	0	11	9.3
at Notre Dame	02/10/19		16	2-4	.500	0-2	.000	0-0	.000	0	0	0	1.9	2	1	0	0	0	4	9.1
at Virginia Tech	2/13/19	*	19	1-3	.333	1-1	1.000	0-0	.000	1	2	3	2.0	0	1	2	0	0	3	8.8
FLORIDA STATE	2/16/19		17	1-5	.200	0-1	.000	0-0	.000	0	2	2	2.0	1	2	1	0	0	2	8.4
PITTSBURGH	2/20/19		6	0-0	.000	0-0	.000	0-0	.000	0	0	0	1.9	0	0	0	0	0	0	8.0
at Miami	2/23/19		11	1-1	1.000	1-1	1.000	0-0	.000	0	1	1	1.8	3	0	2	0	0	3	7.8
at Virginia	2/27/19		7	0-2	.000	0-1	.000	0-0	.000	0	0	0	1.8	1	0	1	0	0	0	7.5
Totals		5	450	59-128	.461	21-54	.389	41-49	.837	5	37	42	1.8	39	25	35	2	7	180	7.5

Games played: 24 Minutes/game: 18.8 Points/game: 7.5 FG Pct: 46.1 3FG Pct: 38.9 FT Pct: 83.7 Rebounds/game: 1.8 Assists/game: 1.0 Turnovers/game: 1.5 Assist/turnover ratio: 0.7 Steals/game: 0.3 Blocks/game: 0.1

2018-19 Georgia Tech Basketball Georgia Tech Individual Game-by-Game (as of Mar 03, 2019) All games

#05 Wright, Moses

				Total		3-Poin	tore	Free th	rows		Rebou	nde	1							
Opponent	Date	as	min	fq-fqa	pct	3fq-fqa	pct	ft-fta	pct	off	def	tot	ava	pf	а	t/o	blk	stl	pts	avg
LAMAR	11/9/18	J-	17	4-6	.667	0-2	.000	0-1	.000	0	4	4	4.0	1	1	1	1	0	8	8.0
at Tennessee	11/13/18		23	2-6	.333	1-2	.500	2-2	1.000	2	1	3	3.5	2	1	2	0	3	7	7.5
EAST CAROLINA	11/16/18	*	16	2-6	.333	1-1	1.000	1-3	.333	2	4	6	4.3	1	0	2	1	0	6	7.0
UTRGV	11/21/18	*	23	5-8	.625	0-0	.000	1-4	.250	0	4	4	4.3	1	1	0	1	0	11	8.0
PRAIRIE VIEW	11/23/18	*	11	2-4	.500	0-1	.000	0-1	.000	0	2	2	3.8	0	0	0	0	0	4	7.2
at Northwestern	11/28/18	*	16	0-4	.000	0-0	.000	1-2	.500	0	1	1	3.3	1	0	0	0	1	1	6.2
vs St. John's	12/1/18	*	25	5-8	.625	0-2	.000	2-2	1.000	1	2	3	3.3	2	0	1	0	1	12	7.0
FLORIDA A&M	12/9/18	*	17	2-4	.500	0-1	.000	1-2	.500	1	3	4	3.4	2	0	2	0	1	5	6.8
GARDNER-WEBB	12/17/18	*	18	2-8	.250	0-1	.000	0-0	.000	1	4	5	3.6	1	1	0	1	0	4	6.4
at Arkansas	12/19/18	*	17	1-6	.167	0-1	.000	2-4	.500	1	3	4	3.6	0	1	0	1	0	4	6.2
GEORGIA	12/22/18	*	23	3-6	.500	0-0	.000	1-1	1.000	0	4	4	3.6	2	1	1	0	0	7	6.3
KENNESAW STATE	12/28/18	*	23	5-8	.625	0-0	.000	0-0	.000	0	6	6	3.8	3	5	3	1	1	10	6.6
USC UPSTATE	1/2/19	*	12	0-4	.000	0-1	.000	0-2	.000	0	2	2	3.7	1	0	0	1	0	0	6.1
WAKE FOREST	1/5/19	*	20	3-7	.429	0-1	.000	0-0	.000	1	4	5	3.8	2	3	1	1	1	6	6.1
VIRGINIA TECH	1/9/19	*	14	0-1	.000	0-0	.000	0-0	.000	0	4	4	3.8	1	1	2	0	0	0	5.7
at Clemson	1/16/19		21	4-7	.571	0-2	.000	1-4	.250	0	4	4	3.8	2	1	1	0	1	9	5.9
LOUISVILLE	1/19/19	*	21	3-5	.600	0-1	.000	1-2	.500	0	3	3	3.8	2	0	2	0	0	7	5.9
NOTRE DAME	1/22/19		3	0-0	.000	0-0	.000	0-0	.000	0	0	0	3.6	0	0	2	0	0	0	5.6
at Duke	1/26/19		7	1-1	1.000	0-0	.000	0-0	.000	0	1	1	3.4	1	0	0	0	0	2	5.4
NORTH CAROLINA	1/29/19		15	1-5	.200	0-0	.000	2-2	1.000	0	4	4	3.5	1	0	0	0	0	4	5.4
at Florida State	2/2/19		4	0-1	.000	0-0	.000	0-0	.000	0	2	2	3.4	1	0	0	1	0	0	5.1
CLEMSON	2/6/19		2	0-0	.000	0-0	.000	0-0	.000	0	0	0	3.2	0	0	0	0	0	0	4.9
at Virginia Tech	2/13/19		24	3-9	.333	1-2	.500	0-0	.000	0	2	2	3.2	1	1	1	0	1	7	5.0
FLORIDA STATE	2/16/19	*	7	1-4	.250	0-1	.000	0-0	.000	0	1	1	3.1	0	0	1	0	0	2	4.8
PITTSBURGH	2/20/19	*	27	2-9	.222	0-1	.000	3-4	.750	4	3	7	3.2	3	2	2	4	0	7	4.9
at Miami	2/23/19	*	27	9-13	.692	1-1	1.000	0-0	.000	2	3	5	3.3	2	0	2	1	0	19	5.5
at Virginia	2/27/19	*	28	3-7	.429	0-1	.000	0-2	.000	2	5	7	3.4	2	1	2	1	2	6	5.5
BOSTON COLLEGE	3/3/19	*	21	5-9	.556	0-1	.000	0-1	.000	3	1	4	3.5	1	0	3	0	0	10	5.6
Totals		19	482	68-156	.436	4-23	.174	18-39	.462	20	77	97	3.5	36	20	31	15	12	158	5.6

Games played: 28 Minutes/game: 17.2 Points/game: 5.6 FG Pct: 43.6 3FG Pct: 17.4 FT Pct: 46.2 Rebounds/game: 3.5 Assists/game: 0.7 Turnovers/game: 1.1 Assist/turnover ratio: 0.6 Steals/game: 0.4 Blocks/game: 0.5

#10 Alvarado, Jose

				Total		3-Poin	ters	Free th	rows		Rebou	nds	- 1							
Opponent	Date	gs	min	fg-fga	pct	3fg-fga	pct	ft-fta	pct	off	def	tot	avg	pf	а	t/o	blk	stl	pts	avg
LAMAR	11/9/18	*	34	6-12	.500	2-7	.286	0-0	.000	1	2	3	3.0	3	5	3	0	2	14	14.0
at Tennessee	11/13/18	*	30	3-11	.273	2-6	.333	0-0	.000	0	1	1	2.0	5	1	1	0	0	8	11.0
EAST CAROLINA	11/16/18	*	27	4-7	.571	1-3	.333	0-0	.000	1	3	4	2.7	1	6	3	1	3	9	10.3
UTRGV	11/21/18		19	3-8	.375	3-6	.500	3-6	.500	0	3	3	2.8	3	3	1	0	2	12	10.8
PRAIRIE VIEW	11/23/18	*	36	6-11	.545	1-5	.200	2-3	.667	1	2	3	2.8	2	6	1	0	4	15	11.6
at Northwestern	11/28/18	*	34	7-15	.467	2-5	.400	8-9	.889	2	1	3	2.8	3	0	4	1	2	24	13.7
vs St. John's	12/1/18	*	38	5-15	.333	0-6	.000	7-8	.875	0	3	3	2.9	4	4	2	0	1	17	14.1
FLORIDA A&M	12/9/18	*	20	2-5	.400	0-2	.000	0-0	.000	0	2	2	2.8	2	1	2	0	1	4	12.9
GARDNER-WEBB	12/17/18	*	40	8-16	.500	2-9	.222	1-1	1.000	0	3	3	2.8	4	1	2	0	1	19	13.6
at Arkansas	12/19/18	*	40	9-15	.600	2-5	.400	0-1	.000	0	9	9	3.4	1	1	4	0	2	20	14.2
GEORGIA	12/22/18	*	40	3-20	.150	0-6	.000	5-7	.714	2	6	8	3.8	3	5	4	0	4	11	13.9
KENNESAW STATE	12/28/18	*	23	4-7	.571	2-5	.400	0-0	.000	0	3	3	3.8	1	2	1	0	2	10	13.6
USC UPSTATE	1/2/19	*	26	3-6	.500	0-2	.000	2-3	.667	0	5	5	3.8	0	4	2	0	0	8	13.2
WAKE FOREST	1/5/19	*	37	3-9	.333	1-6	.167	6-6	1.000	0	4	4	3.9	2	7	0	0	2	13	13.1
VIRGINIA TECH	1/9/19	*	39	6-11	.545	3-5	.600	5-8	.625	0	1	1	3.7	4	4	4	0	2	20	13.6
at Syracuse	1/12/19	*	38	5-6	.833	3-3	1.000	6-7	.857	0	3	3	3.6	2	2	4	0	3	19	13.9
at Clemson	1/16/19	*	35	3-9	.333	2-4	.500	2-4	.500	0	5	5	3.7	3	3	2	0	0	10	13.7
NOTRE DAME	1/22/19	*	38	4-12	.333	2-7	.286	6-6	1.000	0	3	3	3.7	1	2	4	0	3	16	13.8
at Duke	1/26/19	*	39	3-10	.300	0-3	.000	1-2	.500	2	5	7	3.8	3	6	5	0	1	7	13.5
NORTH CAROLINA	1/29/19	*	28	2-9	.222	1-4	.250	0-0	.000	1	4	5	3.9	0	5	3	0	4	5	13.1
at Florida State	2/2/19	*	24	0-10	.000	0-5	.000	0-0	.000	0	3	3	3.9	5	2	1	0	0	0	12.4
CLEMSON	2/6/19	*	28	1-10	.100	1-2	.500	0-0	.000	2	2	4	3.9	1	4	2	0	2	3	12.0
at Notre Dame	02/10/19	*	40	2-10	.200	1-6	.167	0-0	.000	1	1	2	3.8	2	1	0	0	2	5	11.7
at Virginia Tech	2/13/19	*	31	2-10	.200	0-6	.000	0-0	.000	0	1	1	3.7	2	1	0	0	0	4	11.4
FLORIDA STATE	2/16/19	*	38	6-11	.545	3-7	.429	2-2	1.000	1	4	5	3.7	2	3	2	0	2	17	11.6
PITTSBURGH	2/20/19	*	40	9-13	.692	2-5	.400	9-10	.900	2	4	6	3.8	2	5	1	1	2	29	12.3
at Miami	2/23/19	*	40	6-14	.429	2-6	.333	6-9	.667	2	5	7	3.9	4	4	2	0	2	20	12.6
at Virginia	2/27/19	*	37	5-11	.455	2-4	.500	0-0	.000	0	0	0	3.8	3	4	0	0	1	12	12.5
BOSTON COLLEGE	3/3/19	*	44	6-14	.429	3-6	.500	6-10	.600	3	2	5	3.8	4	4	1	0	2	21	12.8
Totals		28	983	126-317	.397	43-146	.295	77-102	.755	21	90	111	3.8	72	96	61	3	52	372	12.8

Games played: 29 Minutes/game: 33.9 Points/game: 12.8 FG Pct: 39.7 3FG Pct: 29.5 FT Pct: 75.5 Rebounds/game: 3.8 Assists/game: 3.3 Turnovers/game: 2.1 Assist/turnover ratio: 1.6 Steals/game: 1.8 Blocks/game: 0.1

2018-19 Georgia Tech Basketball Georgia Tech Individual Game-by-Game (as of Mar 03, 2019) All games

#11 Jester, Evan

			Total	1	3-Point	ers	Free th	rows		Rebou	nds								
Opponent	Date gs	min	fg-fga	pct	3fg-fga	pct	ft-fta	pct	off	def	tot	avg	pf	а	t/o	blk	stl	pts	avg
EAST CAROLINA	11/16/18	2	0-0	.000	0-0	.000	0-0	.000	0	0	0	0.0	0	0	1	0	0	0	0.0
UTRGV	11/21/18	1	0-0	.000	0-0	.000	0-2	.000	0	1	1	0.5	0	0	0	0	0	0	0.0
Totals	0	3	0-0	000	0-0	000	0-2	000	0	1	1	0.5	0	0	1	0	0	0	0.0

Games played: 2 Minutes/game: 1.5 FT Pct: 0.0 Rebounds/game: 0.5 Turnovers/game: 0.5

#12 Moore, Khalid

				Tota	al	3-Poin	ters	Free th	rows		Rebou	nds	1							
Opponent	Date	gs	min	fg-fga	pct	3fg-fga	pct	ft-fta	pct	off	def	tot	avg	pf	а	t/o	blk	stl	pts	avg
LAMAR	11/9/18		7	0-0	.000	0-0	.000	0-0	.000	0	1	1	1.0	1	1	0	0	0	0	0.0
at Tennessee	11/13/18		10	1-5	.200	0-1	.000	2-2	1.000	0	1	1	1.0	1	1	0	0	0	4	2.0
EAST CAROLINA	11/16/18		9	1-1	1.000	0-0	.000	2-4	.500	0	1	1	1.0	1	1	2	0	0	4	2.7
UTRGV	11/21/18		12	0-1	.000	0-0	.000	0-0	.000	1	3	4	1.8	2	0	0	0	0	0	2.0
at Northwestern	11/28/18		15	0-2	.000	0-0	.000	2-2	1.000	1	2	3	2.0	3	3	0	0	2	2	2.0
vs St. John's	12/1/18		15	1-2	.500	0-0	.000	4-4	1.000	0	1	1	1.8	4	2	0	0	1	6	2.7
FLORIDA A&M	12/9/18		18	6-6	1.000	2-2	1.000	0-0	.000	1	2	3	2.0	0	0	1	1	2	14	4.3
GARDNER-WEBB	12/17/18		11	2-2	1.000	0-0	.000	2-2	1.000	0	1	1	1.9	1	1	1	0	0	6	4.5
at Arkansas	12/19/18	*	34	3-7	.429	0-1	.000	4-6	.667	0	3	3	2.0	2	3	1	0	0	10	5.1
GEORGIA	12/22/18	*	17	1-7	.143	0-2	.000	0-0	.000	1	0	1	1.9	2	1	2	1	0	2	4.8
KENNESAW STATE	12/28/18	*	25	1-2	.500	1-1	1.000	2-2	1.000	0	1	1	1.8	1	1	2	0	0	5	4.8
USC UPSTATE	1/2/19	*	20	3-5	.600	0-0	.000	2-2	1.000	0	0	0	1.7	1	1	1	0	1	8	5.1
WAKE FOREST	1/5/19	*	18	0-0	.000	0-0	.000	6-6	1.000	0	2	2	1.7	2	2	2	0	2	6	5.2
VIRGINIA TECH	1/9/19	*	15	1-2	.500	0-0	.000	0-0	.000	0	3	3	1.8	4	2	1	0	0	2	4.9
at Syracuse	1/12/19		7	0-0	.000	0-0	.000	0-0	.000	0	0	0	1.7	2	1	0	0	1	0	4.6
at Clemson	1/16/19		18	2-2	1.000	0-0	.000	1-3	.333	0	1	1	1.6	2	0	0	0	0	5	4.6
LOUISVILLE	1/19/19	*	30	2-5	.400	0-1	.000	1-5	.200	0	3	3	1.7	2	2	0	0	1	5	4.6
NOTRE DAME	1/22/19		16	3-3	1.000	1-1	1.000	0-1	.000	0	2	2	1.7	4	1	2	0	0	7	4.8
at Duke	1/26/19		14	0-1	.000	0-0	.000	0-0	.000	1	0	1	1.7	0	0	0	0	0	0	4.5
NORTH CAROLINA	1/29/19		15	2-2	1.000	0-0	.000	4-4	1.000	0	0	0	1.6	1	0	2	0	0	8	4.7
at Florida State	2/2/19		16	1-4	.250	0-1	.000	2-3	.667	0	2	2	1.6	3	1	0	0	0	4	4.7
CLEMSON	2/6/19	*	17	0-2	.000	0-1	.000	2-2	1.000	0	2	2	1.6	2	1	1	0	0	2	4.5
at Notre Dame	02/10/19		16	1-2	.500	0-1	.000	0-0	.000	0	1	1	1.6	1	0	1	0	0	2	4.4
at Virginia Tech	2/13/19		10	1-1	1.000	1-1	1.000	0-0	.000	0	0	0	1.5	0	3	0	0	0	3	4.4
FLORIDA STATE	2/16/19		22	0-1	.000	0-0	.000	0-2	.000	0	1	1	1.5	1	2	2	0	1	0	4.2
PITTSBURGH	2/20/19		4	1-1	1.000	0-0	.000	0-0	.000	0	0	0	1.5	1	0	1	0	0	2	4.1
at Miami	2/23/19		1	0-0	.000	0-0	.000	0-0	.000	0	0	0	1.4	0	0	0	0	0	0	4.0
at Virginia	2/27/19		10	0-1	.000	0-0	.000	0-0	.000	0	0	0	1.4	1	0	0	0	0	0	3.8
BOSTON COLLEGE	3/3/19		19	0-2	.000	0-2	.000	3-6	.500	0	3	3	1.4	1	3	0	0	0	3	3.8
Totals		8	441	33-69	.478	5-15	.333	39-56	.696	5	36	41	1.4	46	33	22	2	11	110	3.8

Games played: 29 Minutes/game: 15.2 Points/game: 3.8 FG Pct: 47.8 3FG Pct: 33.3 FT Pct: 69.6 Rebounds/game: 1.4 Assists/game: 1.1 Turnovers/game: 0.8 Assist/turnover ratio: 1.5 Steals/game: 0.4 Blocks/game: 0.1

#13 Haywood II, Curtis

				Tota		3-Point	ers	Free th	rows		Rebou	nds								
Opponent	Date	gs	min	fg-fga	pct	3fg-fga	pct	ft-fta	pct	off	def	tot	avg	pf	а	t/o	blk	stl	pts	avg
LAMAR	11/9/18	*	26	4-9	.444	3-7	.429	2-2	1.000	0	0	0	0.0	1	4	0	0	1	13	13.0
at Tennessee	11/13/18	*	15	1-5	.200	0-4	.000	0-0	.000	0	3	3	1.5	1	0	1	0	0	2	7.5
EAST CAROLINA	11/16/18	*	20	5-9	.556	3-5	.600	5-6	.833	0	3	3	2.0	0	0	1	0	2	18	11.0
UTRGV	11/21/18	*	26	2-4	.500	2-4	.500	1-2	.500	0	7	7	3.3	2	6	1	0	4	7	10.0
PRAIRIE VIEW	11/23/18	*	25	4-8	.500	1-5	.200	1-2	.500	0	4	4	3.4	1	3	1	0	0	10	10.0
at Northwestern	11/28/18	*	16	1-4	.250	1-3	.333	0-0	.000	0	0	0	2.8	2	0	3	0	0	3	8.8
vs St. John's	12/1/18	*	21	2-7	.286	0-4	.000	1-1	1.000	0	1	1	2.6	3	1	1	0	0	5	8.3
FLORIDA A&M	12/9/18	*	21	3-4	.750	1-2	.500	0-1	.000	1	2	3	2.6	0	2	0	0	1	7	8.1
GARDNER-WEBB	12/17/18	*	25	4-8	.500	4-8	.500	0-0	.000	0	1	1	2.4	0	1	0	0	0	12	8.6
at Arkansas	12/19/18		19	2-6	.333	2-5	.400	0-0	.000	1	1	2	2.4	5	3	3	0	2	6	8.3
GEORGIA	12/22/18		21	2-6	.333	2-5	.400	0-0	.000	0	0	0	2.2	0	1	0	0	0	6	8.1
KENNESAW STATE	12/28/18		17	2-5	.400	0-2	.000	1-1	1.000	1	0	1	2.1	2	2	2	0	1	5	7.8
USC UPSTATE	1/2/19		21	3-6	.500	2-5	.400	2-2	1.000	0	4	4	2.2	3	4	1	0	2	10	8.0
WAKE FOREST	1/5/19		11	1-4	.250	1-4	.250	2-2	1.000	1	1	2	2.2	2	1	0	0	3	5	7.8
at Syracuse	1/12/19	*	38	6-10	.600	3-6	.500	0-0	.000	1	3	4	2.3	3	7	5	1	2	15	8.3
at Clemson	1/16/19	*	30	2-3	.667	2-3	.667	2-2	1.000	0	0	0	2.2	0	2	3	0	3	8	8.3
LOUISVILLE	1/19/19	*	30	1-6	.167	0-2	.000	0-0	.000	1	4	5	2.4	0	3	1	2	1	2	7.9
NOTRE DAME	1/22/19	*	24	0-5	.000	0-5	.000	0-0	.000	0	3	3	2.4	1	1	1	0	1	0	7.4
at Duke	1/26/19	*	25	2-6	.333	1-3	.333	0-0	.000	0	5	5	2.5	0	1	1	0	3	5	7.3
NORTH CAROLINA	1/29/19	*	26	2-10	.200	0-6	.000	1-2	.500	1	3	4	2.6	0	6	2	0	2	5	7.2
at Florida State	2/2/19	*	32	2-8	.250	0-6	.000	0-0	.000	0	2	2	2.6	3	2	1	0	0	4	7.0
CLEMSON	2/6/19		25	0-1	.000	0-1	.000	0-0	.000	0	4	4	2.6	1	0	3	0	1	0	6.7
at Notre Dame	02/10/19	*	20	0-6	.000	0-6	.000	1-2	.500	0	6	6	2.8	0	1	0	0	1	1	6.5
at Virginia Tech	2/13/19	*	13	1-3	.333	1-3	.333	0-0	.000	0	1	1	2.7	2	0	2	0	1	3	6.3
FLORIDA STATE	2/16/19		1	0-0	.000	0-0	.000	0-0	.000	0	0	0	2.6	0	0	1	0	0	0	6.1
PITTSBURGH	2/20/19		21	3-5	.600	2-4	.500	0-0	.000	0	2	2	2.6	2	1	2	0	2	8	6.2
at Miami	2/23/19		10	0-2	.000	0-2	.000	0-0	.000	0	4	4	2.6	2	0	2	0	0	0	5.9
at Virginia	2/27/19		12	0-2	.000	0-1	.000	0-0	.000	0	0	0	2.5	1	1	0	0	0	0	5.7
BOSTON COLLEGE	3/3/19	*	38	1-5	.200	1-5	.200	0-0	.000	0	7	7	2.7	4	6	2	0	1	3	5.6
Totals		19	629	56-157	.357	32-116	.276	19-25	.760	7	71	78	2.7	41	59	40	3	34	163	5.6

Games played: 29 Minutes/game: 21.7 Points/game: 5.6 FG Pct: 35.7 3FG Pct: 27.6 FT Pct: 76.0

Rebounds/game: 2.7 Assists/game: 2.0 Turnovers/game: 1.4 Assist/turnover ratio: 1.5 Steals/game: 1.2 Blocks/game: 0.1

2018-19 Georgia Tech Basketball Georgia Tech Individual Game-by-Game (as of Mar 03, 2019) All games

#24 Ogbonda, Sylvester

				Tot	al	3-Point	ters	Free th	rows		Rebou	nds								
Opponent	Date	gs	min	fg-fga	pct	3fg-fga	pct	ft-fta	pct	off	def	tot	avg	pf	а	t/o	blk	stl	pts	avg
LAMAR	11/9/18		23	2-5	.400	0-0	.000	3-5	.600	5	4	9	9.0	5	4	3	1	1	7	7.0
at Tennessee	11/13/18		8	0-1	.000	0-0	.000	2-2	1.000	1	1	2	5.5	3	0	1	0	0	2	4.5
EAST CAROLINA	11/16/18		7	1-3	.333	0-0	.000	0-0	.000	0	3	3	4.7	1	0	1	0	0	2	3.7
UTRGV	11/21/18		5	1-2	.500	0-0	.000	1-3	.333	0	1	1	3.8	2	0	0	0	0	3	3.5
FLORIDA A&M	12/9/18		4	1-1	1.000	0-0	.000	0-0	.000	0	0	0	3.0	0	0	0	0	0	2	3.2
KENNESAW STATE	12/28/18		2	0-1	.000	0-0	.000	0-0	.000	0	0	0	2.5	1	0	0	0	0	0	2.7
at Clemson	1/16/19		7	1-1	1.000	0-0	.000	0-0	.000	1	0	1	2.3	0	0	0	2	0	2	2.6
LOUISVILLE	1/19/19		4	0-2	.000	0-0	.000	0-0	.000	0	0	0	2.0	1	0	1	0	0	0	2.3
at Duke	1/26/19		3	0-1	.000	0-0	.000	0-0	.000	0	1	1	1.9	0	0	0	0	1	0	2.0
NORTH CAROLINA	1/29/19		4	0-1	.000	0-0	.000	0-0	.000	0	0	0	1.7	0	0	0	0	0	0	1.8
Totals		0	67	6-18	.333	0-0	.000	6-10	.600	7	10	17	1.7	13	4	6	3	2	18	1.8

Games played: 10 Minutes/game: 6.7 Points/game: 1.8 FG Pct: 33.3 FT Pct: 60.0

Rebounds/game: 1.7 Assists/game: 0.4 Turnovers/game: 0.6 Assist/turnover ratio: 0.7 Steals/game: 0.2 Blocks/game: 0.3

#32 Schafer, Avi

			Total		3-Point	ers	Free th	rows		Rebou	nds								
Opponent	Date gs	min	fg-fga	pct	3fg-fga	pct	ft-fta	pct	off	def	tot	avg	pf	a	t/o	blk	stl	pts	avg
EAST CAROLINA	11/16/18	3	0-0	.000	0-0	.000	0-0	.000	0	0	0	0.0	1	0	0	0	0	0	0.0
UTRGV	11/21/18	1	0-0	.000	0-0	.000	0-0	.000	2	0	2	1.0	0	0	0	0	0	0	0.0
Totals	0	4	0-0	.000	0-0	.000	0-0	.000	2	0	2	1.0	1	0	0	0	0	0	0.0

Games played: 2 Minutes/game: 2.0

Rebounds/game: 1.0

#34 Gueye, Abdoulaye

							•		•											
				Tota	al	3-Poin	ters	Free th	rows		Rebou	ınds								
Opponent	Date	gs	min	fg-fga	pct	3fg-fga	pct	ft-fta	pct	off	def	tot	avg	pf	a	t/o	blk	stl	pts	avg
LAMAR	11/9/18	*	12	2-4	.500	0-0	.000	1-2	.500	1	6	7	7.0	5	1	1	5	0	5	5.0
at Tennessee	11/13/18	*	18	3-8	.375	0-0	.000	1-2	.500	1	3	4	5.5	2	0	0	1	1	7	6.0
EAST CAROLINA	11/16/18	*	21	3-6	.500	0-1	.000	0-0	.000	1	3	4	5.0	3	1	2	0	3	6	6.0
UTRGV	11/21/18	*	20	2-5	.400	0-0	.000	4-4	1.000	2	2	4	4.8	1	0	0	1	3	8	6.5
PRAIRIE VIEW	11/23/18	*	24	1-4	.250	0-0	.000	4-4	1.000	1	4	5	4.8	3	2	3	0	0	6	6.4
at Northwestern	11/28/18	*	15	3-5	.600	0-0	.000	0-2	.000	2	1	3	4.5	2	0	2	0	0	6	6.3
vs St. John's	12/1/18		7	0-1	.000	0-0	.000	0-0	.000	1	2	3	4.3	1	1	1	1	0	0	5.4
FLORIDA A&M	12/9/18		13	0-1	.000	0-0	.000	0-0	.000	0	1	1	3.9	1	1	1	1	0	0	4.8
GARDNER-WEBB	12/17/18		5	0-1	.000	0-0	.000	0-0	.000	0	0	0	3.4	0	0	0	0	0	0	4.2
at Arkansas	12/19/18		6	1-2	.500	0-0	.000	0-0	.000	1	1	2	3.3	1	0	0	0	1	2	4.0
GEORGIA	12/22/18		4	1-3	.333	0-0	.000	0-0	.000	1	1	2	3.2	0	0	0	1	0	2	3.8
KENNESAW STATE	12/28/18		19	7-7	1.000	0-0	.000	2-3	.667	2	6	8	3.6	2	3	1	2	0	16	4.8
USC UPSTATE	1/2/19		13	3-4	.750	0-0	.000	0-0	.000	0	5	5	3.7	2	4	4	2	0	6	4.9
WAKE FOREST	1/5/19		10	1-3	.333	0-0	.000	1-3	.333	1	1	2	3.6	2	0	2	2	1	3	4.8
VIRGINIA TECH	1/9/19		27	4-7	.571	1-3	.333	2-4	.500	1	5	6	3.7	4	0	2	2	0	11	5.2
at Syracuse	1/12/19	*	23	5-7	.714	0-0	.000	0-0	.000	1	1	2	3.6	2	1	3	0	1	10	5.5
NOTRE DAME	1/22/19	*	37	5-12	.417	0-1	.000	3-6	.500	4	4	8	3.9	4	2	1	1	2	13	5.9
at Duke	1/26/19	*	29	7-16	.438	0-0	.000	0-0	.000	3	5	8	4.1	5	0	2	0	0	14	6.4
NORTH CAROLINA	1/29/19	*	36	7-14	.500	0-1	.000	0-0	.000	1	3	4	4.1	4	0	2	4	2	14	6.8
at Florida State	2/2/19	*	37	6-7	.857	0-0	.000	3-4	.750	3	4	7	4.3	2	0	3	0	0	15	7.2
CLEMSON	2/6/19	*	22	3-8	.375	0-0	.000	1-2	.500	2	0	2	4.1	4	1	0	1	1	7	7.2
at Notre Dame	02/10/19	*	26	4-7	.571	0-0	.000	4-6	.667	1	3	4	4.1	3	3	4	1	1	12	7.4
at Virginia Tech	2/13/19		4	0-0	.000	0-0	.000	0-0	.000	0	0	0	4.0	0	1	0	0	0	0	7.1
FLORIDA STATE	2/16/19		17	2-7	.286	1-1	1.000	0-0	.000	3	3	6	4.0	0	0	1	0	1	5	7.0
PITTSBURGH	2/20/19		16	3-4	.750	0-0	.000	2-4	.500	0	3	3	4.0	4	1	1	2	0	8	7.0
at Miami	2/23/19		17	3-5	.600	0-0	.000	0-0	.000	1	2	3	4.0	3	3	1	0	1	6	7.0
at Virginia	2/27/19		9	3-6	.500	0-0	.000	0-0	.000	1	0	1	3.9	2	0	1	0	0	6	7.0
BOSTON COLLEGE	3/3/19		21	3-5	.600	0-2	.000	0-1	.000	1	2	3	3.8	3	0	1	1	0	6	6.9
Totals		13	508	82-159	.516	2-9	.222	28-47	.596	36	71	107	3.8	65	25	39	28	18	194	6.9

Games played: 28 Minutes/game: 18.1 Points/game: 6.9 FG Pct: 51.6 3FG Pct: 22.2 FT Pct: 59.6 Rebounds/game: 3.8 Assists/game: 0.9 Turnovers/game: 1.4 Assist/turnover ratio: 0.6 Steals/game: 0.6 Blocks/game: 1.0

2018-19 Georgia Tech Basketball Georgia Tech Individual Game-by-Game (as of Mar 03, 2019) All games

#35 Sjolund, Kristian

#35 Sjoidid, Kristian																				
			- 1	Tota	rows		Rebou	nds												
Opponent	Date	gs	min	fg-fga	pct	3fg-fga	pct	ft-fta	pct	off	def	tot	avg	pf	a	t/o	blk	stl	pts	avg
LAMAR	11/9/18		4	0-1	.000	0-1	.000	0-0	.000	0	0	0	0.0	2	1	0	0	0	0	0.0
at Tennessee	11/13/18		1	0-0	.000	0-0	.000	0-0	.000	0	0	0	0.0	3	0	0	0	0	0	0.0
EAST CAROLINA	11/16/18		11	0-2	.000	0-2	.000	2-2	1.000	0	3	3	1.0	0	0	1	0	0	2	0.7
UTRGV	11/21/18		5	0-2	.000	0-2	.000	0-0	.000	0	1	1	1.0	2	0	1	0	0	0	0.5
FLORIDA A&M	12/9/18		9	1-3	.333	1-2	.500	0-0	.000	0	1	1	1.0	2	0	2	0	0	3	1.0
GEORGIA	12/22/18		6	0-1	.000	0-1	.000	0-0	.000	0	0	0	0.8	0	0	0	0	0	0	0.8
KENNESAW STATE	12/28/18		6	0-0	.000	0-0	.000	0-0	.000	0	0	0	0.7	1	1	0	0	0	0	0.7
USC UPSTATE	1/2/19		1	0-0	.000	0-0	.000	0-0	.000	0	0	0	0.6	0	0	0	0	0	0	0.6
at Clemson	1/16/19		5	0-0	.000	0-0	.000	0-0	.000	0	0	0	0.6	1	0	0	0	0	0	0.6
LOUISVILLE	1/19/19		6	0-1	.000	0-1	.000	1-2	.500	0	0	0	0.5	2	0	1	0	0	1	0.6
at Duke	1/26/19		1	1-1	1.000	1-1	1.000	0-0	.000	0	0	0	0.5	0	0	0	0	0	3	0.8
NORTH CAROLINA	1/29/19		3	0-1	.000	0-1	.000	0-0	.000	0	2	2	0.6	0	0	0	0	0	0	0.8
CLEMSON	2/6/19		4	0-0	.000	0-0	.000	0-0	.000	0	0	0	0.5	0	0	1	0	0	0	0.7
at Notre Dame	02/10/19		9	3-5	.600	2-3	.667	0-0	.000	0	0	0	0.5	1	0	1	0	1	8	1.2
at Virginia Tech	2/13/19		26	4-8	.500	3-7	.429	0-0	.000	1	5	6	0.9	3	0	1	1	0	11	1.9
FLORIDA STATE	2/16/19	*	28	3-8	.375	3-7	.429	2-2	1.000	0	5	5	1.1	3	0	1	1	0	11	2.4
PITTSBURGH	2/20/19	*	24	2-7	.286	2-7	.286	3-4	.750	0	0	0	1.1	2	0	3	0	0	9	2.8
at Miami	2/23/19	*	22	2-7	.286	0-4	.000	0-0	.000	0	1	1	1.1	1	1	0	0	2	4	2.9
at Virginia	2/27/19	*	18	2-5	.400	1-2	.500	0-0	.000	1	2	3	1.2	1	0	1	0	1	5	3.0
Totals		4	189	18-52	.346	13-41	.317	8-10	.800	2	20	22	1.2	24	3	13	2	4	57	3.0

Games played: 19 Minutes/game: 9.9 Points/game: 3.0 FG Pct: 34.6 3FG Pct: 31.7 FT Pct: 80.0 Rebounds/game: 1.2 Assists/game: 0.2 Turnovers/game: 0.7 Assist/turnover ratio: 0.2 Steals/game: 0.2 Blocks/game: 0.1

#45 Medlock, Shaheed

				Total		3-Point	ters	Free th	rows		Rebou	nds								
Opponent	Date	gs	min	fg-fga	pct	3fg-fga	pct	ft-fta	pct	off	def	tot	avg	pf	а	t/o	blk	stl	pts	avg
EAST CAROLINA	11/16/18		1	0-0	.000	0-0	.000	0-0	.000	0	0	0	0.0	0	0	0	0	0	0	0.0
KENNESAW STATE	12/28/18		1	0-0	.000	0-0	.000	0-0	.000	0	0	0	0.0	1	0	0	0	0	0	0.0
at Florida State	2/2/19		0	0-0	.000	0-0	.000	0-0	.000	0	0	0	0.0	0	0	0	0	0	0	0.0
Totals		0	2	0-0	.000	0-0	.000	0-0	.000	0	0	0	0.0	1	0	0	0	0	0	0.0

Games played: 3 Minutes/game: 0.7

#55 Rice, Malachi

			Total		3-Point	ters	Free th	rows		Rebou	nds								
Opponent	Date gs	s min	fg-fga	pct	3fg-fga	pct	ft-fta	pct	off	def	tot	avg	pf	a	t/o	blk	stl	pts	avg
EAST CAROLINA	11/16/18	1	0-0	.000	0-0	.000	0-0	.000	0	0	0	0.0	1	0	0	0	0	0	0.0
UTRGV	11/21/18	1	0-1	.000	0-0	.000	0-0	.000	0	0	0	0.0	0	0	0	0	0	0	0.0
Totals	0	2	0-1	.000	0-0	.000	0-0	.000	0	0	0	0.0	1	0	0	0	0	0	0.0

Games played: 2 Minutes/game: 1.0 FG Pct: 0.0

2018-19 Georgia Tech Basketball Georgia Tech Individual Game-by-Game (as of Mar 03, 2019) All games

#TM TEAM

		- 1	Total	- 1	3-Point	ers	Free th	rows		Rebou	nds	- 1							
Opponent	Date gs	min	fg-fga	pct	3fg-fga	pct	ft-fta	pct	off	def	tot	avg	pf	a	t/o	blk	stl	pts	avg
LAMAR	11/9/18	0	0-0	.000	0-0	.000	0-0	.000	2	2	4	4.0	0	0	0	0	0	0	0.0
at Tennessee	11/13/18	0	0-0	.000	0-0	.000	0-0	.000	4	2	6	5.0	0	0	1	0	0	0	0.0
EAST CAROLINA	11/16/18	0	0-0	.000	0-0	.000	0-0	.000	2	1	3	4.3	0	0	0	0	0	0	0.0
UTRGV	11/21/18	0	0-0	.000	0-0	.000	0-0	.000	0	3	3	4.0	0	0	0	0	0	0	0.0
PRAIRIE VIEW	11/23/18	0	0-0	.000	0-0	.000	0-0	.000	1	0	1	3.4	0	0	0	0	0	0	0.0
at Northwestern	11/28/18	0	0-0	.000	0-0	.000	0-0	.000	1	2	3	3.3	0	0	1	0	0	0	0.0
vs St. John's	12/1/18	0	0-0	.000	0-0	.000	0-0	.000	1	1	2	3.1	0	0	2	0	0	0	0.0
FLORIDA A&M	12/9/18	0	0-0	.000	0-0	.000	0-0	.000	0	4	4	3.3	0	0	0	0	0	0	0.0
GARDNER-WEBB	12/17/18	0	0-0	.000	0-0	.000	0-0	.000	1	1	2	3.1	0	0	1	0	0	0	0.0
at Arkansas	12/19/18	0	0-0	.000	0-0	.000	0-0	.000	3	3	6	3.4	0	0	2	0	0	0	0.0
GEORGIA	12/22/18	0	0-0	.000	0-0	.000	0-0	.000	4	1	5	3.5	0	0	0	0	0	0	0.0
KENNESAW STATE	12/28/18	0	0-0	.000	0-0	.000	0-0	.000	1	1	2	3.4	0	0	0	0	0	0	0.0
USC UPSTATE	1/2/19	0	0-0	.000	0-0	.000	0-0	.000	0	2	2	3.3	0	0	0	0	0	0	0.0
WAKE FOREST	1/5/19	0	0-0	.000	0-0	.000	0-0	.000	1	4	5	3.4	0	0	0	0	0	0	0.0
VIRGINIA TECH	1/9/19	0	0-0	.000	0-0	.000	0-0	.000	1	2	3	3.4	0	0	0	0	0	0	0.0
at Syracuse	1/12/19	0	0-0	.000	0-0	.000	0-0	.000	1	3	4	3.4	0	0	1	0	0	0	0.0
at Clemson	1/16/19	0	0-0	.000	0-0	.000	0-0	.000	3	4	7	3.6	0	0	2	0	0	0	0.0
LOUISVILLE	1/19/19	0	0-0	.000	0-0	.000	0-0	.000	0	4	4	3.7	0	0	0	0	0	0	0.0
NOTRE DAME	1/22/19	0	0-0	.000	0-0	.000	0-0	.000	2	3	5	3.7	0	0	0	0	0	0	0.0
at Duke	1/26/19	0	0-0	.000	0-0	.000	0-0	.000	1	1	2	3.7	0	0	1	0	0	0	0.0
NORTH CAROLINA	1/29/19	0	0-0	.000	0-0	.000	0-0	.000	0	2	2	3.6	0	0	1	0	0	0	0.0
at Florida State	2/2/19	0	0-0	.000	0-0	.000	0-0	.000	5	2	7	3.7	0	0	0	0	0	0	0.0
at Notre Dame	02/10/19	0	0-0	.000	0-0	.000	0-0	.000	2	4	6	3.8	0	0	2	0	0	0	0.0
at Virginia Tech	2/13/19	0	0-0	.000	0-0	.000	0-0	.000	3	2	5	3.9	0	0	3	0	0	0	0.0
FLORIDA STATE	2/16/19	0	0-0	.000	0-0	.000	0-0	.000	0	1	1	3.8	0	0	0	0	0	0	0.0
PITTSBURGH	2/20/19	0	0-0	.000	0-0	.000	0-0	.000	0	1	1	3.7	0	0	1	0	0	0	0.0
at Miami	2/23/19	0	0-0	.000	0-0	.000	0-0	.000	6	0	6	3.7	0	0	2	0	0	0	0.0
at Virginia	2/27/19	0	0-0	.000	0-0	.000	0-0	.000	1	0	1	3.6	0	0	0	0	0	0	0.0
BOSTON COLLEGE	3/3/19	0	0-0	.000	0-0	.000	0-0	.000	0	1	1	3.6	0	0	0	0	0	0	0.0
Totals	0	0	0-0	.000	0-0	.000	0-0	.000	46	57	103	3.6	0	0	20	0	0	0	0.0

Games played: 29

Rebounds/game: 3.6 Turnovers/game: 0.7

Individual Career History

							Alston, Br	andor	1										
			Total		3-Point		F-Throw:	s		Rebo	unds	- 1							Scoring
Season	gp-gs	min/avg	fg-fga	pct	fg-fga	pct	ft-fta	pct	0ff	def	<u>tot</u> 57	avg	pf 40	<u>fo</u>	<u>ast</u> 50	<u>to</u> 36	blk 1	stl	pts avg 174 5.4
2017-18 2018-19	32-19 24-5	758/23.7 450/18.8	56-150 59-128	.373 .461	21-59 21-54	.356	41-58 41-49	.707 .837	18 5	39 37	57 42	1.8 1.8	48 39	1 0	25	35	1 2	11 7	174 5.4 180 7.5
TOTAL		1208/21.6	115-278	.414	42-113	.372	82-107	.766	23	76	99	1.8	87	1	75	71	3	18	354 6.3
							Alvarado	, Jose											
		1	Total		3-Point		F-Throw	s		Rebo	unds								Scoring
Season	gp-gs	min/avg	fg-fga	pct	fg-fga	pct	ft-fta	pct	off	def	tot	avg	pf	fo	ast	to	blk	stl	pts avg
2017-18 2018-19	25-25 29-28	874/35.0 983/33.9	99-221 126-317	.448 .397	40-108 43-146	.370 .295	65-81 77-102	.802 .755	15 21	78 90	93 111	3.7 3.8	60 72	1 2	77 96	59 61	2	43 52	303 12.1 372 12.8
TOTAL		1857/34.4	225-538	.418	83-254	.327	142-183	.776	36	168	204	3.8	132		173	120	5	95	675 12.5
							Cole, E	van											
		1	Total	1	3-Point	- 1	F-Throw:	s		Rebo	unds	1						1	Scoring
Season	gp-gs	min/avg	fg-fga	pct	fg-fga	pct	ft-fta	pct	off	def	tot	avg	pf	fo	ast	to	blk	stl	pts avg
2017-18	24-7	332/13.8	29-63	.460	6-22	.273	13-26	.500	18	44	62	2.6	44	3	11	15	8	7	77 3.2
2018-19 TOTAL	18-3 42-10	221/12.3 553/13.2	26-60 55-123	.433 .447	4-20 10-42	.200 .238	18-26 31-52	.692 .596	10 28	35 79	45 107	2.5 2.5	28 72	0	10 21	21 36	7 15	9 16	74 4.1 151 3.6
,		,					Sueye, Abo	·				-1						-1	
		1	-	ı	0.0.1.1	1	•	1	,			1						1	
Season	an ac	min/avg	Total	nct	3-Point	nct	F-Throw: ft-fta		off	Rebo def	unas tot	21/0	nf	fo	ast	to	blk	stl	Scoring
2014-15	gp-gs 8-0	34/4.3	fg-fga 2-5	.400	fg-fga 0-1	.000	0-2	.000	2	4	6	avg 0.8	pf 3	0	<u>ası</u>	5	2	3	pts avg 4 0.5
2016-17	20-3	202/10.1	11-28	.393	0-3	.000	1-6	.167	18	31	49	2.5	33	0	9	24	12	3	23 1.2
2017-18	31-23	672/21.7	71-152	.467	2-11	.182	38-63	.603 .596	54	83 71	137 107	4.4	88 4 E	4	33 25	44 39	33 28	20 18	182 5.9 194 6.9
2018-19 TOTAL	28-13 87-39	508/18.1 1416/16.3	82-159 166-344	.516 .483	2-9 4-24	.222 .167	28-47 67-118	.568	36 110	189	299	3.8 3.4	65 189	2 6	25 67	112	28 75	44	194 6.9 403 4.6
						ŀ	łaywood II	, Curt	is										
		1	Total		3-Point	1	F-Throw:	<u> </u>		Rebo	unds	1						1	Scoring
Season	gp-gs	min/avg	fg-fga	pct	fg-fga	pct	ft-fta	pct	off	def	tot	avg	pf	fo	ast	to	blk	stl	pts avg
2017-18	15-7	364/24.3	24-62	.387	17-46	.370	15-18	.833	8	35	43	2.9	32	0	35	17	5	13	80 5.3
2018-19 TOTAL	29-19 44-26	629/21.7 993/22.6	56-157 80-219	.357 .365	32-116 49-162	.276 .302	19-25 34-43	.760 .791	7 15	71 106	78 121	2.7 2.8	41 73	1 1	59 94	40 57	3 8	34 47	163 5.6 243 5.5
, , , , ,						•	gbonda, S							·					
		1	Total	l	3-Point	ا	F-Throw:	1		Rebo	unds	1						1	Scoring
Season	gp-gs	min/avg	fg-fga	pct	fg-fga	pct	ft-fta	pct	off	def	tot	avg	pf	fo	ast	to	blk	stl	pts avg
2016-17	23-0	120/5.2	13-27	.481	0-0	.000	10-16	.625	7	17	24	1.0	28	1	4	9	6	3	36 1.6
2017-18	9-0	21/2.3	3-5	.600	0-0	.000	1-3	.333	3	4	7	0.8	5	0	0	5	3	0	7 0.8
2018-19 TOTAL	10-0 42-0	67/6.7 208/5.0	6-18 22-50	.333 .440	0-0 0-0	.000	6-10 17-29	.600 .586	7 17	10 31	17 48	1.7 1.1	13 46	1 2	4 8	6 20	3 12	2 5	18 1.8 61 1.5
	3		33				Wright, N	·				1	. •	_	ŭ			۲۱	
		1	.	ı	0.5.	1				Б.		1						ı	Cara !
Sassan	an ac	min/ava	Total fg-fga	nct	3-Point fg-fga	nct	F-Throw: ft-fta		off	Rebo def		21/0	nf	fo	act	to	blk	stl	Scoring pts avg
Season 2017-18	gp-gs 25-10	min/avg 414/16.6	35-114	.307	1 g-1ga 2-31	.065	19-35	.543	25	60	<u>tot</u> 85	3.4	pf 42	<u>fo</u> 2	<u>ast</u> 17	to 29	13	16	pts avg 91 3.6
2018-19	28-19	482/17.2	68-156	.436	4-23	.174	18-39	.462	20	77	97	3.5	36	0	20	31	15	12	158 5.6
TOTAL	53-29	896/16.9	103-270	.381	6-54	.111	37-74	.500	45	137	182	3.4	78	2	37	60	28	28	249 4.7

Official Basketball Box Score -- Game Totals -- Final Statistics Lamar vs Georgia Tech

11/9/18 7:30 pm at McCamish Pavilion, Atlanta, Ga.

Lamar 69 • 1-1

Lu	nui O7 · I-I													
		Total	3-Ptr		Rel	boun	ds							
##	Player	FG-FGA	FG-FGA	FT-FTA	Off	Def	Tot	PF	TP	Α	TO	Blk	Stl	Min
11	Josh Nzeakor	2-8	0-0	8-11	3	3	6	3	12	0	1	0	0	26
01	Michael Kolawole	3-9	0-3	1-3	0	5	5	1	7	1	3	0	0	24
12	V.J. Holmes	2-6	0-1	2-5	0	5	5	1	6	5	2	0	3	35
15	Tyrin Atwood	5-11	1-1	6-8	4	2	6	2	17	1	3	0	3	35
24	Laquarious Paige	0-1	0-1	0-0	0	1	1	3	0	0	3	0	1	12
02	Grehlon Easter	4-6	2-3	0-2	2	0	2	4	10	1	0	0	1	18
03	Nick Garth	6-16	2-7	1-4	0	1	1	3	15	5	4	0	3	32
05	Avery Sullivan	0-0	0-0	0-0	0	1	1	1	0	0	0	0	0	4
14	Edwin Jeudy	1-1	0-0	0-0	0	3	3	0	2	0	0	0	0	5
22	Christian Barrett	0-0	0-0	0-0	0	0	0	0	0	0	2	0	0	1
23	Jordan Foster	0-2	0-0	0-0	1	0	1	2	0	0	1	0	0	8
	Team				6	1	7							
	Totals	23-60	5-16	18-33	16	22	38	20	69	13	19	0	11	200

FG % 1st Half: 9-26 34.6% 2nd half: 14-34 41.2% Game: 23-60 38.3% 3FG % 1st Half: 4-10 40.0% 2nd half: 1-6 16.7% Game: 5-16 31.3% FT % 1st Half: 0-5 0.0% 2nd half: 18-28 64.3% Game: 18-33 54.5% Deadball Rebounds

Georgia Tech 88 • 1-0

			Total	3-Ptr		Rel	oour	ds							
##	Player		FG-FGA	FG-FGA	FT-FTA	Off	Def	Tot	PF	TP	Α	TO	Blk	Stl	Min
03	Cole, Evan	f	1-4	0-1	3-4	0	2	2	1	5	1	1	0	2	16
34	Gueye, Abdoulaye	f	2-4	0-0	1-2	1	6	7	5	5	1	1	5	0	12
02	Phillips, Shembari	g	4-7	1-3	1-1	0	4	4	2	10	4	3	0	3	25
10	Alvarado, Jose	g	6-12	2-7	0-0	1	2	3	3	14	5	3	0	2	34
13	Haywood II, Curtis	g	4-9	3-7	2-2	0	0	0	1	13	4	0	0	1	26
00	Devoe, Michael		3-5	2-4	1-2	0	1	1	3	9	2	2	1	1	17
04	Alston, Brandon		6-10	4-5	1-4	0	0	0	0	17	2	1	0	0	19
05	Wright, Moses		4-6	0-2	0-1	0	4	4	1	8	1	1	1	0	17
12	Moore, Khalid		0-0	0-0	0-0	0	1	1	1	0	1	0	0	0	7
24	Ogbonda, Sylvester		2-5	0-0	3-5	5	4	9	5	7	4	3	1	1	23
35	Sjolund, Kristian		0-1	0-1	0-0	0	0	0	2	0	1	0	0	0	4
	Team					2	2	4							
	Totals		32-63	12-30	12-21	9	26	35	24	88	26	15	8	10	200

FG % 1st Half: 14-35 40.0% 2nd half: 18-28 64.3% Game: 32-63 50.8% 3FG % 1st Half: 7-19 36.8% 2nd half: 5-11 45.5% Game: 12-30 40.0% FT % 1st Half: 9-16 56.3% 2nd half: 3-5 60.0% Game: 12-21 57.1%

Officials: Ted Valentine, Jamie Luckie, Tony Henderson Technical fouls: Lamar-None. Georgia Tech-None. Attendance: 4691

Score by periods	1st	2nd	Total
Lamar	22	47	69
Georgia Tech	44	44	88

Last FG - LU 2nd-01:16, GT 2nd-00:16. Largest lead - LU None, GT by 28 2nd-15:05. LU led for 00:00. GT led for 37:39. Game was tied for 02:21.

Points	In Paint	Off T/O	2nd Chance	Fast Break	Bench	
LU	30	19	15	21	27	
CT	20	22	11	16	4.1	

Score tied - 0 times Lead changed - 0 times.

Official Basketball Box Score -- Game Totals -- Final Statistics Georgia Tech vs Tennessee 11/13/18 9:11 p.m. at Knoxville, Tenn. (Thompson-Boling Arena)

Georgia Tech 53 • 1-1

		Total	3-Ptr		Re	oour	ıds							
##	Player	FG-FG	4 FG-FGA	FT-FTA	Off	Def	Tot	PF	TP	Α	TO	Blk	StI	Min
03	Cole, Evan	r 0-2	0-1	0-0	0	3	3	2	0	0	0	0	0	12
34	Gueye, Abdoulaye	r 3-8	0-0	1-2	1	3	4	2	7	0	0	1	1	18
02	Phillips, Shembari	1-4	0-2	0-1	0	1	1	3	2	1	0	0	0	22
10	Alvarado, Jose	3-11	2-6	0-0	0	1	1	5	8	1	1	0	0	30
13	Haywood II, Curtis	1-5	0-4	0-0	0	3	3	1	2	0	1	0	0	15
00	Devoe, Michael	0-6	0-2	0-0	0	2	2	1	0	0	6	0	0	21
01	Banks III, James	1-2	0-0	3-4	2	5	7	5	5	0	1	1	0	16
04	Alston, Brandon	4-8	0-1	8-8	1	3	4	2	16	1	1	0	2	24
05	Wright, Moses	2-6	1-2	2-2	2	1	3	2	7	1	2	0	3	23
12	Moore, Khalid	1-5	0-1	2-2	0	1	1	1	4	1	0	0	0	10
24	Ogbonda, Sylvester	0-1	0-0	2-2	1	1	2	3	2	0	1	0	0	8
35	Sjolund, Kristian	0-0	0-0	0-0	0	0	0	3	0	0	0	0	0	1
	Team				4	2	6				1			
	Totals	16-58	3-19	18-21	11	26	37	30	53	5	14	2	6	200

FG % 1st Half: 9-31 29.0% 2nd half: 7-27 25.9% Game: 16-58 27.6% 3FG % 1st Half: 2-13 15.4% 2nd half: 1-6 16.7% Game: 3-19 15.8% FT % 1st Half: 5-6 83.3% 2nd half: 13-15 86.7% Game: 18-21 85.7%

Tennessee 66 • 3-0

		. 10	taı	3-Ptr		. Rei	ooun	as .							
##	Player	FG-	FGA	FG-FGA	FT-FTA	Off	Def	Tot	PF	TP	Α	ТО	Blk	StI	Min
02	Williams, Grant	6-	10	0-1	10-16	3	5	8	4	22	3	4	0	0	31
11	Alexander, Kyle	3-	-4	1-1	5-6	4	5	9	4	12	1	0	1	0	32
00	Bone, Jordan	5-	11	0-2	5-8	0	1	1	0	15	1	3	0	2	34
05	Schofield, Admiral	3-	13	1-4	1-4	1	6	7	3	8	4	3	1	0	36
23	Bowden, Jordan	1-	-6	1-2	2-2	1	10	11	3	5	2	1	0	1	37
10	Fulkerson, John	0.	-2	0-0	1-2	2	4	6	1	1	1	0	2	2	16
13	Johnson, Jalen	1-	-1	1-1	0-0	0	1	1	1	3	0	1	0	0	4
35	Pons, Yves	0.	-1	0-1	0-0	0	0	0	3	0	0	0	0	1	10
	Team					0	1	1				1			
	Totals	19	-48	4-12	24-38	11	33	44	19	66	12	13	4	6	200
EC	% 1st Half: 0-21 42 0% 2r	d half	- 10	-27 37 0	1% Can	ne: 1	0.48	3 30	6%						Doadhall

FG % 1st Half: 9-21 42.9% 2nd half: 10-27 37.0% Game: 19-48 39.6% 3FG % 1st Half: 3-6 50.0% 2nd half: 1-6 16.7% Game: 4-12 33.3% FT % 1st Half: 12-18 66.7% 2nd half: 12-20 60.0% Game: 24-38 63.2%

Officials: Doug Shows, Joe Lindsay, Lee Cassell Technical fouls: Georgia Tech-None. Tennessee-None. Attendance: 16219

Score by periods	1st	2nd	Total
Georgia Tech	25	28	53
Tennessee	33	33	66

Last FG - GT 2nd-00:35, UT 2nd-01:21. Largest lead - GT by 2 1st-19:13, UT by 15 2nd-08:11. GT led for 00:56. UT led for 37:20. Game was tied for 01:44.

Score tied - 1 time. Lead changed - 1 time.

Official Basketball Box Score -- Game Totals -- Final Statistics East Carolina vs Georgia Tech 11/16/18 7:30 pm at McCamish Pavilion, Atlanta, Ga.

East Carolina 54 • 2-1

			Total	3-Ptr		Rel	ooun	ds							
¥#	Player		FG-FGA	FG-FGA	FT-FTA	Off	Def	Tot	PF	TP	Α	то	Blk	Stl	Mir
01	Gardner, Jayden	f	5-10	0-1	3-4	2	1	3	2	13	0	4	0	0	31
03	Leday, Seth	f	4-9	0-0	1-6	4	5	9	1	9	0	4	2	0	23
)2	Davis, K.J,	g	1-12	0-5	0-0	2	5	7	2	2	0	1	1	2	23
05	Foster, Tyler	g	1-4	0-0	0-0	1	0	1	5	2	0	1	0	0	10
10	Hardy, Tae	g	2-6	0-2	0-1	1	2	3	4	4	1	1	0	3	24
00	Fleming, Isaac		4-5	0-1	0-0	0	3	3	3	8	0	1	0	2	20
22	Wade, Deshaun		3-9	2-8	4-5	1	3	4	1	12	3	4	1	1	34
23	Quinton, Rico		0-1	0-0	0-0	0	0	0	2	0	0	1	0	0	4
24	Whitley, John		0-0	0-0	0-0	0	0	0	0	0	0	0	0	0	2
32	Spasojevic, Dimitri		1-3	0-0	2-3	1	3	4	2	4	2	3	0	0	23
41	Hill, Addison		0-0	0-0	0-0	0	1	1	0	0	1	1	0	0	6
	Team					1	1	2							
	Totals		21-59	2-17	10-19	13	24	37	22	54	7	21	4	8	200

Georgia Tech 79 • 2-1

		Total	3-Ptr		Reb	ooun	ds							
##	Player	FG-FGA	FG-FGA	FT-FTA	Off	Def	Tot	PF	TP	Α	TO	Blk	Stl	Min
05	Wright, Moses f	2-6	1-1	1-3	2	4	6	1	6	0	2	1	0	16
34	Gueye, Abdoulaye f	3-6	0-1	0-0	1	3	4	3	6	1	2	0	3	21
02	Phillips, Shembari g	2-4	1-2	0-0	0	0	0	1	5	2	- 1	0	1	17
10	Alvarado, Jose g	4-7	1-3	0-0	1	3	4	1	9	6	3	1	3	27
13	Haywood II, Curtis g	5-9	3-5	5-6	0	3	3	0	18	0	1	0	2	20
00	Devoe, Michael	4-4	2-2	3-4	0	1	1	3	13	0	2	0	4	28
01	Banks III, James	1-5	0-0	3-4	- 1	5	6	4	5	1	0	3	0	16
04	Alston, Brandon	3-6	1-1	2-2	1	2	3	0	9	1	2	0	0	21
11	Jester, Evan	0-0	0-0	0-0	0	0	0	0	0	0	- 1	0	0	2
12	Moore, Khalid	1-1	0-0	2-4	0	1	1	1	4	1	2	0	0	9
24	Ogbonda, Sylvester	1-3	0-0	0-0	0	3	3	1	2	0	- 1	0	0	7
32	Schafer, Avi	0-0	0-0	0-0	0	0	0	1	0	0	0	0	0	3
35	Sjolund, Kristian	0-2	0-2	2-2	0	3	3	0	2	0	1	0	0	11
45	Medlock, Shaheed	0-0	0-0	0-0	0	0	0	0	0	0	0	0	0	1
55	Rice, Malachi	0-0	0-0	0-0	0	0	0	1	0	0	0	0	0	1
	Team				2	1	3							
	Totals	26-53	9-17	18-25	8	29	37	17	79	12	18	5	13	200

FG % 1st Half: 14-29 48.3% 2nd half: 12-24 50.0% Game: 26-53 49.1% 3FG % 1st Half: 5-10 50.0% 2nd half: 4-7 57.1% Game: 9-17 52.9% FT % 1st Half: 7-11 63.6% 2nd half: 11-14 78.6% Game: 18-25 72.0%

Deadball Rebounds 1,1

Officials: Jeff Clark, Tony Greene, Joe Lindsay Technical fouls: East Carolina-None. Georgia Tech-None. Attendance: 4922

Score by periods	1st	2nd	Total
East Carolina	24	30	54
Georgia Tech	40	39	79

Last FG - ECU 2nd-00:23, GT 2nd-01:11. Largest lead - ECU by 5 1st-12:06, GT by 32 2nd-04:25. ECU led for 09:03. GT led for 29:47. Game was tied for 01:10.

Points	In Paint	Off T/O	2nd Chance	Fast Break	Bench
ECU	28	19	8	18	24
GT	24	23	8	19	35

Official Basketball Box Score -- Game Totals -- Final Statistics UTRGV vs Georgia Tech 11/21/18 7:30 pm at McCamish Pavilion, Atlanta, Ga.

UTRGV 44 • 3-3

		Total	3-Ptr		Rel	oour	ıds							
##	Player	FG-FGA	FG-FGA	FT-FTA	Off	Def	Tot	PF	TP	Α	TO	Blk	StI	Min
01	Hainna, Solomon f	2-2	1-1	3-8	1	0	1	2	8	0	1	0	0	20
03	Winn III, Terry f	3-7	0-0	1-2	0	2	2	2	7	2	2	0	1	23
11	Varner II, Lesley f	2-10	1-3	6-13	2	5	7	1	11	1	2	0	0	27
00	Bowie II, Greg g	0-2	0-1	0-0	0	3	3	1	0	1	3	0	0	21
14	Levi, Javon g	1-4	0-2	0-0	0	4	4	4	2	3	1	0	0	24
20	Crnogorac, Johnny	2-5	0-1	0-0	2	4	6	4	4	1	1	0	0	19
21	Fontaine, Isaiah	0-1	0-0	0-2	2	3	5	4	0	0	2	1	0	17
22	Jackson, Jordan	0-4	0-2	3-4	3	3	6	4	3	0	2	0	0	19
23	Smith, Tyson	2-13	2-9	2-2	1	3	4	4	8	0	2	0	3	22
24	Williams, Marlon	0-5	0-3	1-2	0	0	0	0	1	2	0	0	1	9
	Team				2	1	3							
	Totals	12-53	4-22	16-33	13	28	41	26	44	10	16	1	5	201

. . .

FG % 1st Half: 2-24 8.3% 2nd half: 10-29 34.5% Game: 12-53 22.6% 3FG % 1st Half: 1-11 9.1% 2nd half: 3-11 27.3% Game: 4-22 18.2% FT % 1st Half: 6-16 37.5% 2nd half: 10-17 58.8% Game: 16-33 48.5%

Georgia Tech 72 • 3-1

		lotai	3-Ptr		Rei	ooun	ıas							
##	Player	FG-FGA	FG-FGA	FT-FTA	Off	Def	Tot	PF	TP	Α	TO	Blk	StI	Min
05	Wright, Moses f	5-8	0-0	1-4	0	4	4	1	11	1	0	1	0	23
34	Gueye, Abdoulaye f	2-5	0-0	4-4	2	2	4	1	8	0	0	1	3	20
02	Phillips, Shembari g	2-5	0-3	2-2	0	0	0	2	6	0	1	0	0	21
04	Alston, Brandon g	3-5	0-1	3-4	0	2	2	2	9	0	2	0	0	26
13	Haywood II, Curtis g	2-4	2-4	1-2	0	7	7	2	7	6	1	0	4	26
00	Devoe, Michael	3-8	1-5	7-8	1	1	2	2	14	5	1	1	3	21
01	Banks III, James	1-2	0-0	0-0	2	6	8	2	2	1	4	3	0	19
10	Alvarado, Jose	3-8	3-6	3-6	0	3	3	3	12	3	1	0	2	19
11	Jester, Evan	0-0	0-0	0-2	0	1	1	0	0	0	0	0	0	1
12	Moore, Khalid	0-1	0-0	0-0	1	3	4	2	0	0	0	0	0	12
24	Ogbonda, Sylvester	1-2	0-0	1-3	0	1	1	2	3	0	0	0	0	5
32	Schafer, Avi	0-0	0-0	0-0	2	0	2	0	0	0	0	0	0	1
35	Sjolund, Kristian	0-2	0-2	0-0	0	1	1	2	0	0	1	0	0	5
55	Rice, Malachi	0-1	0-0	0-0	0	0	0	0	0	0	0	0	0	1
	Team				0	3	3							
	Totals	22-51	6-21	22-35	8	34	42	21	72	16	11	6	12	200

FG % 1st Half: 14-26 53.8% 2nd half: 8-25 32.0% Game: 22-51 43.1% 3FG % 1st Half: 5-10 50.0% 2nd half: 1-11 9.1% Game: 6-21 28.6% FT % 1st Half: 9-10 90.0% 2nd half: 13-25 52.0% Game: 22-35 6.2%

Officials: A.J. Desai, Jerry Heater, Mark Schnur Technical fouls: UTRGV-Jackson, Jordan. Georgia Tech-None. Attendance: 4175

Score by periods	1st	2nd	Total
UTRGV	11	33	44
Georgia Tech	42	30	72

Last FG - UTRGV 2nd-04:38, GT 2nd-01:39. Largest lead - UTRGV None, GT by 35 2nd-17:40. UTRGV led for 00:00. GT led for 38:36. Game was tied for 01:24.

Off 2nd Fast T/O Chance Break 4 9 3 24 5 19

Score tied - 0 times. Lead changed - 0 times.

Official Basketball Box Score -- Game Totals -- Final Statistics Prairie View vs Georgia Tech 11/23/18 4 p.m. at McCamish Pavilion, Atlanta, Ga.

Prairie View 54 • 1-6

13 E	layer Ilis, Jwin		Total FG-FGA	3-Ptr		, ICCL	ooun								
13 E			FG-FGA				-	1	-				ъ.,	aul	
	Ilis, Jwin			FG-FGA	FI-FIA	Off	Det	lot	PF	TP	Α	10	Blk	Sti	Min
an D		f	0-0	0-0	0-0	1	0	1	3	0	0	0	0	0	12
23 P	atterson, Devonte	f	6-13	2-5	2-3	0	2	2	4	16	0	3	0	2	34
01 J	ohnson, Taishaun	g	1-5	0-1	4-5	0	4	4	1	6	2	2	0	1	34
оз В	lackston, Gary	g	6-15	0-3	7-8	2	7	9	4	19	2	2	0	1	34
15 A	indrus, Gerard	g	2-5	0-0	0-0	1	3	4	1	4	4	2	0	0	30
00 E	Ilis, Chancellor		3-8	3-7	0-0	0	0	0	3	9	0	1	0	0	21
02 W	Villiams, Darius		0-2	0-2	0-0	0	1	1	1	0	0	1	0	0	15
10 S	ingleton, Tyler		0-0	0-0	0-0	0	1	1	0	0	0	1	0	0	6
14 S	need, Leon		0-0	0-0	0-0	0	1	1	1	0	0	1	0	1	11
21 W	Villiams, Faite		0-0	0-0	0-0	0	1	1	1	0	0	1	0	0	3
T	eam					2	3	5				1			
T	otals		18-48	5-18	13-16	6	23	29	19	54	8	15	0	5	200

FG % 1st Half: 10-24 41.7% 2nd half: 8-24 33.3% Game: 18-48 37.5% 3FG % 1st Half: 2-7 28.6% 2nd half: 3-11 27.3% Game: 5-18 27.8% FT % 1st Half: 5-6 83.3% 2nd half: 8-10 80.0% Game: 13-16 81.3%

Deadball Rebounds

Georgia Tech 65 • 4-1

		Total	3-Ptr		Rel	ooun	ds							
##	Player	FG-FGA	FG-FGA	FT-FTA	Off	Def	Tot	PF	TP	Α	TO	Blk	Stl	Min
05	Wright, Moses f	2-4	0-1	0-1	0	2	2	0	4	0	0	0	0	11
34	Gueye, Abdoulaye f	1-4	0-0	4-4	1	4	5	3	6	2	3	0	0	24
02	Phillips, Shembari g	2-5	0-1	1-1	0	1	1	3	5	0	1	0	0	12
10	Alvarado, Jose g	6-11	1-5	2-3	1	2	3	2	15	6	1	0	4	36
13	Haywood II, Curtis g	4-8	1-5	1-2	0	4	4	1	10	3	1	0	0	25
00	Devoe, Michael	3-7	0-2	0-0	0	4	4	4	6	3	3	1	0	34
01	Banks III, James	2-4	0-0	1-4	3	6	9	3	5	0	2	3	0	30
04	Alston, Brandon	4-8	2-3	4-5	0	2	2	1	14	0	0	0	0	28
	Team				1	0	1							
	Totals	24-51	4-17	13-20	6	25	31	17	65	14	11	4	4	200

FG % 1st Half: 10-26 38.5% 2nd half: 14-25 56.0% Game: 24-51 47.1% 3FG % 1st Half: 0-8 0.0% 2nd half: 4-9 44.4% Game: 4-17 23.5% FT % 1st Half: 6-10 60.0% 2nd half: 7-10 70.0% Game: 13-20 65.0% Deadhall Rebounds 4,1

Officials: Jamie Luckie, Tony Henderson, Tommy Morrissey Technical fouls: Prairie View-None. Georgia Tech-None. Attendance: 4306

Score by periods	1st	2nd	Total
Prairie View	27	27	54
Georgia Tech	26	39	65

Last FG - PVAMU 2nd-05:33, GT 2nd-01:21. Largest lead - PVAMU by 10 1st-04:11, GT by 11 2nd-01:21. PVAMU led for 26:54. GT led for 10:57. Game was tied for 02:09.

Points	In Paint	Off T/O	2nd Chance	Fast Break	Bench
PVAMU	22	10	5	6	9
GT	36	20	2	15	25

Score tied - 2 times. Lead changed - 1 time

Official Basketball Box Score -- Game Totals -- Final Statistics Georgia Tech vs Northwestern 11/28/18 8:15 p.m. at Welsh-Ryan Arena, Evanston, III.

Georgia Tech 61 • 4-2

		Total	3-Ptr		Rel	ooun	ds							
##	Player	FG-FGA	FG-FGA	FT-FTA	Off	Def	Tot	PF	TP	Α	TO	Blk	Stl	Min
05	Wright, Moses f	0-4	0-0	1-2	0	1	1	1	1	0	0	0	1	16
34	Gueye, Abdoulaye f	3-5	0-0	0-2	2	1	3	2	6	0	2	0	0	15
02	Phillips, Shembari g	0-2	0-0	0-0	0	2	2	2	0	1	0	0	0	21
10	Alvarado, Jose g	7-15	2-5	8-9	2	1	3	3	24	0	4	1	2	34
13	Haywood II, Curtis g	1-4	1-3	0-0	0	0	0	2	3	0	3	0	0	16
00	Devoe, Michael	1-5	0-1	5-6	0	4	4	1	7	2	1	2	3	30
01	Banks III, James	6-8	0-0	0-0	4	8	12	5	12	0	1	3	0	27
04	Alston, Brandon	2-8	1-3	1-3	0	2	2	2	6	2	2	0	1	26
12	Moore, Khalid	0-2	0-0	2-2	1	2	3	3	2	3	0	0	2	15
	Team				1	2	3				1			
	Totals	20-53	4-12	17-24	10	23	33	21	61	8	14	6	9	200

FG % 1st Half: 6-24 25.0% 2nd half: 14-29 48.3% Game: 20-53 37.7% 3FG % 1st Half: 1-3 33.3% 2nd half: 3-9 33.3% Game: 4-12 33.3% FT % 1st Half: 7-13 53.8% 2nd half: 10-11 90.9% Game: 17-24 70.8%

Northwestern 67 • 6-1

		lotai	3-Ptr		Ret	ooun	as							
##	Player	FG-FGA	FG-FGA	FT-FTA	Off	Def	Tot	PF	TP	Α	ТО	Blk	Stl	Min
04	Law, Vic f	6-12	1-3	1-2	2	7	9	4	14	4	3	1	2	35
10	Kopp, Miller f	2-3	1-2	0-0	1	1	2	2	5	1	0	0	3	12
21	Turner, A.J. f	1-6	0-2	2-4	1	0	1	3	4	3	3	1	1	26
05	Pardon, Dererk c	4-10	0-1	4-6	5	5	10	4	12	2	3	0	0	30
14	Taylor, Ryan g	7-15	4-9	2-2	0	2	2	3	20	1	3	0	1	37
11	Gaines, Anthony	2-4	1-1	3-3	1	1	2	3	8	3	1	1	1	31
22	Nance, Pete	0-1	0-1	0-0	0	1	1	1	0	0	0	1	0	10
23	Ash, Jordan	0-2	0-1	0-0	0	0	0	0	0	2	1	0	0	9
25	Benson, Barret	1-1	0-0	2-4	0	4	4	1	4	0	1	0	1	10
	Team				1	2	3							
	Totals	23-54	7-20	14-21	11	23	34	21	67	16	15	4	9	200

FG % 1st Half: 13-27 48.1% 2nd half: 10-27 37.0% Game: 23-54 42.6% 3FG % 1st Half: 5-11 45.5% 2nd half: 2-9 22.2% Game: 7-20 35.0% Game: 14-21 66.7%

Officials: Paul Szelc, Larry Scirotto, Lewis Garrison Technical fouls: Georgia Tech-None. Northwestern-None. Attendance: 6378

Score by periods	1st	2nd	Total
Georgia Tech	20	41	61
Northwestern	40	27	67

Last FG - GT 2nd-00:02, NU 2nd-00:45. Largest lead - GT None, NU by 28 2nd-16:12. GT led for 00:00. NU led for 38:29. Game was tied for 01:31.

Score tied - 1 time. Lead changed - 0 times.

Official Basketball Box Score -- Game Totals -- Final Statistics St. John's vs Georgia Tech 12/1/18 12 p.m. at AmericanAirlines Arena, Miami, Fla.

St. John's 76 • 7-0

				Total	3-Ptr		Rel	bour	ıds į							
##	Player			FG-FGA	FG-FGA	FT-FTA	Off	Def	Tot	PF	TP	Α	TO	Blk	Stl	Min
13	CLARK II, Marvin	1	f	0-2	0-1	3-4	1	5	6	5	3	1	0	0	1	24
02	PONDS, Shamori	e	g	10-18	4-7	13-15	0	5	5	3	37	1	2	0	3	37
05	SIMON, Justin		g	3-8	0-0	7-9	3	4	7	1	13	1	0	0	1	36
14	HERON, Mustaph	na	g	3-10	1-1	1-2	3	3	6	2	8	3	2	0	0	38
30	FIGUEROA, LJ		g	5-15	0-6	3-5	2	0	2	3	13	1	0	0	1	34
03	DIXON, Mikey			1-3	0-2	0-0	0	1	1	4	2	1	0	0	0	23
12	TRIMBLE JR, Bry	an		0-2	0-2	0-0	0	1	1	4	0	0	1	0	0	8
	Team						1	1	2							
	Totals			22-58	5-19	27-35	10	20	30	22	76	8	5	0	6	200
3FG	% 1st Half: 3-10	30.0% 30.0% 88.9%	2nd	half: 2	-28 46.4 -9 22.2 -26 73.1	% Gan	ne: 2 ne: ne: 2	5-19	26	.9% .3% .1%						Deadball lebounds 5,1

Georgia Tech 73 · 4-3

		Total	3-Ptr		Rel	ooun	ids į							
##	Player	FG-FGA	FG-FGA	FT-FTA	Off	Def	Tot	PF	TP	Α	TO	Blk	Stl	Min
01	Banks III, James f	5-5	0-0	4-6	4	8	12	2	14	1	3	1	0	33
05	Wright, Moses f	5-8	0-2	2-2	1	2	3	2	12	0	1	0	1	25
04	Alston, Brandon g	4-8	3-4	3-3	1	3	4	4	14	2	4	1	1	27
10	Alvarado, Jose g	5-15	0-6	7-8	0	3	3	4	17	4	2	0	1	38
13	Haywood II, Curtis g	2-7	0-4	1-1	0	1	1	3	5	1	1	0	0	21
00	Devoe, Michael	2-6	1-4	0-0	0	2	2	5	5	1	1	1	0	26
02	Phillips, Shembari	0-1	0-1	0-0	0	4	4	0	0	0	1	1	0	8
12	Moore, Khalid	1-2	0-0	4-4	0	1	1	4	6	2	0	0	1	15
34	Gueye, Abdoulaye	0-1	0-0	0-0	1	2	3	1	0	1	1	1	0	7
	Team				1	1	2				2			
	Totals	24-53	4-21	21-24	8	27	35	25	73	12	16	5	4	200

FG % 1st Half: 12-25 48.0% 2nd half: 12-28 42.9% Game: 24-53 45.3% 3FG % 1st Half: 2-8 25.0% 2nd half: 2-13 15.4% Game: 4-21 19.0% FT % 1st Half: 12-14 85.7% 2nd half: 9-10 9.0% Game: 21-24 87.5% Deadball Rebounds 3,2

Officials: Bill Covington, Les Jones, Tom Morrissey
Technical fouls: St. John's-PONDS, Shamorie: TEAM. Georgia Tech-Alvarado,
Jose.
Attendance: 5749
2018 Air Force Reserve HoopHall Miami Invitational presented by Citi

Score by periods	1st	2nd	Total
St. John's	29	47	76
Georgia Tech	38	35	73

Last FG - SJU 2nd-02:18, GT 2nd-00:09. Largest lead - SJU by 8 1st-11:54, GT by 16 2nd-16:51. SJU led for 15:39. GT led for 23:30. Game was tied for 00:51.

Official Basketball Box Score -- Game Totals -- Final Statistics Florida A&M vs Georgia Tech 12/9/18 2 p.m. at McCamish Pavilion, Atlanta, Ga.

Florida A&M 40 • 3-8

		Total	3-Ptr		Ret	oour	ıds							
##	Player	FG-FGA	FG-FGA	FT-FTA	Off	Def	Tot	PF	TP	Α	TO	Blk	StI	Min
24	Umezuike, Ifeanyl f	3-7	0-0	0-1	4	4	8	4	6	0	2	1	0	36
25	Jones, D.J. f	0-3	0-0	0-0	0	2	2	4	0	0	0	0	0	13
03	Randolph, M.J. g	1-3	0-0	3-6	0	4	4	1	5	1	2	0	0	19
04	Melton,Rod g	3-9	0-2	3-3	1	1	2	1	9	0	6	0	0	21
21	Ravenel, Justin g	1-6	1-3	0-0	0	0	0	2	3	0	1	0	1	28
02	Reaves, Kamron	3-6	0-2	0-1	0	2	2	3	6	2	4	0	1	23
05	Core, Nasir	1-3	0-1	0-0	1	0	1	2	2	0	2	0	2	8
10	Anderson, Richard	1-5	0-2	0-0	0	0	0	3	2	3	2	0	3	22
23	Moragne, Bryce	3-4	1-1	0-0	1	3	4	1	7	0	3	0	4	30
	Team				1	2	3				3			
	Totals	16-46	2-11	6-11	8	18	26	21	40	6	25	1	11	200

FG % 1st Half: 6-21 28.6% 2nd half: 10-25 40.0% 3FG % 1st Half: 0-3 0.0% 2nd half: 2-8 25.0% FT % 1st Half: 1-2 50.0% 2nd half: 5-9 55.6%

Georgia Tech 73 • 5-3

	o. g.a														
			Total	3-Ptr		Rel	ooun	ıds							
##	Player		FG-FGA	FG-FGA	FT-FTA	Off	Def	Tot	PF	TP	Α	TO	Blk	Stl	Min
05	Wright, Moses	f	2-4	0-1	1-2	1	3	4	2	5	0	2	0	1	17
01	Banks III, James	С	1-4	0-0	4-6	3	1	4	2	6	5	1	4	1	27
04	Alston, Brandon	g	5-8	1-3	4-4	0	3	3	3	15	1	1	0	2	25
10	Alvarado, Jose	g	2-5	0-2	0-0	0	2	2	2	4	1	2	0	1	20
13	Haywood II, Curtis	g	3-4	1-2	0-1	1	2	3	0	7	2	0	0	1	21
00	Devoe, Michael		3-6	1-2	1-1	0	2	2	1	8	3	1	0	4	23
02	Phillips, Shembari		1-2	0-1	3-4	0	4	4	1	5	0	6	0	0	15
03	Cole, Evan		0-2	0-0	4-4	0	0	0	0	4	0	1	1	0	8
12	Moore, Khalid		6-6	2-2	0-0	1	2	3	0	14	0	1	1	2	18
24	Ogbonda, Sylvester		1-1	0-0	0-0	0	0	0	0	2	0	0	0	0	4
34	Gueye, Abdoulaye		0-1	0-0	0-0	0	1	1	1	0	1	1	1	0	13
35	Sjolund, Kristian		1-3	1-2	0-0	0	1	1	2	3	0	2	0	0	9
	Team					0	4	4							
	Totals		25-46	6-15	17-22	6	25	31	14	73	13	18	7	12	200

FG % 1st Half: 14-23 60.9% 2nd half: 11-23 47.8% Game: 25-46 54.3% 3FG % 1st Half: 3-6 50.0% 2nd half: 3-9 33.3% Game: 6-15 40.0% Game: 17-22 77.3%

Officials: Ron Groover, Les Jones, Tony Chiazza Technical fouls: Florida A&M-None. Georgia Tech-None. Attendance: 4951

Score by periods	1st	2nd	Total
Florida A&M	13	27	40
Georgia Tech	36	37	73

Last FG - FAMU 2nd-00:12, GT 2nd-00:21. Largest lead - FAMU None, GT by 35 2nd-00:21. FAMU led for 00:00. GT led for 37:46. Game was tied for 02:14.

Score tied - 1 time. Lead changed - 0 times

Official Basketball Box Score -- Game Totals -- Final Statistics Gardner-Webb vs Georgia Tech 12/17/18 7:30 p.m. at McCamish Pavilion, Atlanta, Ga.

Gardner-Webb 79 • 8-5

			Total	3-Ptr		Re	bour	ıds							
##	Player		FG-FGA	FG-FGA	FT-FTA	Off	Def	Tot	PF	TP	Α	TO	Blk	Stl	Min
25	DJ Laster	f	12-20	0-3	1-2	5	4	9	1	25	1	0	1	1	31
04	Christian Turner	g	2-2	0-0	0-0	0	5	5	0	4	1	1	0	3	22
05	Jose Perez	g	3-8	1-2	5-7	0	4	4	0	12	8	3	0	0	30
10	Nate Johnson	g	2-3	2-3	0-0	0	3	3	1	6	2	0	0	2	33
11	David Efianayi	g	3-11	2-4	4-5	0	2	2	2	12	5	0	0	0	35
01	Jaheam Cornwall		4-5	1-1	1-1	0	1	1	2	10	1	3	0	0	19
02	Eric Jamison		3-5	0-0	0-0	0	- 1	1	2	6	0	1	0	0	16
03	Justin Jenkins		0-1	0-1	0-0	0	2	2	0	0	0	0	0	0	5
24	Ludovic Dufeal		2-4	0-1	0-0	1	- 1	2	2	4	1	0	0	1	9
	Team					1	3	4				1			
	Totals	Ī	31-59	6-15	11-15	7	26	33	10	79	19	9	1	7	200

FG % 1st Half: 18-30 60.0% 2nd half: 13-29 44.8% Game: 31-59 52.5% 3FG % 1st Half: 3-8 37.5% 2nd half: 3-7 42.9% Game: 6-15 40.0% FT % 1st Half: 6-7 8.5% 2nd half: 5-8 6.25% Game: 11-15 73.3%

Georgia Tech 69 • 5-4

		Total	3-Ptr		Rel	boun	ıds į							
##	Player	FG-FGA	FG-FGA	FT-FTA	Off	Def	Tot	PF	TP	Α	TO	Blk	Stl	Min
05	Wright, Moses f	2-8	0-1	0-0	1	4	5	1	4	1	0	1	0	18
01	Banks III, James c	10-14	0-0	2-5	8	4	12	2	22	0	4	1	2	34
04	Alston, Brandon g	2-9	0-3	0-0	0	3	3	4	4	5	2	1	1	36
10	Alvarado, Jose g	8-16	2-9	1-1	0	3	3	4	19	1	2	0	1	40
13	Haywood II, Curtis g	4-8	4-8	0-0	0	1	1	0	12	1	0	0	0	25
00	Devoe, Michael	0-5	0-2	2-2	0	6	6	2	2	4	2	1	1	27
02	Phillips, Shembari	0-0	0-0	0-0	0	0	0	1	0	0	0	0	0	1
03	Cole, Evan	0-0	0-0	0-0	0	1	1	0	0	0	0	0	0	3
12	Moore, Khalid	2-2	0-0	2-2	0	1	1	1	6	1	1	0	0	11
34	Gueye, Abdoulaye	0-1	0-0	0-0	0	0	0	0	0	0	0	0	0	5
	Team				1	1	2				1			
	Totals	28-63	6-23	7-10	10	24	34	15	69	13	12	4	5	200

FG % 1st Half: 15-28 53.6% 2nd half: 13-35 37.1% Game: 28-63 44.4% 3FG % 1st Half: 6-12 50.0% 2nd half: 0-11 0.0% Game: 6-23 26.1% FT % 1st Half: 2-2 100.0 2nd half: 5-8 62.5% Game: 7-10 70.0%

Officials: Mike Eades, Lee Cassell, Tony Henderson Technical fouls: Gardner-Webb-None. Georgia Tech-None. Attendance: 4268

Score by periods	1st	2nd	Total
Gardner-Webb	45	34	79
Georgia Tech	38	31	69

Last FG - GWEBB 2nd-00:00, GT 2nd-00:05. Largest lead - GWEBB by 13 2nd-15:36, GT by 4 1st-05:54. GWEBB led for 33:35. GT led for 03:43. Game was tied for 02:42.

Score tied - 4 times. Lead changed - 7 times.

Official Basketball Box Score -- Game Totals -- Final Statistics Georgia Tech vs Arkansas 12/19/18 8:00 pm at Bud Walton Arena, Fayetteville, Ark.

Georgia Tech 69 · 6-4

			Total	3-Ptr		Reb	our	ıds							
##	Player		FG-FGA	FG-FGA	FT-FTA	Off	Def	Tot	PF	TP	Α	TO	Blk	Stl	Min
05	Wright, Moses	f	1-6	0-1	2-4	1	3	4	0	4	1	0	1	0	17
12	Moore, Khalid	f	3-7	0-1	4-6	0	3	3	2	10	3	1	0	0	34
01	Banks III, James	С	5-7	0-0	4-4	8	6	14	3	14	3	4	5	1	34
00	Devoe, Michael	g	3-10	1-4	4-5	1	2	3	1	11	2	2	0	2	33
10	Alvarado, Jose	g	9-15	2-5	0-1	0	9	9	1	20	1	4	0	2	40
04	Alston, Brandon		1-2	0-1	0-0	0	0	0	3	2	1	4	0	0	17
13	Haywood II, Curtis		2-6	2-5	0-0	1	1	2	5	6	3	3	0	2	19
34	Gueye, Abdoulaye		1-2	0-0	0-0	1	1	2	1	2	0	0	0	1	6
	Team					3	3	6				2			
	Totals		25-55	5-17	14-20	15	28	43	16	69	14	20	6	8	200
3FC	6 % 1st Half: 1-8 12.5%	2nc	half: 4	-24 50.0 -9 44.4 -13 76.9	% Gan		5-55 5-17 4-20	29	.5% .4% .0%						Deadball ebounds 1

Arkansas 65 • 7-3

		Total	3-111			Journ	us							
##	Player	FG-FGA	FG-FGA	FT-FTA	Off	Def	Tot	PF	TP	Α	TO	Blk	StI	Min
02	Bailey, Adrio f	0-4	0-0	0-0	2	0	2	1	0	0	1	0	1	11
10	Gafford, Daniel f	6-9	0-0	2-4	3	5	8	5	14	3	3	3	1	32
01	Joe, Isaiah g	5-17	3-12	0-0	1	2	3	0	13	3	2	0	0	31
05	Harris, Jalen g	3-7	0-3	1-1	0	3	3	4	7	4	2	0	1	31
13	Jones, Mason g	5-15	5-13	2-2	3	3	6	1	17	5	2	0	2	35
00	Sills, Desi	2-3	2-2	0-0	1	1	2	1	6	0	3	0	0	11
11	Embery-Simpson, K	0-2	0-2	0-0	0	0	0	1	0	0	2	0	1	12
22	Osabuohien, Gabe	0-0	0-0	2-2	1	1	2	2	2	0	0	0	0	10
35	Chaney, Reggie	3-6	0-0	0-0	1	3	4	2	6	1	1	3	1	27
	Team				1	0	1							
	Totals	24-63	10-32	7-9	13	18	31	17	65	16	16	6	7	200

Rehounds

Total 3-Ptr

FG % 1st Half: 11-25 44.0% 2nd half: 13-38 34.2% Game: 24-63 38.1% 3FG % 1st Half: 6-17 55.3% 2nd half: 4-15 26.7% Game: 10-32 31.3% FT % 1st Half: 4-6 66.7% 2nd half: 3-3 100.0 Game: 7-9 77.8%

Officials: Tony Greene, Bart Lenox, Steven Anderson Technical fouls: Georgia Tech-None. Arkansas-None. Attendance: 14368
Tickets scanned: 8,132
Fouled Ott Georgia Tech: #13, Haywood (0:39.9 2H)
Fouled Ott Georgia Tech: #13, Haywood (0:36.9 2H)

 Score by periods
 1st
 2nd
 Total

 Georgia Tech
 31
 38
 69

 Arkansas
 32
 33
 65
 Last FG - GT 2nd-01:30, ARK 2nd-00:05. Largest lead - GT by 11 1st-14:37, ARK by 5 2nd-13:29. GT led for 23:38. ARK led for 11:45. Game was tied for 04:37.

Off 2nd Fast T/O Chance Break Bench 13 15 11 10 23 3 11 14 Points Paint GT 30 ARK 26

Score tied - 5 times. Lead changed - 11 times.

Official Basketball Box Score -- Game Totals -- Final Statistics Georgia vs Georgia Tech 12/22/18 12 p.m. at McCamish Pavilion, Atlanta, Ga.

Georgia 70 • 7-4

			Total	3-Ptr		Rel	bour	nds							
##	Player		FG-FGA	FG-FGA	FT-FTA	Off	Def	Tot	PF	TP	Α	TO	Blk	Stl	Min
20	Hammonds, Rayshaun	f	4-10	1-2	2-2	3	4	7	4	11	2	2	0	1	23
33	Claxton, Nicolas	f	3-5	1-1	6-8	2	11	13	3	13	6	2	6	2	28
34	Ogbeide, Derek	f	4-8	0-0	0-0	3	6	9	2	8	2	3	0	0	32
00	Jackson Ii, William	g	0-4	0-3	0-0	0	0	0	2	0	0	0	1	0	17
01	Hightower, Teshaun	g	5-10	1-4	1-2	0	4	4	1	12	3	1	0	3	30
02	Harris, Jordan		2-4	0-0	2-2	0	4	4	1	6	1	1	0	0	17
04	Crump, Tyree		3-8	2-7	2-2	0	1	1	1	10	1	1	0	0	17
05	Toppin, Jojo		0-0	0-0	0-0	0	0	0	1	0	0	1	0	0	2
11	Harrison, Christian		0-0	0-0	0-0	0	0	0	0	0	1	0	0	1	6
13	Wilridge, E'Torrion		2-4	0-1	2-2	0	0	0	2	6	0	3	3	0	20
14	Fagan, Tye		0-0	0-0	0-0	0	0	0	1	0	0	1	0	0	3
25	Ngumezi, Amanze		2-2	0-0	0-0	0	0	0	2	4	0	0	0	0	5
	Team					2	1	3				1			
	Totals		25-55	5-18	15-18	10	31	41	20	70	16	16	10	7	200

FG % 1st Halfr. 13-31 41.9% 2nd halfr. 12-24 50.0% Game: 25-55 45.5% FG % 1st Halfr. 1-8 12.5% 2nd halfr. 4-10 40.0% Game: 5-18 27.8% FT % 1st Halfr. 2-2 10.00 2nd halfr. 13-16 81.3% Game: 15-18 83.8%

Total 3-Ptr

Georgia Tech 59 • 6-5

		iotai	J=F11		Kei	Jour	ius .							
##	Player	FG-FGA	FG-FGA	FT-FTA	Off	Def	Tot	PF	TP	Α	TO	Blk	Stl	Min
05	Wright, Moses f	3-6	0-0	1-1	0	4	4	2	7	1	1	0	0	23
12	Moore, Khalid f	1-7	0-2	0-0	1	0	1	2	2	1	2	1	0	17
01	Banks III, James c	3-8	0-0	5-6	4	4	8	4	11	1	2	2	0	36
00	Devoe, Michael g	6-10	0-0	2-5	1	4	5	2	14	0	3	0	0	39
10	Alvarado, Jose g	3-20	0-6	5-7	2	6	8	3	11	5	4	0	4	40
04	Alston, Brandon	2-4	1-2	1-1	0	1	1	3	6	0	1	0	0	14
13	Haywood II, Curtis	2-6	2-5	0-0	0	0	0	0	6	1	0	0	0	21
34	Gueye, Abdoulaye	1-3	0-0	0-0	1	1	2	0	2	0	0	1	0	4
35	Sjolund, Kristian	0-1	0-1	0-0	0	0	0	0	0	0	0	0	0	6
	Team				4	1	5							
	Totals	21-65	3-16	14-20	13	21	34	16	59	9	13	4	4	200

Rehounds

FG % 1st Half: 8-30 26.7% 2nd half: 13-35 37.1% Game: 21-65 32.3% 3FG % 1st Half: 0-5 0.0% 2nd half: 3-11 27.3% Game: 3-16 18.8% FT % 1st Half: 3-4 75.0% 2nd half: 11-16 68.8% Game: 14-20 70.0%

Officials: Ron Groover, A.J. Desai, Jeffery Anderson Technical fouls: Georgia-Claxton, Nicolas; Ngumezi, Amanze. Georgia Tech-Banks III, James. Attendance: 8600

Score by periods	1st	2nd	Total
Georgia	29	41	70
Georgia Tech	19	40	59

Last FG - UGA 2nd-00:13, GT 2nd-00:11. Largest lead - UGA by 16 1st-03:02, GT None. UGA led for 35:54. GT led for 00:00. Game was tied for 04:06.

Official Basketball Box Score -- Game Totals -- Final Statistics Kennesaw State vs Georgia Tech 12/28/18 4 p.m. at McCamish Pavilion, Atlanta, Ga.

Kennesaw State 57 • 2-11

			Total	3-Ptr		Reb	oun	ds							
##	Player		FG-FGA	FG-FGA	FT-FTA	Off	Def	Tot	PF	TP	Α	TO	Blk	StI	Min
05	Mbuyamba, Isaac	f	0-1	0-0	0-0	0	0	0	3	0	0	1	0	1	24
15	Obineke, Ugo	f	1-3	0-0	0-0	0	1	1	2	2	1	1	0	0	18
24	Lockley, Bryson	f	1-5	0-0	1-4	0	3	3	0	3	3	0	1	1	28
33	Jankovic, Kosta	f	1-5	0-4	0-0	1	2	3	0	2	3	4	0	0	30
04	Hooker, Tyler	g	6-10	2-3	3-3	0	1	1	1	17	0	4	0	1	29
00	Parker, Bobby		6-11	2-5	0-0	0	1	1	0	14	0	2	0	1	19
02	Lewis, Danny		3-9	2-4	2-2	0	4	4	2	10	6	4	0	0	25
11	Clarke, Kyle		1-5	0-2	0-0	0	1	1	0	2	4	1	0	0	13
23	Spencer, Antonio		2-2	0-0	1-3	1	2	3	4	5	0	0	1	0	13
45	Agostini, Pietro		0-0	0-0	2-2	0	0	0	0	2	0	0	0	0	1
	Team					1	2	3				2			
	Totals		21-51	6-18	9-14	3	17	20	12	57	17	19	2	4	200
3FC	6 % 1st Half: 1-9 11.1%	2nc	half: 5	-23 52.2 -9 55.6 -8 62.5	% Gan	ne:	1-51 6-18 9-14	33	.2% .3% .3%						Deadball ebounds 4,3

Georgia Tech 87 • 7-5

			Total	3-Ptr		Re	oour	ıds							
##	Player		FG-FGA	FG-FGA	FT-FTA	Off	Def	Tot	PF	TP	Α	TO	Blk	StI	Min
05	Wright, Moses	f	5-8	0-0	0-0	0	6	6	3	10	5	3	1	1	23
12	Moore, Khalid	f	1-2	1-1	2-2	0	1	1	1	5	1	2	0	0	25
01	Banks III, James	С	4-8	0-0	0-0	3	2	5	0	8	1	1	0	1	19
00	Devoe, Michael	g	3-6	0-1	3-3	0	3	3	2	9	6	0	1	3	23
10	Alvarado, Jose	g	4-7	2-5	0-0	0	3	3	1	10	2	1	0	2	23
02	Phillips, Shembari		1-3	1-2	0-0	0	0	0	2	3	3	0	0	0	12
03	Cole, Evan		5-7	1-3	0-0	0	3	3	0	11	1	0	0	2	13
04	Alston, Brandon		3-8	3-8	1-1	0	1	1	0	10	4	2	0	0	17
13	Haywood II, Curtis		2-5	0-2	1-1	1	0	1	2	5	2	2	0	1	17
24	Ogbonda, Sylvester		0-1	0-0	0-0	0	0	0	1	0	0	0	0	0	2
34	Gueye, Abdoulaye		7-7	0-0	2-3	2	6	8	2	16	3	1	2	0	19
35	Sjolund, Kristian		0-0	0-0	0-0	0	0	0	1	0	1	0	0	0	6
45	Medlock, Shaheed		0-0	0-0	0-0	0	0	0	1	0	0	0	0	0	1
	Team					1	1	2							
	Totals		35-62	8-22	9-10	7	26	33	16	87	29	12	4	10	200

FG % 1st Half: 18-30 60.0% 2nd half: 17-32 53.1% Game: 35-62 56.5% 3FG % 1st Half: 5-11 45.5% 2nd half: 3-11 27.3% Game: 8-22 36.4% FT % 1st Half: 8-9 88.9% 2nd half: 1-1 100.0 Game: 9-10 90.0%

Deadball Rebounds 1,2

Officials: Ted Valentine, Bill Covington Jr., Michael Roberts Technical fouls: Kennesaw State-None. Georgia Tech-None. Attendance: 5589

Score by periods	1st	2nd	Total
Kennesaw State	23	34	57
Georgia Tech	49	38	87

Last FG - KSU 2nd-01:50, GT 2nd-01:17. Largest lead - KSU None, GT by 36 2nd-10:28. KSU led for 00:00. GT led for 38:38. Game was tied for 01:22.

Off 2nd Fast T/O Chance Break Bench 13 0 14 33 27 6 28 45

Score tied - 0 times. Lead changed - 0 times.

Official Basketball Box Score -- Game Totals -- Final Statistics USC Upstate vs Georgia Tech 1/2/19 7:30 p.m. at McCamish Pavilion, Atlanta, Ga.

USC Upstate 63 • 5-10

US	c opsiale 63 + 5-10														
			Total	3-Ptr		Rel	ooun	ds							
##	Player		FG-FGA	FG-FGA	FT-FTA	Off	Def	Tot	PF	TP	Α	TO	Blk	Stl	Min
00	Moore, Malik	f	5-15	1-6	7-12	2	3	5	3	18	2	0	0	3	29
35	Zink, Nevin	С	2-3	0-0	2-4	2	4	6	5	6	0	1	1	1	12
01	White, Dalvin	g	0-9	0-6	0-0	0	3	3	0	0	5	1	0	0	28
11	Holmes, Deion	g	4-11	2-7	2-4	2	4	6	3	12	0	0	0	0	28
34	Aldrich, Josh	g	0-2	0-1	3-4	1	3	4	2	3	0	1	0	0	21
02	Hammond, Everette		3-5	0-1	0-0	1	1	2	0	6	0	1	0	0	7
03	Span, Jure		0-1	0-0	0-0	0	0	0	1	0	1	1	0	0	12
04	Martin, Brandon		1-4	0-0	0-0	0	0	0	0	2	0	2	0	2	13
05	Mozone, Bryson		1-6	1-4	0-0	3	3	6	3	3	1	1	0	2	17
10	Ryan, Ross		1-3	0-0	2-2	0	1	1	1	4	3	1	0	2	16
15	Welch, Pat		3-6	3-6	0-0	0	0	0	2	9	0	0	0	0	17
	Team					3	1	4				1			
Totals 20-65 7-31 16-26 14 23 37 20 63 12 10 1 10 200															
FG % 1st Half: 10-31 32.3% 2nd half: 10-34 29.4% Game: 20-65 30.8% Deadball 3FG % 1st Half: 2-16 12.5% 2nd half: 5-15 33.3% Game: 7-31 22.6% Rebounds 15 4 1st Half: 3-18 37.5% 2nd half: 13.18 27.2% Game: 16.26 6.15 97															

FG % 1st Half: 10-31 32.3% 2nd half: 10-34 29.4% Game: 20-65 30.8% 3FG % 1st Half: 2-16 12.5% 2nd half: 5-15 33.3% Game: 7-31 22.6% FT % 1st Half: 3-8 37.5% 2nd half: 13-18 7.2% Game: 16-26 1.5% Game: 16-26 1.5

Georgia Tech 79 · 8-5

		Total	3-Ptr		Rel	ooun	ıds							
##	Player	FG-FGA	FG-FGA	FT-FTA	Off	Def	Tot	PF	TP	Α	TO	Blk	Stl	Min
05	Wright, Moses f	0-4	0-1	0-2	0	2	2	1	0	0	0	1	0	12
12	Moore, Khalid f	3-5	0-0	2-2	0	0	0	1	8	1	1	0	1	20
01	Banks III, James c	1-2	0-0	2-4	1	4	5	2	4	3	3	3	0	23
00	Devoe, Michael g	5-8	0-1	4-4	0	3	3	0	14	2	2	1	0	34
10	Alvarado, Jose g	3-6	0-2	2-3	0	5	5	0	8	4	2	0	0	26
02	Phillips, Shembari	1-1	1-1	0-0	0	0	0	3	3	1	1	0	0	7
03	Cole, Evan	6-8	1-3	3-4	1	4	5	4	16	2	0	0	0	19
04	Alston, Brandon	4-6	1-3	1-2	1	3	4	2	10	1	2	0	0	24
13	Haywood II, Curtis	3-6	2-5	2-2	0	4	4	3	10	4	1	0	2	21
34	Gueye, Abdoulaye	3-4	0-0	0-0	0	5	5	2	6	4	4	2	0	13
35	Sjolund, Kristian	0-0	0-0	0-0	0	0	0	0	0	0	0	0	0	1
	Team				0	2	2							
	Totals	29-50	5-16	16-23	3	32	35	18	79	22	16	7	3	200

FG % 1st Half: 12-22 54.5% 2nd half: 17-28 60.7% Game: 29-50 58.0% 3FG % 1st Half: 4-9 44.4% 2nd half: 1-7 14.3% Game: 5-16 31.3% FT % 1st Half: 5-9 55.6% 2nd half: 11-14 78.6% Game: 16-23 69.6%

Deadball Rebounds 3,1

Officials: Raymie Styons, John Gaffney, Jerry Heater Technical fouls: USC Upstate-None. Georgia Tech-None. Attendance: 4397

Score by periods	1st	2nd	Total
USC Upstate	25	38	63
Georgia Tech	33	46	79

Last FG - UPST 2nd-00:13, GT 2nd-00:26. Largest lead - UPST by 4 1st-17:26, GT by 19 2nd-02:14. UPST led for 05:51. GT led for 30:11. Game was tied for 03:58.

 Off
 2nd
 Fast

 T/O
 Chance
 Break
 Bench

 17
 10
 14
 24

 11
 5
 22
 45

Official Basketball Box Score -- Game Totals -- Final Statistics Wake Forest vs Georgia Tech 1/5/19 2 p.m. at McCamish Pavilion, Atlanta, Ga.

Wake Forest 79 • 7-6, 0-1 ACC

		Total	3-Ptr		Rel	ooun	ds							
##	Player	FG-FGA	FG-FGA	FT-FTA	Off	Def	Tot	PF	TP	Α	TO	Blk	Stl	Min
10	Hoard, Jaylen f	6-15	0-1	7-9	3	5	8	3	19	2	3	0	1	35
35	Smart, Ikenna f	2-4	0-0	0-0	1	1	2	2	4	0	2	0	0	16
00	Childress, Brandon g	8-15	7-10	5-5	0	1	1	3	28	3	1	0	0	39
04	Johnson, Torry g	3-3	1-1	1-2	0	0	0	4	8	2	4	0	0	19
23	Brown, Chaundee g	4-13	1-5	1-2	4	2	6	5	10	0	2	1	2	31
01	Mucius, Isaiah	0-7	0-4	0-0	2	3	5	0	0	0	1	0	0	15
02	Wright Jr., Sharone	3-6	0-1	0-0	0	1	1	2	6	1	0	0	2	24
20	Wynn,Michael	0-0	0-0	0-0	0	0	0	0	0	0	0	0	0	0+
30	Sarr,Olivier	1-5	0-0	2-4	1	4	5	4	4	2	0	1	1	21
	Team				3	2	5							
	Totals	27-68	9-22	16-22	14	19	33	23	79	10	13	2	6	200

FG % 1st Half: 10-27 37.0% 2nd half: 17-41 41.5% Game: 27-68 39.7% 3FG % 1st Half: 3-9 33.3% 2nd half: 6-13 46.2% Game: 9-22 40.9% FT % 1st Half: 5-6 83.3% 2nd half: 11-16 6.88% Game: 16-22 72.7%

Georgia Tech 92 • 9-5, 1-0 ACC

			Total	3-Ptr		Rel	ooun	ds							
#	##	Player	FG-FGA	FG-FGA	FT-FTA	Off	Def	Tot	PF	TP	Α	TO	Blk	Stl	Min
C)5	Wright, Moses f	3-7	0-1	0-0	1	4	5	2	6	3	1	1	1	20
1	12	Moore, Khalid f	0-0	0-0	6-6	0	2	2	2	6	2	2	0	2	18
C	01	Banks III, James c	9-11	0-0	2-3	1	3	4	0	20	2	3	3	0	35
C	00	Devoe, Michael g	4-6	3-4	5-8	1	3	4	3	16	4	2	0	1	34
1	0	Alvarado, Jose g	3-9	1-6	6-6	0	4	4	2	13	7	0	0	2	37
C	03	Cole, Evan	4-5	1-2	0-0	0	4	4	4	9	0	1	2	1	15
C	04	Alston, Brandon	4-7	0-3	6-6	0	0	0	2	14	1	1	0	0	20
1	13	Haywood II, Curtis	1-4	1-4	2-2	1	1	2	2	5	1	0	0	3	11
3	34	Gueye, Abdoulaye	1-3	0-0	1-3	1	1	2	2	3	0	2	2	1	10
		Team				1	4	5							
		Totals	29-52	6-20	28-34	6	26	32	19	92	20	12	8	11	200

FG % 1st Half: 12-24 50.0% 2nd half: 17-28 60.7% Game: 29-52 55.8% 3FG % 1st Half: 3-10 30.7% 2nd half: 3-10 30.0% Game: 6-20 30.0% FT % 1st Half: 6-8 75.0% 2nd half: 22-26 84.6% Game: 8-34 82.4% Deadhall Rebounds 3,2

Officials: Brian Dorsey, Tony Henderson, Tony Greene Technical fouls: Wake Forest-None. Georgia Tech-None. Attendance: 6397

Score by periods	1st	2nd	Total
Wake Forest	28	51	79
Georgia Tech	33	59	92

Last FG - WF 2nd-00:16, GT 2nd-01:37. Largest lead - WF None, GT by 14 2nd-02:06. WF led for 00:00. GT led for 38:51. Game was tied for 01:09.

Score tied - 1 time. Lead changed - 0 times.

Official Basketball Box Score -- Game Totals -- Final Statistics Virginia Tech vs Georgia Tech 1/9/19 7:00 pm at McCamish Pavilion, Atlanta, Ga.

Virginia Tech 52 • 14-1, 3-0 ACC

			Total	3-Ptr		Rel	boun	ds .							
##	Player		FG-FGA	FG-FGA	FT-FTA	Off	Def	Tot	PF	TP	Α	TO	Blk	Stl	Min
24	Blackshear, Kerry	f	3-8	0-0	8-12	5	5	10	3	14	1	3	1	0	32
42	Outlaw,Ty	f	1-6	0-3	0-0	1	3	4	0	2	0	0	1	0	30
04	Alexander-Walker, N	g	1-13	0-6	2-2	0	4	4	2	4	6	1	0	0	36
05	Robinson, Justin	g	3-10	2-7	2-4	1	4	5	2	10	3	2	0	1	36
13	Hill, Ahmed	g	6-14	2-8	1-1	1	1	2	3	15	1	1	0	0	35
01	Wilkins, Isaiah		1-3	1-2	0-0	0	0	0	0	3	0	0	0	0	10
03	Bede, Wabissa		0-1	0-1	0-0	0	1	1	3	0	1	0	0	1	13
14	Horne,PJ		2-2	0-0	0-0	1	3	4	2	4	0	1	0	1	8
	Team					4	1	5				1			
	Totals		17-57	5-27	13-19	13	22	35	15	52	12	9	2	3	200
FC	% 1st Half: 0-28 32 1%	200	half: 8.	.20 27 6	% Can	no	17-57	20	8%						Joadhall

FG % 1st Half: 9-28 32.1% 2nd nalf: 8-29 27.6% Game: 17-57 29.8% SFG % 1st Half: 2-11 18.2% 2nd half: 3-16 18.8% Game: 5-27 18.5% FT % 1st Half: 9-10 90.0% 2nd half: 4-9 44.4% Game: 13-19 68.4%

Georgia Tech 49 • 9-6, 1-1 ACC

	9														
			Total	3-Ptr		Reb	ooun	ds							
##	Player		FG-FGA	FG-FGA	FT-FTA	Off	Def	Tot	PF	TP	Α	TO	Blk	Stl	Min
05	Wright, Moses	f	0-1	0-0	0-0	0	4	4	1	0	1	2	0	0	14
12	Moore, Khalid	f	1-2	0-0	0-0	0	3	3	4	2	2	1	0	0	15
01	Banks III, James	С	1-5	0-0	0-0	1	4	5	4	2	2	2	2	1	36
00	Devoe, Michael	g	3-7	1-4	0-2	0	6	6	1	7	3	3	0	2	40
10	Alvarado, Jose	g	6-11	3-5	5-8	0	1	1	4	20	4	4	0	2	39
02	Phillips, Shembari		0-0	0-0	0-0	0	1	1	0	0	0	0	0	0	6
03	Cole, Evan		0-1	0-1	0-0	0	0	0	1	0	0	1	0	0	6
04	Alston, Brandon		2-4	1-3	2-2	0	3	3	3	7	0	3	0	0	17
34	Gueye, Abdoulaye		4-7	1-3	2-4	1	5	6	4	11	0	2	2	0	27
	Team					1	2	3							
	Totals		17-38	6-16	9-16	3	29	32	22	49	12	18	4	5	200
3FC	6 % 1st Half: 9-17 52.9% 6 % 1st Half: 3-6 50.0% 7 % 1st Half: 3-6 50.0%	2nd	half: 3	-21 38.1 -10 30.0 -10 60.0	% Gan	ne:	7-38 6-16 9-16	37	.7% .5% .3%						Deadball lebounds 2

Officials: Lee Cassell, Bert Smith, Douog Sirmons Technical fouls: Virginia Tech-None. Georgia Tech-None. Attendance: 6166

Score by periods	1st	2nd	Total
Virginia Tech	29	23	52
Georgia Tech	24	25	49

Last FG - VT 2nd-03:09, GT 2nd-03:25. Largest lead - VT by 10 2nd-17:02, GT by 2 1st-19:46. VT led for 36:58. GT led for 00:44. Game was tied for 02:18.

Off 2nd Fast T/O Chance Break Bench 19 7 14 7 14 1 10 18

Score tied - 2 times. Lead changed - 3 times.

Official Basketball Box Score -- Game Totals -- Final Statistics Georgia Tech vs Syracuse 1/12/19 6:05 p.m. at Carrier Dome, Syracuse, N.Y.

Georgia Tech 73 • 10-6, 2-1 ACC

		lotal	3-Ptr		Rei	ooun	ids							
##	Player	FG-FGA	FG-FGA	FT-FTA	Off	Def	Tot	PF	TP	Α	TO	Blk	Stl	Min
00	Devoe, Michael f	1-6	0-3	3-8	1	3	4	2	5	2	5	0	4	35
13	Haywood II, Curtis f	6-10	3-6	0-0	1	3	4	3	15	7	5	1	2	38
10	Alvarado, Jose c	5-6	3-3	6-7	0	3	3	2	19	2	4	0	3	38
01	Banks III, James g	6-10	0-0	4-6	1	6	7	4	16	1	2	3	3	37
34	Gueye, Abdoulaye g	5-7	0-0	0-0	1	1	2	2	10	1	3	0	1	23
03	Cole, Evan	2-2	0-0	4-6	2	6	8	2	8	2	2	0	1	20
04	Alston, Brandon	0-1	0-0	0-0	0	0	0	0	0	0	0	0	0	2
12	Moore, Khalid	0-0	0-0	0-0	0	0	0	2	0	1	0	0	1	7
	Team				1	3	4				1			
	Totals	25-42	6-12	17-27	7	25	32	17	73	16	22	4	15	200

FG % 1st Half: 10-20 50.0% 2nd half: 15-22 68.2% Game: 25-42 59.5% 3FG % 1st Half: 1-5 20.0% 2nd half: 5-7 71.4% Game: 6-12 50.0% FT % 1st Half: 6-8 75.0% 2nd half: 11-19 57.9% Game: 17-27 63.0%

Syracuse 59 • 11-5, 2-1 ACC

			Total	3-Ptr		Rel	ooun	ds							
##	Player		FG-FGA	FG-FGA	FT-FTA	Off	Def	Tot	PF	TP	Α	TO	Blk	StI	Min
11	Oshae Brissett	f	4-10	0-4	7-8	0	4	4	3	15	3	3	0	0	38
33	Elijah Hughes	f	4-12	1-8	3-4	1	2	3	3	12	1	0	0	1	25
21	Marek Dolezaj	С	1-2	0-1	2-2	2	4	6	4	4	3	2	0	5	28
23	Frank Howard	g	3-8	2-6	0-0	0	2	2	1	8	3	3	0	2	24
25	Tyus Battle	g	3-12	1-4	4-5	2	0	2	4	11	1	3	1	1	34
05	Jalen Carey		0-2	0-2	0-0	0	0	0	0	0	0	4	0	0	12
13	Paschal Chukwu		0-0	0-0	0-0	2	3	5	3	0	1	2	3	1	15
34	Bourama Sidibe		0-0	0-0	0-2	1	0	1	0	0	0	0	0	0	3
35	Buddy Boeheim		3-11	3-8	0-0	2	0	2	1	9	1	0	0	0	21
	Team					6	1	7				2			
	Totals		18-57	7-33	16-21	16	16	32	19	59	13	19	4	10	200

FG % 1st Half: 8-25 32.0% 2nd half: 10-32 31.3% Game: 18-57 31.6% 3FG % 1st Half: 5-19 26.3% 2nd half: 2-14 14.3% Game: 7-33 21.2% FT % 1st Half: 5-9 55.6% 2nd half: 11-12 91.7% Game: 16-21 76.2%

Officials: Roger Ayers, Earl Walton, Brent Hampton Technical fouls: Georgia Tech-None. Syracuse-None. Attendance: 19257

Score by periods	1st	2nd	Total
Georgia Tech	27	46	73
Syracuse	26	33	59

Last FG - GT 2nd-01:24, SYR 2nd-01:46. Largest lead - GT by 18 2nd-12:15, SYR by 5 1st-05:47. GT led for 25:39. SYR led for 09:02. Game was tied for 05:19.

Off 2nd Fast T/O Chance Break Bench 17 8 11 8 28 11 9 9 | In | Points | Paint | GT | 36 | SYR | 16 |

Score tied - 4 times. Lead changed - 7 times

Official Basketball Box Score -- Game Totals -- Final Statistics Georgia Tech vs Clemson 1/16/19 9:05 PM at Littleighn Coliseum, Clemson, S.C.

Georgia Tech 60 • 10-7, 2-2 ACC

Total 3-Ptr Rebounds FG-FGA FG-FGA FT-FTA Off Def Tot PF TP A TO BIK Stil Min ## Player 03 Cole, Evan 0 1 1 1 1 0 1 2 0 3 16 0 0 0 0 0 0 0 4 4 0 o3 Cole, Evan f 0-2 o1 Banks III, James c 6-11 0-0 Devoe, Michael 2-7 3-9 0-2 4 4 5 5 1 8 3 10 35 35 2-4 0 3 2 Alvarado, Jose 10 0 0 1 1 4 4 2-3 1-2 0 8 3 2 Havwood II. Curtis 2-3 2-2 Ω 30 Phillips, Shembari 0-0 0-0 Wright, Moses 4-7 0-2 1-4 0 0 21 Moore, Khalid 2-2 1-1 0-0 0-0 1-3 1 1 0 0 0 0 0 0 0 0 0 0 2 0 0 2 Ogbonda, Sylvester 0 5 Sjolund, Kristian 0-0 0-0 0-0 0 0 0 1 0 0 0 0 Team 21-44 4-11 14-21 5 20 25 17 60 7 13 6 200 Totals

FG % 1st Half: 9-23 99.1% 2nd half: 12-21 57.1% Game: 21-44 47.7% 3FG % 1st Half: 4-7 57.1% 2nd half: 0-4 0.0% Game: 4-11 36.4% FT % 1st Half: 8-9 88.9% 2nd half: 6-12 50.0% Game: 14-21 66.7%

Clemson 72 • 11-6, 1-3 ACC

		Total	3-Ptr		Rel	bour	ıds							
##	Player	FG-FGA	FG-FGA	FT-FTA	Off	Def	Tot	PF	TP	Α	TO	Blk	Stl	Min
24	Skara, David	3-5	3-4	0-0	0	1	1	2	9	2	2	1	0	40
25	Simms, Aamir	4-10	2-6	0-0	0	2	2	1	10	0	2	0	0	25
14	Thomas, Elijah	5-11	0-0	1-2	4	5	9	3	11	0	1	1	0	20
02	Reed, Marcquise	10-13	2-3	8-8	1	5	6	1	30	1	1	0	4	40
04	Mitchell, Shelton	1-5	0-2	0-0	0	2	2	1	2	8	0	0	0	38
00	Trapp, Clyde	1-2	0-0	2-4	0	3	3	4	4	1	2	0	- 1	12
15	Newman Iii, John	0-2	0-1	0-0	0	0	0	0	0	0	1	0	0	10
35	White, Javan	3-5	0-0	0-0	2	2	4	4	6	1	0	0	0	10
55	Jemison, Trey	0-0	0-0	0-0	0	1	- 1	2	0	0	0	0	0	5
	Team				0	2	2				1			
	Totals	27-53	7-16	11-14	7	23	30	18	72	13	10	2	5	200

FG % 1st Half: 14-29 48.3% 2nd half: 13-24 54.2% Game: 27-53 50.9% BFG % 1st Half: 3-8 37.5% 2nd half: 4-8 50.0% Game: 7-16 43.8% FT % 1st Half: 4-4 100.0 2nd half: 7-10 70.0% Game: 11-14 78.6%

Officials: Mike Eades, Jeffrey Anderson, James Breeding Technical fouls: Georgia Tech-None. Clemson-None. Attendance: 6693

Score by periods	1st	2nd	Total
Georgia Tech	30	30	60
Clemson	35	37	72

Last FG - GT 2nd-01:20, CU 2nd-00:52. Largest lead - GT None, CU by 19 1st-09:03. GT led for 00:00. CU led for 39:42. Game was tied for 00:17.

Off 2nd Fast T/O Chance Break Bench 9 2 2 18 17 6 4 10

Score tied - 0 times. Lead changed - 0 times.

Official Basketball Box Score -- Game Totals -- Final Statistics Louisville vs Georgia Tech

1/19/19 4 p.m. at McCamish Pavilion, Atlanta, Ga.

Total Rebounds ## Player FG-FGA FG-FGA FT-FTA Off Def Tot PF TP A TO Blk Stl Min Williams, Malik 2 3 5 2 6 8 0 1 0 0 3 1 0 1 24 Sutton, Dwayne f 2-5 1-3 3 0-2 28 Nwora, Jordan 10-16 3-7 1-2 2-2 25 28 29 Cunningham, Christen 3-6 1-5 0-1 0-0

3 1 0 1 2 1 0 1 11 0 0 0 2 3 0 1 0 0 0 0 1 2 0 0 0 0 0 0 0 0 0 0 0 0 0 0 0 1 1 0 0 2 0 0 Fore,Khwan Agau,Akoy 24 0-0 0-0 0-0 Perry, Darius Griffin, Jo Battaile, Wyatt 2-7 1-1 0-0 15 02 0-3 0-1 0 0-0 0-0 0-0 0 0 0 0 0 0 0 0 5 6 10 0-0 1-2 6-9 0-0 2-2 2-2 0 4 15 0 Redding, Jacob 0-0 0 0 2 3 3 0-0 King, VJ 23 Enoch, Steven 5 0 21 17 1-2 6 0 2 0 McMahon,Ryan Team 31-66 7-24 10-14 43 22 79 21 5 200 32

FG % 1st Half: 17-34 50.0% 2nd half: 14-32 43.8% Game: 31-66 47.0% 3FG % 1st Half: 5-14 35.7% 2nd half: 2-10 20.0% Game: 7-24 29.2% FT % 1st Half: 4-5 80.0% 2nd half: 6-9 6.7% Game: 10-14 71.8%

Georgia Tech 51 • 10-8, 2-3 ACC

Louisville 79 • 13-5, 4-1 ACC

	9														
			Total	3-Ptr		Rel	oour	ıds							
##	Player		FG-FGA	FG-FGA	FT-FTA	Off	Def	Tot	PF	TP	Α	ТО	Blk	StI	Min
05	Wright, Moses	f	3-5	0-1	1-2	0	3	3	2	7	0	2	0	0	21
12	Moore, Khalid	f	2-5	0-1	1-5	0	3	3	2	5	2	0	0	1	30
01	Banks III, James	С	9-17	0-0	6-9	5	6	11	3	24	3	5	3	0	36
00	Devoe, Michael	g	2-5	1-1	3-4	0	0	0	2	8	2	2	0	1	28
13	Haywood II, Curtis	g	1-6	0-2	0-0	1	4	5	0	2	3	1	2	1	30
02	Phillips, Shembari		0-3	0-2	0-0	0	2	2	1	0	2	1	1	2	22
03	Cole, Evan		2-6	0-2	0-2	0	5	5	4	4	1	4	0	1	23
24	Ogbonda, Sylvester		0-2	0-0	0-0	0	0	0	1	0	0	1	0	0	4
35	Sjolund, Kristian		0-1	0-1	1-2	0	0	0	2	1	0	1	0	0	6
	Team					0	4	4							
	Totals		19-50	1-10	12-24	6	27	33	17	51	13	17	6	6	200

FG % 1st Half: 6-24 25.0% 2nd half: 13-26 50.0% Game: 19-50 38.0% 3FG % 1st Half: 0-6 0.0% 2nd half: 1-4 25.0% Game: 1-10 10.0% FT % 1st Half: 4-8 50.0% 2nd half: 8-16 50.0% Game: 12-24 50.0%

Officials: Ron Groover, A.J. Desai, Paul Szelc Technical fouls: Louisville-None. Georgia Tech-None. Attendance: 8600 Sellout

Score by periods	1st	2nd	Total
Louisville	43	36	79
Georgia Tech	16	35	51

Last FG - UL 2nd-00:36, GT 2nd-00:29. Largest lead - UL by 38 2nd-11:08, GT by 2 1st-19:41. UL led for 38:54. GT led for 00:00. Game was tied for was tied for 01:06. Off 2nd Fast T/O Chance Break 16 5 24 10 2 8

Deadball Rebounds

Deadball

Deadball

Official Basketball Box Score -- Game Totals -- Final Statistics Notre Dame vs Georgia Tech 1/22/19 7 p.m. at McCamish Pavilion, Atlanta, Ga.

Notre Dame 61 • 11-8, 1-5 ACC

			Total	3-Ptr		Reb	ooun	ıds į							
##	Player		FG-FGA	FG-FGA	FT-FTA	Off	Def	Tot	PF	TP	Α	TO	Blk	Stl	Min
33	John Mooney		f 10-20	0-0	2-2	7	7	14	2	22	2	2	2	2	38
03	Prentiss Hubb		0-4	0-3	0-0	0	2	2	2	0	5	1	0	1	23
05	D.J. Harvey		1-8	0-3	2-2	2	5	7	2	4	1	2	1	0	31
10	T.J. Gibbs		2-11	1-8	2-2	0	1	1	2	7	5	0	0	2	38
23	Dane Goodwin		2-10	1-5	1-3	3	0	3	0	6	1	4	1	4	29
13	Nikola Djogo		1-2	1-2	0-0	0	1	1	1	3	0	2	0	0	9
14	Nate Laszewski		5-10	4-9	5-6	3	3	6	2	19	1	1	0	0	31
15	Chris Doherty		0-0	0-0	0-0	0	0	0	1	0	0	1	0	0	1
	Team					5	1	6							
	Totals		21-65	7-30	12-15	20	20	40	12	61	15	13	4	9	200
3F	G % 1st Half: 11-35 G % 1st Half: 3-14 FT % 1st Half: 5-6	21.4% 2	nd half: 4	0-30 33.3 -16 25.0 '-9 77.8	0% Gan	ne: 2 ne: ne: 1	7-30	23	2.3% 3.3% 0.0%						Deadball lebounds 2

Georgia Tech 63 • 11-8 3-3 ACC

Ge	orgia reciros • 11-6, s	,- .	ACC												
			Total	3-Ptr		Rel	oour	ıds .							
##	Player		FG-FGA	FG-FGA	FT-FTA	Off	Def	Tot	PF	TP	Α	TO	Blk	Stl	Min
34	Gueye, Abdoulaye	f	5-12	0-1	3-6	4	4	8	4	13	2	1	1	2	37
01	Banks III, James	С	8-13	0-0	0-0	3	7	10	3	16	0	3	1	0	38
00	Devoe, Michael	g	4-7	2-5	1-2	0	3	3	2	11	5	1	0	2	39
10	Alvarado, Jose	g	4-12	2-7	6-6	0	3	3	1	16	2	4	0	3	38
13	Haywood II, Curtis	g	0-5	0-5	0-0	0	3	3	1	0	1	1	0	1	24
02	Phillips, Shembari		0-0	0-0	0-0	0	0	0	0	0	0	0	0	0	2
03	Cole, Evan		0-0	0-0	0-0	0	0	0	0	0	0	0	0	0	3
05	Wright, Moses		0-0	0-0	0-0	0	0	0	0	0	0	2	0	0	3
12	Moore, Khalid		3-3	1-1	0-1	0	2	2	4	7	1	2	0	0	16
	Team					2	3	5							
	Totals		24-52	5-19	10-15	9	25	34	15	63	11	14	2	8	200
3FG	6 % 1st Half: 3-10 30.0%	2nc	l half: 2	-24 54.2 -9 22.2 -11 63.6	% Gan		24-52 5-19 10-15	26	.2% .3% .7%						Deadball ebounds 4

Officials: Jeff Clark, Brian O'Connell, Brent Hampton Technical fouls: Notre Dame-TEAM. Georgia Tech-None. Attendance: 5861

Score by periods	1st	2nd	Total
Notre Dame	30	31	61
Georgia Tech	28	35	63

Last FG - ND 2nd-00:00, GT 2nd-00:52. Largest lead - ND by 2 1st-00:29, GT by 11 2nd-05:08. ND led for 06:39. GT led for 30:21. Game was tied for 03:00.

	In	Off	2nd	Fast	
Points	Paint	T/O	Chance	Break	Bench
ND	24	12	18	8	22
GT	32	16	9	12	7

Score tied - 6 times. Lead changed - 8 times.

Official Basketball Box Score -- Game Totals -- Final Statistics Georgia Tech vs Duke 1/26/19 12 p.m. at Cameron Indoor Stadium, Durham, N.C.

Georgia Tech 53 • 11-9, 3-4 ACC

		lotai	3-Ptr		Rei	oour	ıas .							
##	Player	FG-FGA	FG-FGA	FT-FTA	Off	Def	Tot	PF	TP	Α	TO	Blk	StI	Min
34	Gueye, Abdoulaye f	7-16	0-0	0-0	3	5	8	5	14	0	2	0	0	29
01	Banks III, James c	2-5	0-0	0-1	1	1	2	5	4	1	1	1	0	20
00	Devoe, Michael g	5-10	1-1	0-1	0	3	3	1	11	1	6	0	4	37
10	Alvarado, Jose g	3-10	0-3	1-2	2	5	7	3	7	6	5	0	1	39
13	Haywood II, Curtis g	2-6	1-3	0-0	0	5	5	0	5	1	1	0	3	25
02	Phillips, Shembari	0-0	0-0	0-0	0	0	0	0	0	1	1	1	0	1
03	Cole, Evan	3-7	0-2	1-2	2	2	4	2	7	1	2	1	1	24
05	Wright, Moses	1-1	0-0	0-0	0	1	1	1	2	0	0	0	0	7
12	Moore, Khalid	0-1	0-0	0-0	1	0	1	0	0	0	0	0	0	14
24	Ogbonda, Sylvester	0-1	0-0	0-0	0	1	1	0	0	0	0	0	1	3
35	Sjolund, Kristian	1-1	1-1	0-0	0	0	0	0	3	0	0	0	0	1
	Team				1	_1	2				_1			
	Totals	24-58	3-10	2-6	10	24	34	17	53	11	19	3	10	200

FG % 1st Half: 13-34 38.2% 2nd half: 11-24 45.8% Game: 24-58 41.4% 3FG % 1st Half: 2-7 28.6% 2nd half: 1-3 33.3% Game: 3-10 30.0% FT% 1st Half: 1-3 33.3% 2nd half: 1-3 33.3% Game: 2-6 33.3%

Duke 66 • 17-2, 6-1 ACC

			Total	3-Ptr		Rel	ooun	ds							
##	Player		FG-FGA	FG-FGA	FT-FTA	Off	Def	Tot	PF	TP	Α	TO	Blk	StI	Min
01	Zion Williamson	f	9-12	0-0	4-5	2	5	7	3	22	0	2	3	2	34
02	Cam Reddish	f	1-11	1-8	4-4	0	6	6	2	7	6	2	1	5	38
05	RJ Barrett	f	8-16	1-5	7-8	3	8	11	2	24	3	6	0	2	38
20	Marques Bolden	С	1-2	0-0	0-0	0	1	1	1	2	1	0	1	0	11
03	Tre Jones	g	3-7	0-2	0-0	1	3	4	2	6	4	1	0	1	35
12	Javin DeLaurier		0-1	0-0	0-0	1	1	2	0	0	0	0	0	0	2
14	Jordan Goldwire		0-2	0-2	0-0	0	0	0	0	0	0	0	0	0	5
15	Alex O'Connell		2-5	0-2	0-0	2	1	3	1	4	0	0	0	1	19
30	Antonio Vrankovic		0-0	0-0	1-2	1	0	1	1	1	0	0	1	1	6
41	Jack White		0-2	0-2	0-0	1	2	3	1	0	0	1	1	1	11
50	Justin Robinson		0-0	0-0	0-0	0	0	0	0	0	0	0	0	0	1
	Team					0	0	0				1			
	Totals		24-58	2-21	16-19	11	27	38	13	66	14	13	7	13	200

FG % 1st Half: 8-27 29.6% 2nd half: 16-31 51.6% Game: 24-58 41.4% FG % 1st Half: 1-12 83.3% 2nd half: 1-9 11.1% Game: 2-21 9.5% FT % 1st Half: 10-12 83.3% 2nd half: 6-7 85.7% Game: 16-19 84.2%

Officials: Ted Valentine, Tony Henderson, Clarence Armstrong Technical fouls: Georgia Tech-None. Duke-None. Attendance: 9314

 Score by periods
 1st
 2nd
 Total

 Georgia Tech
 29
 24
 53

 Duke
 27
 39
 66
 Score by periods Duke

Last FG - GT 2nd-00:23, DU 2nd-01:39. Largest lead - GT by 8 2nd-18:07, DU by 18 2nd-02:29. GT led for 07:03. DU led for 30:25. Game was tied for 02:32.

Off 2nd Fast T/O Chance Break Bench 9 11 8 12 24 13 7 5 Points

Score tied - 4 times. Lead changed - 4 times.

Official Basketball Box Score -- Game Totals -- Final Statistics North Carolina vs Georgia Tech 1/29/19 7 p.m. at McCamish Pavilion, Atlanta, Ga.

North Carolina 77 • 16-4, 6-1 ACC

			Total	3-Ptr		Reb	oun	ds							
##	Player		FG-FGA	FG-FGA	FT-FTA	Off	Def	Tot	PF	TP	Α	ТО	Blk	Stl	Min
15	Garrison Brooks	f	1-5	0-0	1-4	2	7	9	3	3	1	0	1	2	26
32	Luke Maye	f	2-9	0-2	0-0	0	9	9	0	4	1	5	0	0	26
02	Coby White	g	7-13	5-9	0-0	0	3	3	1	19	8	2	0	1	31
13	Cameron Johnson	g	8-10	4-6	2-2	0	3	3	1	22	3	1	0	3	30
24	Kenny Williams	g	1-5	1-3	2-2	1	2	3	1	5	3	3	0	0	21
00	Seventh Woods		1-1	0-0	0-0	0	1	1	1	2	1	0	0	1	8
01	Leaky Black		1-2	0-1	0-0	0	0	0	0	2	1	0	0	1	7
03	Andrew Platek		1-1	1-1	0-0	0	0	0	1	3	0	0	0	0	3
04	Brandon Robinson		3-4	1-2	0-0	0	2	2	1	7	2	1	0	0	18
05	Nassir Little		4-10	1-3	0-1	2	5	7	3	9	1	1	1	1	21
22	Walker Miller		0-1	0-0	0-0	0	0	0	0	0	0	1	0	0	2
25	Caleb Ellis		0-0	0-0	0-0	0	0	0	0	0	0	0	0	1	2
30	K.J. Smith		0-0	0-0	1-2	0	0	0	1	1	0	1	0	0	2
42	Brandon Huffman		0-0	0-0	0-0	0	0	0	0	0	0	0	0	0	3
	Team					2	0	2							
	Totals		29-61	13-27	6-11	7	32	39	13	77	21	15	2	10	200

FG % 1st Half: 12-29 41.4% 2nd half: 17-32 53.1% Game: 29-61 47.5% BFG % 1st Half: 5-12 41.7% 2nd half: 8-15 53.3% Game: 13-27 48.1% FT % 1st Half: 2-4 50.0% 2nd half: 4-7 57.1% Game: 6-11 54.5%

Georgia Tech 54 • 11-10, 3-5 ACC

		Total	3-Ptr		Rel	ooun	ids							
##	Player	FG-FGA	FG-FGA	FT-FTA	Off	Def	Tot	PF	TP	Α	TO	Blk	Stl	Min
34	Gueye, Abdoulaye f	7-14	0-1	0-0	1	3	4	4	14	0	2	4	2	36
01	Banks III, James c	3-6	0-0	1-1	2	4	6	3	7	2	2	1	0	34
00	Devoe, Michael g	3-10	1-3	2-4	1	4	5	0	9	2	1	1	0	29
10	Alvarado, Jose g	2-9	1-4	0-0	1	4	5	0	5	5	3	0	4	28
13	Haywood II, Curtis g	2-10	0-6	1-2	1	3	4	0	5	6	2	0	2	26
03	Cole, Evan	1-2	0-1	0-0	0	2	2	3	2	0	3	1	0	10
05	Wright, Moses	1-5	0-0	2-2	0	4	4	1	4	0	0	0	0	15
12	Moore, Khalid	2-2	0-0	4-4	0	0	0	1	8	0	2	0	0	15
24	Ogbonda, Sylvester	0-1	0-0	0-0	0	0	0	0	0	0	0	0	0	4
35	Sjolund, Kristian	0-1	0-1	0-0	0	2	2	0	0	0	0	0	0	3
_	Team				0	2	2				1			
	Totals	21-60	2-16	10-13	6	28	34	12	54	15	16	7	8	200

FG % 1st Half: 10-32 31.3% 2nd half: 11-28 39.3% Game: 21-60 35.0% 3FG % 1st Half: 1-10 10.0% 2nd half: 1-6 16.7% Game: 2-16 12.5% FT % 1st Half: 3-3 100.0 2nd half: 7-10 70.0% Game: 10-13 76.9%

Officials: Roger Ayers, Jeffrey Anderson, Pat Driscoll Technical fouls: North Carolina-None. Georgia Tech-None. Attendance: 8600

Score by periods	1st	2nd	Total
North Carolina	31	46	77
Georgia Tech	24	30	54

Last FG - NC 2nd-01:45, GT 2nd-00:03. Largest lead - NC by 30 2nd-10:18, GT by 3 1st-17:50. NC led for 35:21. GT led for 01:05. Game was tied for 03:34.

Points	In Paint	Off T/O	2nd Chance	Fast Break	Bench
NC	22	20	1	24	24
GT	36	11	9	15	14

Score tied - 1 time. Lead changed - 3 times.

Official Basketball Box Score -- Game Totals -- Final Statistics Georgia Tech vs Florida State 2/2/19 12 p.m. at Tucker Center, Tallahassee, Fla.

Georgia Tech 49 • 11-11, 3-6 ACC

		. 1	Total	3-Ptr		Rel	ooun	ds							
##	Player	FC	G-FGA	FG-FGA	FT-FTA	Off	Def	Tot	PF	TP	Α	ТО	Blk	Stl	Min
01	Banks III, James		2-6	0-0	1-1	2	2	4	4	5	0	2	0	2	20
34	Gueye, Abdoulaye		6-7	0-0	3-4	3	4	7	2	15	0	3	0	0	37
00	Devoe, Michael	, 3	3-13	2-5	2-2	1	4	5	3	10	0	4	0	1	37
10	Alvarado, Jose	, C	0-10	0-5	0-0	0	3	3	5	0	2	1	0	0	24
13	Haywood II, Curtis	,	2-8	0-6	0-0	0	2	2	3	4	2	1	0	0	32
02	Phillips, Shembari		0-1	0-0	0-0	0	0	0	0	0	0	0	0	0	2
03	Cole, Evan		2-5	1-2	2-2	3	0	3	1	7	0	2	1	0	19
04	Alston, Brandon		1-5	0-2	2-2	0	2	2	1	4	0	1	0	0	9
05	Wright, Moses		0-1	0-0	0-0	0	2	2	1	0	0	0	1	0	4
12	Moore, Khalid		1-4	0-1	2-3	0	2	2	3	4	1	0	0	0	16
45	Medlock, Shaheed		0-0	0-0	0-0	0	0	0	0	0	0	0	0	0	0+
	Team					5	2	7							
	Totals	1	7-60	3-21	12-14	14	23	37	23	49	5	14	2	3	200
3FC	6 % 1st Half: 2-10 20.0% 2r	nd ha nd ha nd ha	alf: 1-	37 21.6 11 9.1 -6 83.3	% Gan	ne:	7-60 3-21 2-14	14	.3% .3% .7%						Deadball ebounds 0

Florida State 59 • 16-5 4-4 ACC

			Total	3-Ptr		Rel	ooun	ds							
##	Player		FG-FGA	FG-FGA	FT-FTA	Off	Def	Tot	PF	TP	Α	ТО	Blk	Stl	Min
00	Cofer, Phil	f	2-6	1-2	0-0	0	3	3	2	5	1	1	0	0	20
21	Koumadje, Christ	С	2-2	0-0	2-2	0	8	8	3	6	0	2	2	0	19
03	Forrest, Trent	g	3-7	0-0	3-6	1	5	6	2	9	3	3	1	3	36
23	Walker, MJ	g	0-7	0-4	2-2	0	1	1	4	2	0	0	0	1	26
41	Mann, Terance	g	3-5	0-1	6-8	3	4	7	1	12	1	3	0	1	34
01	Gray, RaiQuan		2-4	0-1	0-0	0	2	2	2	4	0	0	0	0	9
05	Savoy, PJ		1-3	1-3	3-3	1	1	2	2	6	0	1	0	0	12
11	Nichols, David		0-3	0-3	0-0	0	0	0	2	0	3	2	0	0	13
13	Polite, Anthony		0-2	0-0	0-0	0	4	4	1	0	1	2	0	0	7
24	Vassell, Devin		1-1	1-1	0-0	0	0	0	0	3	1	0	0	0	3
25	Kabengele, Mfiondu		2-6	1-1	7-9	1	1	2	0	12	0	0	2	0	21
	Team					2	2	4							
	Totals		16-46	4-16	23-30	8	31	39	19	59	10	14	5	5	200

FG % 1st Half: 11-28 39.3% 2nd half: 5-18 27.8% Game: 16-46 34.8% 3FG % 1st Half: 2-8 25.0% 2nd half: 2-8 25.0% Game: 4-16 25.0% FT % 1st Half: 9-11 81.8% 2nd half: 14-19 73.7% Game: 2-30 76.7% Deadball Rebounds

Officials: Lee Cassell, Ray Styons, Tim Comer Technical fouls: Georgia Tech-Alvarado, Jose. Florida State-Savoy, PJ. Attendance: 10181

Score by periods	1st	2nd	Total
Georgia Tech	27	22	49
Florida State	33	26	59

Last FG - GT 2nd-04:23, FS 2nd-05:45. Largest lead - GT by 6 1st-13:53, FS by 12 2nd-17:44. GT led for 07:23. FS led for 27:51. Game was tied for 04:46.

Off 2nd Fast T/O Chance Break 10 12 4 13 4 6

Score tied - 5 times. Lead changed - 5 times.

Official Basketball Box Score -- Game Totals -- Final Statistics Clemson vs Georgia Tech 2/6/19 7 p.m. at McCamish Pavilion, Atlanta, Ga.

Clemson 65 • 14-8, 4-5 ACC

		Total	3-Ptr		Rel	ooun	ds .							
##	Player	FG-FGA	FG-FGA	FT-FTA	Off	Def	Tot	PF	TP	Α	TO	Blk	Stl	Min
14	Thomas, Elijah	3-5	0-0	1-2	1	5	6	4	7	2	1	5	1	17
24	Skara, David	5-9	1-3	2-2	0	8	8	0	13	4	0	0	0	35
25	Simms, Aamir	5-9	2-4	1-2	3	2	5	1	13	3	1	2	0	31
02	Reed, Marcquise	9-16	0-4	1-4	0	3	3	0	19	2	3	0	3	37
04	Mitchell, Shelton	3-7	2-4	0-0	0	5	5	0	8	2	3	0	1	33
00	Trapp, Clyde	1-1	1-1	0-0	0	2	2	2	3	2	0	0	1	18
03	Davis, Lyles	0-0	0-0	0-0	0	0	0	0	0	0	0	0	0	1
05	Tyson, Hunter	0-0	0-0	0-0	0	0	0	0	0	1	0	0	0	5
10	Fox, Parker	0-1	0-1	0-0	0	0	0	0	0	0	0	0	0	1
15	Newman Iii, John	0-0	0-0	0-0	0	0	0	1	0	1	1	0	0	5
35	White, Javan	1-7	0-0	0-0	2	2	4	5	2	0	0	0	1	13
55	Jemison, Trey	0-0	0-0	0-0	1	0	1	2	0	0	1	0	0	4
	Team				4	1	5				2			
	Totals	27-55	6-17	5-10	11	28	39	15	65	17	12	7	7	200

Georgia Tech 42 • 11-12, 3-7 ACC

		Total	3-Ptr		Rel	ooun	ıds							
##	Player	FG-FGA	FG-FGA	FT-FTA	Off	Def	Tot	PF	TP	Α	TO	Blk	Stl	Min
12	Moore, Khalid f	0-2	0-1	2-2	0	2	2	2	2	1	1	0	0	17
34	Gueye, Abdoulaye f	3-8	0-0	1-2	2	0	2	4	7	1	0	1	1	22
01	Banks III, James o	3-9	0-0	7-10	2	6	8	2	13	0	3	7	2	31
00	Devoe, Michael g	2-5	2-4	0-0	0	1	1	0	6	1	3	0	0	34
10	Alvarado, Jose g	1-10	1-2	0-0	2	2	4	1	3	4	2	0	2	28
02	Phillips, Shembari	0-0	0-0	0-0	0	0	0	0	0	0	0	0	0	2
03	Cole, Evan	0-2	0-2	0-0	0	1	1	1	0	1	3	0	0	13
04	Alston, Brandon	4-6	1-2	2-2	0	2	2	0	11	0	0	0	0	22
05	Wright, Moses	0-0	0-0	0-0	0	0	0	0	0	0	0	0	0	2
13	Haywood II, Curtis	0-1	0-1	0-0	0	4	4	1	0	0	3	0	1	25
35	Sjolund, Kristian	0-0	0-0	0-0	0	0	0	0	0	0	1	0	0	4
	Team				0	0	0							
	Totals	13-43	4-12	12-16	6	18	24	11	42	8	16	8	6	200

FG % 1st Half: 6-18 33.3% 2nd half: 7-25 28.0% Game: 13-43 30.2% 3FG % 1st Half: 3-5 60.0% 2nd half: 1-7 14.3% Game: 4-12 33.3% FT % 1st Half: 9-12 75.0% 2nd half: 3-4 75.0% Game: 12-16 75.0%

Deadball Rebounds 0

Officials: Brian O'Connell, John Higgins, Doug Sirmons Technical fouls: Clemson-None. Georgia Tech-None. Attendance: 5636

Score by periods	1st	2nd	Total
Clemson	33	32	65
Georgia Tech	24	18	42

Last FG - CU 2nd-01:55, GT 2nd-02:51. Largest lead - CU by 25 2nd-01:55, GT by 3 1st-19:34. CU led for 36:58. GT led for 01:12. Game was tied for 01:50.

Off 2nd Fast T/O Chance Break Bench 14 15 12 5 6 6 7 11 Points Paint CU 30 GT 14

Official Basketball Box Score -- Game Totals -- Final Statistics Georgia Tech vs Notre Dame 02/10/19 6:00 pm at Notre Dame, Ind. (Purcell Pavilion)

Georgia Tech 59 • 11-13, 3-8 ACC

		lotal	3-Ptr		Ret	ooun	ds							
##	Player	FG-FGA	FG-FGA	FT-FTA	Off	Def	Tot	PF	TP	Α	TO	Blk	StI	Min
34	Gueye, Abdoulaye f	4-7	0-0	4-6	1	3	4	3	12	3	4	1	1	26
01	Banks III, James c	4-7	0-0	1-3	5	7	12	4	9	1	4	4	1	33
00	Devoe, Michael g	6-13	4-5	2-2	3	5	8	4	18	6	2	2	1	40
10	Alvarado, Jose g	2-10	1-6	0-0	1	1	2	2	5	1	0	0	2	40
13	Haywood II, Curtis g	0-6	0-6	1-2	0	6	6	0	1	1	0	0	1	20
04	Alston, Brandon	2-4	0-2	0-0	0	0	0	2	4	1	0	0	0	16
12	Moore, Khalid	1-2	0-1	0-0	0	1	1	1	2	0	1	0	0	16
35	Sjolund, Kristian	3-5	2-3	0-0	0	0	0	1	8	0	1	0	1	9
	Team				2	4	6				2			
	Totals	22-54	7-23	8-13	12	27	39	17	59	13	14	7	7	200

FG % 1st Half: 9-23 39.1% 2nd half: 13-31 41.9% Game: 22-54 40.7% 3FG % 1st Half: 4-10 40.0% 2nd half: 3-13 23.1% Game: 7-23 30.4% FT % 1st Half: 3-6 50.0% 2nd half: 5-7 71.4% Game: 8-13 61.5%

Notre Dame 69 • 13-11, 3-8 ACC

		Total	3-Ptr		Rel	ooun	ds							
##	Player	FG-FGA	FG-FGA	FT-FTA	Off	Def	Tot	PF	TP	Α	ТО	Blk	Stl	Min
33	Mooney,John f	4-16	0-4	3-4	6	8	14	0	11	1	1	0	0	34
03	Hubb, Prentiss g	4-7	1-3	4-4	3	2	5	1	13	3	1	0	0	33
05	Harvey,DJ g	5-13	2-5	6-8	5	3	8	4	18	0	1	0	1	32
10	Gibbs,TJ g	5-13	2-8	8-9	1	2	3	2	20	5	1	0	4	38
13	Djogo, Nikola g	1-4	0-3	0-0	0	3	3	0	2	2	0	0	1	23
11	Juwan Durham	0-3	0-0	0-0	1	4	5	4	0	1	1	1	1	11
14	Laszewski, Nate	2-6	1-4	0-0	2	1	3	3	5	0	2	1	1	18
23	Goodwin, Dane	0-2	0-0	0-0	0	2	2	0	0	0	1	0	0	11
	Team				2	0	2							
	Totals	21-64	6-27	21-25	20	25	45	14	69	12	8	2	8	200

FG % 1st Half: 10-34 29.4% 2nd half: 11-30 36.7% Game: 21-64 32.8% 3FG % 1st Half: 3-16 18.8% 2nd half: 3-11 27.3% Game: 21-65 84.0% Game: 3-15 84.0% Deadball Rebounds

Officials: Technical fouls: Georgia Tech-None. Notre Dame-None. Attendance: 8438

Score by periods	1st	2nd	Total
Georgia Tech	25	34	59
Notre Dame	24	45	69

Last FG - GT 2nd-00:07, ND 2nd-00:13. Largest lead - GT by 9 1st-06:58, ND by 13 2nd-01:22. GT led for 18:44. ND led for 17:21. Game was tied for 03:55.

Off 2nd Fast T/O Chance Break 5 7 1 9 20 10

Official Basketball Box Score -- Game Totals -- Final Statistics Georgia Tech vs Virginia Tech 2/13/19 8 p.m. at Cassell Coliseum, Blacksburg, Va.

Georgia Tech 68 • 11-14, 3-9 ACC

Ge	deolgia reciros - 11-14, 3-7 Acc													
		Total	3-Ptr		Reb	ooun	nds							
##	Player	FG-FGA	FG-FGA	FT-FTA	Off	Def	Tot	PF	TP	Α	TO	Blk	Stl	Min
01	Banks III, James c	5-8	0-0	5-6	5	3	8	4	15	3	2	2	0	36
00	Devoe, Michael g	6-11	4-7	6-7	0	5	5	2	22	5	2	1	0	37
04	Alston, Brandon g	1-3	1-1	0-0	1	2	3	0	3	1	2	0	0	19
10	Alvarado, Jose g	2-10	0-6	0-0	0	1	1	2	4	1	0	0	0	31
13	Haywood II, Curtis g	1-3	1-3	0-0	0	1	1	2	3	0	2	0	1	13
05	Wright, Moses	3-9	1-2	0-0	0	2	2	1	7	1	1	0	1	24
12	Moore, Khalid	1-1	1-1	0-0	0	0	0	0	3	3	0	0	0	10
34	Gueye, Abdoulaye	0-0	0-0	0-0	0	0	0	0	0	1	0	0	0	4
35	Sjolund, Kristian	4-8	3-7	0-0	1	5	6	3	11	0	1	1	0	26
	Team				3	2	5				3			
	Totals	23-53	11-27	11-13	10	21	31	14	68	15	13	4	2	200

FG % 1st Half: 11-28 39.3% 2nd half: 12-25 48.0% Game: 23-53 43.4% 3FG % 1st Half: 4-12 33.3% 2nd half: 7-15 46.7% Game: 11-27 40.7% FT % 1st Half: 4-4 100.0 2nd half: 7-9 77.8% Game: 11-13 84.6%

Virginia Tech 76 • 19-5, 8-4 ACC

			Total	3-Ptr		Rel	ooun	ids į							
##	Player		FG-FGA	FG-FGA	FT-FTA	Off	Def	Tot	PF	TP	Α	TO	Blk	Stl	Min
24	Blackshear, Kerry	f	5-10	1-2	5-7	2	2	4	3	16	8	0	0	4	36
42	Outlaw,Ty	f	6-12	6-12	2-3	0	3	3	1	20	1	0	3	1	38
03	Bede, Wabissa	g	1-1	0-0	0-0	0	2	2	4	2	1	2	0	0	19
04	Alexander-Walker, N	g	5-12	3-7	3-3	0	1	1	2	16	7	2	0	2	34
13	Hill, Ahmed	g	4-10	1-6	2-4	0	6	6	1	11	1	2	0	0	36
01	Wilkins, Isaiah		3-6	2-3	1-1	4	2	6	3	9	2	1	0	0	28
14	Horne,PJ		1-2	0-0	0-0	1	0	1	2	2	0	2	0	0	9
	Team					1	2	3							
	Totals		25-53	13-30	13-18	8	18	26	16	76	20	9	3	7	200

FG % 1st Halfr. 9-26 34.6% 2nd halfr. 16-27 59.3% Game. 25-53 47.2% 3FG % 1st Halfr. 5-14 35.7% 2nd halfr. 8-16 50.0% Game. 13-30 43.3% FT % 1st Halfr. 4-7 57.1% 2nd halfr. 9-11 81.8% Game. 13-18 72.2%

Officials: Mike Eades, Ted Valentine, Mike Eades Technical fouls: Georgia Tech-None. Virginia Tech-None. Attendance: 9275

Score by periods	1st	2nd	Total
Georgia Tech	30	38	68
Virginia Tech	27	49	76

Last FG - GT 2nd-00:07, VT 2nd-00:33. Largest lead - GT by 5 2nd-18:22, VT by 12 2nd-01:46. GT led for 07:50. VT led for 30:47. Game was tied for 01:23.

Score tied - 2 times. Lead changed - 4 times.

Official Basketball Box Score -- Game Totals -- Final Statistics Florida State vs Georgia Tech 2/16/19 2 p.m. at McCamish Pavilion, Atlanta, Ga.

Florida State 69 • 20-5, 8-4 ACC

		Total	3-Ptr		Rel	oour	ıds							
##	Player	FG-FGA	FG-FGA	FT-FTA	Off	Def	Tot	PF	TP	Α	TO	Blk	StI	Min
00	Cofer, Phil	3-9	2-4	0-0	0	7	7	0	8	1	0	0	0	26
21	Koumadje, Christ	5-7	0-0	0-2	3	9	12	3	10	1	6	3	0	21
03	Forrest, Trent	0-1	0-0	0-0	0	3	3	0	0	3	0	0	0	20
14	Mann, Terance	2-5	0-0	3-4	2	6	8	1	7	1	0	0	2	22
23	Walker, MJ	4-9	1-6	0-0	0	1	1	3	9	2	3	1	0	19
01	Gray, RaiQuan	0-3	0-1	0-0	1	2	3	1	0	2	1	0	0	12
05	Savoy, PJ	1-6	1-6	0-0	0	0	0	1	3	1	1	0	1	12
11	Nichols, David	3-6	3-5	0-0	0	1	1	2	9	2	0	0	0	18
13	Polite, Anthony	0-1	0-1	0-0	1	0	1	1	0	0	0	0	1	7
15	Lindner, Justin	0-0	0-0	2-2	0	0	0	1	2	1	1	0	1	2
20	Light, Travis	0-1	0-1	0-0	0	0	0	0	0	0	0	0	0	1
24	Vassell, Devin	4-7	2-3	1-2	0	3	3	1	11	1	1	1	2	16
25	Kabengele, Mfiondu	2-5	0-2	4-4	2	4	6	2	8	2	0	1	0	16
31	Wilkes, Wyatt	0-1	0-1	0-0	1	- 1	2	1	0	0	- 1	0	0	5
33	Miles, Will	0-1	0-0	0-0	0	1	1	0	0	0	0	0	0	. 1
35	Prieto, Harrison	1-2	0-0	0-0	0	0	0	0	2	0	0	0	0	2
	Team				0	2	2							
	Totals	25-64	9-30	10-14	10	40	50	17	69	17	14	6	7	200

FG % 1st Half: 12-29 41.4% 2nd half: 13-35 37.1% Game: 25-64 39.1% 3FG % 1st Half: 6-15 40.0% 2nd half: 3-15 20.0% Game: 9-30 30.0% FT % 1st Half: 4-8 50.0% 2nd half: 6-6 10.00 Game: 10-14 71.4%

Georgia Tech 47 • 11-15, 3-10 ACC

		lotal	3-Ptr		Ret	ooun	ds							
##	Player	FG-FGA	FG-FGA	FT-FTA	Off	Def	Tot	PF	TP	Α	TO	Blk	Stl	Min
05	Wright, Moses f	1-4	0-1	0-0	0	- 1	- 1	0	2	0	1	0	0	7
35	Sjolund, Kristian f	3-8	3-7	2-2	0	5	5	3	11	0	1	1	0	28
01	Banks III, James c	1-9	0-0	2-3	1	9	10	3	4	1	1	2	2	32
00	Devoe, Michael g	2-11	1-4	1-2	1	6	7	0	6	1	4	0	1	33
10	Alvarado, Jose g	6-11	3-7	2-2	1	4	5	2	17	3	2	0	2	38
02	Phillips, Shembari	0-3	0-2	0-0	0	0	0	0	0	0	0	0	0	5
04	Alston, Brandon	1-5	0-1	0-0	0	2	2	1	2	2	1	0	0	17
12	Moore, Khalid	0-1	0-0	0-2	0	1	- 1	1	0	2	2	0	1	22
13	Haywood II, Curtis	0-0	0-0	0-0	0	0	0	0	0	0	1	0	0	1
34	Gueye, Abdoulaye	2-7	1-1	0-0	3	3	6	0	5	0	1	0	1	17
	Team				0	- 1	- 1							
	Totals	16-59	8-23	7-11	6	32	38	10	47	9	14	3	7	200

FG % 1st Half: 9-31 29.0% 2nd half: 7-28 25.0% Game: 16-59 27.1% 3FG % 1st Half: 5-13 38.5% 2nd half: 3-10 30.0% Game: 8-23 34.9% FT% 1st Half: 0-1 0.0% 2nd half: 7-10 70.0% Game: 7-11 63.0%

Officials: Jamie Luckie, Earl Walton, James Breeding Technical fouls: Florida State-None. Georgia Tech-Banks III, James. Attendance: 8600

Score by periods	1st	2nd	Total
Florida State	34	35	69
Georgia Tech	23	24	47

Last FG - FS 2nd-00:10, GT 2nd-00:38. Largest lead - FS by 27 2nd-02:11, GT by 1 1st-15:56. FS led for 37:18. GT led for 01:20. Game was tied for 01:22.

Off 2nd Fast T/O Chance Break 9 4 27 4 2 19

Score tied - 1 time. Lead changed - 4 times.

Official Basketball Box Score -- Game Totals -- Final Statistics Pittsburgh vs Georgia Tech 2/20/19 9 p.m. at McCamish Pavilion, Atlanta, Ga.

Pittsburgh 65 • 12-15, 2-12 ACC

			Total	3-Ptr		Rel	boun	ds							
##	Player		FG-FGA	FG-FGA	FT-FTA	Off	Def	Tot	PF	TP	Α	TO	Blk	Stl	Min
15	Chukwuka, Kene	f	1-2	0-0	0-0	2	0	2	3	2	0	0	0	0	18
01	Johnson, Xavier	g	3-10	1-4	7-12	1	1	2	3	14	6	3	0	4	35
02	McGowens, Trey	g	2-5	1-2	4-5	1	4	5	5	9	1	2	0	1	22
05	Toney, Au'Diese	g	1-10	0-1	1-6	4	7	11	1	3	0	1	0	1	19
11	N'Dir, Sidy	g	0-3	0-2	0-2	0	1	1	1	0	4	0	0	1	16
03	Ellison, Malik		2-5	0-0	2-3	1	2	3	1	6	0	1	0	1	18
04	Wilson-Frame, Jared		6-11	5-10	2-2	1	2	3	1	19	0	0	0	0	35
13	Davis, Khameron		0-2	0-1	1-4	1	0	1	3	1	1	0	0	0	15
21	Brown, Terrell		4-9	0-0	3-4	3	2	5	2	11	0	1	1	0	22
	Team					3	0	3							
	Totals		19-57	7-20	20-38	17	19	36	20	65	12	8	1	8	200

FG % 1st Half: 8-26 30.8% 2nd half: 11-31 35.5% Game: 19-57 33.3% 3FG % 1st Half: 2-7 28.6% 2nd half: 5-13 38.5% Game: 7-20 35.0% FT % 1st Half: 9-16 56.3% 2nd half: 11-22 50.0% Game: 20-38 52.6%

Deadball Rebounds

Georgia Tech 73 • 12-15, 4-10 ACC

			Total	3-Ptr		Rel	boun	ds							
##	Player		FG-FGA	FG-FGA	FT-FTA	Off	Def	Tot	PF	TP	Α	TO	Blk	Stl	Min
05	Wright, Moses	f	2-9	0-1	3-4	4	3	7	3	7	2	2	4	0	27
35	Sjolund, Kristian	f	2-7	2-7	3-4	0	0	0	2	9	0	3	0	0	24
01	Banks III, James	С	3-5	0-0	1-2	0	10	10	5	7	2	0	5	0	37
00	Devoe, Michael	g	1-4	1-2	0-0	0	5	5	5	3	2	2	0	0	25
10	Alvarado, Jose	g	9-13	2-5	9-10	2	4	6	2	29	5	1	1	2	40
04	Alston, Brandon		0-0	0-0	0-0	0	0	0	0	0	0	0	0	0	6
12	Moore, Khalid		1-1	0-0	0-0	0	0	0	1	2	0	1	0	0	4
13	Haywood II, Curtis		3-5	2-4	0-0	0	2	2	2	8	1	2	0	2	21
34	Gueye, Abdoulaye		3-4	0-0	2-4	0	3	3	4	8	1	1	2	0	16
	Team					0	1	1				1			
	Totals		24-48	7-19	18-24	6	28	34	24	7.3	13	13	12	4	200

Officials: Lee Cassell, Terry Wymer, Tony Henderson Technical fouls: Pittsburgh-Chukwuka, Kene. Georgia Tech-Gueye, Abdoulaye. Attendance: 4959

Score by periods	1st	2nd	Total
Pittsburgh	27	38	65
Georgia Tech	34	39	73

Last FG - UP 2nd-00: 27, GT 2nd-02: 18. Largest lead - UP by 1 1st-17: 26, GT by 18 1st-07: 54. UP led for 00: 20. GT led for 37: 22. Game was tied for 02: 18.

T/O Chance Break Bench 13 13 12 37 11 9 4 18 Points Paint UP 20 GT 28

Score tied - 1 time. Lead changed - 2 times.

Official Basketball Box Score -- Game Totals -- Final Statistics Georgia Tech vs Miami 2/23/19 2 p.m. at Watsco Center, Coral Gables, Fla.

Georgia Tech 65 • 12-16, 4-11 ACC

			lotai	Total 3-Ptr Rebounds											
##	Player		FG-FGA	FG-FGA	FT-FTA	Off	Def	Tot	PF	TP	Α	TO	Blk	StI	Min
05	Wright, Moses	f	9-13	1-1	0-0	2	3	5	2	19	0	2	1	0	27
35	Sjolund, Kristian	f	2-7	0-4	0-0	0	1	1	1	4	1	0	0	2	22
01	Banks III, James	С	0-1	0-0	0-0	0	4	4	1	0	1	3	2	0	30
00	Devoe, Michael	g	4-12	3-7	2-3	0	0	0	1	13	3	1	0	0	38
10	Alvarado, Jose	g	6-14	2-6	6-9	2	5	7	4	20	4	2	0	2	40
03	Cole, Evan		0-3	0-0	0-0	2	0	2	1	0	1	1	0	1	4
04	Alston, Brandon		1-1	1-1	0-0	0	1	1	3	3	0	2	0	0	11
12	Moore, Khalid		0-0	0-0	0-0	0	0	0	0	0	0	0	0	0	1
13	Haywood II, Curtis		0-2	0-2	0-0	0	4	4	2	0	0	2	0	0	10
34	Gueye, Abdoulaye		3-5	0-0	0-0	1	2	3	3	6	3	1	0	1	17
	Team					6	0	6				2			
	Totals		25-58	7-21	8-12	13	20	33	18	65	13	16	3	6	200
3FC	6 % 1st Half: 2-11 18.2% 2	half: 5	-31 51.6 -10 50.0 -9 55.6	% Gan		25-58 7-21 8-12	33	.1% .3% .7%						Deadball ebounds 2	

Miami 80 • 12-14, 4-10 ACC

			Total	3-Ptr		Rel	ooun	ds							
##	Player		FG-FGA	FG-FGA	FT-FTA	Off	Def	Tot	PF	TP	Α	TO	Blk	StI	Min
15	Ebuka Izundu	С	8-9	0-0	2-2	4	5	9	4	18	0	2	1	1	21
00	Chris Lykes	g	3-10	1-5	4-5	1	1	2	2	11	0	0	0	2	34
01	DJ Vasiljevic	g	7-15	5-11	2-2	2	3	5	3	21	4	2	0	1	32
03	Anthony Lawrence	g	5-9	1-3	5-5	2	8	10	2	16	9	4	0	1	39
05	Zach Johnson	g	1-7	0-0	0-0	1	1	2	3	2	5	0	0	3	32
02	Willie Herenton		0-1	0-1	0-0	0	1	1	1	0	0	0	0	0	2
13	Anthony Mack		2-2	1-1	0-0	1	0	1	1	5	1	2	1	0	14
21	Sam Waardenburg		1-5	1-4	4-5	1	1	2	0	7	1	0	2	2	26
	Team					1	2	3				1			
	Totals		27-58	9-25	17-19	13	22	35	16	80	20	11	4	10	200

FG % 1st Half: 13-26 50.0% 2nd half: 14-32 43.8% Game: 27-58 46.6% 3FG % 1st Half: 5-11 45.5% 2nd half: 4-14 28.6% Game: 9-25 36.0% FT % 1st Half: 8-9 88.9% 2nd half: 9-10 90.0% Game: 17-19 89.5%

Deadball Rebounds

Officials: Les Jones,Tony Chiazza,Brian Dorsey Technical fouls: Georgia Tech-None. Miami-None. Attendance: 6813

Score by periods	1st	2nd	Total
Georgia Tech	23	42	65
Miami	39	41	80

Last FG - GT 2nd-00:56, UM 2nd-00:27. Largest lead - GT None, UM by 20 2nd-04:10. GT led for 00:00. UM led for 39:19. Game was tied for 00:41.

Off 2nd Fast T/O Chance Break Bench 13 9 13 9 14 22 10 12

Score tied - 0 times. Lead changed - 0 times.

Official Basketball Box Score -- Game Totals -- Final Statistics Georgia Tech vs Virginia 2/27/19 7 p.m. at JPJ Arena, Charlottesville, Va.

Georgia Tech 51 • 12-17, 4-12 ACC

			Total	3-Ptr		Reb	ooun	ds .							
##	Player		FG-FGA	FG-FGA	FT-FTA	Off	Def	Tot	PF	TP	Α	TO	Blk	Stl	Min
05	Wright, Moses	f	3-7	0-1	0-2	2	5	7	2	6	1	2	1	2	28
35	Sjolund, Kristian	f	2-5	1-2	0-0	1	2	3	1	5	0	1	0	1	18
01	Banks III, James	С	4-9	0-0	3-3	1	6	7	1	11	0	0	0	0	30
00	Devoe, Michael	g	4-8	2-6	0-0	0	0	0	0	10	1	2	1	0	32
10	Alvarado, Jose	g	5-11	2-4	0-0	0	0	0	3	12	4	0	0	1	37
02	Phillips, Shembari		0-3	0-2	0-0	0	1	1	1	0	0	0	0	0	11
03	Cole, Evan		0-2	0-0	1-2	0	1	1	0	1	0	0	1	0	6
04	Alston, Brandon		0-2	0-1	0-0	0	0	0	1	0	0	1	0	0	7
12	Moore, Khalid		0-1	0-0	0-0	0	0	0	1	0	0	0	0	0	10
13	Haywood II, Curtis		0-2	0-1	0-0	0	0	0	1	0	1	0	0	0	12
34	Gueye, Abdoulaye		3-6	0-0	0-0	1	0	1	2	6	0	1	0	0	9
	Team					1	0	1							
	Totals		21-56	5-17	4-7	6	15	21	13	51	7	7	3	4	200

FG % 1st Half: 9-29 31.0% 2nd half: 12-27 44.4% Game: 21-56 37.5% 3FG % 1st Half: 1-7 14.3% 2nd half: 4-10 40.0% Game: 5-17 29.4% FT % 1st Half: 3-5 6.0% 2nd half: 1-2 50.0% Game: 4-7 57.1%

Deadball Rebounds 1

Virginia 81 • 25-2 13-2 ACC

	g,		-												
			Total	3-Ptr		Rel	ooun	ds							
##	Player		FG-FGA	FG-FGA	FT-FTA	Off	Def	Tot	PF	TP	Α	TO	Blk	Stl	Min
25	Mamadi Diakite	f	3-6	0-0	1-2	2	6	8	1	7	1	0	3	0	23
00	Kihei Clark	g	3-3	2-2	0-0	0	3	3	2	8	6	0	0	0	26
05	Kyle Guy	g	3-9	3-6	2-2	0	2	2	0	11	1	1	0	1	31
11	Ty Jerome	g	8-13	1-2	2-4	1	4	5	0	19	4	1	0	0	26
12	De'Andre Hunter	g	6-10	1-4	5-5	1	3	4	2	18	3	2	0	0	29
01	Francesco Badocchi		0-0	0-0	0-0	0	1	1	0	0	0	0	0	0	3
02	Braxton Key		2-5	2-3	2-4	2	4	6	0	8	1	2	0	2	22
10	Jayden Nixon		0-0	0-0	0-0	0	0	0	0	0	0	0	0	0	2
23	Kody Stattmann		0-0	0-0	0-0	0	1	1	0	0	0	0	0	0	5
24	Marco Anthony		1-3	0-0	0-0	0	2	2	0	2	1	0	0	0	4
30	Jay Huff		4-5	0-0	0-0	2	2	4	2	8	0	1	1	0	17
33	Jack Salt		0-0	0-0	0-0	0	1	1	2	0	0	0	1	0	12
	Team					3	1	4				1			
	Totals		30-54	9-17	12-17	11	30	41	9	81	17	8	5	3	200

FG % 1st Half: 16-30 53.3% 2nd half: 14-24 58.3% Game: 30-54 55.6% 3FG % 1st Half: 6-11 54.5% 2nd half: 3-6 50.0% Game: 17-7 52.9% FT% 1st Half: 3-3 10.00 2nd half: 9-14 64.3% Game: 12-17 70.6%

Officials: Bill Covington Jr., Jeff Clark, Doug Shows Technical fouls: Georgia Tech-None. Virginia-None. Attendance: 14094

Score by periods	1st	2nd	Total
Georgia Tech	22	29	51
Virginia	41	40	81

Last FG - GT 2nd-03:15, VA 2nd-01:07. Largest lead - GT by 4 1st-14:56, VA by 30 2nd-01:07. GT led for 03:29. VA led for 35:45. Game was tied for 00:19.

	In	Off	2nd	Fast	
Points	Paint	T/O	Chance	Break	Bench
GT	26	9	2	4	7
VA	42	15	12	3	18

Score tied - 1 time. Lead changed - 6 times.

Official Basketball Box Score -- Game Totals -- Final Statistics Boston College vs Georgia Tech 3/3/19 6 p.m. at McCamish Pavilion, Atlanta, Ga.

Boston College 78 • 14-14, 5-11 ACC

			Total	3-Ptr		Rel	oour	ıds							
##	Player		FG-FGA	FG-FGA	FT-FTA	Off	Def	Tot	PF	TP	Α	TO	Blk	Stl	Min
21	Nik Popovic	f	10-15	0-1	4-5	5	4	9	4	24	3	1	1	3	37
41	Steffon Mitchell	f	2-3	0-1	4-5	5	5	10	4	8	7	1	1	0	35
00	Ky Bowman	g	5-14	1-5	2-2	1	5	6	2	13	4	1	2	1	45
03	Jared Hamilton	g	4-10	0-1	1-2	1	2	3	4	9	0	1	1	1	34
25	Jordan Chatman	g	7-16	1-5	0-0	1	2	3	0	15	2	2	0	0	42
01	Jairus Hamilton		1-1	0-0	0-0	0	2	2	3	2	3	0	1	0	11
04	Chris Herren Jr.		1-4	1-4	0-0	0	0	0	0	3	1	0	0	0	14
12	Johncarlos Reyes		2-3	0-0	0-1	0	1	1	1	4	0	0	0	0	7
	Team					1	2	3				2			
	Totals		32-66	3-17	11-15	14	23	37	18	78	20	8	6	5	225
3FG	6 % 1st Half: 1-7 14.3% 2	nc	half: 2	-31 48.4 -9 22.2 -7 71.4	% OT:	3-7 0-1 2-4		2.99 0.09 0.09	6 (Same: Same: Same:	3-1	7 '	48.59 17.69 73.39	6 F	Deadball tebounds 1

Georgia Tech 81 • 13-17, 5-12 ACC

		Total	3-Ptr		Rel	ooun	ds							
##	Player	FG-FGA	FG-FGA	FT-FTA	Off	Def	Tot	PF	TP	Α	TO	Blk	StI	Min
05	Wright, Moses f	5-9	0-1	0-1	3	1	4	1	10	0	3	0	0	21
01	Banks III, James c	8-9	0-0	2-2	3	6	9	5	18	2	2	1	0	37
00	Devoe, Michael g	8-17	4-9	0-0	2	1	3	0	20	4	0	1	1	45
10	Alvarado, Jose g	6-14	3-6	6-10	3	2	5	4	21	4	1	0	2	44
13	Haywood II, Curtis g	1-5	1-5	0-0	0	7	7	4	3	6	2	0	1	38
12	Moore, Khalid	0-2	0-2	3-6	0	3	3	1	3	3	0	0	0	19
34	Gueye, Abdoulaye	3-5	0-2	0-1	1	2	3	3	6	0	1	1	0	21
	Team				0	1	1							
	Totals	31-61	8-25	11-20	12	23	35	18	81	19	9	3	4	225

FG % 1st Half: 15-30 50.0% 2nd half: 13-27 48.1% OT: 3-4 75.0% Game: 31-61 50.8% Deadball 3FG % 1st Half: 4-14 28.6% 2nd half: 3-9 33.3% OT: 1-2 50.0% Game: 8-25 32.0% Rebounds FT % 1st Half: 6-8 75.0% 2nd half: 1-3 33.3% OT: 4-9 44.4% Game: 11-20 55.0% 4

Officials: Ron Groover, Clarence Armstrong, Jeffrey Anderson Technical fouls: Boston College-None. Georgia Tech-None. Attendance: 6285

Score by periods	1st	2nd	ОТ	Total
Boston College	33	37	8	78
Georgia Tech	40	30	11	81

Last FG - BC OT-00:16, GT OT-01:19. Largest lead - BC by 8 1st-11:32, GT by 9 2nd-19:25. BC led for 13:05. GT led for 26:35. Game was tied for 05:20.

	In	Off	2nd	Fast		
Points	Paint	T/O	Chance	Break	Bench	
BC	48	14	16	4	9	
GT	44	7	19	10	9	

Score tied - 7 times. Lead changed - 7 times.



ROSTER AT-A-GLANCE

	1ER	

No.	Name	Pos.	Ht.	Wt.	CI.	Ехр.	Hometown (High School/College)
0	Michael Devoe	G	6-4	188	Fr.	HS	Orlando, Fla. (Montverde Academy)
1	James Banks III	F	6-9	243	Jr.	TR	Decatur, Ga. (La Lumiere School, LaPorte, Ind.]/Texas)
2	Shembari Phillips	G	6-3	202	Jr.	TR	Atlanta, Ga. (Wheeler HS/Tennessee)
3	Evan Cole	F	6-9	217	So.	1VL	Cumming, Ga. (South Forsyth HS)
4	Brandon Alston	G	6-5	203	r-Sr.*	1VL	Vienna, Va. (Herndon HS/Lehigh)
5	Moses Wright	F	6-9	221	So.	1VL	Raleigh, N.C. (William G. Enloe HS)
10	Jose Alvarado	G	6-0	176	So.	1VL	Brooklyn, N.Y. (Christ the King HS)
11	Evan Jester	F	6-6	191	So	1VL	Fayetteville, Ga. (Sandy Creek HS)
12	Khalid Moore	F	6-6	200	Fr.	HS	Briarwood, N.Y. (Archbishop Molloy HS)
13	Curtis Haywood II	G	6-5	202	So.	1VL	Oklahoma City, Okla. (Mustang HS/Brewster Academy, N.H.)
24	Sylvester Ogbonda	F	6-10	237	r-Jr.	2VL	Port Harcourt, Nigeria (National Christian Academy, Fort Washington, Md.)
34	Abdoulaye Gueye	F	6-9	217	r-Sr.	3VL	Dakar, Senegal (Central Park Christian/Birmingham, Ala.)
35	Kristian Sjolund	F	6-7	200	Fr.	HS	Kongsberg, Norway (Obra D. Tompkins HS)
45	Shaheed Medlock	G	6-5	196	Jr.	1VL	Waycross, Ga. (Ware County)
55	Malachi Rice	G	6-0	186	So.	1VL	Indianapolis, Ind. (Brebeuf Jesuit Preparatory School)

ALPHABETICAL

No.	Name	Pos.	Ht.	Wt.	CI.	Ехр.	Hometown (High School/College)
4	Brandon Alston	G	6-5	203	r-Sr.*	1VL	Vienna, Va. (Herndon HS/Lehigh)
10	Jose Alvarado	G	6-0	176	So.	1VL	Brooklyn, N.Y. (Christ the King HS)
1	James Banks III	F	6-9	243	Jr.	TR	Decatur, Ga. (La Lumiere School, LaPorte, Ind.]/Texas)
3	Evan Cole	F	6-9	217	So.	1VL	Cumming, Ga. (South Forsyth HS)
0	Michael Devoe	G	6-4	188	Fr.	HS	Orlando, Fla. (Montverde Academy)
34	Abdoulaye Gueye	F	6-9	217	r-Sr.	3VL	Dakar, Senegal (Central Park Christian-Birmingham, Ala.)
13	Curtis Haywood II	G	6-5	202	So.	1VL	Oklahoma City, Okla. (Mustang HS/Brewster Academy, N.H.)
11	Evan Jester	F	6-6	191	So.	1VL	Fayetteville, Ga. (Sandy Creek HS)
45	Shaheed Medlock	G	6-5	196	Jr.	1VL	Waycross, Ga. (Ware County)
12	Khalid Moore	F	6-6	200	Fr.	HS	Briarwood, N.Y. (Archbishop Molloy HS)
24	Sylvester Ogbonda	F	6-10	237	r-Jr.	2VL	Port Harcourt, Nigeria (National Christian Academy, Fort Washington, Md.)
2	Shembari Phillips	G	6-3	202	Jr.	TR	Atlanta, Ga. (Wheeler HS/Tennessee)
55	Malachi Rice	G	6-0	186	So.	1VL	Indianapolis, Ind. (Brebeuf Jesuit Preparatory School)
35	Kristian Sjolund	F	6-7	200	Fr.	HS	Kongsberg, Norway (Obra D. Tompkins HS)
5	Moses Wright	F	6-9	221	So.	1VL	Raleigh, N.C. (William G. Enloe HS)

*graduate student

Head Coach: Josh Pastner (Arizona, 1997), 3rd season

Assistant Coaches:

Eric Reveno (Stanford, 1989), 3rd season Julian Swartz (Carroll College, 2005), 3rd season Anthony Wilkins (Kent State, 2013), 1st season

Director of Operations: Tyler Benson (St. Bonaventure, 2009), 3rd season

Director of Player Personnel: Mario West (Georgia Tech, 2007), 3rd season

Director of Scouting: Hayden Sheridan (Arizona, 2016), 1st season **Athletic Trainer:** Richard Stewart (Salisbury, 2005), 12th season

Player Development Coach: Dan Taylor (Franklin Pierce, 2002), 3rd season

Pronunciations

i i oli ali ola li oli o	
Jose Alvarado	AL-vuh-ROD-oh
Abdoulaye Gueye	ahb-doo-LYE gay
Khalid Moore	kuh-LEED
Sylvester Ogbonda	oh-BOND-uh
Shembari Phillips	shem-BAR-ee
Eric Reveno	REV-uh-no
Malachi Rice	MAL-uh-ky
Kristian Sjolund	SH0-lund

BY CLASS

Freshmen: Michael Devoe, Khalid Moore, Kristian Sjolund

Sophomores: Jose Alvarado, Evan Cole, Curtis Haywood II, Evan Jester, Malachi Rice, Moses Wright

Juniors: James Banks (transfer), Shaheed Medlock, Sylvester Ogbonda (r), Shembari Phillins

Seniors: Brandon Alston (grad.), Abdoulaye

Gueye (r)

BY STATE/COUNTRY

Florida: Michael Devoe

Georgia: James Banks, Evan Cole, Evan

Jester, Shaheed Medlock, Shembari Phillips
Indiana: Malachi Rice

New York: Jose Alvarado, Khalid Moore
Nigeria: Sylvester Ogbonda
North Carolina: Moses Wright

Norway: Kristian Sjolund
Oklahoma: Curtis Haywood II
Senegal: Abdoulaye Gueye

Norway: Kristian Sjolund Virginia: Brandon Alston

BY BIRTHDATE

January 11, 1996	Sylvester Ogbonda
January 16, 1998	James Banks III
March 5, 1999	Evan Jester
March 6, 1999	Malachi Rice
March 21, 1997	Shembari Phillips
April 12, 1998	Jose Alvarado
May 10, 1995	Brandon Alston
May 11, 1999	Evan Cole
July 29, 2000	Khalid Moore
September 10, 1999	Kristian Sjolund
September 24, 1997	Curtis Haywood II
October 13, 1997	Shaheed Medlock
November 24, 1994	Abdoulaye Gueye
December 17, 1999	Michael Devoe
December 23, 1998	Moses Wright

BY MAJOR

Economics: Brandon Alston (Masters), Malachi

Business Administration: Evan Cole, Michael Devoe, Abdoulaye Gueye, Curtis Haywood II, Evan Jester, Sylvester Ogbonda, Moses Wright

Computer Science: Shaheed Medlock History, Science & Technology: Shembari

Industrial Design: Kristian Sjolund
Literature Media & Communication

Literature, Media & Communication: Jose Alvarado

<u>Undecided Engineering: Khalid Moore</u> Psychology: Justin Moore

BY HEIGHT

6-0	Jose Alvarado, Malachi Rice
6-3	Shembari Phillips
6-4	Michael Devoe
6-5	Brandon Alston, Curtis Haywood II, Shaheed Medlock
6-6	Evan Jester, Khalid Moore
6-7	Kristian Sjolund
6-8	James Banks
6-9	Evan Cole, Abdoulaye Gueye, Moses Wright
6-10	Sylvester Ogbonda





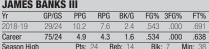
BROADCAST MEDIA CHEAT SHEET



MICHAEL DEVOE


Yr	GP/GS	PPG	RPG	APG	FG%	3FG%	FT%
2018-19	30/21	9.8	3.4	2.4	.403	.392	.708
Career	30/21	9.8	3.4	2.4	.403	.392	.708
Season Hig	h	Pts:	22 F	Reb: 8	Ast:	6 M	lin: 45
Career High	1	Pts:	22 F	Reb: 8	Ast	6 M	in: 45




















Z	





















Yr	GP/GS	PPG	RPG	APG	FG%	3FG%	FT%
2018-19	30/21	9.8	3.4	2.4	.403	.392	.708
Career	30/21	9.8	3.4	2.4	.403	.392	.708
Season High	h	Pts:	22 I	Reb: 8	Ast:	6 N	lin: 45
Career High	l	Pts:	22 I	Reb: 8	Ast:	: 6 N	lin: 45

JAMES BANKS III

TI .	GP/G5	PPG	RPG	br/u	FG%	3FU%	F1%
2018-19	29/24	10.2	7.6	2.4	.543	.000	.691
Career	75/24	4.9	4.3	1.6	.534	.000	.638
Season High		Pts:	24 R e	b : 14	Blk:	7 M	lin: 38
Career High		Pts:	24 R e	b: 14	Blk:	7 M	lin: 38

oodoon ingii					, 101		
Career High		Pts:	23	Reb: 7	Ast	: 7 N	/lin: 38
EVAN COLE Yr GP/GS PP							
	GP/GS	PPG	RPG	APG	FG%	3FG%	FT%
2018-19	18/3	4.1	2.5	0.6	.433	.200	.692

Season High	Pts:	16	Reb: 5	Ast:	2 Min: 3					
Career High	Pts:	16	Reb: 10	Ast:	2 Min: 3					
BRANDON ALSTON										
DNANUUI	N ALSTUN									

Yr	GP/GS	PPG	RPG	APG	FG%	3FG%	FT%
2018-19	24/5	7.5	1.8	1.0	.461	.389	.837
Career	117/35	6.1	1.8	1.1	.419	.364	.748
Season Hig	h	Pts: 2	20 F	Reb: 6	Ast	: 5 N	1in: 38
Career High	ı	Pts: 2	20 F	Reb: 6	Ast	:5 N	1in: 38



JOSE ALVARADO									
Yr	GP/GS	PPG	RPG	APG	FG%	3FG%	FT%		
2018-19	29/28	12.8	3.8	3.3	.397	.295	.755		
Career	54/53	12.5	3.8	3.2	.418	.327	.776		
Season High	h	Pts:	29 F	Reb: 9	Ast	: 7 M	lin: 40		
Carpor High	1	Pte-	20 1	Rah· Ω	Δet	· 7 M	in: 45		

KHALID MOORE									
Yr	GP/GS	PPG	RPG	APG	FG%	3FG%	FT%		
2018-19	29/8	3.8	1.4	1.1	.478	.333	.696		
Career	29/8	3.8	1.4	1.1	.478	.333	.696		
Season High		Pts:	14 F	Reb: 4	Ast	: 3 M	lin: 34		
Career High		Pts:	14 F	Reb: 4	Ast	: 3 M	lin: 34		

CURTIS HAYWOOD II									
Yr	GP/GS	PPG	RPG	APG	FG%	3FG%	FT%		
2018-19	29/19	5.6	2.7	2.0	.357	.276	.760		
Career	44/26	5.5	2.8	2.1	.365	.302	.791		
Season High		Pts:	18 F	Reb: 7	Ast	7 N	lin: 38		
Career High	h	Pts:	18 F	Reh: 8	Ast	- 7 N	lin: 38		

SYLVESTER OGBONDA GP/GS PPG RPG BK/G FG% 3FG% FT% Career 1.1 0.3 440 .000 .586 Season High Pts: 7 Reb: 9 Blk· 2 Min: 23 Career High Reh: 9 Blk: 3 Min: 23 Pts: 8

ABDOULAYE GUEYE GP/GS PPG RPG BK/G FG% 3FG% FT% 60 Career 87/39 3.4 .568 4.6 0.9 .167 .483 Reb: 8 Blk: 3 Min: 37 Season High Pts: 16 Career High Pts: 16 Reb: 9 Blk: 5 Min: 39

KRISTIAN SJOLUND GP/GS PPG RPG APG FG% 3FG% FT% 3/0 1.2 0.2 346 .317 .800 Season High Pts: 1 Ast:

Freshman • Guard • 6-4 • 188 • Orlando, Fla./Montverde Academy

- 14 double-digit scoring games this season, 2nd on team in assists and steals, 32 3s vs. ACC most on team
- 10.8 ppg, 44.4% 3pt, 3.7 rpg, 2.5 apg in ACC games; 22 pts at VT, 20 vs. BC
- Started Tech's last 21 games (1st start Dec. 19 at Arkansas)
- Last 3 games: 14.3 ppg, 2.7 apg, 43.2% FG, 9-22 3pt FG

Junior • Forward/Center • 6-9 • 243 • Decatur, Ga./Texas

- Started Tech's last 24 games, Tech's No. 2 scorer, top rebounder and shot-blocker
- Double-doubles in 6 games ... Vs. ACC: 11.0 ppg, 6.9 rpg, 52.5% FG, 2.4 blk/g (#2 in ACC)
- Last 2 games: 29 points, 16 rebounds, 12-18 FG, 5-5 FT
- 7-foot, 5.35-inch wingspan; 9-foot, 3.5-inch reach; Transfer from Texas, granted immediately eligibility on Nov. 13

Junior • Guard • 6-3 • 243 • Atlanta, Ga./Tennessee

- Started first 6 games this season, has hit 32.6 percent from the floor, 4-22 on 3s; 55 mins last 10 games
- · Scored 10 points with 4 assists in his Tech debut vs. Lamar
- Missed ND, VT games with the flu
- Part-time starter in 2 seasons at Tennessee (64 games, 24 starts); attended Wheeler HS in Marietta, Ga.

Sophomore • Forward • 6-9 • 217 • Cumming, Ga./South Forsyth HS

- Missed 7 games recovering from sprained left ankle suffered in Tennessee game, returned vs. KSU 12/28
- Averaged 5.3 ppg, 3.0 rpg, 25-47 FG in 12 games before missing 3 with the flu
- In ACC games: 12.5 mpg in 12 games, 3.2 ppg, 2.6 rpg
- Stepmom is in Georgia Tech Sports Hall of Fame softball pitcher Jessica Sallinger Cole

Senior (Grad.) • Guard • 6-5 • 203 • Vienna Va./Lehigh

- Double figures in 9 games this season ... 4.4 ppg, 42.1% FG in ACC games
- Made his last 12 FT, 22-of-23 dating back to Dec. 1 vs St. John's (no FT last 4 games)
- · Started 19 games last season, 6 double-figure games
- His 716 career points are most of any current Tech player

Sophomore • Forward • 6-9 • 221 • Raleigh, N.C./William G. Enloe HS

- Started 19 games at big forward spot, 8 starts vs. ACC this season; 5.3 ppg, 3.3 rpg, 44.9% FG vs. ACC
- Has 5 double-digit scoring games, 2 in last 3 games (11.7 ppg, 17-29 FG, 5.3 rpg)
- "Stretch-4" who started 9 games, including last 4, last season
- Has 6-foot-11 wingspan, gained four inches and 40 pounds after sophomore year of high school

Sophomore • Guard • 6-0 • 174 • Brooklyn, N.Y./Christ the King HS

- · Leads Tech in scoring, assists, steals (7th in ACC in steals)
- 12.6 ppg, 3.8 rpg, 3.6 apg, 37.3% FG, 32.9% 3pt, 76.6% FT vs. ACC
- Last 5 games: 19.8 ppg, 50.7% FG, 12-28 3pt FG, 20 assists, 9 steals
- Ironman guard who ranks 6th in ACC in average minutes vs. ACC teams (36.0)

Freshman • Forward • 6-6 • 200 • Briarwood, N.Y./Archbishop Molloy HS

- Played in every ACC game, 14.6 mpg; started 8 games overall
- 10 pts, 3 reb, 3 ast, 34 mins in 1st career start at Arkansas, career-high 14 points vs. FAMU
- Has hit 47.8% of his FG tries (48.3% in ACC games), 5-of-15 3pt FG
- Attended alma mater of legendary Tech guard Kenny Anderson, played on same AAU team as Jose Alvarado

Sophomore • Guard • 6-5 • 202 • Oklahoma City, Okla./Brewster Academy

- . Third on team in assists, 27.6% on 3s (116 3-pt attempts, 2nd most on team)
- 3.7 ppg, 19.3% 3pt FG in ACC games ... 5-for-44 3pt last 13 games (2-4 vs. Pitt), 8-18 in 4 games before
- · Scored 15 (6-10 FG) with career-high 7 assists at Syracuse
- . Missed last 11 games last season with stress reaction in right leg, had surgery post-season

Junior-R • Center • 6-10 • 237 • Port Harcourt, Nigeria/National Christian Academy

- Played 23 minutes vs. Lamar, set career highs with 7 points, 9 rebounds (18 minutes in 4 games)
- Tripled his total minutes (63 to 21) over last season ... 11 minutes in 2 games w/ Gueye out
- Played in just 32 games in two seasons (4.4 mpg) as a backup to Ben Lammers
- Minutes have diminished since Banks became eligible (20 total in 3 games)

Senior-R • Forward • 6-9 • 217 • Dakar, Senegal/Central Park Christian

- Long wiry player who can play the "4" or the "5" positions, distruptive on defense and boards, improved passer
- Started 13 games this season, including seven straight before VT, off bench last 6
- Double figures in 7 ACC games 8.7 ppg, 3.7 rpg, 51.9% FG, 12 ast, 14 blk, 10 steals
- Matched career high with 16 pts against Kennesaw State (7-7 FG)

Freshman • Forward • 6-7 • 200 • Kongsberg, Norway/Tompkins HS

- · Versatile HS player with international experience, played in 15 games
- Played 127 minutes in 6 games before BC, averaged 8.0 ppg (16-40 FG, 11-30 3pt combined)
- Born in Washington state, grew up on Kongsberg, Norway, played HS ball in Katy, Texas
- Played for Norway in 2015 FIBA U16 Championships, 2017 U18 Nordic Championship

GAME NOTES

RADIO/TV ROSTER



Brandon AlstonG • 6-5 • Sr. (Grad.)



Jose Alvarado G • 6-0 • So.



James Banks III G • 6-9 • Jr.



Evan ColeF • 6-9 • So.



Michael Devoe G • 6-4 • Fr.



Abdoulaye GueyeF • 6-9 • r-Sr.





Curtis Haywood II G • 6-5 • So.



Evan Jester F • 6-6 • So.



Shaheed Medlock G • 6-5 • Jr.



Khalid MooreF • 6-6 • Fr.



Sylvester OgbondaF • 6-10 • r-Jr.



Shembari PhillipsG • 6-3 • r-Jr.



Malachi RiceG • 6-0 • So.



Kristian Sjolund G • 6-7 • Fr.



Moses WrightF • 6-9 • So.



Josh Pastner Head Coach



Eric Reveno Assistant Coach



Julian SwartzAssistant Coach



Anthony Wilkins Assistant Coach



Tyler BensonDirector of Operations



Mario West
Director of Player Personnel



Hayden Sheridan Video Coordinator