

# **GEORGIA TECH BASKETBALL 2018-19**

ACC Champions 1985, 1990, 1993 • Final Four 1990, 2004 • 16 NGAA Tournament appearances

# 2018-19 Schedule/Results

4	/10-19 Julicuale/1163	uito
N3	FLORIDA TECH (exhibition)	W, 87-36
N9	LAMAR	W, 88-69
N13	at Tennessee (5/6)	L, 53-66
N16	EAST CAROLINA	W, 79-54
N21	UT RIO GRANDE VALLEY	W, 72-44
N23	PRAIRIE VIEW A&M	W, 65-54
N28	at Northwestern+	L, 61-67
D1	vs. St. John's [Miami, Fla.]# (rv)	L, 73-76
D9	FLORIDA A&M	W, 73-40
D17	GARDNER-WEBB	L, 69-79
D19	at Arkansas	W, 69-65
D22	GEORGIA	L, 59-70
D28	KENNESAW STATE	W, 87-57
J2	USC UPSTATE	W, 79-63
J5	WAKE FOREST	W, 92-79
J9	VIRGINIA TECH (9/7)	L, 49-52
J12	at Syracuse	W, 73-59
J16	at Clemson	L, 60-72
J19	LOUISVILLE (rv)	L, 51-79
J22	NOTRE DAME	W, 63-61
J26	at Duke (2/2)	L, 53-66
J29	NORTH CAROLINA (9/10)	L, 54-77
F2	at Florida State (25/rv)	12 p.m.
F6	CLEMSON	7 p.m.
F10	at Notre Dame	6 p.m.
F13	at Virginia Tech (12/11)	8 p.m.
F16	FLORIDA STATE (25/rv)	2 p.m.
F20	PITTSBURGH	9 p.m.
F23	at Miami	2 p.m.
F27	at Virginia (3/3)	7 p.m.
M3_	BOSTON COLLEGE	6 p.m.
M6_	at NC State (23/22)	9 p.m.
M12	ACC Tournament (Charlotte, N.C.)	
	Big Ten Challenge; #Hoophall Miami Invitational (Mia es Eastem; home games in ALL CAPS	ımi, Fla.)
	A) - rankings in AP/coaches polls at time of game,	
	rankings for upcoming games (rv=receiving votes)	

# TELEVISION: RSN

Play-by-play	Wes Durham
Analyst	Cory Alexander

# **RADIO: Georgia Tech IMG Sports Network**

Play-by-play	Andy Demetra
Analyst	Randy Waters
Engineer	Miller Pope
In Atlanta	680 AM, 93.7 FM
Satellite	XM 381, Internet 972
Online	GT Gameday App, Ramblinwreck.com
Tuneln	buzz.gt/LiveTuneIn

### COMMUNICATIONS

GTMBB	contact	Mike Stamus
Phone	404-894-5446 (ofc)	, 404-218-9723 (cell)
E-mail	mstamus	@athletics.gatech.edu

# **SOCIAL MEDIA: #TogetherWeSwarm**

Official Twitter/in-game updates	@GTMBB
Coach Josh Pastner	@GTJoshPastner
Facebook	gtmensbasketball
Instagram	gtmensbasketball

# **GEORGIA TECH** (11-10, 3-5 ACC) vs. **#25/rv FLORIDA STATE** (15-5, 3-4 ACC)

GAME 22 • February 2, 2019 • 12 p.m. ET • Tucker Center • Tallahassee, Fla.

## **About Saturday's Game**

Georgia Tech opens the month of February and reaches the halfway point of its Atlantic Coast Conference schedule Saturday afternoon when the Yellow Jackets visit No. 25 Florida State for a noon regionally-televised contest at the Donald L. Tucker Center.

Tech (11-10, 3-5 ACC), in its third season under head coach Josh Pastner, enters February having lost four of its last five games, winning only against Notre Dame at home on Jan. 22 in that stretch. The Yellow Jackets are 2-4 on the road this season and 1-2 in conference play, having beaten Syracuse while falling to Clemson and No. 2 Duke.

Florida State (15-5, 3-4 ACC), in its 17th season under head coach Leonard Hamilton, has won its last two games against Clemson and Miami following a 1-4 start in conference play. The Seminoles are 2-1 at home against ACC opponents, having defeated Miami and Clemson around a last-second loss to Duke.

Saturday's game will be broadcast live on the ACC's Regional Sports Network (Fox Sports South in Georgia), and will be streamed live on ACC Network Extra, available through the ESPN app. Radio coverage is provided on the Georgia Tech IMG Sports Network, airing in Atlanta on 680 AM and 93.7 FM the Fan. The Tech broadcast is available on satellite radio (XM ch. 381, internet ch. 972).

Event/Site		Tallahassee, Fla
Venue	Donald L. Tucker	Center (11,500)
Series vs. Florida State	e Florida Sta	ate leads, 40-29
On the road	Florida Sta	ate leads, 21-11
Last meeting F	SU won, 88-77 (1/24/201	8 in Tallahassee)
<b>GEORGIA TEC</b>	H YELLOW JACKE	TS
2018-19 rankings (Al	P/coaches/RPI)	nr / nr / 138
2018-19 record	11-10 (9-5 home, 2-4 av	way, 0-1 neutral)
Head coach	Josh Pastner	(Arizona, 1997)
Career record/at GT	212-118 (10th yr)	/ 45-45 (3rd yr)
Pastner vs. Florida Sta	te	1-1
Next Game	Fel	b. 6 vs. Clemsor
FLORIDA STAT	TE SEMINOLES	
2018-19 rankings (Al	P/coaches/RPI)	25 / rv / 22
2018-19 record	15-5 (9-1 home, 2-3 av	way, 4-1 neutral)
Head coach	Leonard Hamilton (Tennesse	e-Martin, 1971)
Career record/at FSU	520-423 (31st yr) / 3	20-213 (17th yr)
Hamilton vs. Georgia 1	ech 14-9 (14	-8 while at FSU)
Next Game	Fe	b. 5 at Syracuse

ROSTER AT-A-GLANCE (#indicates last game starters)
Brandon Alston
<b>10</b> Jose Alvarado#
James Banks III#
<b>3</b> Evan Cole
Michael Devoe#
<b>34</b> Abdoulaye Gueye# F 6-9213 r-Sr Dakar, Senegal
13 Curtis Haywood II# G 6-5198So Oklahoma City, Okla7.22.6 > 6 double-digit scoring games this season, 31.8% from 3 (9-of-26 last 7 games), 15 pts, 7 ast at Syracuse
<b>1 1</b> Evan Jester
Shaheed Medlock G 6-5 196 Jr Waycross, Ga
<b>12</b> Khalid Moore
Sylvester Ogbonda C 6-10239 r-Jr Port Harcourt, Nigeria
Shembari Phillips
Malachi Rice
Kristian Sjolund
<b>5</b> Moses Wright



<b>Tech Team Statistics</b>						
Category	2018-19	#ACC	*NCAA			
Scoring offense	67.7	15	301			
Scoring defense	64.2	4	27			
Scoring margin	+3.5	10	152			
Field goal pct.	.453	6	151			
Field goal pct. def.	.390	2	11			
3-pt FG pct.	.300	13	331			
3-pt FG made	5.1	15	342			
3-pt FG pct. def.	.278	2	6			
3-pt FG allowed	6.0					
Free throw pct.	.696	15	196			
FT made	14.3	9	131			
Rebound average	34.1	12	260			
Rebound margin	-0.7	13	225			
O-Reb per game	7.9	15	327			
D-Reb per game	26.2	9	119			
Assists per game	14.2	9	130			
Assist/TO ratio	0.9	13	246			
Turnover margin	-0.9	15	240			
Turnovers per game	15.3	15	307			
Turnovers forced	14.4	8	109			
Blocks per game	5.2	3	16			
Steals per game	8.0	2	38			
Personal fouls per game	e 18.4	12	210			
#ACC rankings through games *NCAA rankings (352 teams ra		aman of Ion 1	20			

# **Games Started**

Player	Consec.	2018-19	Career	Conf.	
Brandon Alston	0	4	33	21	
Jose Alvarado	3	19	43	19	
James Banks III	15	15	15	8	
Evan Cole	0	3	10	7	
Michael Devoe	12	12	12	8	
Abdoulaye Gueye	3	10	36	18	
Curtis Haywood II	4	15	22	6	
Khalid Moore	0	7	7	3	
Sylvester Ogbonda	0	0	0	0	
Shembari Phillips	0	6	30	11	
Kristian Sjolund	0	0	0	0	
Moses Wright	0	14	24	7	
*includes starts at previous school  Career ACC includes ACC Tournament starts					

# Non-Conference Breakdown

Team	Conf.	18-19	Conf.	RPI*	Result
Arkansas	SEC	12-8	3-4	79	W, 69-65
East Carolina	AAC	9-11	2-6	261	W, 79-54
Florida A&M	MEAC	8-14	5-2	309	W, 73-40
Gardner-Webb	Big South	13-9	3-4	183	L, 69-79
Georgia	SEC	10-10	1-6	124	L, 59-70
Kennesaw State	A-Sun	4-18	1-6	320	W, 87-57
Lamar	Southland	10-11	3-5	277	W, 88-69
Northwestern	Big Ten	12-9	3-7	85	L, 61-67
Prairie View A&M	SWAC	9-11	7-0	198	W, 65-54
St. John's	Big East	16-5	4-5	40	L, 73-76
Tennessee	SEC	19-1	7-0	5	L, 53-66
USC Upstate	Big South	6-18	1-8	347	W, 79-63
UTRGV	WAC	11-12	3-4	175	W, 72-44
GT strength of schedule rank (overall): 67					

GT strength of schedule rank (non-conference): 229

\*CBSSports.com (2018-19) through games of Jan. 31

+first place in conference standings

#### **Starting Lineup**

- Pulling rank No. 25 Florida State is the third consecutive Associated Press top-25 team the Yellow Jackets have faced, coming on the heels of Tech's losses to No. 2 Duke and No. 9 North Carolina. It is the first instance of three straight games against top-25 teams since the 2016-17 season.
- Bye, bye Florida State is Georgia Tech's second straight opponent to have had its scheduled bye before playing the Yellow Jackets. Miami will have a bye before hosting Tech on Eeb. 23
- Going away After playing five of its first eight ACC games at home, Georgia Tech hits the road for three of its next four, hosting only Clemson in that stretch next Wednesday.
- Old school James Banks III and Abdoulaye Gueye have given Georgia Tech an increasingly reliable frontcourt combination in ACC play. The duo shared the floor for more than 56 minutes in wins over Syracuse and Notre Dame (Gueye was sidelined for games against Clemson and Louisville). They were on the court together for just 16:56 at Duke due to foul trouble, 27:58 against North Carolina.
- The Bank is open In 20 games at Georgia Tech, James Banks III has exceeded his 46-game totals at Texas in every offensive category. His 47 blocks are three short of his total at Texas. Banks has six double-doubles this season for the Jackets, fourth most in the ACC.
- Guard your yard Georgia Tech ranks No. 4 in the ACC in scoring defense (68.1 ppg), No 2 in field goal percentage defense (40.0 pct.) and No. 2 in three-point percentage defense (28.5 pct.) against conference opponents. The Jackets rank No. 2 in steals (8.63 pg) and third in blocked shots (5.13 pg).
- Below average Georgia Tech has faced three of the nation's top 10 teams in offensive efficiency as ranked by KenPom.com Tennessee (2), Duke (3) and Virginia Tech (7) and held them to an average of 61.3 points. Each posted their lowest efficiency rating of the season against the Jackets. North Carolina is No. 12, and the Jackets held the Tar Heels to their fourth-lowest rating of the season.
- Rising up Since its Dec. 22 game against Georgia, in which the Yellow Jackets scored 59 points and shot 32.3 percent from the floor, Georgia Tech has averaged 66.1 points, shot 48 percent from the floor, 30.3 percent from three-point range and assisted on 63.9 percent of its made field goals.
- Tough at home Tech is 14-9 against ACC teams at home under Josh Pastner, 5-5 against top-25 ACC teams.
- Going deep Georgia Tech has deployed eight different starting lineups this season, and 10 Yellow Jackets have started three or more games.
- Longer bench Tech has utilized at least eight players in all of its ACC games to date. Tech's bench has played 34.1 percent of available minutes, No. 87 in the nation according to KenPom.com (national average is 30.7 pct.). Tech reserves are outscoring their opponents 22.6 to 16.2 per game.

#### Series vs. Florida State

- Florida State has won 11 of the last 13 meetings in the series, including an 88-77 victory in Tallahassee in the teams' only regular-season meeting of 2017-18. The Seminoles' win snapped a two-game winning streak for Georgia Tech.
- Tech and FSU have met just once each of the last eight seasons. The teams last met home-and-away in the same regular season in 2009-10.
- Going back to the team's March 6, 2004 meeting, 10 of the 19 games have been decided by four or fewer points.
- Since FSU joined the ACC, Tech is 19-26 against the Seminoles. Florida State won the first six in a row, Tech followed by winning five straight, and is 14-20 against the Seminoles since then.
- In those 45 games, 21 have been decided by four points or less, 32 by fewer than 10 points. One of those games went to double-overtime, which the Yellow Jackets won 111-108 on Feb. 11, 1999 in Tallahassee.

# Series vs. Florida State (29-40)

All Home Games: 17-16	
At McCamish Pavilion: 1-2	
At AMC: 16-14	
At Georgia Dome: 0-1	
In Atlanta: 17-17	
All Road Games: 11-21	
At Tucker Center: 8-14	
As ACC members: 19-26	
In the ACC Tournament: 0-2	
All Neutral Games: 1-3	
As Metro Conference members: 1-3	
Under Whack Hyder: 8-10	
Under Dwane Morrison: 2-4	
Under Bobby Cremins: 8-11	
Under Paul Hewitt: 9-10	
Under Brian Gregory: 1-4	
Under Josh Pastner: 1-1	
Vs. Leonard Hamilton: 9-14 (8-14 at FSU)	
Longest Winning Streak: 5 games (1995-97)	
Longest Losing Streak: 10 games (2007-15)	
Most Points Scored: 111 on 2-11-1999	
Fewest Points Scored: 53 on 2-14-15	
Most Points Allowed: 108 on 2-19-72, 2-11-1999	
Fewest Points Allowed: 55 on 1-19-1963	
Largest Margin of Victory: 31 on 1-30-2002	

#### **Recent Series Results**

Largest Margin of Defeat: 58 on 2-19-1972

nedent deries nesa	1163		
Date GT rank	Opp rank Site		Score
1-23-9218/17	h	L	79-83
2-15-92	23/21a	L	67-80
2-15-9218/17	19/20a	L	77- 96
3-4-93	11/11h	Ī	82- 83
1-29-9421/19	h	Ī	73- 74
3-2-94		Ī	68- 71
1-29-9521/21		W	81- 68
3-2-95		W	69- 67
		W	79- 58
1-27-96			
2-28-96		W	83- 68
1-15-97		W	71- 58
2-9-97	a	L	62- 64
1-18-98		L	67- 70
2-18-98	a	W	72- 59
1-11-99		L	56- 75
2-11-99 (2ot)	a	W	111-108
1-19-00	h	W	65- 62
2-21-00		1	54- 64
3-9-00		Ī	62- 63
1-27-01		W	77- 68
2-28-01		ï	59- 69
1-30-02		W	77- 46
3-2-02		W	86- 78
1-14-03		W	81- 74
		VV I	64- 71
2-15-03		_	
		L	65- 81
3-6-0419/22		W	63- 60
2-2-0525/23		W	64- 61
2-20-05		W	76- 75
2-9-06	a	L	79- 80
1-13-07	h	W	88- 80
2-13-07	a	W	63- 57
12-30-07	h	L	64- 66
2-5-09	a	L	58- 62
3-13-09	22/22n4	L	62- 64
12-20-09 (ot) 22/15	h	L	59- 66
1-24-1019/18		L	66- 68
2-10-11		L	63- 72
2-1-12		Ī	54- 68
2-5-13		ī	54- 56
3-2-14		Ĺ	71- 81
2-14-15		L	53- 57
2-17-16		W	86-80
1.05.17	a		
1-25-17	b/b14	W	78- 56
1-24-18n1-Metro Tournament (Mid-South C	a	L	77- 88
n1-Metro Tournament (Mid-South C Tournament (Riverfront Coliseum, Ci			
(Charlotta IN.C.) Colicoum): p.4. ACC			



# **Just Georgia Tech, please...**

The Georgia Institute of Technology is the official title, but Georgia Tech will work fine, or just Tech (unless you're in Virginia or Texas). We would appreciate it if you would use our name in those ways. Georgia Tech University is incorrect. Thank you.

# **Georgia Tech Quick Facts**

Official Name: Georgia Institute of Technology Location: Atlanta, Ga. Enrollment: 29,000 Founded: 1885 Colors: Old Gold and White Nickname: Yellow Jackets, Ramblin' Wreck Mascot: Buzz (Yellow Jacket) Fight Songs: Ramblin' Wreck, White and Gold Conference: Atlantic Coast (ACC) Home Arena: McCamish Pavilion (capacity 8,600) President: Dr. G.P. "Bud" Peterson Director of Athletics: Todd Stansbury Faculty Rep. for Athletics: Dr. Charles L. Isbell, Jr Head Coach: Josh Pastner (Arizona, 1997) Record at Tech: 45-45 (3rd season) Overall: 212-118 (10th season) ACC Regular Season: 17-26

#### NCAA Tournament: 2-4 Assistant Coaches:

ACC Tournament: 0-2

Eric Reveno (Stanford, 1989), 3rd season Julian Swartz (Carroll College, 2005), 3rd season Anthony Wilkins (Kent State, 2013), 1st season

Dir. of Player Personnel: Mario West (Georgia Tech, 2007) Director of Operations: Tyler Benson (St. Bonaventure, 2009) Director of Scouting: Hayden Sheridan (Arizona, 2016) Player Development Coach: Dan Taylor (Franklin

Athletic Trainer: Richard Stewart (Salisbury, 2005

## **Basketball History**

104th season: 1st game, Feb. 17, 1906 vs. Auburn All-time Record: 1,373-1,236 Winning/Losing/.500 Seasons: 53 / 46 / 4 NCAA Appearances (16): 23-16 record 1960, 1985, 1986, 1987, 1988, 1989, 1990, 1991, 1992, 1993, 1996, 2001, 200<u>4, 2005, 2007, 2010</u> Final Fours (2): 1990, 2004

NIT Appearances (9): 14-9 record

1971, 1984, 1994, 1998, 1999, 2003, 2016, 2017

ACC Championships (3): 1985, 1990, 1993

ACC Regular-Season Titles (2): 1985 (tie), 1996 ACC Regular-Season Record (40th season):

369 (172-140 home, 79-231 road)

ACC Tournament Record: 26-36

SEC Championships (1): 1938 SEC Regular-Season Titles (1): 193

SEC Regular-Season Record (1932-64): 201-207

Metro Conference Regular-Season Record (1975-78): 9-10 Metro Conference Tournament Record: 4-3

Record at McCamish Pavilion: 81-42 (6th season)

Record at Alexander Memorial Coliseum:

556-194 (55 seasons, 1956-2011)

Record at Philips Arena: 7-11

Record at Arena at Gwinnett Center: 4-1 Record at Georgia Dome: 9-5

All-Time Head Coaches: 14

ACC Head Coaches: 5

All-America Selections: 14 (12 players)

Consensus All-Americans: 2

First-Team All-Americans: 5

National Players of the Year: All-ACC Selections: 52 times (31 players)

ACC Players of the Year: 2

ACC Rookies of the Year: 11

ACC Coaches of the Year: 5 (3 coaches)

ACC Tournament MVPs: 3

ACC All-Freshman Team: 15

• Tech is 17-17 against the Seminoles in Atlanta, all but four of those games at Alexander Memorial Coliseum.

• Tech is 8-14 against Seminoles teams led by head coach Leonard Hamilton. Tech is 9-14 against Hamilton overall, with a victory over his Miami team in December of 1997.

- Tech is 11-21 in games played in Tallahassee, including an 8-14 mark at the Donald L. Tucker Civic Center, formerly known as the Tallahassee-Leon County Civic Center.
- Tech and Florida State were both members of the old Metro Conference from 1976-78, and the Seminoles won three of those four meetings.
- Florida State has won both ACC Tournament meetings between the schools, including a 64-62 win at the Georgia Dome in 2009.

## **Last Game - Tech Falls to UNC**

A 30-8 run that spanned both halves was the turning point in Georgia Tech's 77-54 loss to No. 9 North Carolina on Tuesday at McCamish Pavilion.

Georgia Tech trailed 26-21 with less than two minutes to go in the first half but North Carolina (16-4, 6-1 ACC) scored 30 of the game's next 38 points to stretch the lead to 56-29 with 13:25 to go in the ballgame. The deficit swelled to as large as 30 points, thanks in large part to UNC making 48.1 percent of its three-point shots (13-of-27), the highest three-point percentage allowed by Tech this season (prev.: .438 by Clemson on Jan.

Abdoulaye Gueye led the Yellow Jackets with 14 points (two shy of his career high) and a career-high-tying five blocked shots. North Carolina's Cameron Johnson led all scorers with 22 points on 8-of-10 shooting (4-of-6 from three-point range).

# **Following the Trends**

- · Georgia Tech has gone with the starting lineup that it used to win the Syracuse game - Alvarado, Michael Devoe and Curtis Havwood II on the perimeter. Gueve and James Banks III in the frontcourt – for the third straight game and fourth time this season. Tech also used the same lineup against Notre Dame and
- · Devoe, a freshman, has started Tech's last 12 games, having made his first collegiate start at Arkansas. Haywood started his sixth straight game and 15th of the season, while Banks has started the last 14 straight games in the post. Gueye has started 10 games, and Alvarado 19.
- Georgia Tech has used eight different starting lineups this season. No Yellow Jackets has started every game this season, and 10 different players have started three or more
- Tech wore its Gold uniforms at home for the first time this season, supporting the Yellow Jackets' Gold Out night.
- Tech used eight players in the game for 10 or more minutes, and 10 Jackets played altogether. At least eight players have seen significant minutes in all of Tech's games this season, despite a variety of injuries and illnesses.
- Tech suffered its worst shooting performance (35.0 pct.) from the floor since its Dec. 22 loss to Georgia (32.3 pct.) and its worst three-point shooting effort (2-for-16) since the Jan. 19 Louisville game (1-for-10).
- · North Carolina's three-pointers made, attempted and percentage (13-of-27, 48.1 percent) were all season-high yields by the Yellow Jackets, who came into the game No. 2 in the ACC and fourth in the nation in three-point percentage
- Wake Forest (74.4 ppg, scored 79) and Clemson (71.4 ppg, scored 72) remain the only Georgia Tech opponents to exceed their season scoring averages this season this season against the Yellow Jackets this season. Tech had held every other opponent this season under its season scoring average - breakdown by game: Lamar 81.8 (69), Tennessee 85.5 (66), East Carolina 71.1 (54), UTRGV 70.2 (44), Prairie View A&M 69.2 (54), Northwestern 73.5 (67), St. John's 83.5 (76),

# **Last Season vs. Florida State**

# Florida State 88, Georgia Tech 77 Jan. 24, 2018 • Tallahassee, Fla.

Despite 23 points from Jose Alvarado and a careerhigh 16 rebounds from Josh Okogie, Georgia Tech fell to Florida State, 88-77, at the Tucker Center.

Alvarado tied his career-high in points while Okogie also contributed 16 points to join the four Yellow Jackets in double digits. The Seminoles were led by an impressive performance by Terance Mann, who had a game-high 30 points along with five rebounds and five points. Mann's scoring came on 10-of-13 shooting from the floor and 10-of-12 from the free-throw line.

Georgia Tech regained its stride on the boards, outrebounding Florida State 34-26 overall with 14 secondchance points. On the flipside, however, FSU finished with a 44-28 advantage in the paint while shooting 59 percent from the field and 38 percent from downtown.

Abdoulave Gueye recorded 14 points and seven rebounds, while Ben Lammers chipped in 13 points on 5-of-6 shooting.

Mann hit his first seven shots and scored 21 points in the first half, including nine of the Seminoles' final 14 points in the frame as they led 50-36 at halftime. It is the 6-foot-6 junior guard's seventh game with 20 or more points this season and the eighth of his career.

The game was close for the first 14 minutes until Florida State scored six straight points on an Angola 4-point play and a Mann breakaway dunk. The Seminoles were up 68-53 with 9:32 remaining in the second half before the Yellow Jackets scored seven straight to cut it to eight. They would get within 74-67 before FSU went on a 12-1 run to put it out of reach.

#### GEORGIA TECH (10-10, 3-4 ACC)

Player	FG-A	3P-A	FT-A	Reb	PF	Pts	Α	T0	Bk	S	MIN
Gueye*	4-6	0-0	6-7	7	4	14	0	1	0	0	23
Lammers*	5-6	0-0	3-4	2	3	13	0	0	1	1	34
Alston*	3-8	0-2	1-2	1	0	7	1	0	0	1	17
Okogie*	4-13	1-2	7-8	16	3	16	5	4	1	0	36
Alvarado*	8-18	4-9	3-5	1	4	23	1	4	0	2	36
Jackson*	0-4	0-1	2-2	2	1	2	2	5	0	1	26
Cole*	0-1	0-0	0-0	2	1	0	1	1	0	0	5
Haywood II'	0-2	0-2	2-2	1	4	2	1	- 1	1	1	23
Totals	24-58	5-16	24-30	34	20	77	11	16	3	6	200
FG% 1st I	Half: 12	-28 42.	9% 2nd	Half:	12-3	30 40	.0%	Gá	ame:	41.	4%
3FG% 1st I	Half: 1-7	14.3%	5 2nd	Half:	4-9	44.49	6	Gá	ame:	31.	3%
FT% 1st l	Half: 11	-13 84.	6% 2nd	Half:	13-1	7 76	.5%	Gá	ame:	80.	0%

#### FLORIDA STATE (15-5, 4-4 ACC)

Player	FG-A	3P-A	FI-A	Keb	ΡF	Pts	Α	10	BK	S	MIIN
Cofer*	5-8	1-1	1-2	4	0	12	1	1	0	1	33
Koumadje*	2-4	0-0	0-0	4	5	4	0	1	1	0	16
Walker, CJ'	1-7	0-4	0-1	3	2	2	2	1	0	1	31
Angola*	5-10	3-6	6-6	2	4	19	2	0	0	2	32
Mann*	10-13	0-1	10-12	5	2	30	5	5	0	0	36
Forrest	3-4	0-0	0-0	1	3	6	3	2	0	2	15
Obiagu	0-0	0-0	0-0	0	0	0	0	0	2	0	7
Walker, MJ	3-4	1-1	2-2	2	5	9	1	2	0	0	14
Kabengele	2-3	0-0	0-0	1	1	4	0	0	1	1	11
Allen	1-1	0-0	0-0	0	1	2	1	0	0	0	5
Totals	32-54	5-13	19-23	26	23	88	15	12	4	7	200
FG% 1st	Half: 18	-29 62.	1% 2nd	Half:	14-2	25 56	.0%	Gá	ame:	59.	3%
3FG% 1st	Half: 2-6	33.39	6 2nd	Half:	3-7	42.99	6	Gá	ame:	38.	5%
FT% 1st	Half: 12	-14 85.	7% 2nd	Half:	7-9	77.89	6	Gá	ame:	82.	6%

Score by Periods	1st	2nd	Total	
Georgia Tech	36	41	77	
Florida State	50	38	88	

Officials: Bert Smith, Joe DeRosa, James Breeding

Attendance: 9879

Points in the paint-GT 28,FS 44. Points off turnovers-GT 12,FS 24 2nd chance points-GT 14,FS 7. Fast break points-GT 4,FS 10 Largest lead-GT by 3 1st-09:29, FS by 16 2nd-02:1

GT led for 03:26. FS led for 33:13. Game was tied for 03:21



Tech's Record		
	2018-19	CJI
At home	9-5	38-15
On the road	2-4	6-23
At neutral sites	0-1	1-4
Vs. top-10 opponents	0-4	2-9
Vs. top-25 opponents	0-4	5-14
Vs. teams over .500	6-10	25-38
Vs. teams under .500	4-0	17-4
Vs. teams at .500	1-0	2-2
While in the top 25	0-0	0-0
In November	4-2	12-4
In December	3-3	10-11
In January	4-5	13-10
In February	0-0	4-12
In March/April	0-0	6-4
Wearing white uniforms	8-6	37-16
Wearing gold uniforms	2-2	7-17
Wearing navy uniforms	0-2	2-10
Wearing black uniforms	0-0	0-0
0 1 1 1 1 1 5 1 "		
Game is decided by 5 pts./fewer or OT Game is decided by 10/fewer or OT	2-2 2-4	9-11
Leading at the half	8-2	35-10
Trailing at the half	3-8	9-34
Tied at the half	0-0	1-(
Leading with 5:00 to play	10-1	41-0
Trailing with 5:00 to play	1-9	3-4
Tied with 5:00 to play	0-0	0-(
In overtime games	0-0	1-(
After a bye in the ACC schedule	1-0	1-1
Tech scores 100 or more points	0-0	0-(
Tech scores 70 or more points	8-1	30-7
Tech scores fewer than 70 points	3-9	15-38
Opponent scores 100 or more points	0-0	0-1
Opponent scores 70 or more	1-6	7-25
Opponent scores fewer than 70	10-4	40-17
Opponent scores fewer than 50	2-0	3-(
Tech shoots 50 pct. or better	7-0	14-4
Opponent shoots 50 pct. or better	0-2	1-1(
Opponent shoots under 40 pct.	9-3	33-10
Tech has a higher FG% than opponent	10-2	44-9
Tech has a lower FG% than opponent	1-7	1-34
FG percentage is even	0-1	0-2
Took hoo more 2 point ECs	FO	10 (
Tech has more 3-point FGs Tech has fewer 3-point FGs	5-2 6-7	33-27
3-point FGs are even		3-7
3-point ras die even	0-1	3-1
Tech attempts more FT than opponent	7-5	37-15
Tech attempts fewer FT than opponent	3-5	6-25
Free throw attempts are even	1-0	2-4
Tech outrebounds opponent	5-2	24-11
Opponent outrebounds Tech	3-8	16-30
Rebounds are even	3-0	5-(
Tb b f "	7.0	00.44
Tech has fewer turnovers than opponent Tech has more turnovers than opponent	7-2 4-7	22-10
		3-4
Turnovers are even	0-0	
Tech has more assists than turnovers	6-1	29-10
Committing more fouls	3-5	4-24
Committing fewer fouls	8-4	37-10
Fouls are even	0-1	4-7
4/more Jackets score in double figures	7-1	22-12
A Jacket scores 20 or more	2-4	23-2
A Jacket scores 20 or more  A Jacket scores 30 or more	0-0	23-2
A JAUKEL SCULES 30 OF HIGH	U-U	J-(
Scoring more bench points	8-6	23-18
Scoring more bench points Scoring fewer bench points	8-6 3-4	23-18

Florida A&M 63.2 (40), Gardner-Webb 82.9 (79), Arkansas 81.8 (69), Georgia 79.2 (70), Kennesaw State 62.5 (57), USC Upstate 70.9 (63), Virginia Tech 81.1 (52), Syracuse 70.9 (59), Louisville 79.9 (79), Notre Dame 74.7 (61), Duke 88.6 (66), North Carolina 88.1 (77).

- Tech's ACC opponents have attempted 89 more shots from the floor and 86 more three-point field goals than have the Yellow Jackets through eight games. The Jackets have outshot them, percentage-wise, 45.5-40.0 percent from the floor and 28.9-28.5 percent from three-point range. The Jackets have attempted 21 more free throws but have been outshot 74.1-65.4 percent.
- After sharing the floor for less than five minutes during the non-conference season, James Banks and Abdoulaye Gueye have played together for increasingly longer periods in ACC play (3:44 vs. Wake Forest, 6:31 vs. Virginia Tech, 19:24 at Syracuse, 36:56 vs. Notre Dame). Foul trouble limited then to 16:56 together at Duke, but they were on the court together for 27:58 against North Carolina.
- Two fouls in the first half? No problem. Tech ranks No. 1 in the nation, according to KenPom.com, in percentage of first-half minutes that Jackets are on the floor with two fouls (68.5 percent). The national average is 21.2 percent.

#### **Personnel Notes**

- Abdoulaye Gueye has posted five straight double-digit scoring games with a team-high 14 points against North Carolina, matching his career high with seven field goals in 14 attempts from the floor. He scored 11 against Virginia Tech and 10 in a start at Syracuse, missed the next two games (Clemson and Louisville), then returned to score 13 with eight boards against Notre Dame and 14 with eight boards at Duke. The 6-9 senior is Tech's third-leading scorer in ACC games (10.8 ppg over six games) and has hit 49.2 percent shots from the floor. Gueye has taken 42 shots over Tech's last three games, 15 more than Tech's next player.
- Freshman **Michael Devoe** has started 12 straight games and logged eight double-figure scoring games this season. The 6-4 guard has averaged 9.4 points while making 9-of-23 three-point attempts in conference games, has averaged 2.5 assists and taken a team-high 16 steals.
- Jose Alvarado was limited to five points with five assists and four steals against North Carolina before leaving the game in the second half with a sprained right ankle. The sophomore has 14 double-figure scoring games this season and nine in his last 12 games. He averages 12.9 points and 4.1 assists in ACC games, hitting 37.5 percent from three-point range.
- James Banks III, who played 34:35 against North Carolina despite being ill for much of the day and missing shootaround, was held to seven points (3-6 FG) and six rebounds. He averages a team-high 13.1 points and 5.8 rebounds while hitting 56.4 percent of his field goal tries in ACC games.

#### **Pastner's Key Metrics**

- Assists to made field goals: The Jackets have 156 assists on 244 field goals (63.9 percent) in its last eight games.
   The Jackets are at 58.8 percent for the season, 43rd in the nation, and 58.3 percent in ACC games. Tech assisted on 15 of 21 made field goals (71.4 percent) against North Carolina, well above its nightly goal of 60 percent.
- Free throws made to opponents' attempts: Tech is 37-16 under Josh Pastner when attempting more free throws than the opponent. Tech connected on 10-of-13 free throw attempts to North Carolina's 6-of-11 (nightly goal of making more than opponent tries not accomplished).
- Turnovers: Tech has averaged 15.3 turnovers per game this season, 16.4 in ACC games to date (3.5 more per game than opponents). Target each night is 11 or fewer, which Tech has met twice this season (both wins). More telling for Tech

Geo	orgia Tech By the Numbers
1	SEC Championships
1	NCAA Post-Graduate Scholar
1	Naismith Award winner
1 2	Final Four appearances
2	ACC regular-season titles
2	ACC Players of the Year
2	National Freshmen of the Year
2 2 3 3 5 6 6	ACC Championships
3	Years a Member of the Metro Conference
5	First-team All-America players
6	Jersey numbers retired
6	Academic All-Americans
	NCAA Sweet 16 appearances
8 8	Wins over teams ranked No. 1
	NBA lottery picks
12	ACC Rookie of the Year honorees
14	Head coaches in program history
16	NCAA Tournament berths
19	NBA first-round draft picks
25	Total postseason berths (NCAA and NIT)
32	Years a Member of the SEC
39	Years a Member of the ACC
45	Players taken in the NBA Draft
48	Players selected All-ACC

under Josh Pastner is that when Tech has committed fewer turnovers than its opponent, it is 22-13. When it has committed more, it is 20-26.

Weeks ranked in either AP or Coaches Poll

 Guard rebounding: The group of Alvarado, Alston, Devoe, Haywood, Moore and Phillips has combined to take 251 of Tech's 550 defensive rebounds this season (45.6 percent).
 Tech's guards combined for 11 of Tech's 28 defensive rebounds against North Carolina.

# **Build the Wall**

Due to its ability to play both zone and man-to-man and keep opponents off-balance, Georgia Tech has been able to rely on its mixture of defenses to win games over Josh Pastner's first two-plus seasons at Georgia Tech.

This Yellow Jacket team has played it well enough to rank No. 12 in adjusted defensive efficiency (90.8 ppg/100 possessions), and is No. 4 in the ACC and 27th in the NCAA in scoring defense at 64.2 points per game.

- Tech's effective field goal percentage defense (44.1 pct.) ranks No. 9 nationally, according to KenPom.com, and the Jackets are No. 11 in the NCAA rankings in field goal percentage defense (38.5 pct.). Tech ranks 28th in KenPom in effective two-point percentage (45.6) defense.
- The Jackets have also defended the three-point shot better, allowing just 27.8-percent accuracy to rank No. 2 in the ACC and No. 6 nationally. Tech is No. 7 in effective 3-point defense according to KenPom.com.
- Tech has improved markedly in another area takeaways. The Jackets are No. 2 in the ACC and rank 37th nationally in steals (8.0 per game) and are No. 3 and 17, respectively, in blocked shots (5.2 per game).
- Tech's NIT finals team from 2017 ranked No. 6 in adjusted offensive efficiency (91.0 points allowed per 100 possessions) according to KenPom.com. That group ranked fourth in the ACC in scoring defense (66.8 ppg) and No. 1 in FG percentage defense (39.8 pct.).

#### **Assisted Living**

Georgia Tech coach Josh Pastner preached and prodded his Yellow Jackets on ball and player movement and hard

## The Last Time a Jacket...

Scored 30 or more points:

Josh Okogie, 30 vs. Miami, 1/3/18

Led Tech in scoring off the bench:

Evan Cole, 16 vs. USC Upstate, 1/2/19

Grabbed 15 or more rebounds:

Josh Okogie, 16 at Florida State, 1/24/18

Had 10 or more assists:

Josh Heath, 10 vs. NC State, 1/15/17

Had a double-double:

James Banks (24 pts/11 reb) vs. Louisville, 1/19/19

Played 40 minutes in regulation:

Jose Alvarado at Arkansas, 12/19/18

Played every minute of an overtime game:

Jose Alvarado, Ben Lammers (45 minutes/1 OT) at Boston College, 2/4/18

Played every minute of a multiple-OT game:

Matt Harpring (50 minutes/2 OT) vs. North Carolina, 2-8-98

# The Last Time the Jackets...

Scored 100 or more points:

vs. Green Bay (107-77) on 11/19/15

Scored 100 or more points in regulation:

vs. Green Bay (107-77) on 11/19/15

Scored 100 or more points in consecutive games:

vs. Jackson State (100-70) on 11/13/06, Georgia State (103-74) on 11/16/06

Scored 100 or more points twice in one season:

vs. Cornell (116-81), 11/13/15, Green Bay (107-77) on

Allowed 100 or more points:

vs. Duke (110-57 loss) on 1/4/17

Allowed 100 or more points in regulation:

vs. Duke (110-57 loss) on 1/4/1

Shot 60 percent or better:

.603 (47-78) vs. Cornell, 11/13/15

Failed to make a three-point basket:

0-for-12 vs. Virginia, 1/22/15

Did not allow a three-point basket:

0-for-11 vs. Pittsburgh, 3/5/16

Failed to make a free throw:

0-for-6 vs. Duke. 1/7/1 Grabbed 50 or more rebounds:

50 vs. Arkansas, 11/26/

Two players had a double-double: Ben Lammers (12 pts/10 reb), Josh Okogie (14 pts/10 reb)

at Notre Dame, 2/26/17

Two players had 10 or more rebounds:

Ben Lammers (10), Josh Okogie (10) at Notre Dame, 2/26/17

Had 25 or more assists:

29 vs. Kennesaw State, 12/28/18

Blocked 10 or more shots:

10 vs. Bethune-Cookman, 11/19/17

Had 15 or more steals:

15 at Syracuse, 1/12/19

Had fewer than 10 turnovers:

6 at Virginia, 2/21/18

Had five or more players in double-figures in points:

5 players vs. Kennesaw State, 12/22/18

Had no player score 10+ points:

Allowed no player to score 10+ points:

Florida A&M (won 73-40), 12/9/18 Had no player play 30 minutes:

Florida A&M (won 73-40), 12/9/18

Won by 30 or more points:

Kennesaw State (87-57),

Won by 40 or more points:

Kentucky State (98-50), 1/30/10

Won by 50 or more points:

Winston-Salem State (97-46), 1/3/07

Played an overtime game:

at Boston College (lost 80-72), 2/4/18

Defeated a Top 10 team:

#6/8 Florida State (78-56). 1/25/17

Defeated a Top 25 team:

#25 Notre Dame (60-53), 1/10/18

Defeated a Top 10 team on the road:

#7/7 Syracuse (67-62), 3/4/14 Defeated a Top 25 team on the road:

#23/23 Miami (70-50),

Had a game postponed:

Boston College (in Atlanta), 2/12/14 (weather)

Had a game cancelled:

Fordham (in Atlanta), 11/27/10 (weather)

cutting from the first time he got his team on the practice court. His primary measuring stick on how well the Jackets perform offensively is their ratio of assists to made field goals.

Tech is No. 36 so far in 2018-19 at 58.8 percent (58.3 pct. in ACC games), and remains well above the national average (52.1 pct.) in that category. The Jackets did not perform as well in that department in 2017-18, assisting on 54.6 of its made field goals overall, 53.9 against ACC teams, and missing Pastner's 60-percent bar 14 times.

In Pastner's first season, the Yellow Jackets ranked 13th nationally, according to KenPom.com, in highest percentage of assists to made field goals at 62.6 percent, the team's highest rate since the 2000-01 season. Tech's number was 63.2 percent in ACC games. Pastner's nightly goal is 60 percent.

Tech's top assists-to-made field goals ratios: 1987-88 - 68.3; 1988-89 - 65.9; 1986-87 - 65.8; 1992-93 -65.0; 1985-86 - 64.8; 2000-01 - 62.9; 1999-00 - 62.9; 2016-17 - 62.6

### **Building Depth**

Georgia Tech has deployed eight different starting lineups this season, and 10 Yellow Jackets have started three or more games

Tech has deployed at least eight players for significant minutes in all of its games so far, including as many as nine in its ACC games. Tech's bench has played 34.1 percent of available minutes, No. 87 in the nation according to KenPom. com (national average is 30.8 pct.). Last season, Tech ranked No. 210 with 30.1 minutes played by reserves.

In conference play this season, head coach Josh Pastner has relied on a core group for longer durations - Jose Alvarado, James Banks and Michael Devoe all rank among the conference top 17 in average minutes, yet still utilized eight or nine players altogether

## **Jose Can You See**

Point guard Jose Alvarado, recruited to Georgia Tech primarily for his winning attitude and determination, was given the green light by head coach Josh Pastner to handle the position, sink or swim, before his freshman season came to an abrupt end Feb. 11 against Duke. He dislocated his left elbow in a fall, and missed the rest of the season.

The Brooklyn native, the first Tech player from the New York area in nearly 20 years, has developed into the Yellow Jackets general on the floor in his sophomore season, leading the Jackets in scoring (13.1 ppg, 12.9 vs. the ACC), assists (3.4 pg, 4.1 vs. the ACC) and steals (1.9 pg, 2.1 vs. the ACC). He also has hit 37.5 from three-point range and 78.8 percent from the free throw line while taking 4.0 rebounds on average in ACC

He ranks among the ACC's top 10 in free throw percentage, assists and steals.

Alvarado's freshman season was full of promise until it came to an abrupt halt on Feb. 11, when he dislocated his left elbow on a hard fall to the floor trying to contest a breakaway shot from Duke's Javin Delaurier. Until then, he had averaged 12.6 points per game to rank second on the team, 3.9 rebounds and 3.3 assists with an assist/turnover ratio of 77/56. He also shot the ball well, making 45 percent of his shots from the floor, 37.4 percent from three-point distance, and 80.2 percent from the foul line on 80 attempts.

Alvarado has posted 30 double-figure scoring games in his career, seven times scoring 20 or more. And the 6-foot playmaker has averaged 34 minutes per game, with eight complete 40-minute games.

He was not the first Tech point guard to earn the starting job as a freshman and handle it well. He follows such Tech greats at Mark Price, Kenny Anderson, Travis Best, Stephon Marbury, Tony Akins and Jarrett Jack, as well as others who started at the position as freshmen without reaching their lofty accomplishments.

#### **Banking Hours**

The most significant development in the direction of this year's Georgia Tech team may have occured Nov. 13, when the NCAA granted James Banks III immediate eligibility after his transfer from Texas.

Tech received that news while conducting its shootaround for its second game of the season, at Tennesee. Arrangements were made to get Banks to Knoxville (transfers to not make road trips), where he contributed five points and seven rebounds in a 66-53 loss.

The personable 6-9 post player has progressed rapidly since that modest start. He posted his first double-double four games later at Northwestern (12 pts/12 rebs), and made his first start the game after that against St. John's (14 pts/12 rebs).

Since ACC play began, Banks has been Tech's top scorer (13.1 ppg) and rebounder (5.8 rpg) while hitting 56.4 percent of his shots from the floor and 70.8 percent of his free throws.

Defensively, he ranks second in the conference in blocked shots (2.35 per game), and has anchored one of the nation's top defensive teams (11th nationally in defensive efficiency according to Kenpom.com).

He has added two more double-doubles, 24/11 against Louisville and 16/10 against Notre Dame, and has six for the

In 20 games at Tech, Banks has exceeded his 46-game totals at Texas in every offensive category.

# **Out of Africa**

Georgia Tech got a big lift from an unlikely source once ACC play began last season, junior forward Abdoulaye Gueye (pronounced "AB-doo-lie GAY). During the month of January and into February, the Yellow Jackets saw the 6-9 native of

Opponent	Overall	in ACC	Tourney	In McCamish Pavilion	In Opponent Current Venue	Current Streak
Boston College	14-12	10-11	1-3	2-1	3-6	Lost 2
Clemson	63-72	35-49	4-1	3-3	8-39	Lost 4
Duke	23-73	19-61	3-7	0-2	5-36	Lost 12
Florida State	29-40	19-26	0-2	1-2	8-14	Lost 1
Louisville	13-21	0-6		0-3	0-2	Lost 8
Miami	9-13	7-12	0-1	1-3	3-5	Won 1
North Carolina	25-69	23-55	5-4	1-4	4-25	Lost 2
NC State	40-57	32-43	3-3	1-3	4-11	Won 1
Notre Dame	11-8	5-6		5-1	1-6	Won 2
Pittsburgh	8-4	3-4	0-1	2-1	1-2	Won 1
Syracuse	6-5	6-3		2-1	1-3	Won 2
Virginia	40-41	38-40	5-5	2-2	1-7	Lost 4
Virginia Tech	6-19	5-15	1-3	1-4	1-9	Lost 5
Wake Forest	43-40	42-38	0-4	5-0	8-20	Won 2



# **Tech Highs and Lows Under Josh Pastner**

Longest winning streak: 4 games (2016-17, 2017-18) Longest ACC winning streak: 3 games (2017-18)

Longest AcC winning streak: 7 games (2017-18)
Longest ACC losing streak: 7 games (2017-18)
Most points scored in a game: 96 vs. Tusculum, 2/7/17
Most points scored - ACC opponent: 92 vs. Wake Forest,

Fewest points scored in a game: 43 vs. Georgia, 12/20/16
Fewest points scored - ACC opponent: 48 vs. Virginia,

Most points allowed in a game: 110 at Duke, 1/4/17
Most points allowed - ACC opponent: 110 at Duke, 1
Fewest points allowed in a game: 40 vs. Florida A&M,

Fewest points allowed - ACC opponent: 51 vs. Syracuse,

Largest margin of victory: 38 vs. Tusculum (96-58), 2/7/17 Largest margin of victory - ACC opponent: 22 vs. Florida

Largest margin of victory - road game: 15 (69-54) at Pittsburgh, 1/1

Largest margin of victory - ACC road game: 15 (69-54) at

Largest losing margin: 53 (110-57) at Duke, 1/4/17
Largest losing margin - ACC opponent: 53 at Duke, 1/4/17
Most points allowed in a win: 76 at NC State (86-76),

Most points scored in a loss: 81 vs. Wright State, 12/22/17 Fewest points scored in a win: 52 vs. Northwestern (52-51),

Fewest points allowed in a loss: 52 vs. Virginia Tech (52-

Largest deficit overcome to win a game: 15 vs. Boston

Largest 2nd-half deficit overcome to win a game: 9 vs. NC State (17:15), 3/1/18; vs. Prairie View A&M (16:49),

Largest deficit overcome to win a road game: 5 (13:55-

Largest lead given up in a loss: 16 (15:06-2nd half) vs. St.

Largest 2nd-half lead given up in a loss: 16 (15:06-2nd half) vs. St. John's, 12/1/18 **Highest FG pct.**: 59.5 (25-42) at Syracuse, 1/12/19

Highest FG pct. - ACC opponent: 59.5 (25-42) at Syracuse,

Lowest FG pct.: 27.6 (16-58) vs. Tennessee, 11/13/18 Lowest FG pct. - ACC opponent: 34.0 (17-50) vs. Louisville,

Highest 3-pt pct.: 62.5 (10-16) at NC State, 1/15/17 Highest 3-pt pct. - ACC opponent: 62.5 (10-16) at NC State,

Most 3-pt FG: 12 vs. Lamar, 11/9/2018 Most 3-pt FG - ACC opponent: 10 at NC State, 1/15/17 Lowest 3-pt pct.: 10.0 (1-10) vs. Miami, 1/3/18, (1-10) vs. Louisville, 1/19/19

Lowest 3-pt pct. - ACC opponent: 10.0 (1-10) vs. Miami, 1/3/18, (1-10) vs. Louisville, 1/19/19 **Highest FG pct. allowed:** 59.3 (32-54) at Florida State,

Highest FG pct. allowed - ACC opponent: 59.3 (32-54) at

.6 (12-53) vs. UTRGV, 11/21/18 Lowest FG pct. allowed: Lowest FG pct. allowed - ACC opponent: 28.2 (20-71) vs.

Highest 3-pt pct. allowed: 60.0 (12-20) at Louisville, 2/8/18 Highest 3-pt pct. allowed - ACC opponent: 60.0 (12-20) at

Lowest 3-pt pct. allowed: 9.5 (2-21) vs. Duke, 1/26/19 Lowest 3-pt pct. allowed - ACC opponent: 9.5 (2-21) vs.

Highest FT pct.: 95.2 (20-21) vs. Coppin State, 12/27/17 Lowest FT pct.: 38.9 (7-18) at Notre Dame, 12/30/17 Most free throws made: 28 vs. North Carolina, 12/31/16; vs.

Most free throws attempted: 36 vs. Sam Houston State,

Fewest free throws made: 2 at Miami, 2/15/17; at Duke,

Most assists: 29 vs. Kennesaw State, 12/28/18 Fewest assists: 5 at Georgia, 12/19/17; at Tennessee,

Most turnovers: 22 at Syracuse, 1/13/19
Fewest turnovers: 6 vs. North Texas, 11/24/17; Coppin State,

12/27/17; at Virginia, 2/21/18

Most blocked shots: 16 vs. Southern, 11/14/16 (Tech record)

Most steals: 15 vs. North Carolina, 12/31/16, at Syracuse 1/13/19

Senegal (by way of Birmingham, Ala.) become a legimate offensive force, and not just a disruptor on defense and on the

Known as "A.D." to his teammates and coaches, the likeable Gueye took advantage of a much-improved jump hook shot to average 6.5 points (50 percent from the floor) and 4.5 rebounds in in ACC games.

Gueye has made a similar jump from non-conference to ACC play this season as well, averaging 10.6 points and 5.0 rebounds while hitting 49.2 percent shots from the floor.

	NC 2017	ACC 2018	NC 2018	ACC 2019
Scoring	4.7	6.5	4.9	10.8
Rebounding	4.0	4.5	3.7	5.0
FG%	37%	50%	51%	49.2%
FT%	54%	67.9%	70.6%	46.2%

#### **Devoe Getting Comfortable**

Freshman guard Michael Devoe, the highest-rated high school prospect Georgia Tech has recruited under Josh Pastner, has steadily improved for the Yellow Jackets since the season began

The Orlando, Fla., native suffered a setback by missing six weeks of preseason practice with a toe injury and began the season slowly, but has steadily played more minutes and improved his production.

He entered the Tech starting lineup at Arkansas on Dec. 19, a game Tech won, 69-65, and he scored 11 points. From that point to the present, Devoe has averaged 10.3 points and 2.5 assists per game, hitting 44.6 percent of his shots from the floor. He has averaged 34.6 minutes in ACC games.

Devoe scored 16 points in his ACC debut against Wake Forest, and chipped in 11 with five assists in 39 minutes against Notre Dame, and anoher 11 at Duke.

#### Other Storylines for 2018-19

- 104th season Georgia Tech is playing its 104th season of basketball and has an all-time record of 1,373-
- Unlucky 13 Tech was picked to finish 13th in the Atlantic Coast Conference this season in a vote of the ACC media, ahead of Pittsburgh and Wake Forest. The Yellow Jackets finished 13th last season.
- Seven Number of freshmen and sophomores expected to play significant roles for the Yellow Jackets this
- 1.29 years Average experience of the players on Georgia Tech's current roster, which ranks No. 293 in the nation (No. 1 is the oldest), according to KenPom.com. The national average is 1.68 years.
- Above average Georgia Tech ranks No. 90, according to Kenpom.com, in average height (77.4 inches) among the nation's Division I teams. The national average is
- The upward progress of the program is evident in the development of its 2017-18 freshman class, each of whom received significant playing time last season and made significant contributions on the ACC level. Though not highlyrated in terms of rankings, the four-man class has a wide range of skills and is ripe for development into consistent conferencelevel performers over the next couple of years.
  - a. Point guard Jose Alvarado started every game last season and showed durability and toughness by averaging more than 38 minutes in ACC games until suffering a dislocated elbow Feb. 11.
  - b. Off-guard Curtis Haywood II was developing into a significant shooting threat and excellent defender before suffering stress reaction in his shin and missing the final month of the 2017-18 season.
  - c. Forwards Evan Cole and Moses Wright, both underthe-radar signees, exceeded expectations for their first year

when forced into action due to injuries over the final month of the season. With added strength and development this off-season, can be counted on to be in the frontcourt rotation and make significant contributions at both ends of the floor.

- Coach Pastner, his staff and the student-athletes in the program have carried over a solid, sustainable culture of accountability and dependability from the previous coaching staff which enabled the team to overcome a number of key injuries last season and continue to work hard and remain focused on the court and in the weight room.
- Pastner replaced two assistant coaches Tavaras Hardy and Darryl LaBarrie - over the last year. Hardy was named head coach at Loyola of Maryland in late March, while LaBarrie resigned during the season. Anthony Wilkins, an Atlanta native, joined the staff after five seasons at Tulane, and Julian Swartz was elevtaed from his position as director of recruiting and compliance.
- · Tech added a three-man recruiting class ranked No. 46 in the country according to 247Sports, including consensus four-star guard Michael Devoe and three-star forwards Khalid Moore and Kristian Sjolund, and true to staff's objectives, the class has varied skill sets and are expected to develop into significant contributors next season and beyond (building through multiple quality recruiting classes)
- Another addition to the roster this season 6-3 guard Shembari Phillips, a high-major conference player who sat out the 2017-18 season as a transfer from Tennessee. He has the size and varied skill set necessary to compete in the ACC (6.2 ppg, 3.1 rpg, 37.5 pct. 3s in 2016-17). He has two years of eligibility.
- Tech also accepted transfer James Banks, a 6-9, 243-pound frontcourt player from Decatur, Ga., ranked as high as No. 49 among high school seniors in the class of 2016. After two years at Texas, he enrolled at Tech for the summer term and was granted immediate eligibility by the NCAA on Nov. 13. He has two seasons of eligibility at Tech.
- Tech returned six players who received significant playing time in 2017-18 - 15 or more minutes per ACC game - and combined to start 91 games overall. They accounted for more than 53 percent of total minutes played and 43 percent of Tech's scoring. Five of those players have two or more years of eligibility remaining.
- Tech has a young roster three freshmen, four sophomores, three juniors and two seniors among scholarship players returning or incoming - but the process of getting old and staying old and building a sustainable winning program is ongoing.
- · Player development successes over the past two seasons include Josh Okogie, Ben Lammers and Tadric Jackson, who maximized their skill sets under the current coaching staff, doubling their scoring and rebounding averages over their first two seasons. Okogie went from being ranked the 11th in the state as a HS senior to a first-round NBA draft pick. Last season, 6-9 forward Abdoulaye Gueye developed into an ACC-level contributor, making a similar leap from the non-conference season to conference play. Graduate transfer Brandon Alston, who has a year of eligibility remaining, had similar statistical numbers on the ACC level this season as he compiled in two seasons at Lehigh and was fundamentally sound in his ballhandling and defense.
- With the addition of Phillips and the arrival of Devoe and Moore, as well as the return of Alston and sophomores Alvarado and Haywood, Tech is deep and talented across the perimeter and wings. Tech has Gueye, rising junior Sylvester Ogbonda and Banks to rotate through the post, with Cole and Wright rotating in the big forward position. This gives Pastner the option of playing a bigger lineup when necessary.
- Tech won 34 games overall and 14 ACC games in Josh Pastner's first two seasons, on par or better than the first two years of each of Josh Pastner's predecessors in the ACC era. For comparison, Buzz Williams won 12 ACC games in his first two years at Virginia Tech, same with Tony Bennett at

# **McCamish Pavilion 411**

Name: McCamish Pavilion (mc-CAME-ish), named for Atlanta insurance executive Hank McCamish who gave the lead gift for the facility

Capacity: approximately 8,600 (6935 court level, 1665 balcony level)

Cost: \$50 million

Contractor: Whiting-Turner

Architect: Populous

Cremins Court: the court remains named for the former Tech head coach

**Alexander Courtyard:** located at the Fowler Street entrance, honors the former Tech director of athletics and the history of the former Tech home arena named for him

**Grand entrance:** 10th and Fowler Streets, foyer includes graphic representations of retired jerseys and Tech's two Final Four appearances

Other entrances: West entrance off Fowler Street (students and media), East entrance from main arena parking (for club patrons)

Features: center-hung scoreboard and video boards, mezzanine fascia ribbon boards, theatrical lighting, primarily chairback seating, club area

## **Facts and Dates**

- 2,500 cubic yards of concrete removed
- 3,000 cubic yards of concrete installed
- 500 tons of new steel installed
- Over 1 mile of new railing installed
- 20,000 gallons of paint used
- 2,000 feet of new mechanical piping
- 2,500 feet of new ductwork
- \$4M in new audio-visual and scoreboards
- 50 TV's throughout the concourse and Callaway Club
- Farthest distance material has traveled to get on site: 4,835 miles
- Shortest distance material has traveled to get on site: 1 mile
- Number of Tech alumni involved in the project: over 100
- Number of days construction took: 520
- Number of 1950's old style Coke bottles found while installing the underground foundations: 11
- Number of new staircases: 13
- Number of new sports lights for the competition floor:
   Over 300
- 270-degree court view from concourse

Groundbreaking: May 5, 2011

Opening: October, 2012

First public event: Oct. 21, 2012 - Jacket Jam (men's and women's scrimmages)

First men's game: Nov. 9, 2012 vs. Tulane

**Head coaches:** Brian Gregory of Georgia Tech, Ed Conroy of Tulane

Officiating crew: Karl Hess, Gary Maxwell, Raymond Stvons

TV announce crew: Tom Werme, Cory Alexander (ACC Network)

**First Tech points:** Marcus Georges-Hunt (2 FT, 18:13, 1st half)

First basket: Tulane's Josh Davis (18:44, 1st half)
Attendance: 8,600 (sellout)

First women's game: Nov. 11, 2012 vs. Tennessee

Tech played 55 seasons in Alexander Memorial Coliseum, compiling a record of 556-194 (.741). Miami was the last team to play Tech there, a game Tech won, and was the first ACC team to play in McCamish Pavilion, which Miami won. For the 2011-12 season, Tech played its home games at Philips Arena and the Arena at Gwinnett.

Virginia. Leonard Hamilton and Mike Krzyzewski each won 10. Pastner has won 14.

- Head coach Josh Pastner's Georgia Tech teams are
   5-14 against top-25 teams (5-5 at home) in his first two-plus seasons.
- Tech has sold out 12 games at McCamish Pavilion over the past two-plus seasons, including a facility-record five games in 2017-18. Tech's 28 homecourt wins over Pastner's first two seasons were more than any two-year period in the Jackets' ACC era except the 2015-16 and 2016-17 seasons combined (31). That's 43 home wins over the past three seasons, more than 14 per season.

#### Jackets Add Didenko, Usher

David Didenko, a 6-8, 230-pound forward from Boca Raton, Fla., who attends Palm Beach State College, signed a national letter-of-intent with Georgia Tech during the early signing period in November, while Jordan Usher, a 6-7, 225-poind forward, has transferred from Southern California and enrolled at Tech for the spring semester.

Didenko attended Boca Raton Community High School before enrolling this year at Palm Beach State, a junior college in Boca Raton. A full academic qualifier in high school, Didenko will enroll at Tech in the summer and have three years of eligibility with the Yellow Jackets.

Born in Russia, Didenko moved to New York in August, 2010, at the age of 10, and is a United States citizen. Prior to his enrollment at Boca Raton Community High School, Didenko attended Northeast High School as a junior, and Montverde Academy for his ninth- and 10th-grade years.

Usher comes to Tech after playing a season and a half for the Trojans, departing from USC after the recently completed fall semester and enrolling for the spring semester. He must complete a year of residency at Georgia Tech and will become eligible to play for the Yellow Jackets following the conclusion of the fall, 2019 term. He will be eligible for the remainder of the 2019-20 season and all of the 2020-21 season.

A native of Canton, Ga., Usher played in all 36 games with two starts for the Trojans as a freshman in 2017-18, averaging 4.8 points and 2.0 rebounds per game while connecting on 40.9 percent of his three-point field goal attempts. In 2018-19, Usher played in 12 games and made two starts, averaging 8.6 points and 3.7 rebounds. A 4-star prospect ranked No. 104 in the nation by 247Sports, Usher played his senior season (2016-17) at Wheeler High School in Marietta, Ga., and prior to that, he attended Sequoyah High School in Canton.

#### Wire-to-Wire

Though he has expanded his playing rotation this year to reflect the growing level of talent within the program, head coach Josh Pastner remains committed to a tight playing rotation, reminiscent of the way Bobby Cremins coached the Yellow Jackets over his 19 seasons.

Tech has utilized its bench for an average of 47.3 (23.7 percent) minutes in its ACC games thus far after averaging 78 minutes in non-conference play.

Jose Alvarado, who had played 96.7 percent of possible ACC minutes prior to his Feb. 11 injury last season, is averaging 36.3 minutes in ACC games this season and has played 35 or more minutes 10 times this season.

Freshman Michael Devoe has averaged 34.6 minutes in ACC games, and James Banks III has averaged 33.5. Alvarado and Devoe both rank among the ACC's top 11, Banks 17th.

Last season, Josh Okogie played 92.3 percent of possible minutes in ACC games last season, while Ben Lammers played 90.2 percent. Lammers ranked No. 1 among centers nationally in minutes per game. Alvarado had ranked fifth among freshmen nationally in percentage of minutes played and minutes per game before he was injured.

The threesome had 20 complete games combined in 2017-18 (eight for for Alvarado, six for Lammers, five for

## **Thin Gold Line**

Some of Georgia Tech's most successful teams in the Atlantic Coast Conference era have had thin benches and a trio of players who averaged more than 35 minutes per game in ACC play, beginning with the Yellow Jackets' first ACC Championship team in 1985, dubbed the "Thin Gold Line."

#### 1985 ACC Champions, NCAA Elite Eight

(7-man rotation)	
Mark Price	37.2 mpg
Bruce Dalrymple	35.6
John Salley	35.1

#### 1990 ACC Champions, NCAA Final Four

(6-man rotation)	
Dennis Scott	40.3 mpg
Kenny Anderson	39.4
Brian Oliver	38.4

#### 1993 ACC Champions, NCAA

(7-man rotation)	
Travis Best	37.1
James Forrest	35.6
Malcolm Mackey	35.0

#### 1996 ACC Regular-Season Champions, NCAA Elite Eight

38.6 mpg
38.6
36.8

Okogie), and Tadric Jackson joined the group by playing 40 minutes at Clemson. Tech had at least one player play the full 40 in 12 of 19 ACC games (regular season plus tournament).

NOTE: Between the Cremins era and the arrival of Pastner, only one Georgia Tech player played every minute of a game, regulation or overtime, and that was Marcus Georges-Hunt on Feb. 20, 2016, in a win over Notre Dame at home. In the final 15 seasons of Cremins' tenure (1985-86 through 1999-2000), a total of 196 players logged a 40-minute game.

# **Winning Starts at Home**

Georgia Tech and head coach Josh Pastner have made a priority of making McCamish Pavilion a real homecourt advantage for the program, and the Yellow Jackets made a good start on that by setting a program record for wins at home (17) in 2017-18, which included a 7-2 ACC record and two NIT victories.

Tech is 13-7 against ACC teams at home under Pastner, and that includes a 5-4 mark against ranked opponents.

The Jackets' 60-53 win over No. 25 Notre Dame on Jan. 10 was just the latest triumph in a list that includes eventual NCAA champion North Carolina (No. 9 at the time), No. 6 Florida State and No. 15 Notre Dame last season, as well as a 64-54 win over No. 15 Miami on Jan. 3 this season. Tech's only losses came to No. 9 Louisville last January and to No. 2 Virginia and No. 18 Clemson this season.

Tech is 38-16 at McCamish Pavilion under Pastner.

# Tech-UGA Game Moves to November Next Two Seasons

The Georgia Tech and Georgia basketball teams have signed an agreement to play the next two games of the series the week before Thanksgiving, giving both teams an opportunity to play the game at home in front of their student bodies before



## **Media Guidelines**

Georgia Tech's practices are closed to the public and the media, but coaches and tudent-athletes are made available prior to each game before one of the team's practices. Notices will be distributed weekly to confirm the schedule.

TV stations are allowed to shoot B-roll during the first 10 minutes of those practices.

Media are asked to notify Mike Stamus *the day before* of their need to attend and to make specific student-athlete requests.

Interview requests with student-athletes that need to be conducted at other times must be arranged through the Georgia Tech communications office at least 24 hours in advance. These interviews will be conducted at a time and place convenient to the student-athletes' availability and class schedule.

Media are asked not to contact student-athletes directly either by phone, e-mail, text or social media. They are instructed not to respond. Every effort will be made to make them available.

# **Interviewing Coach Pastner**

Media wishing to speak with Coach Pastner at times other than scheduled media availabilities must notify Mike Stamus in the communications office in advance to make or confirm arrangements. He also is available each Monday on the ACC Teleconference (10:50 a.m.) beginning January 7.

# **Post-Game Protocol**

Each head coach will hold a post-game press conference in the designated interview room (Shah Media Room at McCamish Pavilion).

Student-athletes requested by the media will be brought to the interview room following the coaches press conferences, when the team is at home, outside the team's locker room when the team is on the road.

# **Josh Pastner Radio Show**

Head coach Josh Pastner's weekly radio show airs each Monday from 7-8 p.m. on "680 the Fan" and 93.7 FM, beginning Dec. 3.

# ACC Coaches Weekly Teleconference

The 15 ACC head basketball coaches will be featured on nine Monday teleconferences during the 2018-19 season, beginning on Monday, January 7, and continuing through March 4. Each coach will have 10 minutes to make an opening statement and answer questions. There will be an instant replay of each teleconference on the Conference's internet site TheACC.com each Monday afternoon.

Georgia Tech head coach Josh Pastner will be on the teleconference at 10:50 a.m. each week.

Coaches that play on Monday in January and February are not required to participate in that day's call. Coach Pastner will be on every Monday at the same time. The teleconference schedule for each Monday will differ for the other 14 head coaches, depending on what teams play that Monday night.

Contact the ACC media relations office at 336-851-6062 for the call-in number and for questions on the schedule.

the fall semester ends.

The teams will face off next season on Wednesday, Nov. 20, at Stegeman Coliseum in Athens, and the following season on Thursday, Nov. 19, at McCamish Pavilion in Atlanta.

In the 194-game history of the series, Tech and Georgia have played their game before Thanksgiving only twice, on Nov. 15, 2013 in Athens and Nov. 14. 2014 in Atlanta. The Yellow Jackets won both games and lead the all-time series, 105-89.

As Southeastern Conference foes from 1932-64, the games were played in January, February and March. After Tech left the ACC, most of the games remained in January and February until the rivalry became a late December fixture at the Omni arena in downtown Atlanta from 1981-94. The series has been played on the two campuses every year since then, mostly in December.

#### **Tech to Play in 2019 Diamond Head Classic**

Georgia Tech will make the fifth trip to the state of Hawai'i in program history next December when it will compete in the 2019 Hawaiian Airlines Diamond Head Classic in Honolulu, Hawai'i.

The field for the 2019 Hawaiian Airlines Diamond Head Classic features Ball State (Mid-American), Boise State (Mountain West), Georgia Tech (ACC), tournament host school Hawai'i (Big West), Houston (AAC), Portland (WCC), UTEP (Conference USA), and Washington (Pac-12). The 11th annual event will be played at the Stan Sheriff Center on the campus of the University of Hawai'i. Dates and times will be announced at a later date.

Three teams in the 2019 field were a part of the postseason last season – Boise State (NIT), Houston (NCAA) and Washington (NIT). Meanwhile, five teams will make their first-ever appearance in the Hawaiian Airlines Diamond Head Classic.

Tech has a 10-5 record all time in four previous tournament events in Hawai'i, including a 6-3 mark in three appearances in the Rainbow Classic – 1984 champions, 1988, 1994 – which also were held at the University of Hawai'i. The Yellow Jackets also played in the 1998 Big Island Classic in Hilo, and the 2006 Maui Invitational

#### **Four Tech Alumni on NBA Rosters**

Since 1982, Georgia Tech has produced 19 first-round NBA draft picks and 44 draft picks overall. A total of 38 Georgia Tech alumni have played in the NBA.

Four former Georgia Tech basketball stars were on NBA rosters at the start of the 2018-19 season, including guard **Josh Okogie**, who was drafted 20th overall by for the Minnesota Timberwolves.

Iman Shumpert, a seven-year NBA veteran, played his third full season in Cleveland after helping the Cavaliers win the NBA championship in 2016, and was traded before the deadline to Sacramento.

**Thaddeus Young**, an 11-year NBA veteran, is now in his third season with the Indiana Pacers after playing seven seasons in Philadelphia, one in Minnesota and two in Brooklyn.

**Derrick Favors** has emerged as a key figure in his eighth season in Utah and re-signed with the team after becoming a free agent.

#### **Arts and Letters**

Beginning with Moe Miller and Lance Storrs in the summer of 2011, every four-year senior in the Georgia Tech program has graduated with the exception of the Yellow Jackets' 2018 two seniors. Tadric Jackson and Ben Lammers, were both on track to compete their degree requirements in the spring (Jackson) and fall (Lammers) semesters, but both received offers to play overseas.

Derek Craig and Nick Foreman received their Tech degrees in 2012, as did the 2013 senior class of Mfon Udofia, who finished his business administation degree work in the summer, and Pierre Jordan, who completed his Masters degree

requirements in building construction in the spring. Brandon Reed graduated in the summer with his management degree before transferring back to Arkansas State to play his final year of basketball.

All three of Tech's four-year seniors in 2013-14 - Kammeon Holsey, Daniel Miller and Jason Morris - graduated that spring. Robert Sampson, the Jackets' only undergraduate scholarship senior in 2014-15, graduated in the spring.

From the 2015-16 squad, Marcus Georges-Hunt walked the stage at commencement in May, accomplishing the rare feat of graduating in four years. Point guard Travis Jorgenson, who elected not to use his final year of eligiblity, received his degree in December of 2017.

From the 2016-17 team, Josh Heath, Corey Heyward (fifth-year because of an injury redshirt in 2012-13) and Quinton Stephens all graduated in May of 2017, while Rand Rowland finished his requirements and received his degree in December of 2016. Both graduate transfers, Kellen McCormick (summer of 2017) and Jodan Price (fall of 2017), received their Masters degrees

Georges-Hunt and current senior Tadric Jackson have made the Academic All-ACC team twice, and the Yellow Jackets have had at least one player named to that team since it was instituted for the 2010-11 season.

Tech's men's basketball team has recorded the highest Academic Progress Report scores the last five years since the NCAA began tracking academic performance in 2004-05. The Jackets scored a perfect team single year APR score of 1000 three straight years from 2011-13.

#### **Welcome to The Hank**

Georgia Tech is playing its seventh season in McCamish Pavilion, which was for all intents and purposes, brand new when it opened for the 2012-13 season. The only physical elements of McCamish Pavilion that remain from the venerable Alexander Memorial Coliseum are the roof, which was re-covered, and the 32 steel ribs that support it.

The capacity of McCamish Pavilion is 8,600, including 1,665 seats in the new balcony level and 6,935 seats in the lower seating bowl. There are no suites, but there is a premium club area that seats 500. Alexander Memorial Coliseum seated 9,191 spectators in its final configuration.

The most impressive features of McCamish Pavilion are its grand entrance, which fronts 10th and Fowler Streets, the ability for patrons to view the court from the main concourse all the way around, and the theatrical lighting system, which concentrates light on the court while leaving the seating areas dark, modeled after the Staples Center in Los Angeles and Madison Square Garden in New York.

Tech played 55 seasons in Alexander Memorial Coliseum, compiling a record of 556-194 (.741). Miami was the last team to play Tech in Alexander Memorial Coliseum, a game Tech won, and was the first ACC team to play in McCamish Pavilion on Jan. 5, which Miami won. For the 2011-12 season, Tech played its home games at Philips Arena and the Arena at Gwinnett.



# **Tech Alumni in the NBA**

Player	Team
Derrick Favors	Utah Jazz
Josh Okogie	Minnesota Timberwolves
Iman Shumpert	Sacramento Kings
Thaddeus Young	Indiana Pacers

# **Tech Alumni Elsewhere**

Alade Aminu	Hapoel T-A (Israel)
Tony Akins	CC Egis (South Korea)
Chris Bosh	NBA free agent
Will Bynum	Yesilgiresun (Turkey)
Demarco Cox	Quimper (France)
Mouhammad Faye	Crvena Zvezda (Serbia)
Marcus Georges-Hunt	Maine Red Claws (G League)
Trae Golden	Avtodor (Russia)
Kammeon Holsey	Craiova (Romania)
Jarrett Jack	NBA free agent
Tadric Jackson	AB Contern (Luxembourg)
Ben Lammers	Bilbao Basket (Spain)
Gani Lawal	Shiga L-Stars (Japan)
Stephon Marbury	Beijing Fly Dragons (China)
Anthony McHenry	Shinshu BW (Japan)
Daniel Miller	Sendai 89ers (Japan)
Charles Mitchell	Ferro Carril (Argentina)
Anthony Morrow	NBA free agent
Zachery Peacock	Bourg (France)
Glen Rice, Jr.	Humacao Caciques (Bosnia)
Robert Sampson	Mornar Bar (Montenegro)
Avi Schafer	Alvark Tokyo (Japan)
Adam Smith	Orasi RAV (Italy)
Jeremis Smith	Soles (Mexico)
Quinton Stephens	Coruna (Spain)

# **Former Tech Players in Coaching**

Player (at Tech)	Current Position
Kenny Anderson (1989-91)	*Fisk University
Ty Anderson (2006-09)	*South Gwinnett HS
Rod Balanis (1990-94)	#Notre Dame
Anthony Byrd ()	*Knightdale (N.C.) HS
B.J. Elder (2001-05)	*Clarkston HS (Atlanta)
Shaun Fein (1999-2001)	#Brooklyn Nets
Dion Glover (1997-98)	#Grand Rapids (NBA G-League)
Pierre Jordan (2011-13)	#Tennessee State
Maurice Miller (2007-11)	*Raleigh-Egypt HS (Memphis)
Winston Neal (1999-01)	*Columbia State (Tenn.)
Mark Price (1982-86)	Denver Nuggets
Fred Vinson (1992-94)	#New Orleans Pelicans
Mfon Udofia	#Erie (NBA G-League)

# **Former Tech Coaches in Coaching**

Coach (at Tech)	<b>Current Position</b>
Amir Abdur-Rahim (2011-12)	#Georgia
Perry Clark (1982-88)	#South Carolina
Sherman Dillard (1988-94)	#lowa
Chad Dollar (2011-16)	#Georgia
Bruce Evans (2012-16)	#North Florida
Brian Gregory (2011-16)	*South Florida
Tavaras Hardy (2016-18)	*Loyola-Maryland
Tom Herrion (2014-16)	#South Florida
Robert McCullum (2010-11)	*Florida A&M
Billy Schmidt (2011-14)	+OKC Thunder
Cliff Warren (2000-05)	+Massachusetts
Charlton Young (2005-09)	#Florida State
*head coach; #assistant coach; +o	ther staff

#### **Tech's NCAA Tournament History**

Georgia Tech played in the NCAA Tournament five times in 11 seasons under head coach Paul Hewitt and has played in the event 16 times in its history. Fifteen of those appearances have occurred from 1985 to the present.

Tech has a record of 23-16 in NCAA Tournament play, highlighted by its 2004 trip to the NCAA title game as well as a Final Four berth in 1990. The Yellow Jackets have reached the NCAA Sweet 16 seven times (1960, 1985, 1986, 1990, 1992, 1996, 2004).

The 2004 and 2005 appearances were the Yellow Jackets' first back-to-back appearances since Bobby Cremins led the Institute to the Big Dance nine straight years from 1985-

Georgia Tech has won at least one game in 11 of its 16 NCAA Tournament appearances.

## **Tech's ACC Tournament History**

Georgia Tech has played in 39 ACC Tournaments, and has a 26-36 all-time record in the event. The Yellow Jackets have won three championships, in 1985 (Atlanta), 1990 (Charlotte) and 1993 (Charlotte).

Tech has been a runner-up four times (1986, 1996, 2005, 2010). The 1986, 1996 and 2010 runs to the finals occurred in Greensboro. Tech also made the finals in 2005 at the Verizon Center in Washington, D.C.

Tech was 0-2 in the ACC Tournament under coach Dwane Morrison, 15-16 under Bobby Cremins (including all three titles), 9-11 under Paul Hewitt (runner-up in 2005 and 2010), 2-5 under Brian Gregory, and 0-2 under Josh Pastner.



# **BIO UPDATES**

### **Head Coach Josh Pastner • 3rd season**

losh Pastner, who guided Memphis to five post-season berths in seven seasons as the Tigers' head coach, was introduced as Georgia Tech's 14th head basketball coach on April 8, 2016, and wasted no time in getting the Yellow Jackets back to the post-season.

While coaching Tech to 34 wins and building the Jackets' talent base for the future, Pastner has tirelessly promoted the program on campus and throughout the city of Atlanta in an effort to re-create the major homecourt atmosphere that surrounded the Yellow Jackets throughout the 1980s, 1990s and into the middle of the 2000s. The result has been 29 wins and eight sellouts in two seasons at McCamish Pavilion, including a program-record 17 home wins in his first year.

In his first season at the helm, his Yellow Jacket team defied all pre-season expectations by winning 21 games, including four in the National Invitation Tournament. Tech posted an 8-10 ACC record, which included victories over No. 9 North Carolina, No. 6 Florida State and No. 14 Notre Dame, who all finished among the top four in the ACC regular season. He was named Coach of the Year in the ACC and in NABC District 2.

Implementing a high-energy style of play and creative offensive and defensive schemes, Pastner and his staff guided the Yellow Jackets all the way to the finals of the NIT for the first time in 46 years. Two of his players earned all-Atlantic Coast Conference honors; junior center Ben Lammers was named second-team All-ACC and ACC Defensive Player of the Year, while freshman guard Josh Okogie was named to the ACC All-Freshman team.

Though hampered by several significant injuries and other issues in 2017-18, Tech still was able to knock off a pair of top-25 teams while Lammers and Okogie again earned conference honors, and Okogie developed into an NBA first-round draft choice.

Pastner, who turned 41 in the fall, compiled a 167-73 record over seven seasons as the head coach at Memphis, where the Tigers earned bids to the NCAA Tournament four times. He tied for the 10th most wins for a head coach in his first seven seasons in Division I basketball history, and is the second winningest active coach under the age of 40 in NCAA Division I.

Despite his young age, Pastner has been involved in basketball at the Division I level for 21 years, as a player and an assistant coach at Arizona, and as an assistant coach and the head coach at Memphis. He has been a part of teams that have won 524 games, played in 17 NCAA Tournaments and 19 total post-season events. Teams he has been involved with have won 12 conference tournament or regular-season championships, advanced to seven Sweet Sixteens, five Elite Eights, two Final Fours and two NCAA championship games.

As an NCAA head or assistant coach and an AAU head coach, he has coached nearly 25 NBA draft selections.

Pastner's Memphis teams averaged 23.9 wins per season and compiled a conference regular-season record of 82-36, including a conference winning streak of 28 games. The Tigers went 11-4 in Conference USA and American Athletic Conference tournaments, including three championships.

He guided Memphis to five post-season berths, the NIT in 2010 and the NCAA Tournament in 2011, 2012, 2013 and 2014. Pastner twice won Conference USA Coach of the Year honors (2010, 2013) by various organizations and news media.

Pastner was born in Glen Dale, W.Va., and grew up in Kingwood, Texas. He earned his bachelor's degree in family studies in December of 1998, in just two and a half years, from Arizona and his master's degree in teaching and teacher education from Arizona in December of 1999, all while lettering four years in basketball under head coach Lute Olson.

He married the former Kerri Lamas of Sierra Vista, Ariz., in 2009. He has a stepson (Ethan) and three daughters, Payten, Kamryn and Harper.

#### Pastner as a Head Coach

School	Overall	Conference	Postseason
Memphis	24-10	13-3/2nd	NIT second round
Memphis	25-10	10-6/4th	NCAA Tournament
Memphis	26-9	13-3/1st	NCAA Tournament
Memphis	31-5	16-0/1st	NCAA Tournament, round of 32
Memphis	24-10	12-6/t-3rd	NCAA Tournament, round of 32
Memphis	18-14	10-8/t-5th	
Memphis	19-15	8-10/7th	
7 years	167-73	82-37	
Georgia Tech	21-16	8-10/11th	NIT finals
Georgia Tech	13-19	6-12/13th	
Georgia Tech	11-10	3-5	
3rd year	45-45	17-27	
10th year	212-118	99-64	
	Memphis Memphis Memphis Memphis Memphis Memphis Memphis Memphis Memphis Georgia Tech Georgia Tech Georgia Tech Great Georgia Tech	Memphis         24-10           Memphis         25-10           Memphis         26-9           Memphis         31-5           Memphis         24-10           Memphis         18-14           Memphis         19-15           7 years         167-73           Georgia Tech         21-16           Georgia Tech         13-19           Georgia Tech         11-10           3rd year         45-45	Memphis         24-10         13-3/2nd           Memphis         25-10         10-6/4th           Memphis         26-9         13-3/1st           Memphis         31-5         16-0/1st           Memphis         24-10         12-6/t-3rd           Memphis         18-14         10-8/t-5th           Memphis         19-15         8-10/7th           7 years         167-73         82-37           Georgia Tech         21-16         8-10/11th           Georgia Tech         13-19         6-12/13th           Georgia Tech         11-10         3-5           3rd year         45-45         17-27

#### **Pastner Resume**

- Head coach, Georgia Tech (2016-present)
- Head coach, Memphis (2009-16) 4 NCAA Tournaments, 1 NIT, 4 Conference USA titles
- Assistant coach under John Calipari, Memphis (2008-09) NCAA Sweet 16, C-USA champions • Assistant coach under Lute Olson, Arizona (2002-08) - 6 NCAA Tourtnaments, 2 Pac-10 titles
- Basketball staff assistant under Lute Olson, Arizona (2000-02) Pac-10 champions in 2002
   Played collegiately for Lute Olson, Arizona (1996-2000) 4 NCAA Tournaments, 1997 National
- Champions, 2 Pac-10 titles

# 4 • Brandon Alston • G • 6-5 • 203 • r-Sr.

- Wing guard who has split time as a starter and a reserve ... Double figures in eight games
- Has played "three-and-D" role, but worked hard to make his game more versatile offensively ... Averaging 21.4 minutes this season (23.7 last season)
- Scored season-high 17 in season-opener against Lamar, 16 at Tennessee, 14 vs. St. John's ... Scored 10, 10, 14, 7 in four-game stretch before Syracuse, 13-25 FG, 10-11 FT)
- Has made 18-of-44 shots (team-best 40.9 percent) from three-point land, and 82.2 percent from the free throw line
- His .480 overall field goal rate best among Tech guards

Minutes: 38, Coppin State -- 12/27/17; Wake Forest -- 3/3/18

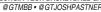
• Graduate transfer in his last season with Tech after playing two seasons at Lehigh and earning his undergraduate degree in three years

CAREER HIGHS
Points: 20, UTRGV 11/22/17
Rebounds: 6, UTRGV 11/22/17
Assists: 5, at Pittsburgh 1/13/18; Gardner-Webb 12/17/18
Steals: 2, at Tennessee 11/13/18; Florida A&M 12/9/18
Blocks: 1, 4 times
FG made: 6, 4 times
FG attempts: 11, Bethune-Cookman 11/19/17
3FG made: 4, Lamar 11/9/18
3FG attempts: 8, Kennesaw State 12/28/18
FT made: 8, at Tennessee 11/13/18
FT attempts: 8, 4 times

# 10 • Jose Alvarado • G • 6-0 • 176 • So.

- Tough, determined, high-motor point guard who is an ironman running the Jackets' offense
- Leads Tech in scoring (13.1 ppg), assists (3.4 pg) and steals (1.9 pg) ... Tied for 1st in ACC in steals in ACC games only (2.14)
- $\bullet$  Ranks in ACC top 10 in free throw percentage, assists and steals (ACC games only) ... Averaging 13.5 ppg, 4.0 rpg, 4.0 apg, 2.1 steals in ACC games
- Scored 13 vs. Wake Forest, 20 vs. Virginia Tech, 19 at Syracuse, 16 vs. Notre Dame ... Missed Louisville game with groin injury ... Injured ankle vs. North Carolina
- Has averaged 36.3 minutes in ACC games (7th most in the conference)
- Double figures in 15 games this season, season highs of 24 at Northwestern, 20 at Arkansas. 20 vs. Virginia Tech
- Durable player who ranked fourth among freshmen nationwide in overall minutes per game (35.9) and percentage of minutes played (89.3) as a freshman ... Logged eight complete games (seven in ACC play)
- Has 31 career double-figure scoring games (16 as a freshman) ... Has topped 20 points seven
- Missed final seven games last season after suffering a dislocated left elbow 12 minutes into Tech's Feb. 11 game against Duke ... Had surgery to repair and was sidelined the remainder of the season ... Recovered in time to participate in workouts during summer school

CAREER HIGHS
Points: 24, at Northwestern 11/28/18
Rebounds: 9, at Arkansas 12/19/18
Assists: 7, Florida A&M 12/17/17; Wake Forest 1/5/19
Steals: 4, 5 times
Blocks: 1, East Carolina 11/16/18; at Northwestern 11/28/18
FG made: 9, at Arkansas 12/19/18
FG attempts: 20, Georgia 12/22/18
3FG made: 4, 6 times
3FG attempts: 10, Grambling State 12/1/17
FT made: 8, Bethune-Cookman 11/19/17; at Northwestern 11/28/18; Wright State 12/22/17
FT attempts: 10, Bethune-Cookman 11/19/17; Wright State 12/22/17
Minutes: 45 (ot), at Boston College 2/4/18 ; 40 (regulation), 8 times



# **BIO UPDATES**

# 1 • James Banks III • C • 6-9 • 243 • Jr.

- Imposing physical presence in the middle, can be an excellent rim protector and rebounder for the Jackets ... Has a wingspan of 7 feet, 5.35 inches and a standing reach of 9 feet, 3.5 inches
- Transferred from Texas after last season and was granted immediate eligibility by the NCAA on Nov. 13, enabling him to join the Jackets on the court for their game at Tennessee ... Moved into the starting lineup in game 6 against St. John's
- Receiving the most extensive playing time of his career (29.1 minutes per game, 33.5 mpg vs. ACC) ... Started Tech's last 15 games
- Tech's No. 1 scorer in ACC games (13.1 ppg) and No. 2 overall (10.7 ppg) ... Has converted 57.1 percent of his field goal tries in all games, 56.4 percent in ACC games (3rd-best in ACC)
- Has converted 70.8 percent of his free throws in ACC games, 5.8 rebounds and 2.25 blocks per game (No. 3 in the ACC)
- Scored 20 points and hit 9-11 FG in his ACC debut vs. Wake Forest, 16 points each vs. Syracuse and Clemson, 24 (9-17 FG) vs. Louisville, 16 vs. Notre Dame
- $\bullet$  Has six double-doubles this season at Northwestern (12 points/12 rebounds), vs. St. John's (14 pts/12 rebs), Gardner-Webb (22 pts, 12 rebs), at Arkansas (14 pts, career-high 14 rebs), Louisville (career-high 24 pts, 11 rebs), Notre Dame (16 pts, 10 rebs)
- Played 46 games (10.7 minutes per game) in two seasons at Texas, averaging 1.7 points and 2.3 rebounds ... Has already surpassed his two-year Texas totals in all offensive categories

#### CAREER HIGHS

Points: 24, Louisville -- 1/19/19

Rebounds: 14, at Arkansas -- 12/19/18

Assists: 5, Florida A&M -- 12/9/18

Steals: 3, at Syracuse -- 1/12/19

Blocks: 5, Incarnate Word -- 11/11/16\*; at Arkansas -- 12/19/18

FG made: 10, Gardner-Webb -- 12/17/18

FG attempts: 17, Louisville -- 1/19/19

FT made: 6, Louisville -- 1/19/19 FT attempts: 9, Louisville -- 1/19/19

Minutes: 38, Notre Dame -- 1/22/19

## 3 • Evan Cole • F • 6-9 • 217 • So.

- Solid play off the bench in eight games since return from injury personal bests of 11 points against Kennesaw State, then 16 against USC Upstate, nine points against Wake Forest, eight at Syracuse, seven at Duke
- Has seen his most extensive playing time since the season's first two games (14.0 mpg) ... 23of-40 from the floor, 5.7 ppg, 3.2 rpg in those 10 games
- Versatile frontcourt player who started Tech's first two games this season ... Missed seven of the next nine games recovering from a sprained left ankle suffered in game 2 at Tennessee ... Success comes from hard cutting offensively and crashing the glass at both ends of the floor
- Played in 24 games, averaging 13.8 minutes in those, as a freshman ... Started the last seven games of the season, averaging 27.4 minutes, 5.7 points and 5.3 rebounds (16-32 FG, 4-9 on 3s) ... First career double-double (10/10) vs. Wake Forest in final regular-season game
- Originally signed a letter-of-intent to attend UNC-Wilmington, but received a release when the Seahawks' coach, Kevin Keatts, left to become the head coach at NC State ... Highly skilled player with good athleticism and shooting ability

#### CAREER HIGHS

Points: 16, USC Upstate -- 1/2/19

Rebounds: 10, Wake Forest -- 3/3/18 Assists: 2, USC Upstate -- 1/2/19; at Syracuse -- 1/12/19

Steals: 2, Lamar -- 11/9/18; Kennesaw State -- 12/28/18

Blocks: 2, Wake Forest -- 3/3/18 ; Wake Forest -- 1/5/19

FG made: 6, USC Upstate -- 1/2/19

FG attempts: 8, USC Upstate -- 1/2/19; Wake Forest -- 3/3/18

3FG made: 2, at Clemson -- 2/24/18

3FG attempts: 3, USC Upstate -- 1/2/19; Kennesaw State -- 12/28/18

FT made: 4, Florida A&M -- 12/9/18; at Syracuse -- 1/12/19

FT attempts: 6, at Syracuse -- 1/12/19

Minutes: 36, Wake Forest -- 3/3/18

## 0 • Michael Devoe • G • 6-4 • 188 • Fr.

- Four-star prep prospect with a high IQ who has averaged 30.1 minutes per game ... Tech's fourthleading scorer overall (8.9 ppg) and in ACC games (9.4 ppg)
- Missed six weeks of preseason practice with an injured right big toe, but steadily improved after returning to the court
- Averaged 35.4 minutes in ACC games (11th-most), and has shot 44.7 percent from the floor, 9-of-23 from 3-point range in conference play
- Started Tech's last 12 games, beginning Dec. 19 at Arkansas, averaging 33.8 minutes and 10.3 points ... Has shot 44.6 percent from the floor in that stretch
- Scored in double digits eight times, including 11 at Arkansas (3-10 FG, 4-5 FT), a personal-best 16 in his ACC debut vs. Wake Forest (4-6 FG, 3-4 3pt), 11 vs. Notre Dame (4-7 FG), 11 at Duke
- Gets steals in bunches (37 total), has blocked 11 shots
- Second on team in free throws made and No. 1 in attempts, hitting 68.5 percent (50-of-73)
- Consensus four-star prospect listed No. 43 nationally and No. 13 at the point guard position by Rivals; No. 45 overall and No. 9 at his position by 247Sports rankings
- Montverde Academy in Orlando, Fla., which compiled a perfect 36-0 record in 2017-18 and a claim to the Geico National Championship title ... Scored 21 points in the title game

#### CAREER HIGHS

Points: 16, Wake Forest -- 1/5/19

Rebounds: 6, Gardner-Webb -- 12/17/18 ; Virginia Tech -- 1/9/19

Assists: 6, Kennesaw State -- 12/28/18

Steals: 4, East Carolina -- 11/16/18 ; Florida A&M -- 12/9/18 ; Duke -- 1/26/19

Blocks: 2, at Northwestern -- 11/28/18

FG made: 6, Georgia -- 12/22/18

FG attempts: 10, at Arkansas -- 12/19/18; Georgia -- 12/22/18; North Carolina -- 1/29/19

3FG made: 3, Wake Forest -- 1/5/19

3FG attempts: 5, UTRGV -- 11/21/18; Notre Dame -- 1/22/19

FT made: 7, UTRGV -- 11/21/18

FT attempts: 8, UTRGV -- 11/21/18 ; Wake Forest -- 1/5/19

Minutes: 39:36, Virginia Tech -- 1/9/19

# **34 • Abdoulaye Gueye • F • 6-9 • 217 • r-Sr.**

- Named is pronounced "ab-doo-LIE GAY"
- Wiry "stretch-4" forward with long arms who plays on the interior but is quick and athletic enough to defend the wing ... Has a 7-foot, 1-inch wingspan and a 9-foot, 1-inch reach
- Has played very well over his last five games (four of them starts), scoring in double figures in each game and averaging 12.4 points and 5.6 rebounds while hitting 28-of-56 shots from the floor
- Scored 11 against Virginia Tech and 10 at Syracuse before leaving that game early in the second half with cramping issues ... Missed the Clemson game with medical issue related to that
- Returned to the court against Notre Dame, scoring 13 points with eight rebounds in a seasonhigh 37 minutes, then scored team-high 14 points with eight rebounds at Duke, 14 points and four rebounds against North Carolina
- Has taken a a team-high 42 shots over the Jackets' last three games
- Matched career-high of 16 points (7-7 FG) with eight rebounds in 19 minutes against Kennesaw State on the eve of the conference season
- Started Tech's first six games this season (6.3 ppg, 4.5 rpg) ... Gave way to James Banks in the starting lineup, but has now given Tech a reliable frontcourt tandem playing alongside Banks
- Disruptive on the defensive end ... Developed into a dependable scorer in the post and a good passer on the offensive end

#### CAREER HIGHS

Points: 16, at Pittsburgh -- 1/13/18; Kennesaw State -- 12/28/18

Rebounds: 9, Yale -- 1/6/18; Ohio -- 11/18/16; at Louisville -- 2/8/18

Assists: 5, UTRGV -- 11/22/17

Steals: 3, Yale -- 1/6/18; East Carolina -- 11/16/18; UTRGV -- 11/21/18

Blocks: 5, Syracuse -- 1/31/18; Lamar -- 11/9/18

FG made: 7, at Pittsburgh -- 1/13/18; Clemson -- 1/28/18; Kennesaw State -- 12/28/18; Duke -- 1/26/19 ; North Carolina -- 1/29/19

FG attempts: 16, Duke -- 1/26/19

3FG made: 2, UTRGV -- 11/22/17

3FG attempts: 3, UTRGV -- 11/22/17

FT made: 6, at Florida State -- 01/24/18 ; at Florida State -- 1/24/18 ; Bethune-Cookman -- 11/19/17

FT attempts: 8, Bethune-Cookman -- 11/19/17; UTRGV -- 11/22/17

Minutes: 39, at Louisville -- 2/8/18



# **BIO UPDATES**

# 13 • Curtis Haywood II • F • 6-5 • 202 • So.

- Gives Tech a legitimate three-point threat, basketball IQ and defensive skills ... Has a 6-foot, 11-inch wingspan
- Tech's fifth-leading scorer (7.2 ppg) with 48 assists (3rd-most on team) and 27 turnovers with 28 steals ... Has 15 games with one or no turnovers this season
- Scored 15 points at Syracuse, hitting 3-of-6 from three-point range, with a career-high seven assists in the Tech victory ... Scored eight (2-3 on 3s) at Clemson ... 1-for-16 from three-point range in last four games
- Scored career-high 18 points (5-9 FG, 3-5 on 3s, 5-6 FT) vs. East Carolina, 12 vs. Gardner-Webb
- Second behind Alvarado in three-pointers made and attempts (31.8 pct. on 88 attempts)
- Long-armed and athletic wing who played 15 games and started seven before missing the last
   of the season with a stress reaction in his right leg ... Also missed six games in late December
- Averaged 5.3 points and 3.9 rebounds in 15 games last season, hitting 37 percent of his shots from three-point range before being sidelined

#### CAREER HIGHS

Points: 18, East Carolina -- 11/16/18

Rebounds: 8, Tennessee -- 12/3/17

Assists: 7, at Syracuse -- 1/12/19 Steals: 4, UTRGV -- 11/21/18

Blocks: 2, Louisville -- 1/19/19

FG made: 6, at Syracuse -- 1/12/19

FG attempts: 10, at Syracuse -- 1/12/19; North Carolina -- 1/29/19

3FG made: 4, Gardner-Webb -- 12/17/18

3FG attempts: 8, Gardner-Webb -- 12/17/18

FT made: 5, East Carolina -- 11/16/18

FT attempts: 6, East Carolina -- 11/16/18

Minutes: 38, at Syracuse -- 1/12/19

# 12 • Khalid Moore • F • 6-6 • 200 • Fr.

- Athletic and long (7-foot, 0.5-inch wingspan) forward with good scoring ability and basketball IQ
- Played 18 mpg minutes in 16 games after a DNP vs. Prairie View A&M, starting seven games during that stretch
- Averaged 5.5 points and 1.6 rebounds while hitting 56.3 percent of his shots from the floor and 4-of-8 on three-point FG in those 16 games (20 assists/15 turnovers)
- Career-high 14 points (6-6 FG, 2-2 on 3s) vs. Florida A&M, 10 at Arkansas
- Averaged 4.1 points, 1.5 rebounds in ACC games ... 10-of-15 from the floor
- Gives Tech two New York natives on the roster ... Came from the same high school (Archbishop Molloy) as Yellow Jackets' legendary point guard Kenny Anderson, and played on the same AAU team as teammate Jose Alvarado
- Rated a three-star prospect by most services, though he was a 4-star by ESPN

## CAREER HIGHS

Points: 14, Florida A&M -- 12/9/18

Rebounds: 4, UTRGV -- 11/21/18

Assists: 3, at Northwestern -- 11/28/18; at Arkansas -- 12/19/18

Steals: 2, at Northwestern -- 11/28/18 ; Florida A&M -- 12/9/18 ; Wake Forest -- 1/5/19

Blocks: 1, Georgia -- 12/22/18; Florida A&M -- 12/9/18

FG made: 6, Florida A&M -- 12/9/18

FG attempts: 7, at Arkansas -- 12/19/18; Georgia -- 12/22/18

3FG made: 2, Florida A&M -- 12/9/18

3FG attempts: 2, Georgia -- 12/22/18; Florida A&M -- 12/9/18

FT made: 6, Wake Forest -- 1/5/19

FT attempts: 6, at Arkansas -- 12/19/18; Wake Forest -- 1/5/19

Minutes: 34, at Arkansas -- 12/19/18

# 24 • Sylvester Ogbonda • C • 6-10 • 237 • r-Jr.

- Last name pronounced "oh-BOND-uh"
- Remains a backup at the center position, averaging 6.7 minutes, 1.8 points and 1.7 rebounds in 10 games
- Played 23 minutes against Lamar, two more than he logged all of last season, and set career highs of seven points and nine rebounds
- Minutes evaporated once James Banks became eligible (35 total in eight games) ... Has played 18 minutes in Tech's last four games
- Played in just nine games, six in the ACC, last season, but saw 10 minutes against Virginia Tech and scored seven points with four rebounds, all season highs
- Sat out the 2015-16 season as a redshirt ... Long and mobile with excellent athletic ability ... Runs the floor well and is agile around the rim ... Good shot blocker who also blocks out well as a rehounder.
- Originally from Nigeria, attended the National Christian Academy in Fort Washington, Md.

#### CAREER HIGHS

Points: 8, Tusculum -- 2/7/17

Rebounds: 9, Lamar -- 11/9/18

Assists: 4, Lamar -- 11/9/18

Steals: 1, Lamar -- 11/9/18; Duke -- 1/26/19

Blocks: 2, at Clemson -- 1/16/19 FG made: 2, Lamar -- 11/9/18

FG attempts: 7, Tusculum -- 2/7/17

FT made: 3, Lamar -- 11/9/18

FT attempts: 5, Lamar -- 11/9/18

Minutes: 23, Lamar -- 11/9/18

# 2 • Shembari Phillips • G • 6-3 • 202 • r-Jr.

- Sat out last season after transferring from Tennessee, has two years of eligility with Tech
- Started Tech's first six games, averaging 19.7 minutes, 4.7 points and 1.3 assists per game...
   Played in only seven of Tech's last 12 games, but played 10 minutes at Clemson and 22 against Louisville in the absences of Brandon Alston and Jose Alvarado
- · Scored 10 points against Lamar with four assists in the season opener
- Has hit 38.5 percent from the floor and 4-of-18 from three-point range
- Part-time starter at Tennessee (24 starts, 64 games) over two years with the

Volunteers who shot 37.1 percent from three-point range and 77 percent from the free throw line ... Proved himself to be a capable scorer and established a reputation as a good defender

### CAREER HIGHS

Points: 23, at Vanderbilt, 3/1/16

Rebounds: 7 (4 times), last at LSU, 3/1/17

Assists: 7, vs. Georgia Tech, 12/3/16

Steals: 3, Lamar -- 11/9/18\*

Blocks: 1 (11 times), last vs St. John's -- 12/1/18\*

FG made: 8, at Vanderbilt, 3/1/16

FG attempts: 17, at Vanderbilt, 3/1/16

3FG made: 4, at Vanderbilt, 3/1/16

3FG attempts: 5, at Vanderbilt, 3/1/16; Missouri, 2/18/17

FT made: 9, vs. Texas A&M, 1/9/16

FT attempts: 10, vs. Texas A&M, 1/9/16

Minutes: 38, vs. LSU, 2/20/16

\*with Georgia Tech



#### @GTMBB • @GTJOSHPASTNEF

# **BIO UPDATES**

# **35 • Kristian Sjolund • F • 6-7 • 200 • Fr.**

- Successful and versatile high school performer with international experience
- · Has the ability to stretch the floor with his jump shot, has impressive shot mechanics, a smooth shooting motion and deep range on his shot ... Runs the floor well, has good athleticism, hands and footwork ... Has a 6-foot, 10.25-inch wingspan
- Played in 12 games, with his most extensive court time coming against East Carolina (11 minutes, two points, three rebounds) ... 11 minutes total against Clemson and Louisville when Tech missed
- Played with Norway in the 2015 FIBA U16 European Championships, averaging 18.7 points and 5.9 rebounds a game; then in 2017, he played in the U18 Nordic Championship and scored 7.2 points a game

#### CAREER HIGHS

Minutes: 11, East Carolina -- 11/16/18

CALLEL INGIO
Points: 3, Florida A&M 12/9/18
Rebounds: 3, East Carolina 11/16/18
Assists: 1, Lamar 11/9/18; Kennesaw State 12/28/18
FG made: 1, Florida A&M 12/9/18
FG attempts: 3, Florida A&M 12/9/18
3FG made: 1, Florida A&M 12/9/18 ; Duke 1/26/19
3FG attempts: 2, East Carolina 11/16/18 ; UTRGV 11/21/18 ; Florida A&M 12/9/18
FT made: 2, East Carolina 11/16/18
FT attempts: 2, East Carolina 11/16/18

# 5 • Moses Wright • F • 6-9 • 217 • So.

- · Raw, but athletic froncourt player who has played basketball competitively only since age 14 before signing with Tech in spring of 2017 ... With development, has the ability to impact the game at both ends with his shooting, rebounding and shot-blocking ability
- Started 14 games, initially replacing the injured Evan Cole (who started Tech's first two games), before a DNP at Syracuse
- Played 21 minutes off the bench at Clemson and started against Louisville with Abdoulaye Gueye absent (16 points, seven rebounds, 7-12 FG)
- Scored 11 points vs. UTRGV (5-8 FG), 12 points (5-8 FG) vs. St. John's, 10 (5-8 FG) vs.
- Averaging 17.1 minutes this season, 5.4 points and 3.5 rebounds, 43.3 percent from the floor
- Grew four inches and added 40 pounds after his sophomore year in high school... has a 6-foot, 11.25-inch wingspan
- First North Carolina native to sign with Tech since Anthony Morrow (Charlotte), who played at Tech from 2004-08 and was an eight-year NBA veteran

CAREER HIGHS
Points: 19, Florida A&M 12/17/17
Rebounds: 8, Bethune-Cookman 11/19/17 ; Virginia Tech 2/17/18
Assists: 5, Kennesaw State 12/28/18
Steals: 3, at Tennessee 11/13/18
Blocks: 1, 7 times
FG made: 8, Florida A&M 12/17/17
FG attempts: 10, at Clemson 2/24/18
3FG made: 1, at Tennessee 11/13/18 ; East Carolina 11/16/18
3FG attempts: 4, Virginia Tech 2/17/18
FT made: 2, 5 times
FT attempts: 7, Florida A&M 12/17/17
Minutes: 35, at Virginia 2/21/18

# 11 • Evan Jester • F • 6-6 • 191 • So.

- All-state wing forward from suburban Atlanta and one of the top prep programs in the state of Georgia who joined the Yellow Jackets' program as a non-scholarship player for the fall 2017 term
- Played four seasons of basketball at Sandy Creek High School, helping lead the Patriots to a 23-8 record and a berth in the semifinals of the Georgia state AAAA playoffs
- Named to the Georgia Athletic Coaches Association AAAA all-state team and all-region player of the year, also to the all-state team named by Hoopseen

# 45 • Shaheed Medlock • G • 6-5 • 196 • Jr.

- Non-(athletic)-scholarship player who enrolled at Tech and joined the basketball program in the summer of 2016 ... Was not on the team in 2017-18, but returned this fall ...
- Attending Tech on a Bill Gates Millennium Scholarship
- Earned a reputation as an outstanding defensive player in high school

# 55 • Malachi Rice • G • 6-0 • 186 • So.

- Left-handed point guard who played four years, lettering in three, on the varsity team at Brebeuf Jesuit Preparatory School ... Led Brebeuf to Circle City Conference championships twice
- Older brother Solomon is a distance runner on the track team at Columbia University .. Twin brother Isaiah is a freshman walk-on basketball player at Vanderbilt ... His uncle, Kenneth Rice, played basketball at Alabama from 1988-91



# **MISCELLANEOUS**

Game		C	F	G	G	G				
N9	LAMAR	Gueve	Cole	Phillips	Havwood II	Alvarado				
N13	at Tennessee	Gueve	Cole	Phillips	Haywood II	Alvarado				
N16	EAST CAROLINA	Gueve	Wright	Phillips	Haywood II	Alvarado				
N21	UT RIO GRANDE VALLEY	Gueve	Wright	Phillips	Haywood II	Alston				
N23	PRAIRIE VIEW A&M	Gueye	Wright	Phillips	Haywood II	Alvarado				
N28	at Northwestern	Gueye	Wright	Phillips	Haywood II	Alvarado				
D1	vs. St. John's	Banks III	Wright	Alston	Haywood II	Alvarado				
D9	FLORIDA A&M	Banks III	Wright	Alston	Haywood II	Alvarado				
D17	GARDNER-WEBB	Banks III	Wright	Alston	Haywood II	Alvarado				
D19	at Arkansas	Banks III	Wright	Devoe	Moore	Alvarado				
D22	GEORGIA	0								
D28	KENNESAW STATE	Banks III	Wright	Devoe	Moore	Alvarado				
J2	USC UPSTATE	Banks III	Wright	Devoe	e Moore Alvar					
J5	WAKE FOREST	Banks III	Wright	Devoe	Moore	Alvarado				
J9	VIRGINIA TECH	Banks III	Wright	Devoe	Moore	Alvarado				
J12	at Syracuse	Banks III	Gueye	Devoe	Haywood II	Alvarado				
J16	at Clemson	Banks III	Cole	Devoe	Haywood II	Alvarado				
J19	LOUISVILLE	Banks III	Wright	Devoe	Haywood II	Moore				
J22	NOTRE DAME	Banks III Gueye Devoe		Devoe	Haywood II	Alvarado				
J26	at Duke	Banks III	Gueye	Devoe	Haywood II Al					
J29	NORTH CAROLINA	Banks III	Gueye	Devoe	evoe Haywood II					
F2	at Florida State									
F6	CLEMSON									
F10	at Notre Dame									
F13	at Virginia Tech									
F16	FLORIDA STATE									
F20	PITTSBURGH									
F23	at Miami									
F27	at Virginia									
M3	BOSTON COLLEGE									
M6	at NC State									

Game		Paint	OffT0	2ndCh	FBreak	Bench				
N9	LAMAR	38/30	22/18	9/7	16/21	41/27				
N13	at Tennessee	20/22	12/6	11/10	0/4	34/4				
N16	EAST CAROLINA	24/28	16/18	8/8	19/18	35/24				
N21	UT RIO GRANDE VALLEY	30/16	19/4	5/10	19/3	31/16				
N23	PRAIRIE VIEW A&M	36/22	19/10	2/5	15/6	25/9				
N28	at Northwestern	32/26	12/17	12/14	9/13	27/12				
D1	vs. St. John's	38/28	7/13	8/10	12/11	11/2				
D9	FLORIDA A&M	32/16	31/10	7/6	17/11	36/17				
D17	GARDNER-WEBB	36/48	6/9	14/10	19/9	8/20				
D19	at Arkansas	30/26	13/23	15/3	11/11	10/14				
D22	GEORGIA	32/38	14/9	17/9	13/17	14/26				
D28	KENNESAW STATE	50/14	27/13	6/1	28/14	45/33				
J2	USC UPSTATE	46/24	11/17	5/10	22/14	45/24				
J5	WAKE FOREST	34/28	14/16	8/16	15/20	31/10				
J9	VIRGINIA TECH	18/20	14/19	1/7	10/14	18/7				
J12	at Syracuse	36/16	17/28	8/11	11/9	8/9				
J16	at Clemson	32/26	9/17	2/6	2/4	18/10				
J19	LOUISVILLE	34/38	10/16	2/5	8/24	5/25				
J22	NOTRE DAME	32/24	14/12	9/18	12/8	7/22				
J26	at Duke	40/38	9/24	9/13	8/7	12/5				
J29	NORTH CAROLINA	36/22	11/20	8/1	15/24	14/24				
F2	at Florida State									
F6	CLEMSON									
F10	at Notre Dame									
F13	at Virginia Tech									
F16	FLORIDA STATE									
F20	PITTSBURGH									
F23	at Miami									
F27	at Virginia									
МЗ	BOSTON COLLEGE									
M6	at NC State									
Georg	jia Tech averages	33.5	15.6	8.1	13.3	23.1				
Oppoi	nent averages	26.4	15.2	9.1	11.9	15.8				

	Uniform		Large	Large		Lead	GT	Opp	Game		
Opponent	Color	Tip	Lead	Deficit	Ties	Changes	Led	Led	Tied	1st GT Subs	On the Floor at the End
LAMAR	White	LU	28				37:37		2:23	Alston for Haywood, 14:28	Alston, Alvarado, Devoe, Haywood II, Wright
3 at Tennessee	Navy	UT	2	15	1	1	0:56	37:20	1:44	Alston, Devoe, Ogbonda, Wright - 15:58-1st half	Alston, Devoe, Moore, Ogbonda, Sjolund
6 EAST CAROLINA	White	ECU	32	5	2	5	29:31	9:03	1:26	Alston, Banks, Devoe - 15:04-1st half	Jester, Medlock, Ogbonda, Rice, Schafer
1 UTRGV	White	GT	35				38:35		1:25	Alvarado, Banks, Devoe - 14:08-1st half	Jester, Moore, Ogbonda, Schafer, Sjolund
3 PRAIRIE VIEW A&M	White	GT	11	10	2	1	10:36	26:54	2:30	Alston, Banks – 16:48-1st half	Alvarado, Alston, Haywood II, Gueye, Banks
8 at Northwestern	White	NU		28	1			38:27	1:33	Banks - 19:09-1st half	Alston, Alvarado, Devoe, Moore, Gueye
vs. St. John's	White	GT	16	8	2	3	23:30	15:39	0:51	Devoe, Gueye, Moore - 14:21-1st half	Alston, Alvarado, Phillips, Wright, Banks III
FLORIDA A&M	White	FAMU	35		1		37:33		2:27	Gueye - 15:56-1st half	Cole, Gueye, Ogbonda, Phillips, Sjolund
7 GARDNER-WEBB	White	GT	4	13	4	7	3:43	33:21	2:56	Devoe, Moore, Gueye - 14:40-1st half	Alvarado, Alston, Devoe, Moore, Banks III
at Arkansas	Gold	ARK	11	5	5	11	23:38	11:45	4:37	Alston, Gueye - 14:07-1st half	Alston, Alvarado, Devoe, Moore, Banks III
2 GEORGIA	White	UGA		16	2			35:49	4:11	Alston – 14:50-1st half	Alvarado, Alston, Devoe, Haywood II, Banks I
RENNESAW STATE	White	GT	36				38:02		1:58	Haywood II – 12:44-1st half	Cole, Medlock, Phillips, Sjolund, Ogbonda
USC UPSTATE	White	GT	19	4	3	7	29:57	5:51	4:12	Alston, Gueye – 16:57-1st half	Alston, Cole, Phillips, Sjolund, Wright
WAKE FOREST	White	GT	14			1	38:50		1:10	Alston, Haywood, Gueye - 13:03-1st half	Alvarado, Devoe, Moore, Cole, Banks III
VIRGINIA TECH	White	GT	2	10	2	3	0:44	36:56	2:50	Alston – 18:23-1st half	Alvarado, Devoe, Alston, Gueye, Banks III
at Syracuse	Gold	GT	18	5	4	7	25:39	9:02	5:19	Cole, Moore - 13:01-1st half	Alvarado, Haywood II, Moore, Cole, Banks III
at Clemson	White	GT		19				39:42	0:18	Wright - 18:26-1st half	Cole, Moore, Ogbonda, Sjolund, Wright
LOUISVILLE	White	GT	2	38	1	1	0:22	38:24	1:14	Phillips - 17:47-1st half	Phillips, Moore, Sjolund, Wright, Ogbonda
NOTRE DAME	White	GT	11	2	6	8	30:20	6:39	3:01	Cole, Moore, Phillips, Wright - 10:42-1st half	Alvarado, Devoe, Moore, Gueye, Banks III
at Duke	Navy	DU	18	8	4	4	7:03	30:01	2:01	Ogbonda – 16:12-1st half	Haywood, Phillips, Ogbonda, Sjolund, Wright
NORTH CAROLINA	Gold	GT	3	30	1	3	1:05	35:17	3:38	Moore - 14:57-1st half	Gueye, Haywood, Moore, Ogbonda, Sjolund
at Florida State											
CLEMSON											
at Notre Dame											
at Virginia Tech											
FLORIDA STATE											
PITTSBURGH											
at Miami											
at Virginia											
BOSTON COLLEGE											

# **2018-19 Georgia Tech Basketball** Georgia Tech Combined Team Statistics (as of Jan 29, 2019) All games

Overall record: 11-10 Conf: 3-5 Home: 9-5 Away: 2-4 Neutral: 0-1

					Total		3-Point		F-Throw		Rebounds											
##	Player	gp-gs	min	avg	fg-fga	fg%	3fg-fga	3fg%	ft-fta	ft%	off	def	tot	avg	pf	dq	a	to	blk	stl	pts	avg
10	Alvarado, Jose	20-19	661	33.0	89-214	.416	29-99	.293	54-71	.761	10	68	78	3.9	47	1	68	52	2	39	261	13.1
01	Banks III, James	20-15	582	29.1	84-147	.571	0-0	.000	45-67	.672	58	90	148	7.4	59	3	27	48	47	9	213	10.7
04	Alston, Brandon	16-4	343	21.4	49-102	.480	18-44	.409	37-45	.822	4	28	32	2.0	31	0	21	28	2	7	153	9.6
00	Devoe, Michael	21-12	633	30.1	60-144	.417	17-53	.321	50-73	.685	6	61	67	3.2	39	1	50	47	11	37	187	8.9
13	Haywood II, Curtis	20-15	457	22.9	49-125	.392	28-88	.318	18-23	.783	7	45	52	2.6	26	1	48	27	3	28	144	7.2
34	Gueye, Abdoulaye	19-10	339	17.8	55-110	.500	1-6	.167	18-30	.600	24	54	78	4.1	44	2	16	27	23	14	129	6.8
05	Wright, Moses	20-14	342	17.1	45-104	.433	2-16	.125	15-32	.469	9	60	69	3.5	26	0	16	20	8	9	107	5.4
03	Cole, Evan	14-3	179	12.8	24-48	.500	3-16	.188	15-22	.682	5	33	38	2.7	25	0	8	15	5	8	66	4.7
12	Moore, Khalid	20-7	326	16.3	29-55	.527	4-9	.444	32-43	.744	5	27	32	1.6	36	0	23	17	2	10	94	4.7
02	Phillips, Shembari	16-6	202	12.6	15-39	.385	4-18	.222	7-9	.778	0	20	20	1.3	24	0	15	16	3	6	41	2.6
24	Ogbonda, Sylvester	10-0	67	6.7	6-18	.333	0-0	.000	6-10	.600	7	10	17	1.7	13	1	4	6	3	2	18	1.8
35	Sjolund, Kristian	12-0	58	4.8	2-12	.167	2-11	.182	3-4	.750	0	7	7	0.6	13	0	2	5	0	0	9	0.8
11	Jester, Evan	2-0	3	1.5	0-0	.000	0-0	.000	0-2	.000	0	1	1	0.5	0	0	0	1	0	0	0	0.0
32	Schafer, Avi	2-0	4	2.0	0-0	.000	0-0	.000	0-0	.000	2	0	2	1.0	1	0	0	0	0	0	0	0.0
45	Medlock, Shaheed	2-0	2	1.0	0-0	.000	0-0	.000	0-0	.000	0	0	0	0.0	1	0	0	0	0	0	0	0.0
55	Rice, Malachi	2-0	2	1.0	0-1	.000	0-0	.000	0-0	.000	0	0	0	0.0	1	0	0	0	0	0	0	0.0
	Team										29	46	75					12				
	Total	21	4200		507-1119	.453	108-360	.300	300-431	.696	166	550	716	34.1	386	9	298	321	109	169	1422	67.7
	Opponents	21	4201		469-1204	.390	125-449	.278	286-423	.676	234	497	731	34.8	384	5	279	302	59	157	1349	64.2

TEAM STATISTICS	GT	OPP
SCORING	1422	1349
Points per game	67.7	64.2
Scoring margin	+3.5	-
FIELD GOALS-ATT	507-1119	469-1204
Field goal pct	.453	.390
3 POINT FG-ATT	108-360	125-449
3-point FG pct	.300	.278
3-pt FG made per game	5.1	6.0
FREE THROWS-ATT	300-431	286-423
Free throw pct	.696	.676
F-Throws made per game	14.3	13.6
REBOUNDS	716	731
Rebounds per game	34.1	34.8
Rebounding margin	-0.7	-
ASSISTS	298	279
Assists per game	14.2	13.3
TURNOVERS	321	302
Turnovers per game	15.3	14.4
Turnover margin	-0.9	-
Assist/turnover ratio	0.9	0.9
STEALS	169	157
Steals per game	8.0	7.5
BLOCKS	109	59
Blocks per game	5.2	2.8
ATTENDANCE	81523	77978
Home games-Avg/Game	14-5823	6-12038
Neutral site-Avg/Game	-	1-5749

Score by Periods	1st	2nd	Totals
Georgia Tech	652	770	1422
Opponents	602	747	1349

	Date	Opponent		Score	Att.
	11/9/18	LAMAR	W	88-69	4691
	11/13/18	at Tennessee	L	53-66	16219
	11/16/18	EAST CAROLINA	W	79-54	4922
	11/21/18	UTRGV	W	72-44	4175
	11/23/18	PRAIRIE VIEW	W	65-54	4306
#	11/28/18	at Northwestern	L	61-67	6378
+	12/1/18	vs St. John's	L	73-76	5749
	12/9/18	FLORIDA A&M	W	73-40	4951
	12/17/18	GARDNER-WEBB	L	69-79	4268
	12/19/18	at Arkansas	W	69-65	14368
	12/22/18	GEORGIA	L	59-70	8600
	12/28/18	KENNESAW STATE	W	87-57	5589
	1/2/19	USC UPSTATE	W	79-63	4397
*	1/5/19	WAKE FOREST	W	92-79	6397
*	1/9/19	VIRGINIA TECH	L	49-52	6166
*	1/12/19	at Syracuse	W	73-59	19257
*	1/16/19	at Clemson	L	60-72	6693
*	1/19/19	LOUISVILLE	L	51-79	8600
*	1/22/19	NOTRE DAME	W	63-61	5861
*	1/26/19	at Duke	L	53-66	9314
*	1/29/19	NORTH CAROLINA	L	54-77	8600

<sup>\* =</sup> Conference game # = ACC/Big Ten Challenge + = Miami Hoophall Invitational

2018-19 Georgia Tech Basketball Georgia Tech Combined Team Statistics (as of Jan 29, 2019) ACC games only

RECORD:	OVERALL	HOME	AWAY	NEUTRAL
ALL GAMES	3-5	2-3	1-2	0-0
CONFERENCE	3-5	2-3	1-2	0-0
NON-CONFERENCE	0-0	0-0	0-0	0-0

					Total		3-Point F-Throw		Rebounds													
##	Player	gp-gs	min	avg	fg-fga	fg%	3fg-fga	3fg%	ft-fta	ft%	off	def	tot	avg	pf	dq	a	to	blk	stl	pts	avg
01	Banks III, James	8-8	268	33.5	44-78	.564	0-0	.000	17-24	.708	15	31	46	5.8	25	1	11	22	18	4	105	13.1
10	Alvarado, Jose	7-7	254	36.3	26-66	.394	12-32	.375	26-33	.788	3	25	28	4.0	15	0	29	22	0	15	90	12.9
34	Gueye, Abdoulaye	6-4	162	27.0	29-59	.492	1-5	.200	6-13	.462	11	19	30	5.0	21	1	3	12	9	6	65	10.8
00	Devoe, Michael	8-8	277	34.6	24-58	.414	9-23	.391	18-33	.545	3	26	29	3.6	12	0	20	21	2	16	75	9.4
04	Alston, Brandon	3-0	39	13.0	6-12	.500	1-6	.167	8-8	1.000	0	3	3	1.0	5	0	1	4	0	0	21	7.0
13	Haywood II, Curtis	7-6	184	26.3	14-44	.318	7-29	.241	5-6	.833	4	19	23	3.3	6	0	21	13	3	15	40	5.7
12	Moore, Khalid	8-3	133	16.6	10-15	.667	1-2	.500	12-19	.632	1	11	12	1.5	17	0	8	7	0	4	33	4.1
05	Wright, Moses	7-3	101	14.4	12-26	.462	0-4	.000	4-8	.500	1	20	21	3.0	9	0	5	8	1	2	28	4.0
03	Cole, Evan	8-1	108	13.5	12-25	.480	1-8	.125	5-10	.500	4	20	24	3.0	18	0	4	13	4	4	30	3.8
35	Sjolund, Kristian	4-0	15	3.8	1-3	.333	1-3	.333	1-2	.500	0	2	2	0.5	3	0	0	1	0	0	4	1.0
24	Ogbonda, Sylvester	4-0	18	4.5	1-5	.200	0-0	.000	0-0	.000	1	1	2	0.5	1	0	0	1	2	1	2	0.5
02	Phillips, Shembari	5-0	41	8.2	1-5	.200	0-2	.000	0-0	.000	0	4	4	8.0	4	0	3	2	2	2	2	0.4
	Team										9	23	32					5				
	Total	8	1600		180-396	.455	33-114	.289	102-156	.654	52	204	256	32.0	136	2	105	131	41	69	495	61.9
	Opponents	8	1600		194-485	.400	57-200	.285	100-135	.741	99	191	290	36.2	135	1	119	103	25	61	545	68.1

TEAM STATISTICS	GT	OPP
SCORING	495	545
Points per game	61.9	68.1
Scoring margin	-6.2	-
FIELD GOALS-ATT	180-396	194-485
Field goal pct	.455	.400
3 POINT FG-ATT	33-114	57-200
3-point FG pct	.289	.285
3-pt FG made per game	4.1	7.1
FREE THROWS-ATT	102-156	100-135
Free throw pct	.654	.741
F-Throws made per game	12.8	12.5
REBOUNDS	256	290
Rebounds per game	32.0	36.2
Rebounding margin	-4.2	-
ASSISTS	105	119
Assists per game	13.1	14.9
TURNOVERS	131	103
Turnovers per game	16.4	12.9
Turnover margin	-3.5	-
Assist/turnover ratio	0.8	1.2
STEALS	69	61
Steals per game	8.6	7.6
BLOCKS	41	25
Blocks per game	5.1	3.1
ATTENDANCE	35624	35264
Home games-Avg/Game	5-7125	3-11755
Neutral site-Avg/Game	-	0-0

Score by Periods	1st	2nd	Totals
Georgia Tech	211	284	495
Opponents	249	296	545

Date	Opponent		Score	Att.
1/5/19	WAKE FOREST	W	92-79	6397
1/9/19	VIRGINIA TECH	L	49-52	6166
1/12/19	at Syracuse	W	73-59	19257
1/16/19	at Clemson	L	60-72	6693
1/19/19	LOUISVILLE	L	51-79	8600
1/22/19	NOTRE DAME	W	63-61	5861
1/26/19	at Duke	L	53-66	9314
1/29/19	NORTH CAROLINA	L	54-77	8600
	1/5/19 1/9/19 1/12/19 1/16/19 1/19/19 1/22/19 1/26/19	1/5/19 WAKE FOREST 1/9/19 VIRGINIA TECH 1/12/19 at Syracuse 1/16/19 at Clemson 1/19/19 LOUISVILLE 1/22/19 NOTRE DAME 1/26/19 at Duke	1/5/19       WAKE FOREST       W         1/9/19       VIRGINIA TECH       L         1/12/19       at Syracuse       W         1/16/19       at Clemson       L         1/19/19       LOUISVILLE       L         1/22/19       NOTRE DAME       W         1/26/19       at Duke       L	1/5/19       WAKE FOREST       W       92-79         1/9/19       VIRGINIA TECH       L       49-52         1/12/19       at Syracuse       W       73-59         1/16/19       at Clemson       L       60-72         1/19/19       LOUISVILLE       L       51-79         1/22/19       NOTRE DAME       W       63-61         1/26/19       at Duke       L       53-66

<sup>\* =</sup> Conference game # = ACC/Big Ten Challenge + = Miami Hoophall Invitational

# Georgia Tech Points-Rebounds-Assists (as of Jan 29, 2019) **All games**

				00	01	02	03	04	05	10
Opponent	Date	Score		DEVOE,MICH	BANKS III,	PHILLIPS,S	COLE,EVAN	ALSTON,BRA	WRIGHT,MOS	ALVARADO,J
LAMAR	11/9/18	88-69	W	9-1-2	DNP	10-4-4	5-2-1	17-0-2	8-4-1	14-3-5
at Tennessee	11/13/18	53-66	L	0-2-0	5-7-0	2-1-1	0-3-0	16-4-1	7-3-1	8-1-1
EAST CAROLINA	11/16/18	79-54	W	13-1-0	5-6-1	5-0-2	DNP	9-3-1	6-6-0	9-4-6
UTRGV	11/21/18	72-44	W	14-2-5	2-8-1	6-0-0	DNP	9-2-0	11-4-1	12-3-3
PRAIRIE VIEW	11/23/18	65-54	W	6-4-3	5-9-0	5-1-0	DNP	14-2-0	4-2-0	15-3-6
at Northwestern	11/28/18	61-67	L	7-4-2	12-12-0	0-2-1	DNP	6-2-2	1-1-0	24-3-0
vs St. John's	12/1/18	73-76	L	5-2-1	14-12-1	0-4-0	DNP	14-4-2	12-3-0	17-3-4
FLORIDA A&M	12/9/18	73-40	W	8-2-3	6-4-5	5-4-0	4-0-0	15-3-1	5-4-0	4-2-1
GARDNER-WEBB	12/17/18	69-79	L	2-6-4	22-12-0	0-0-0	0-1-0	4-3-5	4-5-1	19-3-1
at Arkansas	12/19/18	69-65	W	11-3-2	14-14-3	DNP	DNP	2-0-1	4-4-1	20-9-1
GEORGIA	12/22/18	59-70	L	14-5-0	11-8-1	DNP	DNP	6-1-0	7-4-1	11-8-5
KENNESAW STATE	12/28/18	87-57	W	9-3-6	8-5-1	3-0-3	11-3-1	10-1-4	10-6-5	10-3-2
USC UPSTATE	1/2/19	79-63	W	14-3-2	4-5-3	3-0-1	16-5-2	10-4-1	0-2-0	8-5-4
WAKE FOREST	1/5/19	92-79	W	16-4-4	20-4-2	DNP	9-4-0	14-0-1	6-5-3	13-4-7
VIRGINIA TECH	1/9/19	49-52	L	7-6-3	2-5-2	0-1-0	0-0-0	7-3-0	0-4-1	20-1-4
at Syracuse	1/12/19	73-59	W	5-4-2	16-7-1	DNP	8-8-2	0-0-0	DNP	19-3-2
at Clemson	1/16/19	60-72	L	8-4-1	16-1-0	2-1-0	0-1-0	DNP	9-4-1	10-5-3
LOUISVILLE	1/19/19	51-79	L	8-0-2	24-11-3	0-2-2	4-5-1	DNP	7-3-0	DNP
NOTRE DAME	1/22/19	63-61	W	11-3-5	16-10-0	0-0-0	0-0-0	DNP	0-0-0	16-3-2
at Duke	1/26/19	53-66	L	11-3-1	4-2-1	0-0-1	7-4-1	DNP	2-1-0	7-7-6
NORTH CAROLINA	1/29/19	54-77	L	9-5-2	7-6-2	DNP	2-2-0	DNP	4-4-0	5-5-5
				12	13	24	34	35		
Opponent	Date	Score		MOORE,KHAL	HAYWOOD II	OGBONDA,SY		SJOLUND,KR		
LAMAR	11/9/18	88-69	W	0-1-1	13-0-4	7-9-4	5-7-1	0-0-1	-	
at Tennessee	11/13/18	53-66	1	4-1-1	2-3-0	2-2-0	7-4-0	0-0-0		
EAST CAROLINA	11/16/18	79-54	W	4-1-1	18-3-0	2-3-0	6-4-1	2-3-0		
UTRGV	11/21/18	72-44	W	0-4-0	7-7-6	3-1-0	8-4-0	0-1-0		
PRAIRIE VIEW	11/23/18	65-54	W	DNP	10-4-3	DNP	6-5-2	DNP		
at Northwestern	11/28/18	61-67	L	2-3-3	3-0-0	DNP	6-3-0	DNP		
vs St. John's	12/1/18	73-76	L	6-1-2	5-1-1	DNP	0-3-0	DNP		
FLORIDA A&M	12/1/18	73-70	W	14-3-0	7-3-2	2-0-0	0-3-1	3-1-0		
GARDNER-WEBB	12/17/18	69-79	L	6-1-1	12-1-1	DNP	0-0-0	DNP		

6-2-3

6-0-1

5-1-2

10-4-4

5-2-1

DNP

15-4-7

8-0-2

2-5-3

0-3-1

5-5-1

5-4-6

at Arkansas

**GEORGIA** 

KENNESAW STATE

USC UPSTATE

WAKE FOREST

VIRGINIA TECH

at Syracuse

at Clemson

LOUISVILLE

at Duke

NOTRE DAME

NORTH CAROLINA

12/19/18

12/22/18

12/28/18

1/2/19

1/5/19

1/9/19

1/12/19

1/16/19

1/19/19

1/22/19

1/26/19

1/29/19

69-65 W

87-57 w

92-79 w

73-59 w

51-79 L

54-77 L

L

W

L

L

W

L

59-70

79-63

49-52

60-72

63-61

53-66

10-3-3

2-1-1

5-1-1

8-0-1

6-2-2

2-3-2

0-0-1

5-1-0

5-3-2

7-2-1

0-1-0

8-0-0

DNP

DNP

0-0-0

DNP

DNP

DNP

DNP

2-1-0

0-0-0

DNP

0-1-0

0-0-0

2-2-0

2-2-0

16-8-3

6-5-4

3-2-0

11-6-0

10-2-1

DNP

DNP

13-8-2

14-8-0

14-4-0

DNP

0-0-0

0-0-1

0-0-0

DNP

DNP

DNP

0-0-0

1-0-0

DNP

3-0-0

0-2-0

# 2018-19 Georgia Tech Basketball Georgia Tech Team Game-by-Game Comparison (as of Jan 29, 2019) All games

Opponent	1st	2nd	Score	Mar	Total FG	FG Pct	3-Pointers	3FG Pct	Free Throws	FT Pct	Rebo	unds	Assist	T/Over	Block	Steal	Fouls
LAMAR	44/22	44/47	88-69	+19	32-63/23-60	.508/.383	12-30/5-16	.400/.313	12-21/18-33	.571/.545	35/38	(3)	26/13	15/19	8/0	10/11	24/20
Tennessee	25/33	28/33	53-66	(13)	16-58/19-48	.276/.396	3-19/4-12	.158/.333	18-21/24-38	.857/.632	37/44	(7)	5/12	14/13	2/4	6/6	30/19
EAST CAROLINA	40/24	39/30	79-54	+25	26-53/21-59	.491/.356	9-17/2-17	.529/.118	18-25/10-19	.720/.526	37/37	-	12/7	18/21	5/4	13/8	17/22
UTRGV	42/11	30/33	72-44	+28	22-51/12-53	.431/.226	6-21/4-22	.286/.182	22-35/16-33	.629/.485	42/41	+1	16/10	11/16	6/1	12/5	21/26
PRAIRIE VIEW	26/27	39/27	65-54	+11	24-51/18-48	.471/.375	4-17/5-18	.235/.278	13-20/13-16	.650/.813	31/29	+2	14/8	11/15	4/0	4/5	17/19
Northwestern	20/40	41/27	61-67	(6)	20-53/23-54	.377/.426	4-12/7-20	.333/.350	17-24/14-21	.708/.667	33/34	(1)	8/16	14/15	6/4	9/9	21/21
St. John's	38/29	35/47	73-76	(3)	24-53/22-58	.453/.379	4-21/5-19	.190/.263	21-24/27-35	.875/.771	35/30	+5	12/8	16/5	5/0	4/6	25/22
FLORIDA A&M	36/13	37/27	73-40	+33	25-46/16-46	.543/.348	6-15/2-11	.400/.182	17-22/6-11	.773/.545	31/26	+5	13/6	18/25	7/1	12/11	14/21
GARDNER-WEBB	38/45	31/34	69-79	(10)	28-63/31-59	.444/.525	6-23/6-15	.261/.400	7-10/11-15	.700/.733	34/33	+1	13/19	12/9	4/1	5/7	15/10
Arkansas	31/32	38/33	69-65	+4	25-55/24-63	.455/.381	5-17/10-32	.294/.313	14-20/7-9	.700/.778	43/31	+12	14/16	20/16	6/6	8/7	16/17
GEORGIA	19/29	40/41	59-70	(11)	21-65/25-55	.323/.455	3-16/5-18	.188/.278	14-20/15-18	.700/.833	34/41	(7)	9/16	13/16	4/10	4/7	16/20
KENNESAW STATE	49/23	38/34	87-57	+30	35-62/21-51	.565/.412	8-22/6-18	.364/.333	9-10/9-14	.900/.643	33/20	+13	29/17	12/19	4/2	10/4	16/12
USC UPSTATE	33/25	46/38	79-63	+16	29-50/20-65	.580/.308	5-16/7-31	.313/.226	16-23/16-26	.696/.615	35/37	(2)	22/12	16/10	7/1	3/10	18/20
WAKE FOREST	33/28	59/51	92-79	+13	29-52/27-68	.558/.397	6-20/9-22	.300/.409	28-34/16-22	.824/.727	32/33	(1)	20/10	12/13	8/2	11/6	19/23
VIRGINIA TECH	24/29	25/23	49-52	(3)	17-38/17-57	.447/.298	6-16/5-27	.375/.185	9-16/13-19	.563/.684	32/35	(3)	12/12	18/9	4/2	5/3	22/15
Syracuse	27/26	46/33	73-59	+14	25-42/18-57	.595/.316	6-12/7-33	.500/.212	17-27/16-21	.630/.762	32/32	-	16/13	22/19	4/4	15/10	17/19
Clemson	30/35	30/37	60-72	(12)	21-44/27-53	.477/.509	4-11/7-16	.364/.438	14-21/11-14	.667/.786	25/30	(5)	7/13	13/10	7/2	6/5	17/18
LOUISVILLE	16/43	35/36	51-79	(28)	19-50/31-66	.380/.470	1-10/7-24	.100/.292	12-24/10-14	.500/.714	33/43	(10)	13/21	17/11	6/2	6/5	17/22
NOTRE DAME	28/30	35/31	63-61	+2	24-52/21-65	.462/.323	5-19/7-30	.263/.233	10-15/12-15	.667/.800	34/40	(6)	11/15	14/13	2/4	8/9	15/12
Duke	29/27	24/39	53-66	(13)	24-58/24-58	.414/.414	3-10/2-21	.300/.095	2-6/16-19	.333/.842	34/38	(4)	11/14	19/13	3/7	10/13	17/13
NORTH CAROLINA	24/31	30/46	54-77	(23)	21-60/29-61	.350/.475	2-16/13-27	.125/.481	10-13/6-11	.769/.545	34/39	(5)	15/21	16/15	7/2	8/10	12/13

Note: Game totals are displayed in the format TEAM/OPPONENT for each category

# Georgia Tech Individual Game-by-Game (as of Jan 29, 2019) **All games**

# #00 Devoe, Michael

				Tota	ı	3-Pointers		Free throws		Rebounds			1							
Opponent	Date	gs	min	fg-fga	pct	3fg-fga	pct	ft-fta	pct	off	def	tot	avg	pf	a	t/o	blk	stl	pts	avg
LAMAR	11/9/18		17	3-5	.600	2-4	.500	1-2	.500	0	1	1	1.0	3	2	2	1	1	9	9.0
at Tennessee	11/13/18		21	0-6	.000	0-2	.000	0-0	.000	0	2	2	1.5	1	0	6	0	0	0	4.5
EAST CAROLINA	11/16/18		28	4-4	1.000	2-2	1.000	3-4	.750	0	1	1	1.3	3	0	2	0	4	13	7.3
UTRGV	11/21/18		21	3-8	.375	1-5	.200	7-8	.875	1	1	2	1.5	2	5	1	1	3	14	9.0
PRAIRIE VIEW	11/23/18		34	3-7	.429	0-2	.000	0-0	.000	0	4	4	2.0	4	3	3	1	0	6	8.4
at Northwestern	11/28/18		30	1-5	.200	0-1	.000	5-6	.833	0	4	4	2.3	1	2	1	2	3	7	8.2
vs St. John's	12/1/18		26	2-6	.333	1-4	.250	0-0	.000	0	2	2	2.3	5	1	1	1	0	5	7.7
FLORIDA A&M	12/9/18		23	3-6	.500	1-2	.500	1-1	1.000	0	2	2	2.3	1	3	1	0	4	8	7.8
GARDNER-WEBB	12/17/18		27	0-5	.000	0-2	.000	2-2	1.000	0	6	6	2.7	2	4	2	1	1	2	7.1
at Arkansas	12/19/18	*	33	3-10	.300	1-4	.250	4-5	.800	1	2	3	2.7	1	2	2	0	2	11	7.5
GEORGIA	12/22/18	*	39	6-10	.600	0-0	.000	2-5	.400	1	4	5	2.9	2	0	3	0	0	14	8.1
KENNESAW STATE	12/28/18	*	23	3-6	.500	0-1	.000	3-3	1.000	0	3	3	2.9	2	6	0	1	3	9	8.2
USC UPSTATE	1/2/19	*	34	5-8	.625	0-1	.000	4-4	1.000	0	3	3	2.9	0	2	2	1	0	14	8.6
WAKE FOREST	1/5/19	*	34	4-6	.667	3-4	.750	5-8	.625	1	3	4	3.0	3	4	2	0	1	16	9.1
VIRGINIA TECH	1/9/19	*	40	3-7	.429	1-4	.250	0-2	.000	0	6	6	3.2	1	3	3	0	2	7	9.0
at Syracuse	1/12/19	*	35	1-6	.167	0-3	.000	3-8	.375	1	3	4	3.3	2	2	5	0	4	5	8.8
at Clemson	1/16/19	*	35	2-7	.286	0-2	.000	4-4	1.000	0	4	4	3.3	1	1	1	1	2	8	8.7
LOUISVILLE	1/19/19	*	28	2-5	.400	1-1	1.000	3-4	.750	0	0	0	3.1	2	2	2	0	1	8	8.7
NOTRE DAME	1/22/19	*	39	4-7	.571	2-5	.400	1-2	.500	0	3	3	3.1	2	5	1	0	2	11	8.8
at Duke	1/26/19	*	37	5-10	.500	1-1	1.000	0-1	.000	0	3	3	3.1	1	1	6	0	4	11	8.9
NORTH CAROLINA	1/29/19	*	29	3-10	.300	1-3	.333	2-4	.500	1	4	5	3.2	0	2	1	1	0	9	8.9
Totals		12	633	60-144	.417	17-53	.321	50-73	.685	6	61	67	3.2	39	50	47	11	37	187	8.9

Games played: 21 Minutes/game: 30.1 Points/game: 8.9 FG Pct: 41.7 3FG Pct: 32.1 FT Pct: 68.5

Rebounds/game: 3.2 Assists/game: 2.4 Turnovers/game: 2.2 Assist/turnover ratio: 1.1 Steals/game: 1.8 Blocks/game: 0.5

# Georgia Tech Individual Game-by-Game (as of Jan 29, 2019) **All games**

# #01 Banks III, James

				Tota	al	3-Pointers		Free throws		Rebounds										
Opponent	Date	gs	min	fg-fga	pct	3fg-fga	pct	ft-fta	pct	off	def	tot	avg	pf	a	t/o	blk	stl	pts	avg
at Tennessee	11/13/18		16	1-2	.500	0-0	.000	3-4	.750	2	5	7	7.0	5	0	1	1	0	5	5.0
EAST CAROLINA	11/16/18		16	1-5	.200	0-0	.000	3-4	.750	1	5	6	6.5	4	1	0	3	0	5	5.0
UTRGV	11/21/18		19	1-2	.500	0-0	.000	0-0	.000	2	6	8	7.0	2	1	4	3	0	2	4.0
PRAIRIE VIEW	11/23/18		30	2-4	.500	0-0	.000	1-4	.250	3	6	9	7.5	3	0	2	3	0	5	4.3
at Northwestern	11/28/18		27	6-8	.750	0-0	.000	0-0	.000	4	8	12	8.4	5	0	1	3	0	12	5.8
vs St. John's	12/1/18	*	33	5-5	1.000	0-0	.000	4-6	.667	4	8	12	9.0	2	1	3	1	0	14	7.2
FLORIDA A&M	12/9/18	*	27	1-4	.250	0-0	.000	4-6	.667	3	1	4	8.3	2	5	1	4	1	6	7.0
GARDNER-WEBB	12/17/18	*	34	10-14	.714	0-0	.000	2-5	.400	8	4	12	8.8	2	0	4	1	2	22	8.9
at Arkansas	12/19/18	*	34	5-7	.714	0-0	.000	4-4	1.000	8	6	14	9.3	3	3	4	5	1	14	9.4
GEORGIA	12/22/18	*	36	3-8	.375	0-0	.000	5-6	.833	4	4	8	9.2	4	1	2	2	0	11	9.6
KENNESAW STATE	12/28/18	*	19	4-8	.500	0-0	.000	0-0	.000	3	2	5	8.8	0	1	1	0	1	8	9.5
USC UPSTATE	1/2/19	*	23	1-2	.500	0-0	.000	2-4	.500	1	4	5	8.5	2	3	3	3	0	4	9.0
WAKE FOREST	1/5/19	*	35	9-11	.818	0-0	.000	2-3	.667	1	3	4	8.2	0	2	3	3	0	20	9.8
VIRGINIA TECH	1/9/19	*	36	1-5	.200	0-0	.000	0-0	.000	1	4	5	7.9	4	2	2	2	1	2	9.3
at Syracuse	1/12/19	*	37	6-10	.600	0-0	.000	4-6	.667	1	6	7	7.9	4	1	2	3	3	16	9.7
at Clemson	1/16/19	*	32	6-11	.545	0-0	.000	4-4	1.000	1	0	1	7.4	3	0	4	4	0	16	10.1
LOUISVILLE	1/19/19	*	36	9-17	.529	0-0	.000	6-9	.667	5	6	11	7.6	3	3	5	3	0	24	10.9
NOTRE DAME	1/22/19	*	38	8-13	.615	0-0	.000	0-0	.000	3	7	10	7.8	3	0	3	1	0	16	11.2
at Duke	1/26/19	*	20	2-5	.400	0-0	.000	0-1	.000	1	1	2	7.5	5	1	1	1	0	4	10.8
NORTH CAROLINA	1/29/19	*	34	3-6	.500	0-0	.000	1-1	1.000	2	4	6	7.4	3	2	2	1	0	7	10.7
Totals		15	582	84-147	.571	0-0	.000	45-67	.672	58	90	148	7.4	59	27	48	47	9	213	10.7

Games played: 20 Minutes/game: 29.1 Points/game: 10.7 FG Pct: 57.1 FT Pct: 67.2 Rebounds/game: 7.4 Assists/game: 1.4 Turnovers/game: 2.4 Assist/turnover ratio: 0.6 Steals/game: 0.5 Blocks/game: 2.4

# #02 Phillips, Shembari

				Tota	al	3-Poin	ters	Free th	rows		Rebou	nds								
Opponent	Date	gs	min	fg-fga	pct	3fg-fga	pct	ft-fta	pct	off	def	tot	avg	pf	a	t/o	blk	stl	pts	avg
LAMAR	11/9/18	*	25	4-7	.571	1-3	.333	1-1	1.000	0	4	4	4.0	2	4	3	0	3	10	10.0
at Tennessee	11/13/18	*	22	1-4	.250	0-2	.000	0-1	.000	0	1	1	2.5	3	1	0	0	0	2	6.0
EAST CAROLINA	11/16/18	*	17	2-4	.500	1-2	.500	0-0	.000	0	0	0	1.7	1	2	1	0	1	5	5.7
UTRGV	11/21/18	*	21	2-5	.400	0-3	.000	2-2	1.000	0	0	0	1.3	2	0	1	0	0	6	5.8
PRAIRIE VIEW	11/23/18	*	12	2-5	.400	0-1	.000	1-1	1.000	0	1	1	1.2	3	0	1	0	0	5	5.6
at Northwestern	11/28/18	*	21	0-2	.000	0-0	.000	0-0	.000	0	2	2	1.3	2	1	0	0	0	0	4.7
vs St. John's	12/1/18		8	0-1	.000	0-1	.000	0-0	.000	0	4	4	1.7	0	0	1	1	0	0	4.0
FLORIDA A&M	12/9/18		15	1-2	.500	0-1	.000	3-4	.750	0	4	4	2.0	1	0	6	0	0	5	4.1
GARDNER-WEBB	12/17/18		1	0-0	.000	0-0	.000	0-0	.000	0	0	0	1.8	1	0	0	0	0	0	3.7
at Arkansas	12/19/18		dnp	-	-	-	-	-	-	-	-	-	-	-	-	-	-	-	-	-
KENNESAW STATE	12/28/18		12	1-3	.333	1-2	.500	0-0	.000	0	0	0	1.6	2	3	0	0	0	3	3.6
USC UPSTATE	1/2/19		7	1-1	1.000	1-1	1.000	0-0	.000	0	0	0	1.5	3	1	1	0	0	3	3.5
VIRGINIA TECH	1/9/19		6	0-0	.000	0-0	.000	0-0	.000	0	1	1	1.4	0	0	0	0	0	0	3.3
at Syracuse	1/12/19		dnp	-	-	-	-	-	-	-	-	-	-	-	-	-	-	-	-	-
at Clemson	1/16/19		10	1-2	.500	0-0	.000	0-0	.000	0	1	1	1.4	3	0	0	0	0	2	3.2
LOUISVILLE	1/19/19		22	0-3	.000	0-2	.000	0-0	.000	0	2	2	1.4	1	2	1	1	2	0	2.9
NOTRE DAME	1/22/19		2	0-0	.000	0-0	.000	0-0	.000	0	0	0	1.3	0	0	0	0	0	0	2.7
at Duke	1/26/19		1	0-0	.000	0-0	.000	0-0	.000	0	0	0	1.3	0	1	1	1	0	0	2.6
Totals		6	202	15-39	.385	4-18	.222	7-9	.778	0	20	20	1.3	24	15	16	3	6	41	2.6

Games played: 16 Minutes/game: 12.6 Points/game: 2.6 FG Pct: 38.5 3FG Pct: 22.2 FT Pct: 77.8 Rebounds/game: 1.3 Assists/game: 0.9 Turnovers/game: 1.0 Assist/turnover ratio: 0.9 Steals/game: 0.4 Blocks/game: 0.2

# Georgia Tech Individual Game-by-Game (as of Jan 29, 2019) **All games**

# #03 Cole, Evan

				Tota	al l	3-Point	ters	Free th	rows		Rebou	nds								
Opponent	Date	gs	min	fg-fga	pct	3fg-fga	pct	ft-fta	pct	off	def	tot	avg	pf	a	t/o	blk	stl	pts	avg
LAMAR	11/9/18	*	16	1-4	.250	0-1	.000	3-4	.750	0	2	2	2.0	1	1	1	0	2	5	5.0
at Tennessee	11/13/18	*	12	0-2	.000	0-1	.000	0-0	.000	0	3	3	2.5	2	0	0	0	0	0	2.5
vs St. John's	12/1/18		dnp	-	-	-	-	-	-	-	-	-	-	-	-	-	-	-	-	-
FLORIDA A&M	12/9/18		8	0-2	.000	0-0	.000	4-4	1.000	0	0	0	1.7	0	0	1	1	0	4	3.0
GARDNER-WEBB	12/17/18		3	0-0	.000	0-0	.000	0-0	.000	0	1	1	1.5	0	0	0	0	0	0	2.3
at Arkansas	12/19/18		dnp	-	-	-	-	-	-	-	-	-	-	-	-	-	-	-	-	-
KENNESAW STATE	12/28/18		13	5-7	.714	1-3	.333	0-0	.000	0	3	3	1.8	0	1	0	0	2	11	4.0
USC UPSTATE	1/2/19		19	6-8	.750	1-3	.333	3-4	.750	1	4	5	2.3	4	2	0	0	0	16	6.0
WAKE FOREST	1/5/19		15	4-5	.800	1-2	.500	0-0	.000	0	4	4	2.6	4	0	1	2	1	9	6.4
VIRGINIA TECH	1/9/19		6	0-1	.000	0-1	.000	0-0	.000	0	0	0	2.3	1	0	1	0	0	0	5.6
at Syracuse	1/12/19		20	2-2	1.000	0-0	.000	4-6	.667	2	6	8	2.9	2	2	2	0	1	8	5.9
at Clemson	1/16/19	*	7	0-2	.000	0-0	.000	0-0	.000	0	1	1	2.7	2	0	0	0	0	0	5.3
LOUISVILLE	1/19/19		23	2-6	.333	0-2	.000	0-2	.000	0	5	5	2.9	4	1	4	0	1	4	5.2
NOTRE DAME	1/22/19		3	0-0	.000	0-0	.000	0-0	.000	0	0	0	2.7	0	0	0	0	0	0	4.8
at Duke	1/26/19		24	3-7	.429	0-2	.000	1-2	.500	2	2	4	2.8	2	1	2	1	1	7	4.9
NORTH CAROLINA	1/29/19		10	1-2	.500	0-1	.000	0-0	.000	0	2	2	2.7	3	0	3	1	0	2	4.7
Totals		3	179	24-48	.500	3-16	.188	15-22	.682	5	33	38	2.7	25	8	15	5	8	66	4.7

Games played: 14 Minutes/game: 12.8 Points/game: 4.7 FG Pct: 50.0 3FG Pct: 18.8 FT Pct: 68.2 Rebounds/game: 2.7 Assists/game: 0.6 Turnovers/game: 1.1 Assist/turnover ratio: 0.5 Steals/game: 0.6 Blocks/game: 0.4

## #04 Alston, Brandon

				Tota		3-Poin	ters	Free th	rows		Rebou	nds								
Opponent	Date	gs	min	fg-fga	pct	3fg-fga	pct	ft-fta	pct	off	def	tot	avg	pf	a	t/o	blk	stl	pts	avg
LAMAR	11/9/18		19	6-10	.600	4-5	.800	1-4	.250	0	0	0	0.0	0	2	1	0	0	17	17.0
at Tennessee	11/13/18		24	4-8	.500	0-1	.000	8-8	1.000	1	3	4	2.0	2	1	1	0	2	16	16.5
EAST CAROLINA	11/16/18		21	3-6	.500	1-1	1.000	2-2	1.000	1	2	3	2.3	0	1	2	0	0	9	14.0
UTRGV	11/21/18	*	26	3-5	.600	0-1	.000	3-4	.750	0	2	2	2.3	2	0	2	0	0	9	12.8
PRAIRIE VIEW	11/23/18		28	4-8	.500	2-3	.667	4-5	.800	0	2	2	2.2	1	0	0	0	0	14	13.0
at Northwestern	11/28/18		26	2-8	.250	1-3	.333	1-3	.333	0	2	2	2.2	2	2	2	0	1	6	11.8
vs St. John's	12/1/18	*	27	4-8	.500	3-4	.750	3-3	1.000	1	3	4	2.4	4	2	4	1	1	14	12.1
FLORIDA A&M	12/9/18	*	25	5-8	.625	1-3	.333	4-4	1.000	0	3	3	2.5	3	1	1	0	2	15	12.5
GARDNER-WEBB	12/17/18	*	36	2-9	.222	0-3	.000	0-0	.000	0	3	3	2.6	4	5	2	1	1	4	11.6
at Arkansas	12/19/18		17	1-2	.500	0-1	.000	0-0	.000	0	0	0	2.3	3	1	4	0	0	2	10.6
GEORGIA	12/22/18		14	2-4	.500	1-2	.500	1-1	1.000	0	1	1	2.2	3	0	1	0	0	6	10.2
KENNESAW STATE	12/28/18		17	3-8	.375	3-8	.375	1-1	1.000	0	1	1	2.1	0	4	2	0	0	10	10.2
USC UPSTATE	1/2/19		24	4-6	.667	1-3	.333	1-2	.500	1	3	4	2.2	2	1	2	0	0	10	10.2
WAKE FOREST	1/5/19		20	4-7	.571	0-3	.000	6-6	1.000	0	0	0	2.1	2	1	1	0	0	14	10.4
VIRGINIA TECH	1/9/19		17	2-4	.500	1-3	.333	2-2	1.000	0	3	3	2.1	3	0	3	0	0	7	10.2
at Syracuse	1/12/19		2	0-1	.000	0-0	.000	0-0	.000	0	0	0	2.0	0	0	0	0	0	0	9.6
at Clemson	1/16/19		dnp	-	-	-	-	-	-	-	-	-	-	-	-	-	-	-	-	-
Totals		4	343	49-102	.480	18-44	.409	37-45	.822	4	28	32	2.0	31	21	28	2	7	153	9.6

Games played: 16 Minutes/game: 21.4 Points/game: 9.6 FG Pct: 48.0 3FG Pct: 40.9 FT Pct: 82.2 Rebounds/game: 2.0 Assists/game: 1.3 Turnovers/game: 1.8 Assist/turnover ratio: 0.8 Steals/game: 0.4 Blocks/game: 0.1

# **2018-19 Georgia Tech Basketball** Georgia Tech Individual Game-by-Game (as of Jan 29, 2019) All games

# #05 Wright, Moses

				Tota	ı	3-Poin	ters	Free th	rows		Rebou	nds								
Opponent	Date	gs	min	fg-fga	pct	3fg-fga	pct	ft-fta	pct	off	def	tot	avg	pf	a	t/o	blk	stl	pts	avg
LAMAR	11/9/18		17	4-6	.667	0-2	.000	0-1	.000	0	4	4	4.0	1	1	1	1	0	8	8.0
at Tennessee	11/13/18		23	2-6	.333	1-2	.500	2-2	1.000	2	1	3	3.5	2	1	2	0	3	7	7.5
EAST CAROLINA	11/16/18	*	16	2-6	.333	1-1	1.000	1-3	.333	2	4	6	4.3	1	0	2	1	0	6	7.0
UTRGV	11/21/18	*	23	5-8	.625	0-0	.000	1-4	.250	0	4	4	4.3	1	1	0	1	0	11	8.0
PRAIRIE VIEW	11/23/18	*	11	2-4	.500	0-1	.000	0-1	.000	0	2	2	3.8	0	0	0	0	0	4	7.2
at Northwestern	11/28/18	*	16	0-4	.000	0-0	.000	1-2	.500	0	1	1	3.3	1	0	0	0	1	1	6.2
vs St. John's	12/1/18	*	25	5-8	.625	0-2	.000	2-2	1.000	1	2	3	3.3	2	0	1	0	1	12	7.0
FLORIDA A&M	12/9/18	*	17	2-4	.500	0-1	.000	1-2	.500	1	3	4	3.4	2	0	2	0	1	5	6.8
GARDNER-WEBB	12/17/18	*	18	2-8	.250	0-1	.000	0-0	.000	1	4	5	3.6	1	1	0	1	0	4	6.4
at Arkansas	12/19/18	*	17	1-6	.167	0-1	.000	2-4	.500	1	3	4	3.6	0	1	0	1	0	4	6.2
GEORGIA	12/22/18	*	23	3-6	.500	0-0	.000	1-1	1.000	0	4	4	3.6	2	1	1	0	0	7	6.3
KENNESAW STATE	12/28/18	*	23	5-8	.625	0-0	.000	0-0	.000	0	6	6	3.8	3	5	3	1	1	10	6.6
USC UPSTATE	1/2/19	*	12	0-4	.000	0-1	.000	0-2	.000	0	2	2	3.7	1	0	0	1	0	0	6.1
WAKE FOREST	1/5/19	*	20	3-7	.429	0-1	.000	0-0	.000	1	4	5	3.8	2	3	1	1	1	6	6.1
VIRGINIA TECH	1/9/19	*	14	0-1	.000	0-0	.000	0-0	.000	0	4	4	3.8	1	1	2	0	0	0	5.7
at Syracuse	1/12/19		dnp	-	-	-	-	-	-	-	-	-	-	-	-	-	-	-	-	-
at Clemson	1/16/19		21	4-7	.571	0-2	.000	1-4	.250	0	4	4	3.8	2	1	1	0	1	9	5.9
LOUISVILLE	1/19/19	*	21	3-5	.600	0-1	.000	1-2	.500	0	3	3	3.8	2	0	2	0	0	7	5.9
NOTRE DAME	1/22/19		3	0-0	.000	0-0	.000	0-0	.000	0	0	0	3.6	0	0	2	0	0	0	5.6
at Duke	1/26/19		7	1-1	1.000	0-0	.000	0-0	.000	0	1	1	3.4	1	0	0	0	0	2	5.4
NORTH CAROLINA	1/29/19		15	1-5	.200	0-0	.000	2-2	1.000	0	4	4	3.5	1	0	0	0	0	4	5.4
Totals		14	342	45-104	.433	2-16	.125	15-32	.469	9	60	69	3.5	26	16	20	8	9	107	5.4

Games played: 20 Minutes/game: 17.1 Points/game: 5.4 FG Pct: 43.3 3FG Pct: 12.5 FT Pct: 46.9

Rebounds/game: 3.5 Assists/game: 0.8 Turnovers/game: 1.0 Assist/turnover ratio: 0.8 Steals/game: 0.5 Blocks/game: 0.4

# Georgia Tech Individual Game-by-Game (as of Jan 29, 2019) **All games**

# #10 Alvarado, Jose

				Total		3-Poin	ters	Free th	rows		Rebou	nds								
Opponent	Date	gs	min	fg-fga	pct	3fg-fga	pct	ft-fta	pct	off	def	tot	avg	pf	a	t/o	blk	stl	pts	avg
LAMAR	11/9/18	*	34	6-12	.500	2-7	.286	0-0	.000	1	2	3	3.0	3	5	3	0	2	14	14.0
at Tennessee	11/13/18	*	30	3-11	.273	2-6	.333	0-0	.000	0	1	1	2.0	5	1	1	0	0	8	11.0
EAST CAROLINA	11/16/18	*	27	4-7	.571	1-3	.333	0-0	.000	1	3	4	2.7	1	6	3	1	3	9	10.3
UTRGV	11/21/18		19	3-8	.375	3-6	.500	3-6	.500	0	3	3	2.8	3	3	1	0	2	12	10.8
PRAIRIE VIEW	11/23/18	*	36	6-11	.545	1-5	.200	2-3	.667	1	2	3	2.8	2	6	1	0	4	15	11.6
at Northwestern	11/28/18	*	34	7-15	.467	2-5	.400	8-9	.889	2	1	3	2.8	3	0	4	1	2	24	13.7
vs St. John's	12/1/18	*	38	5-15	.333	0-6	.000	7-8	.875	0	3	3	2.9	4	4	2	0	1	17	14.1
FLORIDA A&M	12/9/18	*	20	2-5	.400	0-2	.000	0-0	.000	0	2	2	2.8	2	1	2	0	1	4	12.9
GARDNER-WEBB	12/17/18	*	40	8-16	.500	2-9	.222	1-1	1.000	0	3	3	2.8	4	1	2	0	1	19	13.6
at Arkansas	12/19/18	*	40	9-15	.600	2-5	.400	0-1	.000	0	9	9	3.4	1	1	4	0	2	20	14.2
GEORGIA	12/22/18	*	40	3-20	.150	0-6	.000	5-7	.714	2	6	8	3.8	3	5	4	0	4	11	13.9
KENNESAW STATE	12/28/18	*	23	4-7	.571	2-5	.400	0-0	.000	0	3	3	3.8	1	2	1	0	2	10	13.6
USC UPSTATE	1/2/19	*	26	3-6	.500	0-2	.000	2-3	.667	0	5	5	3.8	0	4	2	0	0	8	13.2
WAKE FOREST	1/5/19	*	37	3-9	.333	1-6	.167	6-6	1.000	0	4	4	3.9	2	7	0	0	2	13	13.1
VIRGINIA TECH	1/9/19	*	39	6-11	.545	3-5	.600	5-8	.625	0	1	1	3.7	4	4	4	0	2	20	13.6
at Syracuse	1/12/19	*	38	5-6	.833	3-3	1.000	6-7	.857	0	3	3	3.6	2	2	4	0	3	19	13.9
at Clemson	1/16/19	*	35	3-9	.333	2-4	.500	2-4	.500	0	5	5	3.7	3	3	2	0	0	10	13.7
NOTRE DAME	1/22/19	*	38	4-12	.333	2-7	.286	6-6	1.000	0	3	3	3.7	1	2	4	0	3	16	13.8
at Duke	1/26/19	*	39	3-10	.300	0-3	.000	1-2	.500	2	5	7	3.8	3	6	5	0	1	7	13.5
NORTH CAROLINA	1/29/19	*	28	2-9	.222	1-4	.250	0-0	.000	1	4	5	3.9	0	5	3	0	4	5	13.1
Totals		19	661	89-214	.416	29-99	.293	54-71	.761	10	68	78	3.9	47	68	52	2	39	261	13.1

Games played: 20 Minutes/game: 33.0 Points/game: 13.1 FG Pct: 41.6 3FG Pct: 29.3 FT Pct: 76.1 Rebounds/game: 3.9 Assists/game: 3.4 Turnovers/game: 2.6 Assist/turnover ratio: 1.3 Steals/game: 2.0 Blocks/game: 0.1

# #11 Jester, Evan

			Tota	ıl	3-Point	ters	Free th	rows		Rebou	nds								
Opponent	Date g	s min	fg-fga	pct	3fg-fga	pct	ft-fta	pct	off	def	tot	avg	pf	a	t/o	blk	stl	pts	avg
at Tennessee	11/13/18	dnp	-	-	-	-	-	-	-	-	-	-	-	-	-	-	-	-	
EAST CAROLINA	11/16/18	2	0-0	.000	0-0	.000	0-0	.000	0	0	0	0.0	0	0	1	0	0	0	0.0
UTRGV	11/21/18	1	0-0	.000	0-0	.000	0-2	.000	0	1	1	0.5	0	0	0	0	0	0	0.0
vs St. John's	12/1/18	dnp	-	-	-	-	-	-	-	-	-	-	-	-	-	-	-	-	-
at Arkansas	12/19/18	dnp	-	-	-	-	-	-	-	-	-	-	-	-	-	-	-	-	-
at Syracuse	1/12/19	dnp	-	-	-	-	-	-	-	-	-	-	-	-	-	-	-	-	-
at Clemson	1/16/19	dnp	-	-	-	-	-	-	-	-	-	-	-	-	-	-	-	-	-
Totals	(	) 3	0-0	.000	0-0	.000	0-2	.000	0	1	1	0.5	0	0	1	0	0	0	0.0

Games played: 2 Minutes/game: 1.5 FT Pct: 0.0 Rebounds/game: 0.5 Turnovers/game: 0.5

# Georgia Tech Individual Game-by-Game (as of Jan 29, 2019) **All games**

# #12 Moore, Khalid

				Tota	al	3-Poin	ters	Free th	rows		Rebou	nds	1							
Opponent	Date	gs	min	fg-fga	pct	3fg-fga	pct	ft-fta	pct	off	def	tot	avg	pf	a	t/o	blk	stl	pts	avg
LAMAR	11/9/18		7	0-0	.000	0-0	.000	0-0	.000	0	1	1	1.0	1	1	0	0	0	0	0.0
at Tennessee	11/13/18		10	1-5	.200	0-1	.000	2-2	1.000	0	1	1	1.0	1	1	0	0	0	4	2.0
EAST CAROLINA	11/16/18		9	1-1	1.000	0-0	.000	2-4	.500	0	1	1	1.0	1	1	2	0	0	4	2.7
UTRGV	11/21/18		12	0-1	.000	0-0	.000	0-0	.000	1	3	4	1.8	2	0	0	0	0	0	2.0
at Northwestern	11/28/18		15	0-2	.000	0-0	.000	2-2	1.000	1	2	3	2.0	3	3	0	0	2	2	2.0
vs St. John's	12/1/18		15	1-2	.500	0-0	.000	4-4	1.000	0	1	1	1.8	4	2	0	0	1	6	2.7
FLORIDA A&M	12/9/18		18	6-6	1.000	2-2	1.000	0-0	.000	1	2	3	2.0	0	0	1	1	2	14	4.3
GARDNER-WEBB	12/17/18		11	2-2	1.000	0-0	.000	2-2	1.000	0	1	1	1.9	1	1	1	0	0	6	4.5
at Arkansas	12/19/18	*	34	3-7	.429	0-1	.000	4-6	.667	0	3	3	2.0	2	3	1	0	0	10	5.1
GEORGIA	12/22/18	*	17	1-7	.143	0-2	.000	0-0	.000	1	0	1	1.9	2	1	2	1	0	2	4.8
KENNESAW STATE	12/28/18	*	25	1-2	.500	1-1	1.000	2-2	1.000	0	1	1	1.8	1	1	2	0	0	5	4.8
USC UPSTATE	1/2/19	*	20	3-5	.600	0-0	.000	2-2	1.000	0	0	0	1.7	1	1	1	0	1	8	5.1
WAKE FOREST	1/5/19	*	18	0-0	.000	0-0	.000	6-6	1.000	0	2	2	1.7	2	2	2	0	2	6	5.2
VIRGINIA TECH	1/9/19	*	15	1-2	.500	0-0	.000	0-0	.000	0	3	3	1.8	4	2	1	0	0	2	4.9
at Syracuse	1/12/19		7	0-0	.000	0-0	.000	0-0	.000	0	0	0	1.7	2	1	0	0	1	0	4.6
at Clemson	1/16/19		18	2-2	1.000	0-0	.000	1-3	.333	0	1	1	1.6	2	0	0	0	0	5	4.6
LOUISVILLE	1/19/19	*	30	2-5	.400	0-1	.000	1-5	.200	0	3	3	1.7	2	2	0	0	1	5	4.6
NOTRE DAME	1/22/19		16	3-3	1.000	1-1	1.000	0-1	.000	0	2	2	1.7	4	1	2	0	0	7	4.8
at Duke	1/26/19		14	0-1	.000	0-0	.000	0-0	.000	1	0	1	1.7	0	0	0	0	0	0	4.5
NORTH CAROLINA	1/29/19		15	2-2	1.000	0-0	.000	4-4	1.000	0	0	0	1.6	1	0	2	0	0	8	4.7
Totals		7	326	29-55	.527	4-9	.444	32-43	.744	5	27	32	1.6	36	23	17	2	10	94	4.7

Games played: 20 Minutes/game: 16.3 Points/game: 4.7 FG Pct: 52.7 3FG Pct: 44.4 FT Pct: 74.4 Rebounds/game: 1.6 Assists/game: 1.2 Turnovers/game: 0.9 Assist/turnover ratio: 1.4 Steals/game: 0.5 Blocks/game: 0.1

# #13 Haywood II, Curtis

				Total		3-Point	ers	Free th	rows		Rebou	nds								
Opponent	Date	gs	min	fg-fga	pct	3fg-fga	pct	ft-fta	pct	off	def	tot	avg	pf	a	t/o	blk	stl	pts	avg
LAMAR	11/9/18	*	26	4-9	.444	3-7	.429	2-2	1.000	0	0	0	0.0	1	4	0	0	1	13	13.0
at Tennessee	11/13/18	*	15	1-5	.200	0-4	.000	0-0	.000	0	3	3	1.5	1	0	1	0	0	2	7.5
EAST CAROLINA	11/16/18	*	20	5-9	.556	3-5	.600	5-6	.833	0	3	3	2.0	0	0	1	0	2	18	11.0
UTRGV	11/21/18	*	26	2-4	.500	2-4	.500	1-2	.500	0	7	7	3.3	2	6	1	0	4	7	10.0
PRAIRIE VIEW	11/23/18	*	25	4-8	.500	1-5	.200	1-2	.500	0	4	4	3.4	1	3	1	0	0	10	10.0
at Northwestern	11/28/18	*	16	1-4	.250	1-3	.333	0-0	.000	0	0	0	2.8	2	0	3	0	0	3	8.8
vs St. John's	12/1/18	*	21	2-7	.286	0-4	.000	1-1	1.000	0	1	1	2.6	3	1	1	0	0	5	8.3
FLORIDA A&M	12/9/18	*	21	3-4	.750	1-2	.500	0-1	.000	1	2	3	2.6	0	2	0	0	1	7	8.1
GARDNER-WEBB	12/17/18	*	25	4-8	.500	4-8	.500	0-0	.000	0	1	1	2.4	0	1	0	0	0	12	8.6
at Arkansas	12/19/18		19	2-6	.333	2-5	.400	0-0	.000	1	1	2	2.4	5	3	3	0	2	6	8.3
GEORGIA	12/22/18		21	2-6	.333	2-5	.400	0-0	.000	0	0	0	2.2	0	1	0	0	0	6	8.1
KENNESAW STATE	12/28/18		17	2-5	.400	0-2	.000	1-1	1.000	1	0	1	2.1	2	2	2	0	1	5	7.8
USC UPSTATE	1/2/19		21	3-6	.500	2-5	.400	2-2	1.000	0	4	4	2.2	3	4	1	0	2	10	8.0
WAKE FOREST	1/5/19		11	1-4	.250	1-4	.250	2-2	1.000	1	1	2	2.2	2	1	0	0	3	5	7.8
at Syracuse	1/12/19	*	38	6-10	.600	3-6	.500	0-0	.000	1	3	4	2.3	3	7	5	1	2	15	8.3
at Clemson	1/16/19	*	30	2-3	.667	2-3	.667	2-2	1.000	0	0	0	2.2	0	2	3	0	3	8	8.3
LOUISVILLE	1/19/19	*	30	1-6	.167	0-2	.000	0-0	.000	1	4	5	2.4	0	3	1	2	1	2	7.9
NOTRE DAME	1/22/19	*	24	0-5	.000	0-5	.000	0-0	.000	0	3	3	2.4	1	1	1	0	1	0	7.4
at Duke	1/26/19	*	25	2-6	.333	1-3	.333	0-0	.000	0	5	5	2.5	0	1	1	0	3	5	7.3
NORTH CAROLINA	1/29/19	*	26	2-10	.200	0-6	.000	1-2	.500	1	3	4	2.6	0	6	2	0	2	5	7.2
Totals		15	457	49-125	.392	28-88	.318	18-23	.783	7	45	52	2.6	26	48	27	3	28	144	7.2

Games played: 20 Minutes/game: 22.9 Points/game: 7.2 FG Pct: 39.2 3FG Pct: 31.8 FT Pct: 78.3

Rebounds/game: 2.6 Assists/game: 2.4 Turnovers/game: 1.4 Assist/turnover ratio: 1.8 Steals/game: 1.4 Blocks/game: 0.2

Georgia Tech Individual Game-by-Game (as of Jan 29, 2019) **All games** 

# #24 Ogbonda, Sylvester

				Tota	al	3-Point	ers	Free th	rows		Rebou	nds								
Opponent	Date	gs	min	fg-fga	pct	3fg-fga	pct	ft-fta	pct	off	def	tot	avg	pf	a	t/o	blk	stl	pts	avg
LAMAR	11/9/18		23	2-5	.400	0-0	.000	3-5	.600	5	4	9	9.0	5	4	3	1	1	7	7.0
at Tennessee	11/13/18		8	0-1	.000	0-0	.000	2-2	1.000	1	1	2	5.5	3	0	1	0	0	2	4.5
EAST CAROLINA	11/16/18		7	1-3	.333	0-0	.000	0-0	.000	0	3	3	4.7	1	0	1	0	0	2	3.7
UTRGV	11/21/18		5	1-2	.500	0-0	.000	1-3	.333	0	1	1	3.8	2	0	0	0	0	3	3.5
vs St. John's	12/1/18		dnp	-	-	-	-	-	-	-	-	-	-	-	-	-	-	-	-	-
FLORIDA A&M	12/9/18		4	1-1	1.000	0-0	.000	0-0	.000	0	0	0	3.0	0	0	0	0	0	2	3.2
at Arkansas	12/19/18		dnp	-	-	-	-	-	-	-	-	-	-	-	-	-	-	-	-	-
KENNESAW STATE	12/28/18		2	0-1	.000	0-0	.000	0-0	.000	0	0	0	2.5	1	0	0	0	0	0	2.7
at Syracuse	1/12/19		dnp	-	-	-	-	-	-	-	-	-	-	-	-	-	-	-	-	-
at Clemson	1/16/19		7	1-1	1.000	0-0	.000	0-0	.000	1	0	1	2.3	0	0	0	2	0	2	2.6
LOUISVILLE	1/19/19		4	0-2	.000	0-0	.000	0-0	.000	0	0	0	2.0	1	0	1	0	0	0	2.3
at Duke	1/26/19		3	0-1	.000	0-0	.000	0-0	.000	0	1	1	1.9	0	0	0	0	1	0	2.0
NORTH CAROLINA	1/29/19		4	0-1	.000	0-0	.000	0-0	.000	0	0	0	1.7	0	0	0	0	0	0	1.8
Totals		0	67	6-18	.333	0-0	.000	6-10	.600	7	10	17	1.7	13	4	6	3	2	18	1.8

Games played: 10 Minutes/game: 6.7 Points/game: 1.8 FG Pct: 33.3 FT Pct: 60.0 Rebounds/game: 1.7 Assists/game: 0.4 Turnovers/game: 0.6 Assist/turnover ratio: 0.7 Steals/game: 0.2 Blocks/game: 0.3

# #32 Schafer, Avi

			Tota	ı	3-Point	ers	Free th	rows		Rebou	nds								
Opponent	Date gs	s min	fg-fga	pct	3fg-fga	pct	ft-fta	pct	off	def	tot	avg	pf	a	t/o	blk	stl	pts	avg
at Tennessee	11/13/18	dnp	-	-	-	-	-	-	-	-	-	-	-	-	-	-	-	-	-
EAST CAROLINA	11/16/18	3	0-0	.000	0-0	.000	0-0	.000	0	0	0	0.0	1	0	0	0	0	0	0.0
UTRGV	11/21/18	1	0-0	.000	0-0	.000	0-0	.000	2	0	2	1.0	0	0	0	0	0	0	0.0
vs St. John's	12/1/18	dnp	-	-	-	-	-	-	-	-	-	-	-	-	-	-	-	-	-
Totals	0	4	0-0	.000	0-0	.000	0-0	.000	2	0	2	1.0	1	0	0	0	0	0	0.0

Games played: 2 Minutes/game: 2.0 Rebounds/game: 1.0

# Georgia Tech Individual Game-by-Game (as of Jan 29, 2019) **All games**

# #34 Gueye, Abdoulaye

				Tota	ı	3-Point	ers	Free th	rows		Rebou	nds	1							
Opponent	Date	gs	min	fg-fga	pct	3fg-fga	pct	ft-fta	pct	off	def	tot	avg	pf	а	t/o	blk	stl	pts	avg
LAMAR	11/9/18	*	12	2-4	.500	0-0	.000	1-2	.500	1	6	7	7.0	5	1	1	5	0	5	5.0
at Tennessee	11/13/18	*	18	3-8	.375	0-0	.000	1-2	.500	1	3	4	5.5	2	0	0	1	1	7	6.0
EAST CAROLINA	11/16/18	*	21	3-6	.500	0-1	.000	0-0	.000	1	3	4	5.0	3	1	2	0	3	6	6.0
UTRGV	11/21/18	*	20	2-5	.400	0-0	.000	4-4	1.000	2	2	4	4.8	1	0	0	1	3	8	6.5
PRAIRIE VIEW	11/23/18	*	24	1-4	.250	0-0	.000	4-4	1.000	1	4	5	4.8	3	2	3	0	0	6	6.4
at Northwestern	11/28/18	*	15	3-5	.600	0-0	.000	0-2	.000	2	1	3	4.5	2	0	2	0	0	6	6.3
vs St. John's	12/1/18		7	0-1	.000	0-0	.000	0-0	.000	1	2	3	4.3	1	1	1	1	0	0	5.4
FLORIDA A&M	12/9/18		13	0-1	.000	0-0	.000	0-0	.000	0	1	1	3.9	1	1	1	1	0	0	4.8
GARDNER-WEBB	12/17/18		5	0-1	.000	0-0	.000	0-0	.000	0	0	0	3.4	0	0	0	0	0	0	4.2
at Arkansas	12/19/18		6	1-2	.500	0-0	.000	0-0	.000	1	1	2	3.3	1	0	0	0	1	2	4.0
GEORGIA	12/22/18		4	1-3	.333	0-0	.000	0-0	.000	1	1	2	3.2	0	0	0	1	0	2	3.8
KENNESAW STATE	12/28/18		19	7-7	1.000	0-0	.000	2-3	.667	2	6	8	3.6	2	3	1	2	0	16	4.8
USC UPSTATE	1/2/19		13	3-4	.750	0-0	.000	0-0	.000	0	5	5	3.7	2	4	4	2	0	6	4.9
WAKE FOREST	1/5/19		10	1-3	.333	0-0	.000	1-3	.333	1	1	2	3.6	2	0	2	2	1	3	4.8
VIRGINIA TECH	1/9/19		27	4-7	.571	1-3	.333	2-4	.500	1	5	6	3.7	4	0	2	2	0	11	5.2
at Syracuse	1/12/19	*	23	5-7	.714	0-0	.000	0-0	.000	1	1	2	3.6	2	1	3	0	1	10	5.5
at Clemson	1/16/19		dnp	-	-	-	-	-	-	-	-	-	-	-	-	-	-	-	-	-
NOTRE DAME	1/22/19	*	37	5-12	.417	0-1	.000	3-6	.500	4	4	8	3.9	4	2	1	1	2	13	5.9
at Duke	1/26/19	*	29	7-16	.438	0-0	.000	0-0	.000	3	5	8	4.1	5	0	2	0	0	14	6.4
NORTH CAROLINA	1/29/19	*	36	7-14	.500	0-1	.000	0-0	.000	1	3	4	4.1	4	0	2	4	2	14	6.8
Totals		10	339	55-110	.500	1-6	.167	18-30	.600	24	54	78	4.1	44	16	27	23	14	129	6.8

Games played: 19 Minutes/game: 17.8 Points/game: 6.8 FG Pct: 50.0 3FG Pct: 16.7 FT Pct: 60.0 Rebounds/game: 4.1 Assists/game: 0.8 Turnovers/game: 1.4 Assist/turnover ratio: 0.6 Steals/game: 0.7 Blocks/game: 1.2

# #35 Sjolund, Kristian

				Tota	al	3-Poin	ters	Free th	rows		Rebou	nds								
Opponent	Date	gs	min	fg-fga	pct	3fg-fga	pct	ft-fta	pct	off	def	tot	avg	pf	a	t/o	blk	stl	pts	avg
LAMAR	11/9/18		4	0-1	.000	0-1	.000	0-0	.000	0	0	0	0.0	2	1	0	0	0	0	0.0
at Tennessee	11/13/18		1	0-0	.000	0-0	.000	0-0	.000	0	0	0	0.0	3	0	0	0	0	0	0.0
EAST CAROLINA	11/16/18		11	0-2	.000	0-2	.000	2-2	1.000	0	3	3	1.0	0	0	1	0	0	2	0.7
UTRGV	11/21/18		5	0-2	.000	0-2	.000	0-0	.000	0	1	1	1.0	2	0	1	0	0	0	0.5
vs St. John's	12/1/18		dnp	-	-	-	-	-	-	-	-	-	-	-	-	-	-	-	-	-
FLORIDA A&M	12/9/18		9	1-3	.333	1-2	.500	0-0	.000	0	1	1	1.0	2	0	2	0	0	3	1.0
at Arkansas	12/19/18		dnp	-	-	-	-	-	-	-	-	-	-	-	-	-	-	-	-	-
GEORGIA	12/22/18		6	0-1	.000	0-1	.000	0-0	.000	0	0	0	8.0	0	0	0	0	0	0	8.0
KENNESAW STATE	12/28/18		6	0-0	.000	0-0	.000	0-0	.000	0	0	0	0.7	1	1	0	0	0	0	0.7
USC UPSTATE	1/2/19		1	0-0	.000	0-0	.000	0-0	.000	0	0	0	0.6	0	0	0	0	0	0	0.6
at Syracuse	1/12/19		dnp	-	-	-	-	-	-	-	-	-	-	-	-	-	-	-	-	-
at Clemson	1/16/19		5	0-0	.000	0-0	.000	0-0	.000	0	0	0	0.6	1	0	0	0	0	0	0.6
LOUISVILLE	1/19/19		6	0-1	.000	0-1	.000	1-2	.500	0	0	0	0.5	2	0	1	0	0	1	0.6
at Duke	1/26/19		1	1-1	1.000	1-1	1.000	0-0	.000	0	0	0	0.5	0	0	0	0	0	3	8.0
NORTH CAROLINA	1/29/19		3	0-1	.000	0-1	.000	0-0	.000	0	2	2	0.6	0	0	0	0	0	0	8.0
Totals	•	0	58	2-12	.167	2-11	.182	3-4	.750	0	7	7	0.6	13	2	5	0	0	9	0.8

Games played: 12 Minutes/game: 4.8 Points/game: 0.8 FG Pct: 16.7 3FG Pct: 18.2 FT Pct: 75.0 Rebounds/game: 0.6 Assists/game: 0.2 Turnovers/game: 0.4 Assist/turnover ratio: 0.4

**2018-19 Georgia Tech Basketball** Georgia Tech Individual Game-by-Game (as of Jan 29, 2019) All games

# #45 Medlock, Shaheed

			Total		3-Point	ers	Free th	rows		Rebou	nds								
Opponent	Date gs	min	fg-fga	pct	3fg-fga	pct	ft-fta	pct	off	def	tot	avg	pf	a	t/o	blk	stl	pts	avg
at Tennessee	11/13/18	dnp	-	-	-	-	-	-	-	-	-	-	-	-	-	-	-	-	-
EAST CAROLINA	11/16/18	1	0-0	.000	0-0	.000	0-0	.000	0	0	0	0.0	0	0	0	0	0	0	0.0
vs St. John's	12/1/18	dnp	-	-	-	-	-	-	-	-	-	-	-	-	-	-	-	-	-
at Arkansas	12/19/18	dnp	-	-	-	-	-	-	-	-	-	-	-	-	-	-	-	-	-
KENNESAW STATE	12/28/18	1	0-0	.000	0-0	.000	0-0	.000	0	0	0	0.0	1	0	0	0	0	0	0.0
at Syracuse	1/12/19	dnp	-	-	-	-	-	-	-	-	-	-	-	-	-	-	-	-	-
at Clemson	1/16/19	dnp	-	-	-	-	-	-	-	-	-	-	-	-	-	-	-	-	-
Totals	0	2	0-0	.000	0-0	.000	0-0	.000	0	0	0	0.0	1	0	0	0	0	0	0.0

Games played: 2 Minutes/game: 1.0

# #55 Rice, Malachi

				Total		3-Point	ers	Free th	rows		Rebou	nds								
Opponent	Date	gs	min	fg-fga	pct	3fg-fga	pct	ft-fta	pct	off	def	tot	avg	pf	a	t/o	blk	stl	pts	avg
at Tennessee	11/13/18		dnp	-	-	-	-	-	-	-	-	-	-	-	-	-	-	-	-	-
EAST CAROLINA	11/16/18		1	0-0	.000	0-0	.000	0-0	.000	0	0	0	0.0	1	0	0	0	0	0	0.0
UTRGV	11/21/18		1	0-1	.000	0-0	.000	0-0	.000	0	0	0	0.0	0	0	0	0	0	0	0.0
vs St. John's	12/1/18		dnp	-	-	-	-	-	-	-	-	-	-	-	-	-	-	-	-	-
at Arkansas	12/19/18		dnp	-	-	-	-	-	-	-	-	-	-	-	-	-	-	-	-	-
at Syracuse	1/12/19		dnp	-	-	-	-	-	-	-	-	-	-	-	-	-	-	-	-	-
at Clemson	1/16/19		dnp	-	-	-	-	-	-	-	-	-	-	-	-	-	-	-	-	-
Totals		0	2	0-1	.000	0-0	.000	0-0	.000	0	0	0	0.0	1	0	0	0	0	0	0.0

Games played: 2 Minutes/game: 1.0 FG Pct: 0.0

# **Individual Career History**

							Alston, Br	andor	1										
			Total		3-Point		F-Throw:	s		Rebo	unds								Scoring
Season	gp-gs	min/avg 758/23.7	fg-fga	.373	fg-fga	.356	ft-fta	.707	0ff	def	<u>tot</u> 57	<u>avg</u> 1.8	pf 40	<u>fo</u> 1	<u>ast</u> 50	<u>to</u> 36	blk 1	stl	<u>pts avg</u> 174 5.4
2017-18 2018-19	32-19 16-4	343/21.4	56-150 49-102	.480	21-59 18-44	.409	41-58 37-45	.822	18 4	39 28	32	2.0	48 31	0	21	30 28	1 2	11 7	174 5.4 153 9.6
TOTAL	48-23	1101/22.9	105-252	.417	39-103	.379	78-103	.757	22	67	89	1.9	79	1	71	64	3	18	327 6.8
							Alvarado	Jose											
			Total		3-Point	- 1	F-Throw:	s		Rebo	unds	- 1							Scoring
Season	gp-gs	min/avg	fg-fga	pct	fg-fga	pct	ft-fta	pct	off	def	tot	avg	pf	fo	ast	to	blk	stl	pts avg
2017-18 2018-19	25-25 20-19	874/35.0 661/33.0	99-221 89-214	.448 .416	40-108 29-99	.370 .293	65-81 54-71	.802 .761	15 10	78 68	93 78	3.7 3.9	60 47	1 1	77 68	59 52	2	43 39	303 12.1 261 13.1
TOTAL		1535/34.1	188-435	.432	69-207	.333	119-152	.783	25	146	171	3.8	107		145	111	4	82	564 12.5
							Cole, E	van											
		1	Total	1	3-Point	1	F-Throw:	.		Rebo	unds	1						1	Scoring
Season	qp-qs	min/avg	fg-fga	pct	fg-fga	pct	ft-fta	pct	off	def	tot	avg	pf	fo	ast	to	blk	stl	pts avg
2017-18	24-7	332/13.8	29-63	.460	6-22	.273	13-26	.500	18	44	62	2.6	44	3	11	15	8	7	77 3.2
2018-19 TOTAL	14-3 38-10	179/12.8 511/13.4	24-48 53-111	.500 .477	3-16 9-38	.188 .237	15-22 28-48	.682 .583	5 23	33 77	38 100	2.7 2.6	25 69	0	8 19	15 30	5 13	8 15	66 4.7 143 3.8
101112	00 10	011/10.1	00 111		, 00		Gueye, Abo	·				2.0	07	Ü	.,	00	10	.01	110 0.0
		1		1			oueye, Abi	iouiay				ı						1	
			Total		3-Point		F-Throw:			Rebo									Scoring
Season 2014-15	<b>gp-gs</b> 8-0	min/avg 34/4.3	fg-fga 2-5	.400	fg-fga 0-1	.000	ft-fta 0-2	.000	off 2	def 4	<u>tot</u> 6	<b>avg</b> 0.8	<b>pf</b> 3	<b>fo</b> 0	ast 0	<b>to</b> 5	blk 2	stl 3	pts avg 4 0.5
2014-13	20-3	202/10.1	11-28	.393	0-1	.000	1-6	.167	18	31	49	2.5	33	0	9	24	12	3	23 1.2
2017-18	31-23	672/21.7	71-152	.467	2-11	.182	38-63	.603	54	83	137	4.4	88	4	33	44	33	20	182 5.9
2018-19 TOTAL	19-10 78-36	339/17.8 1247/16.0	55-110 139-295	.500 .471	1-6 3-21	.167 .143	18-30 57-101	.600 .564	24 98	54 172	78 270	4.1 3.5	44 168	2 6	16 58	27 100	23 70	14 40	129 6.8 338 4.3
	7000	121771010	107 270		02.		laywood II					0.01	.00	ŭ				۰۰۹	
				1			iaywoou ii	, Curt	15			1						1	
Caaaan			Total		3-Point		F-Throw:		-11	Rebo			6	-			LII.		Scoring
Season 2017-18	gp-gs 15-7	min/avg 364/24.3	<u>fg-fga</u> 24-62	.387	<u>fg-fga</u> 17-46	.370	<u>ft-fta</u> 15-18	.833	<u>off</u> 8	<u>def</u> 35	tot 43	2.9	pf 32	<b>fo</b> 0	<u>ast</u> 35	<u>to</u> 17	<b>blk</b> 5	stl 13	pts avg 80 5.3
2018-19	20-15	457/22.9	49-125	.392	28-88	.318	18-23	.783	7	45	52	2.6	26	1	48	27	3	28	144 7.2
TOTAL	35-22	821/23.5	73-187	.390	45-134	.336	33-41	.805	15	80	95	2.7	58	1	83	44	8	41	224 6.4
						0	gbonda, S	ylvest	ter										
			Total		3-Point		F-Throw:	s		Rebo	unds								Scoring
Season	gp-gs	min/avg	fg-fga	pct	fg-fga	pct	ft-fta	pct	off	def	tot	avg	pf	fo	ast	to	blk	stl	pts avg
2016-17 2017-18	23-0 9-0	120/5.2 21/2.3	13-27 3-5	.481 .600	0-0 0-0	.000	10-16 1-3	.625	7 3	17 4	24 7	1.0 0.8	28 5	1 0	4 0	9 5	6 3	3	36 1.6 7 0.8
2017-10	10-0	67/6.7	6-18	.333	0-0	.000	6-10	.600	7	10	17	1.7	13	1	4	6	3	2	18 1.8
TOTAL	42-0	208/5.0	22-50	.440	0-0	.000	17-29	.586	17	31	48	1.1	46	2	8	20	12	5	61 1.5
							Wright, M	loses											
			Total		3-Point	- 1	F-Throw:	s		Rebo	unds	-							Scoring
Season	gp-gs	min/avg	fg-fga	pct	fg-fga	pct	ft-fta	pct	off	def	tot	avg	pf	fo	ast	to	blk	stl	pts avg
2017-18	25-10	414/16.6	35-114	.307	2-31	.065	19-35	.543	25	60	85	3.4	42	2	17	29	13	16	91 3.6
2018-19 TOTAL	20-14 45-24	342/17.1 756/16.8	45-104 80-218	.433 .367	2-16 4-47	.125 .085	15-32 34-67	.469 .507	9 34	60 120	69 154	3.5 3.4	26 68	0 2	16 33	20 49	8 21	9 25	107 5.4 198 4.4

#### Official Basketball Box Score -- Game Totals -- Final Statistics Lamar vs Georgia Tech 11/9/18 7:30 pm at McCamish Pavilion, Atlanta, Ga.

#### Lamar 69 • 1-1

			Total	3-Ptr		Rel	ooun	ıds							
##	Player		FG-FGA	FG-FGA	FT-FTA	Off	Def	Tot	PF	TP	Α	то	Blk	Stl	Min
11	Josh Nzeakor	f	2-8	0-0	8-11	3	3	6	3	12	0	1	0	0	26
01	Michael Kolawole	g	3-9	0-3	1-3	0	5	5	1	7	1	3	0	0	24
12	V.J. Holmes	g	2-6	0-1	2-5	0	5	5	1	6	5	2	0	3	35
15	Tyrin Atwood	g	5-11	1-1	6-8	4	2	6	2	17	1	3	0	3	35
24	Laquarious Paige	g	0-1	0-1	0-0	0	1	1	3	0	0	3	0	1	12
02	Grehlon Easter		4-6	2-3	0-2	2	0	2	4	10	1	0	0	1	18
03	Nick Garth		6-16	2-7	1-4	0	1	1	3	15	5	4	0	3	32
05	Avery Sullivan		0-0	0-0	0-0	0	1	1	1	0	0	0	0	0	4
14	Edwin Jeudy		1-1	0-0	0-0	0	3	3	0	2	0	0	0	0	5
22	Christian Barrett		0-0	0-0	0-0	0	0	0	0	0	0	2	0	0	1
23	Jordan Foster		0-2	0-0	0-0	1	0	1	2	0	0	1	0	0	8
	Team					6	1	7							
	Totals		23-60	5-16	18-33	16	22	38	20	69	13	19	0	11	200

FG % 1st Half: 9-26 34.6% 2nd half: 14-34 41.2% Game: 23-60 38.3% 3FG % 1st Half: 4-10 40.0% 2nd half: 1-6 16.7% Game: 5-16 31.3% FT % 1st Half: 0-5 0.0% 2nd half: 18-28 64.3% Game: 18-33 54.5%

T-4-1 2 D4-

Deadball Rebounds 9.1

#### Georgia Tech 88 • 1-0

			Total	3-Ptr		Rei	ooun	ıas į							
##	Player		FG-FGA	FG-FGA	FT-FTA	Off	Def	Tot	PF	TP	Α	TO	Blk	Stl	Min
03	Cole, Evan	f	1-4	0-1	3-4	0	2	2	1	5	1	1	0	2	16
34	Gueye, Abdoulaye	f	2-4	0-0	1-2	1	6	7	5	5	1	1	5	0	12
02	Phillips, Shembari	g	4-7	1-3	1-1	0	4	4	2	10	4	3	0	3	25
10	Alvarado, Jose	g	6-12	2-7	0-0	1	2	3	3	14	5	3	0	2	34
13	Haywood II, Curtis	g	4-9	3-7	2-2	0	0	0	1	13	4	0	0	1	26
00	Devoe, Michael		3-5	2-4	1-2	0	1	1	3	9	2	2	1	1	17
04	Alston, Brandon		6-10	4-5	1-4	0	0	0	0	17	2	1	0	0	19
05	Wright, Moses		4-6	0-2	0-1	0	4	4	1	8	1	1	1	0	17
12	Moore, Khalid		0-0	0-0	0-0	0	1	1	1	0	1	0	0	0	7
24	Ogbonda, Sylvester		2-5	0-0	3-5	5	4	9	5	7	4	3	1	1	23
35	Sjolund, Kristian		0-1	0-1	0-0	0	0	0	2	0	1	0	0	0	4
	Team					2	2	4							
	Totals		32-63	12-30	12-21	9	26	35	24	88	26	15	8	10	200

D = h = . . . . . . . . . . .

FG % 1st Half: 14-35 40.0% 2nd half: 18-28 64.3% Game: 32-63 50.8% 3FG % 1st Half: 7-19 36.8% 2nd half: 5-11 45.5% Game: 12-30 40.0% FT % 1st Half: 9-16 56.3% 2nd half: 3-5 60.0% Game: 12-21 57.1%

Deadball Rebounds

Officials: Ted Valentine, Jamie Luckie, Tony Henderson Technical fouls: Lamar-None. Georgia Tech-None. Attendance: 4691

Score by periods	1st	2nd	Total
Lamar	22	47	69
Georgia Tech	44	44	88

Last FG - LU 2nd-01:16, GT 2nd-00:16. Largest lead - LU None, GT by 28 2nd-15:05. LU led for 00:00. GT led for 37:39. Game was tied for 02:21.

	In	Off	2nd	Fast	
Points	Paint	T/O	Chance	Break	Bench
LU	30	19	15	21	27
GT	38	22	11	16	41

Score tied - 0 times. Lead changed - 0 times.

#### Official Basketball Box Score -- Game Totals -- Final Statistics **Georgia Tech vs Tennessee** 11/13/18 9:11 p.m. at Knoxville, Tenn. (Thompson-Boling Arena)

#### Georgia Tech 53 • 1-1

			Total	3-Ptr		Reb	ooun	ıds							
##	Player		FG-FGA	FG-FGA	FT-FTA	Off	Def	Tot	PF	TP	Α	TO	Blk	StI	Min
03	Cole, Evan	f	0-2	0-1	0-0	0	3	3	2	0	0	0	0	0	12
34	Gueye, Abdoulaye	f	3-8	0-0	1-2	1	3	4	2	7	0	0	1	1	18
02	Phillips, Shembari	g	1-4	0-2	0-1	0	1	1	3	2	1	0	0	0	22
10	Alvarado, Jose	g	3-11	2-6	0-0	0	1	1	5	8	1	1	0	0	30
13	Haywood II, Curtis	g	1-5	0-4	0-0	0	3	3	1	2	0	1	0	0	15
00	Devoe, Michael		0-6	0-2	0-0	0	2	2	1	0	0	6	0	0	21
01	Banks III, James		1-2	0-0	3-4	2	5	7	5	5	0	1	1	0	16
04	Alston, Brandon		4-8	0-1	8-8	1	3	4	2	16	1	1	0	2	24
05	Wright, Moses		2-6	1-2	2-2	2	1	3	2	7	1	2	0	3	23
12	Moore, Khalid		1-5	0-1	2-2	0	1	1	1	4	1	0	0	0	10
24	Ogbonda, Sylvester		0-1	0-0	2-2	1	1	2	3	2	0	1	0	0	8
35	Sjolund, Kristian		0-0	0-0	0-0	0	0	0	3	0	0	0	0	0	1
	Team					4	2	6				1			
	Totals		16-58	3-19	18-21	11	26	37	30	53	5	14	2	6	200

FG % 1st Half: 9-31 29.0% 2nd half: 7-27 25.9% Game: 16-58 27.6% 3FG % 1st Half: 2-13 15.4% 2nd half: 1-6 16.7% Game: 3-19 15.8% FT % 1st Half: 5-6 83.3% 2nd half: 13-15 86.7% Game: 18-21 85.7%

Deadball Rebounds

#### Tennessee 66 • 3-0

			Total	3-PII		Rei	oun	ius .							
##	Player		FG-FGA	FG-FGA	FT-FTA	Off	Def	Tot	PF	TP	Α	TO	Blk	StI	Min
02	Williams, Grant	f	6-10	0-1	10-16	3	5	8	4	22	3	4	0	0	31
11	Alexander, Kyle	f	3-4	1-1	5-6	4	5	9	4	12	1	0	1	0	32
00	Bone, Jordan	g	5-11	0-2	5-8	0	1	1	0	15	1	3	0	2	34
05	Schofield, Admiral	g	3-13	1-4	1-4	1	6	7	3	8	4	3	1	0	36
23	Bowden, Jordan	g	1-6	1-2	2-2	1	10	11	3	5	2	1	0	1	37
10	Fulkerson, John		0-2	0-0	1-2	2	4	6	1	1	1	0	2	2	16
13	Johnson, Jalen		1-1	1-1	0-0	0	1	1	1	3	0	1	0	0	4
35	Pons, Yves		0-1	0-1	0-0	0	0	0	3	0	0	0	0	1	10
	Team					0	1	1				1			
	Totals		19-48	4-12	24-38	11	33	44	19	66	12	13	4	6	200
FG	% 1st Half: 9-21 42 9% 2	nc	half: 10	-27 37 C	1% Gan	ne 1	9.48	3 3 9	6%					,	Teadhall

FG % 1st Half: 9-21 42.9% 2nd half: 10-27 37.0% Game: 19-48 39.6% If 3FG % 1st Half: 3-6 50.0% 2nd half: 1-6 16.7% Game: 4-12 33.3% RFT % 1st Half: 12-18 66.7% 2nd half: 12-20 60.0% Game: 24-38 63.2%

Officials: Doug Shows, Joe Lindsay, Lee Cassell Technical fouls: Georgia Tech-None. Tennessee-None. Attendance: 16219

Score by periods	1st	2nd	Total
Georgia Tech	25	28	53
Tennessee	33	33	66

Last FG - GT 2nd-00:35, UT 2nd-01:21. Largest lead - GT by 2 1st-19:13, UT by 15 2nd-08:11. GT led for 00:56. UT led for 37:20. Game was tied for 01:44. | In Off 2nd Fast | Points Paint T/O Chance Break Bench | GT 20 12 11 0 34 | UT 22 6 10 4 4

Score tied - 1 time. Lead changed - 1 time.

#### Official Basketball Box Score -- Game Totals -- Final Statistics **East Carolina vs Georgia Tech** 11/16/18 7:30 pm at McCamish Pavilion, Atlanta, Ga.

#### East Carolina 54 • 2-1

			Total	3-Ptr		Reb	oun	ds							
##	Player		FG-FGA	FG-FGA	FT-FTA	Off	Def	Tot	PF	TP	Α	TO	Blk	Stl	Min
01	Gardner, Jayden	f	5-10	0-1	3-4	2	1	3	2	13	0	4	0	0	31
03	Leday, Seth	f	4-9	0-0	1-6	4	5	9	1	9	0	4	2	0	23
02	Davis, K.J,	g	1-12	0-5	0-0	2	5	7	2	2	0	- 1	1	2	23
05	Foster, Tyler	g	1-4	0-0	0-0	1	0	1	5	2	0	1	0	0	10
10	Hardy, Tae	g	2-6	0-2	0-1	1	2	3	4	4	1	1	0	3	24
00	Fleming, Isaac		4-5	0-1	0-0	0	3	3	3	8	0	1	0	2	20
22	Wade, Deshaun		3-9	2-8	4-5	1	3	4	1	12	3	4	1	1	34
23	Quinton, Rico		0-1	0-0	0-0	0	0	0	2	0	0	1	0	0	4
24	Whitley, John		0-0	0-0	0-0	0	0	0	0	0	0	0	0	0	2
32	Spasojevic, Dimitri		1-3	0-0	2-3	1	3	4	2	4	2	3	0	0	23
41	Hill, Addison		0-0	0-0	0-0	0	1	1	0	0	- 1	- 1	0	0	6
	Team					1	1	2							
	Totals		21-59	2-17	10-19	13	24	37	22	54	7	21	4	8	200

Total 2 Dtr

Deadball Rebounds 4.1

### Georgia Tech 79 • 2-1

		Total	3-Ptr		Rei	ooun	as .							
##	Player	FG-FGA	FG-FGA	FT-FTA	Off	Def	Tot	PF	TP	Α	TO	Blk	Stl	Min
05	Wright, Moses f	2-6	1-1	1-3	2	4	6	1	6	0	2	1	0	16
34	Gueye, Abdoulaye f	3-6	0-1	0-0	1	3	4	3	6	1	2	0	3	21
02	Phillips, Shembari g	2-4	1-2	0-0	0	0	0	1	5	2	1	0	1	17
10	Alvarado, Jose g	4-7	1-3	0-0	1	3	4	1	9	6	3	1	3	27
13	Haywood II, Curtis g	5-9	3-5	5-6	0	3	3	0	18	0	1	0	2	20
00	Devoe, Michael	4-4	2-2	3-4	0	1	1	3	13	0	2	0	4	28
01	Banks III, James	1-5	0-0	3-4	1	5	6	4	5	1	0	3	0	16
04	Alston, Brandon	3-6	1-1	2-2	1	2	3	0	9	1	2	0	0	21
11	Jester, Evan	0-0	0-0	0-0	0	0	0	0	0	0	1	0	0	2
12	Moore, Khalid	1-1	0-0	2-4	0	1	1	1	4	1	2	0	0	9
24	Ogbonda, Sylvester	1-3	0-0	0-0	0	3	3	1	2	0	1	0	0	7
32	Schafer, Avi	0-0	0-0	0-0	0	0	0	1	0	0	0	0	0	3
35	Sjolund, Kristian	0-2	0-2	2-2	0	3	3	0	2	0	1	0	0	11
45	Medlock, Shaheed	0-0	0-0	0-0	0	0	0	0	0	0	0	0	0	1
55	Rice, Malachi	0-0	0-0	0-0	0	0	0	1	0	0	0	0	0	1
	Team				2	1	3							
	Totals	26-53	9-17	18-25	8	29	37	17	79	12	18	5	13	200

Pohounds

FG % 1st Half: 14-29 48.3% 2nd half: 12-24 50.0% Game: 26-53 49.1% 3FG % 1st Half: 5-10 50.0% 2nd half: 4-7 57.1% Game: 9-17 52.9% FT% 1st Half: 5-11 63.6% 2nd half: 11-14 78.6% Game: 18-25 72.9%

Deadball Rebounds 1.1

Officials: Jeff Clark, Tony Greene, Joe Lindsay Technical fouls: East Carolina-None. Georgia Tech-None. Attendance: 4922

Score by periods	1st	2nd	Total
East Carolina	24	30	54
Georgia Tech	40	39	79

Last FG - ECU 2nd-00:23, GT 2nd-01:11. Largest lead - ECU by 5 1st-12:06, GT by 32 2nd-04:25. ECU led for 09:03. GT led for 29:47. Game was tied for 01:10. | In Off 2nd Fast | Points | Paint T/O | Chance Break | Bench | ECU | 28 | 19 | 8 | 18 | 24 | GT | 24 | 23 | 8 | 19 | 35 |

Score tied - 2 times. Lead changed - 5 times.

# Official Basketball Box Score -- Game Totals -- Final Statistics UTRGV vs Georgia Tech 11/21/18 7:30 pm at McCamish Pavilion, Atlanta, Ga.

#### UTRGV 44 • 3-3

			Total	3-Ptr		Reb	ooun	ds							
#	Player		FG-FGA	FG-FGA	FT-FTA	Off	Def	Tot	PF	TP	Α	TO	Blk	StI	Min
1	Hainna, Solomon	f	2-2	1-1	3-8	1	0	1	2	8	0	1	0	0	20
3	Winn III, Terry	f	3-7	0-0	1-2	0	2	2	2	7	2	2	0	1	23
1	Varner II, Lesley	f	2-10	1-3	6-13	2	5	7	1	11	1	2	0	0	27
00	Bowie II, Greg	g	0-2	0-1	0-0	0	3	3	1	0	1	3	0	0	21
4	Levi, Javon	g	1-4	0-2	0-0	0	4	4	4	2	3	1	0	0	24
20	Crnogorac, Johnny		2-5	0-1	0-0	2	4	6	4	4	1	1	0	0	19
1	Fontaine, Isaiah		0-1	0-0	0-2	2	3	5	4	0	0	2	1	0	17
2	Jackson, Jordan		0-4	0-2	3-4	3	3	6	4	3	0	2	0	0	19
23	Smith, Tyson		2-13	2-9	2-2	1	3	4	4	8	0	2	0	3	22
4	Williams, Marlon		0-5	0-3	1-2	0	0	0	0	1	2	0	0	1	9
	Team					2	1	3							
	Totals		12-53	4-22	16-33	13	28	41	26	44	10	16	1	5	201

FG % 1st Half: 2-24 8.3% 2nd half: 10-29 34.5% Game: 12-53 22.6% 3FG % 1st Half: 1-11 9.1% 2nd half: 3-11 27.3% Game: 4-22 18.2% FT % 1st Half: 6-16 37.5% 2nd half: 10-17 58.8% Game: 16-33 48.5%

Total 3-Ptr

Deadball Rebounds 11

#### Georgia Tech 72 • 3-1

##	Player	FG-FGA	FG-FGA	FT-FTA	Off	Def	Tot	PF	TP	Α	TO	Blk	Stl	Min
05	Wright, Moses f	5-8	0-0	1-4	0	4	4	1	11	1	0	1	0	23
34	Gueye, Abdoulaye f	2-5	0-0	4-4	2	2	4	1	8	0	0	1	3	20
02	Phillips, Shembari g	2-5	0-3	2-2	0	0	0	2	6	0	1	0	0	21
04	Alston, Brandon g	3-5	0-1	3-4	0	2	2	2	9	0	2	0	0	26
13	Haywood II, Curtis g	2-4	2-4	1-2	0	7	7	2	7	6	1	0	4	26
00	Devoe, Michael	3-8	1-5	7-8	1	1	2	2	14	5	1	1	3	21
01	Banks III, James	1-2	0-0	0-0	2	6	8	2	2	1	4	3	0	19
10	Alvarado, Jose	3-8	3-6	3-6	0	3	3	3	12	3	1	0	2	19
11	Jester, Evan	0-0	0-0	0-2	0	1	1	0	0	0	0	0	0	1
12	Moore, Khalid	0-1	0-0	0-0	1	3	4	2	0	0	0	0	0	12
24	Ogbonda, Sylvester	1-2	0-0	1-3	0	1	1	2	3	0	0	0	0	5
32	Schafer, Avi	0-0	0-0	0-0	2	0	2	0	0	0	0	0	0	1
35	Sjolund, Kristian	0-2	0-2	0-0	0	1	1	2	0	0	1	0	0	5
55	Rice, Malachi	0-1	0-0	0-0	0	0	0	0	0	0	0	0	0	1
	Team				0	3	3							
	Totals	22-51	6-21	22-35	8	34	42	21	72	16	11	6	12	200

Rebounds

FG % 1st Half: 14-26 53.8% 2nd half: 8-25 32.0% Game: 22-51 43.1% 3FG % 1st Half: 5-10 50.0% 2nd half: 1-11 9.1% Game: 6-21 28.6% FT % 1st Half: 9-10 90.0% 2nd half: 13-25 52.0% Game: 22-35 6.2%

Deadball Rebounds

Officials: A.J. Desai, Jerry Heater, Mark Schnur Technical fouls: UTRGV-Jackson, Jordan. Georgia Tech-None. Attendance: 4175

Score by periods	1st	2nd	Total
UTRGV	11	33	44
Georgia Tech	42	30	72

Last FG - UTRGV 2nd-04:38, GT 2nd-01:39. Largest lead - UTRGV None, GT by 35 2nd-17:40. UTRGV led for 00:00. GT led for 38:36. Game was tied for 01:24. Points Paint T/O Chance Break Bencl UTRGV 16 4 9 3 16 GT 30 24 5 19 31

> Score tied - 0 times. Lead changed - 0 times.

### Official Basketball Box Score -- Game Totals -- Final Statistics Prairie View vs Georgia Tech 11/23/18 4 p.m. at McCamish Pavilion, Atlanta, Ga.

#### Prairie View 54 • 1-6

			Total	3-Ptr		Rel	ooun	ds							
##	Player		FG-FGA	FG-FGA	FT-FTA	Off	Def	Tot	PF	TP	Α	TO	Blk	Stl	Min
13	Ellis, Jwin	f	0-0	0-0	0-0	1	0	1	3	0	0	0	0	0	12
23	Patterson, Devonte	f	6-13	2-5	2-3	0	2	2	4	16	0	3	0	2	34
01	Johnson, Taishaun	g	1-5	0-1	4-5	0	4	4	1	6	2	2	0	1	34
03	Blackston, Gary	g	6-15	0-3	7-8	2	7	9	4	19	2	2	0	1	34
15	Andrus, Gerard	g	2-5	0-0	0-0	1	3	4	1	4	4	2	0	0	30
00	Ellis, Chancellor		3-8	3-7	0-0	0	0	0	3	9	0	1	0	0	21
02	Williams, Darius		0-2	0-2	0-0	0	1	1	1	0	0	1	0	0	15
10	Singleton, Tyler		0-0	0-0	0-0	0	1	1	0	0	0	1	0	0	6
14	Sneed, Leon		0-0	0-0	0-0	0	1	1	1	0	0	1	0	1	11
21	Williams, Faite		0-0	0-0	0-0	0	1	1	1	0	0	1	0	0	3
	Team					2	3	5				1			
	Totals		18-48	5-18	13-16	6	23	29	19	54	8	15	0	5	200

FG % 1st Half: 10-24 41.7% 2nd half: 8-24 33.3% Game: 18-48 37.5% 3FG % 1st Half: 2-7 28.6% 2nd half: 3-11 27.3% Game: 5-18 27.8% FT % 1st Half: 5-6 83.3% 2nd half: 8-10 80.0% Game: 13-16 81.3%

#### Georgia Tech 65 • 4-1

		Total	3-Ptr		Rel	ooun	ds							
##	Player	FG-FGA	FG-FGA	FT-FTA	Off	Def	Tot	PF	TP	Α	TO	Blk	Stl	Min
05	Wright, Moses f	2-4	0-1	0-1	0	2	2	0	4	0	0	0	0	11
34	Gueye, Abdoulaye f	1-4	0-0	4-4	1	4	5	3	6	2	3	0	0	24
02	Phillips, Shembari g	2-5	0-1	1-1	0	1	1	3	5	0	1	0	0	12
10	Alvarado, Jose g	6-11	1-5	2-3	1	2	3	2	15	6	1	0	4	36
13	Haywood II, Curtis g	4-8	1-5	1-2	0	4	4	1	10	3	1	0	0	25
00	Devoe, Michael	3-7	0-2	0-0	0	4	4	4	6	3	3	1	0	34
01	Banks III, James	2-4	0-0	1-4	3	6	9	3	5	0	2	3	0	30
04	Alston, Brandon	4-8	2-3	4-5	0	2	2	1	14	0	0	0	0	28
	Team				1	0	1							
	Totals	24-51	4-17	13-20	6	25	31	17	65	14	11	4	4	200

FG % 1st Half: 10-26 38.5% 2nd half: 14-25 56.0% Game: 24-51 47.1% 3FG % 1st Half: 0-8 0.0% 2nd half: 4-9 44.4% Game: 4-17 23.5% FT % 1st Half: 6-10 6.0% 2nd half: 7-10 70.0% Game: 13-20 65.0%

Deadball Rebounds 4,1

Officials: Jamie Luckie, Tony Henderson, Tommy Morrissey Technical fouls: Prairie View-None. Georgia Tech-None. Attendance: 4306

Score by periods	1st	2nd	Total
Prairie View	27	27	54
Georgia Tech	26	39	65

Last FG - PVAMU 2nd-05:33, GT 2nd-01:21. Largest lead - PVAMU by 10 1st-04:11, GT by 11 2nd-01:21 PVAMU led for 26:54. GT led for 10:57. Game was tied for 0 02:09.

	In	Off	2nd	Fast	
Points	Paint	T/O	Chance	Break	Bench
PVAMU	22	10	5	6	9
GT	36	20	2	15	25

#### Official Basketball Box Score -- Game Totals -- Final Statistics Georgia Tech vs Northwestern 11/28/18 8:15 p.m. at Welsh-Ryan Arena, Evanston, III.

#### Georgia Tech 61 • 4-2

		Total	3-Ptr		Rel	ooun	ds							
##	Player	FG-FGA	FG-FGA	FT-FTA	Off	Def	Tot	PF	TP	Α	TO	Blk	StI	Min
05	Wright, Moses f	0-4	0-0	1-2	0	1	1	1	1	0	0	0	1	16
34	Gueye, Abdoulaye f	3-5	0-0	0-2	2	1	3	2	6	0	2	0	0	15
02	Phillips, Shembari g	0-2	0-0	0-0	0	2	2	2	0	1	0	0	0	21
10	Alvarado, Jose g	7-15	2-5	8-9	2	1	3	3	24	0	4	1	2	34
13	Haywood II, Curtis g	1-4	1-3	0-0	0	0	0	2	3	0	3	0	0	16
00	Devoe, Michael	1-5	0-1	5-6	0	4	4	1	7	2	1	2	3	30
01	Banks III, James	6-8	0-0	0-0	4	8	12	5	12	0	1	3	0	27
04	Alston, Brandon	2-8	1-3	1-3	0	2	2	2	6	2	2	0	1	26
12	Moore, Khalid	0-2	0-0	2-2	1	2	3	3	2	3	0	0	2	15
	Team				1	2	3				1			
	Totals	20-53	4-12	17-24	10	23	33	21	61	8	14	6	9	200

FG % 1st Half: 6-24 25.0% 2nd half: 14-29 48.3% Game: 20-53 37.7% 3FG % 1st Half: 1-3 33.3% 2nd half: 3-9 33.3% Game: 4-12 33.3% FT % 1st Half: 7-13 53.8% 2nd half: 10-11 90.9% Game: 17-24 70.8%

#### Northwestern 67 • 6-1

		Total	3-Ptr		Reb	ooun	ds							
##	Player	FG-FGA	FG-FGA	FT-FTA	Off	Def	Tot	PF	TP	Α	ТО	Blk	Stl	Min
04	Law, Vic f	6-12	1-3	1-2	2	7	9	4	14	4	3	1	2	35
10	Kopp, Miller f	2-3	1-2	0-0	1	1	2	2	5	1	0	0	3	12
21	Turner, A.J. f	1-6	0-2	2-4	1	0	1	3	4	3	3	1	1	26
05	Pardon, Dererk c	4-10	0-1	4-6	5	5	10	4	12	2	3	0	0	30
14	Taylor, Ryan g	7-15	4-9	2-2	0	2	2	3	20	1	3	0	1	37
11	Gaines, Anthony	2-4	1-1	3-3	1	1	2	3	8	3	1	1	1	31
22	Nance, Pete	0-1	0-1	0-0	0	1	1	1	0	0	0	1	0	10
23	Ash, Jordan	0-2	0-1	0-0	0	0	0	0	0	2	1	0	0	9
25	Benson, Barret	1-1	0-0	2-4	0	4	4	1	4	0	1	0	1	10
	Team				1	2	3							
	Totals	23-54	7-20	14-21	11	23	34	21	67	16	15	4	9	200

FG % 1st Half: 13-27 48.1% 2nd half: 10-27 37.0% Game: 23-54 42.6% 3FG % 1st Half: 5-11 45.5% 2nd half: 2-9 22.2% Game: 7-20 35.0% FT % 1st Half: 9-12 75.0% 2nd half: 5-9 55.6% Game: 14-21 66.7%

Officials: Paul Szelc, Larry Scirotto, Lewis Garrison Technical fouls: Georgia Tech-None. Northwestern-None. Attendance: 6378

Score by periods	1st	2nd	Total
Georgia Tech	20	41	61
Northwestern	40	27	67

Last FG - GT 2nd-00:02, NU 2nd-00:45. Largest lead - GT None, NU by 28 2nd-16:12. GT led for 00:00. NU led for 38:29. Game was tied for 01:31.

Score tied - 1 time. Lead changed - 0 times.

#### Official Basketball Box Score -- Game Totals -- Final Statistics St. John's vs Georgia Tech 12/1/18 12 p.m. at AmericanAirlines Arena, Miami, Fla.

#### St. John's 76 • 7-0

			Total	3-Ptr		Reb	ooun	ds							
##	Player		FG-FGA	FG-FGA	FT-FTA	Off	Def	Tot	PF	TP	Α	TO	Blk	Stl	Min
13	CLARK II, Marvin	f	0-2	0-1	3-4	1	5	6	5	3	1	0	0	1	24
02	PONDS, Shamorie	g	10-18	4-7	13-15	0	5	5	3	37	1	2	0	3	37
05	SIMON, Justin	g	3-8	0-0	7-9	3	4	7	1	13	1	0	0	1	36
14	HERON, Mustapha	g	3-10	1-1	1-2	3	3	6	2	8	3	2	0	0	38
30	FIGUEROA, LJ	g	5-15	0-6	3-5	2	0	2	3	13	1	0	0	1	34
03	DIXON, Mikey		1-3	0-2	0-0	0	1	1	4	2	1	0	0	0	23
12	TRIMBLE JR, Bryan		0-2	0-2	0-0	0	1	1	4	0	0	1	0	0	8
	Team					1	1	2							
	Totals		22-58	5-19	27-35	10	20	30	22	76	8	5	0	6	200
3FC	6 % 1st Half: 9-30 30.0 6 % 1st Half: 3-10 30.0 7 % 1st Half: 8-9 88.9	% 2n	half: 2	3-28 46.4 3-9 22.2 3-26 73.1	% Gan		22-58 5-19 27-35	26	.9%						Deadball ebounds 5,1

#### Georgia Tech 73 • 4-3

		Total	3-Ptr		Rel	oour	ıds į							
##	Player	FG-FGA	FG-FGA	FT-FTA	Off	Def	Tot	PF	TP	Α	TO	Blk	Stl	Min
01	Banks III, James f	5-5	0-0	4-6	4	8	12	2	14	1	3	1	0	33
05	Wright, Moses f	5-8	0-2	2-2	1	2	3	2	12	0	1	0	- 1	25
04	Alston, Brandon g	4-8	3-4	3-3	1	3	4	4	14	2	4	1	- 1	27
10	Alvarado, Jose g	5-15	0-6	7-8	0	3	3	4	17	4	2	0	- 1	38
13	Haywood II, Curtis g	2-7	0-4	1-1	0	1	1	3	5	1	1	0	0	21
00	Devoe, Michael	2-6	1-4	0-0	0	2	2	5	5	1	1	1	0	26
02	Phillips, Shembari	0-1	0-1	0-0	0	4	4	0	0	0	1	1	0	8
12	Moore, Khalid	1-2	0-0	4-4	0	1	1	4	6	2	0	0	- 1	15
34	Gueye, Abdoulaye	0-1	0-0	0-0	1	2	3	1	0	1	1	1	0	7
	Team				1	1	2				2			
	Totals	24-53	4-21	21-24	8	27	35	25	73	12	16	5	4	200

FG % 1st Half: 12-25 48.0% 2nd half: 12-28 42.9% Game: 24-53 45.3% 3FG % 1st Half: 2-8 25.0% 2nd half: 2-13 15.4% Game: 4-21 19.0% FT % 1st Half: 12-14 85.7% 2nd half: 9-10 90.0% Game: 21-24 87.5%

Deadball Rebounds 3,2

Officials: Bill Covington, Les Jones, Tom Morrissey Technical fouls: St. John's-PONDS, Shamorie; TEAM. Georgia Tech-Alvarado, Jose. Attendance: 5749

2018 Air Force Reserve HoopHall Miami Invitational presented by Citi Score by periods 1st 2nd Total 
 St. John's
 29
 47
 76

 Georqia Tech
 38
 35
 73

Georgia Tech

Off 2nd Fast T/O Chance Break Bench 13 10 11 2 7 8 12 11 Points Paint SJU GT

Last FG - SJU 2nd-02:18, GT 2nd-00:09. Largest lead - SJU by 8 1st-11:54, GT by 16 2nd-16:51. SJU led for 15:39. GT led for 23:30. Game was tied for 00:51.

Score tied - 2 times. Lead changed - 3 times.

## Official Basketball Box Score -- Game Totals -- Final Statistics Florida A&M vs Georgia Tech 12/9/18 2 p.m. at McCamish Pavilion, Atlanta, Ga.

#### Florida A&M 40 • 3-8

		Total	3-Ptr		Reb	oour	ıds							
##	Player	FG-FGA	FG-FGA	FT-FTA	Off	Def	Tot	PF	TP	Α	TO	Blk	Stl	Min
24	Umezuike, Ifeanyl	3-7	0-0	0-1	4	4	8	4	6	0	2	1	0	36
25	Jones,D.J.	0-3	0-0	0-0	0	2	2	4	0	0	0	0	0	13
03	Randolph, M.J.	1-3	0-0	3-6	0	4	4	1	5	1	2	0	0	19
04	Melton,Rod	3-9	0-2	3-3	1	1	2	1	9	0	6	0	0	21
21	Ravenel, Justin	1-6	1-3	0-0	0	0	0	2	3	0	1	0	1	28
02	Reaves, Kamron	3-6	0-2	0-1	0	2	2	3	6	2	4	0	1	23
05	Core, Nasir	1-3	0-1	0-0	1	0	1	2	2	0	2	0	2	8
10	Anderson, Richard	1-5	0-2	0-0	0	0	0	3	2	3	2	0	3	22
23	Moragne, Bryce	3-4	1-1	0-0	1	3	4	1	7	0	3	0	4	30
	Team				1	2	3				3			
	Totals	16-46	2-11	6-11	8	18	26	21	40	6	25	1	11	200

FG % 1st Half: 6-21 28.6% 2nd half: 10-25 40.0% Game: 16-46 34.8% 3FG % 1st Half: 0-3 0.0% 2nd half: 2-8 25.0% Game: 2-11 18.2% FT % 1st Half: 1-2 50.0% 2nd half: 5-9 55.6% Game: 6-11 54.5%

#### Georgia Tech 73 • 5-3

			Total	3-Ptr		Reb	oour	ıds							
##	Player		FG-FGA	FG-FGA	FT-FTA	Off	Def	Tot	PF	TP	Α	TO	Blk	StI	Min
05	Wright, Moses	f	2-4	0-1	1-2	1	3	4	2	5	0	2	0	1	17
01	Banks III, James	С	1-4	0-0	4-6	3	1	4	2	6	5	1	4	1	27
04	Alston, Brandon	g	5-8	1-3	4-4	0	3	3	3	15	1	1	0	2	25
10	Alvarado, Jose	g	2-5	0-2	0-0	0	2	2	2	4	1	2	0	1	20
13	Haywood II, Curtis	g	3-4	1-2	0-1	1	2	3	0	7	2	0	0	1	21
00	Devoe, Michael		3-6	1-2	1-1	0	2	2	1	8	3	1	0	4	23
02	Phillips, Shembari		1-2	0-1	3-4	0	4	4	1	5	0	6	0	0	15
03	Cole, Evan		0-2	0-0	4-4	0	0	0	0	4	0	1	1	0	8
12	Moore, Khalid		6-6	2-2	0-0	1	2	3	0	14	0	1	1	2	18
24	Ogbonda, Sylvester		1-1	0-0	0-0	0	0	0	0	2	0	0	0	0	4
34	Gueye, Abdoulaye		0-1	0-0	0-0	0	1	1	1	0	1	1	1	0	13
35	Sjolund, Kristian		1-3	1-2	0-0	0	1	1	2	3	0	2	0	0	9
	Team					0	4	4							
	Totals		25-46	6-15	17-22	6	25	31	14	73	13	18	7	12	200

FG % 1st Half: 14-23 60.9% 2nd half: 11-23 47.8% Game: 25-46 54.3% 3FG % 1st Half: 3-6 50.0% 2nd half: 3-9 33.3% Game: 6-15 40.0% FT % 1st Half: 5-8 62.5% 2nd half: 12-14 85.7% Game: 17-22 77.3%

Deadball Rebounds

Officials: Ron Groover, Les Jones, Tony Chiazza Technical fouls: Florida A&M-None. Georgia Tech-None. Attendance: 4951

Score by periods	1st	2nd	Total
Florida A&M	13	27	40
Georgia Tech	36	37	73

Last FG - FAMU 2nd-00:12, GT 2nd-00:21. Largest lead - FAMU None, GT by 35 2nd-00:21. FAMU led for 00:00. GT led for 37:46. Game was tied for 02:14.

Score tied - 1 time. Lead changed - 0 times.

# Official Basketball Box Score -- Game Totals -- Final Statistics Gardner-Webb vs Georgia Tech 12/17/18 7:30 p.m. at McCamish Pavilion, Atlanta, Ga.

#### Gardner-Webb 79 • 8-5

			Total	3-Ptr		Re	oour	nds							
##	Player		FG-FGA	FG-FGA	FT-FTA	Off	Def	Tot	PF	TP	Α	ТО	Blk	Stl	Min
25	DJ Laster	f	12-20	0-3	1-2	5	4	9	1	25	1	0	1	1	31
04	Christian Turner	g	2-2	0-0	0-0	0	5	5	0	4	1	1	0	3	22
05	Jose Perez	g	3-8	1-2	5-7	0	4	4	0	12	8	3	0	0	30
10	Nate Johnson	g	2-3	2-3	0-0	0	3	3	1	6	2	0	0	2	33
11	David Efianayi	g	3-11	2-4	4-5	0	2	2	2	12	5	0	0	0	35
01	Jaheam Cornwall		4-5	1-1	1-1	0	1	1	2	10	1	3	0	0	19
02	Eric Jamison		3-5	0-0	0-0	0	1	1	2	6	0	1	0	0	16
03	Justin Jenkins		0-1	0-1	0-0	0	2	2	0	0	0	0	0	0	5
24	Ludovic Dufeal		2-4	0-1	0-0	1	1	2	2	4	1	0	0	1	9
	Team					1	3	4				1			
	Totals		31-59	6-15	11-15	7	26	33	10	79	19	9	1	7	200

FG % 1st Half: 18-30 60.0% 2nd half: 13-29 44.8% Game: 31-59 52.5% 3FG % 1st Half: 3-8 37.5% 2nd half: 3-7 42.9% Game: 6-15 40.0% FT % 1st Half: 6-7 85.7% 2nd half: 5-8 6.25% Game: 11-15 73.3%

Deadball Rebounds

#### Georgia Tech 69 • 5-4

		Total	3-Ptr		Rel	oour	ıds							
##	Player	FG-FGA	FG-FGA	FT-FTA	Off	Def	Tot	PF	TP	Α	TO	Blk	Stl	Min
05	Wright, Moses	r 2-8	0-1	0-0	1	4	5	1	4	1	0	1	0	18
01	Banks III, James	10-14	0-0	2-5	8	4	12	2	22	0	4	1	2	34
04	Alston, Brandon	2-9	0-3	0-0	0	3	3	4	4	5	2	1	1	36
10	Alvarado, Jose	8-16	2-9	1-1	0	3	3	4	19	1	2	0	- 1	40
13	Haywood II, Curtis	4-8	4-8	0-0	0	1	1	0	12	1	0	0	0	25
00	Devoe, Michael	0-5	0-2	2-2	0	6	6	2	2	4	2	1	- 1	27
02	Phillips, Shembari	0-0	0-0	0-0	0	0	0	1	0	0	0	0	0	1
03	Cole, Evan	0-0	0-0	0-0	0	1	1	0	0	0	0	0	0	3
12	Moore, Khalid	2-2	0-0	2-2	0	1	1	1	6	1	1	0	0	11
34	Gueye, Abdoulaye	0-1	0-0	0-0	0	0	0	0	0	0	0	0	0	5
	Team				1	1	2				1			
	Totals	28-63	6-23	7-10	10	24	34	15	69	13	12	4	5	200

FG % 1st Half: 15-28 53.6% 2nd half: 13-35 37.1% Game: 28-63 44.4% 3FG % 1st Half: 6-12 50.0% 2nd half: 0-11 0.0% Game: 6-23 26.1% FT % 1st Half: 2-2 100.0 2nd half: 5-8 62.5% Game: 7-10 70.0%

Deadball Rebounds

Officials: Mike Eades, Lee Cassell, Tony Henderson Technical fouls: Gardner-Webb-None. Georgia Tech-None. Attendance: 4268

Score by periods	1st	2nd	Total
Gardner-Webb	45	34	79
Georgia Tech	38	31	69

Last FG - GWEBB 2nd-00:00, GT 2nd-00:05. Largest lead - GWEBB by 13 2nd-15:36, GT by 4 1st-05:54. GWEBB led for 33:35. GT led for 03:43. Game was tied for 02:42.

Score tied - 4 times. Lead changed - 7 times.

#### Official Basketball Box Score -- Game Totals -- Final Statistics **Georgia Tech vs Arkansas** 12/19/18 8:00 pm at Bud Walton Arena, Fayetteville, Ark.

#### Georgia Tech 69 • 6-4

		Total	3-Ptr											
##	Player	FG-FGA	FG-FGA	FT-FTA	Off	Def	Tot	PF	TP	Α	TO	Blk	StI	Min
05	Wright, Moses f	1-6	0-1	2-4	1	3	4	0	4	1	0	1	0	17
12	Moore, Khalid f	3-7	0-1	4-6	0	3	3	2	10	3	1	0	0	34
01	Banks III, James c	5-7	0-0	4-4	8	6	14	3	14	3	4	5	1	34
00	Devoe, Michael g	3-10	1-4	4-5	1	2	3	1	11	2	2	0	2	33
10	Alvarado, Jose g	9-15	2-5	0-1	0	9	9	1	20	1	4	0	2	40
04	Alston, Brandon	1-2	0-1	0-0	0	0	0	3	2	1	4	0	0	17
13	Haywood II, Curtis	2-6	2-5	0-0	1	1	2	5	6	3	3	0	2	19
34	Gueye, Abdoulaye	1-2	0-0	0-0	1	1	2	1	2	0	0	0	1	6
	Team				3	3	6				2			
	Totals	25-55	5-17	14-20	15	28	43	16	69	14	20	6	8	200

FG % 1st Half: 13-31 41.9% 2nd half: 12-24 50.0% Game: 25-55 45.5% De 3FG % 1st Half: 1-8 12.5% 2nd half: 4-9 44.4% Game: 5-17 29.4% Ret FT % 1st Half: 4-7 57.1% 2nd half: 10-13 76.9% Game: 14-20 70.0%

Total 3-Ptr

#### Arkansas 65 • 7-3

##	Player	FG-FG	FG-FGA	FT-FTA	Off	Def	Tot	PF	TP	Α	TO	Blk	StI	Min
02	Bailey, Adrio f	0-4	0-0	0-0	2	0	2	1	0	0	1	0	1	11
10	Gafford, Daniel f	6-9	0-0	2-4	3	5	8	5	14	3	3	3	1	32
01	Joe, Isaiah	5-17	3-12	0-0	1	2	3	0	13	3	2	0	0	31
05	Harris, Jalen g	3-7	0-3	1-1	0	3	3	4	7	4	2	0	1	31
13	Jones, Mason	5-15	5-13	2-2	3	3	6	1	17	5	2	0	2	35
00	Sills, Desi	2-3	2-2	0-0	1	1	2	1	6	0	3	0	0	11
11	Embery-Simpson, K	0-2	0-2	0-0	0	0	0	1	0	0	2	0	1	12
22	Osabuohien, Gabe	0-0	0-0	2-2	1	1	2	2	2	0	0	0	0	10
35	Chaney, Reggie	3-6	0-0	0-0	1	3	4	2	6	1	1	3	1	27
	Team				1	0	- 1							
	Totals	24-63	10-32	7-9	13	18	31	17	65	16	16	6	7	200

FG % 1st Half: 11-25 44.0% 2nd half: 13-38 34.2% Game: 24-63 38.1% 3FG % 1st Half: 6-17 35.3% 2nd half: 4-15 26.7% Game: 10-32 31.3% FT % 1st Half: 4-6 66.7% 2nd half: 3-3 100.0 Game: 7-9 77.8%

Officials: Tony Greene, Bart Lenox, Steven Anderson Technical fouls: Georgia Tech-None. Arkansas-None. Attendance: 14368 Tickets scanned: 8,132

Fouled Out Georgia Tech: #13, Haywood (0:39.9 2H)
Fouled Out Arkansas: #10, Gafford (0:36.9 2H)

Score by periods 1st 2nd Total

Score by perious	151	ZHU	iotai
Georgia Tech	31	38	69
Arkansas	32	33	65

Last FG - GT 2nd-01:30, ARK 2nd-00:05. Largest lead - GT by 11 1st-14:37, ARK by 5 2nd-13:29. GT led for 23:38. ARK led for 11:45. Game was tied for 04:37. | In Off 2nd Fast | Points | Paint | T/O | Chance Break | Bench | GT | 30 | 13 | 15 | 11 | 10 | ARK | 26 | 23 | 3 | 11 | 14 |

Score tied - 5 times. Lead changed - 11 times.

#### Official Basketball Box Score -- Game Totals -- Final Statistics **Georgia vs Georgia Tech** 12/22/18 12 p.m. at McCamish Pavilion, Atlanta, Ga.

#### Georgia 70 • 7-4

			Total	3-Ptr		Rel	oour	ds							
##	Player		FG-FGA	FG-FGA	FT-FTA	Off	Def	Tot	PF	TP	Α	TO	Blk	Stl	Min
20	Hammonds, Rayshaun	f	4-10	1-2	2-2	3	4	7	4	11	2	2	0	1	23
33	Claxton, Nicolas	f	3-5	1-1	6-8	2	11	13	3	13	6	2	6	2	28
34	Ogbeide, Derek	f	4-8	0-0	0-0	3	6	9	2	8	2	3	0	0	32
00	Jackson Ii, William	g	0-4	0-3	0-0	0	0	0	2	0	0	0	1	0	17
01	Hightower, Teshaun	g	5-10	1-4	1-2	0	4	4	1	12	3	1	0	3	30
02	Harris, Jordan		2-4	0-0	2-2	0	4	4	1	6	1	1	0	0	17
04	Crump, Tyree		3-8	2-7	2-2	0	1	1	1	10	1	1	0	0	17
05	Toppin, Jojo		0-0	0-0	0-0	0	0	0	1	0	0	1	0	0	2
11	Harrison, Christian		0-0	0-0	0-0	0	0	0	0	0	1	0	0	1	6
13	Wilridge, E'Torrion		2-4	0-1	2-2	0	0	0	2	6	0	3	3	0	20
14	Fagan, Tye		0-0	0-0	0-0	0	0	0	1	0	0	1	0	0	3
25	Ngumezi, Amanze		2-2	0-0	0-0	0	0	0	2	4	0	0	0	0	5
	Team					2	1	3				1			
	Totals		25-55	5-18	15-18	10	31	41	20	70	16	16	10	7	200

FG % 1st Half: 13-31 41.9% 2nd half: 12-24 50.0% Game: 25-55 45.5% 3FG % 1st Half: 1-8 12.5% 2nd half: 4-10 40.0% Game: 15-18 27.8% FT% 1st Half: 2-2 100.0 2nd half: 13-16 81.3% Game: 15-18 83.3%

Total 3-Ptr

Deadball Rebounds 2.1

#### Georgia Tech 59 • 6-5

		Total	. J=Fti		. Kei	Jour	ius .							
##	Player	FG-FGA	FG-FGA	FT-FTA	Off	Def	Tot	PF	TP	Α	TO	Blk	Stl	Min
05	Wright, Moses f	3-6	0-0	1-1	0	4	4	2	7	1	1	0	0	23
12	Moore, Khalid f	1-7	0-2	0-0	1	0	1	2	2	1	2	1	0	17
01	Banks III, James c	3-8	0-0	5-6	4	4	8	4	11	1	2	2	0	36
00	Devoe, Michael g	6-10	0-0	2-5	1	4	5	2	14	0	3	0	0	39
10	Alvarado, Jose g	3-20	0-6	5-7	2	6	8	3	11	5	4	0	4	40
04	Alston, Brandon	2-4	1-2	1-1	0	1	1	3	6	0	1	0	0	14
13	Haywood II, Curtis	2-6	2-5	0-0	0	0	0	0	6	1	0	0	0	21
34	Gueye, Abdoulaye	1-3	0-0	0-0	1	1	2	0	2	0	0	1	0	4
35	Sjolund, Kristian	0-1	0-1	0-0	0	0	0	0	0	0	0	0	0	6
	Team				4	1	5							
	Totals	21-65	3-16	14-20	13	21	34	16	59	9	13	4	4	200

Rehounds

FG % 1st Half: 8-30 26.7% 2nd half: 13-35 37.1% Game: 21-65 32.3% 3FG % 1st Half: 0-5 0.0% 2nd half: 3-1 27.3% Game: 3-16 18.8% FT % 1st Half: 3-4 75.0% 2nd half: 11-16 68.8% Game: 14-20 70.0%

Officials: Ron Groover, A.J. Desai, Jeffery Anderson Technical fouls: Georgia-Claxton, Nicolas; Ngumezi, Amanze. Georgia Tech-Banks III, James. Attendance: 8600

 Score by periods
 1st
 2nd
 Total

 Georgia
 29
 41
 70

 Georgia Tech
 19
 40
 59

Last FG - UGA 2nd-00:13, GT 2nd-00:11. Largest lead - UGA by 16 1st-03:02, GT None. UGA led for 35:54. GT led for 00:00. Game was tied for 04:06. | No. | Points | Paint | T/O | Chance | Break | Bench | UGA | 38 | 11 | 6 | 17 | 26 | GT | 32 | 14 | 15 | 13 | 14 |

Score tied - 2 times. Lead changed - 0 times.

# Official Basketball Box Score -- Game Totals -- Final Statistics Kennesaw State vs Georgia Tech 12/28/18 4 p.m. at McCamish Pavilion, Atlanta, Ga.

# Kennesaw State 57 • 2-11

		Total	3-Ptr		Reb	oour	ıds							
##	Player	FG-FGA	FG-FGA	FT-FTA	Off	Def	Tot	PF	TP	Α	TO	Blk	Stl	Min
05	Mbuyamba, Isaac f	0-1	0-0	0-0	0	0	0	3	0	0	1	0	1	24
15	Obineke, Ugo f	1-3	0-0	0-0	0	1	1	2	2	1	1	0	0	18
24	Lockley, Bryson f	1-5	0-0	1-4	0	3	3	0	3	3	0	1	1	28
33	Jankovic, Kosta f	1-5	0-4	0-0	1	2	3	0	2	3	4	0	0	30
04	Hooker, Tyler g	6-10	2-3	3-3	0	1	1	1	17	0	4	0	1	29
00	Parker, Bobby	6-11	2-5	0-0	0	1	1	0	14	0	2	0	1	19
)2	Lewis, Danny	3-9	2-4	2-2	0	4	4	2	10	6	4	0	0	25
11	Clarke, Kyle	1-5	0-2	0-0	0	1	1	0	2	4	1	0	0	13
23	Spencer, Antonio	2-2	0-0	1-3	1	2	3	4	5	0	0	1	0	13
15	Agostini, Pietro	0-0	0-0	2-2	0	0	0	0	2	0	0	0	0	1
	Team				1	2	3				2			
	Totals	21-51	6-18	9-14	3	17	20	12	57	17	19	2	4	200

FG % 1st Half: 9-28 32.1% 2nd half: 12-23 52.2% Game: 21-51 41.2% 3FG % 1st Half: 1-9 11.1% 2nd half: 5-9 55.6% Game: 4-15 43.3% FT % 1st Half: 4-6 66.7% 2nd half: 5-8 62.5% Game: 9-14 64.3%

#### Georgia Tech 87 • 7-5

		Total	3-Ptr		Reb	oun	ıds							
##	Player	FG-FGA	FG-FGA	FT-FTA	Off	Def	Tot	PF	TP	Α	TO	Blk	Stl	Min
05	Wright, Moses f	5-8	0-0	0-0	0	6	6	3	10	5	3	1	1	23
12	Moore, Khalid f	1-2	1-1	2-2	0	1	1	1	5	1	2	0	0	25
01	Banks III, James o	4-8	0-0	0-0	3	2	5	0	8	1	1	0	1	19
00	Devoe, Michael g	3-6	0-1	3-3	0	3	3	2	9	6	0	1	3	23
10	Alvarado, Jose g	4-7	2-5	0-0	0	3	3	1	10	2	1	0	2	23
02	Phillips, Shembari	1-3	1-2	0-0	0	0	0	2	3	3	0	0	0	12
03	Cole, Evan	5-7	1-3	0-0	0	3	3	0	11	1	0	0	2	13
04	Alston, Brandon	3-8	3-8	1-1	0	1	1	0	10	4	2	0	0	17
13	Haywood II, Curtis	2-5	0-2	1-1	1	0	1	2	5	2	2	0	1	17
24	Ogbonda, Sylvester	0-1	0-0	0-0	0	0	0	1	0	0	0	0	0	2
34	Gueye, Abdoulaye	7-7	0-0	2-3	2	6	8	2	16	3	1	2	0	19
35	Sjolund, Kristian	0-0	0-0	0-0	0	0	0	1	0	1	0	0	0	6
45	Medlock, Shaheed	0-0	0-0	0-0	0	0	0	1	0	0	0	0	0	1
	Team				1	1	2							
	Totals	35-62	8-22	9-10	7	26	33	16	87	29	12	4	10	200

FG % 1st Half: 18-30 60.0% 2nd half: 17-32 53.1% Game: 35-62 56.5% 3FG % 1st Half: 5-11 45.5% 2nd half: 3-11 27.3% Game: 8-22 36.4% FT % 1st Half: 8-9 88.9% 2nd half: 1-1 100.0 Game: 9-10 90.0%

Deadball Rebounds 1,2

Officials: Ted Valentine, Bill Covington Jr., Michael Roberts Technical fouls: Kennesaw State-None. Georgia Tech-None. Attendance: 5589

Score by periods	1st	2nd	Total
Kennesaw State	23	34	57
Georgia Tech	49	38	87

Last FG - KSU 2nd-01:50, GT 2nd-01:17. Largest lead - KSU None, GT by 36 2nd-10:28. KSU led for 00:00. GT led for 38:38. Game was tied for 01:22. | In Off 2nd Fast | Points Paint 7/0 Chance Break Bench | KSU 14 13 0 14 33 | GT 50 27 6 28 45 |

Score tied - 0 times. Lead changed - 0 times.

### Official Basketball Box Score -- Game Totals -- Final Statistics USC Upstate vs Georgia Tech 1/2/19 7:30 p.m. at McCamish Pavilion, Atlanta, Ga.

#### USC Unctato 42 . E 10

US	C upstate 63 • 5-10														
			Total	3-Ptr		Rel	ooun	ds							
##	Player		FG-FGA	FG-FGA	FT-FTA	Off	Def	Tot	PF	TP	Α	TO	Blk	Stl	Min
00	Moore, Malik	f	5-15	1-6	7-12	2	3	5	3	18	2	0	0	3	29
35	Zink, Nevin	С	2-3	0-0	2-4	2	4	6	5	6	0	1	1	1	12
01	White, Dalvin	g	0-9	0-6	0-0	0	3	3	0	0	5	1	0	0	28
11	Holmes, Deion	g	4-11	2-7	2-4	2	4	6	3	12	0	0	0	0	28
34	Aldrich, Josh	g	0-2	0-1	3-4	1	3	4	2	3	0	1	0	0	21
02	Hammond, Everette		3-5	0-1	0-0	1	1	2	0	6	0	1	0	0	7
03	Span, Jure		0-1	0-0	0-0	0	0	0	1	0	1	1	0	0	12
04	Martin, Brandon		1-4	0-0	0-0	0	0	0	0	2	0	2	0	2	13
05	Mozone, Bryson		1-6	1-4	0-0	3	3	6	3	3	1	1	0	2	17
10	Ryan, Ross		1-3	0-0	2-2	0	1	1	1	4	3	1	0	2	16
15	Welch, Pat		3-6	3-6	0-0	0	0	0	2	9	0	0	0	0	17
	Team					3	1	4				1			
	Totals		20-65	7-31	16-26	14	23	37	20	63	12	10	1	10	200

FG % 1st Half: 10-31 32.3% 2nd half: 10-34 29.4% Game: 20-65 30.8% 3FG % 1st Half: 2-16 12.5% 2nd half: 5-15 33.3% Game: 7-31 22.6% FT % 1st Half: 3-8 37.5% 2nd half: 13-18 72.2% Game: 16-26 61.5%

#### Georgia Tech 79 • 8-5

		Total	3-Ptr		Reb	ooun	ıds į							
##	Player	FG-FGA	FG-FGA	FT-FTA	Off	Def	Tot	PF	TP	Α	TO	Blk	Stl	Min
05	Wright, Moses f	0-4	0-1	0-2	0	2	2	1	0	0	0	1	0	12
12	Moore, Khalid f	3-5	0-0	2-2	0	0	0	1	8	1	1	0	1	20
01	Banks III, James c	1-2	0-0	2-4	1	4	5	2	4	3	3	3	0	23
00	Devoe, Michael g	5-8	0-1	4-4	0	3	3	0	14	2	2	1	0	34
10	Alvarado, Jose g	3-6	0-2	2-3	0	5	5	0	8	4	2	0	0	26
02	Phillips, Shembari	1-1	1-1	0-0	0	0	0	3	3	1	1	0	0	7
03	Cole, Evan	6-8	1-3	3-4	1	4	5	4	16	2	0	0	0	19
04	Alston, Brandon	4-6	1-3	1-2	1	3	4	2	10	1	2	0	0	24
13	Haywood II, Curtis	3-6	2-5	2-2	0	4	4	3	10	4	1	0	2	21
34	Gueye, Abdoulaye	3-4	0-0	0-0	0	5	5	2	6	4	4	2	0	13
35	Sjolund, Kristian	0-0	0-0	0-0	0	0	0	0	0	0	0	0	0	1
	Team				0	2	2							
	Totals	29-50	5-16	16-23	3	32	35	18	79	22	16	7	3	200

FG % 1st Half: 12-22 54.5% 2nd half: 17-28 60.7% Game: 29-50 58.0% 3FG % 1st Half: 4-9 44.4% 2nd half: 1-7 14.3% Game: 5-16 31.3% FT % 1st Half: 5-9 55.6% 2nd half: 11-14 78.6% Game: 16-23 69.6%

Officials: Raymie Styons, John Gaffney, Jerry Heater Technical fouls: USC Upstate-None. Georgia Tech-None. Attendance: 4397

Score by periods	1:	ŧ	2nd	Total
USC Upstate	2	5	38	63
Georgia Tech	3	3	46	79

Last FG - UPST 2nd-00:13, GT 2nd-00:26. Largest lead - UPST by 4 1st-17:26, GT by 19 2nd-02:14. UPST led for 05:51. GT led for 30:11. Game was tied for 03:58.

Off 2nd Fast T/O Chance Break Bench 17 10 14 24 11 5 22 45

Score tied - 3 times. Lead changed - 7 times.

#### Official Basketball Box Score -- Game Totals -- Final Statistics Wake Forest vs Georgia Tech 1/5/19 2 p.m. at McCamish Pavilion, Atlanta, Ga.

#### Wake Forest 79 • 7-6, 0-1 ACC

			Total	3-Ptr		Reb	ooun	ds .							
#1	* Player		FG-FGA	FG-FGA	FT-FTA	Off	Def	Tot	PF	TP	Α	TO	Blk	StI	Min
10	Hoard, Jaylen	f	6-15	0-1	7-9	3	5	8	3	19	2	3	0	1	35
35	Smart, Ikenna	f	2-4	0-0	0-0	1	1	2	2	4	0	2	0	0	16
00	Childress, Brandon	g	8-15	7-10	5-5	0	1	1	3	28	3	1	0	0	39
04	Johnson,Torry	g	3-3	1-1	1-2	0	0	0	4	8	2	4	0	0	19
23	Brown, Chaundee	g	4-13	1-5	1-2	4	2	6	5	10	0	2	1	2	31
01	Mucius, Isaiah		0-7	0-4	0-0	2	3	5	0	0	0	1	0	0	15
02	Wright Jr., Sharone		3-6	0-1	0-0	0	1	1	2	6	1	0	0	2	24
20	Wynn, Michael		0-0	0-0	0-0	0	0	0	0	0	0	0	0	0	0+
30	Sarr,Olivier		1-5	0-0	2-4	1	4	5	4	4	2	0	1	1	21
	Team					3	2	5							
	Totals		27-68	9-22	16-22	14	19	33	23	79	10	13	2	6	200

FG % 1st Half: 10-27 37.0% 2nd half: 17-41 41.5% Game: 27-68 39.7% 3FG % 1st Half: 3-9 33.3% 2nd half: 6-13 46.2% Game: 9-22 40.9% FT % 1st Half: 5-6 83.3% 2nd half: 11-16 68.8% Game: 16-22 72.7%

#### Georgia Tech 92 • 9-5, 1-0 ACC

		Total	3-Ptr		Rel	boun	ds							
##	Player	FG-FGA	FG-FGA	FT-FTA	Off	Def	Tot	PF	TP	Α	TO	Blk	StI	Min
05	Wright, Moses f	3-7	0-1	0-0	1	4	5	2	6	3	1	1	1	20
12	Moore, Khalid f	0-0	0-0	6-6	0	2	2	2	6	2	2	0	2	18
01	Banks III, James c	9-11	0-0	2-3	1	3	4	0	20	2	3	3	0	35
00	Devoe, Michael g	4-6	3-4	5-8	1	3	4	3	16	4	2	0	1	34
10	Alvarado, Jose g	3-9	1-6	6-6	0	4	4	2	13	7	0	0	2	37
03	Cole, Evan	4-5	1-2	0-0	0	4	4	4	9	0	1	2	1	15
04	Alston, Brandon	4-7	0-3	6-6	0	0	0	2	14	1	1	0	0	20
13	Haywood II, Curtis	1-4	1-4	2-2	1	1	2	2	5	1	0	0	3	11
34	Gueye, Abdoulaye	1-3	0-0	1-3	1	1	2	2	3	0	2	2	1	10
	Team				1	4	5							
	Totals	29-52	6-20	28-34	6	26	32	19	92	20	12	8	11	200

FG % 1st Half: 12-24 50.0% 2nd half: 17-28 60.7% Game: 29-52 55.8% 3FG % 1st Half: 3-10 30.0% 2nd half: 3-10 30.0% Game: 6-20 30.0% FT % 1st Half: 6-8 75.0% 2nd half: 22-26 84.6% Game: 28-34 82.4% Deadball Rebounds 3,2

Officials: Brian Dorsey, Tony Henderson, Tony Greene Technical fouls: Wake Forest-None. Georgia Tech-None. Attendance: 6397

Score by periods	1st	2nd	Total
Wake Forest	28	51	79
Georgia Tech	33	59	92

Last FG - WF 2nd-00:16, GT 2nd-01:37. Largest lead - WF None, GT by 14 2nd-02:06. WF led for 00:00. GT led for 38:51. Game was tied for 01:09.

Score tied - 1 time. Lead changed - 0 times.

## Official Basketball Box Score -- Game Totals -- Final Statistics Virginia Tech vs Georgia Tech 1/9/19 7:00 pm at McCamish Pavilion, Atlanta, Ga.

#### Virginia Tech 52 • 14-1, 3-0 ACC

		Total	. 3-Ptr		Reb	ooun	ıds į							
##	Player	FG-FGA	FG-FGA	FT-FTA	Off	Def	Tot	PF	TP	Α	TO	Blk	Stl	Min
24	Blackshear, Kerry f	3-8	0-0	8-12	5	5	10	3	14	1	3	1	0	32
42	Outlaw,Ty f	1-6	0-3	0-0	1	3	4	0	2	0	0	1	0	30
04	Alexander-Walker, N g	1-13	0-6	2-2	0	4	4	2	4	6	1	0	0	36
05	Robinson, Justin g	3-10	2-7	2-4	1	4	5	2	10	3	2	0	1	36
13	Hill,Ahmed g	6-14	2-8	1-1	1	1	2	3	15	1	1	0	0	35
01	Wilkins, Isaiah	1-3	1-2	0-0	0	0	0	0	3	0	0	0	0	10
03	Bede, Wabissa	0-1	0-1	0-0	0	1	1	3	0	1	0	0	1	13
14	Horne,PJ	2-2	0-0	0-0	1	3	4	2	4	0	1	0	1	8
	Team				4	1	5				1			
	Totals	17-57	5-27	13-19	13	22	35	15	52	12	9	2	3	200

#### Georgia Tech 49 • 9-6, 1-1 ACC

	-														
			Total	3-Ptr		Reb	oun	ıds ˌ							
##	Player		FG-FGA	FG-FGA	FT-FTA	Off	Def	Tot	PF	TP	Α	TO	Blk	Stl	Min
05	Wright, Moses	f	0-1	0-0	0-0	0	4	4	1	0	1	2	0	0	14
12	Moore, Khalid	f	1-2	0-0	0-0	0	3	3	4	2	2	1	0	0	15
01	Banks III, James	С	1-5	0-0	0-0	1	4	5	4	2	2	2	2	1	36
00	Devoe, Michael	g	3-7	1-4	0-2	0	6	6	1	7	3	3	0	2	40
10	Alvarado, Jose	g	6-11	3-5	5-8	0	1	1	4	20	4	4	0	2	39
02	Phillips, Shembari		0-0	0-0	0-0	0	1	1	0	0	0	0	0	0	6
03	Cole, Evan		0-1	0-1	0-0	0	0	0	1	0	0	1	0	0	6
04	Alston, Brandon		2-4	1-3	2-2	0	3	3	3	7	0	3	0	0	17
34	Gueye, Abdoulaye		4-7	1-3	2-4	1	5	6	4	11	0	2	2	0	27
	Team					1	2	3							
	Totals		17-38	6-16	9-16	3	29	32	22	49	12	18	4	5	200
3FC	6 % 1st Half: 3-6 50.0%	2nc	half: 3-	21 38.1 10 30.0 10 60.0	% Gan	ne:	7-38 6-16 9-16	37	.7% .5% .3%						Deadball lebounds 2

Officials: Lee Cassell, Bert Smith, Douog Sirmons Technical fouls: Virginia Tech-None. Georgia Tech-None. Attendance: 6166

Score by periods	1st	2nd	Total
Virginia Tech	29	23	52
Georgia Tech	24	25	49

Last FG - VT 2nd-03:09, GT 2nd-03:25. Largest lead - VT by 10 2nd-17:02, GT by 2 1st-19:46. VT led for 36:58. GT led for 00:44. Game was tied for 02:18.

Score tied - 2 times. Lead changed - 3 times.

## Official Basketball Box Score -- Game Totals -- Final Statistics Georgia Tech vs Syracuse 1/12/19 6:05 p.m. at Carrier Dome, Syracuse, N.Y.

Rebounds

#### Georgia Tech 73 • 10-6, 2-1 ACC Total 3-Ptr

##	Player	FG-FGA	FG-FGA	FT-FTA	Off	Def	Tot	PF	TP	Α	TO	Blk	Stl	Min
00	Devoe, Michael f	1-6	0-3	3-8	1	3	4	2	5	2	5	0	4	35
13	Haywood II, Curtis f	6-10	3-6	0-0	1	3	4	3	15	7	5	1	2	38
10	Alvarado, Jose c	5-6	3-3	6-7	0	3	3	2	19	2	4	0	3	38
01	Banks III, James g	6-10	0-0	4-6	1	6	7	4	16	1	2	3	3	37
34	Gueye, Abdoulaye g	5-7	0-0	0-0	1	1	2	2	10	1	3	0	1	23
03	Cole, Evan	2-2	0-0	4-6	2	6	8	2	8	2	2	0	1	20
04	Alston, Brandon	0-1	0-0	0-0	0	0	0	0	0	0	0	0	0	2
12	Moore, Khalid	0-0	0-0	0-0	0	0	0	2	0	1	0	0	1	7
	Team				1	3	4				1			
	Totals	25-42	6-12	17-27	7	25	32	17	73	16	22	4	15	200

FG % 1st Half: 10-20 50.0% 2nd half: 15-22 68.2% Game: 25-42 59.5% 3FG % 1st Half: 1-5 20.0% 2nd half: 5-7 71.4% Game: 6-12 50.0% FT % 1st Half: 6-8 75.0% 2nd half: 11-19 57.9% Game: 17-27 63.0%

#### Syracuse 59 • 11-5, 2-1 ACC

		Total	3-Ptr		Rel	oour	ıds							
##	Player	FG-FGA	FG-FGA	FT-FTA	Off	Def	Tot	PF	TP	Α	TO	Blk	StI	Min
11	Oshae Brissett	4-10	0-4	7-8	0	4	4	3	15	3	3	0	0	38
33	Elijah Hughes	4-12	1-8	3-4	1	2	3	3	12	1	0	0	1	25
21	Marek Dolezaj	1-2	0-1	2-2	2	4	6	4	4	3	2	0	5	28
23	Frank Howard	3-8	2-6	0-0	0	2	2	1	8	3	3	0	2	24
25	Tyus Battle	3-12	1-4	4-5	2	0	2	4	11	1	3	1	1	34
05	Jalen Carey	0-2	0-2	0-0	0	0	0	0	0	0	4	0	0	12
13	Paschal Chukwu	0-0	0-0	0-0	2	3	5	3	0	1	2	3	1	15
34	Bourama Sidibe	0-0	0-0	0-2	1	0	1	0	0	0	0	0	0	3
35	Buddy Boeheim	3-11	3-8	0-0	2	0	2	1	9	1	0	0	0	21
	Team				6	1	7				2			
	Totals	18-57	7-33	16-21	16	16	32	19	59	13	19	4	10	200

FG % 1st Half: 8-25 32.0% 2nd half: 10-32 31.3% Game: 18-57 31.6% 3FG % 1st Half: 5-19 26.3% 2nd half: 2-14 14.3% Game: 7-33 21.2% FT % 1st Half: 5-9 55.6% 2nd half: 11-12 91.7% Game: 16-21 76.2%

Officials: Roger Ayers, Earl Walton, Brent Hampton Technical fouls: Georgia Tech-None. Syracuse-None. Attendance: 19257

Score	by periods	1st	2nd	Total
Georg	ia Tech	27	46	73
Syrac	use	26	33	59

Last FG - GT 2nd-01:24, SYR 2nd-01:46. Largest lead - GT by 18 2nd-12:15, SYR by 5 1st-05:47. GT led for 25:39. SYR led for 09:02. Game was tied for 05:19.

Score tied - 4 times. Lead changed - 7 times.

#### Official Basketball Box Score -- Game Totals -- Final Statistics Georgia Tech vs Clemson 1/16/19 9:05 PM at Littlejohn Coliseum, Clemson, S.C.

#### Georgia Tech 60 • 10-7, 2-2 ACC

		Total	3-Ptr		Rel	ooun	ıds							
##	Player	FG-FGA	FG-FGA	FT-FTA	Off	Def	Tot	PF	TP	Α	TO	Blk	Stl	Min
03	Cole, Evan f	0-2	0-0	0-0	0	1	1	2	0	0	0	0	0	7
01	Banks III, James of	6-11	0-0	4-4	1	0	1	3	16	0	4	4	0	32
00	Devoe, Michael g	2-7	0-2	4-4	0	4	4	1	8	1	1	1	2	35
10	Alvarado, Jose g	3-9	2-4	2-4	0	5	5	3	10	3	2	0	0	35
13	Haywood II, Curtis g	2-3	2-3	2-2	0	0	0	0	8	2	3	0	3	30
02	Phillips, Shembari	1-2	0-0	0-0	0	1	1	3	2	0	0	0	0	10
05	Wright, Moses	4-7	0-2	1-4	0	4	4	2	9	1	1	0	1	21
12	Moore, Khalid	2-2	0-0	1-3	0	1	1	2	5	0	0	0	0	18
24	Ogbonda, Sylvester	1-1	0-0	0-0	1	0	1	0	2	0	0	2	0	7
35	Sjolund, Kristian	0-0	0-0	0-0	0	0	0	1	0	0	0	0	0	5
	Team				3	4	7				2			
	Totals	21-44	4-11	14-21	5	20	25	17	60	7	13	7	6	200

FG % 1st Half: 9-23 39.1% 2nd half: 12-21 57.1% Game: 21-44 47.7% 3FG % 1st Half: 4-7 57.1% 2nd half: 0-4 0.0% Game: 4-11 36.4% FT % 1st Half: 8-9 88.9% 2nd half: 6-12 50.0% Game: 14-21 6.7%

#### Clemson 72 • 11-6, 1-3 ACC

			Total	3-Ptr		Rel	oour	nds							
##	Player		FG-FGA	FG-FGA	FT-FTA	Off	Def	Tot	PF	TP	Α	TO	Blk	Stl	Min
24	Skara, David	f	3-5	3-4	0-0	0	1	1	2	9	2	2	1	0	40
25	Simms, Aamir	f	4-10	2-6	0-0	0	2	2	1	10	0	2	0	0	25
14	Thomas, Elijah	С	5-11	0-0	1-2	4	5	9	3	11	0	1	1	0	20
02	Reed, Marcquise	g	10-13	2-3	8-8	1	5	6	1	30	1	1	0	4	40
04	Mitchell, Shelton	g	1-5	0-2	0-0	0	2	2	1	2	8	0	0	0	38
00	Trapp, Clyde		1-2	0-0	2-4	0	3	3	4	4	1	2	0	1	12
15	Newman Iii, John		0-2	0-1	0-0	0	0	0	0	0	0	1	0	0	10
35	White, Javan		3-5	0-0	0-0	2	2	4	4	6	1	0	0	0	10
55	Jemison, Trey		0-0	0-0	0-0	0	1	1	2	0	0	0	0	0	5
	Team					0	2	2				1			
	Totals		27-53	7-16	11-14	7	23	30	18	72	13	10	2	5	200

FG % 1st Half: 14-29 48.3% 2nd half: 13-24 54.2% Game: 27-53 50.9% 3FG % 1st Half: 3-8 37.5% 2nd half: 4-8 50.0% Game: 7-16 43.8% FT % 1st Half: 4-4 100.0 2nd half: 7-10 70.0% Game: 11-14 78.6%

Officials: Mike Eades, Jeffrey Anderson, James Breeding Technical fouls: Georgia Tech-None. Clemson-None Attendance: 6693

Score by periods	1st	2nd	Total
Georgia Tech	30	30	60
Clemson	35	37	72

Last FG - GT 2nd-01:20, CU 2nd-00:52. Largest lead - GT None, CU by 19 1st-09:03. GT led for 00:00. CU led for 39:42. Game was tied for 00:17.

Score tied - 0 times. Lead changed - 0 times

# Official Basketball Box Score -- Game Totals -- Final Statistics Louisville vs Georgia Tech 1/19/19 4 p.m. at McCamish Pavilion, Atlanta, Ga.

#### Louisville 79 • 13-5, 4-1 ACC

			Total	3-Ptr		Reb	ooun	ıds							
##	Player		FG-FGA	FG-FGA	FT-FTA	Off	Def	Tot	PF	TP	Α	ТО	Blk	StI	Min
05	Williams, Malik	f	5-13	2-5	1-1	2	3	5	3	13	0	1	0	0	16
24	Sutton, Dwayne	f	2-5	0-2	1-3	2	6	8	3	5	3	1	0	1	28
33	Nwora, Jordan	f	10-16	3-7	2-2	3	5	8	2	25	2	1	0	1	28
01	Cunningham, Christen	g	3-6	1-2	2-3	0	2	2	1	9	11	0	0	0	29
04	Fore,Khwan	g	1-5	0-1	0-0	0	3	3	1	2	2	3	0	1	24
00	Agau, Akoy		0-0	0-0	0-0	0	0	0	0	0	0	0	0	0	4
02	Perry, Darius		2-7	0-3	0-1	0	2	2	4	4	1	2	0	0	15
03	Griffin,Jo		1-1	0-0	0-0	0	0	0	0	2	0	0	0	0	4
10	Battaile, Wyatt		0-0	0-0	0-0	0	0	0	0	0	0	0	0	0	1
12	Redding, Jacob		0-0	0-0	0-0	0	0	0	0	0	0	0	0	0	1
13	King,VJ		1-2	0-0	2-2	1	5	6	2	4	0	1	1	0	12
23	Enoch,Steven		6-9	1-2	2-2	1	5	6	3	15	0	2	0	0	21
30	McMahon,Ryan		0-2	0-2	0-0	0	1	1	3	0	2	0	1	2	17
	Team					2	0	2							
	Totals		31-66	7-24	10-14	11	32	43	22	79	21	11	2	5	200

FG % 1st Half: 17.34 50.0% 2nd half: 14-32 43.8% Game: 31-66 47.0% 3FG % 1st Half: 5-14 35.7% 2nd half: 2-10 20.0% Game: 7-24 29.2% FT% 1st Half: 4-5 80.0% 2nd half: 6-9 66.7% Game: 10-14 71.4%

Deadball Rebounds

Deadball Rebounds

Rebounds

#### Georgia Tech 51 • 10-8, 2-3 ACC

##	Player	FG-FGA	FG-FGA	FT-FTA	Off	Def	Tot	PF	TP	Α	ТО	Blk	Stl	Min
05	Wright, Moses f	3-5	0-1	1-2	0	3	3	2	7	0	2	0	0	21
12	Moore, Khalid f	2-5	0-1	1-5	0	3	3	2	5	2	0	0	1	30
01	Banks III, James c	9-17	0-0	6-9	5	6	11	3	24	3	5	3	0	36
00	Devoe, Michael g	2-5	1-1	3-4	0	0	0	2	8	2	2	0	1	28
13	Haywood II, Curtis g	1-6	0-2	0-0	1	4	5	0	2	3	1	2	1	30
02	Phillips, Shembari	0-3	0-2	0-0	0	2	2	1	0	2	1	1	2	22
03	Cole, Evan	2-6	0-2	0-2	0	5	5	4	4	1	4	0	1	23
24	Ogbonda, Sylvester	0-2	0-0	0-0	0	0	0	1	0	0	1	0	0	4
35	Sjolund, Kristian	0-1	0-1	1-2	0	0	0	2	1	0	1	0	0	6
	Team				0	4	4							
	Totals	19-50	1-10	12-24	6	27	33	17	51	13	17	6	6	200

FG % 1st Half: 6-24 25.0% 2nd half: 13-26 50.0% Game: 19-50 38.0% 3FG % 1st Half: 0-6 0.0% 2nd half: 1-4 25.0% Game: 1-10 10.0% FT % 1st Half: 4-8 50.0% 2nd half: 8-16 50.0% Game: 12-24 50.0%

Officials: Ron Groover, A.J. Desai, Paul Szelc Technical fouls: Louisville-None. Georgia Tech-None. Attendance: 8600 Sellout

Score by periods 1st 2nd Total 43 36 79 16 35 51 Louisville Georgia Tech

Last FG - UL 2nd-00:36, GT 2nd-00:29. Largest lead - UL by 38 2nd-11:08, GT by 2 1st-19:41. UL led for 38:54. GT led for 00:00. Game was tied for 01:06.

Off 2nd Fast T/O Chance Break 16 5 24 10 2 8 Points Paint UL 38 GT 34

Score tied - 1 time. Lead changed - 1 time.

## Official Basketball Box Score -- Game Totals -- Final Statistics Notre Dame vs Georgia Tech 1/22/19 7 p.m. at McCamish Pavilion, Atlanta, Ga.

#### Notre Dame 61 • 11-8, 1-5 ACC Total 3-Ptr

			Total	3-Ptr		Re	bour	nds							
##	Player		FG-FGA	FG-FGA	FT-FTA	Off	Def	Tot	PF	TP	Α	TO	Blk	Stl	Min
33	John Mooney	f	10-20	0-0	2-2	7	7	14	2	22	2	2	2	2	38
03	Prentiss Hubb	g	0-4	0-3	0-0	0	2	2	2	0	5	1	0	1	23
05	D.J. Harvey	g	1-8	0-3	2-2	2	5	7	2	4	1	2	1	0	31
10	T.J. Gibbs	g	2-11	1-8	2-2	0	1	1	2	7	5	0	0	2	38
23	Dane Goodwin	g	2-10	1-5	1-3	3	0	3	0	6	1	4	1	4	29
13	Nikola Djogo		1-2	1-2	0-0	0	1	1	1	3	0	2	0	0	9
14	Nate Laszewski		5-10	4-9	5-6	3	3	6	2	19	1	1	0	0	31
15	Chris Doherty		0-0	0-0	0-0	0	0	0	1	0	0	1	0	0	1
	Team					5	1	6							
	Totals		21-65	7-30	12-15	20	20	40	12	61	15	13	4	9	200
3FC	6 % 1st Half: 11-35 6 % 1st Half: 3-14 6 % 1st Half: 5-6	21.4% 2n	d half: 4	)-30 33.3 -16 25.0 '-9 77.8	)% Gan	ne:	21-65 7-30 12-15		.3% .3% .0%						Deadball tebound: 2

#### Georgia Tech 63 • 11-8, 3-3 ACC

			Total	3-Ptr		Rel	ooun	ds							
##	Player		FG-FGA	FG-FGA	FT-FTA	Off	Def	Tot	PF	TP	Α	ТО	Blk	Stl	Min
34	Gueye, Abdoulaye	f	5-12	0-1	3-6	4	4	8	4	13	2	1	1	2	37
01	Banks III, James	С	8-13	0-0	0-0	3	7	10	3	16	0	3	1	0	38
00	Devoe, Michael	g	4-7	2-5	1-2	0	3	3	2	11	5	1	0	2	39
10	Alvarado, Jose	g	4-12	2-7	6-6	0	3	3	1	16	2	4	0	3	38
13	Haywood II, Curtis	g	0-5	0-5	0-0	0	3	3	1	0	1	1	0	1	24
02	Phillips, Shembari		0-0	0-0	0-0	0	0	0	0	0	0	0	0	0	2
03	Cole, Evan		0-0	0-0	0-0	0	0	0	0	0	0	0	0	0	3
05	Wright, Moses		0-0	0-0	0-0	0	0	0	0	0	0	2	0	0	3
12	Moore, Khalid		3-3	1-1	0-1	0	2	2	4	7	1	2	0	0	16
	Team					2	3	5							
	Totals		24-52	5-19	10-15	9	25	34	15	63	11	14	2	8	200

FG % 1st Half: 11-28 39.3% 2nd half: 13-24 54.2% Game: 24-52 46.2% 3FG % 1st Half: 3-10 30.0% 2nd half: 2-9 22.2% Game: 5-19 26.3% FT % 1st Half: 3-4 75.0% 2nd half: 7-11 63.6% Game: 10-15 66.7% Officials: Jeff Clark, Brian O'Connell, Brent Hampton Technical fouls: Notre Dame-TEAM. Georgia Tech-None.

Attendance: 5861 
 Score by periods
 1st
 2nd
 Total

 Notre Dame
 30
 31
 61

 Georgia Tech
 28
 35
 63

Last FG - ND 2nd-00:00, GT 2nd-00:52. Largest lead - ND by 2 1st-00:29, GT by 11 2nd-05:08. ND led for 06:39. GT led for 30:21. Game was tied for 03:00.

Score tied - 6 times. Lead changed - 8 times.

Rebounds 4

## Official Basketball Box Score -- Game Totals -- Final Statistics Georgia Tech vs Duke 1/26/19 12 p.m. at Cameron Indoor Stadium, Durham, N.C.

# Georgia Tech 53 • 11-9, 3-4 ACC

			rotai	3-Ptr		Rei	ooun	as							
##	Player		FG-FGA	FG-FGA	FT-FTA	Off	Def	Tot	PF	TP	Α	ТО	Blk	Stl	Min
34	Gueye, Abdoulaye	f	7-16	0-0	0-0	3	5	8	5	14	0	2	0	0	29
01	Banks III, James	С	2-5	0-0	0-1	1	1	2	5	4	1	1	1	0	20
00	Devoe, Michael	9	5-10	1-1	0-1	0	3	3	1	11	1	6	0	4	37
10	Alvarado, Jose	9	3-10	0-3	1-2	2	5	7	3	7	6	5	0	1	39
13	Haywood II, Curtis	9	2-6	1-3	0-0	0	5	5	0	5	1	1	0	3	25
02	Phillips, Shembari		0-0	0-0	0-0	0	0	0	0	0	1	1	1	0	1
03	Cole, Evan		3-7	0-2	1-2	2	2	4	2	7	1	2	1	1	24
05	Wright, Moses		1-1	0-0	0-0	0	1	1	1	2	0	0	0	0	7
12	Moore, Khalid		0-1	0-0	0-0	1	0	1	0	0	0	0	0	0	14
24	Ogbonda, Sylvester		0-1	0-0	0-0	0	1	1	0	0	0	0	0	1	3
35	Sjolund, Kristian		1-1	1-1	0-0	0	0	0	0	3	0	0	0	0	1
	Team					1	1	2				1			
	Totals	٦	24-58	3-10	2-6	10	24	34	17	53	11	19	3	10	200

FG % 1st Half: 13-34 38.2% 2nd half: 11-24 45.8% Game: 24-58 41.4% 3FG % 1st Half: 2-7 28.6% 2nd half: 1-3 33.3% Game: 3-10 30.0% FT % 1st Half: 1-3 33.3% Carb Half: 1-3 33.3% Game: 2-6 33.3%

# Duke 66 • 17-2, 6-1 ACC

		Total	3-Ptr		Reb	ooun	ds .							
##	Player	FG-FGA	FG-FGA	FT-FTA	Off	Def	Tot	PF	TP	Α	TO	Blk	Stl	Min
01	Zion Williamson f	9-12	0-0	4-5	2	5	7	3	22	0	2	3	2	34
02	Cam Reddish f	1-11	1-8	4-4	0	6	6	2	7	6	2	1	5	38
05	RJ Barrett f	8-16	1-5	7-8	3	8	11	2	24	3	6	0	2	38
20	Marques Bolden c	1-2	0-0	0-0	0	1	1	1	2	1	0	1	0	11
03	Tre Jones g	3-7	0-2	0-0	1	3	4	2	6	4	1	0	1	35
12	Javin DeLaurier	0-1	0-0	0-0	1	1	2	0	0	0	0	0	0	2
14	Jordan Goldwire	0-2	0-2	0-0	0	0	0	0	0	0	0	0	0	5
15	Alex O'Connell	2-5	0-2	0-0	2	1	3	1	4	0	0	0	1	19
30	Antonio Vrankovic	0-0	0-0	1-2	1	0	1	1	1	0	0	1	1	6
41	Jack White	0-2	0-2	0-0	1	2	3	1	0	0	1	1	1	11
50	Justin Robinson	0-0	0-0	0-0	0	0	0	0	0	0	0	0	0	1
	Team				0	0	0				1			
	Totals	24-58	2-21	16-19	11	27	38	13	66	14	13	7	13	200

FG % 1st Half: 8-27 29.6% 2nd half: 16-31 51.6% Game: 24-58 41.4% 3FG % 1st Half: 1-12 8.3% 2nd half: 1-9 11.1% Game: 2-21 9.5% FT % 1st Half: 10-12 83.3% 2nd half: 6-7 85.7% Game: 16-19 84.2%

Officials: Ted Valentine, Tony Henderson, Clarence Armstrong Technical fouls: Georgia Tech-None. Duke-None. Attendance: 9314

 Score by periods
 1st
 2nd
 Total

 Georgia Tech
 29
 24
 53

 Duke
 27
 39
 66

Last FG - GT 2nd-00:23, DU 2nd-01:39. Largest lead - GT by 8 2nd-18:07, DU by 18 2nd-02:29. GT led for 07:03. DU led for 30:25. Game was tied for 02:32.

	In	Off	2na	Fast	
Points	Paint	T/O	Chance	Break	Bench
GT	40	9	11	8	12
DU	38	24	13	7	5

Score tied - 4 times. Lead changed - 4 times.

# Official Basketball Box Score -- Game Totals -- Final Statistics North Carolina vs Georgia Tech 1/29/19 7 p.m. at McCamish Pavilion, Atlanta, Ga.

#### North Carolina 77 • 16-4, 6-1 ACC

		Total	3-Ptr	Rebounds										
##	Player	FG-FG/	FG-FGA	FT-FTA	Off	Def	Tot	PF	TP	Α	TO	Blk	Stl	Min
15	Garrison Brooks	1-5	0-0	1-4	2	7	9	3	3	1	0	1	2	26
32	Luke Maye	2-9	0-2	0-0	0	9	9	0	4	1	5	0	0	26
02	Coby White	7-13	5-9	0-0	0	3	3	1	19	8	2	0	1	31
13	Cameron Johnson	8-10	4-6	2-2	0	3	3	1	22	3	1	0	3	30
24	Kenny Williams	1-5	1-3	2-2	1	2	3	1	5	3	3	0	0	21
00	Seventh Woods	1-1	0-0	0-0	0	1	1	1	2	1	0	0	1	8
01	Leaky Black	1-2	0-1	0-0	0	0	0	0	2	1	0	0	1	7
03	Andrew Platek	1-1	1-1	0-0	0	0	0	1	3	0	0	0	0	3
04	Brandon Robinson	3-4	1-2	0-0	0	2	2	1	7	2	1	0	0	18
05	Nassir Little	4-10	1-3	0-1	2	5	7	3	9	1	1	1	1	21
22	Walker Miller	0-1	0-0	0-0	0	0	0	0	0	0	1	0	0	2
25	Caleb Ellis	0-0	0-0	0-0	0	0	0	0	0	0	0	0	1	2
30	K.J. Smith	0-0	0-0	1-2	0	0	0	1	1	0	1	0	0	2
42	Brandon Huffman	0-0	0-0	0-0	0	0	0	0	0	0	0	0	0	3
	Team				2	0	2							
	Totals	29-61	13-27	6-11	7	32	39	13	77	21	15	2	10	200

FG % 1st Half: 12-29 41.4% 2nd half: 17-32 53.1% Game: 29-61 47.5% 3FG % 1st Half: 5-12 41.7% 2nd half: 8-15 53.3% Game: 13-27 48.1% FT % 1st Half: 2-4 50.0% 2nd half: 4-7 57.1% Game: 6-11 54.5%

Rebounds

#### Georgia Tech 54 • 11-10, 3-5 ACC

		Total	3-Ptr	Rebounds										
##	Player	FG-FGA	FG-FGA	FT-FTA	Off	Def	Tot	PF	TP	Α	TO	Blk	Stl	Min
34	Gueye, Abdoulaye f	7-14	0-1	0-0	1	3	4	4	14	0	2	4	2	36
01	Banks III, James of	3-6	0-0	1-1	2	4	6	3	7	2	2	1	0	34
00	Devoe, Michael g	3-10	1-3	2-4	1	4	5	0	9	2	1	1	0	29
10	Alvarado, Jose g	2-9	1-4	0-0	1	4	5	0	5	5	3	0	4	28
13	Haywood II, Curtis g	2-10	0-6	1-2	1	3	4	0	5	6	2	0	2	26
03	Cole, Evan	1-2	0-1	0-0	0	2	2	3	2	0	3	1	0	10
05	Wright, Moses	1-5	0-0	2-2	0	4	4	1	4	0	0	0	0	15
12	Moore, Khalid	2-2	0-0	4-4	0	0	0	1	8	0	2	0	0	15
24	Ogbonda, Sylvester	0-1	0-0	0-0	0	0	0	0	0	0	0	0	0	4
35	Sjolund, Kristian	0-1	0-1	0-0	0	2	2	0	0	0	0	0	0	3
	Team				0	2	2				1			
	Totals	21-60	2-16	10-13	6	28	34	12	54	15	16	7	8	200

FG % 1st Half: 10-32 31.3% 2nd half: 11-28 39.3% Game: 21-60 35.0% 3FG % 1st Half: 1-10 10.0% 2nd half: 1-6 16.7% Game: 2-16 12.5% FT % 1st Half: 3-3 100.0 2nd half: 7-10 70.0% Game: 10-13 76.9%

Deadball Rebounds

Officials: Roger Ayers, Jeffrey Anderson, Pat Driscoll Technical fouls: North Carolina-None. Georgia Tech-None. Attendance: 8600

Score by periods	1st	2nd	Total
North Carolina	31	46	77
Georgia Tech	24	30	54

Last FG - NC 2nd-01:45, GT 2nd-00:03. Largest lead - NC by 30 2nd-10:18, GT by 3 1st-17:50. NC led for 35:21. GT led for 01:05. Game was tied for 03:34. Points Paint T/O Chance Break Ben NC 22 20 1 24 24 GT 36 11 9 15 14

> Score tied - 1 time. Lead changed - 3 times.



# **ROSTER AT-A-GLANCE**

		п
	CDI	
IMI		

No.	Name	Pos.	Ht.	Wt.	CI.	Ехр.	Hometown (High School/College)
0	Michael Devoe	G	6-4	188	Fr.	HS	Orlando, Fla. (Montverde Academy)
1	James Banks III	F	6-9	243	Jr.	TR	Decatur, Ga. (La Lumiere School, LaPorte, Ind.]/Texas)
2	Shembari Phillips	G	6-3	202	Jr.	TR	Atlanta, Ga. (Wheeler HS/Tennessee)
3	Evan Cole	F	6-9	217	So.	1VL	Cumming, Ga. (South Forsyth HS)
4	Brandon Alston	G	6-5	203	r-Sr.*	1VL	Vienna, Va. (Herndon HS/Lehigh)
5	Moses Wright	F	6-9	221	So.	1VL	Raleigh, N.C. (William G. Enloe HS)
10	Jose Alvarado	G	6-0	176	So.	1VL	Brooklyn, N.Y. (Christ the King HS)
11	Evan Jester	F	6-6	191	So	1VL	Fayetteville, Ga. (Sandy Creek HS)
12	Khalid Moore	F	6-6	200	Fr.	HS	Briarwood, N.Y. (Archbishop Molloy HS)
13	Curtis Haywood II	G	6-5	202	So.	1VL	Oklahoma City, Okla. (Mustang HS/Brewster Academy, N.H.)
24	Sylvester Ogbonda	F	6-10	237	r-Jr.	2VL	Port Harcourt, Nigeria (National Christian Academy, Fort Washington, Md.)
34	Abdoulaye Gueye	F	6-9	217	r-Sr.	3VL	Dakar, Senegal (Central Park Christian/Birmingham, Ala.)
35	Kristian Sjolund	F	6-7	200	Fr.	HS	Kongsberg, Norway (Obra D. Tompkins HS)
45	Shaheed Medlock	G	6-5	196	Jr.	1VL	Waycross, Ga. (Ware County)
55	Malachi Rice	G	6-0	186	So.	1VL	Indianapolis, Ind. (Brebeuf Jesuit Preparatory School)

#### **ALPHABETICAL**

No.	Name	Pos.	Ht.	Wt.	CI.	Ехр.	Hometown (High School/College)
4	Brandon Alston	G	6-5	203	r-Sr.*	1VL	Vienna, Va. (Herndon HS/Lehigh)
10	Jose Alvarado	G	6-0	176	So.	1VL	Brooklyn, N.Y. (Christ the King HS)
1	James Banks III	F	6-9	243	Jr.	TR	Decatur, Ga. (La Lumiere School, LaPorte, Ind.]/Texas)
3	Evan Cole	F	6-9	217	So.	1VL	Cumming, Ga. (South Forsyth HS)
0	Michael Devoe	G	6-4	188	Fr.	HS	Orlando, Fla. (Montverde Academy)
34	Abdoulaye Gueye	F	6-9	217	r-Sr.	3VL	Dakar, Senegal (Central Park Christian-Birmingham, Ala.)
13	Curtis Haywood II	G	6-5	202	So.	1VL	Oklahoma City, Okla. (Mustang HS/Brewster Academy, N.H.)
11	Evan Jester	F	6-6	191	So.	1VL	Fayetteville, Ga. (Sandy Creek HS)
45	Shaheed Medlock	G	6-5	196	Jr.	1VL	Waycross, Ga. (Ware County)
12	Khalid Moore	F	6-6	200	Fr.	HS	Briarwood, N.Y. (Archbishop Molloy HS)
24	Sylvester Ogbonda	F	6-10	237	r-Jr.	2VL	Port Harcourt, Nigeria (National Christian Academy, Fort Washington, Md.)
2	Shembari Phillips	G	6-3	202	Jr.	TR	Atlanta, Ga. (Wheeler HS/Tennessee)
55	Malachi Rice	G	6-0	186	So.	1VL	Indianapolis, Ind. (Brebeuf Jesuit Preparatory School)
35	Kristian Sjolund	F	6-7	200	Fr.	HS	Kongsberg, Norway (Obra D. Tompkins HS)
5	Moses Wright	F	6-9	221	So.	1VL	Raleigh, N.C. (William G. Enloe HS)

<sup>\*</sup>graduate student

**Head Coach:** Josh Pastner (Arizona, 1997), 3rd season

#### **Assistant Coaches:**

Eric Reveno (Stanford, 1989), 3rd season Julian Swartz (Carroll College, 2005), 3rd season Anthony Wilkins (Kent State, 2013), 1st season

**Director of Operations:** Tyler Benson (St. Bonaventure, 2009), 3rd season **Director of Player Personnel:** Mario West (Georgia Tech, 2007), 3rd season **Director of Scouting:** Hayden Sheridan (Arizona, 2016), 1st season

Athletic Trainer: Richard Stewart (Salisbury, 2005), 12th season

Player Development Coach: Dan Taylor (Franklin Pierce, 2002), 3rd season

# **Pronunciations**

i i oli ali ola ti oli o	
Jose Alvarado	AL-vuh-ROD-oh
Abdoulaye Gueye	ahb-doo-LYE gay
Khalid Moore	kuh-LEED
Sylvester Ogbonda	oh-BOND-uh
Shembari Phillips	shem-BAR-ee
Eric Reveno	REV-uh-no
Malachi Rice	MAL-uh-ky
Kristian Sjolund	SH0-lund

#### **BY CLASS**

Freshmen: Michael Devoe, Khalid Moore, Kristian Sjolund

Sophomores: Jose Alvarado, Evan Cole, Curtis Haywood II, Evan Jester, Malachi Rice, Moses Wright

Juniors: James Banks (transfer), Shaheed Medlock, Sylvester Ogbonda (r), Shembari Phillips

Seniors: Brandon Alston (grad.), Abdoulaye

Gueye (r)

#### BY STATE/COUNTRY

Florida: Michael Devoe
Georgia: James Banks, Evan Cole, Evan
Jester, Shaheed Medlock, Shembari Phillips
Indiana: Malachi Rice
New York: Jose Alvarado, Khalid Moore
Nigeria: Sylvester Ogbonda
North Carolina: Moses Wright

Norway: Kristian Sjolund
Oklahoma: Curtis Haywood II
Senegal: Abdoulaye Gueye
Norway: Kristian Sjolund

Virginia: Brandon Alston

#### BY BIRTHDATE

January 11, 1996	Sylvester Ogbonda
January 16, 1998	James Banks III
March 5, 1999	Evan Jester
March 6, 1999	Malachi Rice
March 21, 1997	Shembari Phillips
April 12, 1998	Jose Alvarado
May 10, 1995	Brandon Alston
May 11, 1999	Evan Cole
July 29, 2000	Khalid Moore
September 10, 1999	Kristian Sjolund
September 24, 1997	Curtis Haywood II
October 13, 1997	Shaheed Medlock
November 24, 1994	Abdoulaye Gueye
December 17, 1999	Michael Devoe
December 23, 1998	Moses Wright

#### **BY MAJOR**

Economics: Brandon Alston (Masters), Malachi

Business Administration: Evan Cole, Michael Devoe, Abdoulaye Gueye, Curtis Haywood II, Evan Jester, Sylvester Ogbonda, Moses Wright

Computer Science: Shaheed Medlock
History, Science & Technology: Shembari
Phillips

Industrial Design: Kristian Sjolund
Literature, Media & Communication: Jose
Alvarado

<u>Undecided Engineering: Khalid Moore</u> Psychology: Justin Moore

#### **BY HEIGHT**

ווט	ILIUIII
6-0	Jose Alvarado, Malachi Rice
6-3	Shembari Phillips
6-4	Michael Devoe
6-5	Brandon Alston, Curtis Haywood II, Shaheed Medlock
6-6	Evan Jester, Khalid Moore
6-7	Kristian Sjolund
6-8	James Banks
6-9	Evan Cole, Abdoulaye Gueye, Moses Wright
6-10	Sylvester Ogbonda

# BROADCAST MEDIA CHEAT SHEET



#### **MICHAEL DEVOE**

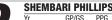
Yr	GP/GS	PPG	RPG	APG	FG%	3FG%	FT%
2018-19	21/12	8.9	3.2	2.4	.417	.321	.685
Career	21/12	8.9	3.2	2.4	.417	.321	.685
Season Hig	h	Pts:	16	Reb: 6	Ast:	6 M	lin: 39
Career High	1	Pts:	16	Reb: 6	Ast:	6 M	in: 39



## JAMES BANKS III

Yr	GP/GS	PPG	RPG	BK/G	FG%	3FG%	FT%
2018-19	20/15	10.7	7.4	2.4	.571	.000	.672
Career	66/15	4.4	3.8	1.5	.554	.000	.620
Season High	1	Pts:	24 <b>R</b> e	eb: 14	Blk:	5 <b>N</b>	lin: 38
Career High		Pts:	24 <b>R</b> e	eb: 14	Blk:	5 <b>N</b>	lin: 38





SHEINIDA	NI FNI	LLIFS					
Yr	GP/GS	PPG	RPG	APG	FG%	3FG%	FT%
2018-19	16/6	2.6	1.3	0.9	.385	.222	.778
Career	80/30	5.3	2.3	1.2	.395	.350	.737
Season High		Pts:	10	Reb: 4	Ast:	4 N	<b>/lin:</b> 25
Career High		Pts: 2	23	Reb: 7	Ast:	7 N	<b>/lin:</b> 38





Yr	GP/GS	PPG	RPG	APG	FG%	3FG%	FT%
2018-19	14/3	4.7	2.7	0.6	.500	.188	.682
Career	38/10	3.8	2.6	0.5	.477	.237	.583
Season High	h	Pts:	16 <b>F</b>	Reb: 5	Ast	2 <b>N</b>	lin: 36
Career High		Pts:	16 <b>R</b> e	eb: 10	Ast	: 2 <b>N</b>	lin: 36





**EVAN COLE** 

Yr	GP/GS	PPG	RPG	APG	FG%	3FG%	FT%
2018-19	16/4	9.6	2.0	1.3	.480	.409	.822
Career	110/34	6.3	1.8	1.2	.421	.367	.746
Season Hig	jh	Pts:	20	Reb: 6	Ast	: 5 I	<b>Min</b> : 38
Career High	h	Pts:	20	Reb: 6	Ast	: 5 I	<b>Min</b> : 38






Yr	GP/GS	PPG	RPG	APG	FG%	3FG%	FT%
2018-19	20/14	5.4	3.5	0.8	.433	.125	.469
Career	45/24	4.4	3.4	0.7	.367	.085	.507
Season High	h	Pts:	12	Reb: 6	Ast	: 5 <b>I</b>	Min: 25
Career High	ı	Pts:	19	Reb: 8	Ast	: 5 <b>I</b>	Min: 35

















CURIIS HAYWOOD II										
Yr	GP/GS	PPG	RPG	APG	FG%	3FG%	FT%			
2018-19	20/15	7.2	2.6	2.4	.392	.318	.783			
Career	35/22	6.4	2.7	2.4	.390	.336	.805			
Season High	h	Pts:	18 <b>F</b>	Reb: 7	Ast	: 7 M	lin: 37			
Career High	ı	Pts:	18 <b>F</b>	Reb: 8	Ast	: 6 <b>M</b>	lin: 37			

0.3 440 .000 .586

Reb: 9

Reh: 9

GP/GS PPG RPG BK/G

Pts: 7

Pts: 8

1.5

444 744

FG% 3FG% FT%

Min: 23

Min: 23

Blk: 2

Blk: 3











**ABDOULAYE GUEYE** 

Career

Season High

Career High

SYLVESTER OGBONDA

Yr	GP/GS	PPG	RPG	BK/G	FG%	3FG%	FT%
2018-19	19/10	6.8	4.1	1.2	.500	.167	.600
Career	78/36	4.3	2.7	1.2	.471	.143	.564
Season High	1	Pts:	16	Reb: 8	Blk:	: 3 <b>N</b>	lin: 37
Career High		Pts:	16	Reb: 9	Blk:	5 <b>N</b>	lin: 39

# **KRISTIAN SJOLUND**

Yr	GP/GS	PPG	RPG	APG	FG%	3FG%	FT%
2018-19	12/0	0.8	0.6	0.2	.167	.182	.750
Career	12/0	0.8	0.6	0.2	.167	.182	.750
Season High		Pts:	3	Reb: 3	Ast	: 1 N	1in: 11
Career High		Pts:	3	Reb: 3	Ast	: 1 N	Min: 11

#### Freshman • Guard • 6-4 • 188 • Orlando, Fla./Montverde Academy

- 8 double-digit scoring games this season. 2nd on team in assists and steals
- 9.4 ppg, 9-of-23 3pt, 2.5 apg in ACC games
- Started Tech's last 12 games (1st start Dec. 19 at Arkansas)
- 4-star HS prospect helped lead Montverde Academy to a national championship as a senior

#### Junior • Forward/Center • 6-9 • 243 • Decatur, Ga./Texas

- Started Tech's last 15 games, Tech's leading rebounder and No. 2 scorer
- Double-doubles in 6 games ... Vs. ACC: 13.1 ppg, 5.8 rpg, 56.4 FG% (#3 in ACC), 2.25 blk/g (#3)
- Transfer from Texas, granted immediately eligibility by NCAA on Nov. 13
- Has a 7-foot, 5.35-inch wingspan and a 9-foot, 3.5-inch reach

#### Junior • Guard • 6-3 • 243 • Atlanta, Ga./Tennessee

- Started first 6 games this season, has hit 38.5 percent from the floor, 4-18 on 3s; 35 mins last 5 games
- · Scored 10 points with 4 assists in his Tech debut vs. Lamar
- Part-time starter in two seasons at Tennessee (64 games, 24 starts)
- Attended Wheeler HS in Marietta, Ga.

#### Sophomore • Forward • 6-9 • 217 • Cumming, Ga./South Forsyth HS

- Missed 7 games recovering from sprained left ankle suffered in Tennessee game, returned vs. KSU 12/28
- In 10 games since return 11 pts vs. KSU, 16 vs. Upstate, 9 vs. WF, 8 at Syracuse, 7 at Duke (23-of-40 FG)
- Started first 2 games this season, sprained ankle late in Tennessee game
- Stepmom is in Georgia Tech Sports Hall of Fame softball pitcher Jessica Sallinger Cole

#### Senior (Grad.) • Guard • 6-5 • 203 • Vienna Va./Lehigh

- Double figures in 8 games ... 10.3 ppg, 13-25 FG, 5-17 3pt, 10-11 FT in 4 games before Syracuse (2 mins)
- Started 19 games last season, 6 double-figure games
- His 689 career points are most of any current Tech player
- 37-of-45 from the FT line, 2nd on team in FTA, 2nd-best percentage (82.2)

### Sophomore • Forward • 6-9 • 221 • Raleigh, N.C./William G. Enloe HS

- Started 14 games at big forward spot (DNP-CD at Syracuse, 3.4 mpg since)
- . Has 3 double-digit scoring games 11 vs. UTRGV, 12 vs. St. John's, 10 vs. KSU
- "Stretch-4" who started 9 games, including last 4 of last season
- Has 6-foot-11 wingspan, gained four inches and 40 pounds after sophomore year of high school

#### Sophomore • Guard • 6-0 • 174 • Brooklyn, N.Y./Christ the King HS

- Leads Tech in scoring, assists, steals (8th in ACC in steals) ... Missed LOU game with groin, injured ankle vs. UNC
- 12.9 ppg, 4.0 rpg, 4.1 apg, 39.4% FG, 37.5% 3pt, 78.8% FT vs. ACC
- Ranks in top 10 of ACC in FT pct., assists and steals (ACC games only)
- Ironman guard who ranks 4th in ACC in average minutes in ACC games (37.8)

#### Freshman • Forward • 6-6 • 200 • Briarwood, N.Y./Archbishop Molloy HS

- Played in 20 games, 16.3 mpg (DNP vs. Prairie View); started 7 games
- 10 pts, 3 reb, 3 ast, 34 mins in 1st career start at Arkansas, career-high 14 points vs. FAMU
- Has hit 52.7% of his FG tries (66.7% in ACC games), 4-of-9 3pt FG
- Attended alma mater of legendary Tech guard Kenny Anderson, played on same AAU team as Jose Alvarado

#### Sophomore • Guard • 6-5 • 202 • Oklahoma City, Okla./Brewster Academy

- Has 48 assists vs. 27 turnovers, 31.8% on 3s (88 3-pt attempts, 2nd most on team)
- 5.7 ppg, 7-of-29 3pt FG in ACC games
- Scored 15 (6-10 FG) with career-high 7 assists at Syracuse ... 1-for-16 3pt last 4 games, 8-18 4 games before
- Missed last 11 games last season with stress reaction in right leg, had surgery post-season

#### Junior-R • Center • 6-10 • 237 • Port Harcourt, Nigeria/National Christian Academy

- Played 23 minutes vs. Lamar, set career highs with 7 points, 9 rebounds (18 minutes in Tech's last 4 games)
- Tripled his total minutes (63 to 21) over last season ... 11 minutes in 2 games w/ Gueye out • Played in just 32 games in two seasons (4.4 mpg) as a backup to Ben Lammers
- Minutes have diminished since Banks became eligible (20 total in 3 games)

# Senior-R • Forward • 6-9 • 217 • Dakar, Senegal/Central Park Christian

- Long wiry player who can play the "4" or the "5" positions, distruptive on defense and boards, improved passer
- · Started 10 games this season, including his last 4 (missed CL game)
- Double figures in his last 5 games 12.4 ppg, 5.6 rpg, 28-56 FG, 3 ast, 7 blk, 5 steals
- Matched career high with 16 pts against Kennesaw State (7-7 FG)

# Freshman • Forward • 6-7 • 200 • Kongsberg, Norway/Tompkins HS

- · Versatile HS player with international experience, played in 12 games
- Played four years at Obra D. Tompkins HS in Katy, Texas, making 6A state finals in 2018
- · Born in Washington state, grew up on Kongsberg, Norway
- Played for Norway in 2015 FIBA U16 Championships, 2017 U18 Nordic Championship

# **RADIO/TV ROSTER**



**Brandon Alston**G • 6-5 • Sr. (Grad.)



Jose Alvarado G • 6-0 • So.



James Banks III G • 6-9 • Jr.



**Evan Cole**F • 6-9 • So.



Michael Devoe G • 6-4 • Fr.



**Abdoulaye Gueye**F • 6-9 • r-Sr.





Curtis Haywood II G • 6-5 • So.



Evan Jester F • 6-6 • So.



**Shaheed Medlock**G • 6-5 • Jr.



**Khalid Moore**F • 6-6 • Fr.



**Sylvester Ogbonda**F • 6-10 • r-Jr.



**Shembari Phillips**G • 6-3 • r-Jr.



Malachi Rice G • 6-0 • So.



Kristian Sjolund G • 6-7 • Fr.



**Moses**Wright
F • 6-9 • So.



Josh Pastner Head Coach



**Eric Reveno** Assistant Coach



**Julian Swartz**Assistant Coach



**Anthony Wilkins**Assistant Coach



**Tyler Benson**Director of Operations



Mario West
Director of Player Personnel



**Hayden Sheridan** Video Coordinator