

GEORGIA TECH.

WOMEN'S BASKETBALL

2018-2019 INFORMATION GUIDE







CHERYL MILLER WATCH LIST

FRANCESCA PAN

JUNIOR | GUARD Bassano del Grappa, Italy

THE BASKETBALL HALL OF FAME/WBCA





@GTWBB

TABLE OF CONTENTS

INI UNIMATIUN	
Media Information	1
Quick Facts	2
Communications & PR	2
McCamish Pavilion	3
Infographic MaChelle Joseph	4

MEET THE TEAM

2018-19 Team Roster	6
Student-Athlete Profiles	7-20
Coaches and Staff Profiles	21-26
Adminstration	27-28

SEASON IN REVIEW

2017-18 Results	30
Game-by-Game Stats	31
Individual Stats	32
Superlatives	33
Box Scores	34-42

HISTORY

111010111	
Year-by-Year Records	44
Year-by-Year Results	45-51
All-time Letterwinnners and Coaches	52-53
All-time Series History	54-55
GT vs. the Conferences	56-57
Joseph vs. Opponents	58
Series History	59-68
Rankings History	69-70
ACC Tournament Results	71
Post-season Results	72
Honors and Awards	73-75
#ProJackets	76

RECORDS

NEUUNDO	
Tech Records	
Individual Records	
Opponent Records	84-85
Career Leaders	86
Records By Class	87
Annual Leaders	88-89
Year-by-Year Stats	90-91
The Last Time	92
1,000 Point Scorers	93-94
NCAA Tournament Record Book	95-100

MEDIA INFORMATION

Georgia Tech's practices are closed to the public and the media, but the Yellow Jackets' players and coaches are available to the media by request before or after practices. The weekly practice schedule varies once the season begins.

- TV stations occasionally will be able to shoot B-roll during practices and all requests should go through Liz Ryan in the Georgia Tech Athletic Communications Office.

- All interview requests should be made through Liz Ryan at least 24 hours in advance. Media are asked not to contact players directly either by phone or email. Players are not available on gamedays until after the game.

RELEASES/PHOTOS BY EMAIL

All Georgia Tech women's basketball releases, statistics, game notes and media advisories are distributed via email to a list maintained by the athletic communications office. Media wishing to be added to this list should send a request to Liz Ryan (Iryan@athletics.gatech. edu). Photographs are available upon request.

RAMBLINWRECK.COM / SOCIAL MEDIA

-RamblinWreck.com - Georgia Tech's official website is continuously updated with all of Tech's releases, statistics, game notes, biographies and other information. Game notes and bio updates are generally posted at least 24 hours prior to each game, while updated statistics and box scores are posted following each game.

-Twitter (@GTWBB), Instagram (@GTWBB), Facebook - Georgia Tech women's basketball information and updates will also be posted to the team's Twitter, Instagram and Facebook pages, along with photos and behind-the-scenes activities.

-The Good Word - Feature stories and other news on Yellow Jacket women's basketball, along with all other Georgia Tech sports, can also be found on Tech's official website.

MEDIA CREDENTIALS FOR HOME GAMES

-Media credentials are issued to accredited members of the working media only. Working space is limited, and children, spouses and other non-workers will not be granted credentials or access to media areas.

-Media seating and workspace at McCamish Pavilion is in the upper level, section 211, and the media entrance to the arena is through the west entrance off of Fowler Street. Media will call is located at the main entrance to McCamish Pavilion.

-Requests for credentials should be made in writing via email at least 24 hours in advance of each game to Liz Ryan. Credentials will not be mailed. They can be picked up the night of the game at the media entrance.

-Photo credentials are granted to still photographers and videographers on assignment for a media agency only. Admission to courtside is by FLOOR or PHOTO pass only, and photographer positions are at the discretion of the basketball game officials and the media relations staff

DIRECTIONS TO McCAMISH PAVILION AND THE ZELNAK CENTER

-Going South on I-75: Take exit 250 (16th/14th/10th Streets) and follow through light at 14th Street. Stay to the right and follow to 10th Street, where McCamish Pavilion is straight ahead. Turn right to access the parking areas other than the main lot.

-Going South on I-85: Take exit 84 (17th/14th/10th Streets). You will stay to the left immediately upon exiting the interstate, but will need to move to the right after 16th Street. Follow until you reach 10th Street where McCamish Pavilion will be in front of you. Take a right on 10th Street and an immediate left on Fowler Street and access the main arena parking lot off of 8th Street.

-Going North on I-75/85: Take the 10th Street exit (250). Turn left on 10th Street and after you cross the bridge, McCamish Pavilion will be on your left. Just past the arena, turn left at Fowler Street (first traffic light). Take first left at 8th Street and follow to main arena parking lot.



GEORGIA TECH ATHLETIC ASSOCIATION

150 Bobby Dodd Way NW Atlanta, GA 30332 404-894-5400 www.RamblinWreck.com Twitter: @GTAthletics Facebook: GTAthletics Instagram: @GTAthletics YouTube: RamblinWreckTube

CREDITS

EDITOR

Liz Ryan

EDITORS

Mike Flynn, Mike Stamus, Alex Keator

COVER DESIGN

Tyler Wheeler

PHOTOGRAPHY

Danny Karnik, Mollie McClure, in addition to numerous other photographers who have contributed to Georgia Tech athletics archives over the years

PRINTING

Bennett Graphics

© 2018, Georgia Tech Athletic Association



2018-19 QUICK FACTS

GENERAL	
Full Name	Georgia Institute of Technology
Location	Atlanta, Ga.
Founded	1885
Enrollment	29,000
Nicknames	Ramblin' Wreck, Yellow Jackets
Colors	Old Gold and White
Arena (Cap.)	McCamish Pavilion (8,600)
President	Dr. G.P. "Bud" Peterson
Athletics Director	Todd Stansbury
Faculty Ath. Representative	Dr. Charles L. Isbell, Jr.
Sport Administrator	Mark Rountree

COACHES AND STAFF

Head Coach (Year)	MaChelle Joseph (16th)
Twitter	@GT_Coach_Jo
Career Record	
Record at Tech	Same
Alma Mater	Purdue, 1992
Assistant Coaches	Mark Simons, Sasha Palmer,
	Jonneshia Pineda
Director of WBB Ops	Metra Walthour

TEAM INCORMATION

I EANI INFUNIVIALIUN	
2017-18 Overall Record	14
2017-18 ACC Record6-1	10
2017-18 Home Record	-3
2017-18 Road Record	-9
2017-18 Neutral Record2	-2

Letterwinners R/L	7/7
Starters R/L	4/1
Newcomers	6

HISTORY	
First Year	1974-75 (45th season)
Overall Record	669-618 (.520)
ACC Record	201-354 (.362)
ACC Tournament Record	18-39
Postseason Record	21-24 (NCAA, WNIT & AIAW)
NCAA Appearances/Last	9, 2014
NCAA Tournament Record	
WNIT Record	14-7
All-Time Home Record	359-209
All-Time Road Record	
All-Time Neutral Record	76-77

GEORGIA TECH ATHLETICS COMMUNICATIONS AND PUBLIC RELATIONS



MIKE FLYNN Assistant A.D. Communications and Public Relations E: mflynn@athletics.gatech.edu



ANDREW CLAUSEN Assistant Director Communications and Public Relations E: aclausen@athletics.gatech.edu



LIZ RYAN Assistant Director Communications and Public Relations
WOMEN'S BASKETBALL CONTACT M: (404) 431-9619 E: Iryan@athletics.gatech.edu



ALEX KEATOR Communications and Public Relations E: akeator@athletics.gatech.edu



MIKE STAMUS Associate Director Communications and Public Relations E: mstamus@athletics.gatech.edu

MCCAMISH PAVILION



MCCAMISH PAVILION HIGHLIGHTS

- Groundbreaking: May 5, 2011
- Opening: October, 2012
- Capacity: 8,600
- Club seating
- Center-hung scoreboard
- Primarily chairback seating
- Grand entrance (10th & Fowler)
- Alexander Memorial Courtyard (on Fowler Street)
- Theatrical lighting
- 2,500 cubic yards of concrete removed
- 3,000 cubic yards of concrete installed
- 500 tons of new steel installed
- Over 1 mile of new railing installed
- 20,000 gallons of paint
- 2,000 feet of new mechanical piping
- 2,500 feet of new ductwork
- \$4M in new audio-visual and scoreboards
- 50 TV's throughout the concourse and Callaway Club
- Farthest distance material has traveled to get on site: 4,835 miles
- Shortest distance material has traveled to get on site: 1 mile Number of Tech alumni involved in the project: Over 100
- Number of days construction took: 520
- Number of 1950's old style Coke bottles found while installing the underground foundations: 11
- Number of new staircases: 13
- Number of new sports lights for the competition floor: Over 300
- 270-degree court view from concourse

WOMEN'S BASKETBALL IN MCCAMISH

HISTORY

Record in McCamish Pavilion (6 seasons): 73-31 (.702)

First Game in McCamish Pavilion: L, 54-71 vs. #20/16 Tennessee, Nov. 11, 2012 Most Points Scored in McCamish Pavilion: 105 vs. Morgan State, Nov. 16, 2014

Largest Home Crowd in McCamish Pavilion: 5,517 vs. #20/16 Tennessee, Nov. 11, 2012

LARGEST HOME CROWDS

Includes both Alexander Memorial Coliseum and McCamish Pavilion				
1.	11/21/10	#1/1 UConn	L, 71-51	7,325
2.	2/8/95	#11/11 UNC	L, 84-62	6,621
3.	12/5/08	Georgia	W, 57-42	6,212
4.	2/7/99	#9/11 Duke	L, 74-73	6,058
5.	11/11/12	#20/16 Tenn.	L, 54-71	5,517
6.	1/23/93	#10 Virginia	L, 107-81	4,158
7.	2/21/93	Wake Forest	W, 85-72	4,136
8.	2/16/03	Virginia	L, 56-54	4,044
9.	1/26/02	Clemson	W, 83-78	3,965
10.	12/13/09	MVSU	W, 89-41	3,864
11.	1/20/96	#7/7 Virginia	L, 79-58	3,849
12.	1/8/04	#1/2 Duke	L, 45-77	3,833
13.	2/11/96	Wake Forest	W, 75-65	3,827
14.	2/18/99	#17/17 Virginia	L, 73-86	3,812
15.	1/13/03	#1/1 Duke	L, 59-79	3,592
16.	1/9/00	#14/10 Duke	L, 45-64	3,512
17.	2/27/94	Duke	W, 64-56	3,385
18.	2/10/08	#3/3 UNC	L, 61-75	3,257
Pol	d _ McCamich I	Povilion		





294-191 career record

The all-time winningest coach in Georgia Tech History

61% career winning percentage

Highest in Georgia Tech history

19 All-ACC selections

4 All-ACC First Team members

14 wins against top-25 teams

4 wins against top-10 teams

11 postseason appearances 2007, 2008, 2009, 2010, 2011, 2012, 2014, 2015, 2016, 2017, 2018

11 All-ACC academic selections

10 seasons with 20+ wins 2006-07, 2007-08, 2008-09, 2009-10, 2010-11, 2011-12, 2013-14, 2015-16, 2016-17, 2017-18

- **7** Georgia College Players of the Year
- **7** NCAA appearances 2007, 2008, 2009, 2010, 2011, 2012, 2014
- 6 WNBA draft picks
 - 2 first round picks
- 2 Georgia College Coach of the Year



oseph was inducted into the Indiana Basketball Hall of Fam on Apri



STUDENT-ATHLETES & STAFF

2018-19 Roster	6
Student-Athlete Profiles	7-20
Coaches Profiles	21-26
Administration	27-28



2018-19 ROSTER

Numerical

No.	Name	YR	HT	POS	Hometown	High School/Last School
00	Daijah Jefferson	r-Fr.	6-2	F	Hopewell, Va.	Hopewell
2	Jasmine Carson	Fr.	5-10	G	Memphis, Tenn.	McEachern Powder Springs
4	Anne Francoise Diouf	r-So.	6-4	F	Dakar, Senegal	IMG Academy
5	Elizabeth Balogun	Fr.	6-1	G	Lagos, Nigeria	Hamilton Heights (Tenn.)
12	Kondalia Montgomery	Fr.	5-7	G	Tacoma, Wash.	Lincoln
13	Lorela Cubaj	So.	6-4	F	Terni, Italy	Istituto Paritario G. Parini
22	Elizabeth Dixon	Fr.	6-5	F	Memphis, Tenn.	Ridgeway
23	D'asia Gregg	Fr.	6-2	F	Florence, S.C.	Wilson
24	Chanin Scott	Jr.	6-0	G	Charlotte, N.C.	Myers Park
31	Lotta-Maj Lahtinen	Fr.	5-7	G	Helsinki, Finland	Makelanrinne Sports
33	Francesca Pan	Jr.	6-1	G	Bassno del Grappa, Italy	Istituto G. Parini Mestre
41	Kierra Fletcher	So.	5-9	G	Warren, Mich.	Warren Cousino
44	Martine Fortune	Sr.	6-3	F	Philadelphia, Pa.	The Shipley School

Alphabetical

,b	anotioui					
No.	Name	YR	HT	POS	Hometown	High School/Last School
5	Elizabeth Balogun	Fr.	6-1	G	Lagos, Nigeria	Hamilton Heights (Tenn.)
2	Jasmine Carson	Fr.	5-10	G	Memphis, Tenn.	McEachern Powder Springs
13	Lorela Cubaj	Fr.	6-4	F	Terni, Italy	Istituto Paritario G. Parini
4	Anne Francoise Diouf	So.	6-4	F	Dakar, Senegal	IMG Academy
22	Elizabeth Dixon	Fr.	6-5	F	Memphis, Tenn.	Ridgeway
41	Kierra Fletcher	Fr.	5-9	G	Warren, Mich.	Warren Cousino
44	Martine Fortune	Jr.	6-3	F	Philadelphia, Pa.	The Shipley School
23	D'asia Gregg	Fr.	6-2	F	Florence, S.C.	Wilson
5	Daijah Jefferson	Fr.	6-2	F	Hopewell, Va.	Hopewell
31	Lotta-Maj Lahtinen	Fr.	5-7	G	Helsinki, Finland	Makelanrinne Sports
12	Kondalia Montgomery	Fr.	5-7	G	Tacoma, Wash.	Lincoln
33	Francesca Pan	So.	6-1	G	Bassno del Grappa, Italy	Istituto G. Parini Mestre
24	Chanin Scott	So.	6-0	G	Charlotte, N.C.	Myers Park

Head Coach: MaChelle Joseph (Purdue, 1992), 16th season **Assistant Coach:** Mark Simons (Aquinas College), 3rd season

Assistant Coach: Sasha Palmer (Northern Michigan, 2001), 1st season

Assistant Coach: Jonneshia Pineda (Georgia Southwestern State University, 2011), 2nd season

Director of Operations: Metra Walthour (Georgia Tech, 2012)

Assistant Director of Operations: Brittni Oliver

Athletic Trainer: Rachel Matthews

Director of Olympic Sports Player Development: Scott McDonald

G_I

STUDENT-ATHLETE PROFILES



MARTINE FORTUNE #44

Sr. • 6'3" Forward Philadelphia, Pa. The Shipley School

AWARDS

- >> 2016-17 ACC Academic Honor Roll
- >> 2017-18 ACC Academic Honor Roll

BIO

2017-18 (Junior): Saw action in 11 contests...Pulled down a rebound in season-opener at App State (11/10)...Came off the bench to post four points and five rebounds against SC State (11/12)...Saw eight minutes of playing time against Kennesaw State (11/15) and finished with a bucket and rebound...Saw three minutes of playing time against UT Arlington (12/10) and posted a block against the Lady Mavericks...Played two minutes in win over Charleston Southern (12/19) and pulled down a rebound...Saw two minutes of playing time in win over Clemson (12/31) and recorded a shot...Pulled down a rebound in WNIT opener against Bethune-Cookman (3/15)...Took the floor for eight minutes in Tech's WNIT contest against UAB (3/18) and posted four rebounds and two points.

2016-17 (Sophomore): Took the floor in 10 contests ... Opened season playing eight minutes against Samford (11/11) ... Played a season-high 10 minutes against Alabama State (11/13), pulling down two rebounds and hitting a free throw ... Saw seven minutes of playing time against Georgia State (12/3) and hit a field goal.

2015-16 (Freshman): Appeared in 13 games, making two starts ... Averaged 1.8 points and 2.4 rebounds in 7.2 minutes ... Made Tech debut against Loyola Chicago (Nov. 13), scoring two points with one rebound in three minutes ... Played 18 minutes against Southeastern Louisiana (Nov. 18) ... Scored season-best 10 points with season-best 10 rebounds vs. Lions ... Made first career start vs. Alabama State (Nov. 24), scoring four points with four rebounds in season-best 19 minutes ... Also started against High Point (Nov. 27) ... Played in four ACC games.

Prep: Ranked as one of the top-60 recruits in the 2015 recruiting class by the All Star Girls Report, #56, and BlueStar Basketball, #59 ... JumpOffPlus tabbed her as the #66 player in the country ... Prospects Nation ranked her as the #12 post player and the #68 player overall in the class of 2015 with a four star rating ... ESPNW marked her as the #17 post player and gave her three stars ... The Collegiate Girls Basketball Report tabbed her as the number #239 player in the class of 2015 and the 36th post player ... Started at center and played in all 27 games in 2013-14 at the Shipley School ... As a junior, averaged 8.6 points per game, 8.4 rebounds per game and 2.3 blocks per game ... Led her team in rebounding and in blocks while recording a 55 percent shooting percentage ... Recorded six double-doubles as a junior and had 11 games where she pulled down at least 10 rebounds ... Named to the all-league



first team and honored on the All-Mainline second team ... The Shipley School was ranked as the number 11 girls' basketball program in Pennsylvania by Max Preps ... Aided the Shipley School in going 22-5 overall and recording an undefeated record, 8-0, in conference play ... Named to the All-Mainline team ... As a freshman, aided the Shipley School in winning the 2011-12 Independent State Basketball Tournament ... Named to the Friends School All-League First Team, Second Team and Honorable Mention throughout her high school career ... Had a part in the Shipley School winning the Friends League championship three-straight seasons and back-to-back Pennsylvania Independent School State Championships ... Played for both Kevin Costello and Alex Lennon at the Shipley School ... Played club ball for the NYC Gauchos from 2010-12 ... During the 2013 season, played for the ISAA, an AAU travel team based in Philadelphia and coached by Yolanda Laney and played AAU for Exodus NYC for coach Thomas Davis ... Helped the Philly Belles take third place in Nike Nationals and was named the defensive player of the game in the All-City Classic in 2013 ... Was also appointed the MVP of the Make-A-Wish game against Archbishop Carroll.

Personal: Born on Nov. 26, 1996 and is the daughter of Thierry and Karen Fortune ... Chose Georgia Tech because of the academic reputation, to play in the ACC and the caliber of players on the team ... Majoring in literature, media and communication.



					Tota	ı		3-P	oint			F-Thr	ow			Rebo	unds								
Year	GP	GS	Min	Avg	FG	FGA	Pct	FG	FGA	Pct	FT	FTA	Pct	Off	Def	Tot	Avg	PF	F0	Ast	TO	Blk	StI	Pts	Avg
2015-16	13	2	93	7.2	12	18	.667	0	0	.000	0	0	.000	13	18	31	2.4	24	1	3	10	5	1	24	1.8
2016-17	10	0	43	4.3	1	5	.200	0	0	.000	1	2	.500	3	4	7	0.7	13	0	0	5	1	0	3	0.3
2017-18	11	0	40	3.6	4	10	.400	0	0	.000	0	0	.000	6	8	14	1.3	5	0	0	1	1	0	8	0.7
TOTAL	34	2	176	5.2	17	33	.515	0	0	.000	1	2	.500	22	30	52	1.5	42	1	3	16	7	1	35	1.0
ACC S	TATS																								
					Tota	ı		3-P	oint			F-Thr	ow			Rebo	unds								
Year	GP	GS	Min	Avg	Tota FG	I Fga	Pct	3-Po FG	oint FGA	Pct	FT	F-Thr FTA	ow Pct	Off	Def	Rebo Tot	unds Avg	PF	F0	Ast	TO	Blk	Stl	Pts	Avg
	GP	GS 0	Min 12	Avg 3.0			Pct .500			Pct .000	FT 0			Off 3	Def			PF	FO	Ast	TO	Blk 0	Sti O	Pts 2	Avg 0.5
2015-16	GP 4 1	GS 0 0	Min 12 1	•							FT 0 0		Pct		Def 1 0		Avg	PF 1 0	FO 0 0	Ast 1 0	TO 0 0	Bik 0 0	Sti 0 0		
Year 2015-16 2016-17 2017-18	GP 4 1	GS 0 0 0	Min 12 1 2	3.0			.500			.000	FT 0 0 0		Pct .000		Def 1 0 0		Avg 1.0	PF 1 0 1	FO 0 0 0	Ast 1 0 0	TO 0 0 0	Blk 0 0 0	Sti 0 0 0		0.5



FRANCESCA PAN #33

Jr. • 6'1"
Guard
Bassano del Grappa, Italy
Istituto G. Parini Mestre

AWARDS

- >> 2016-17 ACC Freshman of the Year
- >> 2016-17 All-ACC Academic Team
- >> 2016-17 ACC All-Freshman
- >> 2016-17 ACC Academic Honor Roll
- >> 2016-17 ACC Rookie of the Week Five Times
- >> 2017-18 All-ACC Academic Team
- >> 2017-18 ACC Academic Honor Roll

BIO

2017-18 (Sophomore): All-ACC Academic Team selection...Led team in scoring, averaging 14.3 points per game...Started all 34 contests...Led team from three-point range, connecting on 32.6 percent (156-445)...Led team in scoring in first two games of the season, contributing 16 points at App State (11/10) followed by 14 points against SC State (11/12)...Chipped in nine points against Kennesaw State (11/15), while pulling down five rebounds...Added double-figures at Princeton (11/19) with 13 points, hitting four triples and recording three steals...Posted 17 points against

Penn (11/23) in the opening game of the Junkanoo Jam...Led the Jackets with 15 points in the win over Purdue (11/30) going 6-for-13 from the field in the Big Ten/ ACC Challenge, while tying her career-high in assists with four... Was one point shy of matching her career-high in scoring, pitching in 24 points against MTSU (12/3) behind a season-high eight field goals and seven free throws...Hit a career-high five threepointers against UT Arlington (12/10) to finish with a team-high 21 points...Finished 5-of-7 from three-point range and 7-of-13 from the field against the Lady Mavericks... Posted 11 points at Georgia (12/17) hitting four field goals...Added 15 points in ACC opener against No. 3/4 Louisville (12/28) hitting 3-of-5 three-pointers...Posted a career night at Syracuse (1/4) with 26 points, tying her career-high of five three-pointers and seven free throws...Contributed 12 points against No. 2 Notre Dame (1/7), hitting three treys...Added 11 points at Pitt (1/14) in 37 minutes...Added 13 points in win over Wake Forest (1/21) hitting five field goals...Led the Jackets offensively with 16 points against Virginia (1/28), matching her career-high in attempts of 23 field goals... Added 14 points at No. 19 Duke (2/1), connecting on 4-of-11 from three point range...Led the Jackets in the win at Clemson (2/4) with 17 points, hitting six field goals and nearly playing the entire game at 39 minutes...Led Tech offensively in the win over UNC (2/15) with 24 points and tied her career-high in assists with four against the Tar Heels...Posted second-straight game with 24 points in win over Miami (2/22), hitting career-high nine field goals... Was a perfect 7-for-7 (tying career-high) at the charity stripe at Florida State (2/25), finishing with 14 points...Opened ACC Tournament with 18 points in win over Clemson (2/28)...Added 25 points against Virginia (3/1) behind four triples and five free throws...Opened WNIT with 19 points against Bethune-Cookman (3/15)...Followed with 13 points against UAB (3/18) and 12 points at Alabama (3/22)...Closed season on nine-game streak scoring in double-figures.



2016-17 (True Freshman): Started 35 contests of 2016-17 and saw action in 36 ... Missed just one game as a precaution ... ACC Freshman of the Year... ACC All-Academic Team...All-Freshman Team...Named ACC Rookie of the Week 11/28, 1/10, 1/16, 2/20 and 2/27 ... Tournament MVP of the Junkanoo Jam ... Led all freshmen in the ACC in scoring, averaging 11.5 points per game ... Finished the season with 21 games in double-figures, including six with 20-plus points ... Scored in double-figures in 11 of the final 13 games ... Scored in double-figures 21 times, including a career-high 25 points against Dayton (11/25) in the Junkanoo Jam, hitting season-high four treys ... Contributed 14 points in Tech's WNIT win over WSU (3/29)...Added 10 points in Tech's win over Alabama (3/26) in the WNIT... Poured in 21 points against UCF in the WNIT (3/19) to lead the Jackets ... Led Tech with 18 points in the first half against MTSU (3/27) in the WNIT ... Started game hitting 6-of-6 from the field ... Led Jackets with 21 points at Miami (2/26) for fifth 20-plus point game of the season ... Posted 20 points against Pittsburgh (2/19) ... Added 18 points at North Carolina (2/16) ... Was one point shy of matching career-high at Notre Dame (2/12/17), scoring team-high 24 points ... Was 10-of-23 from the field against the Fighting Irish and hit four three-pointers in career-high 37 minutes ... Pulled down personal-best eight rebounds against the Flyers ... Two points shy of matching career-high against Duke (1/5/17), pitching in 23 points ... Had 17 points at Boston College (1/12) ... Earned first collegiate start in the seasonopener, scoring 12 points against Samford (11/11).

Prep: Ranked No. 3 international recruit by Prospects Nation... Played for Italian National Team, helping claim the U15 Italian Championship and U17 Italian Championship... In 2015, led Italy to a sixth-place finish at the U18 European Championships... Competed in 2016 European Championship with U20 National Team... Played with Team Bassano Rever-Venezia in the Italian Series A League.

Personal: Born May 27, 1997...Chose Georgia Tech to play basketball, earn a degree and try a new experience...Lists most memorable athletic accomplishment as winning the silver medal at the U20 European Championship...Intends to major in business.



					Tota	I		3-Pc	oint			F-Thr	'OW			Rebo	ounds								
Year	GP	GS	Min	Avg	FG	FGA	Pct	FG	FGA	Pct	FT	FTA	Pct	Off	Def	Tot	Avg	PF	F0	Ast	TO	Blk	StI	Pts	Avg
2016-17	36	35	966	26.8	154	420	.367	63	200	.315	43	68	.632	45	90	135	3.8	101	6	40	78	18	42	414	11.5
2017-18	34	34	1056	31.1	156	445	.351	79	242	.326	95	133	.714	25	64	89	2.6	73	0	66	65	19	41	486	14.3
TOTAL	70	69	2022	28.9	310	865	.358	142	442	.321	138	201	.687	70	154	224	3.2	174	6	106	143	37	83	900	12.9
					Total	1		3-Po	vint			F-Thre	'OW			Rebo	ounds								
'ear	GP	GS	Min	Avg	FG	FGA	Pct	FG	FGA	Pct	FT	FTA	Pct	Off	Def	Tot	Avg	PF	F0	Ast	TO	Blk	StI	Pts	Avg
2016-17	16	15	406	25.4	71	186	.382	25	84	.298	13	20	.650	21	36	57	3.6	42	3	9	37	3	20	180	11.3
	16	16	544	34.0	73	223	.327	37	120	.308	45	62	.726	15	23	38	2.4	40	0	31	41	10	23	228	14.3
2017-18	10																								

CARFER STATS

G_r

STUDENT-ATHLETE PROFILES



CHANIN SCOTT #24

Jr. • 6'0"
Guard
Charlotte, N.C.
Myers Park

BIO

2017-18 (Sophomore): Took the floor in 33 contests, starting in 22...Opened the season with 11 points at App State (11/10), going 5-for-9 from the field...Pulled down seven rebounds to match team-high against SC State (11/12)...Scored 11 points in Tech's win over Kennesaw State (11/15), going 5-for-10 from the field and pulled down seven rebounds and recorded career-high four steals...Notched her first double-double of the season and second of her career at Princeton (11/19) with 16 points and career-high 13 rebounds...Added nine points and five rebounds in Tech's win over Purdue (11/30) in the Big Ten/ACC Challenge...Hit a career-high two three-pointers at Georgia (12/17) to finish with 10 points...Set a career-high of 17 points against Charleston Southern (12/19), matching her career-high in seven field goals made...Matched her career-high in scoring with 17 points against Southern Miss (12/21), hitting a career-high three three-pointers, for her third-straight game in double-figures...Blocked a career-high three shots in Tech's win over Clemson (12/31), while pulling down nine rebounds...Led the Jackets with 14 points, hitting a career-high

four free throws at Pitt (1/14)...Contributed 12 points at Virginia Tech (1/25), going 6-for-9 from the field...Posted six points and six rebounds at No. 19 Duke (2/1), while recording a block and a steal in 23 minutes...Posted 10 points at No. 5 Notre Dame (2/11/18), hitting a pair of three pointers and matching her career-high in attempts with three treys...Added 11 points in Tech's win over UNC (2/15) shooting 4-for-8 from the field and 3-for-3 from the charity stripe...Dished out three assists in WNIT opener against Bethune-Cookman (3/15)...Swiped three steals against UAB (3/18) and posted five points.

2016-17 (True Freshman): Averaged 18.3 minutes per game, appearing in 37 contests and earning the start in nine games ... Led freshman in rebounding, pulling down 4.1 per game ... Finished the season averaging 4.5 points per game ... Scored in double-figures in seven contests this season, setting a season-best in scoring with 13 points twice ... First tallied 13 points against Georgia State (12/3) and followed with 13 points against Mercer (12/7) ... Contributed 10 pts and seven rebounds in win over App State (12/11) ... Recorded first collegiate double-double against Georgia State with career-highs of 13 points and 11 rebounds ... Swiped season-high three steals twice this season: at Kennesaw State (11/16) and against Georgia (11/20) ... Grabbed six rebounds against Alabama State (11/13) and at Kennesaw State ... Posted 12 points on 6-of-13 shooting at Kennesaw State ... Nearly missed a double-double with 10 rebounds and eight points against Princeton (12/29) ... Played a season-high 31 minutes in ACC opener against Notre Dame (1/2), finishing with seven points after going 3-for-4 from the free throw line.



Prep: Helped Myers Park High School to several conference, district and state championships in basketball, volleyball and track... Tabbed SW4A Conference Player of the Year in 2015-16... Also picked up first-team All-District and first-team All-State honors after helping record second consecutive conference championship and district title... Finalist for 2016 North Carolina Gatorade Player of the Year... Helped lead volleyball to three conference championships (2012-13, 2014-16) and two district and state championships... Earned SW4A Conference Player of the Year in volleyball as a senior... Picked up All-State honors in track in 2013 after leading team to a district title... Recorded individual conference wins in 200m, 400m, and high jump her freshman season... Currently holds the high jump record at 5'2"... Member of the Dream Team, Dean's List, President's Award and Honor Roll.

Personal: Born October 17, 1998...Parents are Patrick Scott and Tanya Filmore-Scott...Her father, Patrick, played football and basketball at SCSU and had a professional career in the NFL playing with the Carolina Panthers and Pittsburgh Steelers...Mother, Tanya, ran track and cross country at South Carolina State University...Says winning the State Championship her junior year of high school is her most memorable athletic accomplishment...Lists being recognized for her academic achievements at her Senior Awards Banquet as her most memorable non-athletic accomplishment...Plans to major in business.



					Tota	I		3-P	oint			F-Thr	ow			Rebo	unds								
/ear	GP	GS	Min	Avg	FG	FGA	Pct	FG	FGA	Pct	FT	FTA	Pct	Off	Def	Tot	Avg	PF	F0	Ast	TO	Blk	StI	Pts	Avg
2016-17	37	9	677	18.3	65	151	.430	6	12	.500	30	54	.556	62	88	150	4.1	91	1	22	52	9	31	166	4.5
017-18	33	22	598	18.1	93	200	.465	10	33	.303	25	41	.610	61	68	129	3.9	50	0	24	53	9	28	221	6.7
TOTAL .	70	31	1275	18.2	158	351	.450	16	45	.356	55	95	.579	123	156	279	4.0	141	1	46	105	18	59	387	5.5
ACC C																									
AGG S	IAIS				Total			3-P	oint			F-Thr	ow			Rebo	unds								
	GP	GS	Min	Avg	Total FG	I FGA	Pct	3-Po	oint FGA	Pct	FT	F-Thr FTA	ow Pct	Off	Def	Rebo Tot	unds Avg	PF	F0	Ast	TO	Blk	Sti	Pts	Avg
/ear			Min 288	Avg 18.0			Pct .353			Pct .600	FT 17			Off 23	Def 35			PF 43	F0	Ast 4	TO 21	Blk 2	Stl 9	Pts 56	Avç 3.5
ACC S Year 2016-17 2017-18	GP			•	FG	FGA					FT 17 13	FTA	Pct			Tot	Avg		F0 1 0	Ast 4 9	T0 21 18	Blk 2 5			



ANNE FRANCOISE DIOUF #4

r-So. • 6'4" **Forward** Dakar, Senegal **IMG Academy**

<u>AWARDS</u>

>> 2016-17 ACC Academic Honor Roll

BIO

2017-18 (Sophomore): Did not compete. Redshirted.

2016-17 (True Freshman): Appeared in 13 games in her debut collegiate season...Saw first action of the season against App State (12/11) after missing the first eight games due to injury...Played seven minutes against Notre Dame to open ACC play (1/2), recording two rebounds and a field goal... Earned first collegiate start at Wake Forest (1/22).

Prep: Ranked as 15th post player by ESPN.com...Attended IMG Academy in Florida after attending Liberty Christian Prep for 2014-15 season... Tabbed SIAA First Team All-State and MVP while at Liberty Christian Prep...Named McDonald's All American in 2015...Played with Essence Girls Basketball, a Nike Youth Elite Program.

Personal: Born April 22, 1997...Parents are Paul and Marie Helene Diouf...Has five older brothers...Began playing basketball at age 12 and discovered her passion at age 15 when playing with her brothers...Intends to major in business.



CAREE	R ST	ATS																							
					Tota	I		3-P	oint			F-Thr	ow			Rebo	unds								
Year	GP	GS	Min	Avg	FG	FGA	Pct	FG	FGA	Pct	FT	FTA	Pct	Off	Def	Tot	Avg	PF	F0	Ast	TO	Blk	StI	Pts	Avg
2016-17	13	1	31	2.4	1	2	.500	0	0	.000	0	0	.000	2	7	9	0.7	3	0	0	3	2	1	2	0.2
TOTAL	13	1	31	2.4	1	2	.500	0	0	.000	0	0	.000	2	7	9	0.7	3	0	0	3	2	1	2	0.2
ACC S	TATS																								
					Tota	I		3-P	oint			F-Thr	ow			Rebo	unds								
Year	GP	GS	Min	Avg	FG	FGA	Pct	FG	FGA	Pct	FT	FTA	Pct	Off	Def	Tot	Avg	PF	F0	Ast	TO	Blk	StI	Pts	Avg
2016-17	7	1	16	2.3	1	1	1.000	0	0	.000	0	0	.000	2	5	7	1.0	3	0	0	2	1	1	2	0.3
TOTAL	7	4	16	2.3	4	4	1.000	•	0	.000	0	0	.000	2	5	-	1.0	•	0	0	2	4	4	2	0.3





LORELA CUBAJ #13

So. • 6'4"
Forward
Terni, Italy
Istituto Paritario G. Parini

BIO

2017-18 (True Freshman): Made collegiate debut at App State (11/10) and finished with three rebounds and two points in 24 minutes of action... Earned third start against Kennesaw State (11/15) and finished with four points and seven rebounds... Contributed four points at Princeton (11/19)... Posted six points and seven rebounds against No. 8/9 Baylor (11/25) in the Junkanoo Jam Championship Game... Tied her then-season-highs in both blocks (2) and steals (3) against MTSU (12/3)... Scored a season-high nine points against UT Arlington (12/10), hitting a season-high four field goals... Tied her season-high of nine points at Georgia (12/17) and nearly missed a double-double with eight rebounds... Swiped a career-high five steals against Charleston Southern (12/19)... Played 13 minutes against No. 3/4 Louisville (12/28) to open ACC play and finished with two rebounds and two points... Matched her season-high of three assists in the win over Clemson (12/31)... Pulled down five rebounds at Virginia Tech (1/25)... Pulled down seven rebounds at No. 19 Duke (2/1) including four on the offensive glass... Led Tech on the glass at Clemson (2/4) with eight rebounds and set a personal-best with three blocks... Set personal-best with 10 rebounds in win over

Boston College (2/8) and tied season-high of five steals...Scored career-high 14 points over Miami (2/22), hitting 7-of-9 from the field...Pulled down six rebounds at Florida State (2/25)...Notched first career double-double behind 17 points and 13 rebounds in WNIT opener against Bethune-Cookman (3/15)...Also dished out seven assists, two blocks and two steals against Bethune-Cookman...Had eight points and eight rebounds against UAB (3/18) in WNIT...Closed season with eight points and five rebounds at Alabama (3/22).

Prep: Was the No. 2 ranked international player by ProspectsNation.com...14th-ranked player in Italy...Competed in Italian Championships three years from 2015-17 and named All-Star Five...In 2017, competed in the FIBA U19 World Championships and FIBA U18 European Championships with the Italian National Team...Named FIBA U16 European Championship All-Star Five in 2015...Helped Italy to a silver medal at the FIBA U17 World Championship in 2016.

Personal: Born January 8, 1999 in Terni, Italy...Parents are Spartak Cubaj and Resmije Neziri...Has one sibling, Loren...Has two uncles who played professional basketball...Introduced to basketball at age 8 by her uncle who was playing professionally...Chose Georgia Tech because of the academics, player development and new experience...Lists most memorable athletic accomplishment as placing second at the FIBA U17 World Championship in 2016...Majoring in business.







CAREL	R S	ATS																							
					Tota	ıl		3-P	oint			F-Thr	ow			Rebo	unds								
Year	GP	GS	Min	Avg	FG	FGA	Pct	FG	FGA	Pct	FT	FTA	Pct	Off	Def	Tot	Avg	PF	F0	Ast	TO	Blk	StI	Pts	Avg
2017-18	34	32	701	20.6	57	173	.329	1	6	.167	12	26	.462	46	104	150	4.4	72	1	50	52	26	46	127	3.7
TOTAL	34	32	701	20.6	57	173	.329	1	6	.167	12	26	.462	46	104	150	4.4	72	1	50	52	26	46	127	3.7
ACC S	TATS																								
					Tota	ıl		3-P	oint			F-Thr	ow			Rebo	unds								
Year	GP	GS	Min	Avg	FG	FGA	Pct	FG	FGA	Pct	FT	FTA	Pct	Off	Def	Tot	Avg	PF	F0	Ast	TO	Blk	StI	Pts	Avg
2017-18	16	14	299	18.7	17	64	.266	0	1	.000	2	7	.286	19	47	66	4.1	40	1	21	18	13	20	36	2.3
TOTAL	16	14	299	18.7	17	64	.266	0		.000	2	-	.286	19	47	66	4.1	40	-	21	18	13	20	36	2.3



KIERRA FLETCHER #41

So. • 5'9"
Guard
Warren, Mich.
Warren Cousino

AWARDS

- >> 2017-18 All-ACC Freshman Team
- >> 2017-18 ACC Rookie of the Week Feb. 15
- >> 2017-18 ACC Academic Honor Roll

RIA

2017-18 (True Freshman): ACC All-Freshman Team selection...Started all 34 games in her inaugural season...Finished fourth on the team in scoring, averaging 7.6 ppg...Pulled down an impressive 5.2 rpg...Lead the team in assists with 78... Second on the team in steals, swiping 55 during the season...Earned first collegiate start in season-opener at App State (11/10) and finished with six points, four rebounds, four assists and one steal in 22 minutes...Played 17 minutes in home opener at SC State (11/12) to contribute seven points, five assists, three rebounds, two steals and a block...Saw 16 minutes of playing time against Kennesaw State (11/15) and picked up two steals...Contributed seven points against No. 8/9 Baylor (11/25) in the Junkanoo Jam Championship Game...Pulled down a career- and team-high 11 rebounds against

UT Arlington (12/10), 10 coming on the defensive end...Scored 14 points in win over Charleston Southern (12/19) hitting a career-high six field goals for first double-figure scoring game...Added 10 points in Tech's win over Southern Miss (12/21)...Played a then-season-high 36 minutes in ACC opener against No. 3/4 Louisville (12/28) and finished with nine points and seven rebounds, including a defensive board with 28 seconds left that returned possession to Tech and led to the game-tying shot...Led the Jackets with 13 points against Clemson (12/31) and also recorded three steals... Played 36 minutes against No. 2 Notre Dame (1/7) and recorded seven rebounds and three steals...Chipped in eight points at NC State (1/10)...Led Tech on the boards at Pitt (1/14), pulling down nine...Set a career-best at the free throw line against Wake Forest (1/21), going 9-for-10 to finish with 11 points in the win...Posted season-high two blocks and finished with 12 points at Virginia Tech (1/25)... Set a career-best of six assists at No. 19 Duke (2/1) and pulled down eight rebounds...Recorded a then-season-high four steals in the win at Clemson (2/4)...Posted a solid stat line in win over Boston College (2/8) with 14 points, nine rebounds, five assists and three steals...Recorded second straight game in double-figures with 10 at No. 5 Notre Dame (2/11)... Posted career-high 18 points in win over UNC (2/15), hitting six field goals and going 6-for-9 from the free throw line...Nearly missed a double-double against the Tar Heels, pulling down nine rebounds... Earned ACC Rookie of the Week following her performance against UNC...Swiped career-best seven steals against Miami (2/22)... Pulled down seven rebounds at Florida State (2/25)...Scored 12 points against Clemson (2/28) in the opening game of the ACC Tournament, helping Tech to victory... Recorded seven rebounds and seven points against Virginia (3/1) in ACC Tournament... Posted back-to-back 14 points outings to open WNIT, first against Bethune-Cookman (3/15) followed by UAB (3/18)...Secured 11 rebounds in WNIT contest at Alabama (3/22).





Prep: Attended Cousino High School in Warren, Michigan...Helped lead high school to district championships in 2014, 2016 and 2017....Member of state championship team in 2016, the first-ever in program history...Two-time Mac Red Champions in 2015-16 and 2016-17...Twice named Mac Red MVP in 2016 and 2017...Averaged 23.5 points, 12.8 rebounds, 6.2 assists, 5.2 steals and 2.1 blocks as a senior...Named Class A Player of the Year by the Associated Press...Two-time Mac White Champions (2013-15)...Named the Mac White MVP in 2015...Tabbed first team All-County four times...Named all-state three times (2015-17)...McDonald's All-American nominee... Named to ESPNW Top 100 list at No. 51...Twice named MLive Detroit Player of the

Personal: Born December 29, 1999 in Detroit, Michigan...Parents are Anthony and Emily Fletcher...Has two siblings: Taylor and Kaylen...Father, Anthony, played basketball at Mount St. Clair...Chose Georgia Tech because of the prestigious academics, it felt like home and player development...Lists her most memorable athletic accomplishment as scoring 47 points in the district championship game during her last home game of high school, setting a school record...Says her most memorable non-athletic accomplishment was helping develop the diversity summit program at her high school...Majoring in history, technology and society.



CAREL	ER ST	ATS																							
					Tota	I		3-P	oint			F-Thr	ow			Rebo	unds								
Year	GP	GS	Min	Avg	FG	FGA	Pct	FG	FGA	Pct	FT	FTA	Pct	Off	Def	Tot	Avg	PF	F0	Ast	TO	Blk	StI	Pts	Avg
2017-18	34	34	902	26.5	98	233	.421	0	2	.000	61	102	.598	57	120	177	5.2	88	2	78	60	10	55	257	7.6
TOTAL	34	34	902	26.5	98	233	.421	0	2	.000	61	102	.598	57	120	177	5.2	88	2	78	60	10	55	257	7.6
ACC S	TATS																								
					Tota	I		3-P	oint			F-Thr	ow			Rebo	unds								
Year	GP	GS	Min	Avg	FG	FGA	Pct	FG	FGA	Pct	FT	FTA	Pct	Off	Def	Tot	Avg	PF	F0	Ast	TO	Blk	StI	Pts	Avg
2017-18	16	16	478	29.9	55	140	.393	0	1	.000	29	46	.630	35	61	96	6.0	49	2	37	37	5	33	139	8.7
TOTAL	16	16	478	29.9	55	140	.393	0	1	.000	29	46	.630	35	61	96	6.0	49	2	37	37	5	33	139	8.7



LAYERS & STAFF

STUDENT-ATHLETE PROFILES



DAIJAH JEFFERSON #00

r-Fr. • 6'2" Forward Hopewell, Va. Hopewell

AWARDS


>> 2017-18 ACC Academic Honor Roll

BIO

2017-18 (True Freshman): Redshirted the season due to injury.

Prep: Graduated from Hopewell High School in Hopewell, Va...Helped school to conference, district and region championships in 2017...Named Juan-Stephenson Classic Tournament MVP...First team all-state Virginia...2017 Conference and Regional Player of the Year...Nationally ranked No. 56 by ESPN...McDonald's All-American nominee...Tabbed VHSCA All-Star and VHSCA All-Star Game MVP...Honor roll student all four years.

Personal: Born November 3, 1998 in Rochester, N.Y....Parents are Tory and Celeena Jefferson...Has two siblings, twins Jalen and Malik...Father, Tory, played basketball for Rhode Island and Canisius...Chose Georgia Tech for the family-like atmosphere, education and city of Atlanta...Lists most memorable athletic accomplishment as winning her high school's first regional championship.





ELIZABETH BALOGUN #5

Fr. • 6'1" Guard Lagos, Nigeria Hamilton Heights

RIO

PREP: Attended Hamilton Heights Christian Academy in Chattanooga, Tenn. . . . Played four years of basketball for Coach Hunt and served as captain two seasons. . . Named 2017 McDonald's All American. . . Played 14 minutes in the game, contributed three points on a three-pointer and recorded a steal . . . Also played in the Jordan Brand Classic game in Brooklyn, N.Y. . . . Named All-USA Tennessee Player of the Year by USA

Today...Tabbed to 2017 American Family Insurance All-USA Tennessee Girls Basketball first team...Capped high school career being tabbed Naismith Trophy High School All-American...Helped Hamilton Heights to a 2017 USA National Prep School national championship and National Association of Christian Athletes national championship... Finished runners-up at the Dick's Sporting Goods National Championship...Ranked as a top 10 recruit by All Star Girls Report at No. 9...Ranked No. 12 recruit by Blue Star and No. 17 by Prospect Nation upon signing.

PERSONAL: Born September 9, 2000... Has two siblings: Ezekiel and Ruth.



JASMINE CARSON #2

Fr. • 5'10"
Guard
Memphis, Tenn.
McEachern Powder Springs

BIO

Prep: Played two seasons at Memphis Central where she helped the team to a district championship as a sophomore...Concluded her high school playing career at McEachern...Averaged 17 points and three steals per game as a senior...Named all district all four years of high school...2018 Naismith High School Honorable Mention... Tabbed adidas All-American and 3AAAAAAA All-Region Player of the Year in 2018... Three star ESPN prospect and four-star by Prospect Nation.

Personal: Born July 14, 2000...Parents are Bryan Carson and Felicia Carson.. Has one sibling: Bryanna...Intends to major in computer science...Chose Georgia Tech because "it is one of the most prestigious schools in America, competes in the best basketball conference and it is very diverse and family oriented"...Started playing basketball when she was 10 years old because she grew up with a passion for the sport...Lists most memorable athletic accomplishment as playing for a state championship...Lists her most memorable non-athletic accomplishment as meeting Barack Obama.



ELIZABETH DIXON

#22

Fr. • 6'5"
Forward
Memphis, Tenn.
Ridgeway

BIO

Prep: Attended Ridgeway High School in Memphis, Tenn....Multi-sport athlete at Ridgeway, competing in basketball and track and field...Played three seasons of basketball with coach Rhonda Kendall and one year with coach Cedric Lewis...Helped her team capture the district tournament in 2014-15...Two-time all-state, all district and all region in 2016-17 and 2017-18...Tabbed All USA Tennessee second team

by USA Today in 2016-17...Named to the all USA Tennessee first team as a senior by USA Today...2018 Ms. Basketball finalist...Named McDonald's All American and Jordan Brand Classic honoree...Came off the bench in the McDonald's All American Game to contribute five rebounds, four points, three blocks, two assists and a steal in 13 minutes...Competed in distance for one year in track and field.

Personal: Born September 29, 2000...Parents are Richard and Elizabeth Dixon... Has four siblings: David, Richard, Kim and Josh...Chose Georgia Tech because she "loved the fact it was in Atlanta, loved the academics and wanted to go to a place where I can get better and make a difference"...Started playing basketball at 12 years old (7th grade) because everyone told her she was tall...Lists most memorable athletic accomplishment as being the first girl from Memphis to play in the Jordan Brand Classic game and McDonald's All American game.



S & STAFF

STUDENT-ATHLETE PROFILES



D'ASIA GREGG

#23

Fr. • 6'2" Forward Florence, S.C. Wilson

BIO

Prep: Attended Wilson High School...Helped lead Wilson to a S.C. State Finalist Class 4A in 2016-17 and Final Four Class 4A, lower state champion...Tabbed first team all-conference as a junior...Named all-area by Florence Morning News in 2016... WPDE All Hoop Zone team member in 2017...In 2015-16, picked up second team all-conference honors after leading school to lower state finalist...Ranked No. 88 by All Star Girls Report, No. 89 by Prospect Nation and No. 99 by Collegiate Girls Basketball

Report when signed to Georgia Tech.

Personal: Born September 30, 1999...Daughter of James Rice and Casey Gregg...Chose Georgia Tech because of the academics and involvement in community service...Has aspirations to be a mechanical engineer...Enjoys drawing...Lists advancing to consecutive state championships as her most memorable athletic accomplishment.



LOTTA-MAJ LAHTINEN #31

Fr. • 5'7"
Guard
Helsinki, Finland
Mäkelänrinne Sports

BIO

Prep: Attended Mäkelänrinne Sports High in Helsinki, Finland...Member of U19 Finnish Championship team in 2016...Team finished second in 2015...Finished third in high school world championships in 2017...Member of Finnish division 1 championship team in 2016...Picked up MVP honors with Basketball Without Borders Global Camp in 2017 and Europe Camp in 2016...Competed in 2017 Nordic Championships... Played with Finnish National Team from 2014-18...Competed in U16 European

Championships in 2014 and 2015 with national team...Participated in U18 European Championships in 2016 and 2017...Took part in European qualifiers in 2016-18.

Personal: Born December 2, 1999...Parents are Mikko Lahtinen and Katja-Maj Riikonen...Has two younger brothers, Pauli and Lalli... Member of student council in high school...Received "good athlete" recognition with graduation...Captain of National Team and club team...Chose Georgia Tech because of the competitive basketball, high level of academics and the team culture...Enjoys reading, singing, watching movies and meeting new people...Started playing basketball at age seven when she attended a practice near her house...Has several memorable athletic accomplishments including the high school world championships in 2017...Enjoyed the atmosphere and competitiveness of the tournament where the team finished third.



KONDALIA MONTGOMERY #12

Fr. • 5'7"
Guard
Tacoma, Wash.
Lincoln

BIO

Prep: Attended Lincoln High School in Tacoma, Wash. ... Played for Jamila Jones for four seasons, serving two seasons as team captain... Helped lead team to three consecutive league titles and two district championships... Named league MVP in 2018... Tabbed Defensive Player of the Year in 2016 and 2017... South Sound All-Star Game participant.

Personal: Born April 21, 2000...Mother is Sabrina Montgomery...Has four siblings: Ashely, Jazzmn, Alex and Antonio...Sister, Alex, played at Georgia Tech from 2008-11 and currently plays for Chicago Sky...Alex was drafted 10th overall in the first round of the WNBA Draft by the New York Liberty in 2011...Intends to major in industrial engineering...Chose Georgia Tech because of its prestigious recognition in engineering...Enjoys playing chess and drawing...Started playing basketball in the 8th grade (14 years old) when she was encouraged to by her sister, Jazzmn... Lists winning district three times with her high school as her most memorable athletic accomplishment.



MACHELLE JOSEPH

HEAD COACHPURDUE, 1992
16TH SEASON AT GEORGIA TECH

MaChelle Joseph has taken the Georgia Tech women's basketball program to new heights after compiling a 294-191 overall record. Joseph is the winningest coach in Georgia Tech women's basketball history and has the highest overall and ACC winning percentage of any Tech coach in program history. She completed her 15th season at the helm of the Yellow Jackets in 2017-18.

When she was named head coach on May 19, 2003, Joseph said that it was her goal to make the Yellow Jackets a national power in women's basketball.

In 2017-18, Joseph led the Jackets to their 10th 20-win season, finishing with a 20-14 overall record, and guided Tech to its 11th postseason trip in 12 years, making its fourth straight WNIT appearance. Tech capped its season in the third round of the WNIT, falling at Alabama. During the season, the Jackets were guided by sophomore Francesca Pan who led the team in scoring, averaging 14.3 points per game. Additionally, senior Zaire O'Neil crossed the 1,000-career point plateau and freshman Kierra Fletcher was named to the All-ACC Freshman Team. The Jackets went 15-3 at home in McCamish Pavillion during the season and finished 6-10 in the ACC.

Under Joseph, the Yellow Jackets recorded new heights in 2016-17 when freshman Francesca Pan was named just the second player in program history to earn the ACC Rookie of the Year award. Additionally, Tech reached the championship game of the WNIT, finishing runners-up to Michigan. The Jackets recorded their ninth 20-win season and 10th postseason trip in 11 years, earning an at-large berth into the WNIT. After hosting the first five rounds of the WNIT, the Jackets flew to Detroit to face Michigan in the championship game on the campus of Detroit Mercy. Tech forced three overtimes, but fell to the Wolverines, 89-79.

Joseph's 13th season on The Flats resulted in Tech's eighth 20-win season under her leadership and the Yellow Jackets' ninth postseason trip in 10 years. Led by All-American guard Aaliyah Whiteside, the Jackets finished 20-13 and advanced to the second round of the WNIT.

The 2014-15 season saw the Yellow Jackets make their eighth trip to the postseason in the past nine years after receiving a bid to the WNIT. Georgia Tech finished the season at 19-15 with a 7-9 record in the ACC which tied them for ninth in the final conference standings.

Following a victory against Clemson on January 4, 2015, Joseph hit another career milestone, capturing her 224th career win and becoming the all-time winningest coach in Georgia Tech history. The Jackets also hit another huge milestone during the season, breaking a 37-game losing streak to Duke by upsetting the No. 16 Blue Devils, 71-62, on February 26, 2015.

Sophomore Kaela Davis was named All-ACC First Team and the Georgia College Player of the Year during the 2015 season. She became the fastest player in Georgia Tech history to score 1,000 career points and broke the single-season scoring record with 652 points. Davis was also named to the 2015 Preseason All-ACC team.

On April 25, 2015, Joseph was inducted into her home state of Indiana's Basketball Hall of Fame.

During the 2013-14 season, the Yellow Jackets completed their seventh 20-win season in the past eight years under Coach Joseph. The Jackets also received their seventh at-large bid to the NCAA Tournament under Coach Joseph. Tech finished the season at 20-12 and seventh in the ACC with a 9-7 conference record.

Prior to the 2013-14 season, Joseph signed high school All-American and the number one recruit in the country, Kaela Davis. Davis, along with senior Tyaunna Marshall, helped the Jackets average 79.7 points per game in 2013-14 - the highest scoring average for a team under Coach Joseph. Marshall became the all-time leading scorer in school history and the first Jacket to score 2,000 points. She finished her career with 2,109 points and was named to the All-ACC First Team, ACC All-Defensive Team and the Georgia College Women's Player of the Year by the Atlanta Tipoff Club for the second consecutive year.

Davis was honored on the All-ACC Second Team and ACC All-Freshman Team. Davis was the fourth-straight All-ACC Freshman Team honoree and sixth overall under Coach

THE JOSEPH FILE

PERSONAL

Education Purdue, 1992 (B.A., Movement and Sports Science)

COLLEGE COACHING EXPERIENCE

1992-93 Assistant Coach, Illinois 1993-96 Assistant Coach, Purdue 1996-01 Assistant Coach, Auburn 2001-03 Assistant Coach, Georgia Tech 2003- pres Head Coach, Georgia Tech

COLLEGE COACHING RECORD

SEASON	SCHOOL	RECORD	ACC FINISH	POSTSEASON
1992-93	Illinois	12-15		
1993-94	Purdue	29-5		Final Four
1994-95	Purdue	24-8		NCAA Elite Eight
1995-96	Purdue	20-11		NCAA 1st Rd.
1996-97	Auburn	22-10		NCAA 2nd Rd.
1997-98	Auburn	16-11		
1998-99	Auburn	20-9		NCAA 2nd Rd.
1999-00	Auburn	22-8		NCAA 2nd Rd.
2000-01	Auburn	17-12		
2001-02	Georgia Tech	15-14	7-9/t-5th	WNIT 1st Rd.
2002-03	Georgia Tech	20-11	8-8/t-4th	NCAA 1st Rd.
2003-04	Georgia Tech	14-15	5-11/8th	
2004-05	Georgia Tech	13-14	4-10/8th	
2005-06	Georgia Tech	14-15	2-12/11th	
2006-07	Georgia Tech	21-12	9-5/6th	NCAA 2nd Rd.
2007-08	Georgia Tech	22-10	7-7/5th	NCAA 1st Rd.
2008-09	Georgia Tech	22-10	8-6/5th	NCAA 2nd Rd.
2009-10	Georgia Tech	23-10	8-6/4th	NCAA 1st Rd.
2010-11	Georgia Tech	24-11	9-5/t-4th	NCAA 2nd Rd.
2011-12	Georgia Tech	26-9	12-4/t-3rd	NCAA Sweet 16
2012-13	Georgia Tech	14-16	7-11/t-7th	
2013-14	Georgia Tech	20-12	9-7/t-7th	NCAA 1st Rd.
2014-15	Georgia Tech	19-15	7-9/t-9th	WNIT 2nd Rd.
2015-16	Georgia Tech	20-13	8-8/t-7th	WNIT 2nd Rd.
2016-17	Georgia Tech	22-15	5-11/10th	WNIT Finals
2017-18	Georgia Tech	20-14	6-10/10th	WNIT 3rd Rd.
Bold = Head	d Coach			

HEAD COACH (15 SEASONS)
ASSISTANT COACH (11 SEASONS)
26 OVERALL SEASONS

 SEASONS
 511-305 (.626)

 Illinois (1 season)
 12-15 (.444)

 Purdue (3 seasons)
 73-24 (.753)

 Auburn (5 seasons)
 97-50 (.660)

 Georgia Tech (17 seasons)
 329-216 (.604)

Joseph

The 2012-13 season had some growing pains as Tech finished 14-16, but a number of the young Jackets earned valuable experience that will significantly help in the coming seasons.

294-191 (.606)

217-114 (.656)

Tyaunna Marshall was the brightest star on the Yellow Jackets all season as the junior earned All-ACC First Team, ACC All-Defensive Team, Associated Press honorable mention All-America and WBCA honorable mention All-America honors. Sophomore Sydney Wallace continued to show flashes of scoring brilliance, while freshmen Roddreka Rogers and Aaliyah Whiteside stepped into the starting lineup and were significant contributors in their first year on the Flats.

The 2011-12 season was just the latest step in taking the Jackets to new heights as Tech won a school-record 26 games, played in just the second ACC Championship Game in school history and advanced to the program's first NCAA Sweet 16.

The 2011-12 season marked Tech's sixth consecutive season and ninth overall with at least 20 wins. The 2012 season culminated in the Jackets' sixth straight NCAA Tournament berth, the eighth in program history.

The 2012 senior class not only finished their careers with the most wins of any class, 95, and with the most ACC wins of any class, 37, but all five graduated in four years from



INDIVIDUAL ACCOLADES UNDER JOSEPH

WNB/	<u> A DRAFT PICKS (6)</u>		
Year	Player	Rd (overall)	Team
2006	Kasha Terry	2nd (26)	Indiana
2008	Chioma Nnamaka	2nd (21)	San Antonio
2010	Brigitte Ardossi	2nd (21)	Atlanta
2011	Alex Montgomery	1st (10)	New York
2012	Sasha Goodlett	1st (11)	Indiana
2014	Tvaunna Marshall	2nd (11)	New York

ACC ACADEMIC SELECTIONS (11)

Year	Player
2005	Jessica Williams
2008	Alex Montgomery
2010	Deja Foster
2013	Danielle Hamilton-Carter
2014	Shayla Bivins
2015	Roddreka Rogers
2016	Roddreka Rogers, Antonia Peresson
2017	Francesca Pan
2018	Francesca Pan, Elo Edeferioka

ALL-ACC SELECTIONS (19)

Year	Player	Team	
2004	Fallon Stokes	2nd Team	
2004	Alex Stewart	Honorable Mention	
2005	Stephanie Higgs	Honorable Mention	
2007	Stephanie Higgs	3rd Team	
2007	Janie Mitchell	Honorable Mention	
2008	Janie Mitchell	3rd Team	
2008	Chioma Nnamaka	Honorable Mention	
2009	Alex Montgomery	3rd Team	
2010	Brigitte Ardossi	2nd Team	
2010	Alex Montgomery	3rd Team	
2011	Alex Montgomery	2nd Team	
2011	Tyaunna Marshall	3rd Team	
2012	Sasha Goodlett	2nd Team	
2012	Tyaunna Marshall	2nd Team	
2013	Tyaunna Marshall	1st Team	
2014	Tyaunna Marshall	1st Team	
2014	Kaela Davis	2nd Team	
2015	Kaela Davis	1st Team	
2016	Aaliyah Whiteside	1st Team	

Sasha Goodlett became the second WNBA First Round draft pick and seventh overall draftee Joseph has coached when she was selected by the Indiana Fever with the 11th overall pick of the 2012 WNBA Draft.

The 2010-11 season saw the Yellow Jackets top a number of school records. Georgia Tech won a program-best 24 games and Joseph led her squad to a school-record 13-game winning streak, including a 71-70 win over No. 8 North Carolina in Atlanta in which the Jackets rallied from down seven with 1:06 to play. Tech again returned to the NCAA Tournament, earning a No. 5 seed, the school's highest ever. The Jackets defeated Bowling Green in the first round, only the third NCAA Tournament win ever, before falling to Ohio State in a second round game played in Columbus.

Alex Montgomery earned Second Team All-ACC and ACC All-Defensive accolades, while Tyaunna Marshall was named Third Team All-ACC, ACC All-Freshman Team and Third Team Freshman All-America by the Full Court Press.

Joseph earned her 150th career victory on Feb. 24, 2011 with a 64-57 win at No. 13 North Carolina, marking the first time Georgia Tech swept the Tar Heels since the 1990-91 season, and becoming the fastest coach in school history to win 150 games.

Following the season, Montgomery was selected No. 10 overall by the New York Liberty in the 2011 WNBA Draft, the first ACC player drafted in 2011 and became Tech's highest drafted player and first first round draft pick. Montgomery is the fifth Yellow Jacket to be selected in the WNBA draft. During her eight seasons on the Flats, Joseph has coached 18 All-ACC honorees, three ACC All-Freshman team members, five ACC All-Defensive

team selections, three ACC All-Academic team members and the 2010 ACC Sixth Player of the M17 Year

200 reco her She 23mos histo joini the Her four Tour was deve Ardo one seas histo All-A hone the to b Atla her Mor seco third sele

In her sixth season, Joseph once again led her team to a 22-10 record and led it to the program's third straight NCAA Tournament appearance despite listing 10 freshmen and sophomores on the roster. Tech found itself in the

JOSEPH IN THE POST SEASON

W. 55-54 L, 63-76

L, 55-58

W, 76-62 L, 50-69

L. 53-63

W. 69-58 L. 60-67

W, 76-50

W. 76-64

L, 68-83

L, 78-98

W, 69-47

L, 48-63

W. 73-56

L. 61-64

nship Game

2007: #7 Seed | NCAA 2nd Round

vs. #10 DePaul

C Sixth Player of the r.		vs. #2 Purdue	L
Joseph helped her	0000- #4	O Cood I NOAA 4at Dawed	
09-10 team to a		O Seed I NCAA 1st Round vs. #7 lowa State	L
ord-setting season in	IVILL	vo. II / Towa Guito	_
seventh on the Flats.	2009: #9	Seed NCAA 2nd Round	
e led her squad to a	M22		V
10 mark, tying the	M24	vs. #1 Oklahoma	L
st wins in program	2010: #6	Seed NCAA 1st Round	
ory and most since		vs. #11 Arkansas-I ittle Rock	L
ing the ACC prior to		TO IN 1 7 THAIRDAD ELLIO FIOON	_
1979-80 season.		Seed NCAA 2nd Round	
team reached its	M19	vs. #12 Bowling Green	٧
th straight NCAA	M21	at #4 Ohio State	L
rnament. The year s marked by the	2012: #4	Seed NCAA Sweet 16	
elopment of Brigitte	M18	vs. #13 Sacred Heart	٧
ossi, who registered	M20	vs. #5 Georgetown	V
ossi, who registered of the best senior	M24	vs. #1 Baylor	L
sons in program	2014. #1	O Cood NCAA 1st Dound	
ory. She earned	_	O Seed NCAA 1st Round vs. #7 SU	1
ACC second team	IVIZO	νδ. πτ ΕΟΟ	L
ors and become just	2015: At-	Large Bid WNIT 2nd Roun	d
fifth Yellow Jacket	M19		V
be drafted when the	M22	at Ole Miss	L
inta Dream selected	2016: Δ†-	Large Bid WNIT 2nd Roun	h
in the second round.		vs. Mercer	\
ntgomery earned her	M21	vs. Tulane	L
ond straight All-ACC			
d team nod and was	2017: At -M16	 -Large Bid WNIT Champion vs. Jacksonville 	15
ected the ACC Sixth	M19	vs. Jacksonville vs. UCF	V
yer of the Year.	M23	vs. MTSU	٧

W, 71-55 W. 63-51 W. 70-57 M26 W, 76-66 vs. Alabama M29 vs. Washington State W. 69-61 at Michigan L. 79-89 (30T)

2018: At-Large Bid | WNIT 3rd Round

M15	vs. Bethune Cookman	W, 85-32
M18	vs. UAB	W, 91-47
M22	at Alabama	L, 59-61

national rankings for five consecutive weeks during the season. The team registered wins over three ranked opponents during the regular season, including a 66-62 win over No. 2/3 North Carolina, the highest ranked opponent ever defeated by a Yellow Jacket team. The Jackets also earned the program's second NCAA Tournament victory when they defeated lowa in the first round of the tournament, 76-62.

The 2007-08 campaign was another successful season with Joseph at the helm. The Jackets finished with a 22-10 record, registering the most wins in program history since joining the ACC before the 1979-80 season. Tech also made its second straight NCAA Tournament appearance, another first for the Yellow Jacket program. The Jackets' play earned them a national ranking of No. 23 in both the AP and ESPN/Coaches Polls during the week of Jan. 21, 2008, the team's first national ranking in 14 years. Two Jackets earned All-ACC honors and senior Chioma Nnamaka became the highest-ever Yellow Jacket taken in the WNBA draft, when she was selected 21st overall.

In her fourth year at Tech, Joseph again took the program to new heights. She coached the Jackets to a 21-12 finish, the best in school history, and the program's first NCAA Tournament win, a 55-54 thriller over DePaul. The Jackets also earned their first-ever winning record in ACC play, including wins over defending national champions and fourthranked Maryland and Sweet 16 participant NC State. Tech's 9-5 ACC record was seven



wins better than the previous season and was the second-best turnaround in conference history.

Once again, Joseph proved to be one of the best recruiting coaches in the nation when she brought in the eighth-ranked recruiting class, featuring forwards Alex Montgomery and lasia Hemingway, guards Deja Foster, Shaday Woolcock and Simone Trice. Montgomery became the then-highest-ranked recruit to ever sign a letter of intent when the 15th-ranked player chose Tech during the early signing period.

Joseph's third season at the helm of the program proved to be one of her most successful, both on and off the court. While the Jackets again finished just one game shy of postseason qualification, Georgia Tech earned its first ACC Tournament victory under Joseph and came within five points of recording a quarterfinal victory in the conference tournament against the eventual national champion Maryland. Joseph had two players earn their degrees the following May, and another to be selected in the WNBA draft.

In 2005, Joseph guided a young Yellow Jacket team to a 13-14 record, with the top victory of the season coming against Georgia Tech's arch rival, Georgia, by a score of 55-49 at Alexander Memorial Coliseum. It marked the first time since the 1998-99 season that the Yellow Jackets had defeated a team ranked in the top-10, and the highest ranked team Tech had recorded a victory against since the 1991-92 season, as the Bulldogs were ranked sixth in the nation entering the contest.

Joseph's first recruiting class as the head coach at the Institute, the 2004-05 freshman class, was ranked the No. 5 recruiting class in the nation by the All Star Girls Report in USA Today in November, 2003. Included in that group were high school All-Americans Jill Ingram, Daphne Mitchell and Janie Mitchell, with Giuliett Ancora, Shantrell Moss and Chioma Nnamaka rounding out her first recruiting class.

Joseph acquired a program that she helped take to the NCAA Tournament for the first time in a decade and just the second time in school history when she was named the Yellow Jackets' head coach prior to the 2003-04 season. During her first season, Joseph tied the records for most overall and conference victories by a first-year head coach, tying her predecessor, Agnus Berenato, who left the Flats to become head coach at Pittsburgh after 15 seasons in the same post at Georgia Tech.

Joseph's skill as a recruiter translated into immediate results at Georgia Tech, where she assembled the then highest-rated freshman class in school history. Tech's 2002 recruiting class, which included McDonald's and WBCA prep All-American Kasha Terry, as well as Ashley Guerrant, Megan Harpring, April Johnson, Jessica Williams and Mallorie Winn, was rated among the top-15 in the nation by a number of recruiting services and media outlets, including No. 11 by the All-Star Girls Report as the second-highest in the Atlantic Coast Conference.

Following two years as an assistant coach under Berenato, during which the Yellow Jackets averaged 18 wins a season, Joseph was named the fifth head coach in the history of the Georgia Tech program by former Institute President Dr. G. Wayne Clough and then-Director of Athletics Dave Braine.

"I felt like I won the lottery when I took this job," said Joseph. "This is one of the best jobs in the country and there is no reason why we can't challenge for an ACC and national championship in the years to come. We have all of the resources, the support of our administration and everything that it takes to be a top-10 program, and that is my goal for

Georgia Tech."

Braine said that rewarding Joseph with her first head coaching position was a logical choice.

"MaChelle has proven herself to be an outstanding coach and recruiter in her 11 years as an assistant coach, and in particular in her two years at Georgia Tech," Braine said at the time of her promotion.

Tech's former athletic director, Dan Radakovich, showed support in Joseph's vision and awarded her with a contract extension that will keep her at Georgia Tech through the 2014-15 season.

"MaChelle has certainly ratcheted up the program in a number of ways," Radakovich said. "She and her staff have worked extremely hard in recruiting, coaching and in gaining awareness in the city of Atlanta. This is definitely a program on the rise."

Prior to her hiring as an assistant before the 2001-02 season, the Yellow Jackets hadn't won 20 games in the same season since the 1992 WNIT Championship season, and hadn't finished at .500 or above in conference play since 1993.

In her two years as Tech's top assistant coach, Joseph applied her skills as an instructor and recruiter along with her all-star playing credentials to help the program enjoy two of the best seasons in its history.

Joseph arrived on the Flats after serving as an assistant coach and the recruiting coordinator on Joe Ciampi's staff at Auburn from 1997-2001. She helped guide the Tigers to a combined 97-50 record in five seasons and the second round of the NCAA Tournament on three occasions. Each of the last four recruiting classes she helped attract to Auburn were ranked in the top-10 nationally by the All Star Girls Report, including the Tigers' 2001 class that was ranked the nation's second-best.

Before joining the Auburn staff, Joseph coached at her alma mater, Purdue, from 1994-96 under Lin Dunn and helped the Boilermakers post a sterling 73-24 (.753) record in three seasons. Purdue advanced to the Final Four in 1994 and followed that performance with a trip to the NCAA Elite Eight in 1995. Joseph also served one year (1993) as an assistant at Illinois.

Overall, Joseph's career as an assistant coach spanned 11 years in three of the nation's top women's basketball conferences, with successful stops at Auburn of the Southeastern Conference, as well as Purdue and Illinois of the Big Ten preceding her Atlantic Coast Conference stint. In 15 seasons as a collegiate player and assistant coach, Joseph was a part of programs that produced winning records in every year but one, and reached the NCAA Tournament 11 times.

A four-year starter for the Boilermakers from 1989-1992, Joseph is one of the most decorated players in Purdue and Big Ten Conference history as she garnered numerous conference and national accolades. After earning Big Ten Freshman of the Year honors as well as second-team all-conference accolades in 1989, Joseph was a first-team All-Big Ten selection in 1990, 1991 and 1992 and was named the Big Ten Player of the Year as a senior. She also earned Kodak All-America honors in 1992, when she was tabbed the Women's Basketball News' College Player of the Year.

Year	Overall	ACC/Finish*	ACC Tourn.	Home	Away	Neutral	Postseason
2003-04	14-15	5-11/8th	0-1	8-4	4-8	2-3	
2004-05	13-14	4-10/8th	0-1	10-6	3-6	0-2	
2005-06	14-15	2-12/11th	1-1	11-5	2-8	1-2	
2006-07	21-12	9-5/6th	1-1	13-3	6-6	2-3	1-1 (NCAA 2nd Rd.)
2007-08	22-10	7-7/5th	1-1	14-2	7-6	1-2	0-1 (NCAA 1st Rd.)
2008-09	22-10	8-6/5th	0-1	13-2	5-5	4-3	1-1 (NCAA 2nd Rd.)
2009-10	23-10	8-6/4th	1-1	12-2	8-6	3-2	0-1 (NCAA 1st Rd.)
2010-11	24-11	9-5/t4th	2-1	14-3	6-4	4-4	1-1 (NCAA 2nd Rd.)
2011-12	26-9	12-4/t3rd	2-1	10-3	10-2	6-4	2-1 (NCAA Sweet 16
2012-13	14-16	7-11/t7th	0-1	7-8	5-6	2-2	
2013-14	20-12	9-7/7th	1-1	11-4	5-6	4-2	0-1 (NCAA 1st Rd.)
2014-15	19-15	7-9/t9th	1-1	11-6	6-6	2-3	1-1 (WNIT 1st Rd.)
2015-16	20-13	8-8/t-7th	1-1	13-5	5-6	2-2	1-1 (WNIT 2nd Rd.)
2016-17	22-15	5-11/10th	1-1	16-5	3-9	3-1	5-1 (WNIT Finals)
2017-18	20-14	6-10/T-9th	1-1	15-3	3-9	2-2	2-1 (WNIT 3rd Rd.)
Totals (15 years)	294-191	106-122	13-15	178-61	78-96	38-37	14-11
	(.606)	(.465)	(.464)	(.745)	(.448)	(.507)	(.560)

ASSISTANT COACHES & STAFF



MARK SIMONS

ASSISTANT COACH
AQUINAS COLLEGE, 1972
3RD SEASON AT GEORGIA TECH

A collegiate coaching veteran, Mark Simons returned to The Flats as an assistant coach for the Georgia Tech women's basketball program in June 2018. Simons, who's coaching career spans over 35 years, previously served on the Tech women's basketball staff from 2006-08.

During his first tenure on The Flats, Simons helped guide the Jackets to a pair of NCAA Tournament appearances and 20-win campaigns, including a then-program best 22 wins in 2007-08. The back-to-back NCAA Tournament appearances were the first postseason appearances under Joseph's tutelage and first consecutive appearances in program history. On March 17, 2007, Tech won their first NCAA Tournament contest.

Simons returns to Georgia Tech after most recently serving as an assistant coach at Michigan State from 2012-17. While with the Spartans, Simons helped lead MSU to four NCAA Tournament berths, four 20-win seasons, while working directly with the post players. Additionally, Simons was the academic liaison and handled the scheduling of games.

Prior to his arrival at Michigan State, Simons spent four years at Auburn as an assistant coach after his first stint on The Flats. At Auburn, Simons worked primarily with the post players, while also assisting with game management and scheduling. During his time at Auburn, the Tigers saw two NCAA Tournament berths, including a NCAA Tournament Second Round appearance in 2009 after the program posted a remarkable 30-4 record and clinched the SEC regular season title for the first time in 20 years. Simons also served as an assistant coach at Auburn during the 2005-06 season.

Also from 2008-12, Simons was an advance scout for the WNBA's Washington Mystics.

Simons also served as the head men's basketball coach at Elon University for 10 years (1993-2003). After guiding the program to a NCAA Division II Tournament appearance and South Atlantic Conference Tournament title in 2007, Simons helped transition the program to the Division I level beginning in 1997.

From 1991-93, Simons held the head coaching position at Georgia College after a five-year stint (1986-91) as the head coach and athletic director at St. Andrews College in Laurinburg, N.C. While at St. Andrews, he was named the 1988 South Region and Dixie Conference Coach of the Year, and the 1990 Carolinas Conference Coach of the Year.

Simons got his start in coaching as an assistant coach at Saginaw Valley State University (1976-86) after serving as an assistant coach at his alma mater Aquinas College (1975-76).

A native of Mt. Pleasant, Mich., Simons was a four-year letterwinner at Aquinas College. While coaching at SVSU, he earned a master's degree from Michigan State in 1977.



SASHA PALMER

ASSISTANT COACH NORTHERN MICHIGAN, 2001 1ST SEASON AT GEORGIA TECH

Bringing over 15 years of collegiate coaching experience to The Flats, Sasha Palmer joined the women's basketball program as an assistant coach in July 2018. Palmer arrived on The Flats from Wisconsin, where she most recently served in the same position for the past three seasons.

While at Wisconsin, Palmer also acted as the recruiting coordinator, helping ink a top 25 recruiting class in 2018 which included two top-100 ranked prospects. With the Badgers, Palmer oversaw the player development of the program's post players, coaching three to all-Big Ten Conference honors and two to professional playing contracts overseas.

Palmer spent the two seasons prior to her arrival at Wisconsin as an assistant coach at Syracuse (2013-15). In her two seasons with the Orange, Syracuse combined for a 45-20 record, secured two NCAA Tournament berths and broke into the nation's top 25 team rankings both seasons. Additionally, Palmer helped Syracuse finish in the top five in the Atlantic Coast Conference both seasons and helped guide Briana Day to breaking a Syracuse program record with 322 rebounds in a single season (2014-15).

Before breaking in to the Division I ranks, Palmer served as the head coach at the University of Pittsburgh at Johnstown for six seasons (2007-13) where she produced an 87-80 overall record at the Division II school. Palmer brought her recruiting talent to Pitt-Johnstown where she mentored two West Virginia Intercollegiate Athletic Conference Freshman of the Year in Jasmine Harper (2012-13) and Kaitlynn Fratz (2011-12). Fratz also garnered all-WVIAC honors in 2012-13.

From 2003-07, Palmer held the position of assistant coach at Shippensburg University. During her tenure at Shippensburg, Palmer worked with the 2004 Pennsylvania State Athletic Conference Western Division Rookie of the Year and two-time all-PSAC Western Division selection Shanna Oaddams, as well as Kim Strickland, who ranked second in career blocks and sixth in career rebounds for the Lady Raiders. Palmer also coached the 2007 PSAC Rookie of the Year Lauren Beckley, who led the conference in scoring as a freshman.

A letterwinner at Northern Michigan University, Palmer led NMU to the NCAA Division II Great Lakes Region championship in 1998, the first of three-straight regional championship game appearances.

As a senior in 1999-2000, she ranked fourth in the nation in scoring with 22.7 points per game and led all of Division II in total points with 703. She garnered all-Great Lakes Intercollegiate Athletic Conference North Division first team honors, GLIAC Tournament Most Valuable Player and second team Daktronics all-America honors in addition to honorable mention women's division II Bulletin all-American accolades.

Following her collegiate career, Palmer competed professionally in Europe for two years, playing for Lausanne Olympic in Switzerland (2002) and Basket Club Racing in Luxembourg (2003). Palmer also spent four years as a member of the four-time Women's Eastern Basketball Alliance (WEBA) champion Harrisburg (Pa.) Horizon.

Palmer earned her bachelor's degree in physical education/health from Northern Michigan University in 2001 and her master's degree in organizational development and leadership from Shippensburg University in 2007.

She and her husband, Jamal, have a daughter, Payton (8).

ASSISTANT COACHES & STAFF



JONNESHIA PINEDA

ASSISTANT COACH

GEORGIA SOUTHWESTERN STATE UNIVERSITY, 2011 2ND SEASON, 6TH OVERALL AT GEORGIA TECH

Georgia Tech women's basketball head coach MaChelle Joseph announced the promotion of Jonneshia Pineda to assistant coach on June 9, 2017. Pineda extends her role on staff having joined the Yellow Jacket family in 2013.

A graduate of Georgia Southwestern State University, where she donned the Lady Hurricane uniform for two years, Pineda joined Tech's staff in 2013 as a video coordinator intern. After gaining valuable experience during the 2013-14 season that saw the Jackets earn a berth to the NCAA Tournament, Pineda served as an assistant coach with the FBC Southeast Elite basketball program the following year before returning to The Flats in 2015. While away from The Flats, Pineda help guide the FBC Southeast Elite team to its best record in program history and participated in the AAU national championships.

For the past two seasons, Pineda has served as a graduate manager with the Yellow Jackets, helping Tech to a pair of 20-win seasons and two WNIT appearances. In her role as a graduate manager, Pineda assisted with the creation of scouting reports, aided with individual guard workouts, monitored academic progress of the student-athletes and helped organize team building activities.

"First, I would like to thank God because without him this would not be possible," Pineda stated. "Secondly, I would like to thank Coach Joseph for this amazing opportunity. Things like this don't happen in this business. Coach Joseph believed in me from day one and I really appreciate Coach Joseph and the Georgia Tech women's basketball family for allowing me to continue/begin my career at Georgia Tech. Georgia Tech and the city of Atlanta is home and I'm extremely excited!"

Pineda recently completed master's work from America Public University in June, receiving a Master of Sports Administration. Pineda earned a bachelor degree in business with a concentration in marketing from Georgia Southwestern State University in 2011. While a Lady Hurricane, Pineda received the Peach Belt Conference Scholar Athlete award in 2010, served as team captain, and was named to the Athletic Director Honor Roll and 2011 Peach Belt Conference Presidential Honor Roll.

Prior to attending Georgia Southwestern State University, Pineda played two seasons at Pear River Community College where she led the team in points and assists, was team captain and named a Mississippi Association of Community and Junior Colleges All-Star.

In addition to her playing experience, Pineda brings along coaching and skills training to Joseph's staff.



METRA WALTHOUR

DIRECTOR OF OPERATIONSGEORGIA TECH, 2012

6TH SEASON AT GEORGIA TECH

Georgia Tech's former standout point guard Metra Walthour was named the director of operations in August 2017. She served as the assistant director of women's basketball operations since May 29, 2015.

Walthour is no stranger to the Georgia Tech program, having played for Georgia Tech from 2008-2012 and she was Tech's graduate student manager from 2013-15.

Walthour finished her Georgia Tech career in 2012 after helping the Jackets to four 20-win seasons and four NCAA Tournament appearances, including Georgia Tech's first Sweet 16 trip in 2012. The Hinesville, Ga., native finished her illustrious career as part of the winningest class in Tech history as she was a part of 95 Yellow Jacket victories.

Walthour finished her career ranked in the top 10 of several Georgia Tech career lists. She ranked fifth in career assists (398), third in games played (128), seventh in 3-point field goals made (125), seventh in 3-point field goals attempted (389), 10th in assist average (3.0) and fifth in minutes played (3,532).

As a senior, Walthour played an integral role as Tech broke several records. The Yellow Jackets finished the 2012 season with a school-record 26 wins, a programbest 12 ACC victories, a school-high tie for third place in the ACC regular season and a school-record 10 road wins. Tech reached only the second ACC championship game in program history, earned its highest seed in the NCAA Tournament, 4, advanced to the Sweet 16 for the first time and finished ranked No. 10 in the coaches' poll.

Following her stellar career for the Jackets, Walthour graduated with a degree in Science, Technology and Culture in May of 2012 and went on to be the WBCA's "So You Want to be a Coach" intern for the 2013-14 year.

In 2014, Waltour returned to the Flats as a graduate manager for the Jackets. As a graduate manager, Walthour had a variety of responsibilities including coordinating team meals, helping to organize the team's student managers, overseeing the recruiting mailing system, assisting with live game breakdown of film and aiding in community service initiatives.



TYLER KOPATICH

DIRECTOR OF VIDEO AND PLAYER PERSONNEL

OTTAWA UNIVERSITY, 2014 1ST SEASON AT GEORGIA TECH

Kopatich arrives on The Flats after a year stay at the University of Memphis where he served as the video coordinator. While at Memphis, Kopatich live coded women's basketball games with Sportscode, created scout film, assisted in social media and produced materials for recruiting and camps.

Before arriving at Memphis, Kopatich spent two years at Wichita State University, 2015-17, as the graduate assistant for women's basketball. His responsibilities at Wichita State included video coordination, game film, graphic design, assisting with social media and maintaining equipment and supplies. From 2014-15, Kopatich was an assistant women's basketball coach at Olathe South High School after holding a two-year stint (2012-14) as a student assistant at Ottawa University for Lady Braves basketball. Kopatich earned a bachelor of science in physical education from Ottawa University in 2014 and obtained a master's degree from Wichita State in 2017 in sports management.



AYERS & STAFF

ASSISTANT COACHES & STAFF



BRITTNI OLIVER

ASSISTANT DIRECTOR OF OPERATIONS

TUSCULUM COLLEGE, 2011 2ND SEASON AT GEORGIA TECH

Brittni Oliver joined the Georgia Tech women's basketball staff in August 2017 as the Assistant Director of Basketball Operations. Oliver came to The Flats from the University of North Carolina at Wilmington.

Oliver spent last season at UNCW as the director of women's basketball operations, coordinating team travel, practice schedules, student managers, and donor relationships, while also assisting with budget development. Prior to assuming the director of operations role, Oliver served three years as the women's basketball administrative assistant at UNCW. While in that position, she managed the program's budget, coordinated staff travel, created a monthly newsletter for supporters, assisted with fundraising events and organized community service projects.

She came to The Flats as no stranger to the Atlantic Coast Conference, having volunteered with the conference office in the marketing department at several events, including the men's basketball tournament, women's basketball tournament and football championship.

A letterwinner on the women's basketball team at Tusculum College, Oliver was a member of a team that claimed three South Atlantic Conference regular season championships, two tournament championships and an Elite 8 appearance in 2010. She earned a bachelor of arts in sport management from Tusculum College in 2011. In 2012, she earned a master of science in kinesiology with a concentration in sport psychology and motor behavior from the University of Tennessee.



AMANDA BROWN Academic Coach



SCOTT McDONALD Dir., Strength & Conditioning



AUSTIN KELLY Graduate Manager



TYLER KOPATICH Graduate Manager



RACHEL MATTHEWS Athletic Trainer



FELICIA TUCKER
Player Personnel
Administrator

ADMINISTRATION



TODD STANSBURY
DIRECTOR OF ATHLETICS
GEORGIA TECH, 1984

Todd Stansbury, a Georgia Tech alumnus and football letterwinner, was introduced as the Institute's ninth director of athletics on Sept. 22, 2016.

After he officially arrived back on The Flats on Nov. 28, 2016, Stansbury identified four strategic priorities for Georgia Tech athletics — to define the GT athletics brand, to establish an internal culture, to align the internal structure and to generate new revenue. In just 19 months on the job, he has addressed those priorities through a slew of initiatives and accomplishments.

Highlights include:

- a significant revenue lift spurred by increased giving to the Alexander-Tharpe Fund and ticket sales, which can be traced in large part to an innovative overhaul of sales operations that focused on integrating fundraising and ticket sales efforts;
- the establishment of a partnership with adidas to serve as the official apparel provider of Georgia Tech athletics, which was announced on Aug. 22, 2017 and went into affect on July 1, 2018;
- significant facilities upgrades, including a new \$4.5 million football locker room, a \$1.2 million investment in new videoboards at several competition venues (baseball, softball, volleyball and tennis, as well as Bobby Dodd Stadium's Callaway Plaza) and a refresh of the student-athletes' nutrition center and training table;
- a re-emphasis on Georgia Tech athletics iconic Total Person Program, with investments for additional staff and programming for student-athletes, including the department's first-ever Jackets Without Borders service trips to Costa Rica (2017) and Puerto Rico (2018);
- a comprehensive brand refinement that included defining Georgia Tech athletics' official colors, Tech's first-ever athletics wordmark and a simplification of the iconic interlocking GT logo:
- the creation of Georgia Tech's "Gold Code," which outlines the department's core values, brand differentiators, vision, mission and the Everyday Champions formula — Winning + The Institute + Total Person Program = Everyday Champions;
- the establishment of two new offices within the athletics department the office of brand
 and ideation, which works to identify and tell the story of the Yellow Jackets' brand, and
 the office of innovation, which oversees Georgia Tech's efforts to build on its status as college
 athletics' leader in innovation, particularly through collaboration and partnerships with the
 Institute and innovation hubs throughout Atlanta.

In June 2018, Stansbury unveiled the most significant undertaking of his tenure as Georgia Tech's A.D. — Athletics Initiative 2020. Al 2020 aims to raise \$125 million for athletics facilities, endowments and operations by 2020 with three priorities in mind — recruiting (putting GT in position to attract the special type of student-athlete that can excel both athletically and academically at Tech), building a better student-athlete (equipping them with the tools they need to excel in their sport, while also developing each as a Total Person that succeeds in academics and life) and winning (being true to the great tradition of excellence at Georgia Tech by competing for ACC and national championships).

The crown jewel of Al 2020 is a \$70 million renovation of Georgia Tech's Edge Center. The new Edge Center will serve as a sleek and innovative home base for Georgia Tech athletics' teams and administration, a one-stop shop for key student-athlete services, an anchor for recruiting efforts and a showcase for the Institute's commitment to student-athlete success and fan engagement.

A native of Oakville, Ontario, Stansbury was initially drawn to Georgia Tech when he befriended several Tech football student-athletes while on a family vacation in Florida as a youngster. The student-athletes invited Stansbury and his family to attend a practice on their way back through Atlanta. They accepted and, after visiting campus, Stansbury was determined to attend and play football at Tech.

Several years later, he was offered and accepted a football scholarship to attend Tech. He enrolled in 1980 and played linebacker and special teams for the Yellow Jackets under head coach Bill Curry. He went on to be selected in the third round of the Canadian Football League draft by the Saskatchewan Roughriders in 1984 but after a brief CFL career, returned to Atlanta to begin a banking career.

In 1988, he left banking and returned to The Flats to become an academic advisor for Georgia Tech's football program. In 1991, he was promoted to assistant athletics director for academics by legendary A.D. Homer Rice.

After leaving Tech in 1995, Stansbury's career included stops at Houston (associate A.D. - 1997-2000) and Oregon State (executive associate A.D. - 2003-12), as well as three stints as an athletics director at East Tennessee State (2000-03), UCF (2012-15) and Oregon State (2015-16).

Stansbury and his wife, Karen, who were married inside Georgia Tech's Arthur B. Edge Intercollegiate Athletics Center, reside in Atlanta. After they were married in 1995, the couple traveled the world for 18 months before returning to the United States.



MARK ROUNTREE DEPUTY DIRECTOR OF ATHLETICS LOUISIANA TECH. 1991

Mark Rountree, a former football student-athlete at Louisiana Tech and experienced athletics administrator who most recently served as the director of athletics at Portland State University, joined the Georgia Tech athletics staff as a deputy athletics director on Nov. 30, 2016. In his role, he serves as the sport administrator for Georgia Tech football.

Rountree was director of athletics at Portland State for 23 months, beginning on Jan. 2, 2015. In less than two years as A.D., he instituted fundraising and oversaw groundbreaking for the Viking Pavilion Project, a \$50 million renovation of PSU's main athletics facility, which will include a 3,000-seat arena and 15,000 square feet dedicated to student-athletes' academic pursuits when construction is completed in 2018. Also under Rountree's direction, Portland State set fundraising records during its annual Wine and Roses events in both 2015 and 2016.

He hired new women's basketball, softball and track and field head coaches at Portland State and signed football head coach Bruce Barnum to a five-year contract. Barnum went on to lead PSU to a 9-3 record and NCAA Division I FCS playoff appearance in his first full season at the helm in 2015. In addition to posting its best record as a Division I program, Portland State football also recorded its highest home attendance in seven seasons in `15.

Prior to his arrival at Portland State, Rountree served as deputy athletics director at Miami (Ohio) from 2013-14. At Miami, he oversaw the daily operation of the athletics department, served as sport administrator for football and men's basketball and supervised academics, business operations, compliance, equipment and strength and conditioning. He was also the department's chief financial officer and was responsible for strategic planning.

Rountree's administrative experience also includes stints at Georgetown (senior associate A.D./internal operations -- 2008-13), Oregon State (associate A.D./compliance -- 2004-08), Towson (assistant A.D./compliance -- 2000-04), Maryland (compliance coordinator -- 1997-2000), Texas Pan-American (assistant A.D./1994-97) and Louisiana Tech (director of academic support -- 1991-94). It was during his five years at Oregon State that he worked with Stansbury, who was OSU's executive associate A.D. at the time.

A native of West Monroe, La., Rountree was a four-year letterwinner as a running back/wide receiver at Louisiana Tech from 1987-90. He graduated from Louisiana Tech with a bachelor's degree in history in 1991.

He and his wife, Jennie, live in Atlanta.



SS & STAFF

ADMINISTRATION



G.P. "BUD" PETERSON
INSTITUTE PRESIDENT

KANSAS STATE, 1975

G.P. "Bud" Peterson was appointed April 1, 2009, as the 11th president of Georgia Tech. Under his leadership Georgia Tech developed and is implementing its 25-year strategic plan, exceeded the \$1.5 billion goal for Campaign Georgia Tech by 20 percent, grown innovative collaborations and strategic partnerships, expanded the campus infrastructure, and increased national and global visibility. Notably in that time, applications have more than tripled, and enrollment has increased by 45 percent.

Peterson came to Georgia Tech from the University of Colorado at Boulder, where he served as chancellor. Prior to that, he served as provost at Rensselaer Polytechnic Institute in New York, and for 19 years on the faculty and in leadership positions at Texas A&M University. He has worked for NASA and the National Science Foundation (NSF).

Throughout his career, Peterson has played an active role in helping establish the national education and research agendas, serving on many industry, government, and academic task forces and committees. He has served on a number of national accreditation agencies, with a focus on improving and assessing outcomes for higher education. He also has served on congressional task forces, research councils, and advisory boards, including the Office of Naval Research, the National Aeronautics and Space Administration, the Department of Energy, the National Research Council, and the National Academy of Engineering.

A distinguished scientist, he was appointed in 2008 by President George W. Bush, and again in 2014 by President Barack Obama, as a member of the National Science Board, which oversees the NSF and advises the U.S. president and Congress on national policy related to science and engineering research and education. In 2010, he was named by U.S. Secretary of Commerce Gary Locke as a member of the National Advisory Council on Innovation and Entrepreneurship. President Obama appointed him to the Advanced Manufacturing Partnership (AMP) steering committee in 2011, and to the AMP 2.0 steering committee in 2013. He is a member of the board of directors of the American Council on Education. He currently serves as chair of the NCAA Board of Governors, the NCAA's highest governing body. In February 2018, he was named to the National Space Council's User Advisory Group.

Peterson, a fellow of both the American Society of Mechanical Engineers (ASME) and the American Institute of Aeronautics and Astronautics (AIAA), received the AIAA Distinguished Service Award in 2011. His research has focused on phase change heat transfer in both the cooling of electronic devices and spacecraft thermal control. He is widely published, authoring or co-authoring 17 books or book chapters, 240 refereed journal articles, and 146 conference publications. He also holds 16 patents, with three others pending.

Peterson earned a bachelor's degree in mechanical engineering, a second bachelor's degree in mathematics, and a master's degree in engineering, all from Kansas State University. While at Kansas State, he lettered three years as a tight end/wide receiver for the Wildcats. He earned a Ph.D. in mechanical engineering from Texas A&M University. He and his wife, Val, have four adult children, two of whom are Georgia Tech alumni.





CHARLES ISBELL FACULTY ATHLETICS REPRESENTATIVE GEORGIA TECH. 1990

Charles Isbell, executive associate dean and professor in the College of Computing, was named faculty athletics representative (FAR) to the Georgia Tech Athletic Association on June 6, 2017. His three-year term as FAR began July 1, 2017. The FAR serves as the liaison between the Institute and the Athletic Association on issues regarding rules compliance, developments at the National Collegiate Athletic Association (NCAA), and activities related to Atlantic Coast Conference (ACC) membership.

His first institutional service role at Tech was with the Institute Undergraduate Curriculum Committee, where he worked with student-athletes returning to finish their degrees. "Since the very beginning of being here as a faculty member, I've been interested in the way student-athletes interact with the rest of the institution," he said.

For Isbell, understanding the experience of student-athletes is paramount to success in higher education. Athletic achievements can elevate a university's profile to prospective students, and student-athletes' relationship to the university is one that can be used as a model for the broader campus community.

"Anyone interested in higher education and how it has to grow and change has to understand how Division I athletics works at a university," he said. "As higher education changes, we have to think of ourselves more as a community and consider what lets people build connections and keep coming back. It's going to have to happen with all students, faculty, and staff, and athletics can be an example of how to do that well."

While Isbell is a fan and frequent attendee of Georgia Tech athletic events, his support for student-athletes extends beyond the stands.

"I want the student-athletes to know I am here for them, and I intend to talk with them and be a resource for them," he said. "I want them to know that and believe it, and know that I take it very seriously."

Isbell's research passion is artificial intelligence. In particular, he focuses on applying statistical machine learning to building autonomous agents that must live and interact with large numbers of other intelligent agents, some of whom may be human.

Isbell received his B.S. in computer science in 1990 from Georgia Tech and his Ph.D. in computer science from the Massachusetts Institute of Technology in 1998. After four years at AT&T Labs/Research, he returned to Georgia Tech in 2002 to join the faculty of the College of Computing. His research interests are varied, but recently he has been building autonomous agents that engage in lifelong learning when in the presence of thousands of other intelligent agents, including humans.

His work has been featured in the popular media, including *The New York Times* and *The Washington Post*, as well as in technical collections. He also pursues reform in computing education. He was a developer of Threads, Georgia Tech's new structuring principle for computing curricula, and one of the key developers in Georgia Tech's new MOOC-supported Master of Science in Computer Science, the first of its kind in the world. He teaches several courses both to on-campus students and to students around the world in Tech's Online master of science in computer science program.





2017-18 SEASON REVIEW

2017-18 Results	30
Game-by-Game	31
Individual Stats	32
Superlatives	33
Box Scores	34-42



2017-18 SEASON RESULTS

			Overall Red Home: 15-3 Awa			0		
Yellow Jackets	DATE	OPPONENT	SCORE	ATTEND	HIGH POINTS		HIGH	REBOUNDS
By The Numbers	11/10/17	at Appalachian State	W, 75-41	750	(16) Francesca Pa			Veil, Edeferioka
	11/12/17	SC STATE	W, 86-40	896	(14) Francesca Pa	n	. ,	leferioka, Scott
Games leading GT in	11/15/17 11/19/17	KENNESAW STATE	W, 86-48 W, 67-56	904	(16) Zaire O'Neil		*	O) Zaire O'Neil O) Chanin Coatt O) Chanin Coa
Scoring:		at Princeton GEORGIA STATE	w, 67-56 W. 75-51	852 1024	(16) Chanin Scott (15) O'Neil. Scott			3) Chanin Scott Edeferioka, Pan
Pan16 O'Neil6		vs. Penn	W, 75-51 W. 69-55	0	(17) Pan, Edeferio		. ,	Elo Edeferioka
Scott		vs. Baylor	L, 57-80	0	(13) Imani Tilford	na	. ,	7) Lorela Cubai
Edeferioka4		PURDUE	W. 68-55	1201	(15) Francesca Pa	n		7) Imani Tilford
Pugh3		MTSU	W, 48-45	921	(24) Francsca Pan			Elo Edeferioka
Tilford2		UT ARLINGTON	W, 80-52	1863	(21) Francesca Pa		. ,	Kierra Fletcher
Brown1	12/17/17	at Georgia	L, 53-60	4290	(11) Pan, Edeferio	ka	(10)	Elo Edeferioka
Fletcher1	12/19/17	CHARLESTON SOUTHERN	W, 78-51	807	(17) Edeferioka, S	cott	. ((7) Zaire O'Neil
Peresson1	12/21/17	SOUTHERN MISS	W, 63-44	823	(17) Chanin Scott		(6	6) Scott, O'Neil
Rebounding:	12/28/17	LOUISVILLE	L, 71-74	1473	(17) Kaylan Pugh			(9) Zaire O'Neil
Edeferioka13	12/31/17	CLEMSON	W, 66-33	1191	(13) Kierra Fletche		,	9) Chanin Scott
O'Neil10		at Syracuse	L, 77-88	1231	(26) Francesca Pa	n		1) Zaire O'Neil
Fletcher9	4 14 0 14 0	NOTRE DAME at NC State	L, 54-77 L, 43-56	2024 2421	(17) Kaylan Pugh (19) Zaire O'Neil		. ,	erioka, Fletcher Veil, Edeferioka
Cubaj4 Scott4		at Pitt	L, 43-50 L, 62-68	812	(14) Chanin Scott		٠,	Kierra Fletcher
Brown	1/21/18	WAKE FOREST	W, 79-67	1597	(18) Zaire O'Neil		. ,	eferioka, O'Neil
Pan1	1/25/18	at Virginia Tech	L, 62-68	2179	(15) Zaire O'Neil			2) Zaire O'Neil
Tilford1	1/28/18	VIRGINIA	L, 56-62	1601	(16) Francesca Pa	n		Elo Edeferioka
	2/1/18	at Duke	L, 59-77	3311	(17) Antonia Peres	son	(8)	Kierra Fletcher
Assists:	2/4/18	at Clemson	W, 60-48	947	(17) Francesca Pa	n	3)	3) Lorela Cubaj
Fletcher14	2/0/10	BOSTON COLLEGE	W, 67-43	1014	(16) Imani Tilford		(10	0) Lorela Cubaj
Tilford10 O'Neil6	2/11/10	at Notre Dame	L, 69-85	8421	(13) Kaylan Pugh		. ,	Elo Edeferioka
Pugh	2/13/10	NORTH CAROLINA	W, 79-61	1122	(24) Francesca Pa		. ,	erioka, Fletcher
Cubaj5	2/22/18	MIAMI	W, 70-51	1476	(24) Francesca Pa		()	Kierra Fletcher
Pan4	2/25/18 2/28/18	at Florida State	L, 61-64	3357	(16) Elo Edeferioka		. ,	Elo Edeferioka
Brown2	0/1/10	vs. Clemson vs. Virginia	W, 61-52 L, 58-60	3134 4008	(18) Francesca Pa (25) Francesca Pa		. ,	Breanna Brown Kierra Fletcher
Edeferioka2	3/15/18	BETHUNE COOKMAN	W, 85-32	539	(19) Francesca Pa		. ,	3) Lorela Cubai
Peresson	3/18/18	UAB	W, 91-47	681	(24) Zaire O'Neil	11		0) Zaire O'Neil
30011	3/22/18	at Alabama	L, 59-61	640	(12) Pan, Brown			Kierra Fletcher
Games in Double Figure Scoring	g:				. , ,		()	
Pan27	* - Conferenc	e game						
O'Neil								
Fletcher11								
Scott11 Edeferioka10								
Pugh9								
Peresson								
Brown3		Georg	gia Tech's 2017-18 I	Record		Reco	ord By Mon	<u>th</u>
Cubaj2		W L PCT	ACC	W L	PCT	Month	W-L	(ACC W-L)
Tilford2		20 14 .588	All Games	6 10	.375	November	7-1	0-0
Games with 20+ points:	Home Away	15 3 .833 3 9 .250	Home Away	5 3 1 7	.625 .125	December	5-2	1-1
Pan		2 2 .500	Neutral		.123	January	1-6	1-6
O'Neil			rvodadi			February March	5-3 2-2	4-3 0-0
	Last 10 game					IVIdICII	2-2	0-0
Games with 5+ assists:	Largest margi	,	5-32) vs Bethune Cookr			Record	By Day Of	Week
Fletcher4		n of defeat: 23 vs	s. Baylor (11/25/17), Not	re Dame (1///18)		Day	W-L	(ACC W-L)
Tilford		M	argins of Victory/De	feat		Sunday	8-6	3-5
Cubaj		1 2 3 4 5 6	7 8 9 10	11-19 20-29	30-39 40+	Monday	0-0	0-0
Peresson1	Won By	1	1	8 4	3 3	Tuesday	2-0	0-0
Pugh1	Lost By	2 2 3	1	4 2		Wednesday	2-1	0-1
						Thursday	7-6	3-4
Games with 3+ steals:		1ct (Aug.) On-1 (Score By Quarters:	-	um \ Total (A)	Friday	1-0	0-0
Tilford16 Fletcher8		1st (Avg.) 2nd (ch 17.6 16		th (Avg.) OT (A v 16.8 0.0		Saturday	0-1	0-1
Pan8	_			15.2 0.0		Record When		W-L
Cubaj5				2 0.0	J	Leading at halftime		19-3
Pugh4			Attendance Summai	-		Trailing at halftime		0-8
Brown3		Games Total	•	Per Game		Tied at halftime		1-3
Scott		18 21.15		175 424		In overtime games		0-0
Peresson	-	12 36,35 4		434 786				
Edeferioka1	Total	34 57,5		691				
		, -	.,.			l		



2017-18 GAME-BY-GAME RESULTS

		TOTAL		3-PTRS				REBS						
ate		FG-A	Pct	3FG-A	Pct	FT-A	Pct	Tot	PF	Α	TO	Blk	StI	Pts
10	Georgia Tech	25-56	.446	9-19	.474	16-23	.696	39	24	16	17	1	12	75
	Appalachian State	11-46	.239	5-22	.227	14-25	.560	36	19	4	26	1	8	41
12	Georgia Tech	35-78	.449	5-19	.263	11-18	.611	45	12	17	13	5	20	86
	SC State	15-49	.306	2-11	.182	8-12	.667	36	17	4	33	3	5	40
15	Georgia Tech	29-70	.414	5-16	.313	23-32	.719	52	20	18	13	2	19	86
9	Kennesaw State Georgia Tech	16-48 24-58	.333	3-15 4-13	.200	13-21 15-22	.619 .682	25 45	23 13	7 11	27 19	3	8 11	48 67
19	Princeton	19-59	.322	9-26	.346	9-13	.692	34	19	15	19	6	9	56
21	Georgia Tech	31-60	.517	6-15	.400	7-21	.333	36	21	18	19	3	15	75
- 1	Georgia State	17-40	.425	4-7	.571	13-23	.565	26	19	8	28	3	14	51
23	Georgia Tech	25-57	.439	3-11	.273	16-30	.533	44	24	12	11	5	5	69
	Penn	20-59	.339	4-19	.211	11-16	.688	35	22	9	13	5	3	55
25	Georgia Tech	20-63	.317	2-9	.222	15-29	.517	38	22	7	12	2	8	57
	Baylor	31-63	.492	3-8	.375	15-19	.789	48	24	17	19	4	5	80
30	Georgia Tech	24-57	.421	6-17	.353	14-25	.560	35	19	17	12	2	8	68
	Purdue	21-52	.404	2-6	.333	11-21	.524	32	17	13	16	4	6	55
3	Georgia Tech	17-44	.386	2-10	.200	12-22	.545	39	21	11	24	10	11	48
	MTSU	14-46	.304	5-15	.333	12-18	.667	27	16	9	22	1	15	45
0	Georgia Tech	33-61	.541	5-11	.455	9-17	.529	39	23	16	17	8	11	80
7	UT Arlington	17-57	.298	2-13	.154	16-24	.667	34	14	5	22	3	7	52
7	Georgia Tech	19-64 25-53	.297 .472	3-9 2-9	.333 .222	12-14 8-15	.857 .533	41 34	19 12	8 16	15 14	5 5	6 5	53 60
9	Georgia Georgia Tech	25-53	.389	2-18	.222	20-23	.870	43	11	16	15	3	16	78
19	Charleston Southern	21-48	.438	7-17	.412	20-23	.400	43 27	13	11	32	ა 1	4	51
21	Georgia Tech	23-51	.451	4-11	.364	13-19	.684	36	9	17	17	5	2	63
- 1	Southern Miss	19-50	.380	5-10	.500	1-3	.333	20	19	11	19	3	6	44
28	Georgia Tech	28-66	.424	3-6	.500	12-17	.706	36	19	8	12	2	6	71
	Louisville	30-61	.492	5-12	.417	9-12	.750	37	18	10	17	6	7	74
1	Georgia Tech	23-48	.479	3-7	.429	19-20	.850	39	17	14	12	9	7	66
	Clemson	13-53	.245	1-5	.200	6-19	.316	32	17	7	14	7	5	33
	Georgia Tech	27-54	.500	7-15	.467	16-27	.593	30	27	16	19	3	10	77
	Syracuse	27-56	.482	6-18	.333	28-32	.875	30	19	12	18	6	6	88
	Georgia Tech	16-52	.308	3-10	.300	19-28	.679	29	15	6	22	2	13	54
	Notre Dame	33-53	.623	3-7	.429	8-10	.800	32	17	23	21	4	10	77
0	Georgia Tech	18-53	.340	1-7	.143	6-10	.600	36	17	8	16	6	4	43
	NC State	21-63	.333	7-22	.318	7-10	.700	43	12	14	15	4	2	56
4	Georgia Tech	22-67	.328	2-14	.143	16-25	.640	46	24	12	17	4	10	62
	Pitt	21-47	.447	10-20	.500	16-22	.727	30	20	16	20	8	7	68
1	Georgia Tech	25-55	.455	6-17	.353	23-33	.697	39	21	17	20	3	13	79
	Wake Forest	24-60	.400	6-20	.300	13-19	.684	30	24	13	22	2	7	67
25	Georgia Tech	28-75	.373	1-5	.200	5-15	.333	48	17	9	9	4	3	62
28	Virginia Tech	26-69 22-72	.377	8-29 0-9	.276	8-11 12-20	.727	48 35	12 23	11 13	12 12	9	5	68 56
.0	Georgia Tech Virginia	21-41	.512	5-12	.417	15-19	.789	36	23 17	12	26	13	13 4	62
	Georgia Tech	21-65	.323	9-27	.333	8-13	.615	32	21	14	14	3	8	59
	Duke	29-51	.569	6-16	.375	13-20	.650	39	12	17	17	10	9	77
	Georgia Tech	24-52	.462	3-10	.300	9-19	.474	35	20	15	25	4	15	60
	Clemson	16-46	.348	1-5	.200	15-21	.714	29	19	6	28	2	16	48
;	Georgia Tech	25-64	.391	5-14	.357	12-13	.923	41	22	14	25	2	20	67
	Boston College	13-38	.342	9-21	.429	8-13	.615	23	16	10	35	3	5	43
1	Georgia Tech	29-70	.414	6-17	.353	5-7	.714	42	23	14	23	3	10	69
	Notre Dame	33-66	.500	4-14	.286	15-23	.652	38	15	22	19	4	14	85
5	Georgia Tech	27-66	.409	4-19	.211	21-27	.778	42	16	18	12	7	9	79
	North Carolina	23-65	.354	2-17	.118	13-16	.813	36	23	11	17	3	7	61
2	Georgia Tech	28-70	.400	4-13	.308	10-14	.714	35	22	13	16	3	21	70
	Miami	17-43	.395	4-13	.308	13-19	.684	36	17	10	33	6	7	51
			.286	3-14	.214	18-21	.857	42	27	7	8	3	8	61
5	Georgia Tech	20-70	0		.308	20-28	.714	46	17	9	19	10	1	64
	Georgia Tech Florida State	20-53	.377	4-13		10.40					4.0			
	Georgia Tech Florida State Georgia Tech	20-53 24-52	.462	3-7	.429	10-19	.526	37	18	12	13	3	3	61
8	Georgia Tech Florida State Georgia Tech Clemson	20-53 24-52 14-49	.462 .286	3-7 4-18	.429 .222	20-25	.800	30	16	9	13	3	7	52
8	Georgia Tech Florida State Georgia Tech Clemson Georgia Tech	20-53 24-52 14-49 21-61	.462 .286 .344	3-7 4-18 5-16	.429 .222 .313	20-25 11-15	.800 .733	30 36	16 19	9	13 8	3 4	7 8	52 58
8	Georgia Tech Florida State Georgia Tech Clemson Georgia Tech Virginia	20-53 24-52 14-49 21-61 21-48	.462 .286 .344 .438	3-7 4-18 5-16 6-15	.429 .222 .313 .400	20-25 11-15 12-16	.800 .733 .750	30 36 30	16 19 15	9 10 13	13 8 14	3 4 2	7 8 4	52 58 60
8	Georgia Tech Florida State Georgia Tech Clemson Georgia Tech Virginia Georgia Tech	20-53 24-52 14-49 21-61 21-48 32-68	.462 .286 .344 .438 .471	3-7 4-18 5-16 6-15 4-14	.429 .222 .313 .400	20-25 11-15 12-16 17-21	.800 .733 .750 .810	30 36 30 49	16 19 15	9 10 13 20	13 8 14 17	3 4 2 4	7 8 4 19	52 58 60 85
8	Georgia Tech Florida State Georgia Tech Clemson Georgia Tech Virginia Georgia Tech Bethune Cookman	20-53 24-52 14-49 21-61 21-48 32-68 9-46	.462 .286 .344 .438 .471 .196	3-7 4-18 5-16 6-15 4-14 3-15	.429 .222 .313 .400 .286 .200	20-25 11-15 12-16 17-21 11-15	.800 .733 .750 .810 .733	30 36 30 49 25	16 19 15 11 17	9 10 13 20 5	13 8 14 17 29	3 4 2 4 5	7 8 4 19 10	52 58 60 85 32
8	Georgia Tech Florida State Georgia Tech Clemson Georgia Tech Virginia Georgia Tech Bethune Cookman Georgia Tech	20-53 24-52 14-49 21-61 21-48 32-68 9-46 37-63	.462 .286 .344 .438 .471 .196	3-7 4-18 5-16 6-15 4-14 3-15 3-11	.429 .222 .313 .400 .286 .200	20-25 11-15 12-16 17-21 11-15 14-18	.800 .733 .750 .810 .733	30 36 30 49 25 45	16 19 15 11 17	9 10 13 20 5 21	13 8 14 17 29	3 4 2 4 5	7 8 4 19 10	52 58 60 85 32 91
8	Georgia Tech Florida State Georgia Tech Clemson Georgia Tech Virginia Georgia Tech Bethune Cookman Georgia Tech UAB	20-53 24-52 14-49 21-61 21-48 32-68 9-46 37-63 17-60	.462 .286 .344 .438 .471 .196 .587 .283	3-7 4-18 5-16 6-15 4-14 3-15 3-11 4-25	.429 .222 .313 .400 .286 .200 .273 .160	20-25 11-15 12-16 17-21 11-15 14-18 9-10	.800 .733 .750 .810 .733 .778	30 36 30 49 25 45 24	16 19 15 11 17 13 14	9 10 13 20 5 21 7	13 8 14 17 29 14 16	3 4 2 4 5 4 0	7 8 4 19 10 10 6	52 58 60 85 32 91 47
8 1 15	Georgia Tech Florida State Georgia Tech Clemson Georgia Tech Virginia Georgia Tech Bethune Cookman Georgia Tech UAB Georgia Tech	20-53 24-52 14-49 21-61 21-48 32-68 9-46 37-63 17-60 23-53	.462 .286 .344 .438 .471 .196 .587 .283	3-7 4-18 5-16 6-15 4-14 3-15 3-11 4-25 2-7	.429 .222 .313 .400 .286 .200 .273 .160	20-25 11-15 12-16 17-21 11-15 14-18 9-10 11-25	.800 .733 .750 .810 .733 .778 .900 .440	30 36 30 49 25 45 24 37	16 19 15 11 17 13 14 21	9 10 13 20 5 21 7	13 8 14 17 29 14 16	3 4 2 4 5 4 0 4	7 8 4 19 10 10 6 8	52 58 60 85 32 91 47
28 11 115 118	Georgia Tech Florida State Georgia Tech Clemson Georgia Tech Virginia Georgia Tech Bethune Cookman Georgia Tech UAB	20-53 24-52 14-49 21-61 21-48 32-68 9-46 37-63 17-60	.462 .286 .344 .438 .471 .196 .587 .283	3-7 4-18 5-16 6-15 4-14 3-15 3-11 4-25	.429 .222 .313 .400 .286 .200 .273 .160	20-25 11-15 12-16 17-21 11-15 14-18 9-10	.800 .733 .750 .810 .733 .778	30 36 30 49 25 45 24	16 19 15 11 17 13 14	9 10 13 20 5 21 7	13 8 14 17 29 14 16	3 4 2 4 5 4 0	7 8 4 19 10 10 6	52 58 60 85 32 91 47

DEDOUMDE



2017-18 INDIVIDUAL STATS

OVERALL/CONFERENCE STATS

					TOTAL		3-PTS				REBO	UNDS										
##	Player	GP-GS	Min	Avg	FG-A	Pct	3FG-A	Pct	FT-A	Pct	Off	Def	Tot	Avg	PF	F0	Α	TO	Blk	StI	Pts	Avg
33	Francesca Pan	34-34	1056	31.1	156-445	.351	79-242	.326	95-133	.714	25	64	89	2.6	73	0	66	65	19	41	486	14.3
	Conference Only	16-16	544	34.0	73-223	.327	37-120	.308	45-62	.726	15	23	38	2.4	40	0	31	41	10	23	228	14.3
21	Zaire O'Neil	34-1	679	20-0	135-261	.517	0-0	.000	73-119	.613	93	89	182	5.4	92	1	50	65	21	27	343	10.0
	Conference Only	16-1	338	21.1	67-134	.500	0-0	.000	27-49	.551	47	39	86	5.4	44	1	28	34	6	13	161	10.0
11	Elo Edeferioka	30-23	717	23.9	92-197	.467	1-2	.500	45-61	.738	80	116	196	6.5	68	1	31	63	16	19	230	7.7
	Conference Only	15-10	358	23.9	40-95	.421	0-1	.000	29-38	.763	41	67	108	7.2	31	0	12	30	10	7	109	7.3
41	Kierra Fletcher	34-34	902	26.5	98-233	.421	0.2	.000	61-102	.598	57	120	177	5.2	88	2	78	60	10	55	257	7.6
	Conference Only	16-16	478	29.9	55-140	.393	0-1	.000	29-46	.630	35	61	96	6.0	49	2	37	37	5	33	139	8.7
1	Kaylan Pugh	30-0	491	16.4	70-177	.395	0-8	.000	79-110	.718	37	57	94	3.1	41	1	37	44	8	36	219	7.3
	Conference Only	15-0	239	15.9	39-95	.411	0-3	.000	38-48	.792	13	22	35	2.3	21	1	19	24	4	13	116	7.7
24	Chanin Scott	33-22	598	18.1	93-200	.465	10-33	.303	25-41	.610	61	68	129	3.9	50	0	24	53	9	28	221	6.7
	Conference Only	15-9	254	16.9	32-80	.400	2-10	.200	13-22	.591	26	25	51	3.4	24	0	9	18	5	8	79	5.3
00	Imani Tilford	34-1	632	18.6	53-152	.349	4-14	.286	44-69	.638	26	32	58	1.7	59	1	66	50	4	72	154	4.5
	Conference Only	16-1	291	18.2	26-71	.366	3-7	.429	18-24	.750	12	10	22	1.4	34	1	24	27	1	35	73	4.6
55	Antonia Peresson	33-12	539	16.3	48-141	.340	38-127	.299	5-7	.714	3	21	24	0.7	45	0	34	15	1	18	139	4.2
	Conference Only	15-7	237	15.8	21-66	.318	18-61	.295	4-5	.800	0	7	7	0.5	22	0	11	8	0	8	64	4.3
13	Lorela Cubaj	34-32	701	20.6	57-173	.329	1-6	.167	12-26	.462	46	104	150	4.4	72	1	50	52	26	46	127	3.7
	Conference Only	16-14	299	18.7	17-64	.266	0-1	.000	2-7	.286	19	47	66	4.1	40	1	21	18	13	20	36	2.3
12	Breanna Brown	33-11	387	11.7	44-88	.500	0-0	.000	16-33	.485	45	60	105	3.2	54	0	19	45	17	17	104	3.2
	Conference Only	16-6	154	9.6	13-28	.464	0-0	.000	4-8	.500	19	22	41	2.6	24	0	6	16	6	10	30	1.9
44	Martine Fortune	11-0	40	3.6	4-10	.400	0-0	.000	0-0	.000	6	8	14	1.3	5	0	0	1	1	0	8	0.7
	Conference Only	1-0	2	2.0	0-1	.000	0-0	.000	0-0	.000	0	0	0	0.0	1	0	0	0	0	0	0	0.0
3	Taja Cummings	11-0	58	5.3	3-10	.300	0-3	.000	0-1	.000	0	5	5	0.5	3	0	4	3	0	3	6	0.5
	Conference Only	2-0	6	3.0	0-2	.000	0-0	.000	0-0	.000	0	0	0	0.0	1	0	0	1	0	0	0	0.0
TM	TEAM										64	56	120		1			18				
	Conference Only										34	23	57					8				
	Total	34	6800		853-2087	.409	133-437	.304	455-702	.648	543	800	1343	39.5	651	7	459	534	132	362	2294	67.5
	Conference Only	16	3200		383-999	.383	60-204	.294	209-309	.676	261	346	607	37.9	331	6	198	262	60	170	1035	64.7
	Opponents	34	6800		695-1791	.388	151-501	.301	411-600	.685	354	769	1123	33.0	590	-	376	710	152	242	1952	57.4
	Conference Only	16	3200		367-865	.424	81-244	.332	207-294	.704	176	389	565	35.3	275	-	203	333	97	112	1022	63.9

POINTS - REPOINDS - ASSISTS

POINTS - REE	SUUNDS	- ASS	1515	01	03	11	12	13	21	24	33	41	44	55
Opponent	Date	Score	TILFORD	PUGH	CUMMINGS	EDEFER.	BROWN	CUBAJ	O'NEIL	SCOTT	PAN	FLETCHER	FORTUNE	PERESSON
at Appalachian State	11/10/17	W, 75-41	7-1-2	6-2-1	2-1-0	2-7-2	2-1-1	2-3-2	9-7-1	11-3-0	16-3-2	6-4-4	0-1-0	12-1-1
SC STATE	11/12/17	W, 86-40	4-0-3	13-5-1	0-2-2	7-7-1	12-6-0	2-0-1	10-4-2	6-7-0	14-2-0	7-3-5	4-5-0	7-0-2
KENNESAW STATE	11/15/17	W, 86-48	9-4-5	11-3-1	0-0-1	4-2-1	6-7-0	4-7-3	16-10-1	11-7-1	9-5-1	3-3-0	2-1-0	11-2-4
at Princeton	11/19/17	W, 67-56	7-2-4	8-5-0	DNP	10-7-0	2-3-0	4-4-1	7-3-0	16-13-2	13-1-3	0-1-1	0-0-0	0-0-0
GEORGIA STATE	11/21/17	W, 75-51	4-3-5	13-4-2	0-0-0	2-5-0	DNP	4-3-1	15-4-2	15-3-0	10-5-4	1-5-1	0-0-0	11-2-3
vs. Penn	11/23/17	W, 69-55	0-0-0	8-2-1	DNP	17-12-1	2-1-0	4-5-1	15-4-1	2-4-3	17-5-2	1-5-3	DNP	3-0-0
vs. Baylor	11/25/17	L, 57-80	13-3-3	4-6-0	DNP	12-4-2	2-4-0	6-7-0	7-3-0	0-0-0	6-0-2	7-4-0	DNP	0-0-0
PURDUE	11/30/17	W, 68-55	7-7-6	11-5-0	DNP	7-4-2	2-2-1	0-1-1	12-5-1	9-5-0	15-2-4	1-0-1	DNP	4-2-1
MTSU	12/3/17	W, 48-45	7-5-3	1-3-2	DNP	4-7-1	2-5-0	0-2-0	0-6-1	7-1-2	24-4-0	0-1-1	DNP	3-0-1
UT ARLINGTON	12/10/17	W, 80-52	2-0-2	11-6-5	2-0-0	8-4-1	6-3-0	9-3-0	10-2-1	4-6-2	21-2-3	7-11-2	0-1-0	0-0-0
at Georgia	12/17/17	L, 53-60	0-1-0	4-5-0	DNP	11-10-3	0-0-0	9-8-1	2-4-0	10-6-1	11-2-1	6-3-2	DNP	0-0-0
CHARLESTON SOUTHERN	12/19/17	W, 78-51	2-1-3	5-5-1	0-0-1	17-6-2	0-4-3	2-6-2	11-7-0	17-4-0	7-2-1	14-5-2	0-1-0	3-0-1
SOUTHERN MISS	12/21/17	W, 63-44	6-1-1	1-1-2	0-0-0	10-5-0	0-4-1	0-2-0	11-6-6	17-6-0	8-2-4	10-4-3	0-0-0	0-0-0
LOUISVILLE	12/28/17	L, 71-74	4-0-1	17-5-4	DNP	9-7-1	0-0-0	2-2-0	15-9-1	0-1-0	15-0-0	9-7-1	DNP	DNP
CLEMSON	12/31/17	W, 66-33	3-0-1	2-2-3	0-0-0	10-4-0	5-5-0	7-2-3	6-8-2	7-9-0	10-0-1	13-6-3	0-0-0	3-0-1
at Syracuse	1/4/18	L, 77-88	6-2-4	2-1-1	DNP	8-7-1	0-0-0	0-3-2	24-11-1	2-0-1	26-2-3	3-2-2	DNP	6-1-1
NOTRE DAME	1/7/18	L, 54-77	3-2-0	17-3-2	DNP	6-7-0	2-4-1	0-1-0	3-1-0	2-0-0	12-2-1	7-7-2	DNP	2-0-0
at NC State	1/10/18	L, 43-56	0-0-0	4-3-0	DNP	6-7-1	0-0-0	0-3-1	19-7-1	2-0-0	12-2-1	7-7-2	DNP	2-0-0
at Pitt	1/14/18	L, 62-68	8-3-3	6-0-0	DNP	9-8-1	0-2-1	2-6-0	6-4-2	14-5-1	11-3-3	6-9-1	DNP	0-0-0
WAKE FOREST	1/21/18	W, 79-67	2-5-2	8-3-2	DNP	11-7-2	0-0-1	0-2-0	18-7-5	4-3-0	13-3-3	11-4-2	DNP	12-2-0
at Virginia Tech	1/25/18	L, 62-68	2-0-0	8-1-1	DNP	6-10-1	0-5-1	2-5-1	15-12-1	12-5-1	5-2-2	12-4-1	DNP	0-0-0
VIRGINIA	1/28/18	L, 56-62	4-1-1	6-4-0	DNP	5-9-1	0-0-0	0-1-1	14-3-3	4-2-1	16-3-2	7-8-3	DNP	0-0-1
at Duke	2/1/18	L, 59-77	0-0-0	16-3-1	0-0-0	2-2-0	0-1-0	1-7-2	0-1-1	6-6-1	14-2-2	3-8-6	DNP	17-0-1
at Clemson	2/4/18	W, 60-48	1-1-2	DNP	DNP	DNP	7-7-1	2-8-2	11-4-3	7-4-0	17-4-2	8-3-3	DNP	7-2-2
BOSTON COLLEGE	2/8/18	W, 67-43	16-1-2	0-2-0	DNP	7-5-0	8-7-0	0-10-2	4-3-0	DNP	9-0-3	14-9-5	DNP	9-0-2
at Notre Dame	2/11/18	L, 69-85	7-1-1	13-3-2	DNP	6-11-2	4-3-1	2-5-2	2-2-1	10-5-2	12-3-2	10-3-1	DNP	3-1-0
NORTH CAROLINA	2/15/18	W, 79-61	2-2-3	4-1-0	DNP	8-9-1	0-1-0	2-1-0	10-6-4	11-5-1	24-4-4	18-9-4	DNP	0-0-1
MIAMI	2/22/18	W, 70-51	6-3-1	8-3-3	DNP	0-5-0	0-3-0	14-4-3	9-4-3	0-0-0	24-2-2	9-7-1	DNP	0-0-0
at Florida State	2/25/18	L, 61-64	9-1-3	5-1-0	DNP	16-10-1	4-3-0	2-6-2	5-4-0	0-0-0	14-5-1	1-7-0	DNP	5-0-0
vs. Clemson	2/28/18	W, 61-52	1-2-1	2-2-0	DNP	10-5-1	4-6-1	4-2-2	6-5-1	4-4-0	18-3-1	12-2-3	DNP	0-1-2
vs. Virginia	3/1/18	L, 58-60	0-0-0	5-5-2	DNP	0-3-2	4-5-0	8-5-1	4-2-1	2-2-0	25-3-0	7-7-4	DNP	3-0-0
BETHUNE COOKMAN	3/15/18	W, 85-32	0-1-2	DNP	0-1-0	DNP	10-3-1	17-13-7	16-10-1	4-2-3	19-5-3	14-6-1	0-1-0	5-4-2
UAB	3/18/18	W, 91-47	5-2-1	DNP	2-1-0	DNP	8-2-2	8-8-3	24-10-2	5-3-0	13-3-2	14-6-6	2-4-0	10-5-5
at Alabama	3/22/18	L, 59-61	7-3-1	DNP	DNP	DNP	12-8-3	8-5-3	7-4-1	2-2-1	12-2-2	8-11-2	DNP	3-0-1

HISTORY

2017-18 SUPERLATIVES

		Georgia Tech	Opponent	
Points 1st Quarter	High	28, UAB (3/18)	21, Notre Dame (2/11)	
	Low	8, vs Baylor (11/25)	6, twice	
Points 2nd Quarter	High	30, UAB (3/18)	33, Louisville (12/28)	
	Low	5, at Appalachian State (11/10)	3, Clemson (12/31)	
Points 3rd Quarter	High	25, Princeton (11/19)	26, Baylor (11/25)	
	Low	7, Georgia (12/17)	4, Southern Miss (12/21)	
Points 4th Quarter	High	30, Wake Forest (1/21)	24, twice	
	Low	9, NC State (1/10)	4, Bethune Cookman (3/15)	
Total Points	High	91, vs. UAB (3/18)	88, Syracuse (1/4)	
	Low	43, NC State (1/10)	32, Bethune Cookman (3/15)	
Field Goals Made	High	37, UAB (3/18)	33, at Notre Dame (2/11)	
	Low	16, Notre Dame (1/7)	9, Bethune Cookman (3/15)	
Field Goals Attempted	High	78, SC State (11/12)	69, at Virginia Tech (1/25)	
	Low	44, MTSU (12/3)	38, Boston College (2/8)	
3-Point FGM	High	9, twice	10, at Pittsburgh (1/14)	
	Low	0, Virginia (1/28)	0, at Alabama (3/22)	
3-Point FGA	High	27, at No. 19 Duke (2/1)	29, at Virginia Tech (1/25)	
	Low	5, at Virginia Tech (1/25)	5, twice	
Free Throws Made	High	23, twice	28, at Syracuse (1/4)	
	Low	5, twice	1, Southern Miss (12/21)	
Free Throws Att.	High	33, Wake Forest (1/21)	32, at Syracuse (1/4)	
	Low	7, at Notre Dame (2/11)	3, Southern Miss (12/21)	
Free Throw Pct.	High	.923, Boston College (2/8)	.900, UAB (3/18)	
	Low	.333, twice	.316, Clemson (12/31)	
Offensive Rebounds	High	26, Kennesaw State (11/15)	18, NC State (1/10)	
	Low	6, Clemson (12/31)	4, Twice	
Defensive Rebounds	High	34, UAB (3/18)	38, vs. Baylor (11/25)	
	Low	12, Duke (2/1)	15, Kennesaw State (11/15)	
Total Rebounds	High	52, Kennesaw State (11/15)	48, at Virginia Tech (1/25)	
	Low	29, Notre Dame (1/7)	20, Southern Miss (12/21)	
Assists	High	21, UAB (3/18)	23, Notre Dame (1/7)	
	Low	6, Notre Dame (1/7)	4, twice	
Blocked Shots	High	10, MTSU (12/3)	13, Virginia (1/28)	
	Low	1, at Appalachian State (11/10)	0, UAB (3/18)	
Steals	High	21, Miami (2/22)	16, at Clemson (2/4)	
	Low	2, Southern Miss (12/21)	1, at Florida State (2/25)	
Turnovers	High	25, twice	35, Boston College (2/8)	
	Low	8, twice	12, at Virginia Tech (1/25)	
Personal Fouls	High	27, twice	24, twice	
	Low	9, Southern Miss (12/21)	12, four times	

2017-18 BOX SCORES

Georgia Tech Appalachian State 41 Nov. 10, 2017 | Holmes Center (Boone, N.C.)

Official Basketball Box Score -- Game Totals -- Final Statistics Georgia Tech vs Appalachian State 11/10/17 7:00 p.m. at Boone, N.C. - Holmes Center

Ge	orgia Tech 75 • 1-0														
			Total	3-Ptr		Rel	boun	ds							
**	Player		FG-FGA	FG-FGA	FT-FTA	Off	Def	Tot	PF	TP	Α	TO	Blk	Stl	Min
11	Elo Edeferioka	f	1-3	0-0	0-0	2	5	7	3	2	2	2	0	2	22
13	Lorela Cubaj	f	1-5	0-0	0-0	2	- 1	3	2	2	2	2	1	1	24
24	Chanin Scott	g	5-9	1-2	0-0	1	2	3	3	11	0	1	0	0	18
33	Francesca Pan	g	4-9	4-7	4-4	2	- 1	3	2	16	2	0	0	1	21
41	Kierra Fletcher	g	2-3	0-0	2-2	1	3	4	3	6	4	1	0	1	22
00	Imani Tilford		3-5	0-1	1-5	0	- 1	- 1	1	7	2	0	0	5	21
01	Kaylan Pugh		2-3	0-0	2-4	1	1	2	4	6	- 1	2	0	1	11
03	Taja Cummings		1-1	0-0	0-0	0	- 1	- 1	0	2	0	0	0	0	8
12	Breanna Brown		1-3	0-0	0-0	1	0	1	3	2	- 1	3	0	0	9
21	Zaire O'Neil		1-6	0-0	7-8	2	5	7	1	9	- 1	4	0	1	18
44	Martine Fortune		0-0	0-0	0-0	0	1	1	1	0	0	0	0	0	4
55	Antonia Peresson		4-9	4-9	0-0	1	0	- 1	1	12	- 1	0	0	0	22
	Team					0	5	5				2			
	Totals		25-56	9-19	16-23	13	26	39	24	75	16	17	1	12	200

1st - FG %: 9-18 50.0% 2nd: 2-12 16.7% 3rd: 8-12 66.7% 4th: 6-14 42.9% Game: 25-56 44.6% 3FG %: 4-5 80.0% 1-7 14.3% 2-4 50.0% 9-10 60.0% 9-10 90.0% 16-3 68.7% 9-19 47.4% FT %: 4-8 50.0% 0-0 0.0% 3-5 60.0% 9-10 90.0% 16-3 68.5%

Annalachian	State	41	0-1	

			Total	3-Ptr		Re	boun	ds							
**	Player		FG-FGA	FG-FGA	FT-FTA	Off	Def	Tot	PF	TP	Α	TO	Blk	Stl	Min
14	Hampton, Armani	f	1-1	0-0	3-7	0	3	3	1	5	0	0	0	0	26
42	Plummer, Bayley	f	1-7	0-0	2-6	3	10	13	5	4	0	2	0	3	30
03	Wilson, Tierra	g	4-10	4-9	3-4	1	0	- 1	2	15	1	5	0	2	33
04	Mathews, Nicola	g	0-4	0-3	0-0	0	- 1	- 1	0	0	2	3	0	- 1	24
05	Stanley, LaPresha	g	0-8	0-3	2-2	4	2	6	1	2	1	6	0	0	35
01	Calder, Maya		1-3	0-0	1-2	2	2	4	2	3	0	- 1	0	2	15
10	Craven, Kaila		1-5	0-4	0-0	1	0	1	1	2	0	1	0	0	9
24	Gomez, Anna		1-1	0-0	0-0	0	0	0	0	2	0	0	0	0	3
30	Gosnell, Lainey		1-5	1-3	2-2	0	3	3	4	5	0	2	0	0	17
32	Jeffery, Dominique		1-2	0-0	1-2	0	- 1	- 1	3	3	0	- 1	1	0	8
	Team					3	0	3				5			
	Totals		11-46	5-22	14-25	14	22	36	19	41	4	26	1	8	200
1	lst - FG %: 2-7 28.6% 3FG %: 2-6 33.3% FT %: 3-4 75.0%	2nd: 1-7 0-3 6-11	14.3% 0.0% 54.5%	3rd: 3-16 2-7 2-6	18.8% 28.6% 33.3%	4th	5-16 1-6 3-4	1	31.3% 16.7% 75.0%	Game:	11- 5-2 14-	22	23.9% 22.7% 56.0%		Deadball Rebounds 6

Officials: Erica Bradley, Ed Novak, Tim Buckner Technical fouls: Georgia Tech-None. Appalachian State-None.

Score by periods	1st	2nd	3rd	4th	Total
Georgia Tech	26	5	21	23	75
Appalachian State	9	8	10	14	41

Georgia Tech	20)	21	20	,,,	GT	26	25	
Appalachian State	9	8	10	14	41	APP	26 8	10	8
Last FG - GT 4th-01:21, APP 4th-00:00. Largest lead - GT by 36 4th-01:21, APP								ore tied -	1 time. ed - 0 times.

Largest lead - GT by 36 4th-01:21, APP None.
GT led for 39:22. APP led for 00:00. Game was tied for 00:38.

Georgia Tech SC State

Nov. 12, 2017 | McCamish Pavilion (Atlanta, Ga.)

Official Basketball Box Score -- Game Totals -- Final Statistics SC State vs Georgia Tech 11/12/17 2:00 pm at Atlanta, Ga. (McCamish Pavilion)

SC State 40 • 0-1

		Total	3-Ptr		Re	boun	ds .							
**	Player	FG-FGA	FG-FGA	FT-FTA	Off	Def	Tot	PF	TP	Α	TO	Blk	Stl	Min
05	MURRAY, Jaquanna f	1-1	1-1	0-0	0	5	5	4	3	0	- 1	0	1	18
03	WILLIAMS, Chantel g	1-7	0-4	0-0	2	- 1	3	3	2	0	4	1	- 1	23
04	BLAIR,Bryeasha g	2-12	0-2	0-0	0	- 1	1	2	4	2	8	1	0	35
20	JENKINS,Kemoni g	2-7	0-0	3-3	- 1	4	5	0	7	1	8	0	2	31
22	UDONSI,Esther g	2-9	1-3	0-0	2	3	5	3	5	0	2	0	1	29
00	LEWIS,Kyesha	2-4	0-1	0-0	1	1	2	1	4	0	7	0	0	12
02	WILLIAMS, Jasmine	4-8	0-0	4-7	5	3	8	2	12	0	0	0	0	31
12	GARRETT, Regina	1-1	0-0	0-0	0	- 1	1	2	2	1	0	1	0	18
25	BELL,Kira	0-0	0-0	1-2	0	0	0	0	1	0	0	0	0	3
	Team				3	3	6				3			
	Totals	15-49	2-11	8-12	14	22	36	17	40	4	33	3	5	200

1st - FG %: 5-13 38.5% 2nd: 4-10 40.0% 3rd: 3-14 21.4% 4th: 3-12 25.0% Game: 15-49 30.6% Deadball 3FG %: 1-3 33.3% 0-2 0.0% 1-5 20.0% 0-1 0.0% 2-11 18.2% Rebounds FT %: 0-0 0.0% 2-2 100.0% 2-3 66.7% 4-7 57.1% 8-12 66.7% 2

Georgia Tech 86 • 2-0

		Total	3-Ptr		Re	boun	ds							
Player		FG-FGA	FG-FGA	FT-FTA	Off	Def	Tot	PF	TP	Α	TO	Blk	Stl	Min
Elo Edeferioka	f	3-8	0-0	1-2	5	2	7	3	7	1	- 1	0	5	20
Lorela Cubaj	f	1-6	0-2	0-0	0	0	0	2	2	- 1	- 1	1	3	21
Chanin Scott	g	3-8	0-2	0-1	4	3	7	2	6	0	3	1	1	19
Francesca Pan	g	5-14	4-10	0-0	- 1	1	2	- 1	14	0	0	0	1	19
Kierra Fletcher	g	3-6	0-0	1-3	2	1	3	0	7	5	- 1	1	2	17
Imani Tilford		1-3	0-0	2-2	0	0	0	0	4	3	- 1	0	2	18
Kaylan Pugh		4-6	0-0	5-6	- 1	4	5	0	13	- 1	- 1	0	2	17
Taja Cummings		0-2	0-0	0-0	0	2	2	- 1	0	2	- 1	0	1	7
Breanna Brown		6-10	0-0	0-0	3	3	6	0	12	0	- 1	1	2	22
Zaire O'Neil		4-5	0-0	2-4	3	1	4	2	10	2	2	1	0	12
Martine Fortune		2-3	0-0	0-0	3	2	5	0	4	0	0	0	0	5
Antonia Peresson		3-7	1-5	0-0	0	0	0	- 1	7	2	0	0	1	23
Team					2	2	4				_ 1			
Totals		35-78	5-19	11-18	24	21	45	12	86	17	13	5	20	200
	Elo Edeferioka Lorela Cubaj Chanin Scott Francesca Pan Kierra Fletcher Imani Tilford Kaylan Pugh Taja Cummings Breanna Brown Zaire O'Neil Martine Fortune Antonia Peresson Team	Elo Edeferioka 1 Lorela Gubaj f Chanin Scott 9 Francesca Pan 8 Kierra Fletcher 9 Imani Tiiford Kaylan Pugh Taja Cummings Breanna Brown Zaire O'Neil Martine Fortune Antonia Peresson Team	Player FG-FGA Elo Edeferioka f 3-8 Lorela Cubaj f 1-6 Chanin Scott g 3-8 Francesca Pan g 5-14 Kierra Fletcher g 3-6 Imani Tilford 1-3 Kaylan Pugh 4-6 Taja Cummings 0-2 Breanna Brown 6-10 Zaire O'Neil 4-5 Martine Fortune 2-3 Antonia Peresson 3-7 Team	Player	Player FG-FGA FG-FGA FT-FTA Elo Edeferioka 1 3-8 0-0 1-2 Lorela Cubaj 1 1-6 0-2 0-0 Chanin Scott g 3-8 0-2 0-1 Francesca Pan g 5-14 4-10 0-0 Kierra Fletcher g 3-6 0-0 1-3 Imani Tilford 1-3 0-0 2-2 Kaylan Pugh 4-6 0-0 5-6 Taja Cummings 0-2 0-0 0-0 Breanna Brown 6-10 0-0 0-0 Zaire O'Neil 4-5 0-0 2-4 Martine Fortune 2-3 0-0 0-0 Antonia Peresson 3-7 1-5 0-0	Player FG-FGA FG-FGA FT-FTA Off Elo Edeferioka f 3-8 0-0 1-2 5 Lorela Cubaj f 1-6 0-2 0-0 0 Chanin Scott g 3-8 0-2 0-1 4 Francesca Pan g 5-14 4-10 0-0 1-3 2 Imani Tilford 1-3 0-0 2-2 0 0-1 3-6 1 Kaylan Pugh 4-6 0-0 5-6 1 1 1 1 1 1 1 0-0 2-2 0 0-0 0 0 0 0 0 0 0 0 0 0 0 0 0 0 0 0 0 0 0 0 0 0 0 0 0 0 0 0 0 0 0 0 0 0 0 0 0 0 0 0 0	Player FG-FGA FG-FGA FT-FTA Off Def Elo Edeferioka f 3-8 0-0 1-2 5 2 Lorela Cubaj f 1-6 0-2 0-0 0 0 Chanin Scott g 3-8 0-2 0-1 4 3 Francesca Pan g 5-14 4-10 0-0 1 1 Kierra Fletcher g 3-6 0-0 1-3 2 1 Imani Tilford 1-3 0-0 2-2 0 0 Kaylan Pugh 4-6 0-0 5-6 1 4 Taja Cummings 0-2 0-0 0-0 0 2 Breanna Brown 6-10 0-0 0-0 3 3 Zaire O'Neil 4-5 0-0 0-0 3 2 Martine Fortune 2-3 0-0 0-0 3 2 Antonia Peresson 3-7 1-5 0-0 0	Player	Player FG-FGA FG-FGA FT-FTA Off Def Tot PF Elo Edeferioka f 3-8 0-0 1-2 5 2 7 3 Lorela Cubaj f 1-6 0-2 0-0 0 0 0 2 Chanin Scott g 3-8 0-2 0-1 4 3 7 2 Francesca Pan g 5-14 4-10 0-0 1 1 2 1 Kierra Fletcher g 3-6 0-0 1-3 2 1 3 0 Kaylan Pugh 4-6 0-0 5-6 1 4 5 0 Taja Cummings 0-2 0-0 0-0 0 2 2 1 Breanna Brown 6-10 0-0 0-0 3 3 6 0 Zaire O'Neil 4-5 0-0 0-0 3 2 5 0 Abrousi 4-5	Player	Player	Player	Player	Player

Officials: Lawson Newton, Angelica Suffren, Maggie Tieman Technical fouls: SC State-None. Georgia Tech-None.

Score by periods	1st	2nd	3rd	4th	Total]	In	Off	2nd
SC State	11	10	9	10	40	Points SCSUW	Paint 22	T/O	Chance
Georgia Tech	21	26	22	17	86	GT SCSUW	50	12 34	15 23

 1st - FG %:
 9-18
 50.0%
 2nd:
 11-20
 55.0%
 3rd:
 7-16
 43.8%
 4th:
 8-24
 33.3%

 3FG %:
 1-4
 25.0%
 2-5
 40.0%
 2-5
 40.0%
 0-5
 0.0%

 FT %:
 2-3
 66.7%
 2-2
 100.0%
 6-12
 50.0%
 1-1
 100.0%

Last FG - SCSUW 4th-00:27, GT 4th-01:06. Largest lead - SCSUW None, GT by 50 4th-05:13. SCSUW led for 00:00. GT led for 39:07. Game wa

Score tied - 0 times. Lead changed - 0 times.

67

56

86

40

Georgia Tech Kennesaw State

86 48

Georgia Tech

Nov. 19, 2017 | Jadwin Gym (Princeton, N.J.)

Official Basketball Box Score -- Game Totals -- Final Statistics Georgia Tech vs Princeton 11/19/17 1:00 p.m. at Jadwin Gym (Princeton, N.J.)

Georgia Tech 67 • 4-0

			Total	3-Ptr		Rel	ooun	ds							
**	Player		FG-FGA	FG-FGA	FT-FTA	Off	Def	Tot	PF	TP	Α	TO	Blk	Stl	Mir
11	Elo Edeferioka	f	4-7	0-0	2-4	3	4	7	1	10	0	6	0	0	28
13	Lorela Cubaj	f	2-3	0-0	0-0	1	3	4	0	4	- 1	2	- 1	0	25
24	Chanin Scott	g	7-9	0-1	2-4	3	10	13	1	16	2	3	0	4	30
33	Francesca Pan	g	4-14	4-10	1-2	0	- 1	- 1	2	13	3	- 1	0	3	35
41	Kierra Fletcher	g	0-2	0-0	0-0	0	- 1	- 1	1	0	- 1	2	0	1	12
00	Imani Tilford		3-5	0-0	1-2	0	2	2	3	7	4	3	0	3	29
01	Kaylan Pugh		1-6	0-0	6-6	1	4	5	2	8	0	1	0	0	13
12	Breanna Brown		1-4	0-0	0-0	2	- 1	3	1	2	0	0	- 1	0	10
21	Zaire O'Neil		2-6	0-0	3-4	1	2	3	2	7	0	1	0	0	13
44	Martine Fortune		0-0	0-0	0-0	0	0	0	0	0	0	0	0	0	2
55	Antonia Peresson		0-2	0-2	0-0	0	0	0	0	0	0	0	0	0	3
	Team					3	3	6							
	Totals		24-58	4-13	15-22	14	31	45	13	67	11	19	2	11	200

1st - FG %: 4-15 28.7% 2nd: 5-13 38.5% 3rd: 10-15 68.7% 4th: 5-15 33.3% Game: 24-58 41.4% Deadball 3FG %: 0-6 0.0% 1-1 100.0% 2-4 50.0% 1-2 50.0% 4-13 30.8% Rebounds FT %: 6-6 100.0% 2-2 100.0% 3-4 75.0% 4-10 40.0% 15-22 68.2% \$\epsilon\$

Princeton 56 • 2-1

			Total	3-Ptr		Re	boun	ds .							
**	Player		FG-FGA	FG-FGA	FT-FTA	Off	Def	Tot	PF	TP	Α	TO	Blk	Stl	Min
31	Alarie, Bella	f	4-9	1-2	3-3	3	8	11	3	12	1	2	2	4	37
45	Robinson, Leslie	f	1-6	0-0	0-0	0	3	3	2	2	2	3	0	1	25
02	Littlefield, Carlie	g	2-8	2-5	4-6	1	2	3	5	10	4	7	- 1	0	34
24	Holland, Kenya	g	2-4	1-3	0-0	0	0	0	1	5	1	- 1	0	0	14
32	Weledji, Tia	g	4-9	2-3	0-0	1	0	- 1	0	10	3	2	0	2	32
01	Meyers, Abby		4-13	3-8	1-2	2	3	5	3	12	3	- 1	2	0	22
05	Davis, Caroline		0-1	0-1	0-0	0	0	0	1	0	0	0	0	0	4
22	Baur, Taylor		2-4	0-0	1-2	2	2	4	3	5	1	- 1	1	2	16
25	Rush, Gabrielle		0-5	0-4	0-0	1	- 1	2	1	0	0	2	0	0	15
33	Stallworth, Jordan		0-0	0-0	0-0	0	0	0	0	0	0	0	0	0	1
	Team					2	3	5							
	Totals		19-59	9-26	9-13	12	22	34	19	56	15	19	6	9	200
1:	st - FG %: 3-12 25.0% 3FG %: 1-5 20.0% FT %: 5-8 62.5%	2nd: 2-16 0-6 1-1	12.5% 0.0% 100.0%	3rd: 8-15 4-7 2-2	53.3% 57.1% 100.0%	4th	6-16 4-8 1-2		37.5% 50.0% 50.0%	Gam	9-1 9-1 9-1	26	32.2% 34.6% 69.2%		Deadball Rebounds 1

Officials: Norma Jones, John Capolino, and Kristi Mosley Technical fouls: Georgia Tech-None. Princeton-None. Attendance: 852

Score by periods	1st	2nd	3rd	4th	Total
Georgia Tech	14	13	25	15	67
Princeton	12	5	22	17	56

Score tied - 2 times. Lead changed - 3 times.

Last FG - GT 4th-00:27, PRIN 4th-02:41. Largest lead - GT by 16 3rd-07:24, PRIN by 5 1st-08:54. GT led for 36:05. PRIN led for 03:06. Game was tied for 00:49.

Nov. 15, 2017 | McCamish Pavilion (Atlanta, Ga.)

Official Basketball Box Score -- Game Totals -- Final Statistics Kennesaw State vs Georgia Tech 11/15/17 7:00 pm at Atlanta, Ga. (McCamish Pavilion)

Kennesaw State 48 • 0-3

			IULai	J-FU		VEL	Journ	us .							
00	Player		FG-FGA	FG-FGA	FT-FTA	Off	Def	Tot	PF	TP	Α	TO	Blk	Stl	Min
10	POOLE, Alexis	f	2-5	0-0	2-3	3	4	7	5	6	0	2	1	1	17
32	OMUSI, Janae	f	1-4	1-4	0-0	0	1	1	1	3	0	0	0	2	11
55	DAN, Caroline	С	2-5	0-0	1-2	2	0	2	2	5	1	3	1	0	29
02	STREET, Kamiyah	g	6-12	1-5	2-4	1	3	4	3	15	1	9	0	3	36
11	YOUNG, Clara	g	2-7	0-2	2-2	0	2	2	2	6	2	4	0	1	35
12	LANDBY, Alexandra		0-0	0-0	0-0	0	0	0	0	0	1	0	0	0	5
13	GIANOLLA, Carlotta		1-9	0-0	4-6	1	1	2	2	6	0	0	0	0	20
21	HOOVER, Breanna		1-4	1-4	0-2	0	0	0	4	3	0	4	0	0	14
24	WALKER, Iceis		1-1	0-0	0-0	0	2	2	2	2	2	2	0	1	20
33	MANN, Lexi		0-1	0-0	2-2	0	1	1	2	2	0	2	1	0	13
	Team					3	1	4				1			
	Totals		16-48	3-15	13-21	10	15	25	23	48	7	27	3	8	200
1st	3FG %: 0-4 0.0% (-15 0-3 i-10	20.0% 0.0% 60.0%	3rd: 4-10 2-5 4-7	40.0% 40.0% 57.1%	4th:	6-1 1-3 0-0	3	4.5% 3.3% 0.0%	Game	: 16- 3- 13-	15	33.3% 20.0% 51.9%		Deadball ebounds

				Total	3-Ptr		Ret	oun	ids							
00	Player			FG-FGA	FG-FGA	FT-FTA	Off	Def	Tot	PF	TP	Α	то	Blk	Stl	Min
11	Elo Edeferioka		f	2-5	0-0	0-0	0	2	2	4	4	1	3	0	1	11
13	Lorela Cubaj		f	1-10	0-1	2-2	4	3	7	2	4	3	0	0	0	16
24	Chanin Scott		g	5-10	0-1	1-2	4	3	7	0	11	1	1	1	4	22
33	Francesca Pan		g	3-9	1-6	2-4	1	4	5	1	9	1	2	1	0	23
41	Kierra Fletcher		g	1-3	0-0	1-2	1	2	3	4	3	0	0	0	2	16
00	Imani Tilford			2-4	1-1	4-4	2	2	4	1	9	5	2	0	4	20
01	Kaylan Pugh			2-6	0-0	7-10	2	1	3	0	11	1	1	0	4	18
03	Taja Cummings			0-1	0-1	0-0	0	0	0	0	0	1	0	0	1	8
12	Breanna Brown			2-7	0-0	2-2	4	3	7	3	6	0	3	0	1	19
21	Zaire O'Neil			6-7	0-0	4-6	7	3	10	4	16	1	1	0	0	16
44	Martine Fortune			1-1	0-0	0-0	0	1	1	0	2	0	0	0	0	8
55	Antonia Peresson			4-7	3-6	0-0	0	2	2	1	11	4	0	0	2	23
	Team						1	0	1							
	Totals			29-70	5-16	23-32	26	26	52	20	86	18	13	2	19	200
1st	- FG %: 10-21 47.6%	2nd:		35.0%	3rd: 7-17	41.2%	4th:			1.7%	Game	: 29-		1.4%		eadball
	3EG %: 0-3 0.0%		3-6	50.0%	1-3	33.3%		1-4	. 2	5.0%		5-1	16 3	31.3%	D	ebounds

Officials: Denise Brooks, Erika Herriman-Camarota, Kristi Vera Technical fouls: Kennesaw State-None. Georgia Tech-None. Attendance: 904

Score by periods	1st	2nd	3rd	4th	Total
Kennesaw State	9	12	14	13	48
Georgia Tech	27	21	22	16	86

Last FG - KSU 4th-00:03, GT 4th-01:09. Largest lead - KSU None, GT by 40 4th-01:09. KSU led for 00:00. GT led for 38:32. Game was tied for 01:28.

Score tied - 2 times. Lead changed - 0 times.

68

55



69

55

Min

36 13

28 21 37

28 10

2

2017-18 BOX SCORES

Georgia Tech Georgia State 51 Nov. 21, 2017 | McCamish Pavilion (Atlanta, Ga.) Official Basketball Box Score -- Game Totals -- Final Statistics Georgia State vs Georgia Tech 11/21/17 11:00 am at Atlanta, Ga. (McCamish Pavilion) Georgia State 51 • 0-3 Total 3-Ptr Rebounds FG-FGA FG-FGA FT-FTA Off Def Tot PF ## Player A TO Blk Stl Min 0 0 19 39 29 James, JulietMitchell, Deja 1-7 3-6 0-0 0-0 2-2 0-0 1 4 3 4 7 0 2 3 1 4 1 3 2-4 01 Murphy, Janessa 2-2 2-6 6-11 3-6 0-2 1-2 1-1 0-2 4-6 3-4 0-0 4 1 1 4 4 0 6 0 2 0 4 0 33 36 16 Henry, Kierra Newby, Madison 3 7 17 10 0 0 02 Williams, K.K. Minali, Francesca Miller-McCray, Shaq 1-2 1-1 0-0 2-3 0-2 0 4 0 0 13 7 32 Middlebrooks, V. 0-1 0-0 0-0 n n 1 n 8 Team Totals 4-7 13-23 51 8 28 3 14 200 2nd: 5-11 45.5% 3-4 75.0% 4-6 66.7% 5-12 41.7% 1-3 33.3% 3-7 42.9% Georgia Tech 75 • 5-0 Total Rebounds FG-FGA FG-FGA FT-FTA Off Def Tot TP ## Player PF A TO Blk Stl Min Elo Edeferioka 3 2 5 2 0 0 0 2 1 2 2 4 1 2 0 1 0-0 1-3 2-7 0-1 0-0 2-4 1 0 4 13 Lorela Cubai 2-6 7-12 23 23 Chanin Scott 33 Francesca Pan 3-8 0-0 2-5 5-7 19 17 15 Kierra Fletcher Imani Tilford 0-0 0-0 1-4 0-0 0 0 Kaylan Pugh 0-1 01 0-0 7-10 0-0 0 2 0 3 0-0 0-0 0-0 0-0 1-5 0-0 0 4 0 2 Taja Cummings Zaire O'Neil 0 6 27 03 0 1 2 1 3 1 0 0 1 0 0 0 0 Martine Fortune 0 11 3 24 Antonia Peresson 0-0 Team Totals 31-60 6-15 7-21 15 21 75 18 19 3 15 200

Officials: Eric Brewton, Felicia Grinter, Frank Steratore Technical fouls: Georgia State-None. Georgia Tech-None. Attendance: 1024

Score by periods	1st	2nd	3rd	4th	Total]	In	Off	2nd	Fast	
Georgia State	8	17	12	14	51	Points	Paint	T/O	Chance	Break	Bench
Georgia Tech	15	25	19	16	75	GSU GT	42	34	16	17	43

Last FG - GSU 4th-00:24, GT 4th-02:56. Largest lead - GSU None, GT by 30 4th-02:27. GSU led for 00:00. GT led for 39:04. Game wa No. 8/9 Baylor

80 57

Score tied - 0 times. Lead changed - 0 times.

Georgia Tech Nov. 25, 2017 | Junkanoo Jam (Bimini, Bahamas) Official Basketball Box Score -- Game Totals -- Final Statistics

	lor vs Georgia Tech !5/17 2:00 p.m. at Bimini Baha	mas				
Bay	rlor 80 • 5-1					
		Total	3-Ptr			boun
**	Player	FG-FGA	FG-FGA	FT-FTA	Off	Def
01	Cohon Dokoiya 4	2.5	0-0	2-4	2	- 1

			lotai	. 3*Fii		. ne	oouii	us ,							
**	Player		FG-FGA	FG-FGA	FT-FTA	Off	Def	Tot	PF	TP	Α	TO	Blk	Stl	Min
01	Cohen, Dekeiya	f	2-5	0-0	2-4	2	1	3	3	6	2	3	1	0	32
15	Cox, Lauren	f	10-24	0-1	2-2	2	14	16	4	22	4	3	3	1	38
21	Brown, Kalani	С	10-12	0-0	3-5	3	7	10	3	23	0	- 1	0	0	29
04	Wallace, Kristy	g	4-7	0-2	4-4	0	7	7	4	12	5	4	0	4	31
24	Chou, Natalie	9	1-4	1-2	0-0	- 1	2	3	3	3	2	- 1	0	0	25
02	Richards, Didi		0-1	0-0	0-0	0	0	0	0	0	0	- 1	0	0	4
03	Oliver, Trinity		0-0	0-0	0-0	0	1	1	1	0	0	2	0	0	3
11	Morris, Alexis		3-7	1-1	4-4	0	2	2	4	11	2	4	0	0	24
12	Ursin, Moon		0-0	0-0	0-0	0	0	0	0	0	0	0	0	0	1
20	Landrum, Juicy		1-3	1-2	0-0	- 1	3	4	2	3	2	0	0	0	13
	Team					- 1	1	2							
	Totals		31-63	3-8	15-19	10	38	48	24	80	17	19	4	5	200
11	st - FG %: 6-14 42.9% 3FG %: 0-0 0.0% FT %: 6-7 85.7%	2nd: 6-15 1-4 4-5	40.0% 25.0% 80.0%	3rd: 12-21 2-2 0-0	57.1% 100.0% 0.0%	4th:	7-13 0-2 5-7		53.8% 0.0% 71.4%	Gam	e: 31- 3- 15-	-8	49.2% 37.5% 78.9%		Deadball Rebounds 2

			Total	3-Ptr		Re	boun	ds							
**	Player		FG-FGA	FG-FGA	FT-FTA	Off	Def	Tot	PF	TP	Α	TO	Blk	Stl	Min
11	Elo Edeferioka	f	4-7	0-0	4-5	1	3	4	4	12	2	2	0	1	30
13	Lorela Cubaj	f	2-7	1-1	1-2	1	6	7	4	6	0	3	- 1	2	22
24	Chanin Scott	g	0-0	0-0	0-0	0	0	0	2	0	0	0	0	0	10
33	Francesca Pan	g	1-11	1-3	3-4	0	0	0	3	6	2	0	0	0	28
41	Kierra Fletcher	g	2-5	0-0	3-5	2	2	4	1	7	0	2	0	2	20
00	Imani Tilford		5-10	0-1	3-8	0	3	3	1	13	3	2	0	3	31
01	Kaylan Pugh		2-7	0-2	0-2	4	2	6	2	4	0	- 1	0	0	24
12	Breanna Brown		1-2	0-0	0-0	0	4	4	2	2	0	2	0	0	10
21	Zaire O'Neil		3-12	0-0	1-3	2	1	3	3	7	0	0	1	0	18
55	Antonia Peresson		0-2	0-2	0-0	0	0	0	0	0	0	0	0	0	7
	Team					5	2	7							
	Totals		20-63	2-9	15-29	15	23	38	22	57	7	12	2	8	200

50.0% 0.0% 50.0% 1st - FG %: 3-23 13.0% 3FG %: 1-3 33.3% FT %: 1-3 33.3%

Officials: Bruce Morris (R), Karen Preato (U1), Tom Danaher (U2) Technical fouls: Baylor-None. Georgia Tech-None. Attendance: 2017 Junkanoo Jam - Junkanoo Division Bracket Championship

Georgia Tech 57 • 6-1

Score by periods	1st	2nd	3rd	4th	Total
Baylor	18	17	26	19	80
Georgia Tech	8	17	18	14	57

Last FG - BU 4th-00:34, GT 4th-00:16. Largest lead - BU by 25 4th-01:48, GT by 1 1st-09:14. BU led for 37:56. GT led for 01:33. Game was tied for

2nd Fast Chance Break 12 2 7 Score tied - 0 times. Lead changed - 2 times.

Georgia Tech

Nov. 23. 2017 | Junkanoo Jam (Bimini. Bahamas) Official Basketball Box Score -- Game Totals -- Final Statistics

Pennsylvania vs Georgia Tech 11/23/17 5:00 pm at Bimini Baha

Per	nnsylvania 55 • 1-2												
		Total	3-Ptr		Re	boun	ds						
**	Player	FG-FGA	FG-FGA	FT-FTA	Off	Def	Tot	PF	TP	Α	TO	Blk	Stl
10	Ross, Anna .	1-6	0-3	0-0	0	3	3	3	2	4	6	0	1
21	Whitlatch, Lauren .	0-3	0-3	0-0	0	0	0	2	0	0	- 1	0	0
25	Russell, Ashley .	3-10	1-4	0-0	2	2	4	1	7	0	0	0	1
31	Parker, Eleah	6-10	0-1	0-0	3	4	7	3	12	0	0	- 1	0
43	Nwokedi, Michelle .	5-15	0-2	2-6	1	4	5	3	12	0	2	3	1
02	Kinum, Katie	5-7	3-4	4-4	2	2	4	2	17	3	- 1	0	0
11	Grasela, Kendall	0-4	0-2	1-2	0	2	2	2	1	- 1	2	0	0
14	Brzozowski, Beth	0-0	0-0	0-0	0	0	0	0	0	0	0	0	0
22	Jackson, Deja	0-0	0-0	0-0	0	0	0	0	0	0	0	0	0
	Crowford Tori	0.0	0.0	0.0	_	0	0	2	0	0	0	- 1	0

0-0 0-0

Total 3-Ptr

Team 16 5 35 22 20-59 4-19 11-16 55 9 3 200 19 Totals

Rebounds

Anderson, Emily Aghayere, Princess

TP	TP	ъ І					
		-	ΑТ	TO	Blk	Stl	Min
17	17	7	1	2	2	0	28
4	4	4	1	3	2	- 1	28
2	2	2	3	2	0	0	20
17	17	7	2	0	- 1	- 1	32
1	1	1	3	0	0	- 1	30
0	0	0	0	1	0	0	16
8	8	8	1	1	0	1	20
2	2	2	0	0	0	0	4
15	15	5	1	2	0	- 1	20
3	3	3	0	0	0	0	2
69	69	9 1	2 '	11	5	5	200
			3	3 0	3 0 0	3 0 0 0	3 0 0 0 0

Officials: Karen Preato, Tom Danaher, Jenna Schroeder Technical fouls: Pennsylvania-TEAM. Georgia Tech-None

Junkano Jam 2017 Game 02

Score by periods	1st	2nd	3rd	4th	Total		In	Off	2nd	Fast	
Pennsylvania	19	16	11	9	55	Points	Paint	T/O	Chance	Break	Bench
Georgia Tech	21	15	14	19	69	PENN GT	24 34	10 14	11	2	22 28
_	•	•		•						-	

43.8% 0.0% 0.0%

Last FG - PENN 4th-01:27, GT 4th-01:58. Largest lead - PENN by 3 1st-08:11, GT by 16 4th-04:09. PENN led for 04:24, GT led for 29:39. Game was tied for Score tied - 7 times. Lead changed - 6 times.

Georgia Tech Purdue

Nov. 30, 2017 | McCamish Pavilion (Atlanta, Ga.)

Official Basketball Box Score -- Game Totals -- Final Statistics Purdue vs Georgia Tech 11/30/17 7:00 pm at Atlanta, Ga. (McCamish Pavilion)

Purdue 55 • 5-3

	uuc 55 - 5-5														
			Total	3-Ptr		Rel	boun	ds							
**	Player		FG-FGA	FG-FGA	FT-FTA	Off	Def	Tot	PF	TP	Α	TO	Blk	StI	Min
01	McLaughlin, Karissa		0-1	0-0	0-0	1	2	3	0	0	- 1	4	0	0	16
10	Keys, Andreona		7-10	0-0	6-10	0	2	2	3	20	4	2	- 1	- 1	32
11	Oden, Dominique		3-8	2-3	1-2	0	5	5	2	9	- 1	- 1	0	0	34
32	Harris, Ae'Rianna		5-13	0-0	0-1	4	2	6	3	10	- 1	2	- 1	3	34
40	Cooper, Lamina		1-5	0-0	1-2	1	3	4	1	3	2	- 1	0	2	27
03	Murphy, Tiara		1-5	0-2	0-0	0	- 1	1	1	2	2	2	0	0	22
05	Gray, Miracle		0-2	0-1	2-2	0	0	0	2	2	- 1	0	0	0	8
12	Kiesler, Nora		0-1	0-0	0-0	0	0	0	0	0	0	- 1	0	0	3
25	Farquhar, Tamara		4-7	0-0	1-4	2	5	7	5	9	- 1	2	2	0	24
	Team					2	2	4				- 1			
	Totals		21-52	2-6	11-21	10	22	32	17	55	13	16	4	6	200
1	st - FG %: 5-16 31.3% 3FG %: 1-3 33.3% FT %: 0-0 0.0%	2nd: 4-12 0-0 1-3	33.3% 0.0% 33.3%	3rd: 7-9 0-0 5-12	77.8% 0.0% 41.7%	4th	5-15 1-3 5-6		33.3% 33.3% 33.3%	Gam	e: 21- 2- 11-	6	40.4% 33.3% 52.4%		Deadball Rebounds 7.2

Georgia Tech 68 • 7-1

			Total	3-Ptr											
**	Player		FG-FGA	FG-FGA	FT-FTA	Off	Def	Tot	PF	TP	Α	то	Blk	StI	Min
11	Elo Edeferioka	f	3-9	1-1	0-0	1	3	4	4	7	2	- 1	0	0	29
13	Lorela Cubaj	f	0-1	0-0	0-0	0	- 1	- 1	1	0	- 1	- 1	0	2	6
24	Chanin Scott	9	4-7	1-1	0-0	1	4	5	2	9	0	- 1	0	- 1	20
33	Francesca Pan	g	6-13	3-9	0-2	0	2	2	1	15	4	2	- 1	2	38
41	Kierra Fletcher	g	0-1	0-0	1-4	0	0	0	2	1	1	- 1	0	0	18
00	Imani Tilford		2-7	0-2	3-5	4	3	7	0	7	6	0	0	2	23
01	Kaylan Pugh		2-6	0-1	7-8	2	3	5	0	11	0	0	1	0	14
12	Breanna Brown		1-1	0-0	0-2	1	- 1	2	1	2	1	2	0	0	4
21	Zaire O'Neil		5-9	0-0	2-2	2	3	5	4	12	1	- 1	0	1	24
55	Antonia Peresson		1-3	1-3	1-2	0	2	2	4	4	1	2	0	0	24
	Team					2	0	2				1			
	Totals		24-57	6-17	14-25	13	22	35	19	68	17	12	2	8	200
1:	st - FG %: 5-13 38.5%	2nd: 8-14	57.1%	3rd: 6-15	40.0%	4th			33.3%	Gam			42.1%		Deadball
	3FG %: 2-5 40.0% FT %: 0-2 0.0%	1-3 4-6	33.3% 66.7%	3-7 0-2	42.9%		0-2 10-1		0.0%		6-1 14-		35.3% 56.0%	F	lebounds 7.2

Officials: Billy Smith, Luis Gonzalez, Fatou Cissoko-Stephens Technical fouls: Purdue-None. Georgia Tech-None. Attendance: 1201 2017 Big Ten/ACC Challenge

Score by periods	1st	2nd	3rd	4th	Total
Purdue	11	9	19	16	55
Georgia Tech	12	21	15	20	68

Last FG - PUR 4th-01:53, GT 4th-02:40. Largest lead - PUR by 2 1st-09:11, GT by 16 2nd-02:08. PUR led for 02:28. GT led for 36:04. Game was tied for 01:28.



Georgia Tech 48 45 MTSU Dec. 3, 2017 | McCamish Pavilion (Atlanta, Ga.) Official Basketball Box Score -- Game Totals -- Final Statistics MTSU vs Georgia Tech 12/3/17 1:00 pm at Atlanta, Ga. (McCamish Pavilion) MTSU 45 • 4-2 Total FG-FGA FG-FGA FT-FTA Off Def Tot PF 0-1 0-2 0-0 2 4 0 0 2 2 0 4 0 2 0 1 REUTER, Rebecca 2-9 ALLISON, Kyla LOURO, Jess 0-0 3-8 4-10 JONES, Anna JOHNSON, Alex 1-3 1-1 0-0 4-5 0-0 2-4 3 3 2 13 1 3 1 0 2 0 28 22 1-7 4-10 5 MAJORS, Jordan 0-0 0-3 0-0 0 0 0 0 0 1 1 3 0 31 COLLIER, Katie 0 0 0 0 1 2 3 5 22 27 16 SAVAGE, Charity Team 5-15 12-18 14-46 45 9 22 1 15 200 Georgia Tech 48 • 8-1 TP FG-FGA FG-FGA FT-FTA Off Def Tot PF A TO Blk Stl Min Elo Edeferioka 1 6 7 2 4 1 1 2 1 0 1 5 0 0 0 0 2 3 0-0 2-3 0-2 0-0 13 Lorela Cubai 0-0 0-0 10 0 3 2 Chanin Scott Francesca Pan 3-7 8-13 0-1 1-3 1-2 7-10 3 3 1 1 1 4 5 4 2 1 3 2 1 3 2 5 3 2 0 6 6 2 0 0 0 2 3 5 1 48 Kierra Fletcher 0-0 0-0 0-0 Imani Tilford 2-7 0-0 3-4 1-4 3 2 0 Kaylan Pugh 0-2 1-1 0-0 2 2 0 2 0 15 13 Breanna Brown 0-2 1 2 4 1 1 2 0 1 Zaire O'Neil 0-0 Antonia Peresson 1-6 1-6 12-22 17-44 2-10 48 11 24 10 11 3rd: 3-10 1-3 1-2 30.0% 33.3% 50.0% Officials: Karen Preato, Jules Gallien, Rod Creech Technical fouls: MTSU-None. Georgia Tech-None. Attendance: 921
 1st
 2nd
 3rd
 4th
 Total

 8
 7
 10
 20
 45

 14
 8
 8
 18
 48
 Score by periods

80 **Georgia Tech UT** Arlington 52 Dec. 10, 2017 | McCamish Pavilion (Atlanta, Ga.) Official Basketball Box Score – Game Totals – Final Statistics UT Arlington vs Georgia Tech 12/10/17 2:00 pm at Atlanta, Ga. (McCamish Pavilion) UT Arlington 52 • 5-4 FG-FGA FG-FGA FT-FTA Off Def Tot PF ## Player

01 McGowen,Laurynn 3-7 7-26 0-0 2-10 3-5 6-8 2 6 0 2 0 4 0 1 03 Allen,Crystal 11 Richards,Shelby 2-3 0-0 4-6 0-0 0-0 0-0 0-1 0-0 0-0 0-1 0-0 0-1 0-0 Parker, Jennifer Van Dijk, Rebekah Billie, Lauren LeJune, Miranda 0-0 2-7 1-3 3 2 0 0 1 0 0 0 2 0 2 0 0 0 1-1 0-2 0 Alexander, Brooke Machado, Daiane Evans, Aysia
 Johnson, Kelsev 0-2 0-0 0-0 0-0 40 Wright, Michaela Team Totals 0-0 2-13 16-24 15 2nd: 4-14 28.6% 1-5 20.0% 4-8 50.0% 4th: 4-14 28.6% 0-3 0.0% 6-9 66.7% 1st - FG %: 3-13 23.1% 3FG %: 0-1 0.0% FT %: 0-0 0.0% 37.5% 25.0% 85.7% Georgia Tech 80 • 9-1 Total 3-Ptr Rebounds FG-FGA 4-6 4-7 0-0 0-0 11 Elo Edereno...
13 Lorela Cubaj
24 Chanin Scott 0-2 5-7 0-0 24 Chanin Scott 33 Francesca Pan 7-13 3-5 1-2 5-8 1-1 2-5 4-7 0-0 Kierra Fletcher Imani Tilford Kaylan Pugh Taja Cummings Breanna Brown Zaire O'Neil 0-0 0-0 0-0 0-0 0-0 55 Antonia Peresson 0-2 0-2 1 0 1 12 27 39 23 33-61 5-11 9-17 8 11 200 80 16 17 3rd: 6-13 46.2% 1-3 33.3% 4-6 66.7% 1st - FG %: 12-16 75.0% 3FG %: 1-2 50.0% FT %: 2-2 100.0% 4th: 9-17 52.9% 1-3 33.3% 3-7 42.9% Officials: Carla Fountain, Dan Outlaw, Brandon Enterline Technical fouls: UT Arlington-None. Georgia Tech-None. Attendance: 1863 Score by periods Off 2nd T/O Chance 10 6 21 5 UT Arlington Georgia Tech 27 14 17 22 80 Score tied - 0 times. Lead changed - 0 time

Georgia 60 53 Georgia Tech Dec. 17, 2017 | Stegeman Coliseum (Athens, Ga.)

Official Basketball Box Score -- Game Totals -- Final Statistics Georgia Tech vs Georgia 12/17/17 1 p.m. ET at Stegeman Coliseum (Athens, Ga.)

> Total 3-Ptr

Last FG - MT 4th-00:20, GT 4th-01:19. Largest lead - MT None, GT by 12 2nd-04:15. MT led for 00:00. GT led for 38:24. Game was tied for 01:34.

Georgia Tech

			Total	3-PII		nebounds									
**	Player		FG-FGA	FG-FGA	FT-FTA	Off	Def	Tot	PF	TP	Α	TO	Blk	Stl	Min
11	Elo Edeferioka	f	5-13	0-0	1-2	7	3	10	1	11	3	3	- 1	1	34
13	Lorela Cubaj	f	3-9	0-0	3-4	4	4	8	0	9	- 1	2	0	2	25
24	Chanin Scott	g	4-9	2-2	0-0	4	2	6	1	10	- 1	2	0	1	31
33	Francesca Pan	g	4-13	1-6	2-2	0	2	2	4	11	- 1	3	- 1	0	29
41	Kierra Fletcher	g	2-9	0-0	2-2	0	3	3	4	6	2	0	- 1	1	27
00	Imani Tilford		0-3	0-1	0-0	0	- 1	- 1	3	0	0	0	0	1	13
01	Kaylan Pugh		0-4	0-0	4-4	- 1	4	5	1	4	0	- 1	0	0	20
12	Breanna Brown		0-0	0-0	0-0	0	0	0	0	0	0	0	- 1	0	5
21	Zaire O'Neil		1-4	0-0	0-0	2	2	4	4	2	0	2	1	0	12
55	Antonia Peresson		0-0	0-0	0-0	0	0	0	1	0	0	0	0	0	4
	Team					2	0	2				2			
	Totals	П	19-64	3-9	12-14	20	21	41	19	53	8	15	5	6	200

Georgia 60 • 9-1

1st - FG %: 6-17 35.3% 3FG %: 1-3 33.3% FT %: 2-2 100.0%

**	Player	FG-FGA	FG-FGA	FT-FTA	Off	Def	Tot	PF	TP	Α	TO	Blk	Stl	Min
04	ROBINSON, Caliya	6-7	0-1	0-0	0	5	5	3	12	2	1	2	0	25
00	COLE, Taja	2-5	0-1	0-2	0	2	2	0	4	2	2	0	1	24
12	CLARK, Haley	2-6	0-0	0-0	0	- 1	- 1	3	4	2	0	0	0	28
23	MORRISON, Que	1-8	1-4	5-6	2	3	5	0	8	5	2	- 1	0	35
33	ENGRAM, Mackenzie	6-12	0-1	2-2	4	6	10	2	14	4	3	2	1	33
02	CONNALLY, Gabby	4-8	1-2	1-2	0	2	2	1	10	- 1	2	0	1	18
03	PAUL, Stephanie	2-3	0-0	0-1	0	3	3	1	4	0	2	0	2	17
11	CALDWELL, Maya	2-3	0-0	0-0	0	- 1	- 1	0	4	0	- 1	0	0	9
24	COSTA, Simone	0-1	0-0	0-0	0	0	0	0	0	0	0	0	0	6
44	BATES, Malury	0-0	0-0	0-0	0	0	0	0	0	0	0	0	0	1
51	BLANARU, Bianca	0-0	0-0	0-2	0	- 1	- 1	2	0	0	- 1	0	0	4
	Team				2	2	4							
	Totals	25-53	2-9	8-15	8	26	34	12	60	16	14	5	5	200

Rebounds

Officials: Dee Kantner, Bryan Enterline and Gina Cross Technical fouls: Georgia Tech-None. Georgia-None. Attendance: 4290

Score by periods	1st	2nd	3rd	4th	Total
Georgia Tech	15	14	7	17	53
Georgia	18	8	20	14	60

Last FG - GT 4th-00:45, UGA 4th-02:18. Largest lead - GT by 5 2nd-01:54, UGA by 12 4th-09:53. GT led for 15:50. UGA led for 21:42. Game was tied for

Score tied - 5 times. Lead changed - 13 times.

Game: 19-64 29.7% 3-9 33.3% 12-14 85.7%

Georgia Tech Charleston Southern

51

78

Dec. 19, 2017 | McCamish Pavilion (Atlanta, Ga.)

Official Basketball Box Score -- Game Totals -- Final Statistics Charleston Southern vs Georgia Tech

12/19/17 7:00 pm at Atlanta, Ga. (McCamish Pavilion)

Charleston Southern 51 • 4-6

			Total	3-Ptr		Re	boun	ds							
**	Player		FG-FGA	FG-FGA	FT-FTA	Off	Def	Tot	PF	TP	Α	TO	Blk	Stl	Min
23	DUMORNE, Weknyne	f	3-6	0-0	0-1	2	2	4	2	6	1	4	0	2	23
33	CASSELL, Lexii	f	1-3	0-0	1-2	1	- 1	2	3	3	3	4	- 1	0	27
12	WEBSTER, Anna	g	0-2	0-2	0-0	1	3	4	0	0	1	2	0	0	27
20	BURNS, Rachel	g	4-7	3-4	0-0	1	2	3	3	11	1	0	0	1	28
30	NELMS, Njeri	g	6-13	2-6	0-0	2	3	5	3	14	4	6	0	0	32
14	WILBANKS, Shelby		5-11	0-0	0-0	1	- 1	2	2	10	0	1	0	1	29
21	DOBSON, Shauntavia		2-6	2-5	1-2	0	- 1	- 1	0	7	1	3	0	0	28
25	STEEDE, Tierra		0-0	0-0	0-0	0	3	3	0	0	0	7	0	0	6
	Team					2	- 1	3				5			
	Totals		21-48	7-17	2-5	10	17	27	13	51	11	32	1	4	200
	1st - FG %: 3-9 33.3% 2nd: 3FG %: 2-5 40.0% FT %: 0-0 0.0%	7-14 1-4 0-0	50.0% 25.0% 0.0%	3rd: 6-14 2-4 1-2	42.9% 50.0% 50.0%	4th	5-11 2-4 1-3		15.5% 50.0% 13.3%	Gam	e: 21- 7- 2-	17	43.8% 41.2% 40.0%		Deadball Rebounds

Georgia Tech 78 • 10-2

**	Player		FG-FGA	FG-FGA	FT-FTA	Off	Def	Tot	PF	TP	Α	то	Blk	Stl	Min
11	Elo Edeferioka	f	7-10	0-0	3-3	4	2	6	1	17	2	1	0	0	22
13	Lorela Cubaj	f	1-6	0-1	0-0	3	3	6	2	2	2	- 1	0	5	21
24	Chanin Scott	g	7-10	0-1	3-4	4	0	4	1	17	0	1	0	- 1	21
33	Francesca Pan	g	2-12	1-9	2-2	0	2	2	2	7	- 1	- 1	0	0	24
41	Kierra Fletcher	g	6-8	0-0	2-2	3	2	5	2	14	2	3	0	- 1	26
00	Imani Tilford		0-5	0-0	2-2	0	- 1	1	0	2	3	- 1	0	4	18
01	Kaylan Pugh		1-8	0-1	3-4	3	2	5	2	5	- 1	2	0	5	18
03	Taja Cummings		0-0	0-0	0-0	0	0	0	0	0	- 1	0	0	0	7
12	Breanna Brown		0-2	0-0	0-0	2	2	4	1	0	3	3	- 1	0	17
21	Zaire O'Neil		3-5	0-0	5-6	4	3	7	0	11	0	2	2	0	14
44	Martine Fortune		0-0	0-0	0-0	0	1	1	0	0	0	0	0	0	2
55	Antonia Peresson		1-6	1-6	0-0	0	0	0	0	3	- 1	0	0	0	10
	Team					1	1	2							
	Totals		28-72	2-18	20-23	24	19	43	11	78	16	15	3	16	200
1	1st - FG %: 9-22 40.9% 3FG %: 1-7 14.3%	2nd: 6-15 0-4	40.0% 0.0%	3rd: 7-20 0-3	35.0% 0.0%	4th	6-15		10.0% 25.0%	Gam	e: 28-		38.9%		Deadball
	FT %: 4-4 100.0%	4-4	100.0%	10-12			2-3		6.7%		20-		87.0%	,	Rebounds 3

Officials: Dee Kantner, Metta Roberts, Tommi Paris Technical fouls: Charleston Southern-TEAM. Georgia Tech-None

Score by periods	1st	2nd	3rd	4th	Total
Charleston Southern	8	15	15	13	51
Georgia Tech	23	16	24	15	78

Last FG - CSU 4th-01:09, GT 4th-00:23. Largest lead - CSU None, GT by 29 4th-07:46.

88



74

2017-18 BOX SCORES

Georgia Tech 63 Southern Miss 44 Dec. 21, 2017 | McCamish Pavilion (Atlanta, Ga.) Official Basketball Box Score – Game Totals – Final Statistics Southern Miss vs Georgia Tech 12/21/17 12:00 pm at Atlanta, Ga. (McCamish Pavilion) Southern Miss 44 • 7-5 Plaver FG-FGA FG-FGA FT-FTA Off Def Tot PF Off Def Tot PF TP A TO BIK Stl Min
1 3 4 4 13 0 5 0 4 3 2
0 1 1 0 2 0 2 1 0 15
0 3 3 2 6 0 2 1 1 1 3 6
0 3 3 3 2 6 0 2 1 0 0 3 3
0 0 0 1 3 2 1 0 0 0 3
0 0 0 1 3 2 1 0 0 0 3
0 0 0 0 1 3 2 1 0 0 0 3
0 0 0 0 2 8 0 1 0 0 4
0 0 0 0 2 8 0 1 0 0 4
1 1 2 1 4 0 2 0 0 11
1 2 0 2 KING, Jayla MAYZE, Alarie LANDING, Amber HAILES, Shonte 6-12 1-4 3-6 1-5 1-1 0-0 0-0 0-1 0-0 0-0 0-0 0-0 1-6 1-4 0-1 0-0 1-4 0-0 22 02 BROWN, Megan KENNEDY, Allie 0-0 FELTON Kyle 0-0 BROWN, Molly GAVIN, Kennedy LOTT, Hanah 3-4 0-1 1-3 0-0 2-2 0-0 1-2 0-0 0-0 0-0 0-0 LEAPHART, Respect Team Totals 19-50 5-10 1-3 4 16 20 19 1st - FG %: 7-14 50.0% 3FG %: 1-3 33.3% FT %: 0-0 0.0% Georgia Tech 63 • 11-2 3-Ptr Total Rebounds TP A TO Blk Stl Min FG-FGA FG-FGA FT-FTA Off Def Tot PF Elo Edeferioka 5-6 0-0 11 Elo Edeferioka13 Lorela Cubaj 24 Chanin Scott 33 Francesca Pan 2-12 4-7 2-6 0-2 0-1 Kierra Fletcher Imani Tilford Kaylan Pugh Taja Cummings Breanna Brown Zaire O'Neil 0-2 4-6 Martine Fortune Antonia Peresson Team 23-51 4-11 13-19 10 26 36 9 63 17 17 5

Officials: Edward Sidiasky, Thomas Danaher, Marc Merritt Technical fouls: Southern Miss-None. Georgia Tech-None. Attendance: 823

Score by periods	1st	2nd	3rd	4th	Total
Southern Miss	15	10	4	15	44
Georgia Tech	21	11	16	15	63

 1st - FG %:
 8-14
 57.1%
 2nd:
 4-13
 30.8%
 3rd:
 6-12
 50.0%

 3FG %:
 1-2
 50.0%
 0-3
 0.0%
 1-1
 100.0%

 FT %:
 4-4
 100.0%
 3-6
 50.0%
 3-5
 60.0%

Last FG - USM 4th-01:00, GT 4th-02:04. Largest lead - USM by 2 1st-09:33, GT by 24 4th-02:04. USM led for 01:15. GT led for 36:47. Game was tied for 01:18

Off 2nd Fast T/O Chance Break 12 2 4 16 14 6

4th: 5-12 41.7% 2-5 40.0% 3-4 75.0%

Score tied - 1 time. Lead changed - 1 time.

No. 3/4 Louisville

Georgia Tech

Dec. 28, 2017 | McCamish Pavilion (Atlanta, Ga.)

Official Basketball Box Score -- Game Totals -- Final Statistics No. 3 Louisville vs Georgia Tech 12/28/17 7:00 pm at Atlanta, Ga. (McCamish Pavilion)

No. 3	Louis	ville 7	4 • 15-0	1-0	ACC

			Total	3-Ptr		Re	boun	ds							
00	Player		FG-FGA	FG-FGA	FT-FTA	Off	Def	Tot	PF	TP	Α	TO	Blk	Stl	Min
02	HINES-ALLEN, Myisha	f	6-16	0-1	0-0	2	7	9	3	12	- 1	2	0	2	33
03	FUEHRING, Sam	f	3-4	0-0	1-2	2	2	4	3	7	0	2	2	1	26
11	CARTER, Arica	g	2-5	1-2	0-0	3	3	6	3	5	4	2	0	2	40
23	JONES, Jazmine	g	4-8	0-0	2-3	1	4	5	4	10	2	3	1	1	33
25	DURR, Asia	g	15-25	4-8	4-5	0	3	3	1	38	- 1	2	1	0	37
01	EVANS, Dana		0-2	0-0	0-0	0	0	0	0	0	2	4	0	1	10
21	SHOOK, Kylee		0-1	0-1	0-0	0	5	5	3	0	0	0	2	0	13
33	DUNHAM, Bionca		0-0	0-0	2-2	0	3	3	1	2	0	- 1	0	0	8
	Team					1	1	2				_1			
	Totals	П	30-61	5-12	9-12	9	28	37	18	74	10	17	6	7	200

5-16 0-3 2-4

Georgia Tech 71 • 11-3, 0-1 ACC

			lotai	. 3-Ptr		. He	boun	as							
00	Player		FG-FGA	FG-FGA	FT-FTA	Off	Def	Tot	PF	TP	Α	TO	Blk	Stl	Min
11	Elo Edeferioka	f	4-10	0-0	1-1	- 1	6	7	2	9	1	3	0	0	35
13	Lorela Cubaj	f	1-2	0-0	0-0	0	2	2	1	2	0	- 1	0	0	13
24	Chanin Scott	g	0-1	0-0	0-0	0	- 1	- 1	1	0	0	0	0	0	8
33	Francesca Pan	g	4-12	3-5	4-4	0	0	0	3	15	0	4	2	2	34
41	Kierra Fletcher	g	4-10	0-0	1-2	1	6	7	2	9	1	2	0	1	36
00	Imani Tilford		2-4	0-0	0-0	0	0	0	4	4	1	- 1	0	1	15
01	Kaylan Pugh		6-13	0-1	5-7	2	3	5	3	17	4	- 1	0	2	28
12	Breanna Brown		0-0	0-0	0-0	0	0	0	0	0	0	0	0	0	1
21	Zaire O'Neil		7-14	0-0	1-3	5	4	9	3	15	1	0	0	0	30
	Team					3	2	5							
	Totals		28-66	3-6	12-17	12	24	36	19	71	8	12	2	6	200
1:	st - FG %: 8-16 50.0% 3FG %: 2-3 66.7% FT %: 2-2 100.0%	2nd: 5-18 0-2 4-7	27.8% 0.0% 57.1%	3rd: 8-15 0-0 6-8	53.3% 0.0% 75.0%	4th	1-1 0-0	10	41.2% 00.0% 0.0%	Game	28- 3- 12-	6	42.4% 50.0% 70.6%		Deadball Rebounds

Officials: Eric Brewton, Bryan Brunette, Dawn Marsh Technical fouls: No. 3 Louisville-None. Georgia Tech-None. Attendance: 1473

Score by periods	1st	2nd	3rd	4th	Total		In	
No. 3 Louisville	13	33	16	12	74	Points	Paint	
Georgia Tech	20	14	22	15	71	UL GT	32 40	

Last FG - UL 4th-00:02, GT 4th-00:05. Largest lead - UL by 12 2nd-00:39, GT by 9 1st-01:25. UL led for 29:44, GT led for 08:52. Game was tied for 01:24.

Off 2nd Fast T/O Chance Break 7 5 10 10 14 6

Georgia Tech Clemson

66 33

Syracuse Georgia Tech

Jan. 4, 2018 | Carrier Dome (Syracuse, N.Y.)

Official Basketball Box Score -- Game Totals -- Final Statistics Georgia Tech vs Syracuse 1/4/18 7 p.m. at Carrier Dome

Georgia Tech 77 • 12-4, 1-2

			rotai	3-Ptr		He	boun	as							
**	Player		FG-FGA	FG-FGA	FT-FTA	Off	Def	Tot	PF	TP	Α	TO	Blk	Stl	Min
24	Chanin Scott	f	1-3	0-0	0-0	0	0	0	3	2	1	2	0	0	14
33	Francesca Pan	f	7-15	5-11	7-10	1	- 1	2	4	26	3	5	0	0	37
41	Kierra Fletcher	f	1-2	0-0	1-2	2	0	2	5	3	2	3	0	2	28
11	Elo Edeferioka	g	4-6	0-0	0-2	0	7	7	1	8	1	0	- 1	0	24
13	Lorela Cubaj	g	0-2	0-0	0-0	1	2	3	4	0	2	3	- 1	4	14
00	Imani Tilford		2-4	0-0	2-4	2	0	2	5	6	4	0	0	2	16
01	Kaylan Pugh		1-5	0-0	0-0	0	- 1	- 1	- 1	2	- 1	- 1	0	- 1	22
12	Breanna Brown		0-1	0-0	0-0	0	0	0	0	0	0	0	0	0	2
21	Zaire O'Neil		9-12	0-0	6-9	7	4	11	3	24	1	3	1	- 1	24
55	Antonia Peresson		2-4	2-4	0-0	0	- 1	- 1	- 1	6	1	0	0	0	19
	Team					0	1	- 1				2			
	Totals		27-54	7-15	16-27	13	17	30	27	77	16	19	3	10	200
11	st - FG %: 8-19 42.1% 3FG %: 2-5 40.0% FT %: 3-3 100.0%	2nd: 6-14 1-4 4-8	42.9% 25.0% 50.0%	3rd: 8-12 3-3 3-6	66.7% 100.0% 50.0%	4th	: 5-9 1-3 6-10		55.6% 33.3% 50.0%	Gam	ie: 27- 7- 16-	15	50.0% 46.7% 59.3%		Deadball Rebounds 8

Syracuse 88 • 13-3 1-2

			Total	3-Ptr		Rel	boun	ds							
**	Player		FG-FGA	FG-FGA	FT-FTA	Off	Def	Tot	PF	TP	Α	TO	Blk	Stl	Min
22	Amaya Finklea-Guity	f	2-4	0-0	0-0	2	3	5	5	4	0	0	2	0	15
32	Miranda Drummond	f	4-7	3-6	2-2	1	- 1	2	- 1	13	0	2	0	- 1	31
45	Digna Strautmane	С	2-6	0-2	0-0	0	4	4	5	4	- 1	0	3	- 1	24
04	Tiana Mangakahia	g	12-23	0-3	20-21	1	0	- 1	1	44	8	8	0	- 1	34
11	Gabrielle Cooper	g	4-7	1-3	2-4	1	4	5	3	11	1	3	0	2	38
01	Raven Fox		0-1	0-0	1-1	3	2	5	1	1	- 1	2	0	- 1	22
02	Chelayne Bailey		0-0	0-0	0-0	0	0	0	1	0	1	- 1	0	0	4
23	Isis Young		0-4	0-2	3-4	0	0	0	2	3	0	0	0	0	17
44	Jasmine Nwajei		3-4	2-2	0-0	0	2	2	0	8	0	0	1	0	15
	Team					5	1	6				2			
	Totals		27-56	6-18	28-32	13	17	30	19	88	12	18	6	6	200
1	st - FG %: 6-13 48.2% 2nd 3FG %: 2-7 28.6% FT %: 4-4 100.0%	1: 9-20 2-3 2-3	45.0% 66.7% 66.7%	3rd: 7-12 2-5 8-8	58.3% 40.0% 100.0%	4th:	5-11 0-3 14-1		15.5% 0.0% 12.4%	Gam	e: 27- 6- 28-	18	48.2% 33.3% 87.5%		Deadball lebounds 3

Officials: Karen Preato, Angelica Suffren, Robert Enterline Technical fouls: Georgia Tech-TEAM. Syracuse-Tiana Mangakahia Attendance: 1231

Score by periods	1st	2nd	3rd	4th	Total		In	Off	2nd
Georgia Tech	21	17	22	17	77	Points	Paint	T/O	Chance
Syracuse	18	22	24	24	88	GT SU	38 38	20 21	11

Last FG - GT 4th-03:15, SU 4th-01:36. Largest lead - GT by 11 1st-03:12, SU by 11 4th-00:04 GT led for 10:13. SU led for 27:13. Game was tied for

Score tied - 4 times. Lead changed - 1 time

Dec. 31, 2017 | McCamish Pavilion (Atlanta, Ga.)

Official Basketball Box Score -- Game Totals -- Final Statistics Clemson vs Georgia Tech 12/31/17 2:00 pm at Atlanta, Ga. (McCamish Pavilion) Clemson 33 • 10-4, 0-1 ACC

			Total	3-Ptr		Ret	ooun	ds							
**	Player			FG-FGA	FT-FTA			Tot	PF	TP	Α	то	Blk	StI	Mir
24	Ivy Atkism	f	1-4	0-0	0-0	1	3	4	0	2	0	0	0	0	19
44	Kobi Thornton	f	5-12	0-0	0-2	3	2	5	4	10	0	2	2	0	25
01	Destiny Thomas	g	0-0	0-0	0-0	0	1	- 1	1	0	1	2	0	- 1	27
05	Danielle Edwards	g	3-14	1-3	2-4	1	1	2	2	9	3	- 1	- 1	0	32
12	Aliyah Collier	g	1-3	0-0	2-2	1	3	4	4	4	2	- 1	1	4	17
02	Jenise Strover		0-1	0-0	0-0	0	0	0	0	0	0	0	0	0	2
10	Fran. Tagliapietra		0-7	0-2	0-0	0	0	0	3	0	0	0	0	0	18
20	Sirah Diarra		0-0	0-0	0-0	0	0	0	0	0	0	0	0	0	4
22	Keniece Purvis		0-1	0-0	0-0	0	0	0	1	0	0	0	0	0	2
32	Chyna Cotton		0-3	0-0	1-4	0	1	1	1	1	0	2	1	0	7
33	Alexis Carter		2-6	0-0	0-3	0	3	3	0	4	1	2	0	0	27
55	Tylar Bennett		1-2	0-0	1-4	3	6	9	1	3	0	3	2	0	20
	Team					2	1	3				_ 1			
	Totals		13-53	1-5	6-19	11	21	32	17	33	7	14	7	5	200
1	st - FG %: 4-13 30.8% 3FG %: 1-3 33.3% FT %: 0-2 0.0%	2nd: 1-14 0-2 1-2	7.1% 0.0% 50.0%	3rd: 6-16 0-0 2-5	37.5% 0.0% 40.0%	4th:	2-10 0-0 3-10		20.0% 0.0% 30.0%	Game	13- 1- 6-1	-5	24.5% 20.0% 31.6%		Deadba Reboun 7

Georgia Tech 66 • 12-3, 1-1 ACC

**	Player		FG-FGA	FG-FGA	FT-FTA	Off	Def	Tot	PF	TP	Α	TO	Blk	Stl	Min
11	Elo Edeferioka	f	3-6	0-0	4-4	0	4	4	2	10	0	2	0	0	23
13	Lorela Cubaj	f	3-6	0-0	1-1	0	2	2	3	7	3	- 1	0	0	22
24	Chanin Scott	g	2-8	0-1	3-4	3	6	9	2	7	0	2	3	2	24
33	Francesca Pan	g	2-6	2-3	4-4	0	0	0	1	10	- 1	2	1	0	25
41	Kierra Fletcher	g	5-5	0-0	3-3	0	6	6	0	13	3	1	1	3	23
00	Imani Tilford		1-2	0-0	1-2	0	0	0	2	3	- 1	- 1	0	0	19
01	Kaylan Pugh		1-3	0-0	0-0	0	2	2	2	2	3	- 1	0	0	12
03	Taja Cummings		0-0	0-0	0-0	0	0	0	1	0	0	- 1	0	0	2
12	Breanna Brown		2-3	0-0	1-2	0	5	5	1	5	0	0	3	1	13
21	Zaire O'Neil		3-5	0-0	0-0	2	6	8	2	6	2	- 1	- 1	0	20
44	Martine Fortune		0-1	0-0	0-0	0	0	0	1	0	0	0	0	0	2
55	Antonia Peresson		1-3	1-3	0-0	0	0	0	0	3	- 1	0	0	1	15
	Team					1	2	3							
	Totals		23-48	3-7	17-20	6	33	39	17	66	14	12	9	7	200
1	st - FG %: 6-14 42.9% 3FG %: 1-2 50.0% FT %: 0-0 0.0%	2nd: 6-10 1-2 7-8	60.0% 50.0% 87.5%	3rd: 6-12 1-3 7-7	50.0% 33.3% 100.0%	4th	5-12 0-0 3-5		11.7% 0.0% 30.0%	Gam	e: 23- 3- 17-	7	47.9% 42.9% 85.0%		Deadball Rebounds 1,2

Rebounds

Total 3-Ptr

Officials: Mark Hardcastle, Pualani Spurlock, Timothy Bryant Technical fouls: Clemson-None. Georgia Tech-None. Attendance: 1191

Clemson 9 3 14 7 33	Score by periods	1st	2nd	3rd	4th	Total
40 00 00 40 66	Clemson	9	3	14	7	33
Georgia Fech 13 20 20 13 66	Georgia Tech	13	20	20	13	66

Score tied - 1 time. Lead changed - 0 times

In Off 2nd Fast
Paint T/O Chance Break Bench
14 6 5 8 8
34 17 8 16 19



No. 2 Notre Dame 77 54 Georgia Tech Jan. 7, 2018 | McCamish Pavilion (Atlanta, Ga.) Official Basketball Box Score -- Game Totals -- Final Statistics Notre Dame vs Georgia Tech 1/7/18 2:00 pm at Atlanta, Ga. (McCamish Pavilion) Notre Dame 77 • 15-1, 4-0 ACC 3-Ptr FG-FGA FG-FGA FT-FTA Off Def Tot PF TP A TO Blk Stl Min ## Player Jessica Shepard Kathryn Westbeld 0-0 2-2 0-0 0-0 12 3-5 2-7 0-0 0-2 Marina Mabrey 0-0 3-5 0-0 4-5 2-3 0-0 1 3 4 0 3 3 0 1 1 4 0 0 4 5 0 2 2 2 0 2 0 0 1 0 31 37 4 Jackie Young 5-6 25 2 2 0 2 0 0 0 1 0 0 0 0 0 0 10 4 0 1 0 4 2 1 0 0 0 0 1 0 0 10-19 0-0 Arike Ogunbowale Kaitlin Cole 0 0 0 0 5 5 0 3 3 0 1 1 0 3 0 Nicole Benz 0-0 0-0 0-0 Kristina Nelson Danielle Patterson 5-6 2-2 0-0 0-0 0-0 0-0 40 Maureen Butler 0-0 0-0 0-0 2 32 17 33-53 3-7 8-10 77 23 21 4 10 200 1st - FG %: 10-13 76.9% 3FG %: 2-3 66.7% FT %: 2-2 100.0% Georgia Tech 54 • 12-5, 1-3 ACC 3-Ptr Total Player Elo Edeferioka FG-FGA FG-FGA FT-FTA Off Def Tot PF TP A TO Blk 0 3 0 1 25 0 0 0 1 19 5 2 7 0 6 0 1 1 1 0 0 0 0 1 2 0 2 2 1 12 3 4 7 2 7 0 2 2 2 3 2 1 3 1 17 2 2 4 3 2 13 Lorela Cubai 0-1 0-0 0-0 Chanin Scott Francesca Pan 0-0 0-0 3-7 0-1 0-0 0-0 3-4 3-6 Kierra Fletcher 2-10 3 4 7 2 0 2 2 2 2 1 3 1 1 2 2 4 3 0 1 1 4 0 0 0 0 Imani Tilford Kaylan Pugh 0-1 0-0 0-0 3-4 7-9 0-0 0-5 0 2 0 3 23 18 5-8 1-3 1 2 1 1 3 12 Breanna Brown 0-0 0-1 3 0 2 0 0 19 2 0 0 0 0 6 Zaire O'Neil 55 Antonia Peresson 0-1 2-3 1 1 2 54 6 22 16-52 3-10 19-28 2 13 200 1st - FG %: 4-14 28.6% 3FG %: 1-5 20.0% FT %: 2-2 100.0% 2nd: 1-11 9.1% 0-1 0.0% 5-7 71.4% 3rd: 4-12 33.3% 0-0 0.0% 8-13 61.5% Officials: Joseph Vaszily, Kevin Dillard, Talisa Green Technical fouls: Notre Dame-None. Georgia Tech-None. Attendance: 2024
 1st
 2nd
 3rd
 4th
 Total

 24
 24
 14
 15
 77

 11
 7
 16
 20
 54
 Score by periods Georgia Tech Last FG - ND 4th-00:58, GT 4th-01:28. Largest lead - ND by 30 2nd-00:25, GT None. ND led for 39:06. GT led for 00:00. Game was tied for 00:54. Score tied - 0 times. Lead changed - 0 times

NC State 56 43 Georgia Tech Jan. 10, 2018 | Reynolds Coliseum (Raleigh, N.C.) Official Basketball Box Score -- Game Totals -- Final Statistics Georgia Tech vs NC State 1/10/18 7:02 p.m. at Reynolds Coliseum (Raleigh, N.C.) Georgia Tech 43 • 12-6, 1-4 Rebounds Total FG-FGA FG-FGA FT-FTA Off Def Tot PF TP A TO Blk Stl
2-9 0-0 2-2 3 4 7 4 6 1 3 1 1
0-4 0-0 0-0 0 3 3 2 0 1 0 1 1 11 Elo Edeferioka13 Lorela Cubaj 24 Chanin Scott 33 Francesca Pan 41 Kierra Fletcher 0-5 2-11 4-8 0-0 0-0 1-2 0-0 0-0 27 37 0-0 0-0 Imani Tilford Kaylan Pugh 0-0 0-0 3-6 0-0 0-0 0-0 0-0 12 Breanna Brown 0-0 8-10 21 Zaire O'Neil 55 Antonia Peresson Team Totals 6-10 12 24 36 17 18-53 1-7 43 8 16 6 4 200 1st - FG %: 3-15 20.0% 2nd: 5-12 3FG %: 0-1 0.0% 1-4 FT %: 3-6 50.0% 0-0 NC State 56 • 13-5, 2-3 Total 3-Ptr Rebounds FG-FGA FG-FGA FT-FTA Off Def Tot PF 01 Aislinn Konig 02 Kaila Ealey 4-11 3-6 3-9 1-2 0 11 4 1 0 1 9 3 3 0 0 0-0 2-3 Chelsea Nelson 4-10 2-2 11 14 11 Kiara Leslie 32 Akela Maize 5-16 4-7 0-1 1-3 2-6 0-0 0-1 0-0 2-2 0-1 0-0 1-2 os Kai Crutchfield
DD Rogers
Erika Cassell 0-3 0-0 0-0 Kayla Jones Nae Nae Cole 0-3 0-2 0-0 0-0 0-0 Armani Hawkins 0-4 0-2 2 200 21-63 7-22 7-10 18 25 43 12 3rd: 9-14 64.3% 2-2 100.0% 3-3 100.0% Officials: Eric Brewton, Edward Sidlasky, Tom Hallead Technical fouls: Georgia Tech-None. NC State-None. Attendance: 2421
Fouled Out: NCSU: #32 Maize, A. @ 2:16 in 4th quarter

Pittsburgh Georgia Tech Jan. 14, 2018 | Petersen Center (Pittsburgh, Pa.)

68 62

NC State

Off 2nd Fast T/O Chance Break 11 9 2 10 13 6

79

67

Score tied - 0 times. Lead changed - 4 times

Jan. 21, 2018 | McCamish Pavilion (Atlanta, Ga.)

| 1st | 2nd | 3rd | 4th | Total | 9 | 11 | 14 | 9 | 43 | 10 | 11 | 23 | 12 | 56 |

Official Basketball Box Score -- Game Totals -- Final Statistics 01/14/18 2:00 PM at Petersen Events Center (Pittsbugh, Pa.)

Total 3-Ptr

Georgia Tech 62 • (12-7, 1-5 ACC)

**	Player		FG-FGA	FG-FGA	FT-FTA	Off	Def	Tot	PF	TP	Α	то	Blk	StI	Min
11	Elo Edeferioka	f	1-4	0-0	7-7	6	2	8	3	9	1	2	0	0	15
21	Zaire O'Neil	f	3-5	0-0	0-2	3	1	4	5	6	2	- 1	0	0	18
00	Imani Tilford	g	3-11	0-1	2-2	1	2	3	2	8	3	3	0	4	34
33	Francesca Pan	g	4-14	2-10	1-4	2	- 1	3	4	11	3	3	2	3	37
41	Kierra Fletcher	g	3-12	0-0	0-0	2	7	9	4	6	1	1	0	- 1	33
01	Kaylan Pugh		2-5	0-0	2-2	0	0	0	0	6	0	3	0	- 1	10
12	Breanna Brown		0-2	0-0	0-0	2	0	2	0	0	1	2	0	0	5
13	Lorela Cubaj		1-6	0-1	0-2	2	4	6	2	2	0	1	2	0	17
24	Chanin Scott		5-7	0-1	4-6	3	2	5	3	14	1	0	0	- 1	25
55	Antonia Peresson		0-1	0-1	0-0	0	0	0	1	0	0	- 1	0	0	6
	Team					4	2	6							
	Totals		22-67	2-14	16-25	25	21	46	24	62	12	17	4	10	200
1:	st - FG %: 7-16 43.8% 3FG %: 0-4 0.0% FT %: 4-4 100.0%	2nd: 2-17 0-4 2-3	11.8% 0.0% 66.7%	3rd: 5-16 0-2 0-2	31.3% 0.0% 0.0%	4th	2-4 10-1		44.4% 50.0% 62.5%	Game	22- 2- 16-	14	32.8% 14.3% 64.0%		Deadball lebounds 5

Rebounds

Pitt 68 • (9-9,	1-4 ACC)
-----------------	----------

			lotai	3-Ptr		. He	boun	as .							
**	Player		FG-FGA	FG-FGA	FT-FTA	Off	Def	Tot	PF	TP	Α	TO	Blk	StI	Min
12	Yacine Diop	f	5-15	1-3	8-10	3	7	10	3	19	2	5	2	1	38
13	Kyla Nelson	f	2-6	2-4	1-2	0	0	0	5	7	3	4	0	0	36
32	Kalista Walters	С	2-5	0-0	0-0	2	5	7	5	4	3	3	4	4	33
03	Jasmine Whitney	g	2-6	0-1	3-4	0	5	5	0	7	5	2	2	- 1	40
05	Kauai Bradley	g	1-3	0-2	0-0	0	1	1	2	2	1	2	0	0	13
20	Pika Rodriguez		0-0	0-0	0-0	0	0	0	0	0	1	0	0	0	1
22	Jaala Henry		0-0	0-0	0-0	0	0	0	3	0	0	- 1	0	1	6
23	Alayna Gribble		9-12	7-10	4-6	1	2	3	2	29	1	- 1	0	0	33
	Team					0	4	4				2			
	Totals		21-47	10-20	16-22	6	24	30	20	68	16	20	8	7	200
1	st - FG %: 6-15 40.0% 3FG %: 2-4 50.0% FT %: 0-0 0.0%	2nd: 7-13 4-7 2-2	53.8% 57.1% 100.0%	3rd: 7-15 3-6 0-0	46.7% 50.0% 0.0%	4th	1-4 1-3 14-2	3	25.0% 33.3% 70.0%	Game	: 21- 10- 16-	20	44.7% 50.0% 72.7%		Deadball lebounds 5

Officials: Denise Brooks (R), Angela Lewis, Jeffrey Smith Technical fouls: Georgia Tech-None. Pitt-None. Attendance: 812

Score by periods	1st	2nd	3rd	4th	Total		In	Off	2nd	Fast	
Georgia Tech	18	6	10	28	62	Points	Paint	T/O	Chance	Break	Bench
Pitt	14	20	17	17	68	GT UP	32 14	18 23	23 7	8	22 29
Last FG - GT 4th-01:36, UP 4th-08:01. Largest lead - GT by 6 1st-07:51, UP by					0 times. jed - 1 time						

Last FG - GT 4th-01:36, UP 4th-08:01. Largest lead - GT by 6 1st-07:51, UP by 17 3rd-00:05 GT led for 10:52. UP led for 28:35. Game was tied for

Georgia Tech Wake Forest Official Basketball Box Score -- Game Totals -- Final Statistics

Last FG - GT 4th-02:32, ST 4th-00:35. Largest lead - GT by 8 2nd-05:20, ST by 14 3rd-02:10. GT led for 14:12. ST led for 24:24. Game was tied for 01:18

Score by periods

Wake Forest vs Georgia Tech
1/21/18 2:00 pm at Atlanta, Ga. (McCamish Pavilion) Wake Forest 67 • 10-10, 2-5 ACC Rebounds

**	Player	FG-FGA	FG-FGA	FT-FTA	Off	Def	Tot	PF	TP	Α	то	Blk	Stl	Min
41	Elisa Penna f	8-18	3-11	3-5	0	2	2	2	22	2	3	0	2	34
44	Ona Udoh f	1-2	0-0	0-0	2	4	6	2	2	- 1	0	0	0	20
02	Amber Campbell g	3-5	0-0	3-4	2	- 1	3	4	9	1	- 1	0	1	32
14	Alex Sharp g	3-8	0-0	1-1	5	3	8	5	7	2	5	0	1	28
25	Ariel Stephenson g	0-5	0-2	0-0	1	0	- 1	2	0	0	4	1	0	13
00	Maya Banks	1-2	0-0	0-0	1	2	3	1	2	0	- 1	1	1	7
05	Gina Conti	0-3	0-0	0-0	0	0	0	0	0	2	4	0	2	20
11	Ivana Raca	4-7	1-2	3-3	1	- 1	2	1	12	2	0	0	0	15
15	Kortni Simmons	1-3	0-1	1-2	1	- 1	2	3	3	3	2	0	0	14
21	Raegyn Branch	3-7	2-4	2-4	0	0	0	4	10	0	- 1	0	0	17
	Team				0	3	3				- 1			
	Totals	24-60	6-20	13-19	13	17	30	24	67	13	22	2	7	200

1st - FG %: 3-13 23.1% 2nd: 7-13 53.8% 3FG %: 1-2 50.0% 2-4 50.0% FT %: 2-4 50.0% 3-3 100.0% 3rd: 6-13 46.2% 1-5 20.0% 2-2 100.0% 4th: 8-21 38.1% 2-9 22.2% 6-10 60.0% 24-60 40.0% 6-20 30.0% 13-19 68.4%

Gec	orgia Tech /9 • 13-7, 2-5 ACC
**	Player
	Fig. F. La Cartalan

			· I Otal	. 0-1 11		110	Douii	us							
**	Player		FG-FGA	FG-FGA	FT-FTA	Off	Def	Tot	PF	TP	Α	TO	Blk	Stl	Min
11	Elo Edeferioka	f	2-6	0-0	7-10	2	5	7	3	11	2	5	2	1	33
13	Lorela Cubaj	f	0-1	0-0	0-0	0	2	2	1	0	0	0	0	0	5
24	Chanin Scott	g	1-3	0-0	2-4	2	- 1	3	1	4	0	1	0	0	11
33	Francesca Pan	g	5-11	2-7	1-2	2	- 1	3	1	13	3	2	0	- 1	35
41	Kierra Fletcher	g	1-2	0-0	9-10	0	4	4	3	11	2	1	0	3	23
00	Imani Tilford		1-3	0-0	0-0	4	- 1	5	2	2	2	1	0	4	18
01	Kaylan Pugh		2-5	0-0	4-4	1	2	3	3	8	2	3	0	1	17
12	Breanna Brown		0-0	0-0	0-0	0	0	0	1	0	1	1	0	0	3
21	Zaire O'Neil		9-13	0-0	0-3	3	4	7	3	18	5	5	1	2	35
55	Antonia Peresson		4-11	4-10	0-0	0	2	2	3	12	0	1	0	1	20
	Team					2	- 1	3							
	Totals		25-55	6-17	23-33	16	23	39	21	79	17	20	3	13	200
		15	53.3% 50.0%	3rd: 3-12 0-5	25.0% 0.0%	4th	6-13		46.2% 20.0%	Game	: 25-		45.5% 35.3%		Deadball lebounds
		-2	50.0%	3-7	42.9%		17-2		77.3%		23-		69.7%	-	6.1

Officials: Billy Smith, Luis Gonzalez, Tiara Cruse Technical fouls: Wake Forest-Ariel Stephenson. Georgia Tech-Francesca Pan. Attendance: 1597

Score by periods	1st	2nd	3rd	4th	Total		In	Off	2nd	Fast	
Wake Forest	9	19	15	24	67	Points WF	Paint 24	T/O	Chance	Break	Benc
Georgia Tech	21	19	9	30	79	GT GT	30	19 21	15 16	11	27 40

Score tied - 1 time. Lead changed - 1 time.

60



2017-18 BOX SCORES

Virginia Tech 68 Georgia Tech 62 Jan. 25, 2018 | Cassell Colisem (Blacksburg, Va.) Official Basketball Box Score -- Game Totals -- Final Statistics Georgia Tech vs Virginia Tech 01/25/18 7:00 PM at Cassell Coliseum, Blacksburg, Va. Georgia Tech 62 • 13-8, 2-6 3-Ptr Total Rebounds ## Player FG-FGA FG-FGA FT-FTA Off Def Tot PF TP A TO Blk Stl Min 11 Elo Edeferioka 0-1 6 10 13 Lorela Cubaj 2 3 1 0 0 0 Chanin Scott 6-9 0-0 0-2 12 2-9 6-15 1-4 3-10 0-1 1-4 0-0 0-1 Francesca Pan Kierra Fletcher 2 0 2 5 0-0 2 0 1 0 0-3 1 3 2 0 0 0 0 0 2 2 1 8 3 0 0 0 0 Imani Tilford 0-0 2-5 0-0 1 0 0 1 0 1 2 3 5 Kaylan PughBreanna Brown 6-15 0-0 0-0 0-0 12 Zaire O'Neil 2 0 Antonia Peresson 4 0 23 25 1-5 28-75 5-15 48 17 62 9 9 200 1st - FG %: 5-15 33.3% 3FG %: 1-3 33.3% FT %: 1-2 50.0% 36.4% 0.0% 100.0% 52.9% 0.0% 50.0% Virginia Tech 68 • 14-7, 3-5 Total 3-Ptr Rehounds FG-FGA FG-FGA FT-FTA Off Def Tot PF TP A TO Blk Stl Min Plaver on Taylor Emery
Regan Magarity 2 0 2 5 7 12 3 23 1 12 8-15 5-14 2-5 0-4 5-6 2-3 1 1 1 1 2 3 1 1 Michelle Berry 0-2 2-4 0-0 0 2 n Rachel Camp 0-1 0-0 2 0 1 0 Alexis Jean 3-9 1-5 1-2 0 9 9 2 0 33 3-7 2-5 0-1 1 3 4 1 1 2 3 3 6 2 0 2 0 0 0 0 0 4 5 0 3 4-8 2-5 Aisha Sheppard 0-0 0 11 Kendyl Brooks 1 6 2 4 12 Chanette Hicks 2-12 0-0 3 3 26-69 8-29 8-11 17 3 5 12 68 11 12 5 200 3rd: 6-19 2-9 2-2 31.6% 22.2% 100.0% 50.0% 33.3% 71.4%

Officials: Joseph Vaszily, Mark Resch, Erika Harriman-Camarota Technical fouls: Georgia Tech-None. Virginia Tech-None. Attendance: 2179

Score by periods	1st	2nd	3rd	4th	Total
Georgia Tech	12	17	21	12	62
Virginia Tech	21	12	16	19	68

Last FG - GT 4th-00:18, VT 4th-04:28. Largest lead - GT by 5 3rd-01:59, VT by 11 2nd-09:03. GT led for 07:11. VT led for 30:46. Game was tied for 02:03

Score tied - 3 times. Lead changed - 4 times

77

59

Virginia 62 56 Georgia Tech Jan. 28. 2018 | McCamish Pavilion (Atlanta, Ga.)

Official Basketball Box Score -- Game Totals -- Final Statistics Virginia vs Georgia Tech 1/28/18 1:00 pm at Atlanta, Ga. (McCamish Pavilion)

Virginia 62 • 15-7 8-1 ACC

• • • •	ga oz , o	•													
			Total	3-Ptr		Rel	boun	ds							
**	Player		FG-FGA	FG-FGA	FT-FTA	Off	Def	Tot	PF	TP	Α	TO	Blk	Stl	Min
30	Felicia Aiyeotan	С	3-4	0-0	2-2	2	3	5	2	8	2	0	5	0	25
01	Brianna Tinsley	g	2-4	1-2	3-4	0	5	5	1	8	- 1	5	0	0	17
04	Dominique Toussaint	g	2-5	0-0	0-0	0	3	3	5	4	2	8	1	0	31
13	Jocelyn Willoughby	g	1-2	0-0	4-4	0	3	3	2	6	- 1	3	1	2	30
23	Aliyah Huland El	g	7-12	3-6	4-4	1	2	3	3	21	1	4	3	1	35
03	Lauren Moses		3-6	0-0	0-0	0	5	5	3	6	0	0	3	1	19
10	J'Kyra Brown		3-6	1-3	2-3	0	3	3	1	9	4	1	0	0	32
14	Lisa Jablonowski		0-2	0-1	0-2	1	4	5	0	0	- 1	3	0	0	11
	Team					1	3	4				2			
	Totals		21-41	5-12	15-19	5	31	36	17	62	12	26	13	4	200
11	st - FG %: 8-12 66.7% 2 3FG %: 1-1 100.0% FT %: 2-4 50.0%	nd: 2-10 0-2 2-2	20.0% 0.0% 100.0%	3rd: 5-12 1-6 4-5	41.7% 16.7% 80.0%	4th:	6-7 3-3 7-8	10	35.7% 00.0% 37.5%	Gam	e: 21- 5- 15-	12	51.2% 41.7% 78.9%	F	Deadball Rebounds 3,2

Georgia Tech 56 • 13-9, 2-7 ACC

	-		+												
			Total	3-Ptr			ooun	as							
**	Player		FG-FGA	FG-FGA	FT-FTA	Off	Def	Tot	PF	TP	Α	TO	Blk	Stl	Min
11	Elo Edeferioka	f	2-5	0-0	1-2	4	5	9	3	5	- 1	3	1	3	34
13	Lorela Cubaj	f	0-2	0-0	0-0	0	- 1	- 1	4	0	- 1	0	0	- 1	12
24	Chanin Scott	g	2-5	0-0	0-0	2	0	2	1	4	1	0	0	- 1	17
33	Francesca Pan	g	6-23	0-7	4-5	3	0	3	4	16	2	4	0	- 1	27
41	Kierra Fletcher	g	3-9	0-0	1-1	2	6	8	2	7	3	- 1	0	- 1	28
00	Imani Tilford		2-6	0-0	0-0	1	0	- 1	2	4	1	0	0	4	20
01	Kaylan Pugh		2-8	0-1	2-2	2	2	4	1	6	0	- 1	0	0	17
12	Breanna Brown		0-1	0-0	0-2	0	0	0	1	0	0	0	0	0	5
21	Zaire O'Neil		5-12	0-0	4-8	2	1	3	3	14	3	3	1	2	29
55	Antonia Peresson		0-1	0-1	0-0	0	0	0	2	0	1	0	0	0	- 11
	Team					4	0	4							
	Totals		22-72	0-9	12-20	20	15	35	23	56	13	12	2	13	200
1	st - FG %: 5-18 27.8% 3FG %: 0-2 0.0% FT %: 2-4 50.0%	2nd: 7-14 0-1 3-3	50.0% 0.0% 100.0%	3rd: 4-19 0-2 5-9	21.1% 0.0% 55.6%	4th:	6-21 0-4 2-4		28.6% 0.0% 50.0%	Gam	e: 22- 0- 12-	9	30.6% 0.0% 60.0%		Deadball lebounds 5,1

Officials: Maj Forsberg, Jennifer Rezac, Daryl Humphrey Technical fouls: Virginia-None. Georgia Tech-None. Attendance: 1601

Score by periods	1st	2nd	3rd	4th	Total
Virginia	19	6	15	22	62
Georgia Tech	12	17	13	14	56

Last FG - VA 4th-05:17, GT 4th-00:04. Largest lead - VA by 13 4th-05:17, GT by 6 3rd-01:21. VA led for 24:16. GT led for 11:22. Game was tied for 04:22.

Score tied - 6 times. Lead changed - 9 times.

No. 19/19 Duke Georgia Tech

Total 3-Ptr

Feb. 1, 2018 | Cameron Indoor (Durham, N.C.) Official Baskethall Box Score -- Game Totals -- Final Statistics

Georgia Tech vs #19/19 Duke 2-1-18 7:00 p.m. at Durham, N.C. (Cameron Indoor Stadium)

Georgia Tech 59 • 13-10 (2-8 ACC)

			Total	3-Ptr		Re	boun	ds .							
**	Player		FG-FGA	FG-FGA	FT-FTA	Off	Def	Tot	PF	TP	Α	TO	Blk	Stl	Min
11	Elo Edeferioka	f	1-4	0-0	0-0	- 1	- 1	2	0	2	0	- 1	0	1	11
24	Chanin Scott	g	3-7	0-2	0-0	5	- 1	6	2	6	- 1	3	- 1	1	23
33	Francesca Pan	g	4-15	4-11	2-2	- 1	- 1	2	3	14	2	- 1	1	1	34
41	Kierra Fletcher	g	1-8	0-0	1-4	5	3	8	4	3	6	2	0	0	34
55	Antonia Peresson	g	6-15	5-14	0-0	0	0	0	4	17	1	0	0	1	34
00	Imani Tilford		0-0	0-0	0-0	0	0	0	0	0	0	- 1	0	0	5
01	Kaylan Pugh		6-8	0-0	4-5	2	1	3	5	16	1	4	0	2	18
03	Taja Cummings		0-2	0-0	0-0	0	0	0	0	0	0	0	0	0	4
12	Breanna Brown		0-0	0-0	0-0	0	1	1	0	0	0	0	0	1	5
13	Lorela Cubaj		0-2	0-0	1-2	4	3	7	2	1	2	- 1	0	1	22
21	Zaire O'Neil		0-4	0-0	0-0	1	0	- 1	1	0	1	1	1	0	10
	Team					- 1	- 1	2							
	Totals	Т	21-65	9-27	8-13	20	12	32	21	59	14	14	3	8	200

#19/19	Duke	77	• 18-5	(7-3 ACC)	

**	Player		FG-FGA	FG-FGA	FT-FTA	Off	Def	Tot	PF	TP	Α	TO	Blk	Stl	Min
25	Jade Williams	f	7-8	0-0	2-6	3	5	8	3	16	0	2	6	1	31
35	Erin Mathias	f	3-6	0-0	4-4	3	2	5	1	10	3	- 1	2	4	37
21	Bego Faz Davalos	С	0-0	0-0	0-0	- 1	1	2	3	0	3	2	- 1	0	17
04	Lexie Brown	g	9-19	2-8	4-5	2	4	6	1	24	6	3	0	2	40-
23	Rebecca Greenwell	g	7-11	4-8	0-0	0	8	8	1	18	2	2	1	0	35
05	Leaonna Odom		2-6	0-0	0-0	1	1	2	3	4	- 1	- 1	0	1	18
11	Sofia Roma		0-0	0-0	0-0	0	0	0	0	0	0	2	0	0	7
14	Faith Suggs		1-1	0-0	1-1	0	0	0	0	3	- 1	0	0	0	8
32	Jayda Adams		0-0	0-0	2-4	0	1	- 1	0	2	1	- 1	0	1	7
44	Madison Treece		0-0	0-0	0-0	0	- 1	1	0	0	0	0	0	0	0+
	Team					3	3	6				3			
	Totals		29-51	6-16	13-20	13	26	39	12	77	17	17	10	9	200
1	st - FG %: 6-11 54.5% 3FG %: 1-4 25.0% FT %: 1-2 50.0%	2nd: 11-17 3-4 1-2	64.7% 75.0% 50.0%	3rd: 5-14 1-6 3-3	35.7% 16.7% 100.0%	4th	7-9 1-2 8-1		77.8% 50.0% 31.5%	Gam	e: 29- 6-1 13-	16	56.9% 37.5% 65.0%		Deadball Rebounds 4

Rebounds

Officials: Lawson Newton, Jeffrey Smith, Robert Enterline Technical fouls: Georgia Tech-None. #19/19 Duke-None. Attendance: 3311

Score by periods	1st	2nd	3rd	4th	Total	1	In	Off	2nd	Fast	
Georgia Tech	18	10	15	16	59	Points GT	Paint	T/O	Chance	Break	Bench
#19/19 Duke	14	26	14	23	77	DU	18 30	12	19 17	2	9

Last FG - GT 4th-00:18, DU 4th-00:52. Largest lead - GT by 4 1st-01:18, DU by 19 4th-00:27. GT led for 05:07. DU led for 32:16. Game was tied for 02:21

Georgia Tech Clemson

48 Feb. 4, 2018 | Littlejohn Coliseum (Clemson, S.C.)

Official Basketball Box Score -- Game Totals -- Final Statistics

Georgia Tech vs Clemson 2/4/18 2 p.m. at Clemson, S.C. (Littlejohn Coliseum)

Georgia Tech 60 • 14-10, 3-8 ACC

			Total	3-Ptr		Re	boun	ds							
**	Player		FG-FGA	FG-FGA	FT-FTA	Off	Def	Tot	PF	TP	Α	TO	Blk	StI	Min
12	Breanna Brown	f	3-5	0-0	1-2	3	4	7	2	7	1	1	1	3	30
13	Lorela Cubaj	f	1-8	0-0	0-0	1	7	8	4	2	2	- 1	3	2	23
33	Francesca Pan	g	6-13	2-6	3-8	2	2	4	3	17	2	3	0	2	39
41	Kierra Fletcher	g	4-6	0-0	0-0	1	2	3	3	8	3	7	0	4	27
55	Antonia Peresson	g	3-5	1-3	0-0	0	2	2	3	7	2	3	0	1	31
00	Imani Tilford		0-1	0-0	1-2	0	- 1	- 1	2	- 1	2	- 1	0	2	- 11
21	Zaire O'Neil		4-6	0-0	3-4	3	- 1	4	3	11	3	4	0	1	21
24	Chanin Scott		3-8	0-1	1-3	3	- 1	4	0	7	0	4	0	0	18
	Team					1	- 1	2				- 1			
	Totals		24-52	3-10	9-19	14	21	35	20	60	15	25	4	15	200
1:	at - FG %: 5-13 38.5% 3FG %: 0-2 0.0%	2nd: 5-12 1-3	41.7%	3rd: 9-17	52.9% 33.3%	4th	5-10		50.0%	Game	: 24-		46.2% 30.0%		Deadba
	FT %: 1-4 25.0%	1-2	50.0%	3-5	60.0%		4-8		50.0%		9-		47.4%	-	Rebound

Clemson 48 • 11-13, 1-10 ACC

			IUIAI	J-F II		nei	Journ	us .							
**	Player		FG-FGA	FG-FGA	FT-FTA	Off	Def	Tot	PF	TP	Α	TO	Blk	StI	Min
24	Ivy Atkism	f	0-1	0-0	0-0	0	0	0	0	0	0	1	0	0	13
44	Kobi Thornton	f	5-10	0-0	2-3	2	2	4	4	12	0	2	- 1	3	29
05	Danielle Edwards	g	3-10	0-1	4-6	0	3	3	3	10	3	- 1	0	5	36
10	Fran. Tagliapietra	g	2-5	0-2	0-0	- 1	- 1	2	1	4	2	3	0	1	21
33	Alexis Carter	g	1-6	0-0	2-2	2	2	4	2	4	1	6	0	3	29
01	Destiny Thomas		0-0	0-0	0-0	0	- 1	1	1	0	0	3	0	1	12
02	Jenise Strover		1-1	0-0	0-0	0	- 1	1	0	2	0	1	0	1	4
12	Aliyah Collier		3-9	0-0	4-6	2	2	4	3	10	0	7	0	1	19
20	Sirah Diarra		1-2	1-2	0-0	0	0	0	2	3	0	- 1	0	0	7
22	Keniece Purvis		0-2	0-0	3-4	- 1	- 1	2	2	3	0	2	0	1	22
55	Tylar Bennett		0-0	0-0	0-0	0	2	2	1	0	0	0	1	0	8
	Team					3	3	6				- 1			
	Totals		16-46	1-5	15-21	11	18	29	19	48	6	28	2	16	200
1	st - FG %: 3-10 30.0% 3FG %: 0-2 0.0% FT %: 1-2 50.0%	2nd: 6-14 1-3 3-3	42.9% 33.3% 100.0%	3rd: 4-10 0-0 8-12	40.0% 0.0% 66.7%	4th:	3-12 0-0 3-4		25.0% 0.0% 75.0%	Game:	16- 1- 15-	5	34.8% 20.0% 71.4%		Deadball lebounds 4

Officials: Mark Beger, Maj Forsberg, Kathleen Lynch Technical fouls: Georgia Tech-None. Clemson-None.

Score by periods	1st	2nd	3rd	4th	Total
Georgia Tech	11	12	22	15	60
Clemeon	7	16	16	9	48

Last FG - GT 4th-02:19, CU 4th-00:35. Largest lead - GT by 15 4th-02:19, CU by 2 2nd-04:59 GT led for 25:42. CU led for 05:47. Game was tied for

Score tied - 8 times. Lead changed - 10 times



No.5 Notre Dame Georgia Tech 67 85 Boston College 43 69 Georgia Tech Feb. 11, 2018 | Purcell Pavilion (South Bend, Ind.) Feb. 8, 2018 | McCamish Pavilion (Atlanta, Ga.) Official Basketball Box Score -- Game Totals -- Final Statistics Boston College vs Georgia Tech Official Basketball Box Score -- Game Totals -- Final Statistics Georgia Tech vs Notre Dame 2/8/18 7:00 p.m. at Atlanta, Ga. (McCamish Pavilion) 2/11/18 1 pm ET at Notre Dame, Ind. (Purcell Pavilion) Georgia Tech 69 • 15-11, 4-9 Boston College 43 • 6-18, 1-10 ACC Total Total Rebounds FG-FGA FG-FGA FT-FTA Off Def Tot PF TP A TO Blk Stl Min ## Player Player FG-FGA FG-FGA FT-FTA Off Def Tot PF 2-3 1-3 0-0 0-0 0-0 3 3 5 5 3 2 Breanna Brown Georgia Pineau 13 Lorela Cubaj 03 Andie Anastos 04 Taylor Ortlepp 0-1 4-13 0-0 0-0 0 2 2 4 0 2 8 2 0 Francesca Pan 5-16 2-6 15 3 6 0 0 36 3 4 0 2 32 41 Kierra Fletcher 55 Antonia Peresson 00 Imani Tilford 5-7 1-7 3-6 0-0 1-7 1-1 0-0 0-0 0-0 1 2 3 3 10 0 1 1 2 3 0 1 1 2 7 1 2 0 2 0 0 0 0 1 2 0 3 1-3 6-14 1-1 0 5 5 5 3 Martina Mosetti 1-2 0-0 Milan Bolden-Morris 3-5 0-0 0 4 4 2 1 3 1 5 0 1 Rachel Gartner 0-0 0 13 o1 Kaylan Pugh 11 Elo Edeferioka 21 Zaire O'Neil 5-5 0-2 0-0 0 3 3 1 13 2 2 0 0 16 5 6 11 2 6 2 3 1 0 24 1 1 2 1 2 1 1 0 0 8 2 3 5 2 10 2 2 1 1 23 4-9 0-0 0 0 0 0 0 0 1 0 1 0 0 0 0 0 1 2 0-0 0-2 0-0 0-0 0-0 0-0 0 0 0 Isabelle Robinson 0 3-5 1-3 0-0 0-0 31 Sydney Lowery Katie Quandt 4-11 24 Chanin Scott 2-3 0-0 Team 1 2 19 23 16 5 42 23 13-38 9-21 8-13 43 10 5 200 29-70 6-17 5-7 69 14 23 10 200 13-38 34.2% 9-21 42.9% 8-13 61.5% 4th: 6-11 54.5% 0-2 0.0% 3-3 100.0% 3rd: 7-21 1-4 0-2 Georgia Tech 67 • 15-10, 4-8 ACC Notre Dame 85 • 23-2, 11-1 Total 3-Ptr Rebounds 3-Ptr Total Rebounds Player TP 15 A TO Blk Stl
2 4 1 0
1 1 0 1
7 4 0 4 Player FG-FGA FG-FGA FT-FTA Off Def Tot PF TP A TO Blk FG-FGA FG-FGA FT-FTA Off Def Tot PF Uni Det Tot PF TP
5 6 11 3 15
2 2 4 4 10
0 2 2 2 7
3 4 7 1 22
1 6 7 1 27
0 0 0 0 0
0 0 0 0
0 1 1 3 4
1 1 2 1 0 2 5 7 3 7 10 3 8 0 3 0 0 20 3 0 2 3 1 5 27 3 9 3 1 0 3 32 5 14 5 2 0 3 27 2 9 2 1 0 4 31 2 16 2 5 0 3 27 Jessica Shepard 12 Breanna Brov 13 Lorela Cubaj Breanna Brown 5-12 5-5 33 Kathryn Westbeld
33 Marina Mabrey
34 Jackie Young 0-3 0-2 0-0 0-0 3-10 10-13 1-6 0-0 0-2 0-0 2-3 8-9 0 0 0 5 4 9 Francesca Pan 2-2 41 Kierra Fletcher 6-10 0-0 3-8 5-9 0 0 0 3-8 1-1 Arike Ogunbowale 8-19 0-1 0-0 2-4 0-0 0-0 0-0 Kaitlin Cole 0 0 0 0 Imani Tilford 5-6 Nicole Benz on Kaylan Pugh
the Elo Edeferioka
Zaire O'Neil 0-4 3-6 2-5 0-0 1-1 0-0 0-0 0 0 0 0 0 0 0 0 2 1 0 Nicole Benz
 Kristina Nelson 0-0 17 2 0 0 0-2 Danielle Patterson 40 Maureen Butler Team 25-64 5-14 12-13 19 22 41 22 67 14 25 2 20 200 4-14 15-23 13 25 38 15 Totals 85 22 19 4 14 200 33-66 1st - FG %: 9-17 52.9% 3FG %: 2-3 66.7% FT %: 1-2 50.0% 3rd: 8-16 0-2 9-10 Officials: Mark Hardcastle, Angela Lewis, Kevin Sparrock Technical fouls: Boston College-None. Georgia Tech-Kierra Fletcher Attendance: 1014 Officials: Edward Sidlasky, Billy Smith, Dawn Marsh Technical fouls: Georgia Tech-None. Notre Dame-None Attendance: 8421
 1st
 2nd
 3rd
 4th
 Total

 8
 6
 19
 10
 43

 12
 14
 15
 26
 67
 Score by periods
 1st
 2nd
 3rd
 4th
 Total

 17
 22
 15
 15
 69

 21
 18
 25
 21
 85
 Score by periods Boston College Notre Dame Last FG - BC(1)-1 4th-02:04, GT 4th-00:33. Largest lead - BC(1)-1 by 3 1st-07:11, GT by 24 4th-00:33. BC(1)-1 led for 04:12. GT led for 32:46. Game was tied for 03:02.

Georgia Tech North Carolina

79 61 Georgia Tech Miami

Score tied - 2 times. Lead changed - 3 times

70

51

Feb. 22, 2018 | McCamish Pavilion (Atlanta, Ga.)

Feb. 15, 2018 | McCamish Pavilion (Atlanta, Ga.) Official Basketball Box Score -- Game Totals -- Final Statistics North Carolina vs Georgia Tech 2/15/18 7:00 p.m. at Atlanta, Ga. (McCamish Pavilion)

North Carolina 61 • 14-12, 4-9 ACC

		Total	3-Ptr		Ret	ooun	ıds							
##	Player	FG-FGA	FG-FGA	FT-FTA	Off	Def	Tot	PF	TP	Α	TO	Blk	Stl	Min
30	Jaelynn Murray f	4-5	0-0	0-0	1	3	4	2	8	0	1	1	1	24
44	Janelle Bailey c	3-10	0-0	4-6	4	6	10	4	10	1	0	0	2	34
01	Taylor Koenen g	3-8	0-2	0-0	3	2	5	2	6	3	4	0	0	22
10	Jamie Cherry g	2-13	1-7	7-8	0	6	6	3	12	3	4	0	0	39
22	Paris Kea g	6-15	1-3	2-2	1	2	3	5	15	2	5	0	1	33
04	Jocelyn Jones	3-7	0-0	0-0	1	2	3	3	6	2	3	1	1	17
11	Emily Sullivan	1-1	0-0	0-0	0	1	1	2	2	0	0	0	0	7
15	Olivia Smith	1-1	0-0	0-0	0	0	0	1	2	0	0	1	2	10
20	Leah Church	0-5	0-5	0-0	0	0	0	1	0	0	0	0	0	14
	Team				2	2	4							
	Totals	23-65	2-17	13-16	12	24	36	23	61	11	17	3	7	200

Georgia Tech 79 • 16-11, 5-9 ACC

			Total	3-Ptr		Ret	oun	ias .							
##	Player		FG-FGA	FG-FGA	FT-FTA	Off	Def	Tot	PF	TP	Α	TO	Blk	Stl	Min
12	Breanna Brown	f	0-0	0-0	0-0	0	1	1	0	0	0	1	0	0	7
13	Lorela Cubaj	f	1-3	0-0	0-0	0	1	1	0	2	0	1	3	0	13
33	Francesca Pan	g	8-21	4-14	4-6	0	4	4	2	24	4	1	1	0	38
41	Kierra Fletcher	g	6-12	0-0	6-9	4	5	9	3	18	4	1	0	0	28
55	Antonia Peresson	g	0-3	0-3	0-0	0	0	0	0	0	1	0	0	0	8
00	Imani Tilford		1-4	0-0	0-0	1	1	2	4	2	3	6	0	4	28
01	Kaylan Pugh		1-2	0-1	2-2	0	1	1	1	4	0	0	0	1	8
11	Elo Edeferioka		3-5	0-0	2-2	2	7	9	2	8	1	0	3	0	27
21	Zaire O'Neil		3-8	0-0	4-5	3	3	6	4	10	4	1	0	3	21
24	Chanin Scott		4-8	0-1	3-3	3	2	5	0	11	1	0	0	1	22
	Team					1	3	4				1			
	Totals		27-66	4-19	21-27	14	28	42	16	79	18	12	7	9	200
1st	- FG %: 10-16 62.5% 3FG %: 3-6 50.0% FT %: 3-4 75.0%	2nd: 6-18 0-5 9-9	33.3% 0.0% 100.0%	3rd: 7-19 0-3 1-3	36.8% 0.0% 33.3%	4th:	4-1: 1-5 8-1:	2	0.8% 0.0% 2.7%	Game	27- 4-: 21-	19	40.9% 21.1% 77.8%		Deadball ebounds 7,2

Officials: Bryan Brunette, Maj Forsberg, Karen Preato Technical fouls: North Carolina-None. Georgia Tech-Zaire O'Neil; Francesca

Pan. Attendance: 1122

Score by periods	1st	2nd	3rd	4th	Total]	In	Off	2nd	Fast	
North Carolina	11	15	14	21	61	Points	Paint	T/0	Chance	Break	Bench
Georgia Tech	26	21	15	17	79	NC GT	34 36	20	12	6	10 35
						_					

Last FG - NC 4th-00:41, GT 4th-02:10. Largest lead - NC by 3 1st-06:47, GT by 24 2nd-03:57. NC led for 02:04. GT led for 36:23. Game was tied for 01:32

Score tied - 1 time. Lead changed - 5 times.

Official Basketball Box Score -- Game Totals -- Final Statistics Miami vs Georgia Tech 2/22/18 7:00 pm at Atlanta, Ga. (McCamish Pavilion)

Miami 51 • 19-9, 9-6 ACC

			IUlai	3-F II		. ne	Douil	us .							
**	Player		FG-FGA	FG-FGA	FT-FTA	Off	Def	Tot	PF	TP	Α	TO	Blk	Stl	Min
00	Keyanna Harris	f	2-5	0-1	0-0	0	2	2	2	4	2	6	0	1	19
21	Emese Hof	f	1-3	0-0	0-0	1	- 1	2	1	2	0	4	3	1	18
30	Erykah Davenport	С	2-2	0-0	3-4	2	0	2	4	7	- 1	2	1	0	22
03	Endia Banks	g	0-2	0-1	2-4	1	3	4	1	2	6	8	0	1	27
05	Mykea Gray	g	6-16	4-7	2-2	0	- 1	- 1	4	18	0	5	0	3	33
04	Shaneese Bailey		1-3	0-0	4-4	1	- 1	2	0	6	0	0	0	0	15
12	Sarah Mortensen		0-2	0-2	1-2	0	2	2	1	1	0	- 1	1	1	16
13	Taylor Mason		3-5	0-0	1-3	2	5	7	1	7	1	- 1	0	0	25
20	Kelsey Marshall		1-4	0-2	0-0	0	3	3	2	2	0	5	1	0	19
51	Serena-Lynn Geldof		1-1	0-0	0-0	0	2	2	1	2	0	- 1	0	0	6
	Team					3	6	9							
	Totals		17-43	4-13	13-19	10	26	36	17	51	10	33	6	7	200
	1st - FG %: 6-13 46.2%	2nd: 4-9	44.4%	3rd: 2-8	25.0%	4th			38.5%	Gam			39.5%		Deadball
	3FG %: 2-6 33.3% FT %: 2-2 100.0%	1-2 6-9	50.0% 66.7%	0-2 4-5	0.0%		1-3		33.3% 33.3%		4- 13-		30.8%	F	Rebounds 4.2

Georgia Tech 70 • 17-11, 6-9 ACC

			Total	3-Ptr		Re	boun	ds							
**	Player		FG-FGA	FG-FGA	FT-FTA	Off	Def	Tot	PF	TP	Α	TO	Blk	Stl	Min
12	Breanna Brown	f	0-0	0-0	0-0	3	0	3	3	0	0	0	0	1	8
13	Lorela Cubaj	f	7-9	0-0	0-2	2	2	4	3	14	3	- 1	- 1	2	34
33	Francesca Pan	g	9-20	4-10	2-2	0	2	2	2	24	2	2	0	4	39
41	Kierra Fletcher	g	4-15	0-0	1-2	3	4	7	4	9	1	5	0	7	34
55	Antonia Peresson	g	0-3	0-2	0-0	0	0	0	1	0	0	0	0	0	4
00	Imani Tilford		2-7	0-1	2-2	1	2	3	2	6	- 1	3	- 1	4	32
01	Kaylan Pugh		2-4	0-0	4-5	- 1	2	3	0	8	3	2	1	1	12
11	Elo Edeferioka		0-2	0-0	0-0	2	3	5	3	0	0	2	0	0	8
21	Zaire O'Neil		4-8	0-0	1-1	2	2	4	3	9	3	- 1	0	2	22
24	Chanin Scott		0-2	0-0	0-0	0	0	0	1	0	0	0	0	0	7
	Team					3	- 1	4							
	Totals		28-70	4-13	10-14	17	18	35	22	70	13	16	3	21	200
1	st - FG %: 6-17 35.3% 3FG %: 3-6 50.0% FT %: 4-7 57.1%	2nd: 8-20 0-2 4-4	40.0% 0.0% 100.0%	3rd: 9-16 0-2 2-2	56.3% 0.0% 100.0%	4th	5-17 1-3 0-1		29.4% 33.3% 0.0%	Gam	e: 28- 4- 10-	13	40.0% 30.8% 71.4%		Deadball Rebounds 1

Officials: Carla Fountain, Paulani Spurlock, Kevin Dillard Technical fouls: Miami-None. Georgia Tech-None. Attendance: 1476

Last FG - UM 4th-05:16, GT 4th-01:00. Largest lead - UM by 4 1st-07:28, GT by 20 3rd-00:41

Score by periods	1st	2nd	3rd	4th	Total
Miami	16	15	8	12	51
Georgia Tech	19	20	20	11	70

Score tied - 2 times. Lead changed - 3 times

No. 9/12 Florida State Georgia Tech

Georgia Tech vs Florida State

Player Breanna Brown

13 Lorela Cubaj

Francesca Fair
Kierra Fletcher
Antonia Peresson

Kaylan Pugh

11 Elo Edeferioka 21 Zaire O'Neil

24 Chanin Scott

Georgia Tech 61 • 17-12, 6-10 ACC

1st - FG %: 3-14 21.4% 2nd: 5-16 31.3% 3FG %: 0-1 0.0% 1-3 33.3% FT %: 6-8 75.0% 5-5 100.0%

Florida State 64 • 24-5, 12-4 ACC

Thomas, Shakavla

Degbeon, Ama
 White, Chatrice

Wright, Imani Lopez, Iho

Ekhomu, Nicki

13 Woolfolk, Nausia Wilkinson, Savannah Team

1st - FG %: 4-15 26.7% 3FG %: 1-4 25.0% FT %: 4-4 100.0%

Score by periods

Florida State

04 Alix, AJ

Official Basketball Box Score -- Game Totals -- Final Statistics

1-7

3-14 g 0-9 g 1-4 3-5

2-5

6-11 2-8 0-0 0-1 0-0

0-2 0-0

Total 3-Ptr

8-13

1-1 3-8

1-6

3-14

0-0

3-4 1-7

1st 2nd 3rd 4th Total

0-0

0-0 1-4 1-1

0-0

3-14

0-0 0-1 0-2

0-0

1-1 0-1

FG-FGA FG-FGA FT-FTA Off Def Tot PF

FG-FGA FG-FGA FT-FTA Off Def Tot PF

0-0 10-10 0-0

20-53 4-13 20-28 16 30 46 17

0-0 3 0 3 0-0 3 3 6

7-7 0 5 5 3 1-2 3 4 7 4 2-2 0 0 0 1 2-2 1 0 1 1

18-21 20 22 42 27

Rebounds

3-4 0 2 2 3 1-2 1 7 8 1 0-0 1 0 1 0

4th: 6-20 30.0% 1-6 16.7% 2-2 100.0%

1 6 7 1 2 2 4 4 3 10 13 3 3 0 3 2

TP

2-2 1 0 1 2 5 0 0 0 1 1 9 4-4 5 5 10 2 16 1 0 1 0 1 29 1-2 3 1 4 3 5 0 1 0 0 1 1 8 1 0-0 0 0 0 0 3 0 0 0 0 0 1 8

61

10 3 0

64 9 19 10

Score tied - 12 times. Lead changed - 18 times

A TO Blk Stl Min 0 1 0 0 11

14 1 1 0 1 34 1 0 1 2 2 34 5 0 0 0 0 16 9 3 1 0 1 21

A TO Blk Stl Min
0 1 2 0 35
0 1 1 0 14
0 3 6 0 31
6 5 0 0 34

2 3 0 1 16 1 5 0 0 30 0 0 0 0 1

37 2

1 200

02/25/18 1:00 pm at the Tucker Center - Tallahassee, Florida

61 Feb. 25, 2018 | Tucker Center (Tallahassee, Fla.)

Georgia Tech Clemson

61 52

Feb. 28, 2018 | Greensboro Coliseum (Greensboro, N.C.)

Official Basketball Box Score -- Game Totals -- Final Statistics Clemson vs Georgia Tech

02/28/18 3:30 pm at the Greensboro Coliseum - Greensboro, NC

Clemson 52 • 11-19 (1-15 ACC)

		Total	. 3-Ptr		Re	boun	ds į							
**	Player	FG-FGA	FG-FGA	FT-FTA	Off	Def	Tot	PF	TP	Α	TO	Blk	Stl	Min
24	Ivy Atkism f	1-2	0-0	0-0	1	- 1	2	0	2	1	0	0	0	16
44	Kobi Thornton f	4-14	0-0	5-6	3	10	13	2	13	0	- 1	2	0	37
05	Danielle Edwards g	0-10	0-7	4-6	1	1	2	4	4	4	4	0	1	31
12	Aliyah Collier g	3-7	0-2	5-7	- 1	2	3	3	11	1	- 1	0	2	29
33	Alexis Carter g	3-10	1-4	6-6	0	1	- 1	1	13	1	3	0	1	31
01	Destiny Thomas	1-3	1-2	0-0	2	2	4	0	3	2	2	1	1	22
10	Fran. Tagliapietra	2-3	2-3	0-0	1	0	- 1	4	6	0	0	0	2	22
20	Sirah Diarra	0-0	0-0	0-0	- 1	0	- 1	1	0	0	2	0	0	7
22	Keniece Purvis	0-0	0-0	0-0	0	0	0	0	0	0	0	0	0	2
55	Tylar Bennett	0-0	0-0	0-0	- 1	0	- 1	1	0	0	0	0	0	3
	Team				1	1	2							
	Totals	14-49	4-18	20-25	12	18	30	16	52	9	13	3	7	200

1st-FG%: 4-11 38.4% 2nd: 3-14 21.4% 3rd: 4-12 33.3% 4th: 3-12 25.0% 3FG%: 0-2 0.0% 1-4 25.0% 1-5 20.0% 2-7 28.6% FT%: 2-2 100.0% 5-6 83.3% 7-8 87.5% 6-9 66.7%

Ge	orgia rechibit i la-i.	2 (6-10 AC	.C)												
			Total	3-Ptr		Re	boun	ds							
**	Player		FG-FGA	FG-FGA	FT-FTA	Off	Def	Tot	PF	TP	Α	TO	Blk	StI	Min
12	Breanna Brown	f	1-2	0-0	2-4	1	5	6	3	4	1	4	0	0	13
13	Lorela Cubaj	f	2-3	0-0	0-2	0	2	2	0	4	2	0	1	0	25
33	Francesca Pan	g	6-13	3-6	3-4	0	3	3	3	18	1	2	0	0	35
41	Kierra Fletcher	g	5-9	0-0	2-3	0	2	2	2	12	3	0	1	0	32
55	Antonia Peresson	g	0-1	0-1	0-0	0	1	- 1	2	0	2	- 1	0	2	24
00	Imani Tilford		0-1	0-0	1-2	- 1	- 1	2	1	1	- 1	- 1	0	0	9
01	Kaylan Pugh		1-3	0-0	0-0	1	1	2	0	2	0	0	0	0	7
11	Elo Edeferioka		4-8	0-0	2-2	3	2	5	3	10	- 1	3	- 1	- 1	26
21	Zaire O'Neil		3-6	0-0	0-2	3	2	5	3	6	1	- 1	0	0	14
24	Chanin Scott		2-6	0-0	0-0	1	3	4	1	4	0	- 1	0	0	15
	Team					3	2	5							
	Totals		24-52	3-7	10-19	13	24	37	18	61	12	13	3	3	200
1:	st - FG %: 8-19 42.1%	2nd: 6-13	46.2%	3rd: 6-13	46.2%	4th			57.1%	Game			46.2%		Deadball
	3FG %: 1-2 50.0% FT %: 1-1 100.0%	0-0 1-4	0.0% 25.0%	1-3 4-8	33.3% 50.0%		1-2 4-6		50.0% 56.7%		3- 10-		42.9% 52.6%	F	Rebounds 6

Officials: Eric Brewton, Angelica Suffren, Mark Resch Technical fouls: Clemson-None. Georgia Tech-None. Attendance: 3134

2018 ACC Women's Tournament - Opening Round #10-seed Georgia Tech advances to face #7-seed Virginia - Thursday at 6p ET

ocore by perious	181	2110	3ru	401	lotai	I
Clemson	10	12	16	14	52	Points CU
Georgia Tech	18	13	17	13	61	GT GT

Last FG - CU 4th-06:19, GT 4th-02:12. Largest lead - CU by 2 1st-08:21, GT by 16 3rd-07:34. CU led for 00:16. GT led for 36:58. Game was tied for 02:21.

Off 2nd Fast T/O Chance Break Bench 8 6 4 9 15 10 2 23

85

32

Score tied - 1 time. Lead changed - 1 time

Virginia Georgia Tech March 1, 2018 | Greensboro Coliseum (Greensboro, N.C.)

Officials: Joseph Vaszily, Mark Hardcastle, Talisa Green Technical fouls: Georgia Tech-None. Florida State-None. Attendance: 3357

Last FG - GT 4th-01:44, FS 4th-02:12. Largest lead - GT by 5 2nd-07:31, FS by 6 3rd-09:15. GT led for 09:12. FS led for 22:33. Game was tied for 07:58.

Unsportsmanlike foul called on #20-Thomas at 6:12 (1st Quarter)

Tech 12 16 18 15 61 tate 13 16 19 16 64

60 58 **Georgia Tech** Bethune Cookman

March 15, 2018 | McCamish Pavilion (Atlanta, Ga)



Official Basketball Box Score -- Game Totals -- Final Statistics **Georgia Tech vs Virginia** 03/01/18 6:00 pm at the Greensboro Coliseum - Greensboro, NC



Georgia Tech 58 • 18-13 (6-10 ACC)

			Total	3-Ptr		Reb	oun	ds .							
**	Player		FG-FGA	FG-FGA	FT-FTA	Off I	Def	Tot	PF	TP	Α	TO	Blk	Stl	Min
12	Brown, Breanna	f	1-2	0-0	2-2	2	3	5	4	4	0	0	2	0	23
13	Cubaj, Lorela	f	4-8	0-0	0-0	3	2	5	3	8	1	1	0	2	33
33	Pan, Francesca	g	8-23	4-12	5-8	1	2	3	2	25	0	1	0	1	38
41	Fletcher, Kierra	g	3-9	0-0	1-1	2	5	7	3	7	4	2	0	2	37
55	Peresson, Antonia	g	1-3	1-3	0-0	0	0	0	1	3	0	0	0	1	12
00	Tilford, Imani		0-3	0-0	0-0	0	0	0	1	0	0	1	1	0	4
01	Pugh, Kaylan		2-5	0-0	1-2	2	3	5	1	5	2	1	0	2	23
11	Edeferioka, Elo		0-3	0-0	0-0	1	2	3	0	0	2	0	0	0	9
21	O'Neil, Zaire		2-4	0-0	0-0	2	0	2	2	4	1	2	1	0	15
24	Scott, Chanin		0-1	0-1	2-2	1	1	2	1	2	0	0	0	0	6
	Team					0	4	4	1						
	Totals		21-61	5-16	11-15	14	22	36	19	58	10	8	4	8	200
1st	- FG %: 7-18 38.9% 3FG %: 1-1 100.0% FT %: 3-4 75.0%	2nd: 5-16 2-5 4-4	31.3% 40.0% 100.0%	3rd: 6-17 1-5 1-2	35.3% 20.0% 50.0%	4th:	3-10 1-5 3-5	20	0.0% 0.0% 0.0%	Game	21- 5-1 11-	16	34.4% 31.3% 73.3%	R	Deadball ebounds 4

Virginia 60 • 18-12 (10-6 ACC)

							,,,,,,,,,,,,,,,,,,,,,,,,,,,,,,,,,,,,,,,	٠.							
**	Player		FG-FGA	FG-FGA	FT-FTA	Off	Def	Tot	PF	TP	Α	TO	Blk	Stl	Min
30	Aiyeotan, Felicia	С	4-8	0-0	0-0	1	2	3	2	8	0	1	0	0	23
01	Tinsley, Brianna	g	0-4	0-2	0-0	0	2	2	0	0	4	0	0	0	24
04	Toussaint, Dominique	g	5-10	2-4	2-4	0	2	2	2	14	5	4	0	1	35
13	Willoughby, Jocelyn	g	1-7	0-0	2-4	2	3	5	1	4	0	1	2	0	31
23	Huland El, Aliyah	g	6-10	3-5	4-4	1	1	2	2	19	0	1	0	2	25
03	Moses, Lauren		4-4	0-0	4-4	1	8	9	3	12	1	2	0	1	26
10	Brown, J'Kyra		1-5	1-4	0-0	0	2	2	3	3	3	3	0	0	26
14	Jablonowski, Lisa		0-0	0-0	0-0	0	1	1	2	0	0	2	0	0	10
	Team					2	2	4							
	Totals		21-48	6-15	12-16	7	23	30	15	60	13	14	2	4	200
1st	- FG %: 6-10 60.0% 2nd: 3FG %: 1-2 50.0% FT %: 3-4 75.0%	6-11 1-3 0-0	54.5% 33.3% 0.0%	3rd: 2-15 1-5 6-8	13.3% 20.0% 75.0%	4th:	7-12 3-5 3-4	60	3.3% 3.0% 5.0%	Game	21- 6- 12-	15	43.8% 40.0% 75.0%	R	Deadball ebounds 2,3

Officials: Maj Forsberg, Ed Sidlasky, Carla Fountain Technical fouls: Georgia Tech-TEAM. Virginia-None.

Attendance: 2018 ACC Women's Tournament - Second Round #7-seed Virginia advances to face #2-seed Notre Dame - Friday at 6:00 pm ET

Score by periods	1st	2nd	3rd	4th	Total		In	Off	2nd	Fast	
Georgia Tech	18	16	14	10	58	Points	Paint	T/0	Chance	Break	Bend
Virginia	16	13	11	20	60	GT VA	20 22	12 8	16 4	0	11

Last FG - GT 4th-00:36, VA 4th-00:53. Largest lead - GT by 9 3rd-03:37, VA by 3 4th-00:53. GT led for 34:27. VA led for 04:05. Game was tied for 01:28

Score tied - 4 times. Lead changed - 3 times

Official Basketball Box Score -- Game Totals -- Final Statistics Bethune-Cookman vs Georgia Tech 3/15/18 7:00 pm at Atlanta, Ga. (McCamish Pavilion)

Rethune-Cookman 32 • 24-7

			Total	3-Ptr		Re	boun	ds							
**	Player		FG-FGA	FG-FGA	FT-FTA	Off	Def	Tot	PF	TP	Α	TO	Blk	Stl	Min
11	HUNT, Ashanti	f	1-9	0-2	1-1	2	3	5	4	3	3	4	0	3	25
12	BROWN, Chasimmie	f	3-4	0-0	0-1	0	2	2	4	6	1	4	2	- 1	27
22	EDWARDS,Lyndsey	f	0-1	0-0	0-0	0	- 1	1	1	0	0	2	0	1	12
01	WILLIAMS, Emily	g	1-2	1-2	0-0	0	- 1	- 1	0	3	1	4	0	0	20
24	GOLDEN, Angel	g	3-12	2-6	0-0	1	- 1	2	5	8	0	5	0	2	32
02	SCOTT,Amaya		0-5	0-0	2-2	0	0	0	1	2	0	0	0	2	12
03	BATTLE,Brianna		0-3	0-1	2-2	0	2	2	1	2	0	4	0	1	24
05	WALKER,Armani		0-2	0-0	0-2	1	0	1	0	0	0	2	0	0	11
10	HARDEE,Briana		1-4	0-0	0-0	0	3	3	0	2	0	0	2	0	19
15	BALL,Amani		0-1	0-1	0-0	0	- 1	1	0	0	0	- 1	0	0	4
23	BATTLE,Kanesha		0-3	0-3	5-5	0	2	2	1	5	0	3	0	0	11
25	POWERS, Jayla		0-0	0-0	1-2	0	2	2	0	1	0	0	- 1	0	3
	Team					2	- 1	3							
	Totals		9-46	3-15	11-15	6	19	25	17	32	5	29	5	10	200
1:	st - FG %: 7-12 58.3% 2nd: 1- 3FG %: 2-5 40.0% 1: FT %: 1-2 50.0% 2:	3	10.0% 33.3% 100.0%	3rd: 1-14 0-3 4-6	7.1% 0.0% 66.7%	4th	0-10 0-4 4-5		0.0% 0.0% 80.0%	Game:	9-4 3-1 11-	15	19.6% 20.0% 73.3%		Deadball lebounds 2,1

Georgia Tech 85 • 19-13

			IUIAI	3°F II		ne	DOULL	us							
**	Player		FG-FGA	FG-FGA	FT-FTA	Off	Def	Tot	PF	TP	Α	TO	Blk	Stl	Min
12	Breanna Brown	f	5-6	0-0	0-2	0	3	3	1	10	- 1	2	0	3	21
13	Lorela Cubaj	f	8-16	0-0	1-1	3	10	13	0	17	7	5	2	2	34
33	Francesca Pan	g	6-12	3-8	4-4	1	4	5	0	19	3	2	1	2	24
41	Kierra Fletcher	g	4-7	0-0	6-8	1	5	6	3	14	- 1	0	0	4	27
55	Antonia Peresson	g	2-7	1-5	0-0	2	2	4	2	5	2	- 1	0	1	23
00	Imani Tilford		0-3	0-1	0-0	0	- 1	- 1	1	0	2	2	- 1	3	28
03	Taja Cummings		0-0	0-0	0-0	0	- 1	- 1	0	0	0	0	0	0	7
21	Zaire O'Neil		5-11	0-0	6-6	4	6	10	2	16	- 1	2	0	2	23
24	Chanin Scott		2-4	0-0	0-0	2	0	2	2	4	3	2	0	2	- 11
44	Martine Fortune		0-2	0-0	0-0	1	0	- 1	0	0	0	0	0	0	2
	Team					2	_ 1	3				_ 1			
	Totals		32-68	4-14	17-21	16	33	49	11	85	20	17	4	19	200
15	t - FG %: 10-20 50.0% 2 3FG %: 2-7 28.6% FT %: 2-2 100.0%	nd: 10-17 2-6 0-2	58.8% 33.3% 0.0%	3rd: 5-15 0-0 9-9	33.3% 0.0% 100.0%	4th	7-16 0-1 6-8		43.8% 0.0% 75.0%	Gam	e: 32- 4-1 17-	14	47.1% 28.6% 81.0%		Deadbal Rebound

Officials: Dawn Marsh, Kylie Galloway, Talisa Green Technical fouls: Bethune-Cookman-None. Georgia Tech-None

Score by periods	1st	2nd	3rd	4th	Total
Bethune-Cookman	17	5	6	4	32
Georgia Tech	24	22	19	20	85

Score tied - 1 time. Lead changed - 1 time.

Last FG - BCUW 3rd-04:55, GT 4th-01:58. Largest lead - BCUW by 2 1st-09:05, GT by 57 4th-01:58. BCUW led for 01:02. GT led for 37:34. Game was tied for

Georgia Tech 91 Alabama 61 **UAB** 47 59 Georgia Tech March 18, 2018 | McCamish Pavilion (Atlanta, Ga.) March 22, 2018 | Coleman Coliseum (Tuscaloosa, Ala.) Official Basketball Box Score -- Game Totals -- Final Statistics Official Basketball Box Score -- Game Totals -- Final Statistics Georgia Tech vs Alabama 03/22/18 7 p.m. at Tuscaloosa, Ala. (Coleman Coliseum) 3/18/18 2:00 pm at Atlanta, Ga. (McCamish Pavilion) UAB 47 • 27-7 Georgia Tech 59 • 20-14 3-Ptr Total Rebounds FG-FGA FG-FGA FT-FTA Off Def Tot PF A TO Blk Stl Min A TO Blk Stl
0 1 0 1
2 6 0 2
2 1 0 0
0 0 0 1
0 3 0 0
0 1 0 0
0 1 0 0
0 0 0 0 RAWLS, Kara BARNES, Miyah VENDRELL, Angela KUZMANIC, Deanna 5-8 2-9 0-3 4-9 FG-FGA FG-FGA FT-FTA Off Def Tot PF TP 0-2 0-4 0-0 3-7 0-0 2-2 0-0 0-0 3 10 0 6 2 0 1 11 0 5 1 0 0 2 0 2 3 9 1 0 0 0 0 0 0 3 2 19 35 18 32 30 4 5 7 20 4 3 4 8 4 5 1 2 9 11 12 Breanna Brown 5-9 12 13 Lorela Cubaj 3-7 0-0 2-5 1-2 3 3 1 3 3 2 2 2 1 1 3 2 2 1 2 1 0 0 1 1 3 0 1 1 2 0 1 1 2 0 0 12 8 3 7 35 27 5-13 Francesca Pan 0 1 1 0 0 0 1 0 1 0 1 1 41 Kierra Eletcher CHILDRESS, Rachael 1-10 2-2 0-0 0-0 2-2 3-4 0-0 0-0 0-0 3-5 0-0 2-4 2 0-1 1-4 2-5 26 23 SINGLETON, Whytney 0-1 0-0 1-4 0-0 0 Antonia Peresson SINGLETON, Whyte
 ROLDAN, Talia
 MAGEE, Trista
 THOMAS, Katelynn
 LEWIS, T'erra
 GARLAND, Maya 3 4 2 00 Imani Tilford 3-6 2 0-2 3-7 0-1 0-1 0-1 3-4 1-6 1-3 0-0 7 1 2 0 2 1 2 0 Zaire O'NeilChanin Scott 0-0 0-0 2 4 0 1 0 1 3 0 0 0 1 0 1 1 0 2 1 3 0 0 5 5 3 0 0 0 7 17 24 14 0-0 0-0 3 1 0 0 3 Team Totals 0-0 0-3 23-53 2-7 59 0-4 1-3 23 KERSTEIN Lea 0 0 JOHNSON, Imani Team 1st - FG %: 7-14 50.0% 3FG %: 0-1 0.0% FT %: 0-0 0.0% 17-60 4-25 9-10 47 0 Alabama 61 • 20-13 27.8% 0.0% 100.0% 3rd: 5-13 0-3 3-4 4th: 3-15 20.0% 1-8 12.5% 0-0 0.0% Game: 17-60 28.3% 4-25 16.0% 9-10 90.0% 1st - FG %: 4-14 28.6% 3FG %: 3-8 37.5% FT %: 4-4 100.0% Total TP ## Player FG-FGA FG-FGA FT-FTA Off Def Tot PF A TO Blk Stl Min Georgia Tech 91 • 20-13 Bolton,Quanetria 3 2 4 3 3-Ptr A TO Blk Stl Min 2 1 0 0 16 03 Lewis Jordan 2-7 0-1 7-8 33 27 FG-FGA FG-FGA FT-FTA Off Def Tot PF TP ## Player PF TP A TO 1 8 2 1 3 8 3 3 1 13 2 1 2 14 6 0 1 1 5 1 1 0 2 0 0 0 2 24 2 4 3-6 5-9 9 0 2 2 1 7 8 0 3 3 2 4 6 0 5 5 1 1 2 2 1 0 0 3 3 1 1 2 1 1 3 6 0 1 1 5 0 0 0 1 1 0 1 Cook Hannah Breanna Brown 4-4 0-0 12 Breanna Brown 13 Lorela Cubaj Williams, Ashley 0-0 4-9 4-7 5-9 4-7 2-4 0-0 0-0 4-4 23 24 30 29 16 6 28 Francesca Pan Kierra Fletcher Antonia Peresson 0-0 0-0 28 11 Wade, Shaquera 2-9 0-2 2 3 2 0 1 1 0 0 0 0-0 2-5 0-0 4-4 0-0 1-1 2-3 0-0 0-0 Da Silva, Alana 0-0 0-0 0 0 0 0 0 0 3-7 2-3 0-3 6 2 1 0 0 5 0 0 0 1 4 0 3 0 0 00 Imani Tilford Knight, Meoshonti 0-0 0-2 3 2 19 0-0 4-7 1-2 0-0 Taja CummingsZaire O'Neil 1-2 10-13 0-1 0-0 0 1 1 5 5 10 22 Copeland, Ariyah 40 Walker, Jasmine 0-0 0-0 18 4-4 2 24 Chanin Scott 44 Martine Fortune 2-5 1-3 21-53 0-6 19-25 13 22 35 19 61 10 8 200 Totals 37-63 3-11 14-18 45 13 91 21 14 3rd: 8-17 47.1% 1-4 25.0% 5-6 83.3% 13-17 76.5% 0-3 0.0% 4-4 100.0% Officials: Carla Fountain, Dawn Marsh, Angelica Suffren Technical fouls: Georgia Tech-None. Alabama-None. Attendance: 640 Score by periods 1st 2nd 3rd 4th Total 14 15 14 16 59
 1st
 2nd
 3rd
 4th
 Total

 15
 12
 13
 7
 47

 28
 30
 22
 11
 91
 Score by periods Off T/O 6 24 Georgia Tech UAB 7 22 11 21 Georgia Tech Last FG - GT 4th-03:05, UA 4th-00:05. Largest lead - GT by 17 2nd-06:17, UA by 2 1st-07:52. GT led for 32:10. UA led for 02:24. Game was tied for 05:26 Last FG - UAB 4th-02:52, GT 4th-00:13. Largest lead - UAB None, GT by 44 4th-00:13. UAB led for 00:00. GT led for 40:00. Game was tied for 00:00 Score tied - 0 times. Lead changed - 0 times



<u>HISTORY</u>

Year-by-Year Records	4
Year-by-Year Results	45-5 ⁻
All-time Letterwinners and Coaches	52-53
All-time Series History	54-5
GT vs. the Conferences	56-5
Joseph vs. Opponents	58
Series History	59-68
Rankings History	69-70
ACC Tournament Results	7 [.]
Post-season Results	72
Honors and Awards	73-7
#ProJackets	70

*-ACC Regular Season Only



YEAR BY YEAR RECORDS

YEAR	COACH	OVERALL	ACC/FINISH*	ACC TOURN.	HOME	AWAY	NEUTRAL	POSTSEASON
1974-75	Jim Culpepper	6-16						
1975-76	Jim Culpepper	2-24						
1976-77	Jim Culpepper	19-8						
977-78	Jim Culpepper	23-4						
978-79	Jim Culpepper	18-8						
979-80	Jim Culpepper	2-23	1-7/t7th	0-1	1-9	0-12	1-2	
Culpepper	Totals (6 years)	70-83 (.458)	1-7 (.125)	0-1 (.000)	1-9 (.100)	0-12 (.000)	1-2 (.333)	
980-81	Benny Dees	8-19	1-6/7th	0-1	3-10	3-8	2-1	
Dees Total	ls (1 year)	8-19 (.296)	1-6 (.143)	0-1 (.000)	3-10 (.231)	3-8 (.273)	2-1 (.667)	
981-82	Bernadette McGlade	9-16	2-9/7th	0-1	7-8	2-7	0-1	
982-83	Bernadette McGlade	10-19	2-11/7th	0-1	5-7	1-9	3-3	
983-84	Bernadette McGlade	9-19	1-13/8th	0-1	6-7	2-10	1-2	
984-85	Bernadette McGlade	11-16	0-14/8th	0-1	8-8	2-9	1-1	
985-86	Bernadette McGlade	10-17	1-13/8th	0-1	8-8	2-8	0-1	
986-87	Bernadette McGlade	14-13	5-9/6th	0-1	8-5	4-7	2-1	
987-88	Bernadette McGlade	11-16	3-11/7th	0-1	6-7	4-8	1-1	
McGlade 1	Totals (7 years)	74-116 (.389)	14-80 (.149)	0-7 (.000)	48-50 (.490)	17-58 (.227)	8-10 (.444)	
988-89	Agnus Berenato	14-14	5-9/6th	0-1	9-6	2-6	3-2	
989-90	Agnus Berenato	13-17	4-10/t6th	0-1	6-5	3-10	4-2	
990-91	Agnus Berenato	15-13	3-11/7th	0-1	8-5	4-6	3-2	
991-92	Agnus Berenato	20-13	6-10/7th	2-1	6-5	6-7	8-1	3-0 (NWIT Champs)
992-93	Agnus Berenato	16-11	8-8/t4th	0-1	10-3	5-6	1-2	0-1 (NCAA 1st Rd.)
993-94	Agnus Berenato	12-15	5-11/7th	0-1	7-6	5-8	0-1	,
994-95	Agnus Berenato	14-16	5-11/6th	0-1	8-6	5-8	1-2	
995-96	Agnus Berenato	14-13	5-11/8th	0-1	10-4	2-8	2-1	
996-97	Agnus Berenato	15-12	7-9/7th	0-1	10-4	5-7	0-1	
997-98	Agnus Berenato	11-17	3-13/8th	1-1	6-8	4-8	1-1	
998-99	Agnus Berenato	13-14	6-10/6th	0-1	9-6	4-6	0-2	
999-00	Agnus Berenato	17-14	7-9/6th	1-1	9-6	7-6	1-2	2-1 (WNIT 3rd Rd.)
000-01	Agnus Berenato	14-15	5-11/8th	0-1	9-6	5-7	0-2	0-1 (WNIT 1st Rd.)
001-02	Agnus Berenato	15-14	7-9/t5th	0-1	8-6	6-5	1-3	0-1 (WNIT 1st Rd.)
002-03	Agnus Berenato	20-11	8-8/t4th	1-1	14-3	4-6	2-2	0-1 (NCAA 1st Rd.)
Berenato 1	Totals (15 years)	223-209 (.516)	84-150 (.359)	5-15 (.250)	129-79 (.620)	67-104 (.392)	27-26 (.509)	5-5 (.500)
003-04	MaChelle Joseph	14-15	5-11/8th	0-1	8-4	4-8	2-3	
004-05	MaChelle Joseph	13-14	4-10/8th	0-1	10-6	3-6	0-2	
05-06	MaChelle Joseph	14-15	2-12/11th	1-1	11-5	2-8	1-2	
006-07	MaChelle Joseph	21-12	9-5/6th	1-1	13-3	6-6	2-3	1-1 (NCAA 2nd Rd.)
007-08	MaChelle Joseph	22-10	7-7/5th	1-1	14-2	7-6	1-2	0-1 (NCAA 1st Rd.)
008-09	MaChelle Joseph	22-10	8-6/5th	0-1	13-2	5-5	4-3	1-1 (NCAA 2nd Rd.)
009-10	MaChelle Joseph	23-10	8-6/4th	1-1	12-2	8-6	3-2	0-1 (NCAA 1st Rd.)
010-11	MaChelle Joseph	24-11	9-5/t4th	2-1	14-3	6-4	4-4	1-1 (NCAA 2nd Rd.)
011-12	MaChelle Joseph	26-9	12-4/t3rd	2-1	10-3	10-2	6-4	2-1 (NCAA Sweet 16)
012-13	MaChelle Joseph	14-16	7-11/t-7th	0-1	7-8	5-6	2-2	0.4.41044.4.1011
013-14	MaChelle Joseph	20-12	9-7/7th	1-1	11-4	5-6	4-2	0-1 (NCAA 1st Rd.)
014-15	MaChelle Joseph	19-15	7-9/t-9th	1-1	11-6	6-6	2-3	1-1 (WNIT 2nd Rd.)
015-16	MaChelle Joseph	20-13	8-8/t-7th	1-1	13-5	5-6	2-2	1-1 (WNIT 2nd Rd.)
016-17	MaChelle Joseph	22-15	5-11/10th	1-1	16-5	3-9	3-1	5-1 (WNIT Finals)
017-18	MaChelle Joseph	20-14	6-10/10th	1-1	15-3	3-9	2-2	2-1 (WNIT 3rd Rd.)
	tals (15 years)	294-191 (.606)	106-122 (.465)	13-15 (.464)	178-61 (.745)	78-96 (.448)	38-37 (.507)	14-11 (.560)
975-2018 Te	eam Iotals	669-618 (.520)	206-365 (.361)	18-39 (.316)	359-209 (.632)	165-275 (.375)	76-76 (.500)	19-16 (.543)

	GEOR	RGIA TECH RECORDS				MILESTONE WINS	
Overall	669-6	618 / .520 (44 years)		Win	Date	Opponent	Score Score
Division I	601-5	558 / .519 (39 years)		1	1974-75	Gordon	51-33
Division III	68-60) / .531 (5 years)		50	1977-78	Tift	85-69
ACC		365 / .361 (37 years)		100	12/17/83	Georgia State	80-43
7.00	200 0	, co , lee , (e. years)		150	2/10/88	Auburn-Montgomery	89-72
First Wins				200	12/11/91	Florida State	70-68
Win	Date	Opponent	Score	250	1/5/95	Maryland	82-59
ACC	11/25/79	Wake Forest	94-67	300	11/28/98	Weber State	81-46
				350	1/17/02	North Carolina	81-62
ACC Road	1/31/82	Wake Forest	64-53	400	1/23/05	Miami	62-46
ACC Tourney	3/7/92	Maryland	68-67	450	1/2/08	Jackson State	79-42
Postseason	3/28/92	WisGreen Bay (NWIT)	78-77	500	2/5/10	Maryland	61-60
NCAA Tourney	3/17/07	DePaul	55-54	550	2/26/12	Clemson	62-50
				600	1/8/15	Boston College	80-77
				650	11/10/17	Appalachian State	75-41



JIM CULPEPPER

Head Coach: 1975-80

Seasons: 6

Record: 70-83 (.458)

	5 (6-16)		DECULT	00005
DATE	OPPONENT Shorter	H/A	RESULT	SCORE
			L	25-94
	Augusta College DeKalb Central		L	14-67
	Doridio Corida		L	25-83 31-105
	Berry Gordon		W	
	DeKalb South		W	51-33
				56-48
	Shorter		L	35-80
	Savannah		L	31-90
	Georgia		L	35-96
	Gordon		W	47-36
	Emory (Oxford)		W	52-28
	Tift College		L	45-82
	Augusta College		L	26-49
	DeKalb Central		L	49-94
	Florida State		L	22-58
	Tift College		L	33-51
	Shorter		L	20-72
	Georgia Baptist		L	38-50
	DeKalb South		W	56-45
	Tift College		W	67-53
	vs. Fort Valley State(1)	n	L	39-76
	vs. Tift College (1)	n	L	54-65
	6 (2-24)			
DATE	OPPONENT	H/A	RESULT	SCORE
	Augusta College		L	20-80
	Savannah		L	18-141
	Atlanta Christian		W	55-23

1975-76				
DATE	OPPONENT	H/A	RESULT	SCORE
	Augusta College		L	20-80
	Savannah		L	18-141
	Atlanta Christian		W	55-23
	Georgia State		L	30-80
	Auburn		L	28-89
	Georgia		L	22-77
	West Georgia		L	35-97
	Berry		L	13-107
	Shorter		L	31-81
	Albany State		L	33-93
	Tift College		L	50-67
	Auburn		L	28-78
	Albany State		L	22-105
	Tennessee Temple		L	35-55
	North Georgia		L	21-70
	Tift College		L	57-68
	Shorter		L	39-83
	North Georgia		L	25-78
	Tennessee Temple		L	43-68
	West Georgia		L	38-83
	Georgia State		L	40-101
	Augusta College		L	28-71
	Atlanta Christian		W	90-14
	Georgia		L	35-60
	vs. Berry (1)	n	L	41-109
	vs. North Georgia (1)	n	L	35-69

	vs. North Georgia (1)	n	L	35-69
1976-77				
DATE	OPPONENT	H/A	RESULT	SCORE
	Piedmont		L	38-61
	Maryville		W	50-28
	Spelman		W	52-32
	Covenant		W	62-26
	Georgia Baptist		W	68-47
	Rollins		W	69-52
	St. Leo's		W	69-29
	Covenant		W	59-37
	Tennessee Temple		W	55-53
	Piedmont		L	40-46
	Bryan		W	51-39
	Spelman		W	82-47
	Augusta College		L	47-48
	Tift College		L	64-72
	Armstrong State		W	57-54
	Tenn. Wesleyan		L	50-74
	Spelman		W	46-33

Atlanta Christian

Tift College		L	70-72
Georgia Baptist		W	63-40
Bryan		W	57-46
Georgia Baptist		W	60-46
Tenn. Wesleyan		L	43-53
Tennessee Temple		L	51-58
Atlanta Christian		W	99-34
vs. Morris Brown (1)	n	W	75-27
vs. Spelman (1)	n	W	55-43

1977-78	(23-4) OPPONENT	H/A	RESULT	SCORE
DAIL	Tennessee Temple	II/A	W	67-49
	Bryan		W	55-29
	Covenant		W	85-52
	Georgia Baptist		W	100-38
	Maryville		W	97-51
	Armstrong State		W	90-36
	Tennessee Temple		W	83-54
	Converse		W	83-62
	Piedmont		W	81-66
			W	90-73
	Armstrong State		L	65-84
	Augusta College		L	79-86
	Georgia College		W	
	Bryan			81-44
	Tift College		W	72-58
	Spelman		W	64-62
	UNC-Asheville		W	70-66
	Furman		L	77-79
	Augusta College		W	78-62
	Converse		W	86-67
	Convenant		W	69-50
	Piedmont		W	89-71
	Tulane		W	68-53
	Spelman		W	84-63
	Georgia Baptist		W	88-43
	Georgia College		W	83-70
	Tift College		W	85-69
	West Georgia (1)		L	79-94

1978-79 (18-8) Captain: Bonnie Tate

DATE OPPONENT H/A RESULT SCORE Georgia College W 85-49 N18 h N25 at Vanderbilt а W 69-67 (OT) N27 Covenant W 90-60 D1 at UNC-Asheville W 73-60 а D2 at Mars Hill 53-81 L

	at maro i iii	CA.	_	00 0 1
D9	at Georgia College	а	W	86-50
J5	at Augusta	а	L	54-58
J6	at Armstrong State	а	W	80-71
J8	at Tenn. Temple	а	W	78-34
J12	at Furman	а	W	88-68
J13	at Duke	а	L	55-70
J15	Tennessee Temple	h	W	100-47
J18	Erkskine	h	L	54-74
J20	UNC-Asheville	h	L	95-102 (307
J22	at Tift College	а	W	70-68
J25	Piedmont	h	W	78-49
J27	Armstrong State	h	L	51-61
J29	Georgia Southwestern	h	W	67-42
F1	Morris Brown	h	W	74-55
F3	at Piedmont	а	W	69-68
F5	Tift College	h	W	79-62
F8	Augusta	h	L	72-73
F12	at Covenant	а	W	92-65
F16	at Georgia Southwestern	а	W	90-68
F19	Vanderbilt	h	W	71-63
	vs. Berry (1)	n	L	68-92

1979-80 (2-23, 1-8 ACC/t-7th)

93-52

First seaso	on as a member of th	ne ACC		
DATE	OPPONENT	H/A	RESULT	SCORE
N14	at Georgia Southern	а	L	56-62
N17	at Vanderbilt	а	L	61-67
N20	Georgia State	h	L	62-85
N24	Virginia (2)	а	L	44-85
N25	vs. Wake Forest (2)	n	W	94-67
N27	at #11 Maryland	а	L	78-94
N30	at Georgia	a	L	78-97
D10	at Valdosta State	a	L	84-113
J3	Albany State	h	L	74-75
J5	Georgia Southern	h	L	77-81

J7	at #19 Mercer	а	1	59-85
		d	L	
J9	North Carolina	h	L	61-93
J12	at #8 NC State	а	L	38-97
J14	Furman	h	W	98-50
J16	Georgia	h	L	77-78
J18	Valdosta State	h	L	65-82
J21	Duke	h	L	71-72
J26	at Albany State	а	L	84-89 (OT)
J28	Vanderbilt	h	L	67-77
J31	at #16 Clemson	а	L	67-103
F2	at Wake Forest	а	L	71-80
F5	at Georgia State	а	L	57-75
F8	vs. #9 NC State (3)	n	L	48-99
F11	Mercer	h	L	73-87
F21	vs. Georgia Southern (1)	n	L	51-87

BENNY DEES

Head Coach: 1981

Seasons: 1

Record: 8-19 (.296)

1980-81 (8-19, 1-6 ACC/7th)

Captain:	Karen Kaınwater			
DATE	OPPONENT	H/A	RESULT	SCORE
N18	Maryland	h	L	64-82
N20	Florida State	h	W	97-84
N21	vs. Tift College (at GSU)	n	W	87-78
N28	Georgia	h	L	51-91
D15	at Miami	а	L	80-86
D16	at Florida International	а	W	79-43
J3	#9 NC State	h	L	55-74
J5	at Georgia State	а	L	52-73
J7	Clemson	h	L	53-75
J10	Tulane	h	W	72-58
J12	at Georgia	а	L	53-79
J14	at Albany State	а	L	73-85
J17	#18 Virginia	h	L	42-66
J21	Georgia State	h	L	70-76
J24	at North Carolina	а	L	75-82
J26	at Valdosta State	а	L	61-68
J28	Albany State	h	W	74-69
J31	at Georgia Southern	а	L	60-87
F4	Mercer	h	L	70-75
F6	at Duke	а	L	51-74
F10	Wake Forest	h	W	78-62
F12	vs. #16 Virginia (4)	n	L	49-61
F16	at Furman	а	W	83-54
F19	at Mercer	а	W	79-77
F21	Valdosta State	h	L	68-99
F24	Georgia Southern	h	L	64-80
F26	vs. Georgia (1)	n	L	70-89

BERNADETTE MCGLADE

Head Coach: 1982-88

Seasons: 7

Record: 74-116 (.389)

1981-82 (9-16, 2-9 ACC/7th)

Captain: L	eeAnn Woodhull	,		
DATE	OPPONENT	H/A	RESULT	SCORE
N14	Shorter	h	W	69-63
N19	Georgia Southwestern	h	W	78-56
N24	Berry	h	L	61-82
N27	at Duke	a	L	50-62
N28	at North Carolina	a	L	58-81
D1	Covenant	h	W	75-36
D4	at #16 Georgia	a	L	43-86
D14	at Clemson	а	L	50-72
J4	#7 NC State	h	L	62-76
J9	Vanderbilt	h	L	74-80
J11	West Georgia	h	W	57-55
J16	at Virginia	a	L	45-75
J19	Georgia State	h	W	57-51
J23	North Carolina	h	L	64-68
J24	East Carolina	h	L	46-80
J28	Miss. Univ for Women	h	W	75-59
J30	at #5 NC State	а	L	48-75
J31	at Wake Forest	а	W	64-53



J24

J27

J29

J31

F5

F7

F12

F14

F23

F25

F26

F27

YEAR BY YEAR RESULTS

F3	Mercer	h	L	47-69
F6	Duke	h	W	64-61
F8	#15 Georgia	h	L	52-69
F15	Virginia	h	L	51-56
F17	at #9 Maryland	а	L	64-77
F20	at Georgia State	а	W	71-67
F26	vs. Clemson (3)	n	L	54-62

1982-83 (10-19, 2-11 ACC/7th)						
Captains	Captains: LeeAnn Woodhull, Rochelle Laudenslager					
DATE	OPPONENT	H/A	RESULT	SCORE		
N21	at Virginia	а	L	59-80		
N23	Alabama	h	L	56-63		
N26	at Kennesaw St.	а	W	68-55		
N29	Covenant (Forfeit)		W	2-0		
D2	Georgia Southwestern	h	W	74-60		
D4	at #12 Georgia	а	L	56-90		
D15	at #3 Maryland	а	L	54-88		
D18	vs. Villanova (6)	n	L	59-68		
D19	vs. Pennsylvania (6)	n	W	67-59		
J3	Duke	h	L	43-55		
J6	North Carolina	h	L	58-99		
J8	#19 NC State	h	L	61-83		
J10	#3 Maryland	h	L	57-69		
J13	North Georgia	h	W	88-51		
J19	Georgia State	h	L	69-73		

а

а

а

а

h

h

n

n

1983-84 (9-19, 1-13 ACC/8th)

at #20 NC State

at North Carolina

at Georgia State

Clemson

at Duke

at Clemson

at Mercer

Virginia

Stetson

Drake (7)

Wake Forest

vs. South Florida (7)

vs. Pennsylvania (7)

vs. North Carolina (3)

aptains: Marv Lou Jicka. Marv Rucker. Kate Brandt

Captains	s: Mary Lou Jicka, Mary i	YUCKer, .	Kate Branat	
DATE	OPPONENT	H/A	RESUL	T SCORE
N25	vs. Miss Univ for Women	(9) n	W	76-61
N26	Stetson (9)	h	W	96-73
N30	at Alabama	а	L	49-79
D2	#3 Georgia (38)	n	L	52-89
D14	at #9 Maryland	а	L	59-80
D16	vs. West Virginia (10)	n		78-86 (OT)
D17	vs. Georgia State (10)	n	W	80-43
D18	at South Florida (10)	а	W	68-56
D21	at Stetson	а	W	69-62
J4	#12 NC State	h	L	52-65
J7	Duke	h	L	72-74
J11	at #17 Clemson	а	L	70-82
J16	#17 Maryland	h	L	48-67
J18	Queens College	h	W	84-56
J23	#16 Virginia	h	L	65-75
J25	#17 Clemson	h	L	72-79
J28	at North Carolina	а	L	73-81
J31	Georgia State	h	W	83-70
F4	at Wake Forest	а	L	70-79
F5	at East Carolina	а		56-61 (OT)
F9	at Georgia State	а	L	56-59
F11	at Duke	а	L	61-69
F13	at NC State	а	L	63-78
F18	at #11 Virginia	а	L	50-89
F20	#18 North Carolina	h	L	75-95
F23	South Florida	h	W	61-46
F25	Wake Forest	h	W	77-74
M2	vs. #15 Virginia (11)	n	L	58-75

1984-85 (11-16, 0-14 ACC/8th)

Captain: Cindy Cochran OPPONENT H/A RESULT SCORE DATE N21 Colorado W 76-56 N27 Presbyterian W 86-70 N29 #1 Georgia 69-100 h D1 Converse W 116-31 h D12 52-68 at Maryland а 77-56 D28 vs. Fordham (12) n W D29 vs. Wagner (12) W 81-70

J3	NC State	h	L	70-87
J5	at Wake Forest	а	L	49-54
J7	Arizona	h	W	65-59
J9	Clemson	h	L	81-84 (OT)
J12	Duke	h	L	58-65
J14	Maryland	h	L	67-69
J19	North Carolina	h	L	68-88
J21	#17 Virginia	h	L	47-71
J25	at Duke	а	L	67-75
J27	at North Carolina	а	L	50-81
J30	West Georgia	h	W	69-67
=3	at #20/#22 NC State	а	L	73-83
7	at Georgia State	а	W	69-68 (OT)
- 9	Wake Forest	h	L	55-77
- 11	at Clemson	а	L	75-95
-13	Georgia Southern	h	W	75-57
-16	at #17/#17 Virginia	а	L	67-97
-22	Western Carolina (9)	h	W	83-61
-23	Georgia State (9)	h	W	80-75
V 11	vs. #14/#14 NC State (11)	n	L	60-87

1985-86 (10-17, 1-13 ACC/8th)

Captains: Tory Ehle, Kristen Weinert

61-77

67-79

58-96

40-80

66-84

64-69

67-71

55-54

70-53

93-72

63-83

82-65

75-58

F28

W

W

DATE	OPPONENT I	H/A	RESUL	r score
N22	at Richmond	a	W	77-59
N24	at #18/#16 Virginia	h	Ľ	52-86
N29	South Florida (9)	h	W	95-69
N30	Chattanooga (9)	h	Ĺ	69-76
D2	Presbyterian	h	W	124-56
D4	at #2/#2 Georgia	a	Ĺ	58-93
D16	Clemson	h	Ē	80-90
D21	at Maryland	а	L	65-80
D31	Furman	h	W	85-81
J2	#18/#18 NC State	h	L	69-77
J4	Marshall	h	W	83-81
J11	Duke	h	L	69-78
J13	Maryland	h	W	73-66
J18	at Clemson	а	L	73-84
J22	Columbia	h	W	87-69
J25	at #18/NR Duke	а	L	61-77
J27	at #16/#16 North Carolina	а	L	65-88
F1	Wake Forest	h	L	60-73
F5	at Chattanooga	a	W	82-77
F7	at NC State	а	L	57-92
F9	at Wake Forest	а	L	62-75
F13	Georgia Southern	h	W	79-71
F15	#5/#5 Virginia	h	L	64-82
F20	UAB	h	W	67-66
F22	#17/#18 North Carolina	h	L	81-92 (OT)
F24	Georgia State	h	L	75-80
M1	vs. #3/#3 Virginia (11)	n	L	64-90

1986-87 (14-13, 5-9 ACC/6th)

		BEGIII	r score
			84-48
, ,			72-65
١ /			69-60
•			82-72
			77-65
			106-40
. ,			79-77
	h		74-58
	h		75-80
	h		81-80 (OT)
at #13/#13 NC State	а	L	63-74
at Wake Forest	а	W	95-82
at Georgia Southern	а	L	65-75
#4/#4 Virginia	h	L	66-76
at Clemson	а	W	81-78
at North Carolina	а	L	81-86
at Duke	а	L	66-85
#10/#10 Georgia	h	L	57-72
at #3/#3 Tennessee	а	L	74-100
Western Carolina	h	W	85-47
Duke	h	L	72-86
at #8/#9 Virginia	а	L	56-78
Wake Forest	h	W	72-70
at Maryland	а	L	76-93
#13/#15 NC State	h	L	69-78
Clemson	h	W	82-66
	S: Tory Ehle, Marielle Walk OPPONENT UC-Santa Barbara (13) Seton Hall (13) Chattanooga vs. Florida (14) vs. UAB (14) vs. Utah State (15) vs. Pepperdine (15) Auburn-Montgomery NR/#22 North Carolina #20/#19 Maryland at #13/#13 NC State at Wake Forest at Georgia Southern #4/#4 Virginia at Clemson at North Carolina at Duke #10/#10 Georgia at #3/#3 Tennessee Western Carolina Duke at #8/#9 Virginia Wake Forest at Maryland #13/#15 NC State	UC-Santa Barbara (13) h Seton Hall (13) h Chattanooga h vs. Florida (14) n vs. UAB (14) n vs. UAB (14) n vs. Pepperdine (15) n Auburn-Montgomery h NR/#22 North Carolina h #20/#19 Maryland h at #13/#13 NC State a at Georgia Southern a #4/#4 Virginia h at Clemson a at North Carolina a at Duke h 410/#10 Georgia h at #3/#3 Tennessee a Western Carolina h Duke h at #8/#9 Virginia h at #8/#9 Virginia h at #3/#3 Tennessee h Western Carolina h Duke h at #8/#9 Virginia h at #3/#3 Tennessee h b at #3	### State State State State State

vs. North Carolina (11) n

54-64

1987-88 (11-16, 3-11 ACC/7th)

Captains: Marielle Walker, Mandy Miller, Ida Neal

Captairis. Marielle Waiker, Maridy Miller, lua Near						
DATE	OPPONENT	H/A	RESULT	SCORE		
N27	UAB (13)	h	W	101-75		
N28	Monmouth (13)	h	W	76-70		
D2	at #11/#10 Georgia	а	L	71-92		
D5	vs. VCU (16)	n	W	73-63		
D6	vs. Fordham (16)	n	W	79-78		
D14	Southern	h	L	66-69		
D19	at Marist	а	W	66-45		
D20	at Iona	а	W	108-88		
J3	at #16/#15 Maryland	а	L	80-83		
J9	NC State	h	W	94-74		
J11	#4/#4 Tennessee	h	L	79-96		
J15	at #11/#11 Duke	а	L	71-77 (OT)		
J17	at North Carolina	а	L	74-82		
J20	at #7/#7 Virginia	а	L	69-90		
J23	#20/#23 Wake Forest	h	L	66-71		
J27	at Clemson	а	L	72-94		
J30	#17/#17 Duke	h	L	71-80		
F3	Clemson	h	L	74-90		
F5	at NC State	а	W	83-74		
F7	at #16/#17 Wake Forest	а	L	79-87		
F10	Auburn-Montgomery	h	W	89-72		
F13	North Carolina	h	W	76-74		
F16	#13/#13 Maryland	h	L	70-92		
F22	Coastal Carolina	h	W	92-60		
F25	#9/#10 Virginia	h	L	68-91		
F28	at Chattanooga	а	L	76-79		
M5	vs. #11/#12 Maryland (11	1) n	L	74-102		

AGNUS BERENATO

Head Coach: 1989-2003

Seasons: 15

Record: 223-209 (.516)

1988-89 (14-14, 5-9 ACC/6th)

Captains: Ida Neal, Tonia Rodd

DATE	OPPONENT	H/A	RESULT	SCORE
N25	Winthrop (13)	h	W	83-61
N26	Richmond (13)	h	W 84	1-80 (20T)
N28	#3/#3 Georgia	h	L	58-73
D2	vs. Georgia Southern (17)	n	L	60-61
D3	vs. UNC Asheville (17)	n	W	78-63
D13	Appalachian State	h	L	59-83
D17	vs. Howard (18)	n	W	87-82
D18	vs. Maine (18)	n	W	82-62
J2	Chattanooga	h	W	74-71
J4	#5/#5 Maryland	h	L	60-85
J7	at #19/#19 NC State	а	L	70-100
J8	at Wake Forest	а	L	57-85
J14	North Carolina	h	W	87-81
J18	at Clemson	а	L	56-83
J21	#13/#16 Virginia	h	W	105-80
J25	Mercer	h	W	89-70
J28	at Duke	а	W 6	97-94 (OT)
J29	at North Carolina	а	W	97-89
F1	Western Carolina	h	W	69-46
F4	at #15/#16 Virginia	а	L	74-91
F6	at #6/#4 Maryland	а	L	74-106
F11	Wake Forest	h	W	88-82
F13	Auburn-Montgomery	h	W	80-57
F15	at #3/#3 Tennessee	а	L	71-88
F18	#13/#13 NC State	h	L	79-87
F22	NR/#25 Clemson	h	L	62-89
F25	Duke	h	L	71-78
M4	vs. NR/#25 Clemson (11)	n	L	74-94

1989-90 (13-17, 4-10 ACC/6th)

Japtains: Theresa Gernatt, Shella Wagher					
DATE	OPPONENT	H/A	RESULT	SCORE	
N24	Tennessee State (19)	h	W	93-61	
N25	Furman (19)	h	L	92-108	
N29	at #4/#4 Georgia	a	L	70-85	
D2	vs. Loyola Marymount (16)	n	W	81-53	
D3	vs. Lafayette (16)	n	W	89-64	
D13	at Mercer	a	W	87-52	
D16	at Santa Clara	а	L	66-69	
D18	at San Francisco	a	L	67-85	
D19	at Pacific	а	L	68-88	



D31 J2 J6	at Chattanooga #6/#8 NC State Wake Forest	a h h	W W	94-82 79-78 52-70
			_	
J8	Auburn-Montgomery	h	W	89-63
J11	at North Carolina	а	W	90-73
J13	at Duke	а	L	68-72
J18	#15/#15 Maryland	h	W	70-68
J20	at #9/#9 Virginia	а	L	77-97
J24	at Clemson	a	L	69-77
J27	Duke	h	W	78-74
J30	at #23/#23 Maryland	а	L	52-83
F3	#12/#12 Virginia	h	L	65-94
F7	Mercer	h	W	83-66
F10	North Carolina	h	L	77-81
F12	NR/#25 Clemson	h	L	75-80
F16	at #9/#9 NC State	a	L	55-80
F18	at Wake Forest	a	L	59-73
F23	vs. Temple (7)	n	L	79-87
F24	vs. Southern Utah (7)	n	W	87-75
F25	vs. Boise State (7)	n	W	93-66
M3	vs. Virginia (11)	n	L	65-73

1990-91 (15-13, 3-11 ACC/7th)

Captains: Theresa Gernatt, Karen Lounsbury				
DATE	OPPONENT	H/A	RESULT	SCORE
N23	UNC-Wilmington (20)	h	W	101-79
N24	East Tenn. St. (20)	h	W	89-62
N30	vs. South Florida (21)	n	W	98-58
D1	Minnesota (21)	а	W	84-69
D5	at Rider	а	W	114-72
D8	vs. William & Mary (22)	n	W	78-60
D9	vs. Temple (22)	n	W	83-68
D20	vs. Campbell (23)	n	L	75-82
D21	at Furman (23)	a	W	89-85
D30	Winthrop	h	W	124-47
J2	Western Carolina	h	W	94-71
J4	at #2/#2 NC State	a	L	79-97
J6	at Wake Forest	а	L	72-85
J9	North Carolina	h	W	101-86
J13	Maryland	h	L	66-68
J16	Chattanooga	h	W	98-73
J19	#1/#1 Virginia	h	L	72-98
J23	#21/#20 Clemson	h	L	61-63
J26	Duke	h	L	79-93
F2	at #1/#1 Virginia	а	L	94-98
F4	at Maryland	а	L	79-93
F7	Wake Forest	h	W	74-67
F11	at #23/#20 Clemson	a	L	64-76
F16	#7/#8 NC State	h	L	74-98
F19	Mercer	h	W	85-61
F22	at North Carolina	a	W	83-63
F24	at Duke	а	L	76-89
M2	vs. Maryland (11)	n	L	73-91

1991-92 (20-13, 6-10 ACC/7th)

NWIT CHAMPIONS

	NWII GRAWFIUNS					
Captain						
DATE	OPPONENT	H/A	RESULT	SCORE		
N22	vs. Alcorn State (14)	n	W	98-69		
N23	vs. UAB (14)	n	L	72-91		
N29	Rider (20)	h	W	115-64		
N30	Chattanooga (20)	h	W	114-57		
D5	at Army	а	W	71-55		
D7	at Marist	a	W	93-63		
D11	at Florida State	а	W	70-68		
D28	Boston College (24)	n	W	97-61		
D29	vs. Santa Clara (24)	n	W	64-61		
D30	at Miami (Fla.) (24)	n	L	63-78		
J3	at Duke	a	L	76-80		
J5	at North Carolina	а	L	69-83		
J8	Wake Forest	h	W	74-56		
J11	Florida State	h	L	66-77		
J15	Coppin State	h	W	100-42		
J17	#16/#15 NC State	h	W	83-72		
J22	#15/#15 Clemson	h	L	69-73		
J25	at #2/#2 Virginia	a	L	74-79		
J27	at #1/#1 Maryland	а	L	54-75		
F4	at #15/#15 Clemson	а	W	59-57		
F8	#2/#2 Virginia	h	L	62-86		
F14	at Appalachian St.	а	W	95-73		
F17	#4/#1 Maryland	h	L	63-71		
F21	at Wake Forest	a	W	83-66		
F23	at NC State	а	L	70-86		

F29	#25/NR North Carolina	h	L	70-73
M2	Duke	h	W	75-53
M7	vs. #4/#5 Maryland (25)	n	W	68-67
M8	vs. #20/#20 Clemson (25)	n	W	74-73
M9	vs. #1/#1 Virginia (25)	n	L	69-70
M26	vs. WiscGreen Bay (26)	n	W	78-77
M27	vs. Nebraska (26)	n	W	73-68
M28	vs. Hawaii (26)	n	W	90-72

1992-93 (16-11, 8-8 ACC/t-4th) NCAA Tournament First Round

Captains: Laura Kauffman, Joyce Pierce					
DATE		H/A	RESU	LT SCORE	
)4	Hofstra (20)	h	W	111-62	
05	Mercer (20)	h	W	82-59	
013	at Minnesota	а	W	82-62	
016	Clemson (38)	h	W	86-68	
018	Appalachian St.	h	W	110-72	
029	Alabama (27)	n	L	101-103 (OT)	
030	Fordham (27)	n	W	69-68	
J5	#15/#14 North Carolina	h	W	73-63	
J8	at NC State	а	W	86-79	
J10	at Wake Forest	а	L	70-85	
J14	#3/#3 Maryland	h	L	66-77	
J18	Florida State	h	L	71-79	
J23	#10/#10 Virginia	h	L	81-107	
J26	at #21/#18 Clemson	а	L	80-85	
J29	at Duke	а	W	86-80 (OT)	
J31	at #16/#16 North Carolina	ı a	L	68-72 (OT)	
=3	East Tenn. State	h	W	88-55	
=5	at #11/#11 Virginia	а	L	53-88	
-7	at #7/#9 Maryland	а	L	70-75	
-12	at Florida State	а	W	61-46	
-16	Furman	h	W	86-72	
-19	NC State	h	W	92-89 (20T)	
21	Wake Forest	h	W	85-72	
-24	at Chattanooga	а	W	68-67 (OT)	
-26	Duke	h	W	72-67	
M6	vs. NR/#24 Clemson (25)	n	L	66-87	
V17	at Northwestern (28)	a	L	62-90	

1993-94 (12-15, 5-11 ACC/7th)

Captains: Renee Wilkinson, Demieta Keener

DATE	OPPONENT	H/A	RESULT	SCORE
D1	Minnesota	h	L 73	3-77 (OT)
D4	Stetson (20)	h	W	75-56
D5	St. Joseph's (20)	h	W	51-50
D14	at Georgia State (29)	а	W	82-58
D15	#25/#21 Georgia (29)	h	L	52-67
D18	at Florida State	а	W	65-62
D29	at Rider	а	L	66-69
J2	at #20/#20 Maryland	а	L	62-69
J5	Chattanooga	h	W	71-70
J7	NC State	h	W	75-60
J9	Wake Forest	h	W	70-60
J14	at Duke	а	L	59-77
J16	at #4/#4 North Carolina	а	L	51-87
J19	at Furman	а	W	79-63
J22	at #12/#11 Virginia	а	L	75-88
J26	at Clemson	а	L	52-77
J30	Maryland	h	L	46-67
F1	Florida State	h	W	63-51
F6	#10/#11 Virginia	h	L	54-82
F9	at East Tenn. State	а	W	88-73
F12	#3/#3 North Carolina	h	L	79-89
F14	at Mercer	а	W	62-57
F18	at NC State	а	L	53-71
F20	at Wake Forest	а	L	69-70
F25	Clemson	h	L	51-55
F27	Duke	h	W	61-56
M5	vs. #5/#6 North Carolina	(25) n	L	55-78

1994-95 (14-16, 5-11 ACC/6th)

Captains: Demieta Keener, Christie Finney					
DATE	OPPONENT	H/A	RESULT	SCORE	
N28	Furman	h	W	78-60	
D2	Butler (20)	h	L	66-67	
D3	Cornell (20)	h	W	90-66	
D10	Lafayette	h	W	95-38	
D12	Georgia Southern (30)	h	W	79-66	
D13	#14/#14 Georgia (30)	h	L	81-113	
D15	at Chattanooga	а	W	74-71	
D19	vs. UCLA (7)	n	L	69-81	

D20	at Alaska-Anch. (7)	а	L	85-87
D21	vs. Army (7)	n	W	85-51
D30	at Fairfield	а	W	111-66
J5	Maryland	h	W	82-59
J7	at #4/#4 North Carolina	а	L	62-74
J12	Wake Forest	h	W	83-77
J15	NC State	h	L	67-81
J18	#25/NR Duke	h	L	71-80
J21	#12/#14 at Virginia	а	1	53-73
J23	Florida State	h	ī	58-60
J26	at Clemson	а	L	56-68
J30	at Florida State	а	W	68-57
F5	at Maryland	а	W	67-59
F8	#11/#11 North Carolina	h	L	62-84
F11	at Wake Forest	а	L	61-66
F13	Georgia State	h	W	107-62
F16	at NC State	а	L	64-80
F18	at #22/#25 Duke	а	L	68-77
F20	#6/#7 Virginia	h	L	53-61
F22	at Mercer	а	W	82-49
F25	Clemson	h	W	68-60
МЗ	vs. NC State (25)	n	L	70-88

1995-96 (14-13, 5-11 ACC/8th)

Captains: Kisha Ford, Shea Matlock

DATE	OPPONENT	H/A	RESULT	SCORE
N14	MdEastern Shore (20)	h	W	93-43
N25	Illinois (20)	h	W	70-60
D2	vs. New Hampshire (29)	n	W	90-72
D3	at Manhattan (29)	n	W	90-61
D13	Chattanooga	h	W	81-62
D28	Western Carolina (31)	h	W	88-48
D29	Seton Hall (31)	h	W	82-67
J1	Appalachian St.	h	W	95-68
J2	at Maryland	а	L	60-61
J6	North Carolina	h	L	74-78
J10	at Wake Forest	а	L	67-81
J15	at #11/#13 NC State	а	L	63-68
J17	at #13/#16 Duke	а	L	66-78
J20	#7/#7 Virginia	h	L	58-79
J22	Florida State	h	W	97-65
J25	#18/#19 Clemson	h	W	55-38
J29	at Georgia State	а	W	76-60
J31	at Florida State	а	L 85	-90 (3OT)
F3	Maryland	h	W	59-30
F7	at North Carolina	а	L	72-88
F11	Wake Forest	h	W	75-65
F14	NC State	h	L	64-73
F17	Duke	h	L	55-70
F20	at Virginia	а	L	62-80
F25	at #17 Clemson	а	W	72-62
F27	at Mercer	а	L	61-64
F29	vs. Florida State (25)	n	L	51-64

1996-97 (15-12, 7-9 ACC/7th)

Captains	s: Kisha Ford, Tiffany Martii	7		
DATE	OPPONENT	H/A	RESULT	SCORE
V25	Mercer	h	W	98-79
V28	Drexel (20)	h	W	84-65
V29	#9/#12 Notre Dame (20)	h	L	69-76
03	at Appalachian St.	а	W 8	8-80 (OT)
012	at #17/#16 Duke	а	L	65-74
021	at St. Mary's	а	L	59-66
)22	at San Jose State	а	W	68-53
)29	William & Mary (31)	h	W	78-53
030	Manhattan (31)	h	W	105-63
J2	Maryland	h	W	44-40
J5	#7/#7 NC State	h	W	73-72
J8	at Chattanooga	а	W	72-56
J11	at #16/#15 North Carolina	a a	L	53-80
J13	#12/#11 Clemson	h	L	59-67
J16	at #8/#8 Virginia	а	L	53-74
J19	at Wake Forest	а	W	80-65
J22	Florida State	h	W	75-51
J27	#22/#21 Duke	h	L	58-83
J30	#6/#8 North Carolina	h	L	77-80
4	Georgia State	h	W	76-56
8	#19/#18 at Clemson	а	L	50-52
10	at Florida State	а	W	68-60
-13	#9/#8 Virginia	h	W	72-60
16	Wake Forest	h	W	83-67
19	at Maryland	а	L	69-73
-23	at NC State	а	L	69-82

.TS

ΥE	AR BY YE	AR	RES	UĽ
F28	vs. #13/#10 Virginia (32)			63-
	0 1 7			
	98 (11-17, 3-13 ACC/ 8 s: Joannah Kauffman, She		rk	
DATE	OPPONENT	H/A	RESULT	SCOI
N15	at American	а	L	66-
N18	at Georgia State	а	W	73-
N22	at Maryland	а	L	42-
N24	at Mercer	а	W 7	'0-65 (C
N28	Charleston Southern (20)	h	W	87-
N29	Boston College (20)	h	W	81-
D1	Chattanooga	h	W	70-
D3	Davidson	h	L	72-
D6	#9/#10 Virginia	h	W	84-
D29	St. Mary's (33)	h	W 6	9-60 (0
D30	#20/20 Auburn (33)	h	L	41-
J2	#18/#4 NC State	h	L	63-
J4	at #23/22 Duke	а	L	56-
J8	#8/7 North Carolina	h	L	48-
J11	at Wake Forest	а	W	80-
J18	Florida State	h	L	53-
J22	at #19/#22 Clemson	а	L	56-
J24	Belmont	h	W	76-
J26	Maryland	h	L	57-
J30	at #16/13 Virginia	а	L	57-
F1	at #7/9 NC State	а	L	60-
F5	#14/16 Duke	h	L	55-
F8	at #5/5 North Carolina	а	L	58-
F13	Wake Forest	h	W	58-
F19	at Florida State	а	L	56-
F22	#19/#9 Clemson	h	L	58-
F26	vs. Wake Forest (32)	n	W	78-
F27	vs. #8/10 Duke (32)	n	1	56-1

Captains: Kenya Williams, Kelly Muli

DATE	OPPONENT	H/A	RESULT	SCORE
N15	American	h	L	67-87
N21	at Davidson	a	W	88-70
N24	Mercer	h	W	78-50
N27	Samford (34)	h	W	96-62
N28	Weber State (34)	h	W	81-46
D3	at #9/8 North Carolina	a	L	68-85
D5	at #17/14 NC State	a	W	74-73
D16	at Chattanooga	a	W	94-60
D19	Georgia State	h	L	56-66
D29	St. Francis, N.Y. (33)	h	W	90-45
D30	Lafayette (33)	h	W	100-52
J2	Florida State	h	W	92-70
J4	at Wake Forest	а	L	72-77
J7	at #13/17 Duke	a	L	46-113
J10	#12/10 Clemson	h	L	56-61
J14	at #22/23 Virginia	a	L	62-82
J18	#5/4 Georgia (35)	n	L	82-88
J21	Maryland	h	W	72-56
J24	#7/6 North Carolina	h	W	91-84
J28	NC State	h	L	73-93
J31	at Florida State	a	W	86-78
F3	Wake Forest	h	W	74-58
F7	#9/11 Duke	h	L	73-74
F11	at #19/19 Clemson	a	L	41-69
F18	#17/17 Virginia	h	L	73-86
F21	at Maryland	a	L	79-92
F27	vs. #13/14 North Carolin	na (32) n	L	71-87

1999-2000 (17-14, 7-9 ACC/6th)

WNIT Quarterfinals

Captains: Danielle Donehew, Niesha Butler

Сартан ю.	Capianis. Daniene Donenew, Niesna Dunei					
DATE	OPPONENT	H/A	RESULT	SCORE		
N23	at Georgia State	а	W	75-51		
N26	Elon (34)	h	W	85-53		
N27	Hofstra (34)	h	W	89-61		
N30	#6/6 NC State	h	L	70-80		
D4	Clemson	h	W	81-62		
D7	Charleston Southern	h	W	103-65		
D9	#25 Mississippi St.	h	L	56-71		
D19	at Monmouth	а	W	79-68		
D21	at St. Francis, N.Y.	а	W	91-60		
D29	Western Michigan (33)	h	W	95-89 (OT)		
D30	Pittsburgh (33)	h	L	69-75		
J3	at Virginia	а	L	70-83		
J6	at Wake Forest	а	W	73-62		
J9	#14/10 Duke	h	L	45-64		

J13	#15/12 North Carolina	h	W	55-44
J16	at Florida State	а	L	64-93
J20	vs. #7/7 Georgia (35)	n	L	58-86
J23	at Maryland	а	W	73-67
J31	at Clemson	а	L	43-72
=3	at #24/23 Virginia	а	L	65-66
-6	Wake Forest	h	W	60-54
- 11	at #14/12 Duke	а	L	51-83
-13	at North Carolina	а	L	62-85
-17	Florida State	h	L	74-77
24	at #14/11 NC State	а	W	69-52
27	Maryland	h	W	60-49
M4	vs. #15/14 NC State (36)	n	W	71-62
M5	vs. #12/10 Duke (36)	n	L	56-77
V116	Southern Miss (37)	h	W	76-71 (OT)
M18	at Chattanooga (37)	а	W	81-74
M21	at Arkansas (37)	а	L	67-78

2000-01 (14-15, 5-11 ACC/8th)

WNIT First Round

Captains: Niesha Butler, Jaime Kruppa, Alex Stewart

DATE	OPPONENT	H/A	RESULT	SCORE
N24	Cornell (34)	h	W	74-68
N25	Mt. St. Mary's (34)	h	W	102-90
N29	Georgia State	h	W	75-70
D3	at #16/16 Miss. St.	а	L	68-88
D6	at #21/19 NC State	а	L	63-77
D8	vs. #5/6 Georgia (35)	n	L	61-78
D17	Dartmouth	h	W	79-62
D19	at Wagner	а	W	73-50
D21	at Hofstra	а	W	77-74
D29	St. Francis, Pa. (33)	h	W	94-51
D30	Fresno State (33)	h	W	87-56
J2	at North Carolina	а	W	82-75
J5	Florida State	h	L	65-66
J7	NR/#25 Virginia	h	W	70-65
J11	at #5/5 Duke	а	L	83-86
J18	#20/20 Clemson	h	L	64-72
J21	Maryland	h	L	62-66
J25	at Wake Forest	а	L	71-79
J30	Charleston Southern	h	W	94-65
F1	North Carolina	h	L	63-85
F5	at Florida State	а	L	69-89
F8	at NR/#24 Virginia	а	W	87-70
F12	#4/4 Duke	h	L	54-74
F15	#21/20 NC State	h	L	68-74
F19	at NR/#22 Clemson	а	L	49-68
F22	at Maryland	а	W	66-62
F25	Wake Forest	h	W	79-63
M2	vs. North Carolina (36)	n	L	64-79
M15	at Mississippi St. (37)	а	L	73-77

2001-02 (15-14, 7-9 ACC/t-5th)

WNIT First Round Cantains: Nina Barlin, Milli Martinez, Regina Tate

Captains:	Nına Barlın, Mıllı Martınez,	Regina	late	
DATE	OPPONENT I	I/A	RESULT	SCORE
N16	Kansas State	h	L	70-74
N18	at Long Island	а	W	80-49
N23	UNC Asheville (34)	h	W	88-56
N24	Eastern Washington (34)	h	W	91-36
D1	vs. Arkansas State (39)	n	W	77-52
D2	vs. Southern (39)	n	L	47-56
D5	Florida State	h	L	78-87
D8	at Fordham	а	W	51-49
D18	at Georgia State	а	W	71-68
D27	vs. #10/#8 Georgia (40)	n	L	52-69
D30	#6/#9 Duke	h	L	60-76
J4	at Wake Forest	а	W	65-56
J6	at NC State	а	L	63-75
J10	Virginia	h	W	92-61
J14	Maryland	h	W	61-58
J17	at #17/#17 North Carolina	а	W	81-62
J20	at Florida State	а	W	73-56
J26	Clemson	h	W	83-78
J29	Charleston Southern	h	W	79-52
J31	at #5/#5 Duke	а	L	50-86
F3	Wake Forest	h	L	61-64
F7	NC State	h	W	69-57
F11	at Virginia	а	L	79-85
F14	at Maryland	а	L	70-81
F17	#20/#22 North Carolina	h	L	62-71
F21	at Clemson	а	L	65-68
F23	Morris Brown	h	W	111-40

M2	vs. Virginia (36)	n	L	58-60
M13	vs. Miami (37)	h	L	64-73

2002-03 (20-11, 8-8 ACC/t-4th) **NCAA First Round**

Captains: Nina Barlin, Megan Isom, Sonia Mallorv

Captains:	NINA BARIIN, IVIEGAN ISOM,	, Sonja	a ivialiory	
DATE	OPPONENT	H/A	RESULT	SCORE
N15	Charlotte	h	W	67-57
N17	at #5/#5 Kansas St.	а	L	59-83
N26	Long Island	h	W	82-47
N29	ETSU (34)	h	W	85-35
N30	Miami (Ohio) (34)	h	W	78-62
D5	Mercer	h	W	96-50
D15	at UCF	а	W	62-58
D18	Georgia State	h	W	65-46
D21	Fordham	h	W	69-53
D27	vs. #24/#22 Georgia (40)	n	W	65-61
D30	St. John's (33)	h	W	61-53
D31	East Carolina (33)	h	W	88-75
J2	#11/#12 North Carolina	h	L	67-72
J5	at Maryland	а	L	63-71
J13	#1/#1 Duke	h	L	59-79
J16	at Virginia	а	L	63-74
J20	at Florida State	а	L	47-66
J23	Clemson	h	W	89-78 (ot)
J26	NC State	h	W	64-54
J31	at Wake Forest	а	W	74-70
F2	at #7/#6 North Carolina	а	L	64-76
F7	Maryland	h	W	59-51
F13	at #2/#2 Duke	а	L	43-82
F16	Virginia	h	L	54-56
F19	Florida State	h	W	86-56
F23	at Clemson	а	W	78-63
F27	at NC State	а	W	78-60
M3	Wake Forest	h	W	77-60
M8	vs. Florida State (36)	n	W	64-59
M9	vs. #2/#2 Duke (36)	n	L	52-76
M22	vs. Virginia Tech (41)	n	L	59-61

MACHELLE JOSEPH

Head Coach: 2003-pres.

Seasons: 15

Record: 294-191 (.606)

2003-04 (14-15, 5-11 ACC/8th)Captains: Megan Isom, Jasmina Pacariz, Alex Stewart, Fallon

Stokes	,	,	,	
DATE	OPPONENT	H/A	RESULT	SCORE
N21	at Florida Atlantic	а	W	73-62
N27	vs. James Madison (42)	n	W	60-53
N28	vs. West Virginia (42)	n	L	61-75
N29	vs. SW Missouri St. (42)	n	W	78-71
D2	Davidson	h	W	60-54
D6	at Georgia State	а	W	69-64
D14	Central Florida	h	W	70-48
D18	at Old Dominion	а	L	56-67
D21	at Princeton	а	W	67-66
D27	vs. #11/#12 Georgia (40)	n	L	62-78
D30	William & Mary(33)	h	W	67-57
D31	Florida A&M (33)	h	W	84-45
J2	Florida State	h	W	66-59
J8	#1/#2 Duke	h	L	45-77
J12	at Virginia	а	L	59-60
J15	at Maryland	а	L	87-91
J18	Clemson	h	L	61-75
J22	at #13/#11 North Carolina	a	L	56-63
J25	at Florida State	а	W	73-62
J29	Wake Forest	h	L	55-57
F1	at NC State	а	L	71-75
F7	at #2/#2 Duke	а	L	41-81
F12	Virginia	h	W	65-55
F15	Maryland	h	W	58-57
F19	at Clemson	а	L	47-59
F23	#11/#15 North Carolina	h	L	46-58
F26	NC State	h	W	76-61
F29	at Wake Forest	h	L	61-63
M5	vs. Wake Forest (36)	n	L	59-61



2004-05 (13-14, 4-10 ACC/8th)

Captains	: Megan Harping, Kasha i	Terry, Je	essica William	IS
DATE	OPPONENT	H/A	RESULT	SCORE
N19	Georgia State	h	W	72-30
N23	Old Dominion	h	W	71-64
N28	Princeton	h	W	60-50
D3	#6/#6 Georgia	h	W	55-49
D5	Grambling State	h	W	66-52
D12	at Tulsa	а	L	47-55
D17	at St. John's	а	L	65-69
D21	Samford	h	W	64-52
D30	Mississippi Valley State (3	3) h	W	74-41
D31	Alcorn State (33)	h	W	62-43
J3	UAB	h	W	74-49
J6	at Florida State	а	W	59-58
J10	Virginia	h	L	38-61
J13	#15/#17 Maryland	h	L	65-72
J17	at #1/#1 Duke	а	L	59-82
J23	at Miami	а	W	62-46
J26	Clemson	h	W	53-48
J30	#12/#5 North Carolina	h	L	41-55
F3	at #20/#21 Maryland	а	L	67-84
F6	at Wake Forest	а	W	40-37
F10	#23/#24 NC State	h	L	59-83
F13	Arkansas (43)	n	L	59-71
F16	at Virginia Tech	а	L	48-73
F20	#3/#4 Duke	h	L	55-73
F24	at Clemson	а	L	49-58
F27	Florida State	h	L	49-51
M4	Miami (36)	n	L	58-60

2005-06 (14-15, 2-12 ACC/11th)

Captains: Megan Harping, Kasha Terry, Jessica Williams,

Cheytori	ia Phillips			
DATE	OPPONENT	H/A	RESULT	SCORE
N18	at UAB	а	W	68-55
N20	Arkansas-Pine Bluff	h	W	74-36
N23	College of Charleston	h	W	66-50
N27	Appalachian State	h	W	68-45
N30	at Georgia State	а	W	60-51
D4	at #17/#17 Georgia	а	L	66-72
D9	San Diego	h	W	56-51
D18	Tulsa	h	W	54-38
D20	Longwood	h	W	81-41
D22	Troy	h	W	69-43
D30	Alabama State(33)	h	W	76-46
D31	UMass (33)	h	W	57-43
J5	Miami	h	L	63-75
J8	at Clemson	а	L	63-72
J11	#2/#2 Duke	h	L	59-67
J15	vs. Kentucky (43)	n	L	62-66
J18	at #4/#3 North Carolina	а	L	56-85
J22	Wake Forest	h	W	66-61
J26	at #6/#6 Maryland	а	L	71-79
J29	Clemson	h	W	83-64
F2	Florida State	h	L	54-59
F5	#1/#1 North Carolina	h	L	56-75
F9	at #21/#22 Boston Colle	ege a	L	55-57
F12	at NC State	а	L	53-65
F19	Virginia Tech	h	L	54-70
F23	at Virginia	а	L	51-57
F26	at Miami	а	L 85	-90 (20T)
M2	vs. Miami (36)	n	W	79-62
МЗ	vs. Maryland (36)	n	L	66-71

2006-07 (21-12, 9-5 ACC/6th)

NCAA Second Round

Captains: Janie Mitchell, Chioma Nnamaka

DATE	OPPONENT	H/A	RESULT	SCORE	
N10	Mercer	h	W	87-48	
N14	at Appalachian State	a	W	79-53	
N16	Georgia State	h	W	83-41	
N20	at Temple	а	L	62-76	
N24	at San Diego	а	L	59-62	
D3	#8/#8 Georgia	h	L	69-79	
D6	Kennesaw State	h	W	81-43	
D10	Jacksonville	h	W	79-57	
D18	at Northwestern	a	W	82-68	
D20	at College of Charleston	a	W	82-50	
D29	Alcorn State (33)	h	W	76-54	
D30	Mississippi State (33)	h	L	56-62	
J2	#2/#2 North Carolina	h	L	57-69	

J7 at Clemson a W D10 Jacksonville h W D18 at Northwestern a W D20 at College of Charleston a W D29 Alcorn State (33) h W D30 Mississippl State (33) h L	63-57 79-57 82-68 82-50 76-54 56-62
D18 at Northwestern a W D20 at College of Charleston a W D29 Alcorn State (33) h W	82-68 82-50 76-54
D20 at College of Charleston a W D29 Alcorn State (33) h W	82-50 76-54
D29 Alcorn State (33) h W	76-54
` '	
D30 Mississippi State (33) h L	56-62
J2 #2/#2 North Carolina h L	57-69
J4 Winston-Salem State h W	73-43
J7 at Clemson a W	63-57
J10 at #3/#3 Duke a L	51-83
J15 Miami h W	52-37
J18 at North Carolina a L	31-78
J21 vs. #14/#11 Vanderbilt (43)n L	55-72
J25 Boston College a W	60-49
J28 at Wake Forest a W	58-45
F1 #4/#4 Maryland h W	77-72
F5 at Virginia Tech a L	68-73
F9 at Florida State a L	52-63
F11 NC State h W	69-62
F15 at Miami a W	66-45
F19 Clemson h W	62-59
F22 Virginia h W	73-49
F25 Longwood h W	75-46
M1 vs. Miami (36) n W	66-52
M2 vs. #6/#5 Maryland (36) n L	59-75
M17 vs. DePaul (44) n W	55-54
M19 vs. Purdue (44) n L	63-76

2007-08 (22-10, 7-7 ACC/5th)

NCAA First Round

Captains: Jill Ingram, Janie Mitchell, Chioma Nnamaka, Jacqua Williams

vviiiiams				
DATE	OPPONENT	H/A	RESULT	SCORE
N9	Davidson	h	W	69-50
N13	at Tulane	а	W	66-61
N18	Temple	h	W	59-49
N21	Northwestern	h	W	55-46
N28	at Iowa	а	W	76-57
D2	at #7/8 Georgia	а	L	64-71
D6	South Carolina Upstate	h	W	92-45
D9	Georgia Southern	h	W	78-50
D16	at Mississippi State	а	W	70-58
D18	at Mississippi Valley State	а	W	79-67
D22	at Georgia State	а	W	79-67
D29	Chicago State (33)	h	W	57-31
D30	Kennesaw St. (33)	h	W	83-68
J2	Jackson State	h	W	79-42
J5	at #4/4 North Carolina	а	L	78-99
J10	Wake Forest	h	W	57-47
J13	Miami	h	W	68-65
J17	at NC State	а	W	67-63
J20	at #4/4 Maryland	а	L 95-	·99 (20T)
J24	#10/10 Duke	h	L	47-73
J31	Clemson	h	W	77-59
F3	Florida State	h	W	83-73
F7	at Miami	а	L	52-54
F10	#3/3 North Carolina	h	L	61-75
F12	Savannah State	h	W	82-28
F18	at Boston College	а	L	53-62
F24	at Clemson	а	W	74-58
F29	Virginia Tech	h	W	76-43
M2	at Virginia	а	L101-	103 (20T)
M6	vs. Miami (36)	n	W	76-49
M7	vs. #25/25 Virginia (36)	n	L	43-52
M22	vs. Iowa State (45)	n	L	55-58

2008-09 (22-10, 8-6 ACC/5th)

NCAA Second Round

Captains: Alex Montgomery, Jacqua Williams

DATE	OPPONENT	H/A	RESULT	SCORE
N14	Troy	h	W	73-49
N16	at #1/1 Connecticut	а	L	71-82
N19	Kennesaw State	h	W	77-49
N22	Mississippi Valley State	h	W	72-37
N26	Georgia State	h	W	74-56
N29	vs. #9/11 Texas (46)	n	L	68-76
N30	vs. Tennessee Tech (46)	n	W	68-56
D3	#21/24 Michigan State	h	W	70-57
D5	Georgia	h	W	57-42
D13	vs. Oregon (47)	n	W	74-59
D18	vs. Winthrop (48)	n	W	65-27
D20	vs. UT-Arlington (48)	n	W	63-56

030	Florida A&M	h	W	77-42
J4	Tulane	h	W	69-52
J8	Boston College	h	L	64-65 (OT)
J12	at Miami	а	W	68-50
J18	at Florida State	а	L	49-59
J22	#2/3 North Carolina	h	W	66-62
J25	at #4/8 Duke	а	L	34-60
J29	Miami	h	W	68-42
-1	Clemson	h	W	49-41
-3	at Wake Forest	а	L	60-68
8	NC State	h	W	67-54
11	at Savannah State	а	W	89-34
-15	at #8/7 North Carolina	а	L	50-73
19	Maryland	h	L	79-87
-22	at Clemson	а	W	89-54
26	at Virginia Tech	а	W	73-68 (OT)
V 11	#22/19 Virginia	h	W	74-66
M5	vs. Clemson (36)	n	L	69-81
M22	at Iowa (49)	а	W	76-62
M24	vs. #4/4 Oklahoma (49)	n	L	50-69

2009-10 (23-10, 8-6 ACC/4th)

NCAA First Round

Captains: Brigitte Ardossi, Deja Foster, Alex Montgomery

DATE	OPPONENT	H/A	RESULT	
N13	Winthrop	h	W	63-30
N15	at Oklahoma State	а	L	64-70
N21	Florida Gulf Coast	h	W	58-48
N27	vs. Seton Hall (50)	n	W	57-51
N28	at Long Island (50)	а	W	73-56
D2	at Penn State	а	W	64-60
D6	at #13/16 Georgia	а	L	50-56
D13	Mississippi Valley State	h	W	89-41
D16	Oregon	h	W	87-69
D18	at Kennesaw State	а	W	94-48
D20	Arizona	h	W	70-48
D22	at Georgia State	а	W	62-50
D28	vs. Hampton (51)	n	W	63-54
D29	at Florida International	а	W	68-57
J2	Army	h	W	76-47
J6	at #7/7 North Carolina	а	L	78-89
J11	Clemson	h	W	72-58
J14	Wake Forest	h	W	72-66
J17	at Boston College	а	L	51-77
J21	Savannah State	h	W	80-51
J24	at #25/22 Virginia	а	L	55-57
J27	Miami	h		30-73 (OT)
J31	Virginia Tech	h	W	61-47
F5	at Maryland	а	W	61-60
F8	at Clemson	а	W	68-53
F15	#10/10 Florida State	h	L	59-69
F19	#8/7 Duke	h	L	50-64
F21	at Miami	а	W	77-73
F26	North Carolina	h	W	64-57
J28	at Nc State	а	L	46-54
M5	vs. Wake Forest (36)	n	W	52-45
M6	vs. #9/8 Duke (36)	n	L	55-67
M21	vs. Arkansas Little Rock	(52)n	L	53-63

2010-11 (24-11, 9-5 ACC/t-4th)

NCAA Second Round

Deia Foster Alex Montgomery Metra Walthour

Japtairis	i: Deja Foster, Alex Montgi	ornery, n	vietra vvaitrio	Uľ
DATE	OPPONENT	H/A	RESULT	SCORE
V12	Georgia State	h	W	66-56
V14	at Old Dominion	а	L	63-65
V17	Kennesaw State	h	W	79-60
V19	Prairie View A&M	h	W	61-37
V21	#1/1 Connecticut	h	L	51-71
V25	vs. #12/12 Georgetown (42) n	L	58-67
V26	vs. #4/4 Tennessee (42)	n	L	42-66
V27	vs. Missouri (42)	n	W	61-46
01	Northwestern	h	W	67-63
03	Middle Tennessee State	h	W	68-48
05	#21/22 Georgia	h	W	69-53
021	at Portland State	а	W	69-53
023	at Washington	а	W	60-27
028	Mercer	h	W	101-44
030	Tennessee State	h	W	82-11
J2	Jacksonville State	h	W	81-52
J6	#8/8 North Carolina	h	W	71-70
J9	at Clemson	a	W	64-53
J13	Virginia	h	W	68-48
J17	at Wake Forest	а	W	54-46



J21	at #3/3 Duke	а	L	32-69
J23	Boston College	h	W	67-54
J27	at Virginia Tech	а	W	78-57
J30	at #16/22 Miami	а	L	74-84 (OT)
F3	#12/10 Maryland	h	L	53-56
F11	at #19/15 Florida State	a	L	60-73
F13	NC State	h	W	74-65
F17	Clemson	h	W	72-46
F24	at #13/16 North Carolina	а	W	64-57
F27	#12/14 Miami	h	L	59-70
M3	vs. Virginia Tech (36)	n	W	81-58
M4	vs. #13/15 Maryland (36)	n	W	70-64
M5	vs. #8/7 Duke (36)	n	L	66-74
M19	vs. Bowling Green (53)	n	W	69-58
M21	vs. #18/24 Ohio State (53)	a	L	60-67

2011-12 (26-9, 12-4 ACC/t-3rd) NCAA Sweet 16

Captains: LaQuananisha Adams, Mo Bennett, Sasha Goodlett, Chelsea Regins, Metra Walthour

Home games played at the Arena at Gwinnett Center, finale vs.

Clemson played at Morehouse College				
DATE	OPPONENT	H/A	RESULT	SCORE
N11	Alabama State	h	W	97-37
N13	Old Dominion	h	W	87-56
N19	at Marquette	а	W	74-63
N22	Kennesaw State	h	W	94-51
N25	vs. #13/13 Rutgers (54)	n	L	40-59
N26	vs. RV/18 Green Bay (54)	n		2-67 (OT)
N30	Nebraska	h	W	73-57
D4	at #15/14 Georgia	а	L	68-75
D11	at Middle Tennessee State	а	W	58-47
D16	at Georgia State	а	W	85-50
D19	vs. SIU-Edwardsville (48)	n	W	80-38
D21	vs. Central Arkansas (48)	n	W	67-61
D29	North Carolina A&T	h	W	74-57
J2	at NC State	а	W	76-66
J6	at #5/5 Maryland	а	L	74-77
J9	#13/13 Miami	h	L	65-77
J12	Wake Forest	h	W	71-67
J15	at Boston College	а	W	68-58
J18	#5/5 Duke	h	L	62-79
J22	at Florida State	а	W	79-55
J25	Virginia	h	W	63-53
J29	at Clemson	а	W	63-54
F2	NC State	h	W 75	5-68 (OT)
F6	#8/10 Maryland	h	L	56-64
F12	at #23 North Carolina	а	W	56-54
F16	at Wake Forest	а	W	67-52
F19	Boston College	h	W	85-48
F23	at Virginia Tech	а	W	76-66
F26	Clemson	h	W	62-50
M3	vs. North Carolina (36)	n	W	54-53
M4	vs. NC State (36)	n	W	87-61
M5	vs. #6/5 Maryland (36)	n	L	65-68
M18	vs. Sacred Heart (55)	n	W	76-50
M20	vs. #17/16 Georgetown (5	55) n	W	76-64
M24	vs. #1/1 Baylor (45)	n	L	68-83

2012-13 (14-16, 7-11 ACC/t-7th)

riisi seasc	FIRST SEASON AT IVICUAMISH PAVIIION				
DATE	OPPONENT	H/A	RESUL	T SCORE	
N11	#20/16 Tennessee	h	L	71-54	
N13	Kennesaw State	h	W	80-51	
N18	Marquettte	h	W	76-72	
N23	vs. Syracuse (54)	n	L	75-72 (OT)	
N24	vs. UW-Milwaukee (54)	n	W	66-57	
N28	at #14/13 Purdue	а	L	85-73	
D2	#8/9 Georgia	h	L	60-50	
D6	at #4/4 Duke*	а	L	85-52	
D16	Alcorn State	h	W	76-49	
D21	Washington	h	W	52-44	
D29	vs. Quinnipiac (51)	n	W	74-57	
D30	at FIU (51)	а	W	65-63	
J3	#19/21 Florida State*	h	L	85-78	
J6	at Clemson*	а	W	81-59	
J10	Virginia*	h	L	62-51	
J13	at #11/20 North Carolina*	а	L	79-58	
J17	at Miami*	а	L	71-65	
J20	#10/10 Maryland*	h	L	66-57	
J25	at #22/21 Florida State*	а	L	76-71	
J27	NC State*	h	L	78-66	
J31	Wake Forest*	h	W	89-82 (OT)	

F3	at Virginia*	а	W	65-62
F8	Virginia Tech*	h	L	63-61
F10	#16/18 North Carolina*	h	L	60-58
F17	at NC State*	а	W	79-70
F21	at Wake Forest*	а	W	82-64
F24	Miami*	h	W	68-64
F28	Clemson*	h	W	74-48
M3	at Boston College*	а	L	74-68
M7	vs. Wake Forest (36)	n	L	86-67

2013-14 (20-12, 9-7 ACC/7th) NCAA First Round

Cantains: Shayla Rivins Kaela Davis Aaliyah Whiteside.

Captains:	Snayla Bivins, Kaela Davis	, Aaiiyan	vvnitesia	e
DATE	OPPONENT H	I/A	RESULT	SCORE
N8	Coppin State	h	W	79-57
N10	Western Carolina	h	W	87-47
N17	at #4/3 Tennessee	а	L	87-76
N24	at #23/21 Georgia	а	L	63-56
N29	vs. Southern Utah (56)	n	W	85-60
N30	vs. McNeese State (56)	n	W	69-60
D4	Illinois	h	W	93-69
D7	Alabama A&M	h	W	93-56
D17	Portland State	h	W	104-54
D20	RV/RV UTEP (57)	n	W	102-77
D21	#13/16 Oklahoma St. (57)	n	L	68-60
D29	Alabama State	h	W	99-58
D30	Hampton University	h	W	89-70
J5	#4/4 Duke*	h	L	64-47
J8	at Clemson*	а	W	89-68
J12	at RV/RV Syracuse*	а	L	76-70
J16	Wake Forest *	h	W	79-63
J19	at #6/6 Maryland*	а	L	92-81
J23	at Virginia Tech*	а	W	73-52
J26	#23/24 NC State*	h	L	80-73
J30	Clemson*	h	L 8	30-79 (OT)
F3	at Pittsburgh*	а	W	77-66
F6	#13/11 North Carolina*	h	W	94-91
F9	at Miami*	а	W	89-87
F14	Virginia*	h	W	95-76
F17	at #2/2 Notre Dame*	а	L	87-72
F23	#8/9 Maryland*	h	L	79-62
F27	at Florida State*	а	W	86-78
M2	Boston College*	h	W	84-74
M6	vs. Virginia (36)	n	W	77-76
M7	vs. #10/10 Duke (36)	n	L	82-52
M23	at LSU (58)	а	L	98-78

2014-15 (19-15, 7-9 ACC/t-9th) WNIT Second Round

Captains: Kaela Davis, Roddreka Rogers, Sydney Wallace, Aaliyah Whiteside

DATE	OPPONENT	H/A	RESULT	SCORE
N14	at Loyola Chicago	а	W	102-44
N16	Morgan State	h	W	92-57
N19	Kennesaw State	h	W	105-76
N23	#24/rv Georgia	h	L	57-64
N25	Grambling State	h	W	97-64
N28	rv/rv Green Bay (59)	n	L	50-71
N29	VIIIanova (59)	n	W	71-63
N30	rv/ Minnesota (59)	n	L	69-72
D4	at #16/16 Michigan State	а	L	73-79 (ot)
D14	Central Arkansas	h	W	88-50
D17	Alabama State	h	W	77-53
D20	St. Francis Brooklyn	а	W	65-59
D29	Lipscomb	h	W	71-53
D30	Louisiana Tech	h	W	96-81
J2	#7/6 Louisville*	а	L	48-75
J4	Clemson*	h	W	74-66
J8	at Boston College*	а	W	80-77
J11	at #8/6 North Carolina*	а	L	81-96
J18	Pittsburgh*	h	L	72-75 (ot)
J22	at #6/5 Notre Dame*	а	L	76-89
J25	at Virginia*	а	W	68-62
J30	#9/9 Florida State*	h	L	62-82
F1	Virginia Tech*	h	W	79-71
F8	#25/25 Syracuse*	h	L	60-65
F12	NC State*	h	L	64-65
F15	at Miami*	а	L	59-64
F19	#4/4 Notre Dame*	h	L	61-71
F22	at Clemson*	а	W	71-59
F26	#16/17 Duke*	h	W	71-62
F28	at Wake Forest	а	W	67-60

M 4	vs. Clemson (36)	n	W	80-53
M 5	vs. #16/12 North Carolina	n	L	64-84
И19	Elon	h	W	69-47
M22	at Ole Miss	а	L	48-63

2015-16 (20-13, 8-8 ACC/t-7th)

WNIT S	Second Round			
DATE	OPPONENT	H/A	RESULT	SCORE
V2	West Georgia (Exh)	Н	W	77-35
V13	Loyola Chicago	Н	W	84-77
V15	St. Francis Brooklyn	Н	W	89-51
V18	Southeastern Louisiana	Н	W	102-49
V22	at Georgia	Α	L	78-66
V24	Alabama State	Н	W	80-54
V26	vs. Northern Iowa (60)	N	L	61-58
V27	vs. High Point (60)	N	W	81-61
)2	at Indiana	Α	L	69-60
)5	USC Upstate	Н	W	87-46
013	Samford	Н	W	66-55
015	Prarie View A&M	Н	W	96-48
018	Alabama	Н	W	70-58
020	at IUPUI	Α	W	60-50
030	at #3/3 Notre Dame*	Α	L	85-76
J3	Louisville*	Н	L	78-65
J7	at NC State*	Α	L	65-57
J10	at #19/15 Florida State*	Α	L	75-69
J14	North Carolina*	Н	W	80-73
J17	Virginia*	Н	L	78-67
J24	at Clemson*	Α	W	76-63
J28	#3/3 Notre Dame*	Н	L	54-42
J31	Boston College*	Н	W	62-56
-4	at Virginia Tech*	Α	W	51-34
7	at #23 Syracuse*	Α	L	71-52
-11	#19/17 Miami*	Н	L	58-55
14	Clemson*	Н	W	77-48
21	at Duke*	Α	W	64-59
25	at Pittsburgh*	Α	W	66-60
-28	Wake Forest*	Н	W	66-51
M3	vs. Wake Forest (36)	N	W	67-65
Λ 4	vs. #7/6 Louisville (36)	N	L	60-50
M 17	vs. Mercer (61)	Н	W	73-56
M21	vs. Tulane (61)	Н	L	64-61
	* *			

2016-17 (22-15, 5-11 ACC/10th)

	Runners-Up			
DATE	OPPONENT	H/A	RESULT	SCORE
N11	Samford	Н	W	62-57
N13	Alabama State	Н	W	70-48
N16	at Kennesaw State	Α	W	86-49
N20	Georgia	Н	W	52-45
N25	vs. Dayton (62)	Ν	W	81-68
N26	vs. Mizzou (62)	Ν	W	72-70
D1	Michigan	Н	L	52-92
D3	Georgia State	Н	W	73-42
D7	Mercer	Н	W	70-50
D11	Appalachian State	Н	W	81-52
D17	at Alabama	Α	L	65-67
D22	at Middle Tennessee	Α	W	61-60
D29	Princeton	Н	W	67-51
J2	#7/2 Notre Dame*	Н	L	38-55
J5	#13/15 Duke*	Н	L	68-75
J12	at Boston College*	Α	W	71-67
J15	#24 Syracuse*	Н	W	75-66
J18	at #9/8 Louisville*	Α	L	51-91
J22	at Wake Forest*	Α	L	65-70 (ot)
J26	#6 Florida State*	Н	L	63-67
J29	at Clemson*	Α	L	61-62
F2	at Virginia*	Α	L	64-65 (ot)
F5	Virginia Tech*	Н	W	87-81
F9	#17 NC State*	Н	L	67-75 (ot)
F12	at #7 Notre Dame*	Α	L	69-90
F16	at North Carolina*	Α	L	88-89
F19	Pittsburgh*	Н	W	71-57
F23	Clemson*	Н	W	72-58
F26	at #17 Miami*	Α	L	70-75
M1	vs. Boston College (63)	N	W	71-67
M2	vs. #16 Miami (63)	N	L	71-87
M16	Jacksonville (61)	Н	W	71-55
M19	UCF (61)	Н	W	63-51
M23	Middle Tennessee (61)	Н	W	70-57
M26	Alabama (61)	Н	W	76-66
M29	Washington State (61)	Н	W	69-61
	· (- /			



at Michigan (64) L 79-89 (ot3)

2017-18 (20-14, 6-10 ACC/t-9th)

WNIT TI	nird Round			
DATE	OPPONENT	H/A	RESULT	SCORE
N5	Union (Tenn.) (Exh)	Н	W	80-38
N10	at Appalachian State	Α	W	75-41
N12	SC State	Н	W	86-40
N15	Kennesaw State	Н	W	86-48
N19	at Princeton	Α	W	67-56
N21	Georgia State	Н	W	75-51
N23	vs. Pennsylvania (62)	N	W	69-55
N25	vs. #8/9 Baylor (62)	N	L	80-57
N30	Purdue	Н	W	68-55
D3	Middle Tennessee	Н	W	48-45
D10	UT Arlington	Н	W	80-52
D17	at Georgia	Α	L	60-53
D19	Charleston Southern	Н	W	78-51
D21	Southern Miss	Н	W	63-44
D28	#3/4 Louisville*	Н	L	74-71
D31	Clemson*	Н	W	66-33
J4	at Syracuse*	Α	L	88-77
J7	#2 Notre Dame*	Н	L	77-54
J10	at NC State*	Α	L	56-43
J14	at Pittsburgh*	Α	L	68-62
J21	Wake Forest*	Н	W	79-67
J25	at Virginia Tech*	Α	L	68-62
J28	Virginia*	Н	L	62-56
F1	at #19/19 Duke*	Α	L	77-59
F4	at Clemson*	Α	W	60-48
F8	Boston College*	Н	W	67-43
F11	at #5 Notre Dame*	Α	L	85-69
F15	North Carolina*	Н	W	79-61
F22	Miami*	Н	W	70-51
F25	at #9/12 Florida State*	Α	L	64-61
F28	vs. Clemson (36)	N	W	61-52
M1	vs. Virginia (36)	N	L	60-58
M15	Bethune Cookman (61)	Н	W	85-32
M18	UAB (61)	Н	W	91-47
1.400	-+ Al-L (OF)	٨	1	01 50

41.	NCAA First Round, West Lafayette, Ind.
42.	Paradise Jam, St. Thomas, US Virgin Islands
43.	Gwinnett Center, Duluth, Ga.
44.	Williams Arena, Minneapolis, Minn.
45.	Wells Fargo Arena, Des Moines, Iowa
46.	FAU Thanksgiving Classic, Boca Raton, Fla.
47.	Pape Jam, Rose Garden Arena, Portland, Ore.
48.	Bahamas Sunsplash Shootout, Nassau, Bahamas
49.	Carver-Hawkeye Arena, Iowa City, Iowa
50.	LIU Turkey Classic, Brooklyn, N.Y.
51.	FIU Sun & Fun Classic, Miami, Fla.
52.	Lloyd Nobe Center, Norman, Okla.
53.	St. John Arena, Columbus, Ohio
54.	San Juan Shootout, San Juan, Puerto Rico
55.	Carmichael Arena, Chapel Hill, N.C.
56.	LIU Turkey Classic, Brooklyn, N.Y.
57.	Puerto Rico Classic, San Juan, Puerto Rico
58.	Maravich Arena, Baton Rouge, La NCAA First Round
59.	Gulf Coast Showcase, Naples, Fla.
60.	Cancun Challenge, Cancun, Mexico
61.	WNIT, Atlanta, Ga.
62.	Junkanoo Jam, Bimini, Bahamas
63.	ACC Tournament, Conway, S.C.
64.	WNIT, Detroit, Mich. (Calihan Hall)
65.	WNIT, Alabama, Ala. (Coleman Coliseum)

Georgia Tech Records-at-a-Glance

61-59

Overall	669-618 (.520)
vs. ACC	206-365 (.361)
in ACC Tournament	18-39 (.316)
in Home games	359-209 (.632)
in Away games	165-275 (.375)
in Neutral games	76-76 (.500)
in WNIT/NWIT (Seven Appearances)	14-7
in NCAA (Nine Appearances)	5-9
vs. Ranked Opponents	37-272
vs. Top-10 Opponents	10-137

Neutral Sites Key

M22


- GAIAW State Tournament
- 2. Virginia Tipoff Tournament, Charlottesville, Va.
- 3. ACC Tournament, College Park, Md.

at Alabama (65)

- 4. ACC Tournament, Clemson, S.C.
- ACC Tournament, Raleigh, N.C. 5.
- Miller High Life Classic, Lawrenceville, N.J. 6.
- Northern Lights Invitational, Anchorage, Alaska
- 8. ACC Tournament, Chapel Hill, N.C.
- 9. Days Inn Classic, Atlanta, Ga.
- 10. South Florida Invitational, Tampa, Fla.
- ACC Tournament, Fayetteville, N.C. 11
- 12. Wagner Christmas Invitational, New York, N.Y.
- 13. Radisson Classic, Atlanta, Ga.
- 14. Lady Blazer Invitational, Birmingham, Ala.
- 15. Pepperdine Invitational, Malibu, Calif. 16.
 - Fordham Lady Ram Classic, New York, N.Y.
- 17. Tallahassee Hilton Classic, Tallahassee, Fla.
- Augusta Basketball Classic, Augusta, Maine 18.
- 19. Pickett Suite Classic, Atlanta, Ga.
- 20. 21. 22. Comfort Inn Downtown Classic, Atlanta, Ga. Dial Soap Classic, Minneapolis, Minn.
- Penn Red & Blue Classic, Philadelphia, Pa.
- 23. 24. Lady Paladin/Ramada Inn Invitational, Greenville, S.C.
- Pepsi/Church's Holiday Classic, Miami, Fla.
- ACC Tournament, Rock Hill, S.C.
- 25. 26. 27. National Women's Invitational Tournament, Amarillo, Tex.
- Texaco/Hawk Classic, Philadelphia, Pa.
- NCAA Tournament Mid-East Regional 28.
- 29. Sheraton Big Apple Classic, Manhattan, N.Y.
- 30. ISES Southern Invitational, Atlanta, Ga.
- 31. Hyatt Regency Holiday Tournament, Atlanta, Ga.
- 32. ACC Tournament, Charlotte, N.C.
- 33. GT/Atlanta Marriott NW Holiday Invit., Atlanta, Ga.
- 34. GT/Atlanta Marriott Northwest Classic, Atlanta, Ga.
- 35. Cobb Civic Center, Marietta, Ga.
- 36. ACC Tournament, Greensboro, N.C.
- 37. National Women's Invitational Tournament
- 38. Omni, Atlanta, Ga.
- 39. ECU Tournament, Greenville, N.C.
- 40. Philips Arena, Atlanta, Ga.



ALL-TIME LETTERWINNERS AND COACHES



A	
Adams, LaQuananisha	2009-12*
Alligood, Donna	1981-82*
Ancora, Giuliett	2005-06*
Andrews, Lilliann	2016
Ardossi, Brigitte	2007-10*
Avant, Val	1988*
Aves, Lindsey	1999-00*
Avram, Simina	2014-17*

В	
Baldwin, Selena	1990-93*
Balogun, Elizabeth	2018-
Bärlin, Nina	2000-03*
Bennett, Mo	2009-12*
Bivins, Shayla	2010-14
Blackmon, Tiffany	2007-10*
Blain, Jasmine	2010-13
Boatner, Tamika	2000-02*
Brandt, Kate	1981-84*
Blalock, Tina	1981-83*
Bootz, Dolores	1985-88*
Brown, Breanna	2017-18*
Buchannon, Stacey	1994-95*
Buie, Angel	2007
Butler, Niesha	1999-2002*

C	
Caldwell, Devony	1990-93*
Carter, Michele	1984*
Carson, Jasmine	2018-
Chandler, Jan	1977*
Chaney, Valerie	1998*
Chavis, Alesia	1979*
Cochran, Cindy	1982-85*
Coil, Susie	2002
Collier, Joya	1996*
Cook, Zutorya	2016-17
Corbitt, Leslie	1975
Crawford, Kim	1983-86*
Cryor, Ciani	2015-16*
Cubaj, Lorela	2017-*
Cummings, Taja	2017-18*

D	
Davis, Bronda	1990-91
Davis, Carmen	1990-91-92
Davis, Emily	1985-86
Davis, Kaela	2014-15
Delp, Mary Denise	1982
Diouf, Anne Francoise	2016-
Dixon, Liz	2018-
Donehew, Danielle	1997-2000
Dortch, Kathy	1993-97



Duggins, Arma Mana	1993-94
E	
Ebert, Ashley	1999-2002
Echols, Allison	1989-92
Edeferioka, Elo	2015-18
Ehle, Tory	1984-87
Ellison, Kymberly	2013-14

1999*
1987*
1992-95*
1990-93*
1988*
2017-*
2011-14*
1975
1994-97*
2015-*
1989*
2008-11*
2014
1975-76
1998*
1979*

G	
Gabbard, Becky	1976
Gari. Irene	2015-16*
Garner, Erin	2015-16*
Gaspar, Sarah	1994-97*
Gernatt, Theresa	1988-91*
Giambruno, Mary	1980-82*
Gilreath, Jane	1981*
Gilstrap, Stacy	1977*
Gortnar, Tjasa	2012*
Goodlett, Sasha	2009-12*
Graves, Diane	1981*
Gregg, D'asia	2018-
Guerrant, Ashley	2003-05*
Guimaraes, Chelsea	2015-17*

Н	
Hamilton-Carter, Danielle	2010-13*
Harpring, Megan	2003-06*
Harrison, Nicole	1992*
Hartwell, Sarah	2012*
Heitmann, Deni	1975-76
Hemingway, lasia	2008-09*
Hendershott, Jennifer	1978-81*
Higgs, Stephanie	2004-07*
Holston, Gabrielle	2014
Horton, Amy	2008
Howard, Aisha	1998*.
Howard, Dejoria	2015-16*



Ingram, Jill	2005-08*
Isom, Megan	2002-04*
Jacobs, DeWayna Jackson, Brittany James, Janice Jefferson, Daijah Jicka, Mary Lou Johnson, April Jones, Angela Jones, Harriett Jones, De'Ashia Josiah, Nia	1989* 2013* 1984-85* 2017-* 1981-84* 2003-04* 1985* 1977* 2015* 2006-07

K	
Kauffman, Joannah	1995-98*
Kauffman, Lara	1989-93*
Keener, Demieta	1992-95*
Kruppa, Jaime	1998-01*

Lahtinen, Lotta-Maj	2018-
Lamprey, Ruth	1986-87*
Langston, Lynn	1993*
Laudenslager, Rochelle	1980-83)*
Leachman, Jennifer	1983-85*
Lineberger, Debbie	1979-80*
Lingenfelder, Amy	2000*
Longo, Jane	1977-78*
Lopez, Teresa	1979-81*
Lounsbury, Karen	1989-92*
Lovett, Lisa	1977-80*

LVL	
Mainland, Marlene	1985-88*
Mallory, Sonja	2000-03*
Malone, Anita	1982-84, 1986*
Marshall, Tyaunna	2011-14*
Marrell, Penny	1976
Martin, Tiffany	1994-97*
Martinez, Milli	1999-2002*
Matlock, Shea	1996-98*
Maye, Dawnn	2011-14*
McKenzie, Paula	1975
McCallum, Candice	1998-2000*
McClure, Terri	1975-77*
McDonald, Breana	2013
Miller, Julie	1975
Miller, Mandy	1987-88*
Mitchell, Daphne	2005-08*
Mitchell, Janie	2005-08*
Monroe, Maya	2002-04*



Montgomery, Alex Montgomery, Kondalia Moon, Hea Ju Morelock, Janice Morris, Wendy Moss, Shantrell Munnion, Carla Muir Kelly	2008-11* 2018- 1987-88* 1977* 1979* 2005* 1995-98*
Muir, Kelly	1997-99*

N	
Neal, Ida	1986-89*
Ngoie-Hasahya, Sandra	2011*
Nnamaka, Chioma	2005-08*
Novotny, Shelli	1996-98*

0	
O'Dell, Margaret	1975
O'Neil, Zaire	2014-18*

Pacariz, Jasmina	2001-04*
Pan, Francesca	2016-*
Pardee, Janine	1976
Peresson, Antonia	2014-18*
Phillips, April	2006*
Phillips, Cheytoria	2003-06*
Pierce, Joyce	1991-93*
Portwood, Tina	1977*
Posey, Jamie	1978-81*
Potter, Tara	1989-90*
Pugh, Kaylan	2016-18*

Q	
Quarterman, Valeria	1998'
R	

1978-81*
1975
1975-78*
2009-12*
1986-89*
2013-16*
1980-82, 1984*
1978-80*

S	
Samborsky, Sukie	1978*
Sampson, Kristy	1977*
Sauer, Lauren	2005-06*
Scott, Chanin	2016-*
Seger, Kathy	1978-79*
Shanklin, Kathy	1978*
Siebenmorgan, Vicki	1977-79*
Smith, Carol	1980*

ALL-TIME LETTERWINNERS AND COACHES



Smith, Dawn	1994-95-97*
Stewart, Alex	2000-04*
Stokes, Fallon	2001-04*
Sweeney, Cha'Ron	2016-17

Tate, Bonnie	1977-79*
Tate, Regina	1998-02*
Taylor, Nariah	2013-15*
Taylor, Sharena	2010-13*
Taylor, Tabasha	2002
Terry, Kasha	2003-06*
Thigpen, Carolyn	1975
Tilford, Imani	2014-18*
Trice, Simone	2008-09*
Turner, Tabitha	2006-09*

W		
Vuckovic,	Katarina	2013-17*

W	
Wagner, Sheila	1987-90*
Walker, Marielle	1985-88*
Walker, Nefertiti	2002*
Wallace, Sydney	2012-15*
Walthour, Metra	2009-12*
Weinert, Kirsten	1983-86*
Weiss, Aimee	1990-93*
Wells, Kim	1985-87*
White, Heather	1989-91*
Whiteside, Aaliyah	2013-16*
Wilkinson, Renee	1993-96*
Williams, Jacqua	2006-09*
Williams, Jessica	2003-06*
Williams, Kenya	1996-99*
Wilson, Kentrina	2004-07*
Wilson, Yvonne	1993-94*
Winn, Mallorie	2003-04*
Woodhull, LeeAnn	1980-83*
Woolcock, Shaday	2008-09*

HEAD COACHES

Agnus Berenato	1988-2003
James P. Culpepper, Jr.	1974-80
Benny Dees	1980-81
MaChelle Joseph	2004-Present
Bernadette McGlade	1981-88

ASSISTANT COACHES

(since 1981)	
Agnus Berenato	1986-88
Octavia Blue	2010-11
Shelia Collins	1989-94
Candy Cage	1997-01



Kisha Ford	2002
Deja Foster	2013
Kim Gosnell	1993-95
Russell Harrell	1988-89
Gene Hill	2009-11
Monique Holland	1997-01
Mary Ann Ingram	1982-84
Sadiaa Jones	2006
MaChelle Joseph	2002-03
Lara Kauffman	1994-96
Brenda Mock Kirkpatrick	2003-04
Seth Kushkin	2006-07
Jim Lewis	2011
Mack McCarthy	2005
Stephanie McCormick	2004
Sytia Messer	2005-09; 2012-13
Faye Young Miller	1988-93
Mark Miller	1998-01
Janie Mitchell	2012
Teri Moren	2008-10
Kevin Morrison	2015-18
Rob Norris	2015-18
Sasha Palmer	2018-
Joyce Patterson	1984-85
Jonneshia Pineda	2017-
Art Prevost	2004-05
Sam Purcell	2011-13
Debbie Richardson	1981-86, 1994-98
Mark Simons	2007-08, 2018-
Lisa Stockton	1990-94
Karen Turner	1985-88
Michael Wholey	2013
Jeffrey Williams	2002-03
M.L. Willis	2013-17

GRADUATE ASSISTANTS

LaQuananisha Adams	2012-14
Mary Denkler	1984-85
Danielle Donehew	2000-01
Ashley Ebert	2003-04
Julie Ehlers	1991-92
Ann Lashley	1989-90
April Phillips	2014
Jonneshia Pineda	2015-17
Jamie Posey	1981-84
Metra Walthour	2014-15

*Denotes Letterwinner **Bold denotes Active**



ALL-TIME SERIES HISTORY

Team	w	L	First Meeting	Last Meeting	Team	w	L	First Meeting	Last Meeting
Alabama	2	5	1982-83	2017-18	Georgetown	1	1	2010-11	2011-12
Alabama A&M	1	0	2013-14	2013-14	Georgia	5	35	1974-75	2017-18
Alabama State	6	0	2005-06	2016-17	Georgia Baptist	5	1	1974-75	1977-78
Alaska-Anchorage	0	1	1994-95	1994-95	Georgia College	3	1	1977-78	1978-79
Albany State	1	5	1975-76	1980-81	Georgia Southern	4	7	1979-80	2007-08
Alcorn State	4	0	1991-92	2012-13	Georgia Southwestern	4	0	1978-79	1982-83
American	0	2	1997-98	1998-99	Georgia State	26	11	1975-76	2017-18
Appalachian State	8	1	1988-89	2017-18	Gordon	2	0	1974-75	1974-75
Arizona	2	0	1984-85	2009-10	Grambling State	2	0	2004-05	2014-15
Arkansas	0	2	1999-00	2004-05	Hampton	2	0	2009-10	2013-14
Arkansas Little Rock	0	1	2009-10	2009-10	Hawaii	1	0	1991-92	1991-92
Arkansas Pine Bluff Arkansas State	1 1	0	2005-06 2001-02	2005-06 2001-02	High Point	1	0	2015-16 1992-93	2015-16 2000-01
	4	1	2001-02 1976-77	2001-02 1978-79	Hofstra	3 1	0	1992-93	1988-89
Armstrong State Army	3	0	1970-77	2009-10	Howard Illinois	2	0	1900-09	2013-14
Atlanta Christian	4	0	1975-76	1975-76	Indiana	0	1	2015-16	2015-14
Auburn	0	3	1975-76	1997-98	lona	1	0	1987-88	1987-88
Auburn-Montgomery	4	0	1986-87	1989-90	lowa	2	0	2007-08	2008-09
Augusta College	1	8	1974-75	1978-79	Iowa State	0	1	2007-08	2007-08
Baylor	0	2	2011-12	2017-18	IUPUI	1	0	2015-16	2015-16
Belmont	1	0	1997-98	1997-98	James Madison	1	0	2003-04	2003-04
Berry	0	5	1974-75	1981-82	Jackson State	1	0	2007-08	2007-08
Bethune Cookman	1	Ō	2017-18	2017-18	Jacksonville	2	0	2006-07	2016-17
Boise State	1	0	1989-90	1989-90	Jacksonville State	1	0	2010-11	2010-11
Boston College	12	5	1991-92	2017-18	Kansas State	0	2	2001-02	2002-03
Bowling Green	1	0	2010-11	2010-11	Kennesaw State	11	0	1982-83	2017-18
Bryan	4	0	1976-77	1977-78	Kentucky	0	1	2005-06	2005-06
Butler	0	1	1994-95	1994-95	Lafayette	3	0	1989-90	1998-99
Cal Santa Barbara	1	0	1986-87	1986-87	Lipscomb	1	0	2014-15	2014-15
Campbell	0	1	1990-91	1990-91	Long Island	3	0	2001-02	2009-10
Charleston Southern	5	0	1997-98	2017-18	Longwood	2	0	2005-06	2006-07
Charlotte	1	0	2002-03	2002-03	LSU	0	1	2013-14	2013-14
Chattanooga	14	2	1985-86	1999-00	Louisiana Tech	1	0	2014-15	2014-15
Chicago State	1	0	2007-08	2007-08	Louisville	0	5	2014-15	2017-18
Central Arkansas	2 38	0 44	2011-12 1979-80	2014-15 2017-18	Loyola Chicago	2 1	0	2014-15 1989-90	2015-16 1989-90
Clemson Coastal Carolina	30 1	0	1979-60	2017-16 1987-88	Loyola Marymount Maine	1	0	1988-89	1988-89
College of Charleston	2	0	2005-06	2006-07	Manhattan	2	0	1900-09	1996-97
Colorado	1	0	1984-85	1984-85	Marist	2	0	1987-88	1991-92
Columbia	1	0	1985-86	1985-86	Marquette	2	0	2011-12	2012-13
Connecticut	0	2	2008-09	2010-11	Mars Hill	0	1	1978-79	1978-79
Converse	3	0	1977-78	1984-85	Marshall	1	0	1985-86	1985-86
Coppin State	2	0	1991-92	2013-14	Maryland	18	49	1979-80	2013-14
Cornell	2	0	1994-95	2000-01	Maryland-Eastern Shore	1	0	1995-96	1995-96
Covenant	8	0	1976-77	1982-83	Maryville	2	0	1976-77	1977-78
Dartmouth	1	0	2000-01	2000-01	Massachusetts	1	0	2005-06	2005-06
Dayton	1	0	2016-17	2016-17	McNeese State	1	0	2013-14	2013-14
Davidson	3	1	1997-98	2007-08	Mercer	16	6	1979-80	2016-17
DeKalb Central	0	2	1974-75	1974-75	Miami (Fla.)	14	15	1980-81	2017-18
DeKalb South	2	0	1974-75	1974-75	Miami (Ohio)	1	0	2002-03	2002-03
DePaul	1	0	2006-07	2006-07	Michigan	0	2	2016-17	2016-17
Drake	0	1	1982-83	1982-83	Michigan State	1	1	2008-09	2014-15
Drexel	1	0	1996-97	1996-97	Middle Tennessee State	5	0	2010-11	2017-18
Duke Fact Courting	9	61	1978-79	2017-18	Minnesota	2	2	1990-91	2014-15
East Carolina	1	2	1981-82	2002-03	Mississippi State	1	4	1999-00	2007-08
East Tennessee State	4	0	1990-91	2002-03	Miss. Univ. for Women	2	0	1981-82	1983-84 2009-10
Eastern Washington	1 2	0	2001-02 1999-00	2001-02 2014-15	Mississippi Valley State Missouri	4 2	0	2004-05 2010-11	2009-10
Elon Emory (at Oxford)	1	0	1999-00	2014-15 1974-75	Monmouth	2	0	1987-88	1999-00
Erskine	0	1	1974-75	1974-75	Morgan State	1	0	2014-15	2014-15
Fairfield	1	0	1976-79	1976-79	Morris Brown	3	0	1976-77	2001-02
Florida	1	0	1986-87	1986-87	Mount St. Mary's	1	0	2000-01	2000-01
Florida A&M	2	0	2003-04	2008-09	Nebraska	2	0	1991-92	2011-12
Florida Atlantic	1	0	2003-04	2003-04	New Hampshire	1	0	1995-96	1995-96
Florida Gulf Coast	1	0	2009-10	2009-10	North Carolina	20	56	1977-78	2017-18
Florida International	3	0	1980-81	2012-13	North Carolina A&T	1	0	2011-12	2011-12
Florida State	20	26	1974-75	2017-18	North Carolina State	23	46	1979-80	2017-18
Fordham	5	0	1984-85	2002-03	UNC-Asheville	4	1	1977-78	2001-02
Fort Valley State	0	1	1974-75	1974-75	UNC-Wilmington	1	0	1990-91	1990-91
	1	0	2000-01	2000-01	North Georgia	1	3	1975-76	1982-83
Fresno State	8	0	1977-78	2000 01	r vor ar Gloor gla		-	101010	2015-16



ALL-TIME SERIES HISTORY

			First	Last
<u> Team</u>	W	L	Meeting	Meeting
Northwestern	3	1	1992-93	2010-11
Notre Dame	0	10	1996-97	2017-18
Ohio State	0	1	2010-11	2010-11
Oklahoma Oklahoma Otata	0	1	2008-09	2008-09
Oklahoma State	0	2	2009-10	2013-14
Old Dominion Die Miss	2 0	2 1	2003-04	2011-12
	2	0	2014-15	2014-15 2009-10
Oregon Pacific	0	1	2008-09 1989-90	1989-90
Pennsylvania	3	0	1982-83	2017-18
Penn State	1	0	2009-10	2009-10
enin otate repperdine	1	0	1986-87	1986-87
Piedmont	4	2	1976-77	1978-79
Pittsburgh	3	3	1999-00	2017-1
ortland State	2	0	2010-11	2013-14
rairie View A&M	2	0	2010-11	2015-16
resbyterian	2	0	1984-85	1985-86
rinceton	4	0	2003-04	2017-18
'urdue	1	2	2006-07	2017-18
Queens College	1	0	1983-84	1983-84
Quinnipiac	1	0	2012-13	2012-13
tichmond	2	0	1985-86	1988-89
lider	2	1	1990-91	1993-94
Rollins	1	0	1976-77	1976-77
Rutgers	0	1	2011-12	2011-12
acred Heart	1	0	2011-12	2011-12
SIU-Edwardsville	1	0	2011-12	2011-12
St. Francis (Pa.)	1	0	2000-01	2000-01
t. Francis Brooklyn	4	0	1998-99	2015-16
t. John's	1	1	2002-03	2004-05
t. Joseph's	1	0	1993-94	1993-94
St. Leo's	1	0	1976-77	1976-77
St. Mary's	1	1	1996-97	1997-98
Samford	4	0	1998-99	2016-17
San Diego	1	1	2005-06	2006-07
San Francisco	0	1	1989-90	1989-90
San Jose State	1	0	1996-97	1996-97
Santa Clara	1	1	1989-90	1991-92
Savannah State	3	2	1974-75	2009-10
Seton Hall Shorter	3	0	1986-87	2009-1
onorter CC State	1 1	5 0	1974-75	1981-82
South Florida	5	0	2017-18	2017-18
Southeastern Louisiana	ວ 1	0	1982-83 2015-16	1990-91
Southern		2		2015-16 2001-02
Southern Mississippi	0 2	0	1987-88 1999-00	2001-02
Southern Utah	2	0	1989-00	2017-10
Southwest Missouri St.	1	0	2003-04	2003-04
Spelman	6	0	1976-77	1977-78
Stetson	4	0	1982-83	1993-94
Syracuse	1	5	2012-13	2017-1
emple	2	2	1989-90	2007-08
ennessee	0	6	1986-87	2013-14
ennessee State	2	0	1989-90	2010-11
ennessee Tech	1	0	2008-09	2008-09
ennessee Temple	5	3	1975-76	1978-79
ennessee Wesleyan	0	2	1976-77	1976-77
exas	0	1	2008-09	2008-09
T-Arlington	2	0	2008-09	2017-18
ift College	6	7	1974-75	1980-81
roy	2	0	2005-06	2008-09
ulane	4	1	1977-78	2015-16
ulsa	1	1	2004-05	2005-06
IAB	6	1	1985-86	2017-18
ICF	3	0	2002-03	2016-17
ICLA	0	1	1994-95	1994-95
ISC Upstate	2	0	2007-08	2015-16
Itah State	1	0	1986-87	1980-87
ITEP	1	0	2013-14	2013-14
ITEP 'aldosta State	1 0	0 4	2013-14 1979-80	2013-14 1980-81

			First	Last
Team	W	L	Meeting	Meeting
Villanova	1	1	1982-83	2014-15
Virginia	16	57	1979-80	2017-18
VCU	1	0	1987-88	1987-88
Virginia Tech	10	6	2002-03	2017-18
Wagner	2	0	1984-85	2000-01
Wake Forest	43	25	1979-80	2017-18
Washington	2	0	2010-11	2012-13
Washington State	1	0	2016-17	2016-17
Weber State	1	0	1998-99	1998-99
West Georgia	2	3	1975-76	1984-85
West Virginia	0	2	1983-84	2003-04
Western Carolina	6	0	1984-85	2013-14
Western Michigan	1	0	1999-00	1999-00
William & Mary	3	0	1990-91	2003-04
Winston-Salem State	1	0	2006-07	2006-07
Winthrop	4	0	1988-89	2009-10
Wisconsin-Green Bay	1	2	1991-92	2014-15
Wisconsin-Milwaukee	1	0	2012-13	2012-13

^{*}Bold indicates 2018-19 opponent



GEORGIA TECH VS. THE CONFERENCES

UEUNUIA	IEUN VƏ.	INE	CUNFERENC	E	
American	1-0	1.000	DePaul	1-0	1.000
JCF	1-0	1.000	Georgetown	1-1	.500
			Marquette	2-0	1.000
America East	4-0	1.000	Miami (Fla.)**	0-3	.000
Hofstra Maine	3-0 1-0	1.000 1.000	Notre Dame** Pittsburgh**	0-1 0-1	.000 .000
vialite	1-0	1.000	Rutgers	0-1	.000
Atlantic Coast	222-403	.355	Seton Hall	3-0	1.000
Boston College**	10-5	.667	St. John's	1-1	.500
Clemson	38-44	.463	Syracuse**	0-1	.000
Duke	9-61	.129	Villanova	1-1	.500
Florida State**	19-25	.432	Virginia Tech**	0-1	.000
_ouisville**	0-5	.000	West Virginia**	0-2	.000
Maryland**	18-49	.269	Ģ.		
vliami (Fla.)**	14-12	.538	Big Sky	5-0	1.000
North Carolina	20-56	.263	Eastern Wash.	1-0	1.000
NC State	23-46	.333	Portland State	2-0	1.000
Notre Dame**	0-9	.000	Southern Utah	1-0	1.000
Pittsburgh**	3-2	.600	Weber State	1-0	1.000
Syracuse **	1-4	.200			
/irginia	16-57	.219	Big South	<u>16-1</u>	<u>.941</u>
/irginia Tech**	10-5	.667	Charleston Southern	5-0	1.000
Wake Forest	43-25	.632	Coastal Carolina	1-0	1.000
Atlantia Cun	EC 10	757	Elon High Point	1-0 1-0	1.000 1.000
Atlantic Sun Campbell	56-18 0-1	.757 .000	High Point UNC Asheville	1-0 4-1	.800
Sampoeli Florida Atlantic	1-0	1.000	Winthrop	4-1 4-0	1.000
Florida Gulf Coast	1-0	1.000	ssirinii oh	4-0	1.000
Fla. International**	1-0	1.000	Big West	3-1	.750
Georgia State**	17-11	.607	Boise State**	1-0	1.000
Jacksonville	2-0	1.000	Cal Santa Barbara	1-0	1.000
Kennesaw State**	10-0	1.000	Pacific	0-1	.000
_ipscomb	1-0	1.000	Utah State	1-0	1.000
Mercer	14-6	.700			
Samford	2-0	1.000	Colonial	18-4	.818
Stetson	4-0	1.000	American	0-2	.000
JCF	2-0	1.000	Drexel	1-0	1.000
JSC Upstate	1-0	1.000	Georgia State**	7-0	1.000
			James Madison	1-0	1.000
Atlantic 10	10-2	.833	UNC Wilmington	1-0	1.000
Dayton	1-0	1.000 1.000	Old Dominion	2-2	.500
Fordham	5-0 1-0	1.000	Richmond VCU	2-0	1.000 1.000
JMass St. Joseph's	1-0	1.000	William & Mary	1-0 3-0	1.000
Temple	2-2	.500	vviiliatit & ivialy	3-0	1.000
			Conference USA	25-3	.893
Big Ten	13-10	.565	Charlotte	1-0	1.000
llinois	2-0	1.000	East Carolina	1-2	.333
ndiana	0-1	.000	Louisiana Tech	1-0	1.000
owa	2-0	1.000	Middle Tennessee	3-0	1.000
Michigan	0-2	.000	South Florida	5-0	1.000
Viichigan State	1-1	.500	Southern Mississippi	2-0	1.000
Minnesota	2-2	.500	Tulane	4-0	1.000
Vebraska**	1-0	1.000	Tulsa**	1-0	1.000
Northwestern	3-1	.750	UAB	6-1	.857
Ohio State Penn State	0-1 1-0	.000 1.000	UTEP	1-0	1.000
Periri State Purdue	1-0 1-2	.333	CVAC	1-1	.500
uidut	1-2	.333	Erskine	0-1	.000
Big 12	1-9	.100	Queens College	1-0	1.000
Baylor	0-2	.000	Quodito Odilogo	1 0	1.000
Colorado**	1-0	1.000	ECAC	3-0	1.000
owa State	0-1	.000	Gordon	2-0	1.000
Kansas State	0-2	.000	New Hampshire	1-0	1.000
Viissouri**	1-0	1.000			
Vebraska**	1-0	1.000	GAC	10-10	.500
Oklahoma	0-1	.000	Ga. Southwestern	4-0	1.000
Oklahoma State	0-2	.000	North Georgia	1-3	.250
Texas	0-1	.000	Piedmont	4-2	.667
			Shorter	1-5	.167
Big East	11-15	.423			
Big East Boston College** Connecticut	11-15 2-0 0-2	.423 1.000 .000	Gulf South Miss. U. for Women	4-7 2-0	.364 1.000

Valdosta State	0-4	.000
West Georgia	2-3	.400
Horizon League Butler	2-3 0-1	.400 .000
Green Bay	1-2	.000.
JW-Milwaukee	1-0	1.000
vy League	11-0	1.000
Columbia	1-0	1.000
Cornell	2-0	1.000
Dartmouth	1-0	1.000
Pennsylvania Princeton	3-0 4-0	1.000 1.000
MAAC	8-1	.888
-airfield	1-0	1.000
ona	1-0	1.000
Manhattan	2-0	1.000
Marist Rider	2-0 2-1	1.000 .667
MEAC	13-0	1.000
Bethune Cookman	1-0	1.000
Coppin State	2-0	1.000
Florida A&M	2-0	1.000
Hampton	2-0	1.000
Howard	1-0	1.000
VdEastern Shore Vorgan State	1-0 1-0	1.000 1.000
North Carolina A&T	1-0	1.000
SC State	1-0	1.000
Winston-Salem St.	1-0	1.000
Metro	1-1	.500
Florida State**	1-1	.500
Mid American	4-0	1.000
Bowling Green Marshall	1-0 1-0	1.000 1.000
Viami (Ohio)	1-0	1.000
Western Michigan	1-0	1.000
Mid-Continent	1-0	1.000
Southern Utah	1-0	1.000
Missouri Valley	3-2	.667
Orake Orake	0-1	.000
_oyola Chicago Northern Iowa	2-0 0-1	1.000
SW Missouri St.	1-0	1.000
Northeast	15-0	1.000
ong Island	3-0	1.000
Monmouth	2-0	1.000
Mount Saint Mary's	1-0 1-0	1.000 1.000
Quinnipiac** Sacred Heart	1-0	1.000
St. Francis (Pa.)	1-0	1.000
St. Francis (N.Y.)	4-0	1.000
Wagner	2-0	1.000
Ohio Valley	4-0	1.000
Jacksonville State	1-0	1.000
Tennessee State SIU-Edwardsville	2-0 1-0	1.000 1.000
Pacific West	0-1	.000
Alaska-Anchorage	0-1	.000
Pacific-12	7-1	.875
Arizona	2-0	1.000
Oregon	2-0	1.000



GEORGIA TECH VS. THE CONFERENCES

GEUKGIA I	EPH A2	
UCLA	0-1	.000
Washington	2-0	1.000
Washington State	1-0	1.000
Patriot	6-0	1.000
Army	3-0	1.000
Lafayette	3-0	1.000
Peachbelt	10-10	.500
Armstrong State	4-1	.800
Augusta College	1-8	.111
Georgia College Kennesaw State**	3-1 1-0	.750 1.000
USC Upstate	1-0	1.000
SIAC	1-8	.111
Albany State	1-5	.833
Fort Valley State	0-1	.000
Savannah**	0-2	.000
South Atlantic	2-1	.667
Mars Hill	0-1	.000
Presbyterian	2-0	1.000
Southeastern	12-61	.164
Alabama	2-5	.286
Arkansas Auburn	0-2 0-3	.000
Florida	1-0	1.000
Georgia	5-35	.125
Kentucky	0-1	.000
LSU	0-1	.000
Mississippi State	1-4	.200
Missouri**	1-0	1.000
Tennessee Vanderbilt	0-6 2-4	.000
variderbiit	2-4	.000
		704
Southern	<u>50-13</u>	<u>.794</u>
Appalachian State**	6-1	.833
Appalachian State** Chattanooga	6-1 14-2	.833 .867
Appalachian State**	6-1	.833
Appalachian State** Chattanooga Coll. of Charleston	6-1 14-2 2-0	.833 .867 1.000
Appalachian State** Chattanooga Coll. of Charleston Davidson East Tenn. State Furman	6-1 14-2 2-0 3-1 4-0 8-2	.833 .867 1.000 .500 1.000
Appalachian State** Chattanooga Coll. of Charleston Davidson East Tenn. State Furman Georgia Southern	6-1 14-2 2-0 3-1 4-0 8-2 4-7	.833 .867 1.000 .500 1.000 .800
Appalachian State** Chattanooga Coll. of Charleston Davidson East Tenn. State Furman Georgia Southern Mercer	6-1 14-2 2-0 3-1 4-0 8-2 4-7 1-0	.833 .867 1.000 .500 1.000 .800 .300 1.000
Appalachian State** Chattanooga Coll. of Charleston Davidson East Tenn. State Furman Georgia Southern	6-1 14-2 2-0 3-1 4-0 8-2 4-7	.833 .867 1.000 .500 1.000 .800
Appalachian State** Chattanooga Coll. of Charleston Davidson East Tenn. State Furman Georgia Southern Mercer Samford Western Carolina	6-1 14-2 2-0 3-1 4-0 8-2 4-7 1-0 2-0 6-0	.833 .867 1.000 .500 1.000 .800 .300 1.000 1.000
Appalachian State** Chattanooga Coll. of Charleston Davidson East Tenn. State Furman Georgia Southern Mercer Samford Western Carolina Southland	6-1 14-2 2-0 3-1 4-0 8-2 4-7 1-0 2-0 6-0	.833 .867 1.000 .500 1.000 .800 .300 1.000 1.000
Appalachian State** Chattanooga Coll. of Charleston Davidson East Tenn. State Furman Georgia Southern Mercer Samford Western Carolina	6-1 14-2 2-0 3-1 4-0 8-2 4-7 1-0 2-0 6-0	.833 .867 1.000 .500 1.000 .800 .300 1.000 1.000 1.000
Appalachian State** Chattanooga Coll. of Charleston Davidson East Tenn. State Furman Georgia Southern Mercer Samford Western Carolina Southland Central Arkansas	6-1 14-2 2-0 3-1 4-0 8-2 4-7 1-0 2-0 6-0	.833 .867 1.000 .500 1.000 .800 .300 1.000 1.000
Appalachian State** Chattanooga Coll. of Charleston Davidson East Tenn. State Furman Georgia Southern Mercer Samford Western Carolina Southland Central Arkansas McNeese State	6-1 14-2 2-0 3-1 4-0 8-2 4-7 1-0 2-0 6-0 5-0 2-0	.833 .867 1.000 .500 1.000 .800 .300 1.000 1.000 1.000 1.000
Appalachian State** Chattanooga Coll. of Charleston Davidson East Tenn. State Furman Georgia Southern Mercer Samford Western Carolina Southland Central Arkansas McNeese State Southeastern Louisiana UT-Arlington	6-1 14-2 2-0 3-1 4-0 8-2 4-7 1-0 2-0 6-0 5-0 2-0 1-0 1-0 1-0	.833 .867 1.000 .500 1.000 .800 .300 1.000 1.000 1.000 1.000 1.000 1.000 1.000
Appalachian State** Chattanooga Coll. of Charleston Davidson East Tenn. State Furman Georgia Southern Mercer Samford Western Carolina Southland Central Arkansas McNeese State Southeastern Louisiana UT-Arlington SWAC Alabama A&M	6-1 14-2 2-0 3-1 4-0 8-2 4-7 1-0 2-0 6-0 5-0 2-0 1-0 1-0 1-0	.833 .867 1.000 .500 1.000 .800 .300 1.000 1.000 1.000 1.000 1.000 1.000 1.000
Appalachian State** Chattanooga Coll. of Charleston Davidson East Tenn. State Furman Georgia Southern Mercer Samford Western Carolina Southland Central Arkansas McNeese State Southeastern Louisiana UT-Arlington SWAC Alabama A&M Alabama State	6-1 14-2 2-0 3-1 4-0 8-2 4-7 1-0 2-0 6-0 5-0 2-0 1-0 1-0 1-0 6-0	.833 .867 1.000 .500 1.000 .800 .300 1.000 1.000 1.000 1.000 1.000 1.000 1.000 1.000
Appalachian State** Chattanooga Coll. of Charleston Davidson East Tenn. State Furman Georgia Southern Mercer Samford Western Carolina Southland Central Arkansas McNeese State Southeastern Louisiana UT-Arlington SWAC Alabama A&M Alabama State Alcorn State	6-1 14-2 2-0 3-1 4-0 8-2 4-7 1-0 2-0 6-0 5-0 2-0 1-0 1-0 1-0 4-0	.833 .867 1.000 .500 1.000 .800 .300 1.000 1.000 1.000 1.000 1.000 1.000 1.000 1.000
Appalachian State** Chattanooga Coll. of Charleston Davidson East Tenn. State Furman Georgia Southern Mercer Samford Western Carolina Southland Central Arkansas McNeese State Southeastern Louisiana UT-Arlington SWAC Alabama A&M Alabama State Alcorn State Arkansas Pine Bluff	6-1 14-2 2-0 3-1 4-0 8-2 4-7 1-0 2-0 6-0 5-0 2-0 1-0 1-0 1-0 6-0	.833 .867 1.000 .500 1.000 .800 .300 1.000 1.000 1.000 1.000 1.000 1.000 1.000 1.000
Appalachian State** Chattanooga Coll. of Charleston Davidson East Tenn. State Furman Georgia Southern Mercer Samford Western Carolina Southland Central Arkansas McNeese State Southeastern Louisiana UT-Arlington SWAC Alabama A&M Alabama State Alcorn State	6-1 14-2 2-0 3-1 4-0 8-2 4-7 1-0 2-0 6-0 5-0 2-0 1-0 1-0 1-0 4-0 1-0	.833 .867 1.000 .500 1.000 .800 .300 1.000 1.000 1.000 1.000 1.000 1.000 1.000 1.000 1.000 1.000
Appalachian State** Chattanooga Coll. of Charleston Davidson East Tenn. State Furman Georgia Southern Mercer Samford Western Carolina Southland Central Arkansas McNeese State Southeastern Louisiana UT-Arlington SWAC Alabama A&M Alabama State Alcorn State Arkansas Pine Bluff Grambling State Jackson State Miss. Valley State	6-1 14-2 2-0 3-1 4-0 8-2 4-7 1-0 2-0 6-0 5-0 2-0 1-0 1-0 1-0 2-0 6-0 4-0 1-0 2-0 1-0 4-0 1-0 4-0	.833 .867 1.000 .500 1.000 .800 .300 1.000 1.000 1.000 1.000 1.000 1.000 1.000 1.000 1.000 1.000 1.000
Appalachian State** Chattanooga Coll. of Charleston Davidson East Tenn. State Furman Georgia Southern Mercer Samford Western Carolina Southland Central Arkansas McNeese State Southeastern Louisiana UT-Arlington SWAC Alabama A&M Alabama State Alcorn State Arkansas Pine Bluff Grambling State Jackson State	6-1 14-2 2-0 3-1 4-0 8-2 4-7 1-0 2-0 6-0 5-0 2-0 1-0 1-0 1-0 6-0 4-0 1-0 2-0 1-0 4-0 2-0 1-0 4-0 2-0	.833 .867 1.000 .500 1.000 .800 .300 1.000 1.000 1.000 1.000 1.000 1.000 1.000 1.000 1.000 1.000 1.000 1.000
Appalachian State** Chattanooga Coll. of Charleston Davidson East Tenn. State Furman Georgia Southern Mercer Samford Western Carolina Southland Central Arkansas McNeese State Southeastern Louisiana UT-Arlington SWAC Alabama A&M Alabama State Alcorn State Arkansas Pine Bluff Grambling State Jackson State Miss. Valley State Prairie View A&M Southern	6-1 14-2 2-0 3-1 4-0 8-2 4-7 1-0 2-0 6-0 5-0 2-0 1-0 1-0 1-0 4-0 2-0 1-0 2-0 1-0 2-0 1-0 2-0 1-0	.833 .867 1.000 .500 1.000 .800 .300 1.000 1.000 1.000 1.000 1.000 1.000 1.000 1.000 1.000 1.000 1.000 1.000 1.000 1.000 1.000 1.000 1.000 1.000 1.000 1.000 1.000 1.000
Appalachian State** Chattanooga Coll. of Charleston Davidson East Tenn. State Furman Georgia Southern Mercer Samford Western Carolina Southland Central Arkansas McNeese State Southeastern Louisiana UT-Arlington SWAC Alabama A&M Alabama State Alcorn State Arkansas Pine Bluff Grambling State Jackson State Miss. Valley State Prairie View A&M Southern Sun Belt	6-1 14-2 2-0 3-1 4-0 8-2 4-7 1-0 2-0 6-0 5-0 2-0 1-0 1-0 1-0 1-0 2-0 6-0 4-0 1-0 2-0 1-0 2-0 1-0 2-0 1-0 2-0 1-0 2-0 1-0 2-0 1-0 2-0 1-0 2-0 1-0 2-0 1-0 2-0 1-0 2-0 1-0 2-0 1-0	.833 .867 1.000 .500 1.000 .800 .300 1.000 1.000 1.000 1.000 1.000 1.000 1.000 1.000 1.000 1.000 1.000 1.000 1.000 1.000 1.000 1.000 1.000 1.000 1.000 1.000 1.000 1.000
Appalachian State** Chattanooga Coll. of Charleston Davidson East Tenn. State Furman Georgia Southern Mercer Samford Western Carolina Southland Central Arkansas McNeese State Southeastern Louisiana UT-Arlington SWAC Alabama A&M Alabama State Alcorn State Arkansas Pine Bluff Grambling State Jackson State Miss. Valley State Prairie View A&M Southern	6-1 14-2 2-0 3-1 4-0 8-2 4-7 1-0 2-0 6-0 5-0 2-0 1-0 1-0 1-0 4-0 2-0 1-0 2-0 1-0 2-0 1-0 2-0 1-0	.833 .867 1.000 .500 1.000 .800 .300 1.000 1.000 1.000 1.000 1.000 1.000 1.000 1.000 1.000 1.000 1.000 1.000 1.000 1.000 1.000 1.000 1.000 1.000 1.000 1.000 1.000 1.000
Appalachian State** Chattanooga Coll. of Charleston Davidson East Tenn. State Furman Georgia Southern Mercer Samford Western Carolina Southland Central Arkansas McNeese State Southeastern Louisiana UT-Arlington SWAC Alabama A&M Alabama State Alcorn State Arkansas Pine Bluff Grambling State Jackson State Miss. Valley State Prairie View A&M Southern Sun Belt Appalachian State** Ark. Little Rock Arkansas State	6-1 14-2 2-0 3-1 4-0 8-2 4-7 1-0 2-0 6-0 5-0 2-0 1-0 1-0 1-0 1-0 2-0 6-0 4-0 1-0 2-0 1-0 2-0 1-0 2-0 1-0 2-0 1-0 2-0 1-0 2-0 1-0 2-0 1-0 2-0 1-0 2-0 1-0 2-0 1-0 2-0 1-0 2-0 1-0 2-0 1-0 2-0 1-0 2-0 1-0 2-0 1-0 2-0 1-0 2-0 1-0 2-0 1-0 2-0 1-0 2-0 1-0 2-0 1-0 2-0 1-0 2-0 1-0 2-0 1-0 2-0 1-0 2-0	.833 .867 1.000 .500 1.000 .800 .300 1.000 1.000 1.000 1.000 1.000 1.000 1.000 1.000 1.000 1.000 1.000 1.000 1.000 1.000 1.000 1.000 1.000 1.000 1.000 1.000 1.000 1.000 1.000 1.000 1.000 1.000 1.000 1.000 1.000 1.000
Appalachian State** Chattanooga Coll. of Charleston Davidson East Tenn. State Furman Georgia Southern Mercer Samford Western Carolina Southland Central Arkansas McNeese State Southeastern Louisiana UT-Arlington SWAC Alabama A&M Alabama State Alcorn State Arkansas Pine Bluff Grambling State Jackson State Miss. Valley State Prairie View A&M Southern Sun Belt Appalachian State** Ark. Little Rock Arkansas State Florida International	6-1 14-2 2-0 3-1 4-0 8-2 4-7 1-0 2-0 6-0 5-0 2-0 1-0 1-0 1-0 2-1-2 1-0 4-0 2-0 0-2 12-1 2-0 0-1 1-0 2-0 0-1	.833 .867 1.000 .500 1.000 .800 .300 1.000 1.000 1.000 1.000 1.000 1.000 1.000 1.000 1.000 1.000 1.000 1.000 1.000 1.000 1.000 1.000 1.000 1.000 1.000 1.000 1.000 1.000 1.000 1.000 1.000 1.000 1.000 1.000 1.000 1.000 1.000 1.000 1.000
Appalachian State** Chattanooga Coll. of Charleston Davidson East Tenn. State Furman Georgia Southern Mercer Samford Western Carolina Southland Central Arkansas McNeese State Southeastern Louisiana UT-Arlington SWAC Alabama A&M Alabama State Alcorn State Arkansas Pine Bluff Grambling State Jackson State Miss. Valley State Prairie View A&M Southern Sun Belt Appalachian State** Ark. Little Rock Arkansas State	6-1 14-2 2-0 3-1 4-0 8-2 4-7 1-0 2-0 6-0 5-0 2-0 1-0 1-0 1-0 2-1-2 1-0 6-0 4-0 1-0 2-0 0-2 1-0 1-0 1-0 2-0 1-0 1-0 1-0 1-0	.833 .867 1.000 .500 1.000 .800 .300 1.000 1.000 1.000 1.000 1.000 1.000 1.000 1.000 1.000 1.000 1.000 1.000 1.000 1.000 1.000 1.000 1.000 1.000 1.000 1.000 1.000 1.000 1.000 1.000 1.000 1.000 1.000 1.000 1.000 1.000 1.000

CONFERENCES			
Texas Arlington	1-0	1.000	
Troy	2-0	1.000	
Sunshine State	2-0	1.000	
Rollins	1-0	1.000	
St. Leo's	1-0	1.000	
Summit	1-0	1.000	
IUPUI	1-0	1.000	
Transouth	0-5	.000	
Berry	0-5	.000	
Western Athletic	3-1	.750	
Fresno State	1-0	1.000	
Hawaii	1-0	1.000	
San Jose State	1-0	1.000	
Tulsa**	0-1	.000	
West Coast	5-4	.556	
Loyola Marymount	1-0	1.000	
Pepperdine	1-0	1.000	
St. Mary's	1-1	.500	
San Diego	1-1	.500	
San Francisco	0-1	.000	
Santa Clara	1-1	.500	
Independent	25-3	.893	
Auburn-Montgomery	4-0	1.000	
Belmont	1-0	1.000	
Chicago State	1-0	1.000	
Longwood	2-0	1.000	
Morris Brown	3-0	1.000	
Savannah State	3-0	1.000	
Spelman	6-0	1.000	
Tennessee Temple	5-3	.625	
Division II	7-0	1.000	
Atlanta Christian	4-0	1.000	
Converse	3-0	1.000	
Division III	2-0	1.000	
Maryville	2-0	1.000	
NAIA	12-2	.857	
Bryan	4-0	1.000	
Covenant	8-0	1.000	
Tenn. Weslyan	0-2	.000	

^{**} Record against teams as members of conference.



JOSEPH AGAINST OPPONENTS

JUSEPH AUAINST	UFF	OINEIN	13
<u>Opponent</u>	Wins	Losses	Pct.
Alabama	2	2	.500
Alabama A&M	1	0	1.000
Alabama State	6	0	1.000
Alcorn State	3	0	1.000
Appalachian State	4	0	1.000
Arizona	1	0	1.000
Arkansas	0	1	0.000
Arkansas Little Rock	0	1	0.000
Arkansas-Pine Bluff	1	0	1.000
Army	1	0	1.000
Baylor	0	2	0.000
Bethune Cookman	1	0	1.000
Boston College	10	5	0.667
Bowling Green	1	0	1.000
Central Arkansas	2	0	1.000
Central Florida	1	0	1.000
Charleston Southern	1	0	1.000
Chicago State	1	0	1.000
Clemson	26	7	0.788
College of Charleston	2	0	1.000
Connecticut	0	2	0.000
Coppin State	1	0	1.000
Dayton	1	0	1.000
Davidson	2	0	1.000
DePaul DePaul	1	0	1.000
Duke	2	18	0.100
Flon	1	0	1.000
Florida A&M	2	0	
Florida Admic	1	0	1.000
			1.000
Florida Gulf Coast	1	0	1.000
Florida International	2	0	1.000
Florida State	6	12	0.333
Georgia	4	11	0.267
Georgia Southern	1	0	1.000
Georgia State	11	0	1.000
Georgetown	1	1	0.500
Grambling State	2	0	1.000
Green Bay	0	2	0.000
Hampton	2	0	1.000
High Point	1	0	1.000
Illinois	1	0	1.000
Indiana	0	1	.000
lowa	2	0	1.000
Iowa State	0	1	.000
IUPUI	1	0	1.000
Jackson State	1	0	1.000
Jacksonville	2	0	1.000
Jacksonville State	1	0	1.000
James Madison	1	0	1.000
Kennesaw State	10	0	1.000
Kentucky	0	1	0.000
Lipscomb	1	0	1.000
Long Island	1	0	1.000
Longwood	2	0	1.000
LSU	0	1	0.000
Louisiana Tech	1	0	1.000
Louisville	0	5	.000
Loyola Chicago	2	0	1.000
Marquette	2	0	1.000
Maryland	4	15	0.211
Massachusetts	1	0	1.000
McNeese State	1	0	1.000
Mercer	3	0	1.000
Miami (FL)	14	12	0.538
Michigan	0	2	.000
Michigan State	1	1	0.500
9	5	0	1.000
Middle Tennessee State	0		
	0	1	0.000
Minnesota		1 1	0.000 0.500
Middle Tennessee State Minnesota Mississippi State Mississippi Valley State	0		
Minnesota	0 1	1	0.500

<u>Opponent</u>	Wins	Losses	Pct.
Vebraska	1	0	1.000
North Carolina	9	16	0.360
North Carolina A&T	1	0	1.000
North Carolina State	9	10	0.473
Northern Iowa	0	1	.000
Northwestern	3	0	1.000
Notre Dame	0	9	0.000
Ohio State	0	1	0.000
Oklahoma Oklahoma	0	1	0.000
Oklahoma State Old Dominion	0 2	2	0.000
Ole Miss	0	1	0.500
Oregon	2	0	1.000
Pennsylvania	1	0	1.000
Penn State	1	0	1.000
Pittsburgh	3	2	0.600
Purdue	1	2	0.333
Prairie View A&M	2	0	1.000
Princeton	4	Ō	1.000
Portland State	2	0	1.000
Quinnipiac	1	0	1.000
Rutgers	0	1	0.000
Sacred Heart	1	0	1.000
Samford	3	0	1.000
San Diego	1	1	0.500
Savannah State	3	0	1.000
Seton Hall	1	0	1.000
SIU-Edwardsville	1	0	1.000
South Carolina State	1	0	1.000
South Carolina Upstate	1	0	1.000
Southern Miss	1	0	1.000
Southern Utah	1	0	1.000
Southeastern Louisiana	1 2	0	1.000
St. Francis (Brooklyn) St. John's	0	0 1	1.000
SW Missouri St.	1	0	0.000 1.000
Syracuse	1	5	0.167
Temple	1	1	0.500
Tennessee	0	3	0.000
Tennessee State	1	0	1.000
Tennessee Tech	i	0	1.000
Texas	0	1	0.000
Texas Arlington	2	0	1.000
Troy	2	0	1.000
Tulane	2	0	1.000
Tulsa	1	1	0.500
UAB	3	0	1.000
UCF	1	0	1.000
USC Upstate	1	0	1.000
UTEP	1	0	1.000
Vanderbilt	0	1	0.000
Villanova	1	0	1.000
Virginia	9	11	0.450
Virginia Tech	10	5	0.667
Wake Forest	16	6	0.727
Washington Washington State	2	0	1.000
Washington State	1	0	1.000
West Virginia	0 1	1	0.000
Western Carolina William & Mary	1 1	0 0	1.000
William & Mary Winston-Salem State	1	0	1.000 1.000
Winthrop	2	0	1.000
Williamop UW-Milwaukee	1	0	1.000
Total	294	191	0.606

ALABAMA

ALABAMA LEADS 5-2				
DATE	H/A	RESULT	SCORE	
11/23/82	h	L	56-63	
11/30/83	a	L	49-79	
12/29/92	n	L	101-103 (ot)	
12/18/15	a	W	70-58	
12/17/16	a	L	65-67	
3/26/17	h	W	76-66	
3/22/18	а	L	59-61	

SERIES

Home: 1-1, Away: 1-3, Neutral: 0-0

ALABAMA A&M

H/A RESULT **SCORE** 12/7/13 W 93-56

SERIES

Home: 1-0, Away: 0-0, Neutral: 0-0

ALABAMA STATE

GT LEADS 6-0				
H/A	RESULT	SCORE		
h	W	76-46		
h	W	97-37		
h	W	99-58		
h	W	77-53		
h	W	80-54		
h	W	70-48		
	H/A	H/A RESULT h W h W h W h W h W		

SERIES

Home: 6-0, Away: 0-0, Neutral: 0-0

ALASKA ANCHORAGE

ALASKA ANCHORAGE LEADS 1-0			
DATE	H/A	RESULT	SCORE
12/20/94	а	L	85-87

SERIES

Home: 0-0, Away: 0-1, Neutral: 0-0

ALBANY STATE

ALBANY STATE LEADS 1-5			
DATE	H/A	RESULT	SCORE
1975-76		L	33-93
		L	22-105
1/3/80	h	L	74-75
1/26/80	a	L	84-89
1/14/81	a	L	73-85
1/28/81	h	W	74-69

SERIES

Home: 1-1, Away: 0-2, Neutral: 0-0

ALCORN STATE

GT LEADS 4-0				
DATE	H/A	RESULT	SCORE	
11/22/91	n	W	98-69	
12/31/04	h	W	62-43	
12/29/06	h	W	76-54	
12/16/12	h	W	76-49	

SERIES

Home: 3-0, Away: 0-1, Neutral: 1-0

AMERICAN

AMERICAN LEADS 2-0				
DATE	H/A	RESULT	SCORE	
11/15/97	а	L	66-82	

11/15/98 67-87

SERIES

Home: 0-1, Away: 0-1, Neutral: 0-0

APPALACHIAN STATE

GT LEADS	8-1		
DATE	H/A	RESULT	SCORE
12/13/88	h	L	59-83
2/14/92	a	W	95-73
12/18/92	h	W	110-72
1/1/96	h	W	95-68
12/3/96	a	W	88-80(ot)
11/27/05	h	W	68-45
11/14/06	a	W	79-53
12/11/16	h	W	81-52
11/10/17	а	W	75-41

SERIES

Home: 4-1, Away: 4-0, Neutral: 0-0

ARIZONA GT LFADS 2-0 DATE H/A RESULT **SCORE** 1/7/85 65-59 12/20/09 W 70-48

SERIES

Home: 2-0, Away: 0-0, Neutral: 0-0

ARKANSAS

ARKANSAS LEADS 2-0			
DATE	H/A	RESULT	SCORE
3/21/00	а	L	67-78
2/13/05	n	L	59-71

SERIES

Home: 0-0, Away: 0-1, Neutral: 0-1

ARKANSAS LITTLE ROCK

ALR LEADS 1-0				
DATE	H/A	RESULT	SCORE	
3/21/10	n	L	53-63	

SERIES

Home: 0-0, Away: 0-0, Neutral: 0-1

ARKANSAS-PINE BLUFF

GT LEADS 1-0					
11/20/05	h	W	74-36		
SERIES					
Home: 1-0, A	Away: 0-0,	Neutral: 0-0			

ARKANSAS STATE

GT LEADS 1-0				
DATE	H/A	RESULT	SCORI	
12/1/01	n	W	77-52	
SERIES				

Home: 0-0, Away: 0-0, Neutral: 1-0

ARMSTRONG STATE

GT LEADS 4-1					
DATE	H/A	RESULT	SCORE		
1976-77		W	57-54		
1977-78		W	90-36		
		W	90-73		
1/6/79	а	W	80-71		
1/27/79	h	L	51-61		
SERIES					

Home: 0-1, Away: 1-0, Neutral: 0-0

ARMY GT LEADS 3-0 DATE H/A **RESULT SCORE** 12/5/91 W 71-55 12/21/94 W 85-51

W

76-47

1/2/10 **SERIES**

Home: 1-0, Away: 1-0, Neutral: 1-0

ATLANTA CHRISTIAN

GT LEADS 4-0					
DATE	H/A	RESULT	SCORE		
1975-76		W	55-23		
		W	90-14		
1976-77		W	93-52		
		W	99-34		

SERIES

Home: 0-0, Away: 0-0, Neutral: 0-0

AUBURN

AUBURN LEADS 3-0					
DATE	H/A	RESULT	SCORE		
1975-76		L	28-89		
		L	28-78		
12/30/97	h	L	41-70		

SERIES

Home: 0-1, Away: 0-0, Neutral: 0-0

AUBURN-MONTGOMERY

GT LEADS 4-0				
DATE	H/A	RESULT	SCORE	
12/30/86	h	W	74-58	
2/10/88	h	W	89-72	
2/13/89	h	W	80-57	
1/8/90	h	W	89-63	

SERIES

Home: 4-0, Away: 0-0, Neutral: 0-0

AUGUSTA COLLEGE

AUGUSTA COLLEGE LEADS 8-1				
DATE	H/A	RESULT	SCORE	
1974-75		L	14-67	
		L	26-49	
1975-76		L	20-80	
		L	28-71	
1976-77		L	47-48	
1977-78		L	65-84	
		W	78-62	
1/5/79	а	L	54-58	
2/8/79	h	L	72-73	

SERIES

Home: 0-1, Away: 0-1, Neutral: 0-0

BAYLOR

BAYLOR	LEADS 2-0		
DATE	H/A	RESULT	SCORE
3/24/12	n	L	68-83
11/25/17	n	L	57-80

SERIES

Home: 0-0, Away: 0-0, Neutral: 0-2

BELMONT

GT LEADS 1-0				
DATE	H/A	RESULT	SCORE	
1/24/98	h	W	76-64	

SERIES

Home: 1-0, Away: 0-0, Neutral: 0-0

BERRY						
BERRY LI	EADS 5-0)				
DATE	H/A	RESULT	SCORE			
1974-75		L	31-105			
1975-76		L	13-107			
	n	L	41-109			
1978-79	n	L	68-92			

61-82

85-32

11/24/81 SERIES

Home: 0-1, Away: 0-0, Neutral: 0-2

BETHUNE COOKMAN

DATE RESULT **SCORE** 3/15/18 h W

SERIES

Home: 1-0, Away: 0-0, Neutral: 0-0

BOISE STATE

GT LEADS 1-0				
DATE	H/A	RESULT	SCORE	
2/25/90	n	W	93-66	

SERIES

Home: 0-0, Away: 0-0, Neutral: 1-0

BOSTON COLLEGE

GT LEADS	12-5		
DATE	H/A	RESULT	SCORE
12/28/91	n	W	97-61
11/29/97	h	W	81-79
2/9/06	a	L	55-57
1/25/07	h	W	60-49
2/18/08	a	L	53-62
1/8/09	h	L	64-65(ot)
1/17/10	a	L	51-77
1/23/11	h	W	67-54
1/15/12	a	W	68-58
2/19/12	h	W	85-48
3/3/13	a	L	68-74
3/2/14	h	W	84-74
1/8/15	a	W	80-77
1/31/16	h	W	62-56
1/12/17	a	W	71-67
3/1/17	n	W	71-67
2/8/18	h	W	67-43
OFFICE			

SERIES

Home: 7-1, Away: 3-4, Neutral: 2-0

BOWLING GREEN

GT LEADS 1-0				
DATE	H/A	RESULT	SCORE	
3/19/11	n	W	69-58	

SERIES

Home: 0-0, Away: 0-0, Neutral: 1-0

BRYAN **GT LEADS 4-0** RESULT **SCORE** 1976-77 W 51-39 57-46 W 1977-78 W 55-29 W 81-44

SERIES

Home: 0-0, Away: 0-0, Neutral: 0-0



RAII	LEK			
BUTLER LEADS 1-0				
DATE	H/A	RESULT	SCORE	
12/2/94	h	L	66-67	

SERIES

Home: 0-1, Away: 0-0, Neutral: 0-0

CAL SANTA BARBARA

GI LEADS 1-0				
H/A	RESULT	SCORE		
h	W	84-48		
	H/A	H/A RESULT		

SERIES

Home: 1-0, Away: 0-0, Neutral: 0-0

CAMPBELL

CAMPBELL LEADS 1-0				
DATE	H/A	RESULT	SCORE	
12/20/90	n	L	75-82	

SERIES

Home: 0-0, Away: 0-0, Neutral: 0-1

CENTRAL ARKANSAS

GT LEADS 2-0				
DATE	H/A	RESULT	SCORE	
12/21/11	n	W	67-61	
12/14/14	h	W	88-50	

SERIES

Home: 1-0, Away: 0-0, Neutral: 1-0

CENTRAL FLORIDA

GT LEADS 3-0				
DATE	H/A	RESULT	SCORE	
12/15/02	a	W	62-58	
12/14/03	h	W	70-48	
3/19/17	h	W	63-51	

SERIES

Home: 2-0, Away: 1-0, Neutral: 0-0

CHARLESTON SOUTHERN

GT LEADS 5-0				
DATE	H/A	RESULT	SCORE	
11/28/97	h	W	87-64	
12/7/99	h	W	103-65	
1/30/01	h	W	94-65	
1/29/02	h	W	79-52	
12/19/17	h	W	78-51	

SERIES

Home: 5-0, Away: 0-0, Neutral: 0-0

CHARLOTTE

GT LEADS 1-0				
DATE	H/A	RESULT	SCORE	
11/15/02	h	W	67-57	

SERIES

Home: 1-0, Away: 0-0, Neutral: 0-0

CHATTANOOGA

GT LEADS			
DATE	H/A	RESULT	SCORE
11/30/85	h	L	69-76
2/5/86	h	W	82-77
12/2/86	h	W	69-60
2/28/88	a	L	76-79
1/2/89	h	W	74-71
12/31/89	а	W	94-82

1/29/06

1/16/91	h	W	98-73
11/30/91	h	W	114-57
2/24/93	а	W	68-67(ot)
1/5/94	h	W	71-70
12/15/94	а	W	74-71
12/13/95	h	W	81-62
1/8/97	а	W	72-56
12/1/97	h	W	70-42
12/16/98	а	W	94-60
3/18/00	а	W	81-74

SERIES

Home: 8-1, Away: 6-1, Neutral: 0-0

CHICAGO STATE

GT LEADS 1-0				
DATE	H/A	RESULT	SCORE	
12/29/07	h	W	57-31	

SERIES

Home: 1-0, Away: 0-0, Neutral: 0-0

CLEMSON

CLEMSON	I FADS	44-38	
DATE	H/A	RESULT	SCORE
1/31/80	a	L	67-103
1/7/81	h	Ĺ	53-75
12/14/81	a	Ĺ	50-72
2/26/82	n	Ĺ	54-62
1/27/83	h	Ĺ	67-79
2/5/83	а	Ĺ	66-84
1/11/84	а	Ĺ	70-82
1/25/84	h	Ī	72-79
1/9/85	h	Ĺ	81-84(ot)
2/11/85	а	Ĺ	75-95
12/16/85	h	Ĺ	80-90
1/18/86	a	Ī	73-84
1/22/87	а	W	81-78
2/23/87	h	W	82-66
1/27/88	a	Ľ	72-94
2/3/88	h	L	74-90
1/18/89	a	Ĺ	56-83
2/22/89	h	Ĺ	62-89
3/4/89	n	Ĺ	74-94
1/24/90	a	Ĺ	69-77
2/12/90	h	Ī	75-80
1/23/91	h	Ĺ	61-6z
2/11/91	a	Ĺ	64-76
1/22/92	h	Ĺ	69-73
2/4/92	a	W	59-57
3/8/92	n	W	74-73
12/16/92	h	W	86-68 (Omni)
1/26/93	a	Ľ	80-85
3/6/93	n	Ĺ	66-87
1/26/94	а	Ĺ	52-77
2/25/94	h	L	51-55
1/26/95	a	Ĺ	56-68
2/25/95	h	W	68-60
1/25/96	h	W	55-38
2/25/96	а	W	72-62
1/13/97	h	Ľ	59-67
2/8/97	a	Ĺ	50-52
1/22/98	а	L	56-79
2/22/98	h	Ĺ	58-89
1/10/99	h	Ĺ	56-61
2/11/99	a	L	41-69
12/4/99	h	W	81-62
1/31/00	a	Ľ	43-72
1/18/01	h	Ĺ	64-72
2/19/01	a	Ĺ	49-68
1/26/02	h	W	83-78
2/21/02	a	Ľ	65-68
1/23/03	h	W	89-78(ot)
2/23/03	a	W	78-63
1/18/04	a h	L	61-75
2/19/04	a	Ĺ	47-59
1/26/05	a h	W	53-48
2/24/05	а	L	49-58
1/8/06	a	L	63-72
., 5, 50	CL.	_	00 12

W

83-64

1/7/07	а	W	63-57
2/19/07	h	W	62-59
1/31/08	h	W	77-59
2/24/08	а	W	74-58
2/1/09	h	W	49-41
2/22/09	а	W	89-54
3/5/09	n	L	69-81
1/11/10	h	W	72-58
2/8/10	а	W	68-53
1/9/11	а	W	64-53
2/17/11	h	W	72-46
1/29/12	а	W	63-54
2/26/12	h	W	62-50
1/6/13	а	W	81-59
2/28/13	h	W	74-48
1/8/14	а	W	89-68
1/30/14	h	L	79-80(ot)
1/4/15	h	W	74-66
2/22/15	а	W	71-59
3/4/15	n	W	80-53
1/24/16	а	W	76-63
2/14/16	h	W	77-48
1/29/17	а	L	61-62
2/23/17	h	W	72-58
12/31/17	h	W	66-33
2/4/18	а	W	60-48
2/28/18	n	W	61-52

SERIES

Home: 19-17, Away: 16-23, Neutral: 3-4

COASTAL CAROLINA

GT LEADS	S 1-0		
DATE	H/A	RESULT	SCORE
2/22/88	h	W	92-60

SERIES

Home: 1-0, Away: 0-0, Neutral: 0-0

COLLEGE OF CHARLESTON

UI LEADS	2-0		
DATE	H/A	RESULT	SCORE
11/23/05	h	W	66-50
12/20/06	a	W	82-50

SERIES

Home: 1-0, Away: 1-0, Neutral: 0-0

COLORADO

CT LEADE 4 A

UI LEADS I-U				
DATE	H/A	RESULT	SCORE	
11/21/84	h	W	76-56	

SERIES

Home: 1-0, Away: 0-0, Neutral: 0-0

CONNECTICUT

UCONN LEADS 2-0				
DATE	H/A	RESULT	SCORE	
11/16/08	а	L	71-82	
11/21/10	h	L	51-71	

SERIES

Home: 0-1, Away: 0-1, Neutral: 0-0

COLUMBIA

GT LEADS	S 1-0		
DATE	H/A	RESULT	SCORE
1/22/86	h	W	87-69

SERIES

Home: 1-0, Away: 0-0, Neutral: 0-0

CONVERSE

GT LEADS 3-0

DATE	H/A	RESULT	SCORE
1977-78		W	83-62
		W	86-67
12/1/84	h	W	116-31

SERIES

Home: 1-0, Away: 0-0, Neutral: 0-0

COPPIN STATE			
GT LEADS 2-0			
DATE	H/A	RESULT	SCORE
1/15/92	h	W	100-42
11/8/13	h	W	79-57
SERIES			

Home: 2-0, Away: 0-0, Neutral: 0-0

CORNELL

GT LEADS 2-0				
H/A	RESULT	SCORE		
h	W	90-66		
h	W	74-68		
	2-0 H/A h	2-0 H/A RESULT h W		

SERIES

Home: 2-0, Away: 0-0, Neutral: 0-0

COVENANT GT LEADS 8-0

GT LEADS 8-0				
DATE	H/A	RESULT	SCORE	
1976-77		W	62-26	
		W	59-37	
1977-78		W	85-52	
		W	69-50	
1978-79	h	W	90-60	
2/12/79	а	W	92-65	
12/1/81	h	W	75-36	
11/29/82		W	forfeit	

SERIE

Home: 2-0, Away: 1-0, Neutral: 0-0

DARTMOUTH

GT LEADS 1-0				
DATE	H/A	RESULT	SCORE	
12/17/00	h	W	79-62	

SERIES

Home: 1-0, Away: 0-0, Neutral: 0-0

DAVIDSON

GT LEADS 3-1				
DATE	H/A	RESULT	SCORE	
12/3/97	h	L	72-90	
11/21/98	a	W	88-70	
12/2/03	h	W	60-54	
11/9/07	h	W	69-50	

SERIES

Home: 2-1, Away: 1-0, Neutral: 0-0

DAYTON

GT LEADS 1-0				
DATE	H/A	RESULT	SCORE	
11/25/16	n	W	81-62	

SERIES

Home: 0-0, Away: 0-0, Neutral: 1-0

DEKALB CENTRAL

DEKALB CENTRAL LEADS 2-0				
DATE	H/A	RESULT	SCORE	
1974-75		L	25-83	
		L	49-94	



SERIES

Home: 0-0, Away: 0-0, Neutral: 0-0

DEKALB SOUTH

GT LEADS 2-0				
DATE	H/A	RESULT	SCORE	
1974-75		W	56-48	
		W	56-45	

SERIES

Home: 0-0, Away: 0-0, Neutral: 0-0

DEPAUL					
GT LEADS 1-0					
DATE	H/A	RESULT	SCORE		
3/17/07	n	W	55-54		

SERIES

Home: 0-0, Away: 0-0, Neutral: 1-0

DRAKE LEADS 1-0 DATE H/A RESULT SCORE 2/25/83 n L 63-83

SERIES

Home: 0-0, Away: 0-0, Neutral: 0-1

DREXEL

GT LEADS 1-0 DATE H/A

 DATE
 H/A
 RESULT
 SCORE

 11/28/96
 h
 W
 84-65

SERIES

Home: 1-0, Away: 0-0, Neutral: 0-0

DUKE

DUKE LEA	NDS 61-9		
DATE	H/A	RESULT	SCORE
1/13/79	а	L	55-70
1/21/80	h	L	71-72
2/6/81	a	L	51-74
11/27/81	a	L	50-62
2/6/82	h	W	64-61
1/3/83	h	L	43-55
1/31/83	a	L	40-80
1/7/84	h	L	72-74
2/11/84	a	L	61-69
1/12/85	h	L	58-65
1/25/85	a	L	67-75
1/11/86	h	L	69-78
1/25/86	а	L	61-77
1/26/87	а	L	66-85
2/7/87	h	L	72-86
1/15/88	а	L	71-77(ot)
1/30/88	h	L	71-80
1/28/89	а	W	97-94(ot)
2/25/89	h	L	71-78
1/13/90	а	L	68-72
1/27/90	h	W	78-74
1/26/91	h	L	79-93
2/24/91	а	L	76-89
1/3/92	а	L	76-80
3/2/92	h	W	75-53
1/29/93	а	W	86-80(ot)
2/26/93	h	W	72-67
1/14/94	а	L	59-77
2/27/94	h	W	61-56
1/18/95	h	L	71-80
2/18/95	а	L	68-77
1/17/96	а	L	66-78
2/17/96	h	L	55-70
12/12/96	а	L	65-74
1/27/97	h	L	58-83
1/4/98	а	L	56-87

2/5/98	h	L	55-58
2/27/98	n	L	56-100
1/7/99	а	L	46-113
2/7/99	h	L	73-74
1/9/00	h	L	45-64
2/11/00	а	L	51-83
3/5/00	n	L	56-77
1/11/01	a	L	83-86
2/12/01	h	L	54-74
12/30/01	h	L	60-76
1/31/02	a	L	50-86
1/13/03	h	L	59-79
2/13/03	a	L	43-82
3/9/03	n	L	52-76
1/8/04	h	L	45-77
2/7/04	а	L	41-81
1/17/05	а	L	59-82
2/20/05	h	L	55-73
1/11/06	h	L	59-67
1/10/07	а	L	51-83
1/24/08	h	L	47-73
1/25/09	а	L	34-60
2/19/10	h	L	50-64
3/6/10	n	L	55-67
1/21/11	а	L	32-69
3/5/11	n	L	66-74
1/18/12	h	L	62-79
12/6/12	а	L	52-85
1/5/14	h	L	47-64
3/7/14	n	L	52-82
2/26/15	h	W	71-62
2/21/16	а	W	64-59
1/5/17	h	L	68-75
2/1/18	a	L	59-77

SE/RIES

Home: 6-26, Away: 3-29, Neutral: 0-6

EAST CAROLINA

EAST CAROLINA LEADS 2-1				
DATE	H/A	RESULT	SCORE	
1/24/82	h	L	46-80	
2/5/84	а	L	56-61 (ot)	
12/31/02	h	W	88-75	

SERIES

Home: 1-1, Away: 0-1, Neutral: 0-0

EAST TENNESSEE ST

GT LEADS 4-0				
DATE	H/A	RESULT	SCORE	
11/24/90	h	W	89-62	
2/3/93	h	W	88-55	
2/9/94	а	W	88-73	
11/29/02	h	W	85-35	

SERIES

Home: 3-0, Away: 1-0, Neutral: 0-0

EASTERN WASHINGTON

GT LEADS 1-0				
DATE	H/A	RESULT	SCORE	
11/24/01	h	W	91-36	

SERIES

Home: 1-0, Away: 0-0, Neutral: 0-0

Home: 2-0, Away: 0-0, Neutral: 0-0

ELON				
GT LEADS				
DATE	H/A	RESULT	SCORE	
11/26/99	h	W	85-53	
3/19/15	h	W	80-53	
SERIES				

EMORY

GT LEADS 1-0				
DATE	H/A	RESULT	SCORE	
1974-75		W	52-28	

SERIES

Home: 0-0, Away: 0-0, Neutral: 0-0

ERSKINE

ERSKINE LEADS 1-0				
DATE	H/A	RESULT	SCORE	
1/18/79	h	L	54-74	

SERIES

Home: 0-1, Away: 0-0, Neutral: 0-0

EAIRFIELD

GT LEADS	1-0		
DATE	H/A	RESULT	SCORE
12/30/94	а	W	111-66

SERIES

Home: 0-0, Away: 1-0, Neutral: 0-0

FLORIDA

GT LEADS 1-0			
DATE	H/A	RESULT	SCORE
12/5/86	n	W	82-72

SERIES

Home: 0-0, Away: 0-0, Neutral: 1-0

FLORIDA ATLANTIC

GT LEADS 1-0				
DATE	H/A	RESULT	SCORE	
11/21/03	а	W	73-62	

SERIES

Home: 0-0, Away: 1-0, Neutral: 0-0

FLORIDA A&M

GI LEADS 2-0				
DATE	H/A	RESULT	SCORE	
12/31/03	h	W	84-45	
12/30/08	h	W	77-42	

SERIES

Home: 2-0, Away: 0-0, Neutral: 0-0

FLORIDA GULF COAST

GT LEADS 1-0			
DATE	H/A	RESULT	SCORE
11/21/09	h	W	58-48

SERIES

Home: 1-0, Away: 0-0, Neutral: 0-0

FLORIDA INTERNATIONAL

GT LEADS 3-0				
DATE	H/A	RESULT	SCORE	
12/16/80	a	W	79-43	
12/29/09	a	W	68-57	
12/30/12	а	W	65-63	

SERIES

Home: 0-0, Away: 3-0, Neutral: 0-0

FLORIDA STATE

FSU LEAD	S 26-20		
DATE	H/A	RESULT	SCORE
1974-75	a	L	22-58

11/20/80 12/11/91 1/11/92 1/18/93 2/12/93 12/18/93 12/18/93 12/18/93 1/30/95 1/22/96 1/31/96 2/29/96 1/21/97 2/10/97 1/18/98 1/2/99 1/31/99 1/31/99 1/31/99 1/31/99 1/31/99 1/31/99 1/31/99 1/31/99 1/31/99 1/31/99 1/31/99 1/31/99 1/31/99 1/31/99 1/31/99 1/31/99 1/31/99 1/31/99 1/31/99 1/25/01 1/20/02 1/20/03 2/19/03 3/8/03 1/2/04 1/25/04 1/6/05 2/27/05 2/29/06 2/9/07	h a h h a a h h a a h h a a h h h a a h h h a	W W L W W W L L W W W W L L W W W W L L L W W W W W W W W W W W W W W W W W W W W	97-84 70-68 66-77 71-79 61-46 65-62 63-51 58-60 68-57 97-65 85-90(301) 51-64 75-51 68-60 53-88 56-77 92-70 86-78 64-93 74-77 65-66 69-89 78-87 73-56 47-66 86-56 64-59 66-59 73-62 59-58 49-51 54-59 52-63
1/2/04	h	W	66-59
1/6/05 2/27/05	a h	W	59-58 49-51
2/9/07 2/3/08 1/18/09 2/15/10 2/11/11 1/22/12 1/3/13	a h a h a a h	L W L L W	52-63 83-73 49-59 59-69 60-73 79-55 78-85
1/25/13 2/27/14 2/1/15 1/10/16 1/26/17 2/25/18	a a h a h a	L W W L L	71-76 86-78 79-71 69-75 63-69 61-64

SERIES

Home: 8-13, Away: 11-12, Neutral: 1-1

FORDHAM

5-0		
H/A	RESULT	SCORE
n	W	77-56
a	W	79-78
n	W	69-68
а	W	51-49
h	W	69-53
	n a n	H/A RESULT n W a W n W a W

SERIES

Home: 1-0, Away: 2-0, Neutral: 2-0

FORT VALLEY

FORT VALLEY LEADS 1-0				
DATE	H/A	RESULT	SCORE	
1974-75	n	L	39-76	

SERIES

Home: 0-0, Away: 0-0, Neutral: 0-1

FRESNO STATE

GT LEADS 1-0 DATE H/A RESULT SCORE12/30/00 h W 87-56

SERIES

Home: 1-0, Away: 0-0, Neutral: 0-0



FURMAN				
GT LEADS	8-2			
DATE	H/A	RESULT	SCORE	
1977-78		L	77-79	
1/12/79	a	W	88-68	
1/14/80	h	W	98-50	
2/16/81	а	W	83-54	
12/31/85	h	W	85-81	
11/25/89	h	L	92-108	
12/21/90	а	W	89-85	
2/16/93	h	W	86-72	
1/19/94	а	W	79-63	
11/28/94	h	W	78-60	

SERIES Home: 3-1, Away: 4-0, Neutral: 0-0

GEORGETOWN

SERIES TIED 1-1				
DATE	H/A	RESULT	SCORE	
11/25/10	n	L	58-67	
3/20/12	n	W	76-64	

SERIES

Home: 0-0, Away: 0-0, Neutral: 1-1

GEORGIA

GEORGIA LEADS 35-5			
DATE	H/A	RESULT	SCORE
1974-75	a	L	38-96
1975-76	a	L	22-77
	a	L	35-60
11/30/79	а	L	78-97
1/16/80	h	L	77-78
11/28/80	h	L	51-91
1/12/81	а	L	53-79
2/26/81	n	L	70-89
12/4/81	a	L	43-86
2/8/82	h	L	52-69
12/4/82	a	L	56-90
12/2/83	n	L	52-89
11/29/84	h	L	69-100
12/2/85	а	L	58-93
1/29/87	h	L	57-72
12/2/87	а	L	71-92
11/28/88	h	L	58-73
11/29/89	а	L	70-85
12/15/93	n	L	52-67
12/13/94	n	L	81-113
1/18/99	n	L	82-88
1/20/00	n	L	58-86
12/8/00	n	L	61-78
12/27/01	n	L	52-69
12/27/02	n	W	65-61
12/27/03	n	L	62-78
12/3/04	h	W	55-49
12/4/05	а	L	66-72
12/3/06	h	L	69-79
12/2/07	а	L	64-71
12/5/08	h	W	57-42
12/6/09	а	L	50-56
12/5/10	h	W	69-53
12/4/11	а	L	68-75
12/2/12	h	L	50-60
11/24/13	а	L	56-63
11/23/14	h	L	57-64
11/22/15	а	L	66-78

12/17/17

11/20/16

Home: 4-9, Away: 0-17, Neutral: 1-9

h

GEORGIA BAPTIST

W

52-45

GT LEADS	S 5-1		
DATE	H/A	RESULT	SCORE
1974-75		L	38-50

976-77	W	68-47
	W	63-40
	W	60-46
977-78	W	100-38
	W	88-43
EDIEC		

SERIES

Home: 0-0, Away: 0-0, Neutral: 0-0

GEORGIA COLLEGE

GT LEADS 3-1				
DATE	H/A	RESULT	SCORE	
1977-78		L	79-86	
		W	83-70	
11/18/78	h	W	85-49	
12/9/78	а	W	86-50	

SERIES

Home: 1-0, Away: 1-0, Neutral: 0-0

GEORGIA SOUTHERN

GSU LEADS 7-4				
DATE	H/A	RESULT	SCORE	
11/14/79	a	L	56-62	
1/5/80	h	L	77-81	
2/21/80	n	L	51-87	
1/31/81	a	L	60-87	
2/24/81	h	L	64-80	
2/13/85	h	W	75-57	
2/13/86	h	W	79-71	
1/15/87	a	L	65-75	
12/2/88	n	L	60-61	
12/12/94	h	W	79-66	
12/9/07	h	W	78-50	

SERIES

Home: 4-2, Away: 0-3, Neutral: 0-2

GEORGIA SOUTHWESTERN

GT LEADS 4-0				
H/A	RESULT	SCORE		
h	W	67-42		
а	W	90-68		
h	W	78-56		
h	W	74-60		
	H/A h	H/A RESULT h W a W h W		

SERIES

Home: 3-0, Away: 1-0, Neutral: 0-0

GEORGIA STATE

GT LEADS	26-11		
DATE	H/A	RESULT	SCORE
1975-76		L	30-80
		L	40-101
11/20/79	h	L	62-85
2/5/80	a	L	57-75
1/5/81	a	L	52-73
1/21/81	h	L	70-76
1/19/82	h	W	57-51
2/20/82	a	W	71-67
1/19/83	h	L	69-73
2/7/83	a	L	64-69
12/17/83	n	W	80-43
1/31/84	h	W	83-70
2/9/84	а	L	56-59
2/7/85	a	W	69-68 (o
2/23/85	h	W	80-75
2/24/86	h	L	75-80
12/14/93	а	W	82-58
2/13/95	h	W	107-62
1/29/96	a	W	76-60
2/4/97	h	W	76-56
11/18/97	a	W	73-59
12/19/98	h	L	56-66
11/23/99	а	W	75-51
11/29/00	h	W	75-70
12/18/01	a	W	71-68
12/18/02	h	W	65-46

12/6/03		W	69-64
	а	VV	
11/19/04	h	W	72-30
11/30/05	a	W	60-51
11/16/06	h	W	83-41
12/22/07	a	W	79-67
11/26/08	h	W	74-56
12/22/09	a	W	62-50
11/12/10	h	W	66-56
12/16/11	a	W	85-50
12/3/16	h	W	73-42
11/21/17	h	W	75-51

SERIES

Home: 13-5, Away: 12-4, Neutral: 1-0

GOR	DON			
GT LEADS 2-0				
DATE	H/A	RESULT	SCORE	
1974-75		W	51-33	
		\\/	47.26	

SERIES

Home: 0-0, Away: 0-0, Neutral: 0-0

GRAMBLING STATE

GT LEADS 2-0				
DATE	H/A	RESULT	SCORE	
12/5/04	h	W	66-52	
11/25/14	h	W	97-64	

SERIES

Home: 2-0, Away: 0-0, Neutral: 0-0

HAMPTON

GT LEADS 2-0				
DATE	H/A	RESULT	SCORE	
12/28/09	n	W	63-54	
12/30/13	h	W	89-70	

SERIES

Home: 1-0, Away: 0-0, Neutral: 1-0

HAWAI'I

GT LEADS	3 1-0		
DATE	H/A	RESULT	SCORE
3/28/92	n	W	90-72

Home: 0-0, Away: 0-0, Neutral: 1-0

HIGH POINT

GT LEADS 1-0				
DATE	H/A	RESULT	SCORE	
11/27/15	n	W	81-61	

SERIES

Home: 0-0, Away: 0-0, Neutral: 1-0

HOFSTRA

GT LEADS 3-0				
DATE	H/A	RESULT	SCORE	
12/4/92	h	W	111-62	
11/27/99	h	W	89-61	
12/21/00	а	W	77-74	

SERIES

Home: 2-0, Away: 1-0, Neutral: 1-0

HOWARD

GT LEADS	1-0		
DATE	H/A	RESULT	SCORE
12/17/88	n	W	87-82
SERIES			

Home: 0-0, Away: 0-0, Neutral: 1-0

ILLINOIS **RESULT** DATE H/A **SCORE** 11/25/95 W 70-60 h 93-69 12/4/13

SERIES

Home: 2-0, Away: 0-0, Neutral: 0-0

IONA GT LEADS 1-0 RESULT SCORE DATE H/A 12/20/87 W 108-88

SERIES

Home: 0-0, Away: 1-0, Neutral: 0-0

IOW/	IOWA				
GT LEADS	2-0				
DATE	H/A	RESULT	SCORE		
11/28/07	а	W	76-57		
3/22/09	а	W	76-62		

SERIES

Home: 0-0, Away: 2-0, Neutral: 0-0

IOWA STATE

IOWA STATE LEADS 1-0				
DATE	H/A	RESULT	SCORE	
3/2/08	n	L	55-58	

SERIES

Home: 0-0, Away: 0-0, Neutral: 0-1

INDIANA **INDIANA LEADS 1-0**

DATE H/A RESULT SCORE 12/2/15 60-69

SERIES

Home: 0-0, Away: 0-1, Neutral: 0-0

IUPUI

ECH LEADS 1-0				
ATE	H/A	RESULT	SCORE	
2/20/15	а	W	60-50	

Home: 1-0, Away: 0-0, Neutral: 0-0

JACKSON STATE

GT LEADS 1-0			
DATE	H/A	RESULT	SCORE
1/2/08	h	W	79-42

SERIES

Home: 1-0, Away: 0-0, Neutral: 0-0

JACKSONVILLE

GT LEADS 2-0				
DATE	H/A	RESULT	SCORE	
12/10/06	h	W	81-52	
3/16/17	h	W	71-55	

Home: 2-0, Away: 0-0, Neutral: 0-0

JACKSONVILLE STATE

GT LEADS 1-0

81-41

75-46

SCORE

57-43



DATE H/A RESULT **SCORE** 1/2/11 W 81-52

SERIES

Home: 1-0, Away: 0-0, Neutral: 0-0

JAMES MADISON

GT LEADS 1-0

DATE H/A **RESULT** SCORE 11/27/03 W 60-53 **SFRIFS**

Home: 0-0, Away: 0-0, Neutral: 1-0

KANSAS STATE

KANSAS STATE I FADS 2-0 DATE H/A RESULT **SCORE** 11/16/0 h 11/17/02 59-83 а

SERIES

Home: 0-1 Away: 0-1, Neutral: 0-0

KENNESAW STAT

GT LEADS 11-0 DATE H/A RESULT **SCORE** 11/26/82 W 68-55 12/6/06 W 81-43 h 12/30/07 W 83-68 11/19/08 h W 77-49 12/18/09 W 94-48 а 79-60 11/17/10 W h h W 94-51 11/13/12 h W 80-51 11/19/14 W 77-47 h 11/16/16 W 86-49 а 11/15/17 W 86-48 h

SERIES

Home: 8-0, Away: 3-0, Neutral: 1-0

KENTUCKY

KENTUCKY LEADS 1-0 DATE H/A **RESULT SCORE** 1/15/06 62-66

SERIES

Home: 0-0, Away: 0-0, Neutral: 0-1

LAFAYETTE

GT LEADS 3-0 DATE H/A RESULT **SCORE** 12/3/89 W 89-64 12/10/94 W 95-38 12/30/98 100-52 h

SERIES

Home: 2-0, Away: 0-0, Neutral: 1-0

LIPSCOMB

GT LEADS 1-0 DATE H/A RESULT **SCORE** 12/29/14 W 71-53

SERIES

Home: 1-0, Away: 0-0, Neutral: 0-0

LONG ISLAND

GT LEADS 3-0 Η/Δ RESILIT SCORE DATE 11/18/01 W 80-49 11/26/02 82-47 W 11/28/09 73-56 а

SERIES

Home: 1-0, Away: 2-0, Neutral: 0-0

LONGWOOD **GT LEADS 2-0** DATE H/A **RESULT SCORE**

W

W

12/20/05 h 2/25/07 h

SERIES

Home: 2-0, Away: 0-0, Neutral: 0-0

LOUISIANA TECH

GT LEADS 1-0 DATE H/A RESULT SCORE 12/30/14 W 96-81

SERIES

Home: 1-0, Away: 0-0, Neutral: 0-0

LOUISVILLE

LOUISVILLE LEADS 5-0 DATE H/A **RESULT SCORE** 1/2/15 48-75 1/3/16 65-78 h 3/4/16 50-60 n 1/18/17 51-91 а 12/28/17 71-74

SERIES

Home: 0-2, Away: 0-2, Neutral: 0-1

LOYOLA CHICAGO

GT LEADS 2-0 DATE **RESULT SCORE** H/A 11/14/14 W 92-57 84-77 11/13/15 W h

SERIES

Home: 1-0, Away: 1-0, Neutral: 0-0

LOYOLA MARYMOUNT

GT LEADS 1-0 RESULT SCORE DATE H/A 12/2/89 W 81-53

SERIES

Home: 0-0, Away: 0-0, Neutral: 1-0

LSU **LSU LEADS 1-0 RESULT** DATE H/A SCORE 3/23/14 n 78-98

SERIES

Home: 0-0, Away: 0-0, Neutral: 0-1

MAINE GT LEADS 1-0 DATE H/A RESULT **SCORE** 12/18/88 W 82-62

SERIES

Home: 0-0, Away: 0-0, Neutral: 1-0

MANHATTAN **GT LEADS 2-0** RESULT **SCORE** DATE H/A 12/3/95 W 90-61

W

105-63

12/30/96 **SERIES**

Home: 1-0, Away: 1-0, Neutral: 0-0

h

MARIST

GT LFADS 2-0 RESULT DATE H/A **SCORE** 12/19/87 W 66-45 а 12/7/91 W 93-63 а

SERIES

Home: 0-0, Away: 2-0, Neutral: 0-0

MARQUETTE

GT LEADS 2-0 DATE H/A RESULT **SCORE** 11/19/11 W 74-63 а 11/18/12 h W 76-72

SERIES

Home: 1-0, Away: 1-0, Neutral: 0-0

MARS HILL

MARS HILL LEADS 1-0 DATE H/A RESULT **SCORE** 12/2/78 53-81

SERIES

Home: 0-0, Away: 0-1, Neutral: 0-0

MARSHALL

GT LEADS 1-0 RESULT **SCORE** DATE H/A 1/4/86 W 83-81

SERIES

Home: 1-0, Away: 0-0, Neutral: 0-0

MARYLAND

MARYLAND LEADS 49-18 DATE RESULT **SCORE** H/A 78-94 11/18/80 64-82 h 2/17/82 64-77 а 54-88 12/15/82 а 1/10/83 57-69 h 2/14/83 59-80 а 1/16/84 h 48-67 12/12/84 52-68 1/14/85 h 67-69 12/21/85 65-80 а 1/13/86 W 73-66 h 81-80(ot) W 1/6/87 h 2/16/87 76-93 1/3/88 80-83

2/16/88 h 70-92 3/5/88 74-102 n 1/4/89 60-85 h 2/6/89 74-106 1/18/90 W 70-68 1/30/90 52-83 а 1/13/91 66-68 h 2/4/91 а 79-93 3/2/91 73-91 n 1/27/92 54-75 2/17/92 63-71 W 3/7/92 n 68-67 1/14/93 66-77 h 70-75 2/7/93 а 1/2/94 62-69 1/30/94 46-67 h 1/5/95 W 82-59 2/5/95 W 67-59 а 1/2/96 60-61 а W 2/3/96 h 59-30

W

44-40

69-73

42-74

57-68

1/2/97

2/19/97

11/22/97

1/26/98

h

а

а

h

1/21/99 W 72-56 h 2/21/99 79-92 а 1/23/00 W 73-67 а 2/27/00 h W 60-49 1/21/01 h 62-66 2/22/01 а W 66-62 1/14/02 W 61-58 h 2/14/02 70-81(ot) а 1/5/03 а 63-71 2/7/03 h W 59-51 а 87-91 2/15/04 W 58-57 h 1/13/05 65-72 h 2/3/05 67-84 а 1/26/06 71-79 а 66-71 3/3/06 n 2/1/07 W 77-72 h 3/2/07 59-75 n 1/20/08 L 95-99(2ot) а 2/19/09 79-87 h W 61-60 а 2/3/11 h 53-56 3/4/11 W 70-64 1/6/12 74-77 а 2/6/12 64-56 h 3/4/12 65-68 n 1/20/13 h 57-66 1/19/14 81-92 а 2/23/14 h 62-79

SERIES

Home: 12-18, Away: 4-26, Neutral: 2-5

MARYLAND-EASTERN SHORE

GT LEADS 1-0

DATE H/A RESULT **SCORE** 11/14/95 W 93-43

SFRIFS

Home: 1-0, Away: 0-0, Neutral: 0-0

MARYVILLE

GT LEADS 2-0 RESULT SCORE DATE H/A 1976-77 W 50-28 1977-78 W 97-51

SERIES

Home: 1-0, Away: 0-0, Neutral: 0-0

MASSACHUSETTS

W

GT LFADS 1-0 DATE **RESULT** H/A 12/31/05 h

SERIES

Home: 1-0, Away: 0-0, Neutral: 0-0

MCNEESE STATE

GT LEADS 1-0 DATE H/A RESULT **SCORE** 11/30/13 n W 69-60

SERIES

Home: 0-0, Away: 0-0, Neutral: 1-0

MERCER GT LEADS 16-6 H/A RESULT h h

DATE SCORE 1/7/80 59-85 2/11/80 73-87 2/4/81 70-75 2/19/81 W 79-77 а 2/3/82 h 47-69 67-71 2/12/83 а 1/25/89 W 89-70 h



12/13/89	а	W	87-52
2/7/90	h	W	83-66
2/29/91	h	W	85-61
12/5/92	h	W	82-59
2/14/94	а	W	62-57
2/22/95	а	W	82-49
2/27/96	а	L	61-64
11/25/96	h	W	98-79
11/24/97	а	W	70-65(ot)
11/24/98	h	W	78-50
12/5/02	h	W	96-50
11/10/06	h	W	87-48
12/28/10	h	W	101-44
3/17/16	h	W	73-56
12/7/16	h	W	70-50

SERIES

Home: 11-3, Away: 5-3, Neutral: 0-0

١
И
A
N
ł
F
L
Ā
ŀ

MIAMI LEADS 15-14			
H/A	RESULT	SCORE	
a	L	80-86	
а	L	63-78	
h	L	64-73	
а	W	62-46	
n	L	58-60	
h	L	63-75	
а	L	85-90(2ot	
n	W	79-62	
h	W	52-37	
а	W	66-45	
n	W	66-52	
h	W	68-65	
а	L	52-54	
n	W	76-49	
а	W	68-50	
h	W	68-42	
h	W	80-73(ot)	
а	W	77-73	
а	L	74-84(ot)	
h	L	59-70	
h	L	65-77	
а	L	65-71	
h	W	68-64	
а	W	89-87	
а	L	59-64	
h	L	55-58	
а	L	70-75	
n	L	71-87	
h	W	70-51	
	H/A a a h a n h a n h a n h a n h a n n n n	H/A RESULT a	

SERIES

Home:6-4, Away: 5-9, Neutral: 3-2

MIAMI, OHIO

GT LEADS	1-0		
DATE	H/A	RESULT	SCORE
11/30/02	h	W	78-62

Home: 1-0, Away: 0-0, Neutral: 0-0

MICHIGAN

MICHIGAN LEADS 2-0				
DATE	H/A	RESULT	SCORE	
12/16/16	h	L	52-92	
4/1/17	n		79-89 (OT3	

SERIES

Home: 0-1, Away: 0-0, Neutral: 0-1

MICHIGAN STATE

SERIES TIED 1-1				
DATE	H/A	RESULT	SCORE	
12/3/08	h	W	70-57	
12/4/14	а	L	73-79 (OT	

SERIES

Home: 1-0, Away: 0-1, Neutral: 0-0

MIDDLE TENNESSEE ST.

S 5-0		
H/A	RESULT	SCORE
h	W	68-48
а	W	58-47
а	W	61-60
h	W	70-57
h	W	48-45
	h a a	H/A RESULT h W a W a W h W

SERIES

Home: 3-0, Away: 1-0, Neutral: 2-0

MINNESOTA

SERIES TIED 2-2				
DATE	H/A	RESULT	SCORE	
12/1/90	а	W	84-69	
12/13/92	а	W	82-62	
12/1/93	h	L	73-77(ot)	
11/30/14	n	L	69-72	

SERIES

Home: 0-1, Away: 2-0, Neutral: 0-1

MISSISSIPPI STATE

MISSISSIPPI STATE LEADS 4-1			
H/A	RESULT	SCORE	
h	L	56-71	
а	L	68-88	
а	L	73-77	
h	L	56-62	
а	W	70-58	
	H/A h a a h	H/A RESULT h L a L h L	

SERIES

Home: 0-2, Away: 1-2, Neutral: 0-0

MISSISSIPPI UNIV. FOR WOMEN

GT LEADS 2-0			
DATE	H/A	RESULT	SCORE
1/28/82	h	W	75-59
11/25/83	n	W	76-61

SERIES

Home: 1-0, Away: 0-0, Neutral: 1-0

MISSISSIPPI VALLEY

GT LEADS 4-0			
DATE	H/A	RESULT	SCORE
12/30/04	h	W	74-41
12/18/07	а	W	79-67
11/22/08	h	W	72-37
12/13/09	h	W	89-41

SERIES

Home: 3-0, Away: 1-0, Neutral: 0-0

MISSOURI

GT LEADS	2-0		
DATE	H/A	RESULT	SCORE
11/27/10	n	W	61-46
11/26/16	n	W	72-70

Home: 0-0, Away: 0-0, Neutral: 2-0

MONMOUTH

GT LEADS 2-0				
11/28/87	h	W	76-70	
12/19/99	a	W	79-68	
CEDIEC				

Home: 1-0, Away: 1-0, Neutral: 0-0

MORGAN STATE

GT LEADS 1-0			
DATE	H/A	RESULT	SCORE
11/16/14	h	W	105-76

SERIES

Home: 1-0, Away: 0-0, Neutral: 0-0

MORRIS BROWN

GT LEADS	3-0		
DATE	H/A	RESULT	SCORE
1976-77		W	75-27
2/1/79	h	W	74-55
2/23/02	h	W	111-40

SERIES

Home: 2-0, Away: 0-0, Neutral: 0-0

MOUNT ST. MARY'S

GT LEADS	1-0		
DATE	H/A	RESULT	SCORE
11/25/00	h	W	102-90

SERIES

Home: 1-0, Away: 0-0, Neutral: 0-0

NEBRASKA

GT LEADS 2-0					
DATE	H/A	RESULT	SCORE		
3/27/92	n	W	73-68		
11/30/11	h	W	73-57		

Home: 1-0, Away: 0-0, Neutral: 1-0

NEW HAMPSHIRE

GT LEADS 1-0				
DATE	H/A	RESULT	SCORE	
12/2/95	n	W	90-72	

SERIES

Home: 0-0, Away: 0-0, Neutral: 1-0

NORTH CAROLINA

NORTH CAROLINA LEADS 56-20					
DATE	H/A	RESULT	SCORE		
1/9/80	h	L	61-93		
1/24/81	a	L	75-82		
11/28/81	a	L	58-81		
1/23/82	h	L	64-68(Omni)		
1/6/83	h	L	58-99		
1/29/83	a	L	58-96		
3/4/83	n	L	80-85		
1/28/84	a	L	73-81		
2/20/84	h	L	75-95		
1/19/85	h	L	68-88		
1/27/85	а	L	50-81		
1/27/86	a	L	65-88		
2/22/86	h	L	81-92(ot)		
1/2/87	h	L	75-80		
1/24/87	a	L	81-86		
2/28/87	n	L	54-64		
1/17/88	a	L	74-82		
2/13/88	h	W	76-74		
1/14/89	h	W	87-81		
1/29/89	a	W	97-89		
1/11/90	а	W	90-73		
2/10/90	h	L	77-81		
1/9/91	h	W	101-86		
2/22/91	а	W	83-63		
1/5/92	а	L	69-83		

h

2/29/92

1/5/93

1/31/93 1/16/94 2/12/94 3/5/94 1/7/95 2/8/95 1/6/96 2/7/96 1/11/97 1/30/97 1/8/98 12/3/98 12/3/98 12/3/98 1/24/99 2/17/99 1/13/00 1/2/01 2/1/01 3/2/01 1/17/02 2/17/02 1/2/03 2/2/03 1/22/04 2/23/04 1/30/05 1/18/06 2/5/06 1/18/06 1/2/07 1/18/08 2/10/08 1/22/09 2/15/09 1/6/10 1/6/11 2/24/11 2/12/11 2/12/11	a a a h n n a a h h h a a a h n n a a h h h a a a h h h a a a h h h a a a h h h a a a h h h a a a h h h a a n a	L L L L L L L L L W L W L W L L W L L L L L L L L L L L L W L L W W W W W W W W W W W W W W W W W W W W	68-72(ot) 51-87 79-89 55-78 62-74 74-78 72-88 53-80 77-80 48-69 58-85 68-85 91-84 71-87 55-44 62-85 82-75 63-85 64-72 64-76 56-63 46-58 46-58 56-75 57-69 31-78 66-62 50-73 78-89 61-75 66-62 50-73 78-89 64-57 71-70 67-54 56-54 56-54 56-54 56-55
2/26/10	h	W	64-57
2/12/12		W	56-54
2/10/13	a h	L	58-79 58-60
2/6/14	h	W	94-91
1/11/15	a	L	81-96
3/5/15	n	L	64-84
1/14/16	h	W	80-73
2/16/17	а	L	88-89
2/15/18	h	W	79-61
CEDIEC			

SERIES

Home: 12-23, Away: 7-27, Neutral: 1-6

UNC ASHEVILLE

GT LEADS 4-1						
DATE	H/A	RESULT	SCORE			
1977-78		W	70-66			
1978-79	а	W	73-60			
1/20/79	h	L	95-102			
12/3/88	n	W	78-63			
11/23/01	h	W	88-56			

SERIES

Home: 1-1, Away: 1-0, Neutral: 1-0

UNC WILMINGTON

GT LEADS 1-0						
DATE 11/23/90	H/A h	RESULT W	SCORE 101-73			

70-73

73-63

W

Home: 1-0, Away: 0-0, Neutral: 0-0

NORTH CAROLINA A&T

GT LEADS 1-0						
DATE	H/A	RESULT	SCORE			
12/29/11	h	W	74-57			
SERIES						



Home: 1-0, Away: 0-0, Neutral: 0-0

N	C	S	Ľ	1	Ξ

MC 3	7:11		
NC STATE			
DATE	H/A	RESULT	SCORE
1/12/80 2/8/80	a n	L L	38-97 48-99
1/3/81	h	L	55-74
1/4/81	h	Ĺ	62-76
1/30/82	a	Ĺ	48-75
1/8/83	h	L	61-83
1/24/83	а	L	61-77
1/4/84	h	L	52-65
2/13/84	а	L	63-78
1/3/85	h	L	70-87
2/3/85	а	L	73-83
3/1/85	n	L	60-87
1/2/86	h	L	69-77
2/7/86 1/10/87	a a	L L	57-92 63-74
2/21/87	a h	L	69-78
1/9/88	h	W	94-74
2/5/88	a	W	83-74
1/7/89	a	Ľ	70-100
2/18/89	h	Ĺ	79-87
1/2/90	h	W	79-78
2/16/90	а	L	55-80
1/4/91	а	L	79-97
2/16/91	h	L	74-98
1/17/92	h	W	83-72
2/23/92	а	L	70-86
1/8/93	а	W	86-79
2/19/93	h	W	92-89 (2ot)
1/7/94 2/18/94	h a	W L	75-60 53-71
1/15/95	a h	L	67-81
2/16/95	a	Ĺ	64-80
3/3/95	n	Ĺ	70-88
1/15/96	а	Ĺ	63-68
2/14/96	h	L	64-73
1/5/97	h	W	73-72
2/23/97	а	L	69-82
1/2/98	h	L	63-75
2/1/98	а	L	60-85
12/5/98	a	W	74-73
1/28/99	h	L	73-93
11/30/99	h	L W	70-80
2/24/00 3/4/00	a n	W	69-52 71-62
12/6/00	а	L	63-77
2/15/01	h	Ĺ	68-74
1/6/02	a	Ĺ	63-75
2/7/02	h	W	69-57
1/26/03	h	W	64-54
2/27/03	а	W	78-60
2/1/04	а	L	71-75
2/26/04	h	W	76-61
2/10/05	h	L	59-83
2/12/06	а	L	53-65
2/11/07	h	W	69-62
1/17/08	a h	W	67-63
2/8/09 2/28/10	а	L	67-54 46-54
2/13/11	h	W	74-65
1/2/12	a	W	76-66
2/2/12	h	W	75-68(ot)
3/3/12	n	W	87-61
1/27/13	h	L	66-78
2/17/13	а	W	79-70
1/26/14	h	L	73-80
2/12/15	h	L	64-65
1/7/16	а	L	57-65
2/9/17	h	L	67-75 (ot)
1/10/18	а	L	43-56

SERIES

Home: 13-20, Away: 8-22, Neutral: 2-3

NORTH GEORGIA

NORTH GEORGIA LEADS 3-1

DATE	H/A	RESULT	SCORE
1975-76		L	21-70
		L	25-78
		L	35-69
1/13/83	h	W	88-51

SERIES

Home: 1-0, Away: 0-0, Neutral: 0-0

NORTHERN IOWA

NORTHERN IOWA LEADS 1-0						
DATE	H/A	RESULT	SCORE			
11/26/15	n	L	58-61			

SERIES

Home: 0-0, Away: 0-0, Neutral: 0-1

NORTHWESTERN

GT LEADS 3-1				
H/A	RESULT	SCORE		
а	L	62-90		
а	W	82-68		
h	W	55-46		
h	W	67-63		
	H/A a a	H/A RESULT a L a W h W		

SERIES

Home: 2-0, Away: 1-1, Neutral: 0-0

NOTRE DAME

NOTRE DAME LEADS 10-0				
DATE	H/A	RESULT	SCORE	
11/29/96	h	L	69-76	
2/17/14	а	L	72-87	
1/22/15	а	L	76-89	
2/19/15	h	L	61-71	
12/30/15	а	L	76-85	
1/28/16	h	L	42-54	
1/2/17	h	L	38-55	
2/12/17	а	L	69-90	
1/7/18	h	L	54-77	
2/11/18	а	L	69-85	

SERIES

Home: 0-5, Away: 0-5, Neutral: 0-0

OHIO STATE

OHIO STATE LEADS 1-0				
DATE	H/A	RESULT	SCOR	
3/21/11	a	L	60-67	

SERIES

Home: 0-0, Away: 0-1, Neutral: 0-0

OKLAHOMA

OKLAHOMA LEADS 1-0			
DATE	H/A	RESULT	SCORE
11/15/09	а	L	64-70

SERIES

Home: 0-0, Away: 0-1, Neutral: 0-0

OKLAHOMA STATE

OKEAHOMA OTALE				
OKLAHOMA STATE LEADS 2-0				
DATE	H/A	RESULT	SCORE	
11/15/09	a	L	64-70	
12/21/13	n	L	60-68	
SERIES				

OLD DOMINION

Home: 0-0, Away: 0-1, Neutral: 0-1

SERIES TIED 2-2				
DATE	H/A	RESULT	SCORI	
12/18/03	а	L	56-67	

11/23/04	h	W	71-64
11/14/10	а	L	63-65
11/13/11	h	W	87-56

SERIES

Home: 2-0, Away: 0-2, Neutral: 0-0

OLE MISS

OLE MISS LEADS 1-0				
DATE	H/A	RESULT	SCORE	
3/22/15	a	L	48-63	

SERIES

Home: 0-0, Away: 0-1, Neutral: 0-0

OREGON

GT LEADS 2-0				
DATE	H/A	RESULT	SCORE	
12/13/08	n	W	74-59	
12/16/09	h	W	87-69	

SERIES

Home: 1-0, Away: 0-0, Neutral: 1-0

PACIFIC

PACIFIC L	EADS 1-0)	
DATE	H/A	RESULT	SCORE
12/19/89	a	L	68-88

SERIES

Home: 0-0, Away: 0-1, Neutral: 0-0

PENNSYLVANIA

GT LEADS 3-0				
DATE	H/A	RESULT	SCORE	
12/19/82	n	W	67-59	
2/27/83	n	W	75-58	
11/23/17	n	W	69-55	

SERIES

Home: 0-0, Away: 0-0, Neutral: 3-0

PENN STATE

GT LEADS	S 1-0		
DATE	H/A	RESULT	SCORE
12/2/09	а	W	64-60

SERIES

Home: 0-0, Away: 1-0, Neutral: 0-0

PEPPERDINE

GT LEADS	1-0		
DATE	H/A	RESULT	SCORE
12/16/86	n	W	79-77

SERIES

Home: 0-0, Away: 0-0, Neutral: 1-0

PIEDMONT

GT LEADS 4-2

DATE	H/A	RESULT	SCORE
1976-77		L	38-61
		L	40-46
1977-78		W	81-66
		W	89-71
1/25/79	h	W	78-49
2/3/79	a	W	69-68

SERIES

Home: 1-0, Away: 1-0, Neutral: 0-0

PITTSBURGH

SERIES TIED 3-3					
DATE	H/A	RESULT	SCORE		
12/30/99	h	L	69-75		
2/3/14	а	W	77-66		
1/18/15	h	L	72-75 (ot)		
2/25/16	а	W	66-60		
2/19/17	h	W	71-51		
1/14/18	а	L	62-68		

SERIES

Home: 1-2, Away: 2-1, Neutral: 0-0

PORTLAND STATE

GT LEADS 2-0					
DATE	H/A	RESULT	SCORE		
12/21/10	a	W	69-53		
12/17/13	h	W	104-54		

SERIES

Home: 1-0, Away: 1-0, Neutral: 0-0

PRAIRIE VIEW A&M

GT LEADS 2-0					
DATE	H/A	RESULT	SCORE		
11/19/10	h	W	61-37		
12/15/15	h	W	96-48		

SERIES

Home: 2-0, Away: 0-0, Neutral: 0-0

PRESBYTERIAN

GT LEADS 2-0					
DATE	H/A	RESULT	SCORE		
11/27/84	h	W	86-70		
12/2/85	h	W	124-56		

SERIES

Home: 2-0, Away: 0-0, Neutral: 0-0

PRINCETON GT LEADS 4-0

UI LLAD	7 7 -U		
DATE	H/A	RESULT	SCORE
12/21/03	а	W	67-66
11/28/04	h	W	60-50
12/29/16	h	W	67-51
11/19/17	а	W	67-56

SERIES

Home: 2-0, Away: 2-0, Neutral: 0-0

PURDUE

LOUDOF F	ENDO Z.		
DATE	H/A	RESULT	SCOR
3/19/07	n	L	63-76
11/28/12	а	L	73-85
11/30/17	h	W	68-55

SERIES

Home: 1-0, Away: 0-1, Neutral: 0-1

QUEENS COLLEGE

GT LEADS	S 1-0		
DATE	H/A	RESULT	SCORE
1/18/84	h	W	84-56

SERIES

Home: 1-0, Away: 0-0, Neutral: 0-0

QUINNIPIAC

GT LEADS 1-0 DATE H/A

RESULT SCORE



12/29/12 n W 74-57 **SERIES**

Home: 0-0, Away: 0-0, Neutral: 1-0

|--|

GT LEADS 2-0					
DATE	H/A	RESULT	SCORE		
11/22/85	а	W	77-59		
11/26/88	h	W	84-80(2ot)		

SERIES

Home: 1-0, Away: 1-0, Neutral: 0-0

i	ł	D	Ξ	K	
т		: 11	10	2_1	

GT LEADS 2-1				
DATE	H/A	RESULT	SCORE	
12/5/90	a	W	114-72	
11/29/91	h	W	115-64	
12/29/93	а	L	66-69	

SERIES

Home: 1-0, Away: 1-1, Neutral: 0-0

ROLLINS

GT LEADS 1-0				
DATE	H/A	RESULT	SCORE	
1976-77		W	69-52	

SERIES

Home: 0-0, Away: 0-0, Neutral: 0-0

RUTGERS

SCORE
40-59

SERIES

Home: 0-0, Away: 0-0, Neutral: 0-1

ST. FRANCIS (PA)

GT LEADS 1-0				
DATE	H/A	RESULT	SCORE	
12/29/00	h	W	94-51	

SERIES

Home: 1-0, Away: 0-0, Neutral: 0-0

ST. FRANCIS (NY)

GT LEADS 4-0				
DATE	H/A	RESULT	SCORE	
12/29/98	h	W	90-45	
12/21/99	a	W	91-60	
12/20/14	а	W	65-59	
11/15/15	h	W	89-51	

SERIES

Home: 2-0, Away: 2-0, Neutral: 0-0

ST. JOHN'S

SERIES TIED 1-1				
DATE	H/A	RESULT	SCORE	
12/30/02	h	W	61-53	
12/17/04	а	L	65-69	

SERIES

Home: 1-0, Away: 0-1, Neutral: 0-0

ST. JOSEPH'S

GT LEADS	3 1-0		
DATE	H/A	RESULT	SCORE
12/5/93	h	W	51-50

SERIES

Home: 1-0, Away: 0-0, Neutral: 0-0

ST. LEO'S				
GT LEADS 1-0				
DATE	H/A	RESULT	SCORE	
1976-77		W	69-29	
OFFICE				

SEKIES

Home: 0-0, Away: 0-0, Neutral: 0-0

ST. MARY'S

SERIES TIED 1-1				
DATE	H/A	RESULT	SCORE	
12/21/96	a	L	59-66	
12/29/97	h	W	69-60(ot)	

SERIES

Home: 1-0, Away: 0-1, Neutral: 0-0

SACRED HEART

GT LEADS 1-0				
DATE 3/18/12	H/A	RESULT W	SCORE 76-50	

SERIES

Home: 0-0, Away: 0-0, Neutral: 1-0

SAMFORD

GT LEADS 4-0				
DATE	H/A	RESULT	SCORE	
11/27/98	h	W	96-62	
12/21/04	h	W	64-53	
12/13/15	h	W	66-55	
11/11/16	h	W	62-57	

SERIES

Home: 4-0, Away: 0-0, Neutral: 0-0

SAN DIEGO

SERIES TIED 1-1				
DATE	H/A	RESULT	SCORE	
12/9/05	h	W	56-51	
11/24/06	a	L	59-62	

SERIES

Home: 1-0, Away: 0-1, Neutral: 0-0

SAN FRANCISCO

SAN FRAN	ICISCO L	EADS 1-0	
DATE	H/A	RESULT	SCORE
12/18/89	а	L	67-85

SERIES

Home: 0-0, Away: 0-1, Neutral: 0-0

SAN JOSE STATE

GT LEADS	3 1-0		
DATE	H/A	RESULT	SCORE
2/22/96	а	W	68-53
ERIFC			

SEKIE

Home: 0-0, Away: 1-0, Neutral: 0-0

SANTA CLARA

SERIES T	IED 1_1		
DATE	H/A	RESULT	SCORE
12/16/89	а	L	66-69
12/29/91	n	W	64-61
SERIES			

Home: 0-0, Away: 0-1, Neutral: 1-0

SAVANNAH STATE

GT LEADS			
DATE	H/A	RESULT	SCORE
1974-75		L	31-90
1975-76		L	18-141
2/12/08	h	W	82-28
2/11/09	а	W	89-34
1/21/10	h	W	80-51

SERIES

Home: 2-0, Away: 1-0, Neutral: 0-0

SETON HALL

GT LEADS	3-0		
DATE	H/A	RESULT	SCORE
11/29/86	h	W	72-65
12/29/95	h	W	82-67
11/27/09	n	W	57-51

SERIES

Home: 2-0, Away: 0-0, Neutral: 1-0

SHORTER LEADS 5-1

SHUNTEN LEADS 3-1				
DATE	H/A	RESULT	SCORE	
1974-75		L	25-94	
		L	35-80	
		L	20-72	
1975-76		L	31-81	
		L	39-83	
11/14/81	h	W	69-63	

SERIES

Home: 1-0, Away: 0-0, Neutral: 0-0

SIU-EDWARDSVILLE

GT LEADS	1-0		
DATE	H/A	RESULT	SCORE
12/19/11	n	W	80-38

SERIES

Home: 0-0, Away: 0-0, Neutral: 1-0

SC STATE

GT LEADS	1-0		
DATE	H/A	RESULT	SCORE
11/12/17	h	W	86-40

SERIES

Home: 1-0, Away: 0-0, Neutral: 0-0

SOUTH FLORIDA

GI LEADS	5-0		
DATE	H/A	RESULT	SCORE
2/26/83	n	W	82-65
12/18/83	a	W	68-56
2/23/84	h	W	61-46
11/29/85	h	W	95-69
11/30/90	n	W	98-58

SERIES

Home: 2-0, Away: 1-0, Neutral: 2-0

Home: 0-1, Away: 0-0, Neutral: 0-1

SOUTHERN

SOUTHERN LEADS 2-0				
DATE	H/A	RESULT	SCORE	
12/14/87	h	L	66-69	
12/2/01	n	L	47-56	
SERIES				

SOUTHERN MISSISSIPPI

GT LEADS 2-0			
DATE	H/A	RESULT	SCORE
3/16/00	h	W	76-71 (o
12/21/17	h	W	63-44

SERIES

Home: 2-0, Away: 0-0, Neutral: 0-0

SOUTHERN UTAH

GT LEADS			
DATE	H/A	RESULT	SCORE
2/24/90	n	W	87-75
11/29/13	n	W	85-60

SERIES

Home: 0-0, Away: 0-0, Neutral: 2-0

SOUTHEASTERN LA.

GT LEADS 1-0				
DATE	H/A	RESULT	SCORE	
11/18/15	n	W	102-49	

SERIES

Home: 0-0, Away: 0-0, Neutral: 1-0

SOUTHWEST MISSOURI ST.

GT LEADS	1-0		
DATE	H/A	RESULT	SCORE
11/29/03	n	W	78-71

SERIES

Home: 0-0, Away: 0-0, Neutral: 1-0

SPELMAN

GT LEADS 6-0				
H/A	RESULT	SCORE		
	W	52-32		
	W	82-47		
	W	46-33		
n	W	55-43		
	W	64-62		
	W	84-63		
	H/A	H/A RESULT		

SERIES

Home: 0-0, Away: 0-0, Neutral: 1-0

STETSON

GT LEADS 4-0				
DATE	H/A	RESULT	SCORE	
2/17/83	h	W	70-53	
11/26/83	h	W	96-73	
12/21/83	a	W	69-62	
12/4/93	h	W	75-56	

SERIES

Home: 3-0, Away: 1-0, Neutral: 1-0

SYRACUSE SYRACUSE LEADS 5-1

STRAGUSE LEADS 3-1				
DATE	H/A	RESULT	SCORE	
11/23/12	n	L	72-75(ot)	
1/12/14	a	L	70-76	
2/8/15	h	L	60-65	
2/7/16	a	L	52-71	
1/15/17	h	W	75-66	
1/4/18	a	L	77-88	

SERIE

Home: 1-1, Away: 0-3, Neutral: 0-1



TEMPLE SERIES TIED 2-2 RESULT DATE H/A

SCORE 2/23/90 79-87 12/9/90 W 83-68 n 11/20/06 62-76 L а 59-49 11/18/07 h W

SERIES

Home: 1-0, Away: 0-1, Neutral: 1-1

TENNESSEE

TENNESSEE LEADS 6-0				
DATE	H/A	RESULT	SCORE	
2/2/87	а	L	74-100	
1/11/88	h	L	79-96	
2/15/89	а	L	71-88	
11/26/10	n	L	42-66	
11/11/12	h	L	54-71	
11/17/13	а	L	76-87	

SERIES

Home: 0-2, Away: 0-3, Neutral: 0-1

TENNESSEE STATE

GT LEADS 2-0				
DATE	H/A	RESULT	SCORE	
11/24/89	h	W	93-61	
12/30/10	h	W	82-11	

SERIES

Home: 2-0, Away: 0-0, Neutral: 0-0

TENNESSEE TECH

GI LEADS	1-0		
DATE	H/A	RESULT	SCORE
11/30/08	n	W	68-56

SERIES

Home: 0-0, Away: 0-0, Neutral: 0-1

TENNESSEE TEMPLE

GT LEADS 5-3				
DATE	H/A	RESULT	SCORE	
1975-76		L	35-55	
		L	43-68	
1976-77		W	55-53	
		L	51-58	
1977-78		W	67-49	
		W	83-54	
1/8/79	а	W	78-34	
1/15/79	h	W	100-47	

SERIES

Home: 1-0, Away: 1-0, Neutral: 0-0

TENNESSEE WESLEYAN

TENNESSEE WESLEYAN LEADS 2-0			
DATE	H/A	RESULT	SCORE
1976-77		L	50-74
		L	43-53

SERIES

Home: 0-0, Away: 0-0, Neutral: 0-0

TEXAS

TEXAS LE	ADS 1-0		
DATE	H/A	RESULT	SCORE
11/29/08	n	L	68-76

Home: 0-0, Away: 0-0, Neutral: 0-1

TEXAS ARLINGTON

GT LEADS 2-0				
DATE	H/A	RESULT	SCORE	
12/20/08	n	W	63-56	
12/10/17	h	W	80-52	

SFRIFS

Home: 1-0, Away: 0-0, Neutral: 1-0

TIFT COLLEGE

TIFT COLLEGE LEADS 7-6			
H/A	RESULT	SCORE	
	L	45-82	
	L	33-51	
n	L	54-65	
	W	67-53	
	L	50-67	
	L	57-68	
	L	64-72	
	L	70-72	
	W	72-58	
	W	85-69	
а	W	70-68	
h	W	79-62	
n	W	87-78	
	H/A n	H/A RESULT L L L N L L L L L W W W W W W W W W W	

Home: 1-0, Away: 1-0, Neutral: 1-1

TROY

GT LEADS 2-0				
DATE	H/A	RESULT	SCORE	
12/22/05	h	W	54-38	
11/14/08	h	W	73-49	

SERIES

Home: 2-0, Away: 0-0, Neutral: 0-0

TULANE

GI LEADS	4-I		
DATE	H/A	RESULT	SCORE
1977-78		W	68-53
1/10/81	h	W	72-58
11/13/07	а	W	66-61
1/4/09	h	W	69-52
3/21/16	h	L	61-64

SERIES

Home: 2-1, Away: 1-0, Neutral: 0-0

TULSA

SERIES TIED 1-1			
DATE	H/A	RESULT	SCORE
12/12/04	а	L	47-55
12/18/05	h	W	54-38

SERIES

Home: 1-0, Away: 0-1, Neutral: 0-0

GT LEADS 6-1			
DATE	H/A	RESULT	SCORE
2/20/86	h	W	67-66
12/6/86	n	W	77-65
11/27/87	h	W	101-75
11/23/91	a	L	72-91
1/3/05	h	W	74-49
11/18/05	a	W	68-55
3/18/18	h	W	91-47

Home: 4-0, Away: 1-1, Neutral: 1-0

UCLA

UCLA LEADS 1-0				
DATE	H/A	RESULT	SCORE	
12/19/94	n	L	69-81	

2/12/81

1/16/82

а

49-61

45-75

SERIES

Home: 0-0, Away: 0-0, Neutral: 0-1

USC UPSTATE

GT LEADS 2-0				
DATE	H/A	RESULT	SCORE	
12/6/07	h	W	92-45	
12/5/15	h	W	87-46	

SERIES

Home: 2-0, Away: 0-0, Neutral: 0-0

UTE			
GT LEADS	1-0		
DATE	H/A	RESULT	SCOR
12/20/13	n	W	104-5

SERIES

Home: 0-0, Away: 0-0, Neutral: 1-0

UTAH STATE

GT LEADS 1-0				
DATE	H/A	RESULT	SCORE	
12/15/86	n	W	106-40	

SERIES

Home: 0-0, Away: 0-0, Neutral: 1-0

VALDOSTA STATE

VALDOSTA STATE LEADS 4-0				
DATE	H/A	RESULT	SCORE	
12/10/79	a	L	84-113	
1/18/80	h	L	65-82	
1/26/81	а	L	61-68	
2/21/81	h	L	68-99	

SERIES

Home: 0-2, Away: 0-2, Neutral: 0-0

VANDERBILT

VANDERBILT LEADS 4-2				
DATE	H/A	RESULT	SCORE	
1978-79	а	W	69-67	
2/19/79	h	W	71-63	
11/17/79	а	L	61-67	
1/28/80	h	L	67-77	
1/9/82	h	L	74-80	
1/21/07	n	L	55-72	

SERIES

Home:1-2, Away: 1-1, Neutral: 0-0

VILLANOVA

SERIES TIED 1-1				
DATE	H/A	RESULT	SCORE	
12/18/82	n	L	59-68	
11/29/14	n	W	71-63	

SERIES

Home: 0-0, Away: 0-0, Neutral: 1-1

VIRGINIA

VIRGINIA LEADS 57-16				
DATE	H/A	RESULT	SCORE	
11/24/79	а	L	44-85	
1/17/81	h	L	42-66	

2/15/82 51-56 h 11/21/82 а 59-80 2/14/83 h W 55-54 1/23/84 h 65-75 2/18/84 50-89 а 3/2/84 58-75 n 1/21/85 47-71 h 2/16/85 а 67-97 11/24/85 а 52-86 2/15/86 h 64-82 3/1/86 64-90 n 1/17/87 66-76 h 2/11/87 56-78 а 1/20/88 а 69-90 2/25/88 68-91 1/21/89 W 105-80 2/4/89 74-91 а 1/20/90 77-97 h 2/3/90 65-94 а 3/3/90 65-73 1/19/91 h 72-98 2/2/91 а 94-98 1/25/92 74-79 а 2/8/92 h 62-86 3/9/92 n 69-70 1/23/93 h 81-107 2/5/93 а 53-88 1/22/94 75-88 а 2/6/94 h 54-82 53-73 1/21/95 а 2/20/95 h 53-61 1/20/96 h 58-79 2/20/96 а 62-80 1/16/97 53-74 а 2/13/97 72-60 W h 2/28/97 n 63-77 12/6/97 h W 84-65 1/30/98 57-93 а 1/14/99 62-82 а 2/18/99 73-86 h а 70-83 2/3/00 h 65-66 1/7/01 h W 70-65 2/8/01 а W 87-70 1/10/02 W 92-61 h 2/11/02 79-85 а 3/2/02 n 58-60 1/16/03 63-74 2/16/03 54-56 h 1/12/04 59-60 а 2/12/04 W 65-55 h 1/20/05 38-61 h 2/23/06 а 51-57 2/22/07 h W 73-49 101-103(2ot) 3/2/08 L а 3/7/08 n 43-52 3/1/09 h W 74-66 1/24/10 а 55-57 1/13/11 69-48 h 1/25/12 h W 63-53 1/10/13 51-62 h 2/3/13 а W 65-62 2/14/14 W 95-76 h 3/6/14 77-76 n 1/25/15 W 68-62 а 1/17/16 67-78 h а 64-65 (ot) 1/28/18 h 56-62 3/1/18 58-60 n **SERIES**

SERIES

Home: 12-21, Away: 3-27, Neutral: 1-9

VIRGINIA COMMONWEALTH

GT LEADS 1-0				
DATE	H/A	RESULT	SCORE	
12/5/87	n	W	73-63	



Home: 0-0, Away: 0-0, Neutral: 1-0

VIRGINIA TECH				
GT LEADS	S 10-6			
DATE	H/A	RESULT	SCORE	
3/22/03	n	L	59-61	
2/16/05	а	L	48-73	
2/19/06	h	L	54-70	
2/5/07	а	L	68-73	
2/29/08	h	W	76-43	
2/26/09	а	W	73-68(ot)	
1/31/10	h	W	61-47	
1/27/11	а	W	78-57	
3/3/11	n	W	81-58	
2/23/12	а	W	76-66	
2/8/13	h	L	61-63	
1/23/14	а	W	73-52	
2/1/15	h	W	79-71	

W

W

51-34

87-81

62-68

1/25/18 **SERIES**

2/4/16

2/5/17

Home: 4-2, Away: 5-3, Neutral: 1-1

WAGNER

GI LEADS 2-U				
DATE	H/A	RESULT	SCORE	
12/29/84	a	W	81-70	
12/19/00	а	W	73-50	

SERIES

Home: 0-0, Away: 2-0, Neutral: 0-0

WAKE FOREST

GT LEADS	43-25		
DATE	H/A	RESULT	SCORE
11/25/79	n	W	94-67
2/2/80	a	L	71-80
2/10/81	h	W	78-62
1/31/82	а	W	64-53
2/23/83	h	W	93-72
2/4/84	а	L	70-79
2/25/84	h	W	77-74
1/5/85	а	L	49-54
2/9/85	h	L	55-77
2/1/86	h	L	60-73
2/9/86	а	L	62-75
1/12/87	а	W	95-82
2/14/87	h	W	72-70
1/23/88	h	L	66-71
2/7/88	a	L	79-87
1/8/89	а	L	57-85
2/11/89	h	W	88-82
1/6/90	h	L	52-70
2/18/90	а	L	59-73
1/6/91	a	L	72-85
2/7/91	h	W	74-67
1/8/92	h	W	74-56
2/21/92	а	W	83-66
1/10/93	a	L	70-85
2/21/93	h	W	85-72
1/9/94	h	W	70-60
2/20/94	a	L	69-70
1/12/95	h	W	83-77
2/11/95	а	L	61-66
1/10/96	а	L	67-81
2/11/96	h	W	75-65
1/19/97	а	W	80-65
2/16/97	h	W	83-67
1/11/98	а	W	80-60
2/13/98	h	W	58-53
2/26/98	n		78-67
1/4/99	a	L	72-77
2/3/99	h	W	74-58
1/6/00	а		73-62
2/6/00	h	W	60-54
1/25/01	а	L	71-79

2/25/01	h	W	79-63
1/4/02	а	W	65-56
2/3/02	h	L	61-64
1/31/03	а	W	74-70
3/3/03	h	W	77-60
1/29/04	h	L	55-57(ot)
2/20/04	a	L	61-63
3/5/04	n	L	59-61
2/6/05	a	W	40-37
1/22/06	h	W	66-61
1/28/07	a	W	58-45
1/10/08	h	W	57-47
2/3/09	a	L	60-68
1/14/10	h	W	72-66
3/5/10	n	W	52-45
1/17/11	a	W	54-46
1/12/12	h	W	71-67
2/16/12	a	W	67-52
1/31/13	h	W	89-82(ot)
2/21/13	a	W	82-64
3/7/13	n	L	67-86
1/16/14	h	W	79-63
2/28/15	a	W	67-60
2/28/16	h	W	66-51
3/3/16	n	W	67-65
1/22/17	a	L	65-70 (ot
1/21/18	h	W	79-67

WASHINGTON GT LEADS 2-0				
12/23/10	a	W	60-27	
12/21/12	h	W	52-44	

Home: 25-6, Away: 14-17, Neutral: 4-2

SERIES

Home:1-0, Away:1-0, Neutral: 0-0

WASHINGTON STATE

GT LEADS 1-0				
DATE	H/A	RESULT	SCORE	
3/29/17	h	W	69-61	

SERIES

Home: 1-0, Away: 0-0, Neutral: 0-0

WEBER STATE

GT LEADS 1-0				
DATE	H/A	RESULT	SCORE	
11/28/98	h	W	81-46	

SERIES

Home:1-0, Away: 0-0, Neutral: 0-0

WEST GEORGIA

WEST GEORGIA LEADS 3-2				
DATE	H/A	RESULT	SCORE	
1975-76		L	35-97	
		L	38-83	
1977-78	n	L	79-94	
1/11/81	h	W	57-55	
1/30/85	h	W	69-67	

SERIES

Home: 2-0, Away: 0-0, Neutral: 0-1

WEST VIRGINIA

WEST VIRGINIA LEADS 2-0					
DATE	H/A	RESULT	SCORE		
2/16/83	h	L	78-86(ot)		
11/28/03	n	L	61-75		

SERIES

Home: 0-1, Away: 0-0, Neutral: 0-1

WESTERN CAROLINA

GT LEADS 6-0				
DATE	H/A	RESULT	SCORE	
2/22/85	h	W	83-61	
2/4/87	h	W	85-47	
2/1/89	h	W	69-46	
1/2/91	h	W	94-71	
12/28/95	h	W	88-48	
11/10/13	h	W	87-47	

SERIES

Home: 6-0, Away: 0-0, Neutral: 0-0

WESTERN MICHIGAN

GT LEADS	1-0		
DATE	H/A	RESULT	SCORE
12/29/99	h	W	95-89 (ot

SERIES

Home: 1-0, Away: 0-0, Neutral: 0-0

WILLIAM & MARY

GT LEADS 3-0				
DATE	H/A	RESULT	SCORE	
12/8/90 12/29/96	n h	W	78-60 78-53	
12/31/03	h	W	67-57	

SERIES

Home: 2-0, Away: 0-0, Neutral: 1-0

WINSTON-SALEM STATE

GT LEAD	S 1-0		
DATE	H/A	RESULT	SCORE
1/4/07	h	W	75-43

SERIES

Home: 1-0, Away: 0-0, Neutral: 0-0

WINTHROP

GI LEADS 4-0				
DATE	H/A	RESULT	SCORE	
11/25/88	h	W	83-61	
12/30/90	h	W	124-47	
12/18/08	n	W	65-27	
11/13/09	h	W	63-30	

SERIES

Home:3-0, Away: 0-0, Neutral: 1-0

WISCONSIN-GREEN BAY

WISCONSIN GREEN-BAY LEADS 2-1			
DATE	H/A	RESULT	SCORE
3/26/92	n	W	78-77
11/26/11	n	L	62-67(ot)
11/28/14	n	L	50-71

SERIES

Home: 0-0, Away: 0-0, Neutral: 1-2

WISCONSIN-MILWAUKEE

GT LEADS	1-0		
DATE	H/A	RESULT	SCORE
11/24/12	n	W	66-57

SERIES

Home: 0-0, Away: 0-0, Neutral: 1-0





TECH IN FINAL POLLS

YEAR	RECORD	AP	USA TODA
2011	24-11	24	
2012	26-9	15	10

TECH IN AP TOP 25

Last time ranked in AP Top 25	Preseason, 2012-13 (#22)
Last time ranked in AP Top 10	N/A
Weeks ranked in AP poll	35
Weeks ranked in Top 10	N/A
Weeks ranked in Top 5	N/A
Highest AP Ranking	#15 - March 12, 2012
vs. AP Top 25 all-time	34-244
vs. AP Top 10 all-time	10-115
vs. AP Number 1 all-time	0-10
under MaChelle Joseph vs. AP	Top 25 13-91
under MaChelle Joseph vs. AP	Top 10 4-54
under MaChelle Joseph vs. AP	Number 1 0-5

DATE	OPPONENT	W/L	SCORE
Nov. 29, 1984	Georgia	L	69-100
Jan. 19, 1991	Virginia	L	72-68
Jan. 27, 1992	at Maryland	L	54-75
March 9, 1992	vs. Virginia	L	69-70
Jan. 13, 2003	Duke	L	59-79
Jan. 8, 2015	Duke	L	41-81
Feb. 5, 2006	North Carolina	L	56-75
Nov. 16, 2008	at Connecticut	L	71-82
Nov. 21, 2010	Connecticut	L	51-71
March 24, 2012	vs. Baylor	L	68-83

TECH VS. TOP 10

DATE	OPPONENT	W/L	SCORE
Nov. 27, 1979	at #11 Maryland	L	78-94
Jan. 12, 1980	at #8 NC State	L	38-97
Feb. 8, 1980	vs. #9 NC State	L	48-99
Jan. 3, 1981	#9 NC State	L	55-74
Jan. 4, 1982	#7 NC State	L	62-76
Jan. 30, 1982	at #5 NC State	L	48-75
Feb. 17, 1982	at #9 Maryland	L	64-77
Dec. 16, 1982	at #3 Maryland	L	64-88
Jan. 10, 1983	#3 Maryland	L	57-69
Dec. 2, 1983	#3 Georgia	L	52-89
Dec. 14, 1983	at #9 Maryland	L	59-80
Nov. 29, 1984	#1 Georgia	L	69-100
Dec. 4, 1985	at #2/2 Georgia	L	58-93
Feb. 15, 1986	#5 Virginia	L	64-82
March 1, 1986	vs. #3 Virginia	L	64-90
Jan. 17, 1987	#4 Virginia	L	66-76
Feb. 2, 1987	at #3 Tennessee	L	74-100
Feb. 11, 1987	at #8 Virginia	L	56-78
Jan. 11, 1988	#4 Tennesseee	L	79-96
Jan. 20, 1988	at #7 Virginia	L	69-90
Feb. 25, 1988	#9 Virginia	L	68-91
Nov. 28, 1988	#3 Georgia	L	58-73
Jan. 4, 1989	#5 Maryland	L	60-85
Feb. 6, 1989	at #6 Maryland	L	74-106
Feb. 15, 1989	at #3 Tennessee	L	71-88
Nov. 29, 1989	at #4 Georgia	L	70-85
Jan. 2, 1990	#6 NC State	W	79-78
Jan. 20, 1990	at #9 Virginia	L	77-97
Feb. 16, 1990	at #9 NC State	L	55-80
Jan. 4, 1991	at #2 NC State	L	79-97
Jan. 19, 1991	#1 Virginia	L	72-98
Feb. 2, 1991	at #1 Virginia	L	94-98
Feb. 16, 1991	#7 NC State	L	74-98
Jan. 25, 1992	at #2 Virginia	L	74-79

lon 27 1002	at #1 Manyland	1	54.75
Jan. 27, 1992	at #1 Maryland	L	54-75
Feb. 8, 1992	#2 Virginia	L	62-86
Feb. 17, 1992	#4 Maryland	L	63-71
March 7, 1992	#4 Maryland	W	68-67
March 9, 1992	#1 Virginia	L	69-70
Jan. 14, 1993	#3 Maryland	L	66-77
Feb. 7, 1993	at #7 Maryland	L	70-75
Jan. 16, 1994	at #4 North Carolina	1	51-87
	#3 North Carolina	L	79-89
Feb. 12, 1994			
March 5, 1994	vs. #5 North Carolina	L	55-78
Jan. 7, 1995	at #4 North Carolina	L	62-74
Feb. 20, 1995	#6 Virginia	L	53-61
		Ĺ	58-79
Jan. 20, 1996	#7 Virginia		
Nov. 29, 1996	#9 Notre Dame	L	69-76
Jan. 5, 1997	#7 NC State	W	73-72
Jan. 30, 1997	#6 North Carolina	L	77-80
Feb. 13, 1997	#9 Virginia	W	72-60
Dec. 6, 1997	#9 Virginia	W	84-65
Jan. 8, 1998	#8 North Carolina	L	48-69
Feb. 1, 1998	at #7 NC State	Ī	60-85
,		_	
Feb. 8, 1998	at #5 North Carolina	L	58-85
Feb. 27, 1998	#8 Duke	L	56-100
Dec. 3, 1998	at #9 North Carolina	L	68-85
Jan. 18, 1999		L	82-88
	#5 Georgia		
Jan. 24, 1999	#7 North Carolina	W	91-84
Feb. 7, 1999	#9 Duke	L	73-74
Nov. 30, 1999	#6 NC State	L	70-80
Ion 20 2000			58-86
Jan. 20, 2000	vs. #7 Georgia	L	
Dec. 8, 2000	#5 Georgia	L	61-78
Jan 11, 2001	at #5 Duke	L	83-86
Feb. 12, 2001	#4 Duke	L	54-74
Dec. 27, 2001	#10 Georgia	L	52-69
Dec. 30, 2001	#6 Duke	L	60-76
Jan. 31, 2002	at #5 Duke	L	50-86
Nov. 17, 2002	at #5 Kansas St.	L	59-83
Jan. 13, 2003	#1 Duke	L	59-79
Feb. 2, 2003	at #7 North Carolina	L	64-76
Feb. 13, 2003	at #Duke	L	43-82
March 9, 2003	vs #2 Duke	L	52-76
Jan. 8, 2004	#1 Duke	L	45-77
Feb. 7, 2004	at #2 Duke	L	41-81
Dec. 3, 2004	#6 Georgia	W	55-49
Jan. 17, 2005	at #1 Duke	Ĺ	59-82
Feb. 20, 2005	#3 Duke	L	55-73
Jan. 11, 2006	#2 Duke	L	59-67
Jan. 18, 2006	at #4 North Carolina	1	56-85
Jan. 26, 2006	at #6 Maryland	L	71-79
Feb. 5, 2006	#1 North Carolina	L	56-75
Dec. 3, 2006	#8 Georgia	L	69-79
Jan. 2, 2007	#2 North Carolina	L	57-69
Jan. 10, 2007	at #3 Duke	Ĺ	51-83
Feb. 1, 2007	#4 Maryland	W	77-72
March 2, 2007	#6 Maryland	L	59-75
Dec. 2, 2007	at #7 Georgia	L	64-71
Jan 5. 2008	at #4 North Carolina	L	78-99
Jan. 20, 2008	at #4 Maryland	L	95-99 (20T)
Jan. 24, 2008	#10 Duke	L	47-73
Feb. 10, 2008	#3 North Carolina	L	61-75
Nov. 16, 2008	at #1 Connecticut	L	71-82
Nov. 29, 2008	vs. #9 Texas	L	68-76
Jan. 22, 2009	#2 North Carolina	W	66-62
Jan. 25, 2009	at #4 Duke	L	34-60
Feb. 15, 2009	at #8 North Carolina	Ĺ	50-73
March 24, 2009	vs. #4 Oklahoma	L	50-69
Jan. 6, 2010	at #7 North Carolina	L	78-89
Feb. 15, 2010	#10 Florida State	L	59-69
Feb. 19, 2010	#8 Duke	L	50-64
March 6, 2010	vs. #9 Duke	L	55-67
Nov. 21, 2010	#1 Connecticut	L	51-71
Nov. 26, 2010	#4 Tennessee	L	42-66
Jan. 6, 2011	#8 North Carolina	W	71-70
0.01.0, 2011	O I NOTE I OUI OII Id	* *	1170

Jan. 21, 2011

at #3 Duke

32-69

March 5, 2011	vs. #8 Duke	L	66-74
Jan. 6, 2012	at #5 Maryland	L	74-77
Jan. 18, 2012	#5 Duke	L	62-79
Feb. 6, 2012	#8 Maryland	L	56-64
March 5, 2012	vs. #6 Maryland	L	65-68
March 24, 2012	vs. #1 Baylor	L	68-83
Dec. 2, 2012	#8 Georgia	L	50-60
Dec. 6, 2012	at #4 Duke	L	52-85
Jan. 20, 2013	#10 Maryland	L	57-66
Nov. 17, 2013	at #4 Tennessee	L	76-87
Jan. 5, 2014	#4 Duke	L	47-64
Jan. 19, 2014	at #6 Maryland	L	81-92
Feb. 17, 2014	at #2 Notre Dame	L	72-87
Jan. 2, 2015	#7 Louisville	L	48-75
Jan 11, 2015	at #8 North Carolina	L	81-96
Jan 22, 2015	at #6 Notre Dame	L	76-89
Jan 30, 2015	#9 Florida State	L	62-82
Feb. 19, 2015	#4 Notre Dame	L	61-71
Dec. 30, 2015	#3 Notre Dame	L	76-85
Jan. 28, 2016	#3 Notre Dame	L	42-54
March 4, 2016	#6 Louisville	L	50-60
Jan. 2, 2017	#7/2 Notre Dame	L	38-55
Jan. 17, 2017	#9/8 Louisville	L	51-91
Jan. 26, 2017	#6 Florida State	L	63-69
Feb. 12, 2017	#7 Notre Dame	L	69-90
Nov. 25, 2017	#8 Baylor	L	57-80
Dec. 28, 2017	#3/4 Louisville	L	71-74
Jan. 7, 2018	#2 Notre Dame	L	54-77
Feb. 11, 2018	#5 Notre Dame	L	69-85
Feb. 25, 2018	#9/12 Florida State	L	61-64

Last win vs. Top 10 Team:	Jan. 6, 2011
Last home win vs. Top 10 team:	Jan. 6, 2011
Last road win vs. Top 10 team:	N/A
Last ACC win vs. Top 10 team:	Jan. 6, 2011

WINS AGA	AINST RANKE	D	TEAM:
DATE	OPPONENT	H/A	SCORE
Jan. 6, 1987	#13 Maryland	Н	81-80 (OT)
Jan. 21, 1989	#13 Virginia	Н	105-80
Jan. 2, 1990	#6 NC State	Н	79-78
Jan. 18, 1990	#15 Maryland	Н	70-68
Jan. 17, 1992	#16 NC State	Н	83-72
Feb. 4, 1992	at #18 Clemson	Α	59-57
March 7, 1992	vs. #4 Maryland	Ν	68-67
March 8, 1992	vs. #18 Clemson	Ν	74-73
Jan. 15, 1993	#15 North Carolina	Н	73-63
Jan. 25, 1996	#18 Clemson	Н	55-38
Feb. 25, 1996	at #17 Clemson	Α	72-62
Jan. 5, 1997	#7 NC State	Н	73-72
Feb. 13, 1997	#9 Virginia	Н	72-60
Dec. 6, 1997	#9 Virginia	Н	84-65
Dec. 5, 1998	at #17/14 NC State	Α	74-73
Jan. 24, 1999	#7/6 North Carolina	Н	91-84
Jan. 13, 2000	#15/12 North Carolina	Н	55-44
Feb. 24, 2000	at #14/t11 NC State	Α	69-52
March 4, 2000	vs. #15/14 NC State	Ν	71-62
Jan. 7, 2001	#25 Virginia	Н	70-65
Feb. 8, 2001	at #24 Virginia	Α	87-70
Jan. 17, 2002	at #17/15 North Carolina	Α	81-62
Dec. 27, 2002	vs. #24/22 Georgia	Ν	55-49
Dec. 3, 2004	#6/6 Georgia	Н	55-49
Feb. 1, 2007	#4/4 Maryland	Н	77-72
Dec. 3, 2008	#21/24 Michigan St.	Н	70-57
Jan. 22, 2009	#2/3 North Carolina	Н	66-62
March 1, 2009	#22/19 Virginia	Н	74-66
Dec. 5, 2010	#21/22 Georgia	Н	69-53
Jan. 6, 2011	#8/8 North Carolina	Н	71-70
Feb. 24, 2011	at #13/16 North Carolina	Α	64-57
March 4, 2011	vs. #13/15 Maryland	Ν	70-64
Feb. 12, 2012	at #23/RV North Carolina	Α	56-64



RANKINGS HISTORY

 March 20, 2012
 vs. #17/16 Georgetown
 N
 76-64

 Feb. 6, 2014
 #13/11 North Carolina
 H
 94-91

 Feb. 26, 2015
 #16/17 Duke
 H
 71-62

 Jan. 15, 2017
 #24 Syracuse
 H
 75-66

Overall (37 wins)

Most Points Scored: 105 vs. #13 Virginia (1/21/89) Largest Margin of Victory: 25, 105-80 vs. #13 Virginia (1/21/89) Highest Ranked Opponent Beaten: #2/3 North Carolina (1/22/09) Home Wins: 23
Away Wins: 8
Neutral Wins: 6

Under Coach Joseph (14 wins)

Most Points Scored: 94 vs. #13/11 North Carolina (2/6/14)
Largest Margin of Victory:13, 70-57 vs. #21/24 Mich. St. (12/3/08)
Highest Ranked Opponent Beaten: #2/3 North Carolina (1/22/09)
Home Wins: 10
Awau Wins: 2
Neutral Wins: 2

NATIONAL POLL HISTORY

SEASON	DATE	AP	USA TODAY
1992-93	Dec. 22, 1992	25	25
	Dec. 29, 1992	23	21
	Jan. 5, 1993	23	23
	Jan. 12, 1993	23	25
	Jan. 26,1993.	24	
2007-08	Jan. 21, 2008	23	23
2008-09	Dec. 15, 2008	25	
	Dec. 22, 2008	23	25
	Dec. 29, 2008	23	24
	Jan. 5, 2009	22	22
	Jan. 12, 2009	24	25
2009-10	Preseason	19	
	Nov. 30, 2009	23	
	Dec. 14, 2009	25	
	Dec. 21, 2009	24	
	Dec. 28, 2009	24	
	Jan. 4, 2010	20	
	Jan. 11, 2010	21	
	Jan. 18, 2010	22	
	Jan. 25, 2010	25	
	Feb. 1, 2010	21	
	Feb. 8, 2010 Feb. 15, 2010	21 19	
	Feb. 23, 2010	22	
2010-11	Jan. 24, 2011	22 25	
2010-11	Jan. 31, 2010	25	
	March 7, 2011	23	
2011-12	Nov 22, 2011	24	25
2011 12	Jan. 24, 2012		24
	Jan. 30, 2012	24	22
	Feb. 6, 2012	22	23
	Feb. 13, 2012	20	22
	Feb. 20, 2012	17	19
	Feb. 27 2012	15	18
	March 5, 2012	15	13
	March 12, 2012	15	
	April 4, 2012		10
2012-13	Preseason	22	20

ACC TOURNAMENT RESULTS

YEAR-BY-YEAR RESULTS

1980, College Park, Md.

#1 NC State def. #8 GT, 99-48

1981, Clemson, S.C.

#2 Virginia def. #7 GT, 61-49

1982, Raleigh, N.C.

#4 Clemson def. #5 GT, 62-54

1983, Fayetteville, N.C.

#2 UNC def. #7 GT, 85-80

1984, Fayetteville, N.C.

#1 Virginia def. #8 GT, 75-58

1985, Fayetteville, N.C.

#1 NC State def. #8 GT, 87-60

1986, Fayetteville, N.C.

#1 Virginia def. #8 GT, 90-64

1987, Fayetteville, N.C.

#3 UNC def. #6 GT, 64-54

1988, Fayetteville, N.C.

#2 Maryland def. #7 GT, 102-74

1989, Fayetteville, N.C.

#3 Clemson def. #6 GT, 94-74

1990, Fayetteville, N.C.

#2 Virginia def. #7 GT, 73-65

1991, Fayetteville, N.C.

#2 Maryland def. #7 GT, 91-73

1992, Rock Hill, S.C.

#7 GT def. #2 Maryland, 68-67 SF #7 GT def. #3 Clemson, 74-73 #1 Virginia def. #7 GT, 70-69

1993, Rock Hill, S.C.

#5 Clemson def. #4 GT, 87-66

1994, Rock Hill, S.C.

#2 UNC def. #7 GT, 78-55

1995, Rock Hill, S.C.

#3 NC State def. #6 GT, 88-70

1996, Rock Hill, S.C.

#9 FSU def. #8 GT, 64-51

1997, Charlotte, N.C.

#2 Virginia def. #7 GT, 77-63

1998, Charlotte, N.C.

#8 GT def. #9 Wake Forest, 78-67 #1 Duke def. #8 GT, 100-56

1999, Charlotte, N.C.

#3 UNC def. #6 GT, 87-71

2000, Greensboro, N.C.

#6 GT def. #3 NC State, 71-62 #2 Duke def. #6 GT, 77-56

2001, Greensboro, N.C.

#7 UNC def. #8 GT, 79-64

2002, Greensboro, N.C.

#4 Virginia def. #5 GT, 60-58

2003, Greensboro, N.C.

#5 GT def. #4 FSU, 64-59

#1 Duke def. #5 GT, 76-52

2004, Greensboro, N.C.

#9 Wake Forest def. #8 GT, 61-59

2005, Greensboro, N.C.

#9 Miami def. #8 GT, 60-58

2006, Greensboro, N.C.

#11 GT def. #6 Miami, 79-62 #3 Maryland def. #11 GT, 71-66

2007, Greensboro, N.C.

#6 GT def. #11 Miami, 66-52 #3 Maryland def. #6 GT, 75-59 QF

2008, Greensboro, N.C.

#5 GT def. #12 Miami, 76-49 #4 Virginia def. #5 GT, 52-43

2009, Greensboro, N.C.

#12 Clemson def. #5 GT, 81-69

2010, Greensboro, N.C.

#4 GT def. #5 Wake Forest, 52-45 SF #1 Duke def. #4 GT, 67-55

2011, Greensboro, N.C.

#5 GT def. #12 VT, 81-58 QF #5 GT def. #4 Maryland, 70-64 #1 Duke def. #5 GT, 74-66 SF

2012, Greensboro, N.C.

#4 GT def. #5 UNC, 54-53 #4 GT def. #9 NCSU, 81-67 SF CG #3 Maryland def. #4 GT, 68-65

2013, Greensboro, N.C.

#10 WF def. #7 GT, 86-67

2014, Greensboro, N.C.

#7 GT def. #10 Virginia, 77-76 #2 Duke def. #7 GT, 82-52

2015: Greensboro, N.C.

#11 GT def. #14 Clemson, 80-53 #6 North Carolina def. #11 GT, 84-64 2R

2016: Greensboro, N.C.

#7 GT def. #10 Wake Forest, 67-65 ΩF #2 Louisville def. #7 GT, 60-50

2017: Conway, S.C.

#10 GT def. #15 Boston College, 71-67 #7 Miami def. #10 GT, 87-71 2R

2018: Greensboro, N.C.

#10 GT def. #15 Clemson, 61-52 2R #7 Virginia def. #10 GT, 60-58

ROUND-BY-ROUND RESULTS

ACC First Round (8-6)

1996 #9 FSU def. #8 GT, 64-51 #8 GT def. #9 WF, 78-67 2001 #7 UNC def. #8 GT, 79-64 2004 #9 WF def. #8 GT, 61-59 2005

#9 Miami def. #8 GT, 60-58 2006 #11 GT def. #6 Miami, 79-62

#6 GT def. #11 Miami, 66-52 2007 #5 GT def. #12 Miami, 76-49 2008

2009 #12 CU def. #5 GT, 81-69 2011 #5 GT def. #12 VT, 81-58

2013 #10 WF def. #7 GT, 86-67 #11 GT def. #14 Clemson, 80-53 2015

#10 GT def. #15 Boston College, 71-67 2017

#10 GT def. #15 Clemson, 61-52 2018

ACC Second Round (2-3)

2014 #7 GT def. #10 Virginia, 77-76 #6 UNC def. #11 GT, 84-64 #7 GT def. #10 Wake Forest, 67-65 #7 Miami def. #10 GT, 87-71

2018 #7 Virginia def. #10 GT, 60-58

ACC Quarterfinals (6-24) #1 NCST def. #8 GT, 99-48 #2 Virginia def. #7 GT, 61-49 1982 #4 CU def. #5 GT, 62-54 #2 UNC def. #7 GT, 85-80 1983 #1 Virginia def. #8 GT, 75-58 1984 #1 NCST def. #8 GT, 87-60 1985 1986 #1 Virginia def. #8 GT, 90-64 1987 #3 UNC def. #6 GT, 64-54 1988 #2 Md def. #7 GT, 102-74 #3 CU def. #6 GT, 94-74 1989 #2 Virginia def. #7 GT, 73-65 1990 1991 #2 Md def. #7 GT, 91-73 1992 #7 GT def. #2 Md, 68-67 1993 #5 CU def. #4 GT, 87-66 1994 #2 UNC def. #7 GT, 78-55 #3 NCST def. #6 GT, 88-70 #2 Virginia def. #7 GT, 77-63

1995 1997 #1 Duke def. #8 GT, 100-56 1998 1999 #3 UNC def. #6 GT, 87-71 #6 GT def. #3 NCST, 71-62 2000 #4 Virginia def. #5 GT, 60-58 2002

#5 GT def. #4 FSU, 64-59 2003 2006 #3 Md def. #11 GT, 71-66 #3 Md def. #6 GT, 75-59 2007 #4 Virginia def. #5 GT, 52-43 2008 2010 #4 GT def. #5 WF, 52-45

2011 #5 GT def. #4 Md, 70-64 #4 GT def. #5 UNC, 54-53 2012

#2 Duke def. #7 GT, 82-52 #2 Louisville def. #7 GT, 60-50

ACC Semifinals (2-4)

#7 GT def. #3 CU, 74-73 2000 #2 Duke def. #6 GT, 77-56 #1 Duke def. #5 GT, 76-52 2010 #1 Duke def. #4 GT, 67-55 #1 Duke def. #5 GT. 74-66 2011

#4 GT def. #9 NCST, 81-67 2012

ACC Championship Game (0-2)

#1 Virginia def. #7 GT, 70-2012 #3 Md def. #4 GT, 68-65

Bold italics indicate Joseph era.

Coach Joseph in the ACC Tournament:

Overall: 13-15 First Round: 7-4 Second Round: 2-3 Quarterfinals: 3-5 Semifinals: 1-2 Championship: 0-1

ACC Tournament Fact

Georgia Tech became the lowest seeded team in ACC Tournament history to qualify for the championship game in 1992 when the seventh-seeded Jackets scored a pair of one-point victories over nationally-ranked Maryland and Clemson to reach the final. Tech topped the second-seeded and fourthranked Terrapins, 68-67, in the first round and edged the thirdseeded and 18th-ranked Tigers, 74-73, in the semifinals. In the championship game, Tech battled top-seeded and top-ranked Virginia tough, before falling by a one-point margin, 70-69.



POSTSEASON TOURNAMENT RESULTS

NCAA TOURNAMENT

The Yellow Jackets made their first appearance in the NCAA Tournament in 1992-93 with a 16-10 record and an 8-8 ACC mark. Tech didn't return to the NCAA Tournament for 10 years, making its next trip in 2003, but the Jackets have participated in every Big Dance since from 2007 - 2012. In 2012, Georgia Tech made its breakthrough to reach the program's first Sweet 16 with a 76-64 win against Georgetown in the second round.

1993: Mideast Region

Evanston, III.

M17 at Northwestern L, 62-90

2003: East Region

West Lafayette, Ind.

#10 seed

vs. #7 Virginia Tech 1.59-61 M22 64

2007: Dallas Region

Minneapolis, Minn.

#7 Seed

M17 vs. #10 DePaul W. 55-54 M19 32 vs. #2 Purdue L, 63-76

2008: Greensboro Region

Des Moines, Iowa

#10 seed

M22 64 vs. #7 Iowa State L,55-58

2009: Oklahoma City Region

Iowa City, Iowa

#9 seed M22 64 vs. #8 Iowa

W, 76-62 M24 32 vs. #1 Oklahoma L, 50-69

2010: Kansas City Region

Norman, Oklahoma

#6 seed

vs. #11 Arkansas Little Rock M21 1.53-63

2011: Dayton Region

Columbus, Ohio

#5 seed

vs. #12 Bowling Green W. 69-58 M19 64 M21 32 at #4 Ohio State L, 60-67

2012: Des Moines Region

Chapel Hill, N.C.

#4 seed

M18 64 vs. #13 Sacred Heart W, 76-50 M20 32 vs. #5 Georgetown W, 76-64 Des Moines, Iowa vs. #1 Baylor L,68-83

2014: Louisville Region

Baton Rouge, La.

#10 seed

M23 at #7 LSU L, 78-98

Georgia Tech All-Time NCAA Record

Overall: 5-9 Round of 64: 4-5 Round of 32: 1-3 Sweet 16: 0-1

Neutral Site: 4-6 Opponent Site: 1-3

Head Coach MaChelle Joseph NCAA Record

Overall: 5-7 Round of 64: 4-3 Round of 34: 1-3 Sweet 16: 0-1

Georgia Tech vs. Conferences in NCAA Tournament

Bia 12: 0-3 BIG EAST: 2-1 Big Ten: 1-3 Mid-American: 1-0 Northeast: 1-0 SFC: 0-1

Sun Belt: 0-1



The Yellow Jackets made it to the NCAA Tournament for the first time under Joseph in 2007 which was the first of six-straight apperances in the Big Dance under Joseph from 2007-12.

WNIT

In the first postseason appearance in school history, Georgia Tech's women's basketball team captured the 1992 National Women's Invitational Tournament in Amarillo, Texas. En route to the title, the Jackets defeated Wisconsin-Green Bay, 78-77, in the first round, Nebraska, 73-68, in the semifinals, and Hawaii, 90-72, in the championship game. The 1992 NWIT not only marked Tech's first postseason appearance, but it also marked the first NWIT title for an ACC school. In 1998, the NWIT switched names to the WNIT.

1992: Cal Farley Coliseum; Amarillo, Texas (NWIT)

M26	Wisconsin-Green Bay	W	78-77
M27	Nebraska	W	73-68
M28	Hawaii	W	90-72

2000: Multiple Sites (WNIT)

M16	Southern Mississippi(1)	W	76-71 (ot)
M18	at Chattanooga(2)	W	81-74
M21	at Arkansas(3)	L	67-78

2001: Humphrey Coliseum; Starkville, Miss.(WNIT)

Mississippi State

2002: Alexander Memorial Coliseum; Atlanta, Ga.(WNIT) Miami

2015: Multiple Sites (WNIT)

W 69-47 M19 M22 at Ole Miss (5) 48-63

2016: McCamish Pavilion, Atlanta, Ga. (WNIT)

M21 Tulane L	61-64
M17 Mercer W	73-56

2017: Multiple Sites (WNIT)

M16	Jacksonville (4)	W	/1-55
M19	UCF (4)	W	63-51
M23	MTSU (4)	W	70-57
M26	Alabama (4)	W	76-66
M29	Washington State (4)	W	69-61
A1	at Michigan (6)	L	79-89 (ot3)

2018: Multiple Sites (WNIT)

M15	Bethune Cookman (4)	W	85-32
M18	UAB (4)	W	91-47
M22	at Alabama (7)	1	59-61

(1): Alexander Memorial Coliseum, Atlanta, Ga.

(2): McKenzie Arena, Chattanooga, Tenn.

(3): Arkansas Arena, Fayetteville, Ark.

(4): McCamish Pavilion, Atlanta, Ga.

(5): Tad Smith Coliseum, Oxford, Miss.

(6): Calihan Hall, Detroit, Mich.

(7): Coleman Coliseum, Tuscaloosa, Ala.

Eight Tournaments: Won 14 Lost 7 1992 NWIT Champions

OTHER POSTSEASON TOURN.

1975 GAIAW State Tournament vs. Fort Valley 39-76 vs. Tift 54-65 **1976 GAIAW State Tournament** 41-109 vs. Berry vs. North Georgia 35-69 **1977 GAIAW State Tournament** vs. Morris Brown 75-27 W vs. Spelman 55-43 **1978 GAIAW State Tournament** vs. West Georgia 79-94 **GAIAW State Tournament** <u>1979</u> vs. Berry 68-92 1980 **GAIAW State Tournament** 51-87 F. 21 at Georgia Southern **GAIAW State Tournament** 1981 70-89

Seven Tournaments: Won 2 Lost 8

vs. Georgia


F. 26



HONORS & AWARDS

ALL-AMERICANS


JOYCE PIERCE 1993 - KODAK/WBCA HONORABLE MENTION



KISHA FORD 1997 - ASSOCIATED PRESS HONORABLE MENTION 1997 - KODAK/WBCA HONORABLE MENTION



SONJA MALLORY 2003 - KODAK/WBCA HONORABLE MENTION



ALEX MONTGOMERY

2011 - KODAK/WBCA HONORABLE MENTION



<u>Tyaunna marshall</u>

2013 - ASSOCIATED PRESS HONORABLE MENTION 2014 - ASSOCIATED PRESS HONORABLE MENTION 2013 - KODAK/WBCA HONORABLE MENTION



AALIYAH WHITESIDE 2016 - WBCA HONORABLE MENTION



FRESHMAN ALL-AMERICA

Kisha Ford	1994	Basketball Times
Niesha Butler	1999	Women's Basketball Journal
		Women's Basketball News Service
Tyaunna Marshall	2011	Full Court Press (Third Team)

MCDONALD'S HIGH SCHOOL ALL-AMERICA

Kasha Terry	2002
Kaela Davis	2013
Elizabeth Balogun	2018
Flizabeth Dixon	2018

STREET & SMITH'S HIGH SCHOOL ALL-AMERICA

Janie Mitchell	2002	Honorable Mention
Nia Josiah	2003	Honorable Mention
Jill Ingram	2003	Honorable Mention
Daphne Mitchell	2003	Honorable Mention
Janie Mitchell	2003	Honorable Mention
Nia Josiah	2004	Honorable Mention
April Phillips	2004	Honorable Mention
Tiffany Blackmon	2005	Honorable Mention
Angel Buie	2005	Honorable Mention
Nia Josiah	2005	Honorable Mention
lasia Hemingway	2007	Honorable Mention
Alex Montgomery	2007	Honorable Mention

PARADE HIGH SCHOOL ALL-AMERICA

Jackie Farmer	1987
Aisha Howard	1996
lasia Hemingway	2007
Alex Montgomery	2007

WBCA HIGH SCHOOL ALL-AMERICA

Kasha Terry	2002	
Jillian Ingram	2004	Honorable Mention
lasia Hemingway	2007	
Kaela Davis	2013	

ALL STAR GIRLS REPORT HIGH SCHOOL ALL-AMERICA

Jillian Ingram	2004	Fourth Team
Daphne Mitchell	2004	Fourth Team
Janie Mitchell	2004	Fifth Team

ACC AWARDS

Beginning with the 2012-13 season, the ACC released separate coaches and media All-ACC teams.

ALL-ACC		
BY NAME:	0040	0.1
Ardossi, Brigitte	2010	2nd
Bootz, Delores	1986	2nd
Bootz, Delores	1987	2nd
Bootz, Delores	1988	2nd
Butler, Niesha	1999	2nd
Butler, Niesha	2001	3rd
Davis, Kaela	2014	2nd (Coaches; Media)
Davis, Kaela	2015	1st (Coaches; Media)
Ford, Kisha	1995	2nd
Ford, Kisha	1996	2nd
Ford, Kisha	1997	1st
Goodlett, Sasha	2012	2nd
Higgs, Stephanie	2005	Honorable Mention
Higgs, Stephanie	2007	3rd
Lounsbury, Karen	1990	2nd
Mallory, Sonja	2002	2nd
Mallory, Sonja	2003	1st
Marshall, Tyaunna	2011	3rd
Marshall, Tyaunna	2012	2nd
Marshall, Tyaunna	2013	1st (Coaches; Media)
Marshall, Tyaunna	2014	1st (Coaches; Media)
Martinez, Milli	2002	2nd
Mitchell, Janie	2007	Honorable Mention
Mitchell, Janie	2008	3rd
Montgomery, Alex	2009	3rd
Montgomery, Alex	2010	3rd
Montgomery, Alex	2011	2nd
Neal, Ida	1989	1st
Nnamaka, Chioma	2008	Honorable Mention
Pierce, Joyce	1991	2nd
Pierce, Joyce	1992	2nd
Pierce, Joyce	1993	2nd
Stewart, Alex	2003	3rd
Stewart, Alex	2004	Honorable Mention
Stokes, Fallon	2003	3rd
Stokes, Fallon	2004	2nd
Tate, Regina	2002	3rd

HONORS & AWARDS

Walker, Marielle Whiteside, Aaliyah	1988 2016	2nd 1st
Whiteside, Aaliyah BY YEAR: Bootz, Delores Bootz, Delores Bootz, Delores Walker, Marielle Neal, Ida Lounsbury, Karen Pierce, Joyce Pierce, Joyce Pierce, Joyce Ford, Kisha Ford, Kisha Ford, Kisha Butler, Niesha Butler, Niesha Butler, Niesha Mallory, Sonja Martinez, Milli Tate, Regina Mallory, Sonja Stewart, Alex Stokes, Fallon Stewart, Alex Stokes, Fallon	1986 1987 1988 1988 1989 1990 1991 1992 1993 1995 1996 1997 1999 2001 2002 2002 2002 2003 2003 2003 2004 2004	2nd 2nd 2nd 1st 2nd 1st 2nd 2nd 2nd 2nd 2nd 2nd 2nd 2nd 3rd 2nd 3rd 2nd 3rd 3rd 1st 3rd 3rd Honorable Mention 2nd
Higgs, Stephanie Higgs, Stephanie Mitchell, Janie Mitchell, Janie Mitchell, Janie Mitchell, Janie Minamaka, Chioma Montgomery, Alex Ardossi, Brigitte Montgomery, Alex Marshall, Tyaunna Montgomery, Alex Goodlett, Sasha Marshall, Tyaunna Marshall, Tyaunna Davis, Kaela Davis, Kaela Whiteside, Aaliyah	2005 2007 2007 2008 2008 2009 2010 2010 2011 2011 2012 2012 2013 2014 2014 2015 2016	Honorable Mention 3rd Honorable Mention 3rd Honorable Mention 3rd 2nd 3rd 2nd 2nd 2nd 2nd 1st (Coaches; Media)

ACC ALL-FRESHMAN TEAM

Kathy Dortch	1993	
Kisha Ford	1994	
Carla Munnion	1994	
Viesha Butler	1999	
Chioma Nnamaka	2005	
Nex Montgomery	2008	
Tyaunna Marshall	2011	
Sydney Wallace	2012	
Brittany Jackson	2013 (Coaches; Media)	
Kaela Davis	2014 (Coaches; Media)	
Francesca Pan	2017 (Coaches; Media)	
Kierra Fletcher	2018 (Coaches, Media)	

ACC ALL-DEFENSIVE TEAM

Milli Martinez	2002
Sonja Mallory	2003
Jacqua Williams	2008, '09
Alex Montgomery	2011
Tyaunna Marshall	2013
Tyaunna Marshall	2014

ACC SIXTH PLAYER OF THE YEAR

Alex Montgomery 2010 Zaire O'Neil 2018

ACC ROOKIE OF THE YEAR

Niesha Butler Francesca Pan 2017 (Coaches; Media)

ACC ALL-TOURNAMENT TEAM

Devony Caldwell	1992
Joyce Pierce	1992
Kisha Ford (2nd Team)	1994
Carla Munnion (2nd Team)	1998
Milli Martinez (2nd Team)	2000
Fallon Stokes (2nd Team)	2003
Stephanie Higgs (2nd Team)	2006
Alex Montgomery (2nd Team)	2010
Tyaunna Marshall (2nd Team)	2011
Sasha Goodlett (1st Team)	2012
Tyaunna Marshall (1st Team)	2012
Metra Walthour (2nd Team)	2012

ACC LEGEND

Ida Neal Smith	2005
Kisha Ford	2006
Dolores Bootz	2007
Bonnie Tate	2008
Karen Lounsbury	2009
Joyce Pierce	2010
Tory Ehle-Rule	2011
Bernadette McGlade	2012
Danielle Donehew	2013
Agnus Berenato	2014
Sonja Mallory	2015
Carla Munnion	2016

acc player of '	THE WEEK
Dolores Bootz	Jan. 5, 1986
Marielle Walker	Dec. 1, 1986; Dec. 14, 1987
Karen Lounsbury	Dec. 19, 1988
lda Neal	Jan. 23, 1989
Sheila Wagner	Jan. 31, 1990
Kisha Ford	Dec. 20, 1993; Feb. 14, 1994;
	Feb. 17, 1997
Carla Munnion	Dec. 4, 1995; Dec. 18, 1995
Kenya Williams	Nov. 23, 1998
Niesha Butler	Jan. 8, 2001
Regina Tate	Nov. 26, 2001
Sonja Mallory	Jan. 21, 2002
Fallon Stokes	Nov. 24, 2003*; Dec. 8, 2003
Stephanie Higgs	Dec. 27, 2004; Feb. 5, 2007
Janie Mitchell	Dec. 10, 2007; Dec. 17, 2007
Chioma Nnamaka	Feb. 4, 2008
Brigitte Ardossi	Feb. 1, 2010
Alex Montgomery	Dec. 6, 2010; Dec. 27, 2010*
Tyaunna Marshall	Dec. 17 2012, Feb. 4, 2013,
	Feb. 25, 2013, Feb. 10, 2014
Aaliyah Whiteside	Nov. 16, 2015
Zaire O'Neil	Feb. 6, 2017

ACC ROOKIE OF THE WEEK

AUU NUUNIE UF	I DE WEEK
Stacey Buchannon	Dec. 20, 1993
Kisha Ford	Jan. 10, 1994
Danielle Donehew	Feb. 17, 1997
Betsy Foy	Dec. 8, 1997
Niesha Butler	Nov. 23, 1998*; Nov. 30, 1998;
	Dec. 7, 1998; Dec. 21, 1998;
	Jan. 4, 1999; Jan. 25, 1999,
	Feb. 1, 1999
Megan Harpring	Feb. 24, 2003
Chioma Nnamaka	Dec. 27, 2004
Alex Montgomery	Dec. 26, 2007; Jan. 21, 2008
lasia Hemingway	Jan. 28, 2008
Mo Bennett	Nov. 17, 2008
Sasha Goodlett	Feb. 9, 2009
Sharena Taylor	Dec. 14, 2009
Tyaunna Marshall	Nov. 15, 2010*; Nov. 22, 2010;
•	Dec. 6, 2010; Jan. 3, 2010;
	Jan. 10, 2010
Aaliyah Whiteside	Dec. 24, 2012
Brittany Jackson	Nov. 19, 2012, Jan. 14, 2013
Kaela Davis	Nov. 11, 2013, Dec. 9, 2013,
	Jan. 20, 2014 .March 3, 2014

Francesca Pan	Nov. 28, 2016, Jan. 9, 2017,
	Jan. 16, 2017, Feb. 20, 2017,
	Feb. 27, 2017
Chanin Scott	Dec. 12, 2016
Kierra Fletcher	Feb. 19, 2018

REGION HONORS

GEORGIA COMMISSION ON WOMEN COLLEGIATE SPORTSWOMAN OF THE YEAR

2001-02 Regina Tate

GEORGIA HALL OF FAME COACH OF THE YEAR

1991-91 Agnus Berenato

ATLANTA TIPOFF CLUB COACH OF THE YEAR

Agnus Berenato 1991-92, 2002-03 MaChelle Joseph 2006-07, 2011-12

ATLANTA TIPOFF CLUB STATE OF GEORGIA **COLLEGE PLAYER OF THE YEAR**

Kisha Ford	1993-94
Niesha Butler	1998-99
Sonja Mallory	2002-03
Janie Mitchell	2007-08
Brigitte Ardossi	2009-10
Alex Montgomery	2010-11
Sasha Goodlett	2011-12
Tyaunna Marshall	2012-13; 2013-14
Kaela Davis	2014-15
Aaliyah Whiteside	2015-16

ATLANTA WOMEN IN SPORTS ATHLETE OF THE MONTH

March, 1994 Kisha Ford

ATLANTA TIPOFF CLUB GEORGIA PLAYER **OF THE MONTH**

Marielle Walker	January, 1988
Ida Neal	January, 1989
Karen Lounsbury	January, 1990

BOY SCOUTS OF AMERICA PEACH OF AN ATHLETE

Angie Fischer	1993	Honoree
Kisha Ford	1995	Honoree
Danielle Donehew	2000	Honoree
Shayla Bivins	2014	Honoree

ACADEMIC HONORS

ACADEMIC ALL-ACC

Danielle Donehew	1998, '00
Regina Tate	1999, '01
Kenya Williams	1999
Jessica Williams	2005
Alex Montgomery	2008
Deja Foster	2010
Danielle Hamilton-Carter	2013
Shayla Bivins	2014
Roddreka Rogers	2015, '16
Antonia Peresson	2016
Francesca Pan	2017, '18
Flo Edeferioka	2018

COSIDA/VERIZON ACADEMIC ALL-AMERICA

Tory Ehle	1987	Honorable Mentior
Karen Lounsbury	1990	
Karen Lounsbury	1991	



HONORS & AWARDS

COSIDA/VERIZON ACADEMIC ALL-DISTRICT

 Danielle Donehew
 1999
 Second Team

 2000
 First Team

 Regina Tate
 2002
 Second Team

GEORGIA TECH BOBBY DODD SCHOLARSHIP

 Karen Lounsbury
 1990-91

 Angie Fischer
 1992-93

 Regina Tate
 1998-99

 Deja Foster
 2009-10

GEORGIA TECH HOMER RICE SCHOLARSHIP

Danielle Donehew 1997-98

ACC WEAVER-JAMES-CARRIGAN POSTGRADUATE SCHOLARSHIP

Danielle Donehew 2001 Regina Tate 2002

MARIE JAMES SCHOLARSHIP AWARD (ACC'S TOP FEMALE SCHOLAR-ATHLETE)

Marlene Mainland 1988

CHARLES T. STONER LAW SCHOLARSHIP

Jacqua Williams2009Deja Foster2011Shayla Bivins2014

MISCELLANEOUS

ESPNW NATIONAL PLAYER OF THE WEEK

Tyaunna Marshal Feb. 10, 2014

USA BASKETBALL U.S. OLYMPIC TEAM TRIALS INVITE

Joyce Pierce 1992

USA BASKETBALL SELECT TEAM

Joyce Pierce 1992 Jones Cup Gold Medal (Taipai, Taiwan) Kisha Ford 1995 Jones Cup Bronze Medal (Taipai, Taiwan)

USA BASKETBALL U.S. OLYMPIC FESTIVAL

Dolores Bootz 1986 Gold Medal (Houston, Texas) Joannah Kauffman 1995 South Team (Colorado Springs, Colo.) Joyce Pierce 1990 South Team (Minneapolis, Minn.) Bronda Davis 1991 South Team Gold Medal (Los Angeles, Calif.) 1994 East Team Kisha Ford Bronze Medal, All-Tournament April Phillips 2004 West Team (Colorado Springs, Colo.) Jasmine Duffey 2005 Blue Team (Colorado Springs, Colo.)

GEORGIA TECH HALL OF FAME

KATE BRANDT

Played: 1981-84 Inducted: 1989




TORY EHLE

Played: 1984-87 Inducted: 1990



BONNIE TATE Played: 1977-79

Played: 1977-79 Inducted: 1991



JAMIE POSEY

Played: 1978-81 Inducted: 1992



LEE ANN WOODHULL

Played: 1980-83 Inducted: 1993



DOLORES BOOTZ

Played: 1985-88 Inducted: 1994



IDA NEAL

Played: 186-89 Inducted: 1995



MARIELLE WALKER

Played: 1985-88 Inducted: 1996



BERNADETTE MCGLADE

Coached: 1982-88 Inducted: 1998



KAREN LOUNSBURY

Played: 1989-92 Inducted: 2006



KISHA FORD

Played: 1994-97 Inducted: 2008



#PROJACKETS

WNBA DRAFT			
PLAYER	YEAR	ROUND (PICK)	TEAM
Kisha Ford	1997	4th (27)	New York Liberty
Sonja Mallory	2003	2nd (24)	New York Liberty
Kasha Terry	2006	2nd (26)	Indiana Fever
Chioma Nnamaka	2008	2nd (21)	San Antonio Silver Stars
Brigitte Ardossi	2010	2nd (21)	Atlanta Dream
Alex Montgomery	2011	1st (10)	New York Liberty
Sasha Goodlett	2012	1st (11)	Indiana Fever
Tyaunna Marshall	2014	2nd (14)	New York Liberty



In 2012, Sasha Goodlett was invited to Bristol, Connecticut for the 2012 WNBA Draft where she became the second Yellow Jacket to be drafted in the first round of the draft.

YELLOW JA	CKETS IN THE PROS	
Player	Organization	Years
Brigitte Ardossi	Atlanta Dream	2010
	COB Calais, France	2010
	Canberra Capitals, Australia	2011-12
Dolores Bootz	Galatasaray, Istanbul, Turkey	1988-89
	Megafesa, Lugo, Spain	1990-91
	Caja Segovia, Segovia, Spain	1991-93
Kisha Ford	New York Liberty (WNBA)	1997-98
	Orlando Miracle (WNBA)	1999
	Miami Sol (WNBA)	2000-01
Sasha Goodlett	Indiana Fever (WNBA)	2012-13
	Chicago Sky (WNBA)	2014-pres.
Stephanie Higgs	Greece	2007
Jill Ingram	Sweden	2008
Joannah Kauffman	Turkey	1999
Milli Martinez	Puerto Rico	2002-04
Sonja Mallory	Phoenix Mercury (WNBA)	2003
	Lithuania, Hungary	2003
Daphne Mitchell	Finland	2009-10
Janie Mitchell	Bulgaria	2008
Alex Montgomery	New York Liberty (WNBA)	2011-14
	San Antonio Stars (WNBA)	2015-pres.
Chioma Nnamaka	Atlanta Dream (WNBA)	2008
	Lithuania	2009
	France	2010
	Poland/Sweden	2011-12
Jasmina Pacariz	Sweden	2008
Alex Stewart	Iceland	2004
Kasha Terry	Indiana Fever (WNBA)	2006-08
	Atlanta Dream (WNBA)	2008
Imani Tilford	Australia	2018
Katarina Vuckovic	Germany	2017
Marielle Walker	Switzerland	1988-89
Aimee Weiss	Denmark	1996-2003



Alex Montgomery wrapped up her fifth year in the pros in 2015

Chelsea Regins played right in Atlanta after graduation



Tech Records	78-81
Individual Records	82-83
Opponent Records	83-85
Career Leaders	86
Records by Class	87
Annual Leaders	88-89
Year-by-Year Stats	90-91
The Last Time	92
1,000 Point Scorers	93-94
NCAA Tournament Records	95-100



TECH GAME RECORDS

100+ POINT GAMES

100+	PUINI UAIVIES	
124	vs. Winthrop, 12/30/90	_
124	vs. Presbyterian, 12/2/85	
116	vs. Converse, 12/1/84	
115	vs. Rider, 11/29/91	
114	vs. Chattanooga, 11/30/91	
114	vs. Rider, 12/5/90	
111	vs. Morris Brown, 2/23/02	
111	vs. Fairfield, 12/30/94	
111	vs. Hofstra, 12/4/92	
110	vs. Appalachian State, 12/18/92	
108	vs. Iona, 12/20/87	
107	vs. Georgia State, 2/13/95	
106	vs. Utah State, 12/15/86	
105	vs. Morgan State, 11/16/14	
105	vs. Manhattan, 12/30/96	
105	vs. Virginia, 1/21/89	
104	vs. Portland State, 12/17/13	
103	vs. Charleston Southern, 12/7/99	
102	vs. Mount St. Mary's, 11/25/00	
102	vs. UTEP, 12/20/13	
102	vs. Southeastern Louisiana, 11/18/15	
101	vs. Mercer, 12/28/10	
101	vs. Virginia, 3/2/08	
101	vs. Alabama, 12/29/92	
101	vs. North Carolina, 1/9/91	
101	vs. UAB, 11/27/87	
100	vs. Lafayette, 12/30/98	
100	vs. Coppin State, 1/15/92	

LARGEST MARGIN OF VICTORY

vs. Tennessee Temple, 1/15/79

LAITULU	I MAHAMAT OF THE
85 (116-31)	vs. Converse (12/1/84)
77 (124-47)	vs. Winthrop (12/30/90)
76 (90-14)	vs. Atlanta Christian (1975-76)
71 (82-11)	vs. Tenn State (h) (12/30/10)
71 (111-40)	vs. Morris Brown (2/23/02)
68 (124-56)	vs. Presbyterian (12/2/85)
66 (106-40)	vs. Utah St. (12/15/87)
65 (99-34)	vs. Atlanta Christian (1976-77)
62 (100-38)	vs. Georgia Baptist (1977-78)
60 (97-37)	vs. Alabama State (11/11/11)
58 (100-42)	vs. Coppin State (h) (1/15/92)
57 (101-44)	vs. Mercer (h) (12/28/10)
57 (95-38)	vs. Lafayette (h) (12/10/94)
57 (114-57)	vs. Chattanooga (h) (11/30/91)

LARGEST MARGIN OF VICTORY (ACC GAMES)

37 (85-48)	vs. Boston College (h) (2/19/12
35 (89-54)	vs. Clemson (a) (2/22/09)
33 (76-43)	vs. Virginia Tech (h) (2/29/08)
33 (66-33)	vs. Clemson (h) (12/31/17)
32 (97-65)	vs. Florida State (h) (1/22/96)
31 (91-61)	vs. Virginia (h) (1/10/02)
30 (86-56)	vs. Florida State (h) (2/19/03)
29 (59-30)	vs. Maryland (h) (2/3/96)

LONGEST WINNING STREAK

1976-77 to 1977-78
2010-2011
2002-03
1977-78
2009-10
2008-09
2007-08
1995-96
1991-92 to 1992-93
1986-87

LARGEST MARGIN OF DEFEAT

123 (18-141)	Savannah (1975-76)
94 (13-107)	Berry (1975-76)
83 (22-105)	Albany State (1975-76)
74 (31-105)	Berry (1974-75)
69 (25-94)	Shorter (1974-75)
67 (46-113)	Duke (1/7/99)
61 (28-89)	Auburn (1975-76)

61 (40-101)	Georgia State, (1975-76
61 (35-96)	Georgia (1974-75)
60 (20-80)	Augusta (1975-76)
60 (33-93)	Albany State (1975-76)

LARGEST MARGIN OF DEFEAT (ACC GAMES)

LANGES I	MANGIN UF DE
67 (46-113)	Duke (a) (1/7/99)
59 (38-97)	NC State (a) (1/12/80)
47 (31-78)	North Carolina (a) (1/18/07)
44 (56-100)	Duke (n) (2/27/98)
41 (58-99)	North Carolina (h) (1/6/83)
41 (44-85)	Virginia (11/24/79)

LONGEST LOSING STREAK

19	1975-76	
12	1979-80 t	o 1980
8	1987-88	
8	1979-80	
7	1974-75	
7	1983-84	
7	1984-85	
7	2004-05	
7	2005-06	

MOST POINTS IN A HALF

MOSI	I UIII I III A IIA
70 (2nd)	vs. Presbyterian (12/2/85)
66 (2nd)	vs. Converse (12/1/84)
64 (2nd)	vs. North Carolina (1/9/91)
64 (1st)	vs. Winthrop (12/30/90)
63 (2nd)	vs. Rider (11/29/91)
63 (2nd)	vs. Rider (12/5/90)

MOST FG MADE IN A HALF

31 (2nd)	vs. Presbyterian (12/2/85)
31 (2nd)	vs. Converse (12/1/84)
30 (2nd)	vs. North Carolina (1/9/91)
27 (2nd)	vs. Winthrop (1/30/90)
27 (1st)	vs. Presbyterian (12/2/85)

MOST FG ATT. IN A HALF

51 (2nd)	vs. Rider (12/5/90)	
51 (2nd)	vs. Presbyterian (12/2/85)	
50 (2nd)	vs. Converse (12/1/84)	
49 (2nd)	vs. USC Upstate (12/6/07)	
49 (1st)	vs. Hofstra (12/4/92)	
49 (1st)	vs. Converse (12/1/84)	

HIGHEST FG F	'EKCENTAGE IN A HA
.742 (23-31) (2nd)	vs. Fairfield (12/30/94)
.727 (24-33) (1st)	vs. UAB (3/18/18)
.700 (21-30) (1st)	vs. Kennesaw State (11/22/11
.692 (18-26) (2nd)	vs. Rider (11/29/91)
.688 (22-32) (1st)	vs. NC State (3/3/12)
.686 (24-35) (1st)	vs. E. Wash. (11/24/01)
.682 (15-22) (1st)	vs. Clemson (1/26/02)
.682 (15-22) (2nd)	vs. Arizona (1/7/85)

MOST THREES MADE IN A HALF

8 (1st)	vs. Florida State (1/31/99)
8 (2nd)	vs. NC State (1/28/99)
8 (2nd)	vs. Mercer (11/25/96)
8 (1st)	vs. Virginia (2/14/14)
9 (1st)	vs. Appalachian State (12/11/16)
7 (1st)	vs. Alabama (12/18/15)
7 (1st)	vs. USC Upstate (12/5/15)
7 (1st)	vs. Loyola Chicago (11/14/14)
7 (1st)	vs. Alabama State (12/17/14)
7 (2nd)	vs. Western Carolina (11/10/13)
7 (2nd)	vs. Boston College (2/19/12)
7 (1st)	vs. Maryland (2/19/97)
7 (1st)	vs. Florida State (2/27/14)
7 (1st)	vs. Clemson (1/30/14)
6	vs. Several Teams

MOST THREES ATT. IN A HALF

21 (1st)	vs. Alabama State (12/17/14)
20 (1st)	vs. Georgia State (12/3/16)
19 (2nd)	vs. Clemson (2/19/04)
18 (2nd)	vs. Duke (1/5/17)

17 (2nd)	vs. Duke (2/1/18)
17 (2nd)	vs. Virginia (1/17/16)
17 (1st)	vs. Loyola Chicago (11/13/15)
17 (1st)	vs. Clemson (2/19/04)
16 (1st)	at Georgia (11/22/15)
16 (2nd)	vs. Virginia (1/14/99)
16 (1st)	vs. Pacific (12/19/89)
16 (1st)	vs. Virginia (1/10/13)
15 (1st)	vs. Appalachian State (12/11/16)
15 (1st)	vs. Mercer (12/7/16)
15 (2nd)	vs. Wake Forest (3/3/16)
15 (2nd)	vs. Alabama (12/18/15)
15. (2nd)	vs. USC Upstate (12/5/15)
15 (2nd)	vs. Michigan State (12/4/14)
15 (1st)	vs. Morgan State (11/16/14)
15 (1st)	vs. Lipscomb (12/29/14)
15 (1st)	vs. Iowa State (3/22/08)
15 (1st)	vs. Davidson (11/9/07)
15 (2nd)	vs. Mercer (11/25/96)
15 (2nd)	vs. Pacific (12/19/89)

MOST FT MADE IN A HALF

29 (2nd)	vs. Clemson (1/26/02)
26 (2nd)	vs. NC State (1/8/93)
24 (2nd)	vs. Wake Forest (1/4/02)
24 (2nd)	vs. Rider (11/29/91)
23 (2nd)	vs. Dayton (11/25/16)
23 (1st)	vs. Alabama State (11/24/15
23 (2nd)	vs. North Carolina (2/26/10)
23 (2nd)	vs. North Carolina (1/29/89)
23 (2nd)	vs. Virginia (1/21/89)

MOST FT ATT. IN A HALF

42 (2nd)	vs. Clemson (1/26/02)
35 (2nd)	vs. Coppin State (1/15/92)
34 (2nd)	vs. NC State (1/8/93)
33 (2nd)	vs. Wake Forest (1/4/02)
32 (2nd)	vs. North Carolina (1/29/89)

FEWEST POINTS SCORED IN HALF

12 (1st)	vs. Maryland (1/30/94)
13 (1st)	vs. NC State (2/10/05)
13 (1st)	vs. Duke (1/8/04)
14 (1st)	vs. Georgia (12/2/12)
15 (1st)	vs. Duke (1/21/11)
15 (2nd)	vs. North Carolina (1/18/07)
16 (1st)	vs. 13/13 Rutgers (11/25/11)
16 (1st)	vs. NC State (2/28/10)
16 (1st)	vs. North Carolina (1/18/07)
16 (2nd)	vs. Wake Forest (2/6/05)
16 (1st)	vs. Duke (2/7/04)
16 (2nd)	vs. Kansas State (11/17/02)
16 (1st)	vs. Duke (1/9/00)
17	Eight times

FEWEST FG MADE IN A HALF

3 (1st)	vs. 13/13 Rutgers (11/25/11)
3 (1st)	vs. Wake Forest (3/5/10)
3 (2nd)	vs. North Carolina (1/18/07)
4 (1st)	vs. Duke (1/25/09)
4 (2nd)	vs. Kansas State (11/17/02)
4 (2nd)	vs. Clemson (2/11/99)
5 (1st)	vs. Notre Dame (1/7/18)
5 (2nd)	vs. Duke (1/21/11)
5 (2nd)	vs. Oklahoma (3/24/09)
5 (1st)	vs. Florida State (2/27/05)
5 (1st)	vs. Duke (1/9/00)
5 (2nd)	vs. Maryland (1/30/94)
5 (1st)	vs. Duke (1/31/83)
5 (2nd)	vs. Mercer (2/3/82)
5 (2nd)	vs. Virginia (11/24/79)

FEWEST FG ATT. IN A HALF

14 (2nd)	vs. Duke (1/21/11)
14 (1st)	vs. NC State (1/8/93)
16 (2nd)	vs. Green Bay (11/26/11)
16 (1st)	vs. Duke (2/6/82)
17 (2nd)	at Syracuse (2/7/16)
17 (1st)	vs. Georgia Southern (2/24/81)
18 (2nd)	at Virginia Tech (2/23/12)



19 (1st)	vs. Wake Forest (3/5/10)
. ,	, ,
19 (1st)	vs. Clemson (2/24/05)
19 (1st)	vs. NC State (2/10/05)
19 (1st)	vs. Duke (2/7/04)
19 (2nd)	vs. Wake Forest (1/9/94)
20	23 times

LOWEST FG PERCENTAGE IN A HALF

LUWLSIIUIL	IIVLII IAUL III A IIALI	
.130 (3-23) (1st)	vs. 13/13 Rutgers (11/25/11)	
.130 (3-23) (2nd)	vs. N. Carolina (1/18/07)	
.138 (4-29) (2nd)	vs. Kansas St. (11/17/02)	
.156 (7-45) (1st)	vs. Maryland (1/13/05)	
.158 (3-19) (1st)	vs. Wake Forest (3/5/10)	
.167 (4-24) (2nd)	vs. Clemson (2/11/99)	
.171 (6-35) (2nd)	vs. Clemson (2/19/04)	
.172 (5-29) (2nd)	vs. Oklahoma (3/24/09)	
.172 (5-29) (1st)	vs. Duke (1/9/00)	
.176 (6-34) (2nd)	vs. NC State (1/27/13)	
.182 (4-22) (1st)	vs. Duke (1/25/09)	
.185 (5-27) (1st)	vs. Duke (1/31/83)	
.189 (7-37) (2nd)	vs. Tulsa (12/12/04)	
.189 (7-37) (2nd)	vs. Georgia (12/27/01)	
.194 (6-31) (2nd)	vs. Virginia (2/8/92)	

MOST POINTS SCORED

124	vs. Winthrop (12/31/90)
124	vs. Presbyterian (12/2/85)
116	vs. Converse (12/1/84)
115	vs. Rider (11/29/91)
114	vs. UTC (11/30/91)
114	vs Rider (12/5/90)

MOST COMBINED POINTS SCORED - GAME

MIUJI	OCINIDINED I CINI
204	vs. Virginia (3/2/08)
204	vs. Alabama (12/29/92)
197	vs. Valdosta State (12/10/79)
196	vs. Iona (12/20/87)
194	vs. Georgia (12/13/94)
192	Two Times

MOST POINTS IN A LOSS

101	vs. Virginia (3/2/08)	
101	vs. Alabama (12/29/92)	
94	vs. Virginia (2/2/91)	
92	vs. Furman (11/25/89)	
87	vs. Maryland (1/15/04)	
85	Three Times	
00	111100 111103	

MOST POINTS IN OVERTIME

20	vs. Wake Forest (1/31/13)
18	vs. Clemson (1/23/03)
15	vs. Miami (1/27/10)
14	vs. NC State (2/2/12)
14	vs. Florida State (1/31/96)
14	vs. Duke (1/29/93)
14	vs. Duke (1/28/89)
14	vs. Richmond (11/26/88)

FEWEST POINTS SCORED MOST THREES MADE

31	vs. North Carolina (1/18/07)
32	vs Duke (1/21/11)
34	vs. Duke (1/25/09)
38	vs. Notre Dame (1/2/17)
38	vs. NC State (1/12/80)
40	vs. Rutgers (11/25/11)
40	vs. Duke (1/31/83)
41	vs. Auburn (12/30/97)
41	vs. Clemson (2/11/99)
41	vs. Duke (2/7/04)

FEWEST POINTS ALLOWED

LILLOI	I UIIIIU ALLUIILD
11	vs. Tennessee State (12/30/10)
27	vs. Washington (12/23/10)
27	vs. Winthrop (12/18/08)
28	vs. Savannah State (2/12/08)
30	vs. Maryland (2/5/96)
30	vs. Georgia State (11/19/04)
30	vs. Winthrop (11/13/09)
31	vs. Converse (12/1/84)

MOST FIELD GOALS MADE

	I ILLD GOALO MAD
58	vs. Presbyterian (12/2/85)
55	vs. Converse (12/1/84)
53	vs. Winthrop (12/30/90)
48	vs. Virginia (1/10/02)
48	vs. E. Washington (11/24/01)

MOST FIELD GOALS ATT.

111001	I ILLD GOALO AI II
118	vs. UNC-Asheville (1/20/79)
99	vs. Rider (12/5/90)
99	vs. Converse (12/1/84)
97	vs. Hofstra (12/4/92)
96	vs. Presbyterian (12/2/85)

FEWEST FIELD GOALS MADE

	I I ILLD GOALD IIIA
11	vs. Clemson (2/11/99)
11	vs. North Carolina (1/18/07)
12	vs. Rutgers (11/25/11)
12	vs. Duke (1/21/11)
13	vs. Notre Dame (1/28/16)
13	vs. Wake Forest (3/5/10)
13	vs. Duke (1/25/09)
13	vs. Duke (1/3/83)
13	vs. Duke (1/31/83)

FEWEST FG ATTEMPTED

40	vs. Clemson (2/1/09)
40	vs. Florida State (2/27/
42	vs. Duke (1/21/11)
42	vs. Miami (1/12/09)
42	vs. Clemson (1/26/02)
43	at Syracuse (2/7/16)
43	vs. Arizona (1/7/85)
43	vs. Miami (1/23/05)
4.4	Directions.

HIGHEST EG PERCENTAGE

піипезі	ru Pencelli i Aue
.638 (44-69)	vs. Fairfield (2/30/94)
.635 (40-64)	vs. Kennesaw State (11/22/11)
.628 (27-43)	vs. Arizona (1/7/85)
.620 (44-71)	vs. Mercer (12/28/10)
.616 (53-86)	vs. Winthrop (12/30/90)
.606 (43-71)	vs. Chattanooga (11/30/91)
.604 (58-96)	vs. Presbyterian (12/2/85)

LOWEST FG PERCENTAGE

LOTTEO	I G I EIIOEIIIAGE
.186 (11-59)	vs. North Carolina (1/18/07)
.214 (12-56)	vs. Rutgers (11/25/11)
.220 (13-59)	vs. Duke (1/31/83)
.224 (13-58)	vs. Notre Dame (1/28/16)
.234 (11-47)	vs. Clemson (2/11/99)
.236 (13-55)	vs. Duke (1/3/83)
.236 (17-51)	vs. Duke (3/7/14)
.241 (14-58)	vs. Notre Dame (1/2/17)
.243 (17-70)	vs. NC State (1/12/80)
243 (17-70)	vs Clemson (2/19/04)

MO21	I HKEES INADE	
14	vs. Appalachian State (12/11/16)	
13	vs. USC Upstate (12/5/15)	
13	vs. Western Carolina (11/10/13)	
12	vs. Alabama (12/18/15)	
12	vs. Mercer (11/10/06)	
11	vs. Loyola Chicago (11/14/14)	
11	vs. Lipscomb (12/29/14)	
11	vs. Mercer (11/26/96)	
11	vs. Maryland (1/5/95)	
10	17 times	

FEWEST THREES MADE

MOST THREES ATTEMPTED

36	vs. Clemson (2/19/04)
33	vs. Georgia State (12/3/16)
30	vs. Alabama State (12/17/14)
31	vs. Pacific (12/19/89)
29	vs. Duke (1/5/17)

29	vs. Alabama (12/18/15)
28	vs. Virginia (1/17/16)
28	vs. USC Upstate (12/5/15)
28	vs. Southeastern Louisiana (11/18/15)
28	vs. Iowa State (3/22/08)
28	vs. Michigan State (12/4/14)
28	vs. Virginia (1/10/13)
27	vs. NC State (2/12/15)
27	vs. Duke (2/1/18)

FEWEST THREES ATTEMPTED

ILAAFOI	I I I I I LIVII
0	vs. Marist (12/19/87)
0	vs. Mercer (2/14/94)
1	vs. Furman (2/17/93)
1	vs. Appalachian St. (1/1/96)
1	vs. Hofstra (12/21/00)

HIGHEST THREE-POINT FG PERCENTAGE

vs. Virginia (1/21/89)
vs. Clemson (3/8/92)
vs. Auburn-Montgom. (2/13/89)
vs. Virginia Tech (2/26/09)
vs. UAB (11/17/05)

LOWEST THREE-POINT FG PERCENTAGE

LUVVLOI	THIRLE-I OHTH I G I LIND
.000	55 times
0-13	vs. Oklahoma State (11/15/09)
0-11	vs. Georgia (12/27/01)
0-10	vs. North Carolina (2/15/09)
0-9	vs. North Carolina (1/18/07)
0-8	vs. Florida State (2/17/00)
0-8	vs. Georgia (12/15/93)
0-8	vs. Wake Forest (1/10/93)
0-7	Seven Times

MOST FREE THROWS MADE

111001	THEE THIRDING MADE
38	vs. Rider (11/29/91)
36	vs. Clemson (1/26/02)
36	vs. Hawaii (3/28/92)
35	vs. Portland State (12/17/13)
34	vs. Alabama State (11/24/15)
34	vs. NC State (1/8/93)
33	vs. North Carolina (1/28/89)

FEWEST FT MADE

1	vs. Duke (2/5/98)
2	vs. Mercer (12/7/16)
2	vs. Ohio State (3/21/11)
2	vs. Georgia (12/6/09)
2	vs. Virginia (2/11/87)
2	vs. St. Mary's (12/21/96)
2	vs. Maryland (2/19/97)
3	Four Times

MOST FT ATTEMPTED

51	vs. Alabama State (11/24/15
50	vs. Clemson (1/26/02)
50	vs. Rider (11/29/91)
47	vs. Coppin St. (1/13/92)
46	vs. North Carolina (1/28/89)
45	vs. Portland State (12/17/13)
44	Five Times

EEWECT ET ATTEMDTED

LEME91	LI VILEMILIEN
2	vs. Mercer (12/7/16)
2	vs. Maryland (2/19/97)
2	vs. Ohio State (3/21/11)
3	vs. Duke (2/5/98)
5	vs. Georgia (12/6/09)
5	vs. St. Mary's (12/21/96)
5	vs. Minnesota (11/30/14)
c	Eivo Timos

піцпебі	FI PERCENTAGE
1.000 (14-14)	vs. Virginia (1/25/15)
1.000 (11-11)	vs. Virginia (1/13/11)
.952 (20-21)	vs. NC State (2/10/05)
.947 (18-19)	vs. Wake Forest (2/26/98)
.944 (17-18)	vs. Appalachian St. (11/14/06)

.941 (16-17)	vs. Kennesaw St. (12/6/06)
.938 (15-16)	vs. Clemson (1/7/06)
.933 (14-15)	vs. Samford (12/13/15)
.929 (13-14)	Five Times

LOWEST FT PERCENTAGE

.270 (4-15)	vs. Georgia State (2/9/84)
.286 (2-7)	vs. Virginia (2/11/87)
.300 (3-10)	vs. Virginia (3/7/08)
.304 (7-23)	vs. Boston College (1/12/17)
.333 (5-15)	vs. Virginia Tech (1/25/18)
.333 (7-21)	vs. Georgia State (11/21/17)
.333 (6-18)	vs. SIU-Edwardsville (12/19/11)
.333 (4-12)	vs. Southern (12/2/01)
.348 (8-23)	vs. Virginia (1/10/05)

MOST REBOUNDS

vs. Bryan (1/21/78)	
vs. Hofstra (12/4/92)	
vs. Rider College (12/5/90)	
vs. Coppin St. (1/15/92)	
vs. Southeastern Louisiana (11/18/15)	
vs. USC Upstate (12/6/07)	
vs. Furman (1/14/80)	
	vs. Hofstra (12/4/92) vs. Rider College (12/5/90) vs. Coppin St. (1/15/92) vs. Southeastern Louisiana (11/18/15) vs. USC Upstate (12/6/07)

HIGHEST REBOUNDING MARGIN

IIIGIILGI	HEDUUNDING MAHAM
36	vs. St. Francis (Pa.) (12/29/00)
34	vs. Florida Gulf Coast (11/21/09)
33	vs. Wagner (12/19/00)
32	vs. Southeastern Louisiana (11/18/15)
31	vs. USC Upstate (12/7/07)
31	vs. Hofstra (12/4/92)
30	vs. Kennesaw State (12/18/09)
30	vs. Morris Brown (2/23/02)
30	vs. Converse (12/1/84)

MOST ASSISTS

33	vs. Virginia (1/10/02)	
32	vs. UNC-Wilimington (11/23/90)	
31	vs. Chattanooga (11/30/91)	
31	vs. Winthrop (12/30/90)	
29	vs. Boston College (2/28/91)	
29	vs. Presbyterian (12/2 /85)	

MOST BLOCKED SHOTS

13	vs. Chattanooga (12/2/86)	
12	vs. Coppin State (1/15/92)	
12	vs. East Tennessee St. (11/24/90)	
12	vs. Clemson (1/18/89)	
11	vs. Michigan (4/1/17)	
11	vs. Wake Forest (1/29/04)	

MOST STEALS

111001	UILALU	
27	vs. Miss. Valley State (11/22/08)	
27	vs. Georgia State (12/14/93)	
27	vs. Marquette (11/18/12)	
26	vs. Virginia Tech (2/29/08)	
24	vs. Georgia State (11/23/99)	
23	Four Times	
22	Six Times	

MOST TURNOVERS

5	vs. Clemson (1/31/81)
2	vs. Valdosta State (12/10/79)
9	vs. Virginia (11/24/85)
9	vs. Virginia (2/18/84)
8	vs. Georgia (12/2/83)
8	vs. Valdosta State (1/18/80)

FEWEST TURNOVERS

LITE	TOTHIOTETIC
6	vs. Davidson (12/2/03)
6	vs. Wake Forest (1/19/97)
6	vs. Georgia Southern (1/31/81)
7	Five Times

MOST FOULS

37	vs. Florida State (1/31/96)
35	vs. Virginia (3/2/08)
34	vs. Maryland (1/20/08)

34	vs. Georgia (11/24/13)
33	vs. Wake Forest (2/21/92)
32	vs. Dayton (11/25/16)
32	vs. Loyola Chicago (11/14/14)
32	vs. American (11/15/98)
32	vs. Furman (1/14/80)
32	vs. Miami (1/17/13)
32	vs. Maryland (1/19/14)

FEWEST FOULS

LIVESI	IUULU
5	vs. Georgia (12/3/04)
6	vs. St. Francis (N.Y.) (12/29/98)
7	vs. Central Arkansas (12/14/14)
7	vs. Boston College (1/17/10)
8	vs. Washington State (3/29/17)
8	vs. Maryland (1/18/90)
8	vs. Florida State (1/21/97)
8	vs. Charleston Southern (1/29/02)

TECH IN OVERTIME

HEU	1 IN O	VERT	IME
DATE	H/A	W/L	RESULT
11/25/78	a	W	GT 69, Vanderbilt 67
1/20/79	h	L	UNC Asheville 102, GT 95 (30T)
1/26/80	a	L	Albany State 89, GT 84
12/16/83	h	L	West Virginia 86, GT 78
2/5/84	a	L	East Carolina 61, GT 61
1/9/85	h	L	Clemson 84, GT 81
2/7/85	а	W	GT 69, Georgia State 68
2/22/86	h	L	North Carolina 92, GT 81
1/6/87	h	W	GT 81, #13 Maryland 80
1/15/88	a	L	Duke 77, GT 71
11/26/88	h	W	GT 84, Richmond 80 (20T)
1/28/89	a	W	GT 97, Duke 94
12/29/92	n	L	Alabama 103, GT 101
1/29/93	a	W	GT 86, Duke 80
1/31/92	а	L	North Carolina 72, GT 68
2/19/93	h	W	GT 92, NC State 89 (20T)
2/24/93	a	W	GT 68, Chattanooga 67
12/1/93	h	L	Minnesota 77, GT 73
1/31/96	a	L	Florida State 90, GT 85 (30T)
12/3/96	а	W	GT 88, Appalachian St. 80
12/24/97	а	W	GT 70, Mercer 65
12/29/97	h	W	GT 69, St. Mary's 60
12/29/99	h	W	GT 95, Western Michigan 89
3/16/00	h	W	GT 76, Southern Miss 71
2/14/02	a	L	Maryland 81, GT 70
1/23/03	h	W	GT 89, Clemson 78
1/29/04	h	L	Wake Forest 57, GT 55
2/26/06	a	L	Miami 90, GT 85 (20T) Maryland 99, GT 95 (20T)
1/20/08 3/2/08	a	L	Virginia 103, GT 101 (20T)
1/8/09	a h	L I	Boston College 65, GT 64
2/26/09	a	W	GT 73, Virginia Tech 68
1/27/10	h	W	GT 80, Miami 73
1/30/11	a	Ľ	#16 Miami 84, GT 74
11/26/11	n	Ĺ	Green Bay 67, GT 62
2/2/12	h	W	GT 75, NC State 68
11/23/12	n	ï	Syracuse, 75. GT 72
1/31/13	h	W	GT 89. Wake Forest 82
1/30/14	h	Ĺ	Clemson 80, GT 79
12/4/14	а	L	Michigan State 79, GT 73
1/18/15	h	L	Pitt 75, GT 72
1/22/17	a	L	Wake Forest 70, GT 65
2/2/17	a	L	Virginia 65, GT 64
2/9/17	h	L	NC State 75, GT 67
4/1/17	n	1	Michinan 89 Gt 79

TECH SINGLE SEASON RECORDS

MOST POINTS SCORED

IVIUSI	PUINTS SCURED
2,551	1991-92 (33 games)
2,549	2013-14 (32 games)
2.542	2016-17 (37 games)
2,483	2011-12 (35 games)
2,442	2014-15 (34 games)
2,359	1990-91 (28 games)
2,314	2010-11 (35 games)
2,294	2017-18 (34 games)
2,275	2015-16 (33 games)
2,269	1989-90 (30 games)
2,251	2007-08 (32 games)

0.100	2006 07 (22 games)
2,182	2006-07 (33 games)
2,172	2009-10 (33 games)

FEWEST POINTS SCORED

1,479	1981-82
1,571	2004-05
1,695	1979-80
1,739	1993-94
1,780	1997-98

FEWEST POINTS ALLOWED

1,209	1976-77
1,566	2004-05
1,641	1977-78
1,666	1978-79
1,671	1981-82

HIGHEST SCORING AVERAGE

84.3	1990-91
79.7	2013-14
79.6	1978-79
78.7	1992-93
77.3	1991-92
75.9	1988-89

LOWEST SCORING AVERAGE

58.2	2004-05
59.2	1981-82
63.2	2003-04
63.6	1998-99
64.4	1993-94

MOST FG MADE

964	1991-92
938	2011-12
936	2013-14
924	2016-17
902	1977-78
893	1990-91
880	2014-15
873	2010-11
854	1989-90
853	2017-18
828	1992-93

MOST FG ATTEMPTED

2,306	2016-17
2,230	1977-78
2,193	2013-14
2,186	1978-79
2,136	2014-15
2,128	2011-12
2,120	1991-92
2,087	2017-18
2,064	2010-11
2,011	2006-07
2,007	2012-13

FEWEST FG MADE

556	2004-05
577	1981-82
671	1982-83
676	2003-04
678	1979-80

FEWEST FG ATTEMPTED

1,439	1981-82
1,541	2004-05
1,612	1982-83
1,618	1996-97
1,646	1997-98

HIGHEST FIELD GOAL PERCENTAGE

471 (893-1896)	1990-91
459 (806-1757)	1985-86
455 (964-2120)	1991-92
451 (825-1828)	1987-88
444 (733-1648)	1984-85



RECORDS		
OWEST FIELD GOAL PERCENTAGE	356 2004-05	MOST STEALS
61 2004-05 32 2012-13	MOST FREE THROWS ATTEMPTED	456 2007-08 434 2008-09
2 1993-94	808 2016-17	406 2010-11
5 1997-98	751 2013-14	389 2011-12
2 2005-06	730 2009-10	382 2006-07
1979-80	725 1991-92	362 2017-18
	715 1982-83	351 2009-10
OST 3-POINT FG MADE	702 2017-18	348 1991-92
2 2014-15	697 1999-00	
5 2016-17	687 2007-08	MOST FOULS
3 2015-16	FEWERT FREE TURNWR ATTEMPTER	784 2016-17
2013-14 2007-08	FEWEST FREE THROWS ATTEMPTED	711 2013-14 651 2017-18
7 2006-07	479 1981-82 490 1987-88	642 2015-16
2 2010-11	499 2004-05	641 1991-92
2011-12	527 1993-94	630 2012-13
7 2012-13	534 1985-86	609 2011-12
3 2017-18		609 2008-09
1 1999-00	HIGHEST FREE THROW PERCENTAGE	591 2000-01
	.743 (475-639) 2015-16	— 593 2014-15
WEST 3-POINT FG MADE	735 (421-573) 2006-07	589 2006-07
1986-87	.729 (452-620) 1989-90	EEWECT EATH C
1993-94	.729 (480-658) 2014-15	FEWEST FOULS
1995-96 2000-01	.726 (526-725) 1991-92	400 1996-97 435 2004-05
2001-02	.713 (356-499) 2004-05 .711 (519-730) 2009-10	435 2004-05 445 1995-96
2001 02	.711 (519-730) 2009-10	458 1981-82
OST 3-POINT FG ATTEMPTED	I OWEST EDEE TUDOW DEDCENTAGE	468 1998-99
1 2014-15	LOWEST FREE THROW PERCENTAGE .616 (498-808) 2016-17	<u> </u>
2 2016-17	.619 (357-577) 1983-84	MOST GAMES PLAYED
9 2015-16	.624 (339-543) 1979-80	37 2016-17
5 2013-14	.626 (330-527) 1993-94	35 2011-12
3 2007-08	.636 (443-697) 1999-00	35 2010-11
3 2012-13	.639 (359-562) 2012-13	34 2014-15
2 2006-07	.648 (407-628) 2001-02	34 2017-18
8 2010-11 6 2011-12	.648 (455-702) 2017-18	33 2015-16 33 2009-10
7 2017-18		33 2006-07
7 2008-09	MOST REBOUNDS	— 33 1991-92
. 2000 00	1,581 1976-77	32 2008-09
EWEST 3-POINT FG ATTEMPTED	1,494 2016-17	32 2007-08
1986-87	1,475 1977-78 1,431 2014-15	32 2013-14
6 1995-96	1,409 2013-14	31 2002-03
1 1993-94	1,375 2011-12	31 1999-00
5 1992-93	1,369 2010-11	
9 2001-02	1,355 2009-10	MOST WINS
	1,343 2017-18	26 2011-12
IGHEST 3-POINT FG PERCENTAGE	1,339 1991-92	24 2010-11
31 (109-286) 1988-89		23 2009-10 23 1977-78 (DIII)
9 (125-339) 1998-99	HIGHEST REBOUNDING AVERAGE	— 22 2016-17
37 (106-289) 1987-88	60.6 1978-79	22 2008-09
32 (102-282) 1990-91 31 (119-330) 1996-97	58.5 1976-77	22 2007-08
1 (119-330) 1996-97	54.6 1977-78 45.4 1096-97	21 2006-07
OWEST 3-POINT FG PERCENTAGE	45.4 1986-87 44.0 2013-14	20 2015-16
7 1993-94	43.8 1992-93	20 2002-03
7 1993-94 5 1986-87		20 1991-92 20 2013-14
8 2009-10	MOST ASSISTS	20 2013-14 20 2017-18
9 1995-96	556 2011-12	
3 2001-02	529 1990-91	FEWEST WINS
	521 1989-90	2 1975-76
OST FREE THROWS MADE	514 1991-92	2 1973-70
6 1991-92	510 2010-11	6 1974-75
9 2009-10	487 2009-10 467 1097-99	8 1980-81
3 2013-14	467 1987-88	9 1981-82
3 2016-17	MOST DI OCUEN SUOTS	9 1983-84
0 2014-15 5 2015-16	MOST BLOCKED SHOTS	
1 1990-91	132 2017-18 129 2011-12	MOST LOSSES
9 2008-09	129 2011-12	24 1975-76
6 2000-01	125 2016-17	19 1983-84
6 1982-83	124 1986-87	19 1982-83 10 1080-81
	123 2002-03	19 1980-81 17 1997-98
		17 1997-90
EWEST FREE THROWS MADE	117 2013-14	17 1980-00
	117 2013-14 115 1987-88	17 1989-90
EWEST FREE THROWS MADE 25 1981-82 30 1993-94	117 2013-14	17 1989-90 FEWEST LOSSES



8	1976-77
8	1978-79
9	2011-12
10	2007-08
10	2008-09
11	2010-11
11	1992-93
11	2002-03

HIGHEST WINNING PERCENTAGE

.852 (23-4)	1977-78 (DIII)	
.743 (26-9)	2011-12	
.697 (23-10)	2009-10	
.688 (22-10)	2008-09	
.688 (22-10)	2007-08	
.686 (24-11)	2010-11	
.645 (20-11)	2002-03	

INDIVIDUAL GAME RECORDS

MOST POINTS SCORED

43	Marielle Walker vs. Iona (12/20/87)
41	Kisha Ford vs. East Tenn. St (2/9/94)
40	Niesha Butler vs. Florida State (1/2/99)
37	Tyaunna Marshall vs. Miami (2/24/13)
36	Stephanie Higgs vs. Northwestern (12/18/06)
36	Dolores Bootz vs. Coastal Carolina (2/22/88)
35	5 times

MOST FIELD GOALS MADE MOST REBOUNDS

18	Tyaunna Marshall vs. Miami (2/24/13)
17	Marielle Walker vs. Iona (12/20/87)
16	Kisha Ford vs. ETSU (2/9/94)
15	Fallon Stokes vs. Maryland (2/14/02)
15	Dolores Bootz vs. Coastal Car. (2/22/88)
15	Dolores Bootz vs. Maryland (1/3/88)
15	Dolores Bootz vs. Fordham (12/6/87)

MOST FIELD GOALS ATTEMPTED

32	Ida Neal vs. Tennessee (2/15/89)
30	Kaela Davis vs. Pitt (1/18/15)
30	Tyaunna Marshall vs. Miami (2/24/13)
30	Marielle Walker vs. Iona (12/20/87)
30	Jennifer Hendershott vs. UNCA (1/20/79)
29	Kaela Davis vs. Virginia (1/25/15)
28	Kaela Davis vs. LA Tech (12/30/14)
28	Niesha Butler vs. North Carolina (2/27/99)
28	Kisha Ford vs. ETSU (2/9/94)

MOST 3-POINT FIELD GOALS MADE 8 Nine Times

8	Sydney Wallace vs. Baylor (3/24/12)
8	Danielle Donehew vs. UNC (1/13/00)
8	Danielle Donehew vs. Samford (11/27/98)
7	Kaela Davis vs. Alabama A&M (12/7/13)
7	Chioma Nnamaka vs. Virginia Tech (2/29/08)
7	Megan Isom vs. Fordham (12/21/02)
7	Danielle Donehew vs. Monmouth (12/19/99)
7	Danielle Donehew vs. FSU (1/31/99)
7	Danielle Donehew vs. UNC (1/24/99)
7	Danielle Donehew vs. Charleston So. (11/28/97)

MOST 3-POINT FIELD GOALS ATTEMPTED

MOSI	3-FUINT FILLD GUALS ATTE
20	Karen Lounsbury vs. Pacific (12/9/89)
17	Megan Isom vs. Clemson (1/23/03)
16	Alex Montgomery vs. UNC (1/6/10)
16	Danielle Donehew vs. Monmouth (12/19/99
15	Sydney Wallace at Virginia (2/3/13)
15	Alex Montgomery vs. Miami (1/27/10)
14	Seven Times

HIGHEST 3-POINT FIELD GOAL PERCENTAGE

field goals)
Chioma Nnamaka vs. FSU (1/6/05)
Metra Walthour vs. Missouri (11/27/10)
Alex Montgomery at Wash. (12/23/10)
Frida Fogdemark vs. BC (2/19/12)

MOST FREE THROWS MADE

	THEE THRONG MADE	
17	Milli Martinez vs. Clemson (1/26/02)	
17	Joyce Pierce vs. Hawaii (3/28/92)	
15	Ida Neal vs. North Carolina (1/29/89)	
14	Jaime Kruppa vs. Hofstra (11/27/99)	
14	Niesha Butler vs. Florida State (1/2/99)	
14	Joyce Pierce vs. Duke (1/29/95)	

MOST FREE THROWS ATTEMPTED

MIOSII	NEE HINOWS ALLEWE TED
20	Niesha Butler vs. North Carolina (12/3/98)
20	Joyce Pierce vs. Clemson (1/26/93)
19	Milli Martinez vs. Clemson (1/26/02)
19	Ida Neal vs. North Carolina (1/29/89)
17	Jaime Kruppa vs. Hofstra (11/27/99)
17	Niesha Butler vs. Florida State (1/2/99)
17	Joyce Pierce vs. Hawaii (3/28/92)
17	LeeAnn Woodhull vs. Valdosta (2/21/81)

BEST FREE THROW PERCENTAGE

1.000 (17-17) Joyce Pierce vs. Hawaii (3/28/92)
1.000 (11-11) Aaliyah Whiteside vs. High Point (11/27/15)
1.000 (11-11) Irene Gari vs. Southeastern Louisiana (11/18/15)
1.000 (11-11) Stephanie Higgs vs. Clemson (1/7/07)
1.000 (10-10) Brittany Jackson vs. NC State (1/27/13)
1.000 (10-10) Brigitte Ardossi vs. UNC (2/26/10)
1.000 (10-10) Mallorie Winn vs. Maryland (1/18/04)
1.000 (10-10) Alex Stewart vs. St. John's (12/30/02)
1.000 (10-10) Betsy Foy vs. NC State (2/1/98)

	HEDOOHDO	
29	Bonnie Tate vs. Georgia Baptist (11/30/76)	
23	Dolores Bootz vs. Fordham (12/6/87)	
21	Kisha Ford vs. Mercer (11/26/96)	
21	LeeAnn Woodhull vs. Wake Forest (2/10/81)	
20	Dolores Bootz vs. Auburn-Mont. (12/30/86)	

MOST ASSISTS

		7001010
Tiffany Martin vs. Alaska Anch. (12/20/94Carmen Davis vs. Maryland (1/18/90)	17	Nina Bärlin vs. Virginia (1/10/02)
15 Carmen Davis vs. Maryland (1/18/90)	16	Anita Malone vs. North Carolina (2/22/86)
, ,	15	Tiffany Martin vs. Alaska Anch. (12/20/94)
14 Tiffany Martin vs. Maryland (1/5/95)	15	Carmen Davis vs. Maryland (1/18/90)
	14	Tiffany Martin vs. Maryland (1/5/95)

MOST STEALS

14	Jill Ingram vs. Virginia Tech (2/29/08)
11	Jacqua Williams vs. North Carolina (1/5/08
11	Bonnie Tate vs. Spelman (2/15/77)
10	Dawnn Maye vs. Marquette (11/18/12)
9	Tiffany Martin vs. W. Carolina (12/28/95)
0	All To

MOST BLOCKED SHOTS

9	Allison Echols vs. ETSU (11/24/90)
9	Allison Echols vs. Clemson (1/18/89)
8	Dolores Bootz vs. Southern (12/14/87)
7	Dolores Bootz vs. Maryland (1/14/85)
7	Kasha Terry vs. Duke (1/18/04)

30+ POINT GAMES

	INI UAIVIES
43	Marielle Walker vs. Iona, 12/20/87
41	Kisha Ford vs. E. Tennessee State, 2/9/94
40	Niesha Butler vs. Florida State, 1/2/99
37	Tyaunna Marshall vs. Miami, 2/24/13
36	Stephanie Higgs vs. Northwestern, 12/18/06
36	Dolores Bootz vs. Coastal Car., 2/22/88
35	Kaela Davis vs. LA Tech (12/30/14)
35	
	Kisha Ford vs. Manhattan, 12/30/96
35	Carla Munnion vs. Chattanooga, 12/13/95
35	Joyce Pierce vs. Mercer, 2/19/91
35	Ida Neal vs. Tennessee, 2/15/89
34	Fallon Stokes vs. North Carolina, 1/2/03
34	Kenya Williams vs. Davidson, 11/21/98
34	Carla Munnion vs. Manhattan, 12/3/95
34	Karen Lounsbury vs. Chattanooga, 12/31/89
34	Karen Lounsbury vs. Mercer, 1/25/89
34	Karen Lounsbury vs. Maine, 12/18/88
34	Marielle Walker vs. NC State, 1/9/88
33	Kaela Davis vs. Alabama State, 12/17/14
33	Sonja Mallory vs. Miami (Ohio), 11/30/02
33	Sonja Mallory vs. Morris Brown, 2/23/02
33	Kisha Ford vs. Georgia State, 2/13/95
33	Karen Lounsbury vs. Tenn. St., 11/24/89
32	Tyaunna Marshall vs. UNC, 2/6/14
32	Sydney Wallace vs. Baylor, 3/24/12
32	Fallon Stokes vs. Clemson, 2/14/02
32	Kisha Ford vs. Duke. 1/27/97
32	Kisha Ford vs. New Hampshire, 12/2/95
32	Dolores Bootz vs. North Carolina. 1/17/88
32	Dolores Bootz vs. Fordham, 12/6/87
32	LeeAnn Woodhull vs. North Carolina, 3/4/83
32	LeeAnn Woodhull vs. Georgia, 1/16/80
31	Aaliyah Whiteside at Clemson, 1/24/16)
31	Aaliyah Whiteside at NC State, 1/7/16)
31	Kaela Davis vs. Virginia, 1/25/15
31	Kaela Davis vs. Pitt, 1/18/15
31	Kaela Davis vs. Clemson, 1/30/14
31	Kisha Ford vs. Wake Forest, 2/16/97
31	Joyce Pierce vs. Hawaii, 3/28/92
31	Dolores Bootz vs. Iona, 12/20/87
31	Ida Neal vs. Duke, 1/30/87
30	Tyaunna Marshall vs. Virginia Tech, 1/23/14
30	Chioma Nnamaka vs. Florida State, 1/6/05
30	Stephanie Higgs vs. Samford, 12/21/04
30	Carla Munnion vs. Mercer, 2/22/95
30	Joyce Pierce vs. Clemson, 1/26/93
30	Joyce Pierce vs. Duke, 1/29/93
30	Karen Lounsbury vs. NC State, 2/18/89
30	Ida Neal vs. North Carolina, 1/31/89
30	Karen Lounsbury vs. Virginia, 1/21/89
30	Dolores Bootz vs. Maryland, 1/3/88
30	Hea Ju Moon vs. UAB, 11/27/87
30	Dolores Bootz vs. Marshall, 1/4/86
30	Kristy Sampson vs. Atl. Christian, 2/21/76
20 0018	IT OO DEDOUND CAMES

20-POINT. 20-REBOUND GAMES

20-PUINI, 20	-NEDUUND UANES
Kisha Ford	21 pts., 21 reb.
	vs. Mercer (11/26/96)
Dolores Bootz	32 pts., 23 reb.
	vs. Fordham (12/6/87)
Dolores Bootz	27 pts., 20 reb.
	vs. Auburn-Mont. (12/30/86)
LeeAnn Woodhull	23 pts., 21 reb.
	vs. Wake Forest (2/10/81)

TRIPLE-DOUBLES

Milli Martinez	12 pts., 10 reb., 10 ast.
	vs. Morris Brown, 2/23/02
Alex Stewart	11 pts., 10 reb., 11 ast.
	vs. Charleston So., 1/30/01
Kisha Ford	33 pts., 13 reb., 10 ast.
	vs Georgia St. 2/13/95



INDIVIDUAL SEASON RECORDS

	MOST	POINTS	SCORED
--	------	---------------	---------------

652	Kaela Davis (2014-15)
644	Aaliyah Whiteside (2015-16)
609	Tyaunna Marshall (2013-14)
596	Joyce Pierce (1991-92)
594	Kaela Davis (2013-14)
556	Dolores Bootz (1987-88)
549	Kisha Ford (1996-97)
542	Tyaunna Marshall (2012-13)
539	Karen Lounsbury (1988-89)

HIGHEST SCORING AVERAGE

	71 OOOIIIIIG ATEIMO
20.6	Dolores Bootz (1987-88)
20.3	Kisha Ford (1995-96)
19.6	Tyaunna Marshall (2013-14)
19.5	Aaliyah Whiteside (2015-16)
19.3	Karen Lounsbury (1988-89)
19.3	Joyce Pierce (1988-89)
19.3	Niesha Butler (1998-99)

MOST FIELD GOALS MADE

INIUSI	I ILLD GOALS MADE
244	Tyaunna Marshall (2013-14)
238	Dolores Bootz (1987-88)
235	Kaela Davis (2014-15)
228	Tyaunna Marshall (2012-13)
221	Kisha Ford (1996-97)
218	Joyce Pierce (1991-92)
212	Dolores Bootz (1987-88)
205	Tyaunna Marshall (2011-12)
201	Tyaunna Marshall (2010-11)

MOST FIELD GOALS ATTEMPTED

645	Kaela Davis (2014-15)
513	Tyaunna Marshall (2013-14)
513	Kaela Davis (2013-14)
509	Aaliyah Whiteside (2015-16)
507	Tyaunna Marshall (2012-13)
468	Fallon Stokes (2002-03)
464	Fallon Stokes (2003-04)
460	Tyaunna Marshall (2011-12)

HIGHEST FIELD GOAL PERCENTAGE

.610 (180-295)	Dolores Bootz (1985-86)
.609 (238-391)	Dolores Bootz (1987-88)
.605 (101-167)	LeeAnn Woodhull (1980-81)
.596 (130-218)	Roddreka Rogers (2014-15)
.585 (100-171)	Dolores Bootz (1984-85)
.568 (166-292)	Kenya Williams (1998-99)

MOST THREE-POINT FIELD GOALS MADE

86	Danielle Donehew (1998-99)
85	Kaela Davis (2013-14)
81	Chioma Nnamaka (2006-07)
79	Francesca Pan (2017-18)
74	Alex Montgomery (2010-11)
73	Danielle Donehew (1999-00)
72	Alex Montgomery (2008-09)

MOST 3-POINT FIELD GOALS ATTEMPTED

<u> 151 3-PUINT FIELD GUALS ATTEMPTE</u>
Kaela Davis (2013-14)
Francesca Pan (2017-18)
Kaela Davis (2014-15)
Chioma Nnamaka (2006-07)
Danielle Donehew (1999-00)
Danielle Donehew (1998-99)
Alex Montgomery (2010-11)

HIGHEST 3-POINT FIELD GOAL PERCENTAGE

		-
.460 (23-50)	Devony Caldwell (1991-92)	
.433 (13-30)	Sheila Wagner (1989-90)	
.432 (48-111)	Danielle Donehew (1996-97)	
.412 (14-34)	Stephanie Higgs (2003-04)	
.401 (71-177)	Karen Lounsbury (1988-89)	
.401 (86-210)	Danielle Donehew (1998-99)	

MOST FREE THROWS MADE

IVIUSI	I NEE IIINUWS WADE	
216	Aaliyah Whiteside (2015-16)	
155	Joyce Pierce (1991-92)	
146	Stephanie Higgs (2006-07)	
145	Ida Neal (1988-89)	
139	Aaliyah Whiteside (2014-15)	
138	Joyce Pierce (1992-93)	
137	Joyce Pierce (1990-91)	

MOST FREE THROWS ATTEMPTED

253 Aaliyah Whiteside (2015	-16)
196 Sonja Mallory (2002-03	3)
191 Joyce Pierce (1991-92))
191 Niesha Butler (1998-99)
190 Ida Neal (1988-89)	
183 Stephanie Higgs (2006-	07)

BEST FREE THROW PERCENTAGE

DEG! !!!EE !	IIIIOII I LIIOLIIIAG
.864 (76-88)	Betsy Foy (1997-98)
.858 (91-106)	Karen Lounsbury (1989-90
.854 (216-253)	Aaliyah Whiteside (2015-16
.851 (103-121)	Alex Stewart (2002-03)
.841 (138-164)	Joyce Pierce (1992-93)
.836 (56-67)	Janie Mitchell (2005-06)

MOST REBOUNDS

420	Bonnie Tate (1976-77)
335	Roddreka Rogers (2014-15)
333	Bonnie Tate (1977-78)
310	Dolores Bootz (1986-87)
300	Alex Montgomery (2010-11)
298	Joyce Pierce (1991-92)

HIGHEST REBOUNDING AVERAGE

	HEDOOHDIII AMELIMAE
16.2	Bonnie Tate (1976-77)
13.9	Bonnie Tate (1977-78)
11.6	Dolores Bootz (1985-86)
11.5	Dolores Bootz (1985-86)
11.4	Bonnie Tate (1978-79)

MOST ASSISTS

220	Tiffany Martin (1995)	
199	Ida Neal (1988-89)	
173	Carmen Davis (1989-90)	
172	Alex Stewart (2002-03)	
165	Alex Stewart (2003-04)	

HIGHEST ASSIST AVERAGE

AUDIOI AVEIIA
Nina Bärlin (2001-02)
Tiffany Martin (1994-95)
Ida Neal (1988-89)
Carmen Davis (1989-90)
Alex Stewart (2003-04)

MOST STEALS

	· · - · · · ·
118	Jacqua Williams (2007-08)
109	Jacqua Williams (2008-09)
101	Jill Ingram (2007-08)
95	Jacqua Williams (2006-07)
92	Kisha Ford (1993-94)
92	Imani Tilford (2016-17)

MOST BLOCKED SHOTS

MOSI	PLUCKED 2U012	
80	Dolores Bootz (1987-88)	
70	Kasha Terry (2003-04)	
68	Dolores Bootz (1985-86)	
65	Joannah Kauffman (1997-98)	
58	Sonja Mallory (2001-02)	

MOST GAMES PLAYED

37	Six players (2016-17)	
35	Four players (2011-12)	
35	Four players (2010-11)	
34	Seven players (2010-11, 2014-15)	
34	Five players (2017-18)	
33	Four players (2015-16)	
33	Five players (2006-07)	
33	Six players (1991-92)	

MOST DOUBLE-DOUBLES

17	Dolores Bootz (1986-87)
17	Dolores Bootz (1985-86)
14	Joyce Pierce (1991-92)
12	Roddreka Rogers (2014-15)
12	Dolores Bootz (1987-88)
12	LeeAnn Woodhull (1979-80)
12	Joyce Pierce (1990-91)
12	Alex Montgomery (2010-11)

OPPONENT GAME RECORDS

MOST POINTS IN A HALF

65	by Valdsta State (12/10/7
60	by Georgia (12/13/94)
58	by Florida State (2/5/01)
58	by Maryland (2/6/89)
58	by Tennessee (2/2/87)

MOST FIELD GOALS MADE IN A HALF

	TIEED GOMEO IIIMD
29	by Valdosta State (12/10/79
26	by Clemson (2/11/85)
24	by NC State (1/28/99)
24	by Duke (2/27/98)
24	by Georgia (12/13/94)
24	by Maryland (3/5/88)

MOST FIELD GOALS ATTEMPTED IN A HALF

62	by Richmond (11/26/88)
54	by UAB (11/27/87)
54	by NC State (2/13/84)
53	by Albany State (1/28/81)
53	by Valdosta State (12/10/79

HIGHEST FIELD GOAL PERCENTAGE IN A HALF

.778 (17-22)	by Vanderbilt (1/9/82)
.762 (16-21)	by North Carolina (12/22/05)
.758 (22-29)	by Maryland (12/15/82)
.731 (19-26)	by Clemson (2/22/98)
.731 (19-26)	by Duke (1/27/97)

MOST 3-POINT FIELD GOALS MADE IN A HALF

9	by North Carolina (2/16/17)
8	by Duke (1/27/97)
8	by Duke (1/27/05)
8	by NC State (1/26/14)
8	by Princeton (11/19/17)
7	by Green Bay (11/28/14)
7	by Villanova (11/29/14)
7	by Villanova (11/29/14)
7	by Miami (2/21/10)
7	by Iowa State (3/22/08)
7	by Miami (1/13/08)
7	by Charleston Southern (1/30/01)
7	by Virginia (1/30/98)
7	by Duke (2/7/04)
7	by North Carolina (1/13/13)

MOST 3-POINT FIELD GOALS ATTEMPTED IN A HALF

23	by Syracuse (1/15/17)
23	by Villanova (11/29/14)
19	by Villanova (11/29/14)
19	by Virginia (1/21/89)
18	by Syracuse (1/15/17)
18	by UAB (11/27/87)
18	by Lipscomb (12/29/14)
18	by Syracuse (2/8/15)
17	by Princeton (12/29/16)
17	by St. Francis Brooklyn (12/20/14)
17	by Alabama State (11/11/11)
17	by Charlotte (11/15/02)
17	by Charleston Southern (11/28/97)
17	by Alabama (12/29/92)

MOST FREE THROWS MADE IN A HALF

by Washington (12/21/12)

28	by Duke (1/26/91)
23	by Maryland (1/26/06)
23	by Georgia (12/27/01)



22	by Tennessee (2/2/87)
22	by Syracuse (1/4/18)
21	by Davidson (12/3/97)
21	by Georgia (12/15/93)
21	by FIU (12/30/12)

MOST FREE THROWS ATTEMPTED IN A HALF

36	by Duke (1/26/91)
30	by Maryland (1/26/06)
28	by Georgia State (11/23/99)
28	by Georgia (12/15/93)
28	by Campbell (12/20/90)

MOST POINTS SCORED

113	by Georgia (12/13/94)
113	by Valdosta State (12/10/79)
111	by Morris Brown (1/23/93)
107	by Virginia (1/23/93)
106	by Maryland (2/6/89)

MOST FIELD GOALS MADE

47	by Valdosta State (12/10/79)
46	by Maryland (3/5/88)
46	by North Carolina (1/6/83)
45	by Maryland (2/6/89)
43	by Georgia (12/13/94)
43	by NC State (2/7/86)

MOST FIELD GOALS ATTEMPTED

98	by Richmond (11/26/88)
96	by Valdosta State (12/10/79)
95	by Albany State (1/3/80)
94	by Albany State (1/14/81)
93	by Virginia (11/24/85)

HIGHEST FIELD GOAL PERCENTAGE

.660 (33-50)	by Duke (1/27/97)
.638 (37-58)	by Miami (3/2/17)
.638 (37-58)	by Miami (3/2/17)
.636 (42-66)	by Virginia (1/23/93)
.630 (46-73)	by Maryland (3/5/88)
.626 (42-67)	by Maryland (12/15/82)
.626 (42-67)	by NC State (2/8/80)

MOST 3-POINT FIELD GOALS MADE

14	by North Carolina (2/16/17)
14	by Villanova (11/29/14)
14	by North Carolina (2/16/17)
13	by Duke (1/17/05)
12	by NC State (2/12/15)
12	by Princeton (12/21/03)
12	by Alabama (12/29/92)
11	by Notre Dame (12/30/15)
11	by Pltt (1/18/15)
11	by Virginia (2/11/02)
11	by Charleston Southern (1/30/01)
11	by Charleston Southern (11/28/97)

MOST 3-POINT FIELD GOALS ATTEMPTED

MUJI	3-I OHIT TILLD GOALS ATTEMIT
42	by Villanova (11/29/14)
41	by Syracuse (1/15/17)
33	by Lipscomb (12/29/14)
32	by Alabama State (11/13/16)
32	by Syracuse (2/7/16)
32	by Charleston Southern (11/28/97)
32	by Washington (12/21/12)
31	by Elon (11/26/99)
30	by Green Bay (11/26/11)
30	by Charlotte (11/15/02)
30	by Southern Mississippi (3/16/00)
30	by Chattanooga (12/16/98)

HIGHEST 3-POINT FIELD GOAL PERCENTAGE

IIIUIILJI	3-FUINT FILLD GUAL FENC
.875 (7-8)	by Fordham (12/6/87)
.833 (10-12)	by Florida State (12/5/01)
.800 (4-5)	by Florida State (1/18/93)
.800 (4-5)	by Wake Forest (1/8/89)
.714 (10-14)	by Duke (1/7/99)
.714 (5-7)	by Florida State (1/31/96)

MOST FREE THROWS MADE

36	by Maryland (1/20/08)
36	by Duke (1/26/91)
35	by Virginia (3/2/08)
35	by Maryland (1/19/14)
33	by Florida State (1/31/96
33	by Maryland (1/26/06)

INIOSI	LUEE ILUNOMO HI
51	by Florida State (1/31/96)
46	by Virginia (3/2/08)
46	by Duke (1/26/91)
44	by Maryland (1/20/08)
44	by Georgia (12/27/01)

HIGHEST FREE THROW PERCENTAGE

1.000 (19-19)	by NC State (1/3/85)
1.000 (11-11)	by Duke (2/18/95)
1.000 (10-10)	by Elon (11/26/99)
1.000 (8-8)	by Pittsburgh (2/19/17)
1.000 (8-8)	by Boston College (1/25/07)
1.000 (8-8)	by Pittsburgh (2/19/17)
1.000 (6-6)	by Virginia Tech (3/22/03)

MOST REBOUNDS

ILEDUCITED	
by Richmond (11/26/88)	
by Georgia (11/25/80)	
by Tennessee (11/17/13)	
by Albany State (1/14/81)	
by Valdosta State (12/10/79)	
	by Richmond (11/26/88) by Georgia (11/25/80) by Tennessee (11/17/13) by Albany State (1/14/81)

MOST ASSISTS

33	by Virginia (1/10/01)
33	by NC State (2/7/86)
32	by NC State (1/4/91)
32	by NC State (1/7/89)
31	by Virginia (1/23/91)

MACT DI ACVED CHATC

INIO2I	DEGRED SUGIS	
15	by Tulsa (12/12/04)	
15	by Virginia (1/20/96)	
14	by Virginia (1/14/99)	
13	by Duke (1/17/05)	
13	by Duke (3/7/14)	
13	by Virginia (1/28/18)	
12	by North Carolina (1/13/13)	
12	by North Carolina (3/5/15)	
11	by Alabama State (12/17/14)	
11	by Pitt (1/18/15)	
11	by Duke (2/26/15)	

MOST STEALS

MOSI	JILALO	
29	by Mercer (1/7/80)	
26	by Valdosta State (12/10/79)	
25	by Georgia (12/4/82)	
25	by Clemson (1/31/80)	
22	by Syracuse (2/7/16)	
22	by North Carolina (2/27/85)	
22	by Virginia (2/16/85)	
	29 26 25 25 25 22 22	26 by Valdosta State (12/10/79) 25 by Georgia (12/4/82) 25 by Clemson (1/31/80) 22 by Syracuse (2/7/16) 22 by North Carolina (2/27/85)

MUSI	IURNOVEKS
43	by East Tennessee State (2/9/94)
42	by Georgia State (12/14/93)
40	by Utah State (12/15/86)
39	by Kennesaw State (11/19/08)
39	by Covenent (12/1/81)
37	by Virginia Tech (2/29/08)
37	by Furman (1/14/80)
37	by Marquette (11/18/12)

OPPONENT 100+ POINT GAMES

113	by Georgia (12/13/94)
113	by Valdosta State (12/10/79)
107	by Virginia (1/23/93)
106	by Maryland (2/6/89)
103	by Virginia (3/2/08)
103	by Alabama (12/29/92)
103	by Clemson (1/31/80)
102	by Maryland (3/5/88)

100	by Duke (2/27/98)
100	by NC State (1/7/89)
100	by Tennessee (2/2/87)
100	by Georgia (11/29/84)

OPPONENT SEASON RECORDS

MOST	POINTS SCORED	
2,429	2016-17 (37 games)	
2,297	1991-92 (33 games)	
2,295	2013-14 (32 games)	
2,276	2014-15 (34 games)	
2,267	1989-90 (30 games)	
2,221	1988-89 (28 games)	

1990-91 (28 games)

MACCE FIFT D COALC MADE

MO21	FIELD GUALS	MADE
870	1982-83	
866	1988-89	
865	2016-17	
864	1987-88	
860	1985-86	
854	1991-92	

MOST SIELD COALS ATTEMPTED

INIOSI	FIELD UUA	LO ALTEINIPTED	
2,198	2016-17		
2,062	1991-92		
2,061	2015-14		
2,018	1988-89		
1,998	2011-12		
1,969	1982-83		
1,963	2013-14		

HIGHEST FIELD GOAL PERCENTAGE

.460 (860-1869)	1985-86
.456 (852-1870)	1979-80
.452 (853-1889)	1989-90
.448 (705-1575)	1981-82
.442 (870-1969)	1982-83

MOST THREE-POINTERS MADE

222	2014-15	
209	2016-17	
169	2015-16	
154	2010-11	
153	2002-03	
151	2003-04	
151	2017-18	
149	2000-01	
144	2009-10	
144	2001-02	

MOST THREE-POINTERS ATTEMPTED

INIOSI	I HINEE-PUNITER	10
684	2016-17	
664	2014-15	
575	2015-16	
508	2010-11	
507	2009-10	
501	2017-18	
499	1999-00	
489	2011-12	
487	2013-14	
469	2006-07	
458	2007-08	

HIGHEST 3-POINT FIELD GOAL PERCENTAGE

405 (62-153)	1987-88
380 (82-216)	1989-90
368 (153-416)	2002-02
353 (149-422)	2000-01
347 (151-435)	2003-04

MOST FREE THROWS MADE

548	2013-14	
492	1991-92	
490	2016-17	
479	1989-90	
450	2012-13	
448	1000-01	

MOST FREE THROWS ATTEMPTED

801 2013-14 731 1991-92 710 1989-90 701 2012-13 690 1990-91

HIGHEST FREE THROW PERCENTAGE

.713 (490-687) 2016-17 .706 (308-436) 2004-05 .704 (388-551) 2014-15 .697 (397-570) 1983-84 .692 (408-590) 2006-07 .691 (381-551) 2007-08 .699 (407-590) 2008-09 .689 (430-629) 2005-06

MOST REBOUNDS

1,345	2016-17
1,304	1980-81
1,304	1988-89
1,289	1991-92
1,257	1989-90
1,255	2013-14
1,240	2011-12

MOST ASSISTS

521	1989-90
494	1988-89
483	2014-15
477	1991-92
475	1987-88
474	1999-00

MOST BLOCKED SHOTS

178	2016-17
152	2017-18
147	2012-13
146	2010-11
135	2011-12
133	2006-07
133	2014-15
123	2008-09
119	2009-10
112	2015-16
109	1983-84

MOST STEALS

	0.1.1
387	1979-80
334	1984-85
300	1988-89
297	1997-98
292	2012-13
290	2010-11
287	2011-12
287	1991-92



CAREER LEADERS		FREE THROWS ATTEMPTED)		REBOUNDING AVERAGE	
		1. Aaliyah Whiteside (2012-16)	616		1. Bonnie Tate (1977-79)	13.9
POINTS		Tyaunna Marshall (2011-14)	572		2. Dolores Bootz (1985-88)	10.7
	2 120	— 3. LeeAnn Woodhull (1980-83)	550		3. Joyce Pierce (1991-93)	9.2
Tyaunna Marshall (2011-14) Kisha Ford (1994-97)	2,129 1,955	4. Joyce Pierce (1991-93)	537		4. LeeAnn Woodhull (1980-83)	8.3
Karen Lounsbury (1989-92)	1,743	5. Kisha Ford (1993-97)	522		5. Kisha Ford (1994-97)	8.0
, ,		6. Sonja Mallory (2000-03)	483		6. Melinda Ryan (1978-80)	7.6
Dolores Bootz (1985-88)	1,723	7. Zaire O'Neil (2014-18)	478		Cindy Cochran (1982-85)	7.6
Carla Munnion (1995-98) Chioma Nnamaka (2005-08)	1,671 1,593	8. Ida Neal (1986-89)	475		8. Roddreka Rogers (2012-16)	7.5
,		9. Stephanie Higgs (2004-07)	460		9. Teresa Lopez (1979-81)	7.4
Aaliyah Whiteside (2012-16) Alex Montgomery (2008-11)	1,580	10. Sasha Goodlett (2009-12)	425		10. Jan Chandler (1974-76)	7.2
0 , (1,565	11. Jaime Kruppa (1997-2001)	420			
Joyce Pierce (1991-93) . Janie Mitchell (2005-08)	1,557	12. Fallon Stokes (2001-04)	403		ASSISTS	
	1,422				1. Tiffany Martin (1994-97)	EEO
Kate Brandt (1981-84)	1,422	FREE THROW PERCENTAGE			Illiany Martin (1994-97) Ida Neal (1986-89)	559 508
CORING AVERAGE		(Minimum 100 made)			3. Alex Stewart (2000-04)	505
Dolores Bootz (1985-88)	18.9	 Selena Baldwin (1990-93) 	.820	(146-178)	4. Dawnn Maye (2011-14)	412
Kaela Davis (2014-15)	18.9	Aaliyah Whiteside (2012-16)	.815	(502-616)	Tory Ehle (1984-87)	402
Joyce Pierce (1991-93)	18.8	 Karen Lounsbury (1989-92) 	.814	(320-393)	Metra Walthour (2009-12)	389
Kisha Ford (1994- 97)	17.9	Joyce Pierce (1991-93)	.801	(430-537)	Carmen Davis (1990-92)	357
Niesha Butler (1999-02)	16.3	Kaela Davis (2014-15)	.781	(235-301)	8. Jill Ingram (2005-08)	345
Tyaunna Marshall (2011-14)	16.3	6 Alex Stewart (2000-04)	.777	(269-346)	Kisha Ford (1994-97)	335
	14.9	Brigitte Ardossi (2007-10)	.776	(281-362)	10. Nina Bärlin (2000-03)	331
Carla Munnion (1995-98) Karen Lounghung (1989-92)	14.9	8. Devony Caldwell (1990-93)	.775	(238-307)		
Karen Lounsbury (1989-92)		9. Alex Montgomery (2008-11)	.774	(226-292)	HIGHEST ASSIST AVERAGE	
Bonnie Tate (1977-79)	14.5	10. Kim Crawford (1983-86)	.766	(134-175)		E O
LeeAnn Woodhull (1980-83)	13.6			(,	1. Tiffany Martin (1994-97)	5.3
Chioma Nnamaka (2005-08)	13.3	TUDEE DOINT FIELD CO	ALC MAD	-	2. Ida Neal (1986-89)	4.7
Kate Brandt (1981-84)	13.3	THREE-POINT FIELD GOA		<u> </u>	3. Nina Bärlin (1999-03)	4.4
		1. Chioma Nnamaka (2005-08)	269		Carmen Davis (1990-92)	4.4
LD GOALS MADE		Danielle Donehew (1997-00)	241		5. Alex Stewart (2000-04)	4.2
Tyaunna Marshall (2011-14)	878	 3. Alex Montgomery (2008-11) 	237		Tory Ehle (1984-87)	3.7
Kisha Ford (1994-97)	780	Karen Lounsbury (1989-92)	205		Anita Malone (1982-86)	3.6
Dolores Bootz (1985-88)	730	Antonia Peresson (2014-18)	203		8. Dawnn Maye (2011-14)	3.3
Karen Lounsbury (1989-92)	609	Carla Munnion (1995-98)	169		Niesha Butler (1998-02)	3.3
, · · · · · · · · · · · · · · · · · · ·	601	Sydney Wallace (2012-15)	167		10. Kisha Ford (1994-97)	3.1
Carla Munnion (1995-98)		8. Kaela Davis (2014-15)	153		, ,	
Kate Brandt (1981-84)	575	9. Francesca Pan (2016-pres.)	142		STEALS	
Janie Mitchell (2005-08)	560	10. Megan Isom (2002-04)	135			
Chioma Nnamaka (2005-08)	558	11. Metra Walthour (2009-12)	125		(Since 1979)	070
Joyce Pierce (1991-93)	553				1. Jacqua Williams (2006-09)	370
Alex Montgomery (2008-11)	551	TUDEE DOINT FIELD CO	ALC ATTE	MADTED	2. Tyaunna Marshall (2011-14)	282
		THREE-POINT FIELD GOA		MPTED	Kisha Ford (1994-97)	278
ELD GOALS ATTEMPTED		1. Chioma Nnamaka (2005-08)	733		Tiffany Martin (1994-97)	278
Tyaunna Marshall (2011-14)	1,902	 2. Alex Montgomery (2008-11) 	686		5. Jill Ingram (2005-08)	272
Kisha Ford (1994-97)	1,740	Danielle Donehew (1997-00)	659		Imani Tilford (2014-18)	267
Carla Munnion (1995-98)	1,451	Antonia Peresson (2014-18)	611		Dawnn Maye (2011-14)	250
Karen Lounsbury (1989-92)	1,438	Karen Lounsbury (1989-92)	550		Alex Montgomery (2008-11)	226
Chioma Nnamaka (2005-08)	1,422	Carla Munnion (1995-98)	540		Kate Brandt (1981-84)	215
,		Sydney Wallace (2012-15)	485		10. Metra Walthour (2009-12)	211
Alex Montgomery (2008-11)	1,395	8. Kaela Davis (2014-15)	481		11. Aimee Weiss (1990-93)	200
Kate Brandt (1981-84)	1,303	9. Francesca Pan (2016-pres.)	442			
Janie Mitchell (2005-08)	1,290	10. Megan Isom (2002-04)	420		DI OCVED CHOTO	
Fallon Stokes (2001-04)	1,275	11. Metra Walthour (2009-12)	392		BLOCKED SHOTS	
Aaliyah Whiteside (2012-16)	1,262	Katarina Vuckovic (2013-17)	392		(Since 1979)	
Stephanie Higgs (2004-07)	1,245	Natallia Vuonovio (2013-17)	JUL		1. Dolores Bootz (1985-88)	245
I B 0041 BEDOF		THREE-POINT PERCENTA	AGE		Kasha Terry (2003-06) Sonia Mallony (2000-03)	195
LD GOAL PERCENTAGE			TUL		Sonja Mallory (2000-03) Iooppoly Kouffman (1005-08)	173
		(Minimum 50 attempts)	450	(40 407)	4. Joannah Kauffman (1995-98)	170
imum 100 made)	.593 (730-123		.458	(49-107)	5. Sasha Goodlett (2009-12)	127
imum 100 made) Dolores Bootz (1985-88)		2. Devony Caldwell (1990-93)	.397	(69-174)	6. Kathy Dorth (1993-97)	98
,			.393	(33-84)	7. Aimee Weiss (1990-93)	93
Dolores Bootz (1985-88)	,				8. Zaire O'Neil (2014-18)	
Dolores Bootz (1985-88) Kenya Williams (1996-99) Roddreka Rogers (2012-16)	.568 (420-73 .562 (381-67	4. Karen Lounsbury (1989-92)	.373	(205-550)		89
Dolores Bootz (1985-88) Kenya Williams (1996-99) Roddreka Rogers (2012-16) LeeAnn Woodhull (1980-83)	.568 (420-73 .562 (381-67) .527 (471-89	4. Karen Lounsbury (1989-92) 5. Irene Gari (2015-16)	.371	(26-70)	9. Allison Echols (1989-92)	85
Dolores Bootz (1985-88) Kenya Williams (1996-99) Roddreka Rogers (2012-16) LeeAnn Woodhull (1980-83) Chelsea Regins (2009-12)	.568 (420-73 .562 (381-67 .527 (471-89 .522 (186-35	4. Karen Lounsbury (1989-92) 5. Irene Gari (2015-16) 6. Chioma Nnamaka (2005-08)	.371 .367	(26-70) (269-733)	 Allison Echols (1989-92) LeeAnn Woodhull (1980-83) 	85 72
Dolores Bootz (1985-88) Kenya Williams (1996-99) Roddreka Rogers (2012-16) LeeAnn Woodhull (1980-83) Chelsea Regins (2009-12) Aimee Weiss (1990-93)	.568 (420-73 .562 (381-67 .527 (471-89 .522 (186-35 .520 (474-91	4. Karen Lounsbury (1989-92) 5. Irene Gari (2015-16) 6. Chioma Nnamaka (2005-08) 7. Selena Baldwin (1990-93)	.371 .367 .367	(26-70) (269-733) (101-275)	9. Allison Echols (1989-92)	85
Dolores Bootz (1985-88) Kenya Williams (1996-99) Roddreka Rogers (2012-16) LeeAnn Woodhull (1980-83) Chelsea Regins (2009-12) Aimee Weiss (1990-93) Theresa Gernatt (1988-91)	.568 (420-73 .562 (381-67 .527 (471-89 .522 (186-35 .520 (474-91 .514 (273-51	4. Karen Lounsbury (1989-92) 5. Irene Gari (2015-16) 6. Chioma Nnamaka (2005-08) 7. Selena Baldwin (1990-93) 8. Danielle Donehew (1997-00)	.371 .367 .367 .366	(26-70) (269-733) (101-275) (241-659)	 Allison Echols (1989-92) LeeAnn Woodhull (1980-83) 	85 72
Dolores Bootz (1985-88) Kenya Williams (1996-99) Roddreka Rogers (2012-16) LeeAnn Woodhull (1980-83) Chelsea Regins (2009-12) Aimee Weiss (1990-93) Theresa Gernatt (1988-91) Joyce Pierce (1991-93)	.568 (420-73 .562 (381-67 .527 (471-89 .522 (186-35 .520 (474-91 .514 (273-51 .500 (553-110	4. Karen Lounsbury (1989-92) 5. Irene Gari (2015-16) 6. Chioma Nnamaka (2005-08) 7. Selena Baldwin (1990-93) 8. Danielle Donehew (1997-00)	.371 .367 .367	(26-70) (269-733) (101-275)	 Allison Echols (1989-92) LeeAnn Woodhull (1980-83) Katarina Vuckovic (2013-17) 	85 72
Dolores Bootz (1985-88) Kenya Williams (1996-99) Roddreka Rogers (2012-16) LeeAnn Woodhull (1980-83) Chelsea Regins (2009-12) Aimee Weiss (1990-93) Theresa Gernatt (1988-91) Joyce Pierce (1991-93) Zaire O'Neil (2014-18)	.568 (420-73 .562 (381-67 .527 (471-88 .522 (186-38 .520 (474-91 .514 (273-51 .500 (553-110 .497 (524-105	4. Karen Lounsbury (1989-92) 5. Irene Gari (2015-16) 6. Chioma Nnamaka (2005-08) 7. Selena Baldwin (1990-93) 8. Danielle Donehew (1997-00) 9. Alex Montgomery (2008-11)	.371 .367 .367 .366	(26-70) (269-733) (101-275) (241-659)	 Allison Echols (1989-92) LeeAnn Woodhull (1980-83) Katarina Vuckovic (2013-17) GAMES PLAYED	85 72 69
Dolores Bootz (1985-88) Kenya Williams (1996-99) Roddreka Rogers (2012-16) LeeAnn Woodhull (1980-83) Chelsea Regins (2009-12) Aimee Weiss (1990-93) Theresa Gernatt (1988-91) Joyce Pierce (1991-93) Zaire O'Neil (2014-18) Mandy Miller (1987-88)	.568 (420-73 .562 (381-67 .527 (471-88 .522 (186-38 .520 (474-91 .514 (273-51 .500 (553-110 .497 (524-108 .489 (108-22	4. Karen Lounsbury (1989-92) 5. Irene Gari (2015-16) 6. Chioma Nnamaka (2005-08) 7. Selena Baldwin (1990-93) 8. Danielle Donehew (1997-00) 9. Alex Montgomery (2008-11) 10. Sydney Wallace (2012-15)	.371 .367 .367 .366 .345	(26-70) (269-733) (101-275) (241-659) (237-686)	 Allison Echols (1989-92) LeeAnn Woodhull (1980-83) Katarina Vuckovic (2013-17) GAMES PLAYED Mo Bennett (2009-12) 	85 72 69
Dolores Bootz (1985-88) Kenya Williams (1996-99) Roddreka Rogers (2012-16) LeeAnn Woodhull (1980-83) Chelsea Regins (2009-12) Aimee Weiss (1990-93) Theresa Gernatt (1988-91) Joyce Pierce (1991-93) Zaire O'Neil (2014-18)	.568 (420-73 .562 (381-67 .527 (471-88 .522 (186-38 .520 (474-91 .514 (273-51 .500 (553-110 .497 (524-105	4. Karen Lounsbury (1989-92) 5. Irene Gari (2015-16) 6. Chioma Nnamaka (2005-08) 7. Selena Baldwin (1990-93) 8. Danielle Donehew (1997-00) 9. Alex Montgomery (2008-11) 10. Sydney Wallace (2012-15)	.371 .367 .367 .366 .345	(26-70) (269-733) (101-275) (241-659) (237-686)	9. Allison Echols (1989-92) 10. LeeAnn Woodhull (1980-83) 11. Katarina Vuckovic (2013-17) GAMES PLAYED 1. Mo Bennett (2009-12) Sasha Goodlett (2009-12)	85 72 69 134 134
Dolores Bootz (1985-88) Kenya Williams (1996-99) Roddreka Rogers (2012-16) LeeAnn Woodhull (1980-83) Chelsea Regins (2009-12) Aimee Weiss (1990-93) Theresa Gernatt (1988-91) Joyce Pierce (1991-93) Zaire O'Neil (2014-18) Mandy Miller (1987-88) Brigitte Ardossi (2007-10)	.568 (420-73 .562 (381-67 .527 (471-88 .522 (186-38 .520 (474-91 .514 (273-51 .500 (553-110 .497 (524-108 .489 (108-22	4. Karen Lounsbury (1989-92) 5. Irene Gari (2015-16) 6. Chioma Nnamaka (2005-08) 7. Selena Baldwin (1990-93) 8. Danielle Donehew (1997-00) 9. Alex Montgomery (2008-11) 10. Sydney Wallace (2012-15)	.371 .367 .367 .366 .345 .344	(26-70) (269-733) (101-275) (241-659) (237-686)	9. Allison Echols (1989-92) 10. LeeAnn Woodhull (1980-83) 11. Katarina Vuckovic (2013-17) GAMES PLAYED 1. Mo Bennett (2009-12) Sasha Goodlett (2009-12) Antonia Peresson (2014-18)	85 72 69 134 134 134
Dolores Bootz (1985-88) Kenya Williams (1996-99) Roddreka Rogers (2012-16) LeeAnn Woodhull (1980-83) Chelsea Regins (2009-12) Aimee Weiss (1990-93) Theresa Gernatt (1988-91) Joyce Pierce (1991-93) Zaire O'Neil (2014-18) Mandy Miller (1987-88) Brigitte Ardossi (2007-10)	.568 (420-73 .562 (381-67 .527 (471-88 .522 (186-38 .520 (474-91 .514 (273-51 .500 (553-110 .497 (524-108 .489 (108-22	4. Karen Lounsbury (1989-92) 5. Irene Gari (2015-16) 6. Chioma Nnamaka (2005-08) 7. Selena Baldwin (1990-93) 8. Danielle Donehew (1997-00) 9. Alex Montgomery (2008-11) 10. Sydney Wallace (2012-15) REBOUNDS 1. Bonnie Tate (1977-79)	.371 .367 .367 .366 .345 .344	(26-70) (269-733) (101-275) (241-659) (237-686)	 Allison Echols (1989-92) LeeAnn Woodhull (1980-83) Katarina Vuckovic (2013-17) GAMES PLAYED Mo Bennett (2009-12) Sasha Goodlett (2009-12) Antonia Peresson (2014-18) Imani Tilford (2014-18) 	85 72 69 134 134 134 132
Dolores Bootz (1985-88) Kenya Williams (1996-99) Roddreka Rogers (2012-16) LeeAnn Woodhull (1980-83) Chelsea Regins (2009-12) Aimee Weiss (1990-93) Theresa Gernatt (1988-91) Joyce Pierce (1991-93) Zaire O'Neil (2014-18) Mandy Miller (1987-88) Brigitte Ardossi (2007-10)	.568 (420-73 .562 (381-67 .527 (471-88 .522 (186-38 .520 (474-91 .514 (273-51 .500 (553-110 .497 (524-108 .489 (108-22 .483 (360-74	4. Karen Lounsbury (1989-92) 5. Irene Gari (2015-16) 6. Chioma Nnamaka (2005-08) 7. Selena Baldwin (1990-93) 8. Danielle Donehew (1997-00) 9. Alex Montgomery (2008-11) 10. Sydney Wallace (2012-15) REBOUNDS 1. Bonnie Tate (1977-79) 2. Dolores Bootz (1985-88)	.371 .367 .367 .366 .345 .344	(26-70) (269-733) (101-275) (241-659) (237-686)	9. Allison Echols (1989-92) 10. LeeAnn Woodhull (1980-83) 11. Katarina Vuckovic (2013-17) GAMES PLAYED 1. Mo Bennett (2009-12) Sasha Goodlett (2009-12) Antonia Peresson (2014-18) 4. Imani Tilford (2014-18) 5. Tyaunna Marshall (2011-14)	85 72 69 134 134 134 132 131
Kenya Williams (1996-99) Roddreka Rogers (2012-16) LeeAnn Woodhull (1980-83) Chelsea Regins (2009-12) Aimee Weiss (1990-93) Theresa Gernatt (1988-91) Joyce Pierce (1991-93) Zaire O'Neil (2014-18) Mandy Miller (1987-88) Brigitte Ardossi (2007-10) EEE THROWS MADE Aaliyah Whiteside (2012-16)	.568 (420-73 .562 (381-67 .527 (471-82 .522 (186-35 .520 (474-91 .514 (273-51 .500 (553-110 .497 (524-105 .489 (108-22 .483 (360-74	4. Karen Lounsbury (1989-92) 5. Irene Gari (2015-16) 6. Chioma Nnamaka (2005-08) 7. Selena Baldwin (1990-93) 8. Danielle Donehew (1997-00) 9. Alex Montgomery (2008-11) 10. Sydney Wallace (2012-15) REBOUNDS 1. Bonnie Tate (1977-79) 2. Dolores Bootz (1985-88) 3. Roddreka Rogers (2012-16)	.371 .367 .367 .366 .345 .344 .344	(26-70) (269-733) (101-275) (241-659) (237-686)	9. Allison Echols (1989-92) 10. LeeAnn Woodhull (1980-83) 11. Katarina Vuckovic (2013-17) GAMES PLAYED 1. Mo Bennett (2009-12)	85 72 69 134 134 134 132 131
Dolores Bootz (1985-88) Kenya Williams (1996-99) Roddreka Rogers (2012-16) LeeAnn Woodhull (1980-83) Chelsea Regins (2009-12) Aimee Weiss (1990-93) Theresa Gernatt (1988-91) Joyce Pierce (1991-93) Zaire O'Neil (2014-18) Mandy Miller (1987-88) Brigitte Ardossi (2007-10) EEE THROWS MADE Aaliyah Whiteside (2012-16) Joyce Pierce (1991-93)	.568 (420-73 .562 (381-67 .527 (471-89 .522 (186-35 .520 (474-91 .514 (273-51 .500 (553-110 .497 (524-105 .489 (108-22 .483 (360-74	4. Karen Lounsbury (1989-92) 5. Irene Gari (2015-16) 6. Chioma Nnamaka (2005-08) 7. Selena Baldwin (1990-93) 8. Danielle Donehew (1997-00) 9. Alex Montgomery (2008-11) 10. Sydney Wallace (2012-15) REBOUNDS 1. Bonnie Tate (1977-79) 2. Dolores Bootz (1985-88) 3. Roddreka Rogers (2012-16) 3. Kisha Ford (1994-97)	.371 .367 .367 .366 .345 .344 .344 .39 .978 .963 .871	(26-70) (269-733) (101-275) (241-659) (237-686)	9. Allison Echols (1989-92) 10. LeeAnn Woodhull (1980-83) 11. Katarina Vuckovic (2013-17) GAMES PLAYED 1. Mo Bennett (2009-12)	85 72 69 134 134 134 132 131 131 130
Dolores Bootz (1985-88) Kenya Williams (1996-99) Roddreka Rogers (2012-16) LeeAnn Woodhull (1980-83) Chelsea Regins (2009-12) Aimee Weiss (1990-93) Theresa Gernatt (1988-91) Joyce Pierce (1991-93) Zaire O'Neil (2014-18) Mandy Miller (1987-88) Brigitte Ardossi (2007-10) EEE THROWS MADE Aaliyah Whiteside (2012-16) Joyce Pierce (1991-93) LeeAnn Woodhull (1980-83)	.568 (420-73 .562 (381-67 .527 (471-89 .522 (186-38 .520 (474-91 .514 (273-51 .500 (553-110 .497 (524-105 .489 (108-22 .483 (360-74	4. Karen Lounsbury (1989-92) 5. Irene Gari (2015-16) 6. Chioma Nnamaka (2005-08) 7. Selena Baldwin (1990-93) 8. Danielle Donehew (1997-00) 9. Alex Montgomery (2008-11) 10. Sydney Wallace (2012-15) REBOUNDS 1. Bonnie Tate (1977-79) 2. Dolores Bootz (1985-88) 3. Roddreka Rogers (2012-16)	.371 .367 .367 .366 .345 .344 .344	(26-70) (269-733) (101-275) (241-659) (237-686)	9. Allison Echols (1989-92) 10. LeeAnn Woodhull (1980-83) 11. Katarina Vuckovic (2013-17) GAMES PLAYED 1. Mo Bennett (2009-12)	85 72 69 134 134 134 132 131
Dolores Bootz (1985-88) Kenya Williams (1996-99) Roddreka Rogers (2012-16) LeeAnn Woodhull (1980-83) Chelsea Regins (2009-12) Aimee Weiss (1990-93) Theresa Gernatt (1988-91) Joyce Pierce (1991-93) Zaire O'Neil (2014-18) Mandy Miller (1987-88) Brigitte Ardossi (2007-10) EE THROWS MADE Aaliyah Whiteside (2012-16) Joyce Pierce (1991-93) LeeAnn Woodhull (1980-83) Tyaunna Marshall (2011-14)	.568 (420-73 .562 (381-67 .527 (471-89 .522 (186-35 .520 (474-91 .514 (273-51 .500 (553-110 .497 (524-105 .489 (108-22 .483 (360-74	4. Karen Lounsbury (1989-92) 5. Irene Gari (2015-16) 6. Chioma Nnamaka (2005-08) 7. Selena Baldwin (1990-93) 8. Danielle Donehew (1997-00) 9. Alex Montgomery (2008-11) 10. Sydney Wallace (2012-15) REBOUNDS 1. Bonnie Tate (1977-79) 2. Dolores Bootz (1985-88) 3. Roddreka Rogers (2012-16) 3. Kisha Ford (1994-97)	.371 .367 .367 .366 .345 .344 .344 .39 .978 .963 .871	(26-70) (269-733) (101-275) (241-659) (237-686)	9. Allison Echols (1989-92) 10. LeeAnn Woodhull (1980-83) 11. Katarina Vuckovic (2013-17) GAMES PLAYED 1. Mo Bennett (2009-12)	85 72 69 134 134 134 132 131 131 130
Dolores Bootz (1985-88) Kenya Williams (1996-99) Roddreka Rogers (2012-16) LeeAnn Woodhull (1980-83) Chelsea Regins (2009-12) Aimee Weiss (1990-93) Theresa Gernatt (1988-91) Joyce Pierce (1991-93) Zaire O'Neil (2014-18) Mandy Miller (1987-88) Brigitte Ardossi (2007-10) EE THROWS MADE Aaliyah Whiteside (2012-16) Joyce Pierce (1991-93) LeeAnn Woodhull (1980-83) Tyaunna Marshall (2011-14) Kisha Ford (1993-97)	.568 (420-73 .562 (381-67 .527 (471-88 .522 (186-38 .520 (474-91 .514 (273-51 .500 (553-110 .497 (524-105 .489 (108-22 .483 (360-74	4. Karen Lounsbury (1989-92) 5. Irene Gari (2015-16) 6. Chioma Nnamaka (2005-08) 7. Selena Baldwin (1990-93) 8. Danielle Donehew (1997-00) 9. Alex Montgomery (2008-11) 10. Sydney Wallace (2012-15) REBOUNDS 1. Bonnie Tate (1977-79) 2. Dolores Bootz (1985-88) 3. Roddreka Rogers (2012-16) 3. Kisha Ford (1994-97) 4. Tyaunna Marshall (2011-14)	371 367 367 366 345 344 1,039 978 963 871 850	(26-70) (269-733) (101-275) (241-659) (237-686)	9. Allison Echols (1989-92) 10. LeeAnn Woodhull (1980-83) 11. Katarina Vuckovic (2013-17) GAMES PLAYED 1. Mo Bennett (2009-12)	85 72 69 134 134 134 132 131 131 130 128
Dolores Bootz (1985-88) Kenya Williams (1996-99) Roddreka Rogers (2012-16) LeeAnn Woodhull (1980-83) Chelsea Regins (2009-12) Aimee Weiss (1990-93) Theresa Gernatt (1988-91) Joyce Pierce (1991-93) Zaire O'Neil (2014-18) Mandy Miller (1987-88) Brigitte Ardossi (2007-10) EE THROWS MADE Aaliyah Whiteside (2012-16) Joyce Pierce (1991-93) LeeAnn Woodhull (1980-83) Tyaunna Marshall (2011-14) Kisha Ford (1993-97) Stephanie Higgs (2004-07)	.568 (420-73 .562 (381-67 .527 (471-82 .522 (186-35 .520 (474-91 .514 (273-51 .500 (553-116 .497 (524-105 .489 (108-22 .483 (360-74	4. Karen Lounsbury (1989-92) 5. Irene Gari (2015-16) 6. Chioma Nnamaka (2005-08) 7. Selena Baldwin (1990-93) 8. Danielle Donehew (1997-00) 9. Alex Montgomery (2008-11) 10. Sydney Wallace (2012-15) REBOUNDS 1. Bonnie Tate (1977-79) 2. Dolores Bootz (1985-88) 3. Roddreka Rogers (2012-16) 3. Kisha Ford (1994-97) 4. Tyaunna Marshall (2011-14) 5. Alex Montgomery (2008-11) 6. Cindy Cochran (1982-85)	371 367 367 366 345 344 1,039 978 963 871 850 837 804	(26-70) (269-733) (101-275) (241-659) (237-686)	 Allison Echols (1989-92) LeeAnn Woodhull (1980-83) Katarina Vuckovic (2013-17) GAMES PLAYED Mo Bennett (2009-12) Sasha Goodlett (2009-12) Antonia Peresson (2014-18) Imani Tilford (2014-18) Tyaunna Marshall (2011-14) Katarina Vuckovic (2013-17) Brigitte Ardossi (2007-10) Metra Walthour (2009-12) Roddreka Rogers (2012-16) Chelsea Regins (2009-12) 	85 72 69 134 134 132 131 131 130 128 128 127
Dolores Bootz (1985-88) Kenya Williams (1996-99) Roddreka Rogers (2012-16) LeeAnn Woodhull (1980-83) Chelsea Regins (2009-12) Aimee Weiss (1990-93) Theresa Gernatt (1988-91) Joyce Pierce (1991-93) Zaire O'Neil (2014-18) Mandy Miller (1987-88) Brigitte Ardossi (2007-10) IEEE THROWS MADE Aaliyah Whiteside (2012-16) Joyce Pierce (1991-93) LeeAnn Woodhull (1980-83) Tyaunna Marshall (2011-14) Kisha Ford (1993-97) Stephanie Higgs (2004-07) Ida Neal (1986-89)	.568 (420-73 .562 (381-67 .527 (471-89 .522 (186-38 .520 (474-91 .514 (273-51 .500 (553-110 .497 (524-105 .489 (108-22 .483 (360-74	4. Karen Lounsbury (1989-92) 5. Irene Gari (2015-16) 6. Chioma Nnamaka (2005-08) 7. Selena Baldwin (1990-93) 8. Danielle Donehew (1997-00) 9. Alex Montgomery (2008-11) 10. Sydney Wallace (2012-15) REBOUNDS 1. Bonnie Tate (1977-79) 2. Dolores Bootz (1985-88) 3. Roddreka Rogers (2012-16) 3. Kisha Ford (1994-97) 4. Tyaunna Marshall (2011-14) 5. Alex Montgomery (2008-11) 6. Cindy Cochran (1982-85) 7. Regina Tate (1998-2002)	371 367 367 366 345 344 1,039 978 963 871 850 837 804 801	(26-70) (269-733) (101-275) (241-659) (237-686)	9. Allison Echols (1989-92) 10. LeeAnn Woodhull (1980-83) 11. Katarina Vuckovic (2013-17) GAMES PLAYED 1. Mo Bennett (2009-12) Sasha Goodlett (2009-12) Antonia Peresson (2014-18) 4. Imani Tilford (2014-18) 5. Tyaunna Marshall (2011-14) Katarina Vuckovic (2013-17) 7. Brigitte Ardossi (2007-10) 8. Metra Walthour (2009-12) Roddreka Rogers (2012-16)	85 72 69 134 134 134 132 131 131 130 128 128
Dolores Bootz (1985-88) Kenya Williams (1996-99) Roddreka Rogers (2012-16) LeeAnn Woodhull (1980-83) Chelsea Regins (2009-12) Aimee Weiss (1990-93) Theresa Gernatt (1988-91) Joyce Pierce (1991-93) Zaire O'Neil (2014-18) Mandy Miller (1987-88) Brigitte Ardossi (2007-10) EE THROWS MADE Aaliyah Whiteside (2012-16) Joyce Pierce (1991-93) LeeAnn Woodhull (1980-83) Tyaunna Marshall (2011-14) Kisha Ford (1993-97) Stephanie Higgs (2004-07) Ida Neal (1986-89) Karen Lounsbury (1989-92)	.568 (420-73 .562 (381-67 .527 (471-89 .522 (186-38 .520 (474-91 .514 (273-51 .500 (553-110 .497 (524-105 .489 (108-22 .483 (360-74	4. Karen Lounsbury (1989-92) 5. Irene Gari (2015-16) 6. Chioma Nnamaka (2005-08) 7. Selena Baldwin (1990-93) 8. Danielle Donehew (1997-00) 9. Alex Montgomery (2008-11) 10. Sydney Wallace (2012-15) REBOUNDS 1. Bonnie Tate (1977-79) 2. Dolores Bootz (1985-88) 3. Roddreka Rogers (2012-16) 3. Kisha Ford (1994-97) 4. Tyaunna Marshall (2011-14) 5. Alex Montgomery (2008-11) 6. Cindy Cochran (1982-85) 7. Regina Tate (1998-2002) LeeAnn Woodhull (1980-83)	371 367 367 366 345 344 1,039 978 963 871 850 837 804 801 801	(26-70) (269-733) (101-275) (241-659) (237-686)	 Allison Echols (1989-92) LeeAnn Woodhull (1980-83) Katarina Vuckovic (2013-17) GAMES PLAYED Mo Bennett (2009-12) Sasha Goodlett (2009-12) Antonia Peresson (2014-18) Imani Tilford (2014-18) Tyaunna Marshall (2011-14) Katarina Vuckovic (2013-17) Brigitte Ardossi (2007-10) Metra Walthour (2009-12) Roddreka Rogers (2012-16) Chelsea Regins (2009-12) Aaliyah Whiteside (2012-16) 	85 72 69 134 134 132 131 131 130 128 128 127
Dolores Bootz (1985-88) Kenya Williams (1996-99) Roddreka Rogers (2012-16) LeeAnn Woodhull (1980-83) Chelsea Regins (2009-12) Almee Weiss (1990-93) Theresa Gernatt (1988-91) Joyce Pierce (1991-93) Zaire O'Neil (2014-18) Mandy Miller (1987-88) Brigitte Ardossi (2007-10) EE THROWS MADE Aaliyah Whiteside (2012-16) Joyce Pierce (1991-93) LeeAnn Woodhull (1980-83) Tyaunna Marshall (2011-14) Kisha Ford (1993-97) Stephanie Higgs (2004-07) Ida Neal (1986-89)	.568 (420-73 .562 (381-67 .527 (471-89 .522 (186-38 .520 (474-91 .514 (273-51 .500 (553-110 .497 (524-105 .489 (108-22 .483 (360-74	4. Karen Lounsbury (1989-92) 5. Irene Gari (2015-16) 6. Chioma Nnamaka (2005-08) 7. Selena Baldwin (1990-93) 8. Danielle Donehew (1997-00) 9. Alex Montgomery (2008-11) 10. Sydney Wallace (2012-15) REBOUNDS 1. Bonnie Tate (1977-79) 2. Dolores Bootz (1985-88) 3. Roddreka Rogers (2012-16) 3. Kisha Ford (1994-97) 4. Tyaunna Marshall (2011-14) 5. Alex Montgomery (2008-11) 6. Cindy Cochran (1982-85) 7. Regina Tate (1998-2002)	371 367 367 366 345 344 1,039 978 963 871 850 837 804 801	(26-70) (269-733) (101-275) (241-659) (237-686)	 Allison Echols (1989-92) LeeAnn Woodhull (1980-83) Katarina Vuckovic (2013-17) GAMES PLAYED Mo Bennett (2009-12) Sasha Goodlett (2009-12) Antonia Peresson (2014-18) Imani Tilford (2014-18) Tyaunna Marshall (2011-14) Katarina Vuckovic (2013-17) Brigitte Ardossi (2007-10) Metra Walthour (2009-12) Roddreka Rogers (2012-16) Chelsea Regins (2009-12) 	85 72 69 134 134 132 131 131 130 128 128 127



RECORDS BY CLASS

N	EGUNDO	DI	U	L		
 Karen Lounsbury (1989-92) Aaliyah Whiteside (2012-16) Alex Montgomery (2008-11) Tiffany Martin (1994-97) Metra Walthour (2009-12) Sasha Goodlett (2009-12) Chioma Nnamaka (2005-08) Carla Munnion (1995-98) 				3,763 3,643 3,576 3,555 3,532 3,522 3,511 3,482		
G	RESHMAN					
Poin						
Play	er (Year)	G	#	Avg		
1 K-	pala Davie (2013-14)	32	50/	18 (

1. Kaela Davis (2013-14) 2. Karen Lounsbury (1988-89) 28 539 19.3 3. Niesha Butler (1998-99) 27 521 19.3 4 Tyaunna Marshall (2010-11) 35 475 13.6 5. Carla Munnion (1994-95) 30 473 15.8 27 437 16.2 6. Kisha Ford (1993-94) 16.2 7. Francesca Pan (2016-17) 36 414 11.5 8. Zaire O'Neil (2014-15) 31 350 9. Kate Brandt (1980-81) 26 346 13.3 10. Chioma Nnamaka (2004-05) 27 344 12.7 11. LeeAnn Woodhull (1979-80) 23 336 14.6

Rebounds			
Player (Year)	G	#	Avg.
1. LeeAnn Woodhull (1979-80)	23	248	10.8
2. Cindy Cochran (1981-82)	25	236	9.4
3. Kisha Ford (1993-94)	27	233	8.6
4. Aimee Weiss (1989-90)	30	189	6.3
5. Zaire O'Neil (2014-15)	31	180	5.8
Kaela Davis (2013-14)	32	180	5.6
7. Kierra Fletcher (2017-18)	34	177	5.2
8. Carla Munnion (1994-95)	30	176	5.9
9. Janice James (1983-84)	28	169	6.0
10. Alex Montgomery (2007-08)	31	168	5.4
11. Roddreka Rogers (2012-13)	29	162	5.6

Assists			
Player (Year)	G	#	Avg.
1. Carmen Davis (1989-90)	30	173	5.8
2. Niesha Butler (1998-99)	27	120	4.4
3. Nina Bärlin (1999-00)	31	117	3.8
4. Kisha Ford (1993-94)	27	108	4.0
5. Ida Neal (1985-86)	27	97	3.6
6. Tory Ehle (1983-84)	28	91	3.3
7. Kierra Fletcher (2017-18)	34	78	2.3
8. Tiffany Martin (1993-94)	23	77	3.4
9. Alex Stewart (1999-00)	31	73	2.4
10. Jill Ingram (2004-05)	27	71	2.6
11. Mary Giambruno (1979-80)	25	70	2.8

Blocked Shots			
Player (Year)	G	#	Avg.
1. Joannah Kauffman (1994-95)	28	49	1.8
2. Dolores Bootz (1984-85)	14	41	2.9
3. Kasha Terry (2002-03)	30	40	1.3
4. Zaire O'Neil (2014-15)	31	36	1.2
5. Sasha Goodlett (2008-09)	32	30	0.9
6. Allison Echols (1988-89)	27	29	1.1
Aimee Weiss (1989-90)	30	29	1.0
8. Lorela Cubaj (2017-18)	34	26	0.8
9. Alex Montgomery (2007-08)	31	25	0.8
10. LeeAnn Woodhull (1979-80)	23	21	0.9
Kathy Dortch (1992-93)	26	21	0.8
Ctoolo			

rading Botton (1002 00)			0.0
Steals			
Player (Year)	G	#	Avg.
1. Kisha Ford (1993-94)	27	92	3.4
2. Tyaunna Marshall (2010-11)	35	59	1.7
3. Tiffany Martin (1993-94)	23	56	2.4
Nina Bärlin (1999-00)	31	56	1.9
5. Kierra Fletcher (2017-18	3) 34	55	1.6
6. Jill Ingram (2004-05)	27	53	2.0
Alex Montgomery (2007-08)	31	53	1.7
7. Anita Malone (1981-82)	24	52	2.2
Aimee Weiss (1989-90)	30	52	1.7
10. Jacqua Williams (2005-06)	27	48	1.8
11. Ciani Cryor (2015-16)	29	48	1.7

SOPHOMORE Player (Year) # Avg. 1. Kaela Davis (2014-15) 2. Kisha Ford (1994-95) 652 19.2 28 521 18.6 3. Tyaunna Marshall (2011-12) 35 503 14.4 4. Joyce Pierce (1990-91) 26 502 19.3 5. Karen Lounsbury (1989-90) 30 495 16.5 6. Francesca Pan (2017-18) 34 486 14.3 7. Carla Munnion (1995-96) 27 465 17.2 8. Niesha Butler (2000-01) 28 438 15.6 9. Dolores Bootz (1985-86) 23 417 18.1 10. Alex Montgomery (2008-09) 30 410 13.7 11. Chioma Nnamaka (2005-06) 29 360 12.4

Rebounds			
Player (Year)	G	#	Avg.
1. Dolores Bootz (1985-86)	23	266	11.6
2. Joyce Pierce (1990-91)	26	247	9.5
3. Regina Tate (1998-99)	27	236	8.7
4. Theresa Gernatt (1988-89)	28	228	8.1
5. Cindy Cochran (1982-83)	26	221	8.5
6. Tyaunna Marshall (2011-12)	35	216	6.2
7. Kirsten Weinert (1983-84)	28	212	7.6
Roddreka Rogers (2013-14)	32	212	6.6
9. LeeAnn Woodhull (1980-81)	21	204	9.7
10. Alex Montgomery (2008-09)	30	202	6.7

Assists			
Player (Year)	G	#	Avg
1. Tiffany Martin (1994-95)	30	220	7.3
2. Dawnn Maye (2011-12)	34	128	3.8
3. Tory Ehle (1984-85)	27	112	4.1
4. Ida Neal (1986-87)	27	106	3.9
5. Anita Malone (1982-83)	28	102	3.6
6. Kim Crawford (1984-85)	27	91	3.4
Metra Walthour (2009-10)	33	91	2.8
8. Alex Stewart (2000-01)	29	90	3.1
9. Jill Ingram (2005-06)	27	87	3.2
10. Carmen Davis (1990-91)	20	83	4.2
Kisha Ford (1994-95)	28	83	3.0
Rincked Shots			

DIOCKEU SIIOIS			
Player (Year)	G	#	Avg
1. Kasha Terry (2003-04)	28	70	2.5
2. Dolores Bootz (1985-86)	23	56	2.4
3. Sonja Mallory (2000-01)	26	41	1.6
4. Joannah Kauffman (1995-96)	27	38	1.4
5. Kathy Dortch (1993-94)	27	37	1.4
6. Nariah Taylor (2013-14)	29	28	0.9
7. LeeAnn Woodhull (1980-81)	21	23	1.1
Sasha Goodlett (2009-10)	33	23	0.7
9. Alex Montgomery (2008-09)	30	21	0.7

Steals			
Player (Year)	G	#	Avg.
1. Jacqua Williams (2006-07)	33	95	2.9
2. Anita Malone (1982-83)	28	80	2.9
Dawnn Maye (2011-12)	34	80	2.4
4. Alex Montgomery (2008-09)	30	74	2.5
5. Joyce Pierce (1990-91)	26	67	2.3
6. Jill Ingram (2005-06)	27	64	2.4
7. Deja Foster (2008-09)	31	63	2.0
8. Metra Walthour (2009-10)	33	61	1.9
Tyaunna Marshall (2011-12)	35	61	1.7
10. Imani Tilford (2015-16)	33	61	1.8
11. lasia Hemingway (2008-09)	32	60	1.9

JUNIOR Points			
Player (Year)	G	#	Avg
1. Joyce Pierce (1991-92)	33	596	18.1
2. Tyaunna Marshall (2012-13)	30	542	18.1
3. Dolores Bootz (1986-87)	27	499	18.5
4. Fallon Stokes (2002-03)	31	486	15.7
5. Zaire O'Neil (2016-17)	37	479	12.9
6. Aaliyah Whiteside (2014-15)	34	456	13.4
7. Kisha Ford (1995-96)	27	448	16.6
8. Chioma Nnamaka (2006-07)	33	429	13.0
9. Janie Mitchell (2006-07)	29	421	14.5
10. Carla Munnion (1996-97)	27	414	15.3
11. Sonja Mallory (2001-02)	29	410	14.1

Rebounds Player (Year)	G	#	Ava
1. Roddreka Rogers (2014-15)	34	335	9.9
2. Dolores Bootz (1986-87)	27	310	11.5
3. Joyce Pierce (1991-92)	33	298	9.0
4. Tyaunna Marshall (2012-13)	30	251	8.4
5. Jaime Kruppa (1999-00)	31	239	7.7
6. Sonja Mallory (2001-02)	29	233	8.0
7. Elo Edeferioka (2016-17)	37	221	6.0
8. Aaliyah Whiteside (2014-15)	34	216	6.4
9. Teresa Lopez (1980-81)	27	215	8.0
10. Zaire O'Neil (2016-17)	37	212	5.7
11. Regina Tate (1999-00)	31	210	6.8
12. Milli Martinez (2000-01)	29	202	7.0

Assists			
Player (Year)	G	#	Avg.
1. Alex Stewart (2002-03)	31	172	5.6
2. Dawnn Maye (2012-13)	30	143	4.8
3. Val Avant (1987-88)	27	142	5.3
4. Nina Bärlin (2001-02)	17	135	7.9
5. Metra Walthour (2010-11)	35	132	3.8
6. Tiffany Martin (1995-96)	27	123	4.6
7. Imani Tilford (2016-17)	37	119	3.2
8. Deja Foster (2009-10)	33	108	3.3
9. Ida Neal (1987-88)	27	106	3.9
10. Carmen Davis (1991-92)	32	101	3.2
12. Selena Baldwin (1991-92)	33	89	2.7
Sheila Wagner (1988-89)	26	89	3.4

Blocked Shots			
Player (Year)	G	#	Avg
1. Dolores Bootz (1986-87)	27	68	2.5
2. Sonja Mallory (2001-02)	29	58	2.0
3. Elo Edeferioka (2016-17)	37	32	0.9
3. Kasha Terry (2004-05)	12	30	2.5
4. Demieta Keener (1993-94)	27	29	1.1
5. Allison Echols (1990-91)	28	28	1.0
6. Sasha Goodlett (2010-11)	35	26	0.7
7. Roddreka Rogers (2014-15)	34	25	0.7
8. Kathy Dortch (1995-96)	25	23	0.9
Aimee Weiss (1991-92)	29	23	0.8
10. Zaire O'Neil (2016-17)	37	20	0.5
11. Jennifer Leachman (1984-85)	27	19	0.7

Steals			
Player (Year)	G	#	Avg
1. Jacqua Williams (2007-08)	31	118	3.8
2. Imani Tilford (2016-17)	37	92	2.5
3. Tiffany Martin (1995-96)	27	81	3.0
Dawnn Maye (2012-13)	30	81	2.7
Metra Walthour (2010-11)	35	81	2.3
6. Tyaunna Marshall (2012-13)	30	78	2.6
7. Kisha Ford (1995-96)	27	71	2.6
Joyce Pierce (1991-92)	33	71	2.1
9. Megan Isom (2002-03)	31	65	2.1
10. Milli Martinez (2000-01)	29	60	2.1
Alex Stewart (2002-03)	31	60	1.9

SENIOR			
Points			
Player (Year)	G	#	Avg.
1. Aaliyah Whiteside (2015-16)	33	644	19.5
2. Tyaunna Marshall (2013-14)	31	609	19.6
3. Dolores Bootz (1987-88)	27	556	20.6
4. Kisha Ford (1996-97)	27	549	20.3
5. Ida Neal (1988-89)	28	538	19.2
6. Brigitte Ardossi (2009-10)	33	532	16.1
7. Janie Mitchell (2007-08)	32	526	16.4
8. Stephanie Higgs (2006-07)	33	509	15.4
9. Sasha Goodlett (2011-12)	35	506	14.5
10. Sonja Mallory (2002-03)	31	503	16.2
11. Marielle Walker (1987-88)	26	490	18.8

Rebounds			
Player (Year)	G	#	Avg.
1. Alex Montgomery (2010-11)	35	300	8.6
2. Sonja Mallory (2002-03)	31	278	9.0
3. Sasha Goodlett (2009-12)	35	268	7.7
4. Roddreka Rogers (2015-16)	33	254	7.7
5. Brigitte Ardossi (2009-10)	33	242	7.3
6. Dolores Bootz (1987-88)	27	238	10.5
7. Aaliyah Whiteside (2015-16)	33	237	7.2
7. Tyaunna Marshall (2013-14)	31	235	7.6
8. Kisha Ford (1996-97)	27	232	8.6
10. Regina Tate (2001-02)	29	226	7.8
11. Joyce Pierce (1992-93)	24	219	9.1
12. Jaime Kruppa (2000-01)	28	208	7.4
Anninto			

Assists			
Player (Year)	G	#	Avg.
1. Ida Neal (1988-89)	28	199	7.1
2. Alex Stewart (2003-04)	29	165	5.7
3. Tiffany Martin (1996-97)	25	139	5.6
4. Metra Walthour (2011-12)	35	131	3.7
5. Shelli Novotny (1997-98)	28	126	4.5
6. Anita Malone (1985-86)	25	123	4.9
7. Tory Ehle (1986-87)	27	119	4.4
8. Milli Martinez (2001-02)	29	113	3.9
9. Jill Ingram (2007-08)	32	111	3.5
10. Selena Baldwin (1992-93)	25	104	4.2

BIOCKEO SHOTS			
Player (Year)	G	#	Avg.
1. Dolores Bootz (1987-88)	27	80	3.0
2. Joannah Kauffman (1997-98)	28	65	2.3
3. Sonja Mallory (2002-03)	31	57	1.8
4. Kasha Terry (2005-06)	29	55	1.9
5. Sasha Goodlett (2011-12)	35	48	1.4
6. Aimee Weiss (1992-93)	27	28	1.0
7. Katarina Vuckovic (2016-17)	37	23	0.6
8. Zaire O'Neil (2017-18)	34	21	0.6
9. Tyaunna Marshall (2013-14)	31	20	0.6
10. Marielle Walker (1987-88)	26	19	0.7
11. Kathy Dortch (1996-97)	27	17	0.6
12. Stephanie Higgs (2006-07)	33	17	0.5
Breanna Brown (2017-18)	33	17	0.5

Steals Player (Year)	G	#	Avg.
1. Jacqua Williams (2008-09)	32	109	3.4
2. Jill Ingram (2007-08)	32	101	3.2
3. Tyaunna Marshall (2013-14)	31	84	2.7
4. Alex Montgomery (2010-11)	35	73	2.1
5. Imani Tilford (2017-18)	34	72	2.1
6. Kate Brandt (1983-84)	28	70	2.5
7. Brigitte Ardossi (2009-10)	33	65	2.0
8. Kisha Ford (1996-97)	27	62	2.3
Ida Neal (1988-89)	28	62	2.2
Stephanie Higgs (2006-07)	33	62	1.9
Kentrina Wilson (2006-07)	32	62	1.9





ANNUAL LEADERS

	POINTS		2014-15	Kaela Davis	19.2	2007-08	Chioma Nnamaka	.762	2012-13	Tyaunna Marshall	251
1076-77	Bonnie Tate	353	2015-16	Aaliyah Whiteside	19.5	2008-09	Brigitte Ardossi	.819		Tyaunna Marshall	235
	Bonnie Tate	391		Zaire O'Neil	12.9		Brigitte Ardossi	.829		Roddreka Rogers	335
				Francesca Pan	14.3		Alex Montgomery	.802		Roddreka Rogers	254
	Bonnie Tate	344	2017-10	Trancesca Fair	14.0		Metra Walthour	.747		Elo Edeferioka	221
	LeeAnn Woodhull	336	FIE	LD GOAL PERCENTA	CE		Brittany Jackson	.750		Elo Edeferioka	196
	Kate Brandt	346			uL		Kaela Davis		2017-10	EIU EURIEITUKA	190
	Kate Brandt	344		50 attempts)	470			.801	D	EBOUNDING A	VEDACE
1982-83	LeeAnn Woodhull	347		Jan Chandler	.479		Aaliyah Whiteside	.832			
1983-84	Kate Brandt	399		Bonnie Tate	.512		Aaliyah Whiteside	.854		Bonnie Tate	16.2
1984-85	Kim Crawford	301		Bonnie Tate	.481		Elo Edeferioka	.701		Bonnie Tate	13.9
1985-86	Dolores Bootz	417	1979-80	LeeAnn Woodhull	.513	2017-18	Elo Edeferioka	.738	1978-79	Bonnie Tate	11.4
	Dolores Bootz	499	1980-81	LeeAnn Woodhull	.605	_			1979-80	LeeAnn Woodhull	10.8
	Dolores Bootz	556	1981-82	LeeAnn Woodhull	.529	3-	POINT FG PERCENTA	GE	1980-81	LeeAnn Woodhull	9.7
	Karen Lounsbury	539	1982-83	LeeAnn Woodhull	.486	1986-87	Hea Ju Moon (2-12)	.167	1981-82	Cindy Cochran	9.4
	Karen Lounsbury	495	1983-84	Kirsten Weinert	.456	1987-88	Marielle Walker (49-107)	.458		Cindy Cochran	8.5
				Dolores Bootz	.585	1988-89	Karen Lounsbury (71-177)	.401		Kirsten Weinert	7.6
	Joyce Pierce	502		Dolores Bootz	.610	1989-90	Karen Lounsbury (66-167)	.395		Dolores Bootz	8.5
	Joyce Pierce	596		Dolores Bootz	.565	1990-91	Devony Caldwell (21-52)	.404		Dolores Bootz	11.6
	Joyce Pierce	459					, , ,				
	Kisha Ford	437		Dolores Bootz	.609	1991-92	Devony Caldwell (23-50)	.460		Dolores Bootz	11.5
1994-95	Kisha Ford	521		Theresa Gernatt	.536	1992-93	Selena Baldwin (40-103)	.388		Dolores Bootz	10.5
1995-96	Carla Munnion	465		Theresa Gernatt	.539	1993-94	Tiffany Martin (10-34)	.294		Theresa Gernatt	8.1
1996-97	Kisha Ford	549		Aimee Weiss	.521	1994-95	Dawn Smith (16-46)	.348		Theresa Gernatt	6.4
1997-98	Kenya Williams	331	1991-92	Joyce Pierce	.498	1995-96	Carla Munnion (30-100)	.300	1990-91	Joyce Pierce	9.5
	Niesha Butler	521	1992-93	Aimee Weiss	.550	1996-97	Danielle Donehew (48-111)	.432	1991-92	Joyce Pierce	9.0
	Jaime Kruppa	323	1993-94	Demieta Keener	.470	1997-98	Carla Munnion (54-160)	.338	1992-93	Joyce Pierce	9.1
	Niesha Butler	438		Demieta Keener	.516	1998-99	Danielle Donehew (86-210)	.410	1993-94	Kisha Ford	8.6
		410		Carla Munnion	.450	1999-00	Amy Lingenfelder (35-95)	.368		Kisha Ford	8.4
	Sonja Mallory			Kenya Williams	.537	2000-01	Niesha Butler (27-84)	.321		Kisha Ford	6.4
	Sonja Mallory	503		Kenya Williams	.607	2001-02		.330		Kisha Ford	8.6
	Fallon Stokes	477		,			Megan Isom (30-91)				
	Stephanie Higgs	359		Kenya Williams	.568	2002-03	Megan Isom (58-170)	.341		Kenya Williams	7.1
2005-06	Chioma Nnamaka	360		Candice McCallum	.540	2003-04	Stephanie Higgs (14-34)	.412		Regina Tate	8.7
2006-07	Stephanie Higgs	509		Sonja Mallory	.515	2004-05	Chioma Nnamaka (39-116)	.336		Jaime Kruppa	7.7
2007-08	Janie Mitchell	526		Fallon Stokes	.511	2005-06	Chioma Nnamaka (57-156)	.365		Jaime Kruppa	7.4
2008-09	Alex Montgomery	410		Sonja Mallory	.452	2006-07	Chioma Nnamaka (81-223)	.363	2001-02	Sonja Mallory	8.0
	Brigitte Ardossi	532	2003-04	Jessica Williams	.496	2007-08	Chioma Nnamaka (92-238)	.387	2002-03	Sonja Mallory	9.0
	Alex Montgomery	487	2004-05	Jessica Williams	.414	2008-09	Alex Montgomery (72-200)	.360	2003-04	Fallon Stokes	6.4
	Sasha Goodlett	506	2005-06	Jessica Williams	.536	2009-10	Alex Montgomery (59-182)	.324	2004-05	Jessica Williams	6.8
	Tyaunna Marshall	542	2006-07	Brigitte Ardossi	.500	2010-11	Metra Walthour (51-142)	.359	2005-06	Janie Mitchell	6.6
	,			Brigitte Ardossi	.500	2011-12	Sydney Wallace (45-115)	.391		Janie Mitchell	6.9
	Tyaunna Marshall	609		Deja Foster	.466	2012-13	Brittany Jackson (39-109)	358		Janie Mitchell	6.3
	Kaela Davis	652		Brigitte Ardossi	.484	2013-14	Kaela Davis (85-246)	.346		Alex Montgomery	6.7
	Aaliyah Whiteside	644					, ,				
	Zaire O'Neil	479		Chelsea Regins	.536 .548	2014-15 2015-16	Sydney Wallace (25-69) Dejoria Howard (8-17)	.362 .471		Brigitte Ardossi	7.3
2017-18	Francesa Pan	486	2011-12	Chelsea Regins						Alex Montgomery	8.6
	i i anocoa i an	400		0							
		400	2012-13	Roddreka Rogers	.512	2016-17	Chanin Scott (6-12)	.500	2011-12	Sasha Goodlett	7.7
	SCORING AVERAGE	400	2012-13 2013-14	Roddreka Rogers Roddreka Rogers	.512 .562	2016-17			2011-12 2012-13	Sasha Goodlett Tyaunna Marshall	7.7 8.4
1976-77		13.6	2012-13 2013-14	Roddreka Rogers	.512	2016-17	Chanin Scott (6-12) Francesca Pan (79-242)	.500	2011-12 2012-13	Sasha Goodlett	7.7 8.4 7.6
	SCORING AVERAGE		2012-13 2013-14 2014-15	Roddreka Rogers Roddreka Rogers	.512 .562	2016-17 2017-18	Chanin Scott (6-12) Francesca Pan (79-242)	.500	2011-12 2012-13 2013-14	Sasha Goodlett Tyaunna Marshall	7.7 8.4
1977-78	SCORING AVERAGE Bonnie Tate Bonnie Tate	13.6 16.3	2012-13 2013-14 2014-15 2015-16	Roddreka Rogers Roddreka Rogers Roddreka Rogers	.512 .562 .596	2016-17 2017-18	Chanin Scott (6-12) Francesca Pan (79-242)	.500	2011-12 2012-13 2013-14 2014-15	Sasha Goodlett Tyaunna Marshall Tyaunna Marshall	7.7 8.4 7.6
1977-78 1978-79	SCORING AVERAGE Bonnie Tate Bonnie Tate Bonnie Tate	13.6 16.3 13.8	2012-13 2013-14 2014-15 2015-16 2016-17	Roddreka Rogers Roddreka Rogers Roddreka Rogers Roddreka Rogers	.512 .562 .596 .548	2016-17 2017-18 1976-77	Chanin Scott (6-12) Francesca Pan (79-242)	.500 .326	2011-12 2012-13 2013-14 2014-15 2015-16	Sasha Goodlett Tyaunna Marshall Tyaunna Marshall Roddreka Rogers	7.7 8.4 7.6 9.9
1977-78 1978-79 1979-80	SCORING AVERAGE Bonnie Tate Bonnie Tate Bonnie Tate LeeAnn Woodhull	13.6 16.3 13.8 14.6	2012-13 2013-14 2014-15 2015-16 2016-17 2017-18	Roddreka Rogers Roddreka Rogers Roddreka Rogers Roddreka Rogers Zaire O'Neil Zaire O'Neil	.512 .562 .596 .548 .505 .517	2016-17 2017-18 1976-77 1977-78	Chanin Scott (6-12) Francesca Pan (79-242) REBOUNDS Bonnie Tate	.500 .326	2011-12 2012-13 2013-14 2014-15 2015-16 2016-17	Sasha Goodlett Tyaunna Marshall Tyaunna Marshall Roddreka Rogers Roddreka Rogers	7.7 8.4 7.6 9.9 7.7
1977-78 1978-79 1979-80 1980-81	SCORING AVERAGE Bonnie Tate Bonnie Tate Bonnie Tate LeeAnn Woodhull LeeAnn Woodhull	13.6 16.3 13.8 14.6 13.8	2012-13 2013-14 2014-15 2015-16 2016-17 2017-18	Roddreka Rogers Roddreka Rogers Roddreka Rogers Roddreka Rogers Zaire O'Neil	.512 .562 .596 .548 .505 .517	2016-17 2017-18 1976-77 1977-78 1978-79	Chanin Scott (6-12) Francesca Pan (79-242) REBOUNDS Bonnie Tate Bonnie Tate	.500 .326 420 333	2011-12 2012-13 2013-14 2014-15 2015-16 2016-17	Sasha Goodlett Tyaunna Marshall Tyaunna Marshall Roddreka Rogers Roddreka Rogers Elo Edeferioka	7.7 8.4 7.6 9.9 7.7 6.0
1977-78 1978-79 1979-80 1980-81 1981-82	SCORING AVERAGE Bonnie Tate Bonnie Tate Bonnie Tate LeeAnn Woodhull LeeAnn Woodhull Kate Brandt	13.6 16.3 13.8 14.6 13.8 13.8	2012-13 2013-14 2014-15 2015-16 2016-17 2017-18	Roddreka Rogers Roddreka Rogers Roddreka Rogers Roddreka Rogers Zaire O'Neil Zaire O'Neil	.512 .562 .596 .548 .505 .517	2016-17 2017-18 1976-77 1977-78 1978-79 1979-80	Chanin Scott (6-12) Francesca Pan (79-242) REBOUNDS Bonnie Tate Bonnie Tate Bonnie Tate LeeAnn Woodhull	.500 .326 420 333 286 248	2011-12 2012-13 2013-14 2014-15 2015-16 2016-17	Sasha Goodlett Tyaunna Marshall Tyaunna Marshall Roddreka Rogers Roddreka Rogers Elo Edeferioka Elo Edeferioka	7.7 8.4 7.6 9.9 7.7 6.0 6.5
1977-78 1978-79 1979-80 1980-81 1981-82 1982-83	SCORING AVERAGE Bonnie Tate Bonnie Tate Bonnie Tate Bonnie Tate LeeAnn Woodhull LeeAnn Woodhull Kate Brandt LeeAnn Woodhull	13.6 16.3 13.8 14.6 13.8 13.8 12.9	2012-13 2013-14 2014-15 2015-16 2016-17 2017-18	Roddreka Rogers Roddreka Rogers Roddreka Rogers Roddreka Rogers Zaire O'Neil Zaire O'Neil EE THROW PERCENTA 35 attempts)	.512 .562 .596 .548 .505 .517	2016-17 2017-18 1976-77 1977-78 1978-79 1979-80 1980-81	Chanin Scott (6-12) Francesca Pan (79-242) REBOUNDS Bonnie Tate Bonnie Tate Bonnie Tate LeeAnn Woodhull Teresa Lopez	.500 .326 420 333 286 248 215	2011-12 2012-13 2013-14 2014-15 2015-16 2016-17 2017-18	Sasha Goodlett Tyaunna Marshall Tyaunna Marshall Roddreka Rogers Roddreka Rogers Elo Edeferioka Elo Edeferioka	7.7 8.4 7.6 9.9 7.7 6.0 6.5
1977-78 1978-79 1979-80 1980-81 1981-82 1982-83 1983-84	SCORING AVERAGE Bonnie Tate Bonnie Tate Bonnie Tate LeeAnn Woodhull LeeAnn Woodhull Kate Brandt LeeAnn Woodhull Kate Brandt LeeAnn Woodhull Kate Brandt	13.6 16.3 13.8 14.6 13.8 13.8 12.9 14.3	2012-13 2013-14 2014-15 2015-16 2016-17 2017-18 FR (Minimum 1976-77	Roddreka Rogers Roddreka Rogers Roddreka Rogers Roddreka Rogers Zaire O'Neil Zaire O'Neil EE THROW PERCENTA 35 attempts) Lisa Lovett	.512 .562 .596 .548 .505 .517 GE	2016-17 2017-18 1976-77 1977-78 1978-79 1979-80 1980-81 1981-82	Crianin Scott (6-12) Francesca Pan (79-242) REBOUNDS Bonnie Tate Bonnie Tate Bonnie Tate LeeAnn Woodhull Teresa Lopez Cindy Cochran	.500 .326 420 333 286 248 215 236	2011-12 2012-13 2013-14 2014-15 2015-16 2016-17 2017-18	Sasha Goodlett Tyaunna Marshall Tyaunna Marshall Roddreka Rogers Roddreka Rogers Elo Edeferioka Elo Edeferioka Mary Giambruno	7.7 8.4 7.6 9.9 7.7 6.0 6.5
1977-78 1978-79 1979-80 1980-81 1981-82 1982-83 1983-84 1984-85	SCORING AVERAGE Bonnie Tate Bonnie Tate Bonnie Tate LeeAnn Woodhull LeeAnn Woodhull Kate Brandt LeeAnn Woodhull Kate Brandt Dolores Bootz	13.6 16.3 13.8 14.6 13.8 13.8 12.9 14.3 17.9	2012-13 2013-14 2014-15 2015-16 2016-17 2017-18 FR (Minimum 1976-77 1977-78	Roddreka Rogers Roddreka Rogers Roddreka Rogers Roddreka Rogers Zaire O'Neil Zaire O'Neil EE THROW PERCENTA 35 attempts Lisa Lovett Karen Rainwater	.512 .562 .596 .548 .505 .517 GE	2016-17 2017-18 1976-77 1977-78 1978-79 1979-80 1980-81 1981-82 1982-83	Chanin Scott (6-12) Francesca Pan (79-242) REBOUNDS Bonnie Tate Bonnie Tate Bonnie Tate LeeAnn Woodhull Teresa Lopez Cindy Cochran Cindy Cochran	.500 .326 420 333 286 248 215 236 221	2011-12 2012-13 2013-14 2014-15 2015-16 2016-17 2017-18	Sasha Goodlett Tyaunna Marshall Tyaunna Marshall Roddreka Rogers Roddreka Rogers Elo Edeferioka Elo Edeferioka Mary Giambruno Karen Rainwater	7.7 8.4 7.6 9.9 7.7 6.0 6.5
1977-78 1978-79 1979-80 1980-81 1981-82 1982-83 1983-84 1984-85 1985-86	SCORING AVERAGE Bonnie Tate Bonnie Tate Bonnie Tate LeeAnn Woodhull LeeAnn Woodhull Kate Brandt LeeAnn Woodhull Kate Brandt Dolores Bootz Dolores Bootz	13.6 16.3 13.8 14.6 13.8 12.9 14.3 17.9 18.1	2012-13 2013-14 2014-15 2015-16 2016-17 2017-18 FR (Minimum 1976-77 1977-78 1978-79	Roddreka Rogers Roddreka Rogers Roddreka Rogers Roddreka Rogers Zaire O'Neil Zaire O'Neil EE THROW PERCENTA 35 attempts) Lisa Lovett Karen Rainwater Teresa Lopez	.512 .562 .596 .548 .505 .517 GE	2016-17 2017-18 1976-77 1977-78 1978-79 1979-80 1980-81 1981-82 1982-83 1983-84	Chanin Scott (6-12) Francesca Pan (79-242) REBOUNDS Bonnie Tate Bonnie Tate Bonnie Tate LeeAnn Woodhull Teresa Lopez Cindy Cochran Cindy Cochran Kirsten Weinert	.500 .326 420 333 286 248 215 236 221 212	2011-12 2012-13 2013-14 2014-15 2015-16 2016-17 2017-18	Sasha Goodlett Tyaunna Marshall Tyaunna Marshall Roddreka Rogers Roddreka Rogers Elo Edeferioka Elo Edeferioka Mary Giambruno	7.7 8.4 7.6 9.9 7.7 6.0 6.5
1977-78 1978-79 1979-80 1980-81 1981-82 1982-83 1983-84 1984-85 1985-86 1986-87	SCORING AVERAGE Bonnie Tate Bonnie Tate Bonnie Tate LeeAnn Woodhull Kate Brandt LeeAnn Woodhull Kate Brandt LoeAnn Woodhull Kate Brandt Dolores Bootz Dolores Bootz Dolores Bootz	13.6 16.3 13.8 14.6 13.8 12.9 14.3 17.9 18.1 18.5	2012-13 2013-14 2014-15 2015-16 2016-17 2017-18 FR (Minimum 1976-77 1977-78 1978-79 1979-80	Roddreka Rogers Roddreka Rogers Roddreka Rogers Roddreka Rogers Zaire O'Neil Zaire O'Neil EE THROW PERCENTA 35 attempts) Lisa Lovett Karen Rainwater Teresa Lopez Jennifer Hendershott	.512 .562 .596 .548 .505 .517 GE .615 .783 .718	2016-17 2017-18 1976-77 1977-78 1978-79 1979-80 1980-81 1981-82 1982-83 1983-84 1984-85	Chanin Scott (6-12) Francesca Pan (79-242) REBOUNDS Bonnie Tate Bonnie Tate Bonnie Tate LeeAnn Woodhull Teresa Lopez Cindy Cochran Cindy Cochran Kirsten Weinert Cindy Cochran	.500 .326 420 333 286 248 215 236 221 212 166	2011-12 2012-13 2013-14 2014-15 2015-16 2016-17 2017-18 1979-80 1980-81 1981-82	Sasha Goodlett Tyaunna Marshall Tyaunna Marshall Roddreka Rogers Roddreka Rogers Elo Edeferioka Elo Edeferioka Mary Giambruno Karen Rainwater	7.7 8.4 7.6 9.9 7.7 6.0 6.5
1977-78 1978-79 1979-80 1980-81 1981-82 1982-83 1983-84 1984-85 1985-86 1986-87 1987-88	SCORING AVERAGE Bonnie Tate Bonnie Tate Bonnie Tate Bonnie Tate LeeAnn Woodhull LeeAnn Woodhull Kate Brandt LeeAnn Woodhull Kate Brandt Dolores Bootz Dolores Bootz Dolores Bootz Dolores Bootz	13.6 16.3 13.8 14.6 13.8 12.9 14.3 17.9 18.1	2012-13 2013-14 2014-15 2015-16 2016-17 2017-18 FR (Minimum 1976-77 1977-78 1978-79 1979-80 1980-81	Roddreka Rogers Roddreka Rogers Roddreka Rogers Roddreka Rogers Zaire O'Neil Zaire O'Neil EE THROW PERCENTA 35 attempts) Lisa Lovett Karen Rainwater Teresa Lopez Jennifer Hendershott Teresa Lopez	.512 .562 .596 .548 .505 .517 GE .615 .783 .718 .667	2016-17 2017-18 1976-77 1977-78 1978-79 1979-80 1980-81 1981-82 1982-83 1983-84 1984-85 1985-86	Crianin Scott (6-12) Francesca Pan (79-242) REBOUNDS Bonnie Tate Bonnie Tate Bonnie Tate LeeAnn Woodhull Teresa Lopez Cindy Cochran Cindy Cochran Cindy Cochran Cindy Cochran Condy Cochran Condy Cochran Condy Cochran Dolores Bootz	.500 .326 420 333 286 248 215 236 221 212 166 266	2011-12 2012-13 2013-14 2014-15 2015-16 2016-17 2017-18 1979-80 1980-81 1981-82 1982-83	Sasha Goodlett Tyaunna Marshall Tyaunna Marshall Roddreka Rogers Roddreka Rogers Elo Edeferioka Elo Edeferioka Mary Giambruno Karen Rainwater Kate Brandt	7.7 8.4 7.6 9.9 7.7 6.0 6.5
1977-78 1978-79 1979-80 1980-81 1981-82 1982-83 1983-84 1984-85 1985-86 1986-87 1987-88 1988-89	SCORING AVERAGE Bonnie Tate Bonnie Tate Bonnie Tate Bonnie Tate LeeAnn Woodhull LeeAnn Woodhull Kate Brandt LeeAnn Woodhull Kate Brandt Dolores Bootz Dolores Bootz Dolores Bootz Dolores Bootz Karen Lounsbury	13.6 16.3 13.8 14.6 13.8 13.8 12.9 14.3 17.9 18.1 18.5 20.6 19.3	2012-13 2013-14 2014-15 2015-16 2016-17 2017-18 FR (Minimum 1976-77 1977-78 1978-79 1979-80 1980-81 1981-82	Roddreka Rogers Roddreka Rogers Roddreka Rogers Roddreka Rogers Zaire O'Neil Zaire O'Neil EE THROW PERCENTA 35 attempts) Lisa Lovett Karen Rainwater Teresa Lopez Jennifer Hendershott Teresa Lopez Kate Brandt	.512 .562 .596 .548 .505 .517 GE .615 .783 .718 .667 .802	2016-17 2017-18 1976-77 1977-78 1978-79 1979-80 1980-81 1981-82 1982-83 1983-84 1984-85 1985-86	Chanin Scott (6-12) Francesca Pan (79-242) REBOUNDS Bonnie Tate Bonnie Tate Bonnie Tate LeeAnn Woodhull Teresa Lopez Cindy Cochran Cindy Cochran Cindy Cochran Undy Cochran Dolores Bootz Dolores Bootz	.500 .326 420 .333 .286 .248 .215 .236 .221 .212 .166 .266 .310	2011-12 2012-13 2013-14 2014-15 2015-16 2016-17 2017-18 1979-80 1980-81 1981-82 1982-83	Sasha Goodlett Tyaunna Marshall Tyaunna Marshall Tyaunna Marshall Roddreka Rogers Roddreka Rogers Elo Edeferioka Elo Edeferioka Mary Giambruno Karen Rainwater Kate Brandt Anita Malone Kate Brandt	7.7 8.4 7.6 9.9 7.7 6.0 6.5 S
1977-78 1978-79 1979-80 1980-81 1981-82 1982-83 1983-84 1984-85 1985-86 1986-87 1987-88 1988-89	SCORING AVERAGE Bonnie Tate Bonnie Tate Bonnie Tate Bonnie Tate LeeAnn Woodhull LeeAnn Woodhull Kate Brandt LeeAnn Woodhull Kate Brandt Dolores Bootz Dolores Bootz Dolores Bootz Dolores Bootz	13.6 16.3 13.8 14.6 13.8 12.9 14.3 17.9 18.1 18.5 20.6	2012-13 2013-14 2014-15 2015-16 2016-17 2017-18 FR (Minimum 1976-77 1977-78 1978-79 1979-80 1980-81 1981-82	Roddreka Rogers Roddreka Rogers Roddreka Rogers Roddreka Rogers Zaire O'Neil Zaire O'Neil EE THROW PERCENTA 35 attempts) Lisa Lovett Karen Rainwater Teresa Lopez Jennifer Hendershott Teresa Lopez Kate Brandt Kate Brandt	.512 .562 .596 .548 .505 .517 GE .615 .783 .718 .667 .802 .805	2016-17 2017-18 1976-77 1977-78 1978-79 1979-80 1980-81 1981-82 1982-83 1983-84 1984-85 1985-86 1986-87	Chanin Scott (6-12) Francesca Pan (79-242) REBOUNDS Bonnie Tate Bonnie Tate Bonnie Tate LeeAnn Woodhull Teresa Lopez Cindy Cochran Cindy Cochran Kirsten Weinert Cindy Cochran Dolores Bootz Dolores Bootz Dolores Bootz	.500 .326 420 333 286 248 215 236 221 212 166 266 310 283	2011-12 2012-13 2013-14 2014-15 2015-16 2016-17 2017-18 1979-80 1980-81 1981-82 1982-83 1983-84 1984-85	Sasha Goodlett Tyaunna Marshall Tyaunna Marshall Tyaunna Marshall Roddreka Rogers Roddreka Rogers Elo Edeferioka Elo Edeferioka Mary Giambruno Karen Rainwater Kate Brandt Anita Malone Kate Brandt	7.7 8.4 7.6 9.9 7.7 6.0 6.5 S 70 96 72 102 100
1977-78 1978-79 1979-80 1980-81 1981-82 1982-83 1983-84 1984-85 1985-86 1986-87 1987-88 1988-89 1989-90	SCORING AVERAGE Bonnie Tate Bonnie Tate Bonnie Tate Bonnie Tate LeeAnn Woodhull LeeAnn Woodhull Kate Brandt LeeAnn Woodhull Kate Brandt Dolores Bootz Dolores Bootz Dolores Bootz Dolores Bootz Karen Lounsbury	13.6 16.3 13.8 14.6 13.8 13.8 12.9 14.3 17.9 18.1 18.5 20.6 19.3	2012-13 2013-14 2014-15 2015-16 2016-17 2017-18 FR (Minimum 1976-77 1977-78 1978-79 1980-81 1981-82 1982-83 1983-84	Roddreka Rogers Roddreka Rogers Roddreka Rogers Roddreka Rogers Zaire O'Neil Zaire O'Neil EE THROW PERCENTA 35 attempts) Lisa Lovett Karen Rainwater Teresa Lopez Jennifer Hendershott Teresa Lopez Kate Brandt Kate Brandt Kate Brandt Tory Ehle	.512 .562 .596 .548 .505 .517 GE .615 .783 .718 .667 .802 .805 .826 .712	2016-17 2017-18 1976-77 1977-78 1978-79 1979-80 1980-81 1981-82 1982-83 1983-84 1984-85 1985-86 1986-87 1997-88 1988-89	Chanin Scott (6-12) Francesca Pan (79-242) REBOUNDS Bonnie Tate Bonnie Tate Bonnie Tate LeeAnn Woodhull Teresa Lopez Cindy Cochran Cindy Cochran Kirsten Weinert Cindy Cochran Dolores Bootz Dolores Bootz Dolores Bootz Theresa Gernatt	.500 .326 420 333 286 248 215 236 221 212 166 266 310 283 228	2011-12 2012-13 2013-14 2014-15 2015-16 2016-17 2017-18 1979-80 1980-81 1981-82 1982-83 1983-84 1984-85 1985-86	Sasha Goodlett Tyaunna Marshall Tyaunna Marshall Roddreka Rogers Roddreka Rogers Elo Edeferioka Elo Edeferioka Elo Edeferioka Mary Giambruno Karen Rainwater Kate Brandt Anita Malone Kate Brandt Tory Ehle Anita Malone	7.7 8.4 7.6 9.9 7.7 6.0 6.5 S 70 96 72 102 100 112 123
1977-78 1978-79 1979-80 1980-81 1981-82 1982-83 1983-84 1984-85 1985-86 1986-87 1987-88 1988-89 1989-90	SCORING AVERAGE Bonnie Tate Bonnie Tate Bonnie Tate Bonnie Tate LeeAnn Woodhull LeeAnn Woodhull Kate Brandt LeeAnn Woodhull Kate Brandt Dolores Bootz Dolores Bootz Dolores Bootz Dolores Bootz LeeAnn Woodhull Kate Brandt	13.6 16.3 13.8 14.6 13.8 12.9 14.3 17.9 18.1 18.5 20.6 19.3 16.5	2012-13 2013-14 2014-15 2015-16 2016-17 2017-18 FR (Minimum 1976-77 1977-78 1978-79 1980-81 1981-82 1982-84 1984-85	Roddreka Rogers Roddreka Rogers Roddreka Rogers Roddreka Rogers Zaire O'Neil Zaire O'Neil EE THROW PERCENTA 35 attempts) Lisa Lovett Karen Rainwater Teresa Lopez Jennifer Hendershott Teresa Lopez Kate Brandt Kate Brandt Tory Phle Dolores Bootz	.512 .562 .596 .548 .505 .517 GE .615 .783 .718 .667 .802 .805	2016-17 2017-18 1976-77 1977-78 1978-79 1979-80 1980-81 1981-82 1982-83 1983-84 1984-85 1985-86 1986-87 1987-88 1988-89	Chanin Scott (6-12) Francesca Pan (79-242) REBOUNDS Bonnie Tate Bonnie Tate Bonnie Tate Bonnie Tate Lee Ann Woodhull Teresa Lopez Cindy Cochran Cindy Cochran Kirsten Weinert Cindy Cochran Dolores Bootz Dolores Bootz Tolores Bootz Theresa Gernatt Theresa Gernatt	.500 .326 420 333 286 248 215 236 221 212 166 266 310 283 228 192	2011-12 2012-13 2013-14 2014-15 2015-16 2016-17 2017-18 1979-80 1980-81 1981-82 1982-83 1983-84 1984-85 1985-86 1986-87	Sasha Goodlett Tyaunna Marshall Tyaunna Marshall Roddreka Rogers Roddreka Rogers Elo Edeferioka Elo Edeferioka Elo Edeferioka Mary Giambruno Karen Rainwater Kate Brandt Anita Malone Kate Brandt Tory Ehle Anita Malone Tory Ehle	7.7 8.4 7.6 9.9 7.7 6.0 6.5 S 70 96 72 102 100 112 123 119
1977-78 1978-79 1979-80 1980-81 1981-82 1982-83 1983-84 1984-85 1986-87 1987-88 1988-90 1990-91 1991-92	SCORING AVERAGE Bonnie Tate Bonnie Tate Bonnie Tate Bonnie Tate LeeAnn Woodhull LeeAnn Woodhull Kate Brandt LeeAnn Woodhull Kate Brandt Dolores Bootz Dolores Bootz Dolores Bootz Dolores Bootz Karen Lounsbury Karen Lounsbury Joyce Pierce Joyce Pierce	13.6 16.3 13.8 14.6 13.8 13.8 12.9 14.3 17.9 18.1 18.5 20.6 19.3 16.5 19.3	2012-13 2013-14 2014-15 2015-16 2016-17 2017-18 FR (Minimum 1976-77 1977-78 1978-79 1980-81 1981-82 1982-83 1983-84	Roddreka Rogers Roddreka Rogers Roddreka Rogers Roddreka Rogers Zaire O'Neil Zaire O'Neil EE THROW PERCENTA 35 attempts) Lisa Lovett Karen Rainwater Teresa Lopez Jennifer Hendershott Teresa Lopez Kate Brandt Kate Brandt Tory Phle Dolores Bootz	.512 .562 .596 .548 .505 .517 GE .615 .783 .718 .667 .802 .805 .826 .712	2016-17 2017-18 1976-77 1977-78 1978-79 1979-80 1980-81 1981-82 1982-83 1983-84 1984-85 1985-86 1986-87 1987-88 1988-89	Chanin Scott (6-12) Francesca Pan (79-242) REBOUNDS Bonnie Tate Bonnie Tate Bonnie Tate LeeAnn Woodhull Teresa Lopez Cindy Cochran Cindy Cochran Kirsten Weinert Cindy Cochran Dolores Bootz Dolores Bootz Dolores Bootz Theresa Gernatt	.500 .326 420 333 286 248 215 236 221 212 166 266 310 283 228	2011-12 2012-13 2013-14 2014-15 2015-16 2016-17 2017-18 1979-80 1980-81 1981-82 1982-83 1983-84 1984-85 1985-87 1987-88	Sasha Goodlett Tyaunna Marshall Tyaunna Marshall Tyaunna Marshall Roddreka Rogers Roddreka Rogers Elo Edeferioka Elo Edeferioka Mary Giambruno Karen Rainwater Kate Brandt Anita Malone Kate Brandt Tory Ehle Anita Malone Tory Ehle Val Avant	7.7 8.4 7.6 9.9 7.7 6.0 6.5 S 70 96 72 102 100 112 123 119
1977-78 1978-79 1979-80 1980-81 1981-82 1982-83 1983-84 1984-85 1985-86 1986-87 1987-88 1988-89 1989-91 1991-92	SCORING AVERAGE Bonnie Tate Bonnie Tate Bonnie Tate Bonnie Tate LeeAnn Woodhull Kate Brandt LeeAnn Woodhull Kate Brandt Dolores Bootz Dolores Bootz Dolores Bootz Dolores Bootz Karen Lounsbury Karen Lounsbury Joyce Pierce Joyce Pierce Joyce Pierce	13.6 16.3 13.8 14.6 13.8 13.8 12.9 14.3 17.9 18.1 18.5 20.6 19.3 16.5 19.3 18.1 19.1	2012-13 2013-14 2014-15 2015-16 2016-17 2017-18 FR (Minimum 1976-77 1977-78 1978-79 1979-80 1980-81 1981-82 1982-83 1983-84 1984-85 1985-86	Roddreka Rogers Roddreka Rogers Roddreka Rogers Roddreka Rogers Zaire O'Neil Zaire O'Neil EE THROW PERCENTA 35 attempts) Lisa Lovett Karen Rainwater Teresa Lopez Jennifer Hendershott Teresa Lopez Kate Brandt Kate Brandt Tory Phle Dolores Bootz	.512 .562 .596 .548 .505 .517 GE .615 .783 .718 .667 .802 .805	2016-17 2017-18 1976-77 1977-78 1978-79 1979-80 1980-81 1981-82 1982-83 1983-86 1986-87 1987-88 1988-89 1989-90 1990-91	Chanin Scott (6-12) Francesca Pan (79-242) REBOUNDS Bonnie Tate Bonnie Tate Bonnie Tate Bonnie Tate Lee Ann Woodhull Teresa Lopez Cindy Cochran Cindy Cochran Kirsten Weinert Cindy Cochran Dolores Bootz Dolores Bootz Tolores Bootz Theresa Gernatt Theresa Gernatt	.500 .326 420 333 286 248 215 236 221 212 166 266 310 283 228 192	2011-12 2012-13 2013-14 2014-15 2015-16 2016-17 2017-18 1979-80 1980-81 1981-82 1982-83 1983-84 1984-85 1985-86 1986-88	Sasha Goodlett Tyaunna Marshall Tyaunna Marshall Tyaunna Marshall Roddreka Rogers Roddreka Rogers Elo Edeferioka Elo Edeferioka Mary Giambruno Karen Rainwater Kate Brandt Anita Malone Kate Brandt Tory Ehle Anita Malone Tory Ehle Val Avant Ida Neal	7.7 8.4 7.6 9.9 7.7 6.0 6.5 S 70 96 72 102 100 112 123 119 142 199
1977-78 1978-79 1979-80 1980-81 1981-82 1982-83 1983-84 1984-85 1985-86 1986-87 1987-88 1988-89 1999-91 1991-92 1992-93 1993-94	SCORING AVERAGE Bonnie Tate Bonnie Tate Bonnie Tate Bonnie Tate LeeAnn Woodhull LeeAnn Woodhull Kate Brandt LeeAnn Woodhull Kate Brandt Dolores Bootz Dolores Bootz Dolores Bootz Dolores Bootz Karen Lounsbury Karen Lounsbury Joyce Pierce Joyce Pierce Joyce Pierce Kisha Ford	13.6 16.3 13.8 14.6 13.8 12.9 14.3 17.9 18.1 18.5 20.6 19.3 16.5 19.3 18.1 19.1 16.2	2012-13 2013-14 2014-15 2015-16 2016-17 2017-18 FR (Minimum 1976-77 1977-80 1980-81 1981-82 1982-83 1983-85 1984-85 1985-86 1986-87	Roddreka Rogers Roddreka Rogers Roddreka Rogers Roddreka Rogers Zaire O'Neil Zaire O'Neil EE THROW PERCENTA 35 attempts) Lisa Lovett Karen Rainwater Teresa Lopez Jennifer Hendershott Teresa Lopez Kate Brandt Kate Brandt Tory Ehle Dolores Bootz Tory Ehle	.512 .562 .596 .548 .505 .517 GE .615 .783 .718 .667 .802 .805 .826 .712 .785	2016-17 2017-18 1976-77 1977-78 1978-79 1979-80 1980-81 1981-82 1982-83 1983-84 1984-85 1985-86 1986-87 1987-88 1988-90 1990-91 1991-92	Chanin Scott (6-12) Francesca Pan (79-242) REBOUNDS Bonnie Tate Bonnie Tate Bonnie Tate LeeAnn Woodhull Teresa Lopez Cindy Cochran Cindy Cochran Kirsten Weinert Cindy Cochran Dolores Bootz Dolores Bootz Dolores Bootz Theresa Gernatt Theresa Gernatt Joyce Pierce	.500 .326 420 333 286 248 215 236 221 212 166 266 310 283 228 192 247	2011-12 2012-13 2013-14 2014-15 2015-16 2016-17 2017-18 1979-80 1980-82 1982-83 1983-84 1984-85 1985-86 1986-87 1987-88 1988-89 1989-90	Sasha Goodlett Tyaunna Marshall Tyaunna Marshall Tyaunna Marshall Roddreka Rogers Roddreka Rogers Elo Edeferioka Elo Edeferioka Elo Edeferioka Mary Giambruno Karen Rainwater Kate Brandt Anita Malone Kate Brandt Tory Ehle Anita Malone Tory Ehle Val Avant Ida Neal Carmen Davis	7.7 8.4 7.6 9.9 7.7 6.0 6.5 S 70 96 72 102 100 112 123 119 142 199
1977-78 1978-79 1979-80 1980-81 1981-82 1982-83 1983-84 1984-85 1985-86 1986-8 1986-8 1989-90 1990-91 1991-92 1992-93 1993-94 1994-95	SCORING AVERAGE Bonnie Tate Bonnie Tate Bonnie Tate LeeAnn Woodhull LeeAnn Woodhull Kate Brandt LeeAnn Woodhull Kate Brandt Dolores Bootz Dolores Bootz Dolores Bootz Dolores Bootz LeeAnn Woodhull Kate Brandt Dolores Bootz Dolores Bootz Dolores Bootz Dolores Bootz Dolores Bootz Leen Loursbury Leen Loursbury Leen Loursbury Loyce Pierce Loyce Pierce Loyce Pierce Loyce Pierce Lisha Ford Kisha Ford	13.6 16.3 13.8 14.6 13.8 12.9 14.3 17.9 18.1 18.5 20.6 19.3 16.5 19.3 18.1 19.1 16.2	2012-13 2013-14 2014-15 2015-16 2016-17 2017-18 FR (Minimum 1976-77 1977-8 1978-79 1980-81 1981-82 1982-83 1983-84 1984-85 1985-86 1986-87 1987-88	Roddreka Rogers Roddreka Rogers Roddreka Rogers Roddreka Rogers Zaire O'Neil Zaire O'Neil EE THROW PERCENTA 35 attempts) Lisa Lovett Karen Rainwater Teresa Lopez Jennifer Hendershott Teresa Lopez Kate Brandt Kate Brandt Tory Ehle Dolores Bootz Tory Ehle Marielle Walker Marielle Walker	.512 .562 .596 .548 .505 .517 GE .615 .783 .718 .667 .802 .805 .826 .712 .785 .824	2016-17 2017-18 1976-77 1977-78 1978-79 1979-80 1980-81 1981-82 1982-83 1983-86 1986-87 1987-88 1988-89 1989-91 1991-92	Chanin Scott (6-12) Francesca Pan (79-242) REBOUNDS Bonnie Tate Bonnie Tate Bonnie Tate LeeAnn Woodhull Teresa Lopez Cindy Cochran Cindy Cochran Kirsten Weinert Cindy Cochran Dolores Bootz Dolores Bootz Dolores Bootz Theresa Gernatt Joyce Pierce Joyce Pierce Joyce Pierce	.500 .326 .333 .286 .248 .215 .236 .221 .212 .166 .266 .310 .283 .228 .192 .247 .298 .219	2011-12 2012-13 2013-14 2014-15 2015-16 2016-17 2017-18 1979-80 1980-81 1981-82 1982-83 1983-84 1984-85 1985-86 1986-87 1987-88 1988-90 1990-91	Sasha Goodlett Tyaunna Marshall Tyaunna Marshall Roddreka Rogers Roddreka Rogers Elo Edeferioka Elo Edeferioka Elo Edeferioka Elo Edeferioka Mary Giambruno Karen Rainwater Kate Brandt Anita Malone Kate Brandt Tory Ehle Anita Malone Tory Ehle Val Avant Ida Neal Carmen Davis Carmen Davis	7.7 8.4 7.6 9.9 7.7 6.0 6.5 S 70 96 72 102 100 112 123 119 142 199 173 83
1977-78 1978-79 1979-80 1980-81 1981-82 1982-83 1983-84 1984-85 1985-86 1986-87 1987-88 1989-90 1990-91 1991-92 1992-93 1993-94 1994-95 1995-96	SCORING AVERAGE Bonnie Tate Bonnie Tate Bonnie Tate Bonnie Tate LeeAnn Woodhull LeeAnn Woodhull Kate Brandt LeeAnn Woodhull Kate Brandt Dolores Bootz Dolores Bootz Dolores Bootz Dolores Bootz Varen Lounsbury Karen Lounsbury Joyce Pierce Joyce Pierce Joyce Pierce Kisha Ford Kisha Ford Carla Munnion	13.6 16.3 13.8 14.6 13.8 13.8 12.9 14.3 17.9 18.1 18.5 20.6 19.3 16.5 19.3 18.1 19.1 16.2 18.6 17.2	2012-13 2013-14 2014-15 2015-16 2016-17 2017-18 FR (Minimur 1977-78 1978-79 1979-80 1980-81 1981-82 1982-83 1983-84 1984-85 1985-86 1986-87 1987-88	Roddreka Rogers Roddreka Rogers Roddreka Rogers Roddreka Rogers Zaire O'Neil Zaire O'Neil EE THROW PERCENTA 35 attempts) Lisa Lovett Karen Rainwater Teresa Lopez Jennifer Hendershott Teresa Lopez Kate Brandt Kate Brandt Kate Brandt Tory Ehle Dolores Bootz Tory Ehle Marielle Walker Marielle Walker Karen Lounsbury	.512 .562 .596 .548 .505 .517 GE .615 .783 .718 .667 .802 .805 .826 .712 .785 .824 .800 .797	2016-17 2017-18 1976-77 1977-78 1978-79 1980-81 1981-82 1982-83 1983-84 1984-85 1985-86 1986-87 1987-88 1988-89 1990-91 1991-93 1992-93 1993-94	Chanin Scott (6-12) Francesca Pan (79-242) REBOUNDS Bonnie Tate Bonnie Tate Bonnie Tate LeeAnn Woodhull Teresa Lopez Cindy Cochran Cindy Cochran Kirsten Weinert Cindy Cochran Dolores Bootz Dolores Bootz Dolores Bootz Theresa Gernatt Theresa Gernatt Joyce Pierce Joyce Pierce Kisha Ford	.500 .326 420 333 286 248 215 236 221 212 166 266 310 283 228 192 247 298 219 233	2011-12 2012-13 2013-14 2014-15 2015-16 2016-17 2017-18 1979-80 1980-81 1981-82 1982-83 1983-84 1984-85 1985-86 1986-87 1987-88 1988-90 1990-91 1991-92	Sasha Goodlett Tyaunna Marshall Tyaunna Marshall Roddreka Rogers Roddreka Rogers Elo Edeferioka Mary Giambruno Karen Rainwater Kate Brandt Anita Malone Kate Brandt Tory Ehle Anita Malone Tory Ehle Val Avant I cla Avant I cla Areal Carmen Davis Carmen Davis Carmen Davis	7.7 8.4 7.6 9.9 7.7 6.0 6.5 S 70 96 72 102 100 112 123 119 142 199 173 83 101
1977-78 1978-79 1979-80 1980-81 1981-82 1982-83 1983-84 1984-85 1985-86 1986-87 1987-88 1989-90 1990-91 1991-92 1992-93 1993-94 1994-95 1995-96	SCORING AVERAGE Bonnie Tate Bonnie Tate Bonnie Tate Bonnie Tate LeeAnn Woodhull LeeAnn Woodhull Kate Brandt LeeAnn Woodhull Kate Brandt Dolores Bootz Dolores Bootz Dolores Bootz Dolores Bootz Varen Lounsbury Karen Lounsbury Varen Lounsbury Joyce Pierce Joyce Pierce Joyce Pierce Kisha Ford Kisha Ford Carla Munnion Kisha Ford	13.6 16.3 13.8 14.6 13.8 13.8 12.9 14.3 17.9 18.1 18.5 20.6 19.3 16.5 19.3 18.1 19.1 16.2 18.6 17.2 20.3	2012-13 2013-14 2014-15 2015-16 2016-17 2017-18 FR (Minimum 1976-77 1977-78 1978-79 1980-81 1981-82 1982-83 1983-84 1984-85 1985-86 1986-87 1997-88 1988-89	Roddreka Rogers Roddreka Rogers Roddreka Rogers Roddreka Rogers Zaire O'Neil Zaire O'Neil EE THROW PERCENTA 35 attempts) Lisa Lovett Karen Rainwater Teresa Lopez Jennifer Hendershott Teresa Lopez Kate Brandt Kate Brandt Tory Ehle Dolores Bootz Tory Ehle Marielle Walker Marielle Walker Karen Lounsbury Karen Lounsbury Karen Lounsbury Karen Lounsbury	.512 .562 .596 .548 .505 .517 GE .615 .783 .718 .667 .802 .805 .826 .712 .785 .824 .800 .797 .826 .851	2016-17 2017-18 1976-77 1977-78 1978-79 1979-80 1980-81 1981-82 1982-83 1983-84 1984-85 1986-86 1986-87 1987-88 1988-89 1990-91 1991-92 1992-93 1993-94 1994-95	Chanin Scott (6-12) Francesca Pan (79-242) REBOUNDS Bonnie Tate Bonnie Tate Bonnie Tate Bonnie Tate LeeAnn Woodhull Teresa Lopez Cindy Cochran Cindy Cochran Kirsten Weinert Cindy Cochran Dolores Bootz Dolores Bootz Dolores Bootz Theresa Gernatt Theresa Gernatt Joyce Pierce Joyce Pierce Kisha Ford Kisha Ford	.500 .326 420 333 286 248 215 236 221 212 166 266 310 283 228 192 247 298 219 233 234	2011-12 2012-13 2013-14 2014-15 2015-16 2016-17 2017-18 1979-80 1980-81 1981-82 1982-83 1983-84 1984-85 1985-88 1988-89 1989-90 1990-11 1991-92	Sasha Goodlett Tyaunna Marshall Tyaunna Marshall Tyaunna Marshall Roddreka Rogers Roddreka Rogers Elo Edeferioka Elo Edeferioka Mary Giambruno Karen Rainwater Kate Brandt Anita Malone Kate Brandt Tory Ehle Anita Malone Tory Ehle Val Avant Ida Neal Carmen Davis Carmen Davis Carmen Davis Selena Baldwin	7.7 8.4 7.6 9.9 7.7 6.0 6.5 S 70 96 72 102 100 112 123 119 142 199 173 83 101
1977-78 1978-79 1979-80 1980-81 1981-82 1982-83 1983-84 1984-85 1985-86 1986-87 1987-88 1988-90 1990-91 1991-92 1992-93 1993-94 1994-95 1995-96 1996-97	SCORING AVERAGE Bonnie Tate Bonnie Tate Bonnie Tate Bonnie Tate LeeAnn Woodhull Kate Brandt LeeAnn Woodhull Kate Brandt Dolores Bootz Dolores Bootz Dolores Bootz Dolores Bootz Varen Lounsbury Karen Lounsbury Joyce Pierce Joyce Pierce Joyce Pierce Kisha Ford Kisha Ford Carla Munnion Kisha Ford Kenya Williams	13.6 16.3 13.8 14.6 13.8 13.8 12.9 14.3 17.9 18.1 18.5 20.6 19.3 16.5 19.3 18.1 19.1 16.2 18.6 17.2 20.3 11.8	2012-13 2013-14 2014-15 2015-16 2016-17 2017-18 FR (Minimum 1976-77 1977-78 1978-79 1980-81 1981-82 1982-84 1984-85 1985-86 1986-87 1987-88 1988-89 1989-90 1990-91	Roddreka Rogers Roddreka Rogers Roddreka Rogers Roddreka Rogers Zaire O'Neil Zaire O'Neil EE THROW PERCENTA 35 attempts) Lisa Lovett Karen Rainwater Teresa Lopez Jennifer Hendershott Teresa Lopez Kate Brandt Kate Brandt Tory Phle Dolores Bootz Tory Ehle Marielle Walker Marielle Walker Karen Lounsbury Karen Lounsbury Karen Lounsbury Karen Lounsbury	.512 .562 .596 .548 .505 .517 GE .615 .783 .718 .667 .802 .805 .826 .712 .785 .824 .800 .797 .826 .851	2016-17 2017-18 1976-77 1977-78 1978-79 1979-80 1980-81 1981-82 1982-83 1983-84 1984-85 1985-86 1986-87 1987-89 1990-91 1991-92 1992-93 1993-94 1994-95 1995-96	Chanin Scott (6-12) Francesca Pan (79-242) REBOUNDS Bonnie Tate Bonnie Tate Bonnie Tate Bonnie Tate LeeAnn Woodhull Teresa Lopez Cindy Cochran Cindy Cochran Kirsten Weinert Cindy Cochran Dolores Bootz Dolores Bootz Dolores Bootz Theresa Gernatt Theresa Gernatt Joyce Pierce Joyce Pierce Joyce Pierce Kisha Ford Kisha Ford Kisha Ford Kisha Ford Kisha Ford	.500 .326 420 333 286 248 215 236 221 212 166 266 310 283 228 192 247 298 219 233 234 172	2011-12 2012-13 2013-14 2014-15 2015-16 2016-17 2017-18 1979-80 1980-81 1981-82 1982-83 1983-84 1984-85 1985-86 1986-87 1987-88 1988-89 1989-90 1990-91 1991-92 1992-93 1993-94	Sasha Goodlett Tyaunna Marshall Tyaunna Marshall Tyaunna Marshall Tyaunna Marshall Roddreka Rogers Roddreka Rogers Elo Edeferioka Elo Edeferioka Mary Giambruno Karen Rainwater Kate Brandt Anita Malone Kate Brandt Tory Ehle Anita Malone Tory Ehle Val Avant Ida Neal Carmen Davis Carmen Davis Selena Baldwin Kisha Ford	7.7 8.4 7.6 9.9 7.7 6.0 6.5 S 70 96 72 102 100 112 123 119 142 199 173 83 101 104 108
1977-78 1978-79 1979-80 1980-81 1981-82 1982-83 1983-84 1984-85 1986-86 1986-87 1987-88 1988-89 1990-91 1991-92 1992-93 1993-94 1994-95 1995-96 1996-97 1997-98 1998-99	SCORING AVERAGE Bonnie Tate Bonnie Tate Bonnie Tate Bonnie Tate LeeAnn Woodhull LeeAnn Woodhull Kate Brandt LeeAnn Woodhull Kate Brandt Dolores Bootz Dolores Bootz Dolores Bootz Dolores Bootz Varen Lounsbury Karen Lounsbury Joyce Pierce Joyce Pierce Joyce Pierce Kisha Ford Carla Munnion Kisha Ford Kenya Williams Niesha Butler	13.6 16.3 13.8 14.6 13.8 13.8 12.9 14.3 17.9 18.1 18.5 20.6 19.3 16.5 19.3 16.2 18.1 19.1 16.2 18.6 17.2 20.3 11.8 19.3	2012-13 2013-14 2014-15 2015-16 2016-17 2017-18 FR (Minimum 1976-77 1977-78 1978-79 1979-80 1980-81 1981-82 1982-83 1983-84 1984-85 1985-86 1986-87 1987-88 1988-90 1990-91	Roddreka Rogers Roddreka Rogers Roddreka Rogers Roddreka Rogers Roddreka Rogers Zaire O'Neil Zaire O'Neil EE THROW PERCENTA 35 attempts) Lisa Lovett Karen Rainwater Teresa Lopez Jennifer Hendershott Teresa Lopez Kate Brandt Kate Brandt Kate Brandt Tory Ehle Dolores Bootz Tory Ehle Marielle Walker Marielle Walker Karen Lounsbury Karen Lounsbury Karen Lounsbury Joyce Pierce	.512 .562 .596 .548 .505 .517 GE .615 .783 .718 .667 .802 .805 .826 .712 .785 .824 .800 .797 .826 .821 .803 .812	2016-17 2017-18 1976-77 1977-78 1978-79 1979-80 1980-81 1981-82 1982-83 1983-86 1986-87 1987-88 1988-89 1989-90 1990-91 1991-92 1992-93 1993-94 1994-95 1995-96 1996-97	Chanin Scott (6-12) Francesca Pan (79-242) REBOUNDS Bonnie Tate Bonnie Tate Bonnie Tate Bonnie Tate LeeAnn Woodhull Teresa Lopez Cindy Cochran Cindy Cochran Kirsten Weinert Cindy Cochran Dolores Bootz Dolores Bootz Dolores Bootz Theresa Gernatt Theresa Gernatt Theresa Gernatt Joyce Pierce Joyce Pierce Joyce Pierce Kisha Ford	.500 .326 420 333 286 248 215 236 221 212 166 266 310 283 228 192 247 298 219 233 234 172 232	2011-12 2012-13 2013-14 2014-15 2015-16 2016-17 2017-18 1979-80 1980-81 1981-82 1982-83 1983-84 1984-85 1985-86 1986-87 1987-88 1988-89 1989-90 1990-91 1991-92 1992-93 1993-94 1994-95	Sasha Goodlett Tyaunna Marshall Tyaunna Marshall Tyaunna Marshall Tyaunna Marshall Roddreka Rogers Roddreka Rogers Elo Edeferioka Elo Edeferioka Mary Giambruno Karen Rainwater Kate Brandt Anita Malone Kate Brandt Tory Ehle Anita Malone Tory Ehle Val Avant Ida Neal Carmen Davis Carmen Davis Carmen Davis Selena Baldwin Kisha Ford Tiffany Martin	7.7 8.4 7.6 9.9 7.7 6.0 6.5 S 70 96 72 102 100 112 123 119 142 199 173 83 101 104 108 220
1977-78 1978-79 1979-80 1980-81 1981-82 1982-83 1983-84 1984-85 1985-86 1986-89 1989-90 1990-91 1991-93 1993-94 1994-95 1995-96 1996-97 1997-98 1998-99 1999-00	SCORING AVERAGE Bonnie Tate Bonnie Tate Bonnie Tate Bonnie Tate LeeAnn Woodhull LeeAnn Woodhull Kate Brandt LeeAnn Woodhull Kate Brandt Dolores Bootz Dolores Bootz Dolores Bootz Dolores Bootz Varen Lounsbury Karen Lounsbury Karen Lounsbury Joyce Pierce Joyce Pierce Joyce Pierce Kisha Ford Kisha Ford Kenya Williams Niesha Butler Jaime Kruppa	13.6 16.3 13.8 14.6 13.8 12.9 14.3 17.9 18.1 18.5 20.6 19.3 16.5 19.3 18.1 19.1 16.2 20.3 11.8 19.3 10.4	2012-13 2013-14 2014-15 2015-16 2016-17 2017-18 FR (Minimum 1976-77 1977-80 1980-81 1981-82 1982-83 1983-86 1986-87 1987-88 1988-89 1989-91 1991-92 1992-93	Roddreka Rogers Roddreka Rogers Roddreka Rogers Roddreka Rogers Roddreka Rogers Zaire O'Neil EE THROW PERCENTA 35 attempts) Lisa Lovett Karen Rainwater Teresa Lopez Jennifer Hendershott Teresa Lopez Kate Brandt Kate Brandt Tory Ehle Dolores Bootz Tory Ehle Marielle Walker Marielle Walker Karen Lounsbury Karen Lounsbury Karen Lounsbury Karen Lounsbury Joyce Pierce Joyce Pierce	.512 .562 .596 .548 .505 .517 GE .615 .783 .718 .667 .802 .805 .824 .800 .712 .785 .824 .800 .797 .826 .851 .803 .812	2016-17 2017-18 1976-77 1977-78 1978-79 1979-80 1980-81 1981-82 1982-83 1983-84 1984-85 1985-86 1986-87 1987-88 1988-90 1990-91 1991-92 1992-93 1993-94 1994-95 1995-96 1995-97 1997-98	Chanin Scott (6-12) Francesca Pan (79-242) REBOUNDS Bonnie Tate Bonnie Tate Bonnie Tate LeeAnn Woodhull Teresa Lopez Cindy Cochran Cindy Cochran Kirsten Weinert Cindy Cochran Dolores Bootz Dolores Bootz Dolores Bootz Theresa Gernatt Theresa Gernatt Joyce Pierce Joyce Pierce Joyce Pierce Kisha Ford Kisha Ford Kisha Ford Kisha Ford Kisha Ford Kisha Ford Kenya Williams	.500 .326 .326 .333 .286 .248 .215 .236 .221 .212 .166 .266 .310 .283 .228 .192 .247 .298 .219 .233 .234 .729 .729 .729 .729 .729 .729 .729 .729	2011-12 2012-13 2013-14 2014-15 2015-16 2016-17 2017-18 1979-80 1980-81 1981-82 1982-83 1983-84 1984-85 1985-86 1986-87 1987-88 1988-89 1989-90 1990-91 1991-92 1992-93 1993-94 1994-95	Sasha Goodlett Tyaunna Marshall Tyaunna Marshall Tyaunna Marshall Tyaunna Marshall Roddreka Rogers Roddreka Rogers Elo Edeferioka Elo Edeferioka Mary Giambruno Karen Rainwater Kate Brandt Anita Malone Kate Brandt Tory Ehle Anita Malone Tory Ehle Val Avant Ida Neal Carmen Davis Carmen Davis Selena Baldwin Kisha Ford	7.7 8.4 7.6 9.9 7.7 6.0 6.5 S 70 96 72 102 100 112 123 119 142 199 173 83 101 104 108
1977-78 1978-79 1979-80 1980-81 1981-82 1982-83 1983-84 1984-85 1985-86 1986-87 1987-89 1999-91 1991-92 1992-94 1994-95 1995-96 1996-97 1997-98 1998-90 1998-90 1998-90 2000-01	SCORING AVERAGE Bonnie Tate Bonnie Tate Bonnie Tate Bonnie Tate LeeAnn Woodhull LeeAnn Woodhull Kate Brandt LeeAnn Woodhull Kate Brandt Dolores Bootz Dolores Bootz Dolores Bootz Dolores Bootz Varen Lounsbury Karen Lounsbury Karen Lounsbury Loyce Pierce Joyce Pierce Joyce Pierce Kisha Ford Kisha Ford Kenya Williams Niesha Butler Jaime Kruppa Niesha Butler	13.6 16.3 13.8 14.6 13.8 13.8 12.9 14.3 17.9 18.1 18.5 20.6 19.3 16.5 19.3 18.1 19.1 16.2 18.6 17.2 20.3 11.8 19.3 11.8 19.3 11.6 19.3 11.6 19.3 11.6 19.3 11.6 19.3 11.6 19.3 19.3 19.3 19.3 19.3 19.3 19.3 19.3	2012-13 2013-14 2014-15 2015-16 2016-17 2017-18 FR (Minimur 1977-78 1978-79 1980-81 1980-82 1982-83 1983-84 1984-85 1985-86 1986-87 1987-88 1988-89 1989-90 1990-91 1991-93 1993-94	Roddreka Rogers Roddreka Rogers Roddreka Rogers Roddreka Rogers Zaire O'Neil Zaire O'Neil EE THROW PERCENTA 35 attempts) Lisa Lovett Karen Rainwater Teresa Lopez Jennifer Hendershott Teresa Lopez Kate Brandt Kate Brandt Kate Brandt Tory Ehle Dolores Bootz Tory Ehle Marielle Walker Marielle Walker Karen Lounsbury Karen Lounsbury Karen Lounsbury Joyce Pierce Joyce Pierce Joyce Pierce Kisha Ford	.512 .562 .596 .548 .505 .517 GE .615 .783 .718 .667 .802 .805 .826 .712 .785 .824 .800 .797 .826 .851 .803 .811 .803 .811 .803	2016-17 2017-18 1976-77 1977-78 1978-79 1979-80 1980-81 1981-82 1982-83 1983-84 1984-85 1985-86 1986-87 1997-98 1999-91 1991-91 1991-93 1993-94 1994-95 1995-96 1995-96 1995-98 1998-99	Chanin Scott (6-12) Francesca Pan (79-242) REBOUNDS Bonnie Tate Bonnie Tate Bonnie Tate Lee-Ann Woodhull Teresa Lopez Cindy Cochran Cindy Cochran Kirsten Weinert Cindy Cochran Dolores Bootz Dolores Bootz Dolores Bootz Theresa Gernatt Theresa Gernatt Joyce Pierce Joyce Pierce Joyce Pierce Kisha Ford Kisha Ford Kisha Ford Kisha Ford Kisha Ford Kisha Ford Kenya Williams Regina Tate	.500 .326 .326 .333 .286 .248 .215 .236 .221 .212 .166 .266 .310 .283 .228 .192 .247 .298 .219 .233 .234 .172 .232 .198 .232	2011-12 2012-13 2013-14 2014-15 2015-16 2016-17 2017-18 1979-80 1980-81 1981-82 1982-83 1983-84 1984-85 1985-86 1986-87 1987-88 1989-90 1990-91 1991-92 1992-93 1993-94 1994-95 1995-96	Sasha Goodlett Tyaunna Marshall Tyaunna Marshall Tyaunna Marshall Tyaunna Marshall Roddreka Rogers Roddreka Rogers Elo Edeferioka Elo Edeferioka Mary Giambruno Karen Rainwater Kate Brandt Anita Malone Kate Brandt Tory Ehle Anita Malone Tory Ehle Val Avant Ida Neal Carmen Davis Carmen Davis Carmen Davis Selena Baldwin Kisha Ford Tiffany Martin	7.7 8.4 7.6 9.9 7.7 6.0 6.5 S 70 96 72 102 100 112 123 119 142 199 173 83 101 104 108 220
1977-78 1978-79 1979-80 1980-81 1981-82 1982-83 1983-84 1984-85 1985-86 1986-87 1987-88 1989-90 1990-91 1991-92 1992-93 1993-94 1994-95 1995-96 1996-97 1997-98 1998-90 1999-90 1999-90 1999-90 1999-90 1999-90 1999-90	SCORING AVERAGE Bonnie Tate Bonnie Tate Bonnie Tate Bonnie Tate LeeAnn Woodhull LeeAnn Woodhull Kate Brandt LeeAnn Woodhull Kate Brandt Dolores Bootz Dolores Bootz Dolores Bootz Dolores Bootz Dolores Bootz Dolores Bootz Fore Bootz Dolores Bootz Carle Dolores Bootz Carle Tounsbury Karen Lounsbury Karen Lounsbury Joyce Pierce Joyce Pierce Joyce Pierce Joyce Pierce Kisha Ford Kisha Ford Kisha Ford Kenya Williams Niesha Butler Jaime Kruppa Niesha Butler Sonja Mallory	13.6 16.3 13.8 14.6 13.8 13.8 12.9 14.3 17.9 18.1 18.5 20.6 19.3 16.5 19.3 18.1 19.1 16.2 20.3 11.8 19.3 10.4 15.6 10.4	2012-13 2013-14 2014-16 2015-16 2016-17 2017-18 FR (Minimum 1976-77 1977-78 1978-79 1982-83 1983-84 1984-85 1985-86 1986-87 1987-88 1989-90 1990-91 1991-92 1992-93 1993-94 1994-95	Roddreka Rogers Roddreka Rogers Roddreka Rogers Roddreka Rogers Roddreka Rogers Zaire O'Neil Zaire O'Neil EE THROW PERCENTA 35 attempts) Lisa Lovett Karen Rainwater Teresa Lopez Jennifer Hendershott Teresa Lopez Kate Brandt Kate Brandt Tory Ehle Dolores Bootz Tory Ehle Marielle Walker Marielle Walker Karen Lounsbury Karen Lounsbury Karen Lounsbury Joyce Pierce Joyce Pierce Kisha Ford Carla Munnion	.512 .562 .596 .548 .505 .517 GE .615 .783 .718 .667 .802 .805 .826 .712 .785 .824 .800 .797 .826 .851 .803 .811 .803 .812 .841 .724	2016-17 2017-18 1976-77 1977-78 1978-79 1979-80 1980-81 1981-82 1982-83 1983-84 1984-85 1985-86 1986-87 1997-92 1992-93 1991-92 1992-93 1993-94 1994-95 1995-96 1996-97	Chanin Scott (6-12) Francesca Pan (79-242) REBOUNDS Bonnie Tate Bonnie Tate Bonnie Tate LeeAnn Woodhull Teresa Lopez Cindy Cochran Cindy Cochran Kirsten Weinert Cindy Cochran Dolores Bootz Dolores Bootz Dolores Bootz Theresa Gernatt Theresa Gernatt Theresa Gernatt Joyce Pierce Joyce Pierce Kisha Ford Kisha Ford Kisha Ford Kisha Ford Kisha Ford Kenya Williams Regina Tate Jaime Kruppa	.500 .326 .326 .333 .286 .248 .215 .236 .221 .212 .166 .266 .310 .283 .228 .192 .247 .298 .219 .233 .234 .172 .233 .234 .172 .233 .234 .235 .236 .236 .237 .237 .238 .238 .238 .238 .238 .238 .238 .238	2011-12 2012-13 2013-14 2014-15 2015-16 2016-17 2017-18 1979-80 1980-81 1981-82 1982-83 1983-84 1984-85 1985-86 1986-87 1987-88 1988-90 1990-91 1991-92 1992-93 1993-94 1993-96 1995-96	Sasha Goodlett Tyaunna Marshall Tyaunna Marshall Roddreka Rogers Roddreka Rogers Elo Edeferioka	7.7 8.4 7.6 9.9 7.7 6.0 6.5 S 70 96 72 102 100 112 123 119 142 199 173 83 101 104 108 220 123
1977-78 1978-79 1979-80 1980-81 1981-82 1982-83 1983-84 1984-85 1985-86 1986-87 1987-90 1990-91 1991-92 1992-93 1993-94 1995-96 1996-97 1997-98 1998-99 1999-01 2000-01 2001-02 2002-03	SCORING AVERAGE Bonnie Tate Bonnie Tate Bonnie Tate Bonnie Tate LeeAnn Woodhull LeeAnn Woodhull Kate Brandt LeeAnn Woodhull Kate Brandt Dolores Bootz Dolores Bootz Dolores Bootz Dolores Bootz Varen Lounsbury Karen Lounsbury Joyce Pierce Joyce Pierce Joyce Pierce Kisha Ford Kisha Ford Carla Munnion Kisha Ford Kenya Williams Niesha Butler Joime Kruppa Niesha Butler Sonja Mallory Sonja Mallory	13.6 16.3 13.8 14.6 13.8 13.8 12.9 14.3 17.9 18.1 18.5 20.6 19.3 16.5 19.3 18.1 19.1 16.2 20.3 11.8 19.3 10.4 10.6 10.6 10.6 10.6 10.6 10.6 10.6 10.6	2012-13 2013-14 2014-15 2015-16 2016-17 2017-18 FR (Minimum 1976-79 1977-78 1978-79 1980-81 1981-82 1982-83 1983-84 1984-85 1985-86 1986-87 1987-89 1990-91 1991-92 1992-93 1993-94 1994-95 1995-96	Roddreka Rogers Roddreka Rogers Roddreka Rogers Roddreka Rogers Zaire O'Neil Zaire O'Neil EE THROW PERCENTA 35 attempts) Lisa Lovett Karen Rainwater Teresa Lopez Jennifer Hendershott Teresa Lopez Kate Brandt Kate Brandt Tory Ehle Dolores Bootz Tory Ehle Marielle Walker Marielle Walker Karen Lounsbury Karen Lounsbury Karen Lounsbury Joyee Pierce Joyce Pierce Kisha Ford Carla Munnion Carla Munnion	.512 .562 .596 .548 .505 .517 GE .615 .783 .718 .667 .802 .805 .826 .712 .785 .824 .800 .797 .826 .851 .803 .812 .803 .812 .841 .724 .738	2016-17 2017-18 1976-77 1977-78 1978-79 1979-80 1980-81 1981-82 1982-83 1983-84 1984-85 1985-86 1986-87 1997-98 1999-90 1990-91 1991-92 1992-93 1993-94 1994-95 1995-96 1996-97 1997-98 1998-99 1998-90 2000-01	Chanin Scott (6-12) Francesca Pan (79-242) REBOUNDS Bonnie Tate Bonnie Tate Bonnie Tate Bonnie Tate Lee Ann Woodhull Teresa Lopez Cindy Cochran Cindy Cochran Cindy Cochran Kirsten Weinert Cindy Cochran Dolores Bootz Dolores Bootz Dolores Bootz Theresa Gernatt Theresa Gernatt Theresa Gernatt Joyce Pierce Joyce Pierce Kisha Ford Kisha Ford Kisha Ford Kisha Ford Kenya Williams Regina Tate Jaime Kruppa	.500 .326 .326 .333 .286 .248 .215 .236 .221 .212 .166 .266 .310 .283 .228 .192 .247 .298 .219 .233 .234 .172 .232 .198 .236 .237 .238 .238 .238 .238 .238 .238 .238 .238	2011-12 2012-13 2013-14 2014-15 2015-16 2016-17 2017-18 1979-80 1980-81 1981-82 1982-83 1983-84 1984-85 1985-88 1988-89 1989-90 1990-91 1991-92 1992-93 1993-94 1994-95 1995-97 1997-98	Sasha Goodlett Tyaunna Marshall Tyaunna Marshall Roddreka Rogers Roddreka Rogers Elo Edeferioka	7.7 8.4 7.6 9.9 7.7 6.0 6.5 S 70 96 72 102 100 112 123 119 142 199 173 83 101 104 108 220 123
1977-78 1978-79 1979-80 1980-81 1981-82 1982-83 1983-84 1984-85 1985-86 1986-87 1987-90 1990-91 1991-92 1992-93 1993-94 1995-96 1996-97 1997-98 1998-99 1999-01 2000-01 2001-02 2002-03	SCORING AVERAGE Bonnie Tate Bonnie Tate Bonnie Tate Bonnie Tate LeeAnn Woodhull LeeAnn Woodhull Kate Brandt LeeAnn Woodhull Kate Brandt Dolores Bootz Dolores Bootz Dolores Bootz Dolores Bootz Dolores Bootz Dolores Bootz Fore Bootz Dolores Bootz Carle Dolores Bootz Carle Tounsbury Karen Lounsbury Karen Lounsbury Joyce Pierce Joyce Pierce Joyce Pierce Joyce Pierce Kisha Ford Kisha Ford Kisha Ford Kenya Williams Niesha Butler Jaime Kruppa Niesha Butler Sonja Mallory	13.6 16.3 13.8 14.6 13.8 13.8 12.9 14.3 17.9 18.1 18.5 20.6 19.3 16.5 19.3 18.1 19.1 16.2 20.3 11.8 19.3 10.4 15.6 10.4	2012-13 2013-14 2014-15 2015-16 2016-17 2017-18 FR (Minimum 1976-77 1977-78 1979-80 1980-81 1981-82 1982-84 1984-85 1985-86 1986-87 1987-88 1988-89 1999-91 1991-92 1992-93 1993-94 1994-95 1995-96 1996-97	Roddreka Rogers Roddreka Rogers Roddreka Rogers Roddreka Rogers Roddreka Rogers Zaire O'Neil Zaire O'Neil EE THROW PERCENTA 35 attempts) Lisa Lovett Karen Rainwater Teresa Lopez Jennifer Hendershott Teresa Lopez Kate Brandt Kate Brandt Tory Ehle Dolores Bootz Tory Ehle Marielle Walker Marielle Walker Marielle Walker Karen Lounsbury Karen Lounsbury Karen Lounsbury Joyce Pierce Joyce Pierce Joyce Pierce Kisha Ford Carla Munnion Carla Munnion	.512 .562 .596 .548 .505 .517 GE .615 .783 .718 .667 .802 .805 .826 .712 .785 .824 .800 .797 .826 .851 .803 .812 .841 .738 .738 .738	2016-17 2017-18 1976-77 1977-78 1978-79 1979-80 1980-81 1981-82 1982-83 1983-84 1984-85 1985-86 1986-87 1987-98 1990-91 1991-92 1992-93 1993-94 1994-95 1995-96 1996-97 1997-98 1998-90 2000-01 2001-02	Chanin Scott (6-12) Francesca Pan (79-242) REBOUNDS Bonnie Tate Bonnie Tate Bonnie Tate Bonnie Tate LeeAnn Woodhull Teresa Lopez Cindy Cochran Cindy Cochran Kirsten Weinert Cindy Cochran Dolores Bootz Dolores Bootz Dolores Bootz Theresa Gernatt Theresa Gernatt Theresa Gernatt Joyce Pierce Joyce Pierce Joyce Pierce Kisha Ford K	.500 .326 .326 .333 .286 .248 .215 .236 .221 .212 .166 .266 .310 .283 .228 .192 .247 .298 .219 .233 .234 .172 .232 .198 .233 .234 .232 .232 .232 .232 .233 .234 .232 .232	2011-12 2012-13 2013-14 2014-15 2015-18 2015-18 1979-80 1980-81 1981-82 1982-83 1983-84 1984-85 1985-86 1986-87 1987-88 1988-89 1989-90 1990-91 1991-92 1992-93 1993-94 1994-95 1995-96 1995-96 1995-98 1998-99	Sasha Goodlett Tyaunna Marshall Tyaunna Marshall Tyaunna Marshall Tyaunna Marshall Roddreka Rogers Roddreka Rogers Elo Edeferioka Elo Edeferioka Mary Giambruno Karen Rainwater Kate Brandt Anita Malone Kate Brandt Tory Ehle Anita Malone Tory Ehle Val Awant Ida Neal Carmen Davis Carmen Davis Carmen Davis Selena Baldwin Kisha Ford Tiffany Martin Tiffany Martin Tiffany Martin Shelli Novotry Niesha Butler	7.7 8.4 7.6 9.9 7.7 6.0 6.5 S 70 96 72 102 100 112 123 119 142 199 173 83 101 104 108 220 123 100 123
1977-78 1978-79 1979-80 1980-81 1981-82 1982-83 1983-84 1984-85 1985-86 1986-87 1987-88 1988-89 1990-91 1991-92 1992-93 1993-94 1994-95 1995-96 1996-97 1997-98 1998-99 1999-00 2000-01 2001-02 2002-03 2003-04	SCORING AVERAGE Bonnie Tate Bonnie Tate Bonnie Tate Bonnie Tate LeeAnn Woodhull LeeAnn Woodhull Kate Brandt LeeAnn Woodhull Kate Brandt Dolores Bootz Dolores Bootz Dolores Bootz Dolores Bootz Varen Lounsbury Karen Lounsbury Joyce Pierce Joyce Pierce Joyce Pierce Kisha Ford Kisha Ford Carla Munnion Kisha Ford Kenya Williams Niesha Butler Joime Kruppa Niesha Butler Sonja Mallory Sonja Mallory	13.6 16.3 13.8 14.6 13.8 13.8 12.9 14.3 17.9 18.1 18.5 20.6 19.3 16.5 19.3 18.1 19.1 16.2 20.3 11.8 19.3 10.4 10.6 10.6 10.6 10.6 10.6 10.6 10.6 10.6	2012-13 2013-14 2014-15 2015-16 2016-17 2017-18 FR (Minimum 1976-79 1977-78 1978-79 1980-81 1981-82 1982-83 1983-84 1984-85 1985-86 1986-87 1987-89 1990-91 1991-92 1992-93 1993-94 1994-95 1995-96	Roddreka Rogers Roddreka Rogers Roddreka Rogers Roddreka Rogers Roddreka Rogers Zaire O'Neil Zaire O'Neil EE THROW PERCENTA 35 attempts) Lisa Lovett Karen Rainwater Teresa Lopez Jennifer Hendershott Teresa Lopez Kate Brandt Kate Brandt Tory Ehle Dolores Bootz Tory Ehle Marielle Walker Marielle Walker Marielle Walker Karen Lounsbury Karen Lounsbury Karen Lounsbury Joyce Pierce Joyce Pierce Joyce Pierce Kisha Ford Carla Munnion Carla Munnion	.512 .562 .596 .548 .505 .517 GE .615 .783 .718 .667 .802 .805 .824 .800 .797 .824 .800 .797 .824 .801 .824 .833 .811 .803 .812 .841 .724 .738 .733 .812	2016-17 2017-18 1976-77 1977-78 1978-79 1979-80 1980-81 1981-82 1982-83 1983-84 1986-87 1987-88 1988-89 1989-90 1990-91 1991-92 1992-93 1993-94 1994-95 1995-97 1997-98 1998-99 1999-00 2000-01 2001-02 2002-03	Chanin Scott (6-12) Francesca Pan (79-242) REBOUNDS Bonnie Tate Bonnie Tate Bonnie Tate LeeAnn Woodhull Teresa Lopez Cindy Cochran Cindy Cochran Kirsten Weinert Cindy Cochran Dolores Bootz Dolores Bootz Dolores Bootz Theresa Gernatt Theresa Gernatt Theresa Gernatt Joyce Pierce Joyce Pierce Joyce Pierce Kisha Ford Ki	.500 .326 .326 .333 .286 .248 .215 .236 .221 .212 .166 .266 .310 .283 .228 .192 .247 .298 .219 .233 .234 .172 .232 .198 .236 .239 .239 .239 .239 .239 .239 .239 .239	2011-12 2012-13 2013-14 2014-15 2015-16 2016-17 2017-18 1979-80 1980-81 1981-82 1982-83 1983-84 1984-85 1985-86 1986-87 1997-92 1992-93 1991-92 1992-93 1993-94 1994-95 1995-96 1996-97 1997-99 1999-00	Sasha Goodlett Tyaunna Marshall Tyaunna Marshall Tyaunna Marshall Tyaunna Marshall Roddreka Rogers Roddreka Rogers Elo Edeferioka Elo Edeferioka Mary Giambruno Karen Rainwater Kate Brandt Anita Malone Kate Brandt Tory Ehle Val Avant Ida Neal Carmen Davis Selena Baldwin Kisha Ford Tiffany Martin Tiffany Martin Tiffany Martin Shelli Novotny Niesha Butter Nina Bärlin	7.7 8.4 7.6 9.9 7.7 6.0 6.5 S 70 96 72 102 100 112 123 119 142 199 173 83 101 104 108 220 123 100 126 120 121
1977-78 1978-79 1979-80 1980-81 1981-82 1982-83 1983-84 1984-85 1985-86 1986-87 1997-92 1992-93 1993-94 1994-95 1995-96 1996-97 1997-98 1998-99 1999-00 2000-01 2001-02 2002-03 2003-04 2004-05	SCORING AVERAGE Bonnie Tate Bonnie Tate Bonnie Tate Bonnie Tate LeeAnn Woodhull LeeAnn Woodhull Kate Brandt LeeAnn Woodhull Kate Brandt Dolores Bootz Faren Lounsbury Joyce Pierce Joyce Pierce Joyce Pierce Joyce Pierce Kisha Ford Kisha Ford Carla Munnion Kisha Ford Kenya Williams Niesha Butler Jaime Kruppa Niesha Butler Sonja Mallory Sonja Mallory Fallon Stokes Stephanie Higgs	13.6 16.3 13.8 14.6 13.8 13.8 12.9 14.3 17.9 18.1 18.5 20.6 19.3 16.5 19.3 16.2 18.6 17.2 20.3 11.8 19.3 10.4 15.6 14.1 16.2 14.1 16.2 16.4 13.3	2012-13 2013-14 2014-15 2015-16 2016-17 2017-18 FR (Minimum 1976-77 1977-78 1978-79 1979-80 1980-81 1981-82 1982-84 1984-85 1985-86 1986-87 1987-88 1988-90 1990-91 1991-92 1992-93 1993-94 1994-95 1995-96 1995-96	Roddreka Rogers Roddreka Rogers Roddreka Rogers Roddreka Rogers Roddreka Rogers Zaire O'Neil Zaire O'Neil EE THROW PERCENTA 35 attempts) Lisa Lovett Karen Rainwater Teresa Lopez Jennifer Hendershott Teresa Lopez Kate Brandt Kate Brandt Tory Ehle Dolores Bootz Tory Ehle Marielle Walker Marielle Walker Marielle Walker Karen Lounsbury Karen Lounsbury Karen Lounsbury Joyce Pierce Joyce Pierce Joyce Pierce Kisha Ford Carla Munnion Carla Munnion	.512 .562 .596 .548 .505 .517 GE .615 .783 .718 .667 .802 .805 .826 .712 .785 .824 .800 .797 .826 .851 .803 .812 .841 .738 .738 .738	2016-17 2017-18 1976-77 1977-78 1978-79 1979-80 1980-81 1981-82 1982-83 1983-84 1986-87 1987-88 1988-89 1989-90 1990-91 1991-92 1992-93 1993-94 1994-95 1995-97 1997-98 1998-99 1999-00 2000-01 2001-02 2002-03	Chanin Scott (6-12) Francesca Pan (79-242) REBOUNDS Bonnie Tate Bonnie Tate Bonnie Tate Bonnie Tate LeeAnn Woodhull Teresa Lopez Cindy Cochran Cindy Cochran Kirsten Weinert Cindy Cochran Dolores Bootz Dolores Bootz Dolores Bootz Theresa Gernatt Theresa Gernatt Theresa Gernatt Joyce Pierce Joyce Pierce Joyce Pierce Kisha Ford K	.500 .326 .326 .333 .286 .248 .215 .236 .221 .212 .166 .266 .310 .283 .228 .192 .247 .298 .219 .233 .234 .172 .232 .198 .233 .234 .232 .232 .232 .232 .233 .234 .232 .232	2011-12 2012-13 2013-14 2014-15 2015-16 2016-17 2017-18 1979-80 1980-81 1981-82 1982-83 1983-84 1984-85 1985-86 1986-87 1989-90 1990-91 1991-92 1992-93 1993-94 1994-95 1995-96 1996-97 1997-98 1998-90 2000-01	Sasha Goodlett Tyaunna Marshall Tyaunna Marshall Tyaunna Marshall Tyaunna Marshall Roddreka Rogers Roddreka Rogers Elo Edeferioka Elo Edeferioka Elo Edeferioka Mary Giambruno Karen Rainwater Kate Brandt Anita Malone Kate Brandt Tory Ehle Anita Malone Tory Ehle Val Avant Ida Neal Carmen Davis Carmen Davis Carmen Davis Carmen Davis Carmen Baldwin Kisha Ford Tiffany Martin Tiffany Martin Tiffany Martin Shelli Novotny Niesha Butter Nina Bärtin Alex Stewart	7.7 8.4 7.6 9.9 7.7 6.0 6.5 S 70 96 72 102 100 112 123 119 142 199 173 83 101 104 108 220 123 100 126 120 127 199
1977-78 1978-79 1979-80 1980-81 1981-82 1982-83 1983-84 1984-85 1985-86 1986-7 1987-88 1989-90 1990-91 1991-92 1992-93 1993-94 1994-95 1995-96 1996-97 1997-99 1998-99 1999-00 2000-01 2001-02 2002-03 2002-04 2004-05 2005-06	SCORING AVERAGE Bonnie Tate Bonnie Tate Bonnie Tate Bonnie Tate LeeAnn Woodhull LeeAnn Woodhull Kate Brandt LeeAnn Woodhull Kate Brandt Dolores Bootz Dolores Bootz Dolores Bootz Dolores Bootz Varen Lounsbury Karen Lounsbury Karen Lounsbury Joyce Pierce Joyce Pierce Joyce Pierce Kisha Ford Kisha Ford Kenya Williams Niesha Butler Jaime Kruppa Niesha Butler Sonja Mallory Sonja Mallory Sallon Stokes Stephanie Higgs Chioma Nnamaka	13.6 16.3 13.8 14.6 13.8 12.9 14.3 17.9 18.1 18.5 20.6 19.3 16.5 19.3 18.1 19.1 16.2 20.3 11.8 19.3 11.6 11.2 20.3 11.8 11.6 11.6 11.6 11.6 11.6 11.6 11.6	2012-13 2013-14 2014-15 2015-16 2016-17 2017-18 FR (Minimur 1977-78 1978-79 1979-80 1980-81 1981-82 1982-83 1983-84 1984-85 1985-86 1986-87 1987-88 1988-89 1990-91 1991-93 1993-94 1994-95 1995-96 1996-97 1997-98 1996-97	Roddreka Rogers Roddreka Rogers Roddreka Rogers Roddreka Rogers Roddreka Rogers Zaire O'Neil Zaire O'Neil EE THROW PERCENTA 35 attempts) Lisa Lovett Karen Rainwater Teresa Lopez Jennifer Hendershott Teresa Lopez Kate Brandt Kate Brandt Tory Ehle Dolores Bootz Tory Ehle Marielle Walker Marielle Walker Karen Lounsbury Karen Lounsbury Karen Lounsbury Joyce Pierce Joyce Pierce Kisha Ford Carla Munnion Carla Munnion Carla Munnion Betsy Foy	.512 .562 .596 .548 .505 .517 GE .615 .783 .718 .667 .802 .805 .824 .800 .797 .824 .800 .797 .824 .801 .824 .833 .811 .803 .812 .841 .724 .738 .733 .812	2016-17 2017-18 1976-77 1977-78 1978-79 1979-80 1980-81 1981-82 1982-83 1983-84 1984-85 1985-86 1986-87 1997-98 1999-91 1991-92 1992-93 1993-94 1994-95 1995-96 1996-99 1999-00 2000-01 2001-02 2002-03 2003-04	Chanin Scott (6-12) Francesca Pan (79-242) REBOUNDS Bonnie Tate Bonnie Tate Bonnie Tate LeeAnn Woodhull Teresa Lopez Cindy Cochran Cindy Cochran Kirsten Weinert Cindy Cochran Dolores Bootz Dolores Bootz Dolores Bootz Theresa Gernatt Theresa Gernatt Theresa Gernatt Joyce Pierce Joyce Pierce Joyce Pierce Kisha Ford Ki	.500 .326 .326 .333 .286 .248 .215 .236 .221 .212 .166 .266 .310 .283 .228 .192 .247 .298 .219 .233 .234 .172 .232 .198 .236 .239 .239 .239 .239 .239 .239 .239 .239	2011-12 2012-13 2013-14 2014-15 2015-16 2016-17 2017-18 1979-80 1980-81 1981-82 1982-83 1983-84 1984-85 1985-86 1986-87 1997-98 1999-90 1990-91 1991-92 1992-93 1993-96 1995-96 1996-97 1997-98 1998-99 1998-99 1998-99 1998-99 1998-99 1999-00 2000-01 2001-02	Sasha Goodlett Tyaunna Marshall Tyaunna Marshall Roddreka Rogers Roddreka Rogers Elo Edeferioka	7.7 8.4 7.6 9.9 7.7 6.0 6.5 S 70 96 72 102 100 112 123 119 142 199 173 83 101 104 108 220 123 100 126 120 121 123 123 124 125 127 127 128 129 129 129 129 129 129 129 129 129 129
1977-78 1978-79 1979-80 1980-81 1981-82 1982-83 1983-84 1984-85 1985-86 1986-87 1997-98 1999-90 1990-91 1991-92 1992-93 1993-94 1994-95 1995-96 1996-97 1997-98 1998-90 2000-01 2001-02 2002-03 2003-04 2004-06 2005-06	SCORING AVERAGE Bonnie Tate Bonnie Tate Bonnie Tate Bonnie Tate LeeAnn Woodhull LeeAnn Woodhull Kate Brandt LeeAnn Woodhull Kate Brandt Dolores Bootz Dolores Bootz Dolores Bootz Dolores Bootz Dolores Bootz Dolores Bootz Varen Lounsbury Karen Lounsbury Karen Lounsbury Karen Lounsbury Joyce Pierce Joyce Pierce Joyce Pierce Kisha Ford Kisha Ford Kenya Williams Niesha Butler Jaime Kruppa Niesha Butler Sonja Mallory Sonja Mallory Sonja Mallory Fallon Stokes Stephanie Higgs Chioma Nnamaka Stephanie Higgs	13.6 16.3 13.8 14.6 13.8 13.8 12.9 14.3 17.9 18.1 18.5 20.6 19.3 16.5 19.3 16.5 19.3 16.5 19.3 11.8 19.3 11.8 19.1 16.2 16.2 17.2 20.3 11.8 19.4 10.4 11.6 11.6 11.6 11.6 11.6 11.6 11.6 11	2012-13 2013-14 2013-14 2014-15 2015-16 2016-17 2017-18 FR (Minimum 1976-77 1977-78 1978-79 1982-83 1983-84 1984-85 1985-86 1986-88 1988-89 1990-91 1991-92 1992-93 1993-94 1994-95 1995-96 1996-97 1997-98 1998-99 1999-00	Roddreka Rogers Roddreka Rogers Roddreka Rogers Roddreka Rogers Zaire O'Neil Zaire O'Neil EE THROW PERCENTA 35 attempts) Lisa Lovett Karen Rainwater Teresa Lopez Jennifer Hendershott Teresa Lopez Kate Brandt Kate Brandt Kate Brandt Tory Ehle Dolores Bootz Tory Ehle Marielle Walker Marielle Walker Karen Lounsbury Karen Lounsbury Karen Lounsbury Karen Lounsbury Joyce Pierce Joyce Pierce Kisha Ford Carla Munnion Carla Munnion Betsy Foy Kenya Williams	.512 .562 .596 .548 .505 .517 .615 .783 .718 .667 .802 .805 .826 .712 .785 .824 .800 .797 .826 .851 .803 .811 .803 .812 .841 .724 .738 .773 .781 .864	2016-17 2017-18 1976-77 1977-78 1978-79 1979-80 1980-81 1981-82 1982-83 1983-84 1984-85 1985-86 1986-87 1997-98 1999-91 1991-92 1992-93 1993-94 1994-95 1995-96 1996-97 1997-98 1998-99 1999-00 2000-01 2001-02 2002-03 2003-04 2004-05	Chanin Scott (6-12) Francesca Pan (79-242) REBOUNDS Bonnie Tate Bonnie Tate Bonnie Tate Lee-Ann Woodhull Teresa Lopez Cindy Cochran Cindy Cochran Kirsten Weinert Cindy Cochran Dolores Bootz Dolores Bootz Dolores Bootz Theresa Gernatt Theresa Gernatt Joyce Pierce Joyce Pierce Joyce Pierce Kisha Ford Kisha	.500 .326 .326 .333 .286 .248 .215 .236 .221 .212 .166 .266 .310 .283 .228 .192 .247 .298 .219 .233 .234 .172 .232 .198 .232 .198 .233 .234 .235 .236 .239 .239 .231 .232 .232 .232 .232 .233 .234 .235 .236 .237 .237 .238 .238 .238 .238 .238 .238 .238 .238	2011-12 2012-13 2013-14 2014-15 2015-16 2016-17 2017-18 1979-80 1980-81 1981-82 1982-83 1983-84 1984-85 1985-86 1986-87 1987-88 1988-89 1989-90 1990-11 1991-92 1992-93 1993-94 1994-95 1995-97 1997-98 1998-97 1999-00 2000-01 2001-02 2002-03	Sasha Goodlett Tyaunna Marshall Tyaunna Marshall Tyaunna Marshall Roddreka Rogers Roddreka Rogers Elo Edeferioka Elo Edeferioka Elo Edeferioka Mary Giambruno Karen Rainwater Kate Brandt Anita Malone Kate Brandt Tory Ehle Anita Malone Tory Ehle Val Avant Ida Neal Carmen Davis Carmen Davis Carmen Davis Carmen Davis Carmen Davis Selena Baldwin Kisha Ford Tiffany Martin Shelli Novotny Niesha Butler Nina Bärlin Alex Stewart Nina Bärlin Alex Stewart	7.7 8.4 7.6 9.9 7.7 6.0 6.5 S 70 96 72 102 100 112 123 119 142 199 173 83 101 104 108 220 123 100 126 120 117 90 135
1977-78 1978-79 1979-80 1980-81 1981-82 1982-83 1983-84 1984-85 1985-86 1986-87 1997-91 1991-92 1992-93 1993-90 1999-91 1991-92 1995-96 1996-97 1997-98 1998-99 1999-90 1990-01 2001-02 2002-03 2003-04 2004-05 2005-06 2006-07 2007-08	SCORING AVERAGE Bonnie Tate Bonnie Tate Bonnie Tate LeeAnn Woodhull LeeAnn Woodhull Kate Brandt LeeAnn Woodhull Kate Brandt Dolores Bootz Dolores Bootz Dolores Bootz Dolores Bootz Varen Lounsbury Karen Lounsbury Karen Lounsbury Karen Lounsbury Karen Lounsbury Joyce Pierce Joyce Pierce Joyce Pierce Kisha Ford Kisha Ford Kenya Williams Niesha Butler Jaime Kruppa Niesha Butler Sonja Mallory Fallon Stokes Stephanie Higgs Chioma Nnamaka Stephanie Higgs Janie Mitchell	13.6 16.3 13.8 14.6 13.8 13.8 12.9 14.3 17.9 18.1 18.5 20.6 19.3 16.5 19.3 16.5 19.3 16.5 19.3 11.8 19.1 16.2 20.3 11.8 19.3 10.4 15.6 14.1 16.2 16.4 17.2 17.2 18.6 19.3 10.4 10.4 10.4 10.4 10.4 10.4 10.4 10.4	2012-13 2013-14 2014-15 2015-16 2016-17 2017-18 FR (Minnum 1976-77 1977-78 1978-79 1979-80 1980-81 1981-82 1982-83 1983-84 1984-85 1985-86 1986-87 1997-92 1992-93 1991-92 1992-93 1993-94 1994-95 1995-96 1996-97 1997-99 1998-99 1998-90 1999-00 2000-01	Roddreka Rogers Roddreka Rogers Roddreka Rogers Roddreka Rogers Zaire O'Neil Zaire O'Neil EE THROW PERCENTA 35 attempts) Lisa Lovett Karen Rainwater Teresa Lopez Jennifer Hendershott Teresa Lopez Kate Brandt Kate Brandt Kate Brandt Tory Ehle Dolores Bootz Tory Ehle Marielle Walker Marielle Walker Karen Lounsbury Karen Lounsbury Karen Lounsbury Joyce Pierce Joyce Pierce Kisha Ford Carla Munnion Carla Munnion Carla Munnion Betsy Foy Kenya Williams Amy Lingenfelder	.512 .562 .596 .548 .505 .517 .615 .783 .718 .667 .802 .805 .826 .712 .785 .824 .800 .797 .826 .851 .803 .811 .724 .738 .773 .781 .864 .727 .737	2016-17 2017-18 1976-77 1977-78 1978-79 1979-80 1980-81 1981-82 1982-83 1983-84 1984-85 1985-86 1986-7 1997-92 1992-93 1991-92 1992-93 1993-94 1994-95 1995-96 1996-97 1997-92 2002-03 2002-03 2002-03 2002-06	Chanin Scott (6-12) Francesca Pan (79-242) REBOUNDS Bonnie Tate Bonnie Tate Bonnie Tate LeeAnn Woodhull Teresa Lopez Cindy Cochran Cindy Cochran Kirsten Weinert Cindy Cochran Dolores Bootz Dolores Bootz Dolores Bootz Theresa Gernatt Theresa Gernatt Theresa Gernatt Theresa Ford Kisha	.500 .326 .326 .333 .286 .248 .215 .236 .221 .212 .166 .266 .310 .283 .228 .192 .247 .298 .219 .233 .234 .172 .232 .198 .233 .234 .239 .239 .239 .239 .239 .239 .239 .239	2011-12 2012-13 2013-14 2014-15 2015-16 2016-17 2017-18 1979-80 1980-81 1981-82 1982-83 1983-84 1984-85 1985-86 1986-87 1987-88 1988-89 1989-90 1990-91 1991-92 1992-93 1993-94 1994-95 1995-96 1995-96 1995-97 1997-98 1998-99 1999-00 2001-01 2001-02 2002-03 2003-04	Sasha Goodlett Tyaunna Marshall Tyaunna Marshall Tyaunna Marshall Roddreka Rogers Roddreka Rogers Elo Edeferioka Elo Edeferioka Mary Giambruno Karen Rainwater Kate Brandt Anita Malone Kate Brandt Tory Ehle Anita Malone Tory Ehle Val Avant Ida Neal Carmen Davis Carmen Davis Carmen Davis Selena Baldwin Kisha Ford Tiffany Martin Tiffany Martin Tiffany Martin Tiffany Martin Shelli Novotry Niesha Butler Nina Bärfin Alex Stewart	7.7 8.4 7.6 9.9 7.7 6.0 6.5 8 70 96 72 102 100 112 123 119 142 199 173 83 101 104 108 220 123 100 126 127 129 121 121 121 121 121 121 121 121 121
1977-78 1978-79 1979-80 1980-81 1981-82 1982-83 1983-84 1984-85 1985-86 1986-87 1987-88 1988-89 1990-91 1991-92 1992-93 1993-94 1994-95 1995-96 1996-97 1997-98 1998-99 1999-00 2000-01 2001-02 2002-03 2003-04 2004-05 2005-06 2006-07 2007-08 2006-07	SCORING AVERAGE Bonnie Tate Bonnie Tate Bonnie Tate Bonnie Tate LeeAnn Woodhull LeeAnn Woodhull Kate Brandt LeeAnn Woodhull Kate Brandt Dolores Bootz Dolores Bootz Dolores Bootz Dolores Bootz Varen Lounsbury Karen Lounsbury Joyce Pierce Joyce Pierce Joyce Pierce Joyce Pierce Kisha Ford Kisha Ford Kisha Ford Kenya Williams Niesha Butler Jaime Kruppa Niesha Butler Sonja Mallory Fallon Stokes Stephanie Higgs Chioma Nnamaka Stephanie Higgs Janie Mitchell Alex Montgomery	13.6 16.3 13.8 14.6 13.8 13.8 12.9 14.3 17.9 18.1 18.5 20.6 19.3 16.5 19.3 16.5 19.3 11.8 19.1 16.2 18.6 17.2 20.3 11.8 19.3 10.4 15.6 14.1 15.6 14.1 16.2 16.4 13.3 12.4 15.4 16.4 13.7	2012-13 2013-14 2014-15 2015-16 2016-17 2017-18 FR (Minimum 1976-77 1977-78 1978-79 1980-81 1981-82 1982-83 1983-84 1984-85 1985-86 1986-87 1987-88 1989-90 1990-91 1991-92 1992-93 1993-94 1995-96 1996-97 1997-98 1998-90 1999-00 2000-01 2001-02	Roddreka Rogers Roddreka Rogers Roddreka Rogers Roddreka Rogers Roddreka Rogers Zaire O'Neil Zaire O'Neil EE THROW PERCENTA 35 attempts) Lisa Lovett Karen Rainwater Teresa Lopez Jennifer Hendershott Teresa Lopez Kate Brandt Tory Shle Dolores Bootz Tory Shle Marielle Walker Marielle Walker Marielle Walker Karen Lounsbury Karen Lounsbury Karen Lounsbury Karen Lounsbury Joyce Pierce Joyce Pierce Kisha Ford Carla Munnion Carla Munnion Betsy Foy Kenya Williams Amy Lingenfelder Alex Stewart Nefertiti Walker	.512 .562 .566 .548 .505 .517 GE .615 .783 .718 .667 .802 .805 .826 .712 .785 .824 .800 .797 .826 .851 .803 .812 .841 .724 .738 .733 .781 .864 .773 .781	2016-17 2017-18 1976-77 1977-78 1978-79 1979-80 1980-81 1981-82 1982-83 1983-84 1984-85 1985-86 1986-87 1997-98 1999-90 1990-91 1991-92 1992-93 1993-94 1994-95 1995-96 1996-97 1997-98 1998-90 2000-01 2001-02 2002-03 2003-04 2004-05 2005-06 2006-07	Chanin Scott (6-12) Francesca Pan (79-242) REBOUNDS Bonnie Tate Bonnie Tate Bonnie Tate Bonnie Tate Lee Ann Woodhull Teresa Lopez Cindy Cochran Cindy Cochran Kirsten Weinert Cindy Cochran Dolores Bootz Dolores Bootz Dolores Bootz Theresa Gernatt Theresa Gernatt Theresa Gernatt Joyce Pierce Joyce Pierce Joyce Pierce Kisha Ford	.500 .326 .326 .333 .286 .248 .215 .236 .221 .212 .166 .266 .310 .283 .228 .192 .247 .298 .219 .233 .234 .172 .232 .198 .233 .234 .236 .237 .238 .238 .238 .238 .238 .238 .238 .238	2011-12 2012-13 2013-14 2014-15 2015-16 2016-17 2017-18 1979-80 1980-81 1981-82 1982-83 1983-84 1984-85 1985-86 1986-89 1990-91 1991-92 1992-93 1993-94 1994-95 1995-96 1996-97 1997-98 1998-99 1999-00 2000-01 2001-02 2002-03 2003-04 2004-05	Sasha Goodlett Tyaunna Marshall Tyaunna Marshall Tyaunna Marshall Tyaunna Marshall Roddreka Rogers Roddreka Rogers Elo Edeferioka Elo Edeferioka Mary Giambruno Karen Rainwater Kate Brandt Anita Malone Kate Brandt Tory Ehle Anita Malone Tory Ehle Val Avant Ida Neal Carmen Davis	7.7 8.4 7.6 9.9 7.7 6.0 6.5 S 70 96 72 102 100 112 123 119 142 199 173 83 3101 104 108 220 123 100 126 120 117 90 135 172 165 172
1977-78 1978-79 1979-80 1980-81 1981-82 1982-83 1983-84 1984-85 1985-86 1986-87 1997-91 1991-92 1992-93 1993-94 1994-95 1995-96 1995-96 1996-97 1997-92 1998-99 1999-00 2000-01 2001-02 2010-02 2002-03 2003-04 2004-05 2005-06 2006-07 2007-08 2008-09 2009-10	SCORING AVERAGE Bonnie Tate Bonnie Tate Bonnie Tate Bonnie Tate LeeAnn Woodhull Kate Brandt LeeAnn Woodhull Kate Brandt Dolores Bootz Dolores Bootz Dolores Bootz Dolores Bootz Dolores Bootz Dolores Bootz Polores Bootz Dolores Bootz Dolores Bootz Dolores Bootz Dolores Bootz Dolores Bootz Saren Lounsbury Karen Lounsbury Joyce Pierce Joyce Pierce Joyce Pierce Kisha Ford Kisha Ford Kisha Ford Kenya Williams Niesha Butler Jaime Kruppa Niesha Butler Sonja Mallory Sonja Mallory Fallon Stokes Stephanie Higgs Janie Mitchell Alex Montgomery Brigitte Ardossi	13.6 16.3 13.8 14.6 13.8 13.8 12.9 14.3 17.9 18.1 18.5 20.6 19.3 16.5 19.3 16.5 19.3 11.8 19.1 16.2 18.6 17.2 20.3 11.8 19.3 10.4 15.6 14.1 15.6 14.1 16.2 16.4 13.3 12.4 15.4 16.4 16.7 16.1	2012-13 2013-14 2014-15 2015-16 2016-17 2017-18 FR (Minimum 1976-77 1977-78 1978-79 1979-80 1980-81 1981-82 1982-83 1983-84 1984-85 1985-86 1996-87 1987-98 1999-91 1991-92 1992-93 1993-94 1994-95 1995-96 1996-97 1997-98 1998-99 1999-91 1991-92 2002-03	Roddreka Rogers Roddreka Rogers Roddreka Rogers Roddreka Rogers Zaire O'Neil Zaire O'Neil EE THROW PERCENTA 35 attempts) Lisa Lovett Karen Rainwater Teresa Lopez Jennifer Hendershott Teresa Lopez Kate Brandt Kate Brandt Tory Ehle Dolores Bootz Tory Ehle Marielle Walker Marielle Walker Marielle Walker Karen Lounsbury Karen Lounsbury Joyce Pierce Joyce Pierce Joyce Pierce Joyce Pierce Kisha Ford Carla Munnion Carla Munnion Betsy Foy Kenya Williams Amy Lingenfelder Alex Stewart Nefertiti Walker	.512 .562 .596 .548 .505 .517 GE .615 .783 .718 .667 .802 .805 .826 .712 .785 .824 .800 .797 .826 .851 .803 .812 .841 .724 .738 .738 .738 .738 .738 .738 .738 .738	2016-17 2017-18 1976-77 1977-78 1978-79 1979-80 1980-81 1981-82 1982-83 1983-84 1985-86 1986-87 1987-88 1988-99 1990-91 1991-92 1992-93 1993-94 1994-95 1995-90 1999-00 2000-01 2001-02 2002-03 2003-04 2004-05 2005-06 2006-07 2007-08	Crianin Scott (6-12) Francesca Pan (79-242) REBOUNDS Bonnie Tate Bonnie Tate Bonnie Tate LeeAnn Woodhull Teresa Lopez Cindy Cochran Cindy Cochran Kirsten Weinert Cindy Cochran Dolores Bootz Dolores Bootz Dolores Bootz Theresa Gernatt Theresa Gernatt Theresa Gernatt Joyce Pierce Joyce Pierce Joyce Pierce Kisha Ford K	.500 .326 .326 .333 .286 .248 .215 .236 .221 .212 .166 .266 .310 .283 .228 .192 .247 .298 .219 .233 .234 .172 .232 .198 .233 .234 .237 .238 .239 .239 .239 .239 .239 .239 .239 .239	2011-12 2012-13 2013-14 2014-15 2015-16 2016-17 2017-18 1979-80 1980-81 1981-82 1982-83 1983-84 1984-85 1985-86 1986-87 1999-91 1991-92 1992-93 1993-94 1994-95 1995-96 1996-97 1997-99 1999-00 2000-01 2001-02 2002-03 2003-06	Sasha Goodlett Tyaunna Marshall Tyaunna Marshall Tyaunna Marshall Tyaunna Marshall Roddreka Rogers Roddreka Rogers Elo Edeferioka Elo Edeferioka Mary Giambruno Karen Rainwater Kate Brandt Anita Malone Kate Brandt Tory Ehle Val Avant Ida Neal Carmen Davis Carmen Baldwin Kisha Ford Tiffany Martin Tiffany Martin Tiffany Martin Tiffany Martin Shelli Novotny Niesha Butter Nina Bärtin Alex Stewart Nina Bärtin Alex Stewart Jill Ingram Jill Ingram	7.7 8.4 7.6 9.9 7.7 6.0 6.5 S 70 96 72 102 100 112 123 119 142 199 173 83 101 104 108 220 123 100 126 127 129 123 100 110 110 110 110 110 110 110 110 11
1977-78 1978-79 1979-80 1980-81 1981-82 1982-83 1983-84 1984-85 1985-86 1986-87 1997-98 1990-91 1991-92 1992-93 1993-94 1994-95 1995-96 1996-97 1997-98 1999-00 2000-01 2001-02 2002-03 2003-04 2004-05 2006-07 2007-08 2008-09 2009-10 2001-01	SCORING AVERAGE Bonnie Tate Bonnie Tate Bonnie Tate Bonnie Tate LeeAnn Woodhull LeeAnn Woodhull Kate Brandt LeeAnn Woodhull Kate Brandt Dolores Bootz Dolores Bootz Dolores Bootz Dolores Bootz Dolores Bootz Varen Lounsbury Karen Lounsbury Karen Lounsbury Joyce Pierce Joyce Pierce Joyce Pierce Kisha Ford Kisha Ford Kisha Ford Kenya Williams Niesha Butler Jaime Kruppa Niesha Butler Sonja Mallory Sonja Mallory Sonja Mallory Sanie Mitchell Alex Montgomery Brigitte Ardossi Alex Montgomery Brigitte Ardossi Alex Montgomery	13.6 16.3 13.8 14.6 13.8 12.9 14.3 17.9 18.1 18.5 20.6 19.3 16.5 19.3 18.1 19.1 16.2 20.3 11.8 19.3 11.8 19.3 11.8 19.3 11.8 19.3 11.8 19.3 11.8 19.3 11.8 19.3 11.8 19.3 11.8 19.3 11.8 19.3 11.8 19.3 11.8 19.3 11.8 19.3 11.8 19.3 11.8 19.3 19.3 19.3 19.4 19.3 19.3 19.3 19.3 19.3 19.3 19.3 19.3	2012-13 2013-14 2014-15 2015-16 2016-17 2017-18 FR (Minimur 1977-78 1978-79 1979-80 1980-81 1981-82 1982-83 1983-84 1984-85 1985-80 1989-90 1990-91 1991-92 1992-93 1993-94 1994-95 1995-96 1996-97 1997-98 1998-99 1999-00 2000-01 2001-02 2002-03 2003-04	Roddreka Rogers Roddreka Rogers Roddreka Rogers Roddreka Rogers Zaire O'Neil Zaire O'Neil EE THROW PERCENTA 35 attempts) Lisa Lovett Karen Rainwater Teresa Lopez Jennifer Hendershott Teresa Lopez Kate Brandt Kate Brandt Tory Ehle Dolores Bootz Tory Ehle Marielle Walker Marielle Walker Marielle Walker Karen Lounsbury Karen Lounsbury Karen Lounsbury Karen Lounsbury Karen Marielle Walker Marielle Walker Marielle Walker Marielle Walker Karen Lounsbury Karen Lounsbury Karen Lounsbury Joyce Pierce Joyce Pierce Kisha Ford Carla Munnion Carla Munnion Betsy Foy Kenya Williams Amy Lingenfelder Alex Stewart Megan Harpring	.512 .562 .566 .548 .505 .517 .517 .615 .783 .718 .667 .805 .826 .712 .785 .824 .800 .797 .826 .851 .800 .797 .826 .851 .800 .797 .826 .851 .800 .773 .781 .800 .783 .781 .864 .727 .737 .800 .788 .885 .788 .885 .788 .885 .788 .788	2016-17 2017-18 1976-77 1977-78 1978-79 1979-80 1980-81 1981-82 1982-83 1983-84 1984-85 1985-86 1986-87 1997-98 1999-91 1991-92 1992-93 1993-94 1994-95 1995-96 1996-97 1997-98 1998-99 1999-00 2000-01 2001-02 2002-03 2003-04 2004-05 2005-06 2006-07 2007-08 2008-09	Chanin Scott (6-12) Francesca Pan (79-242) REBOUNDS Bonnie Tate Bonnie Tate Bonnie Tate Lee-Ann Woodhull Teresa Lopez Cindy Cochran Cindy Cochran Kirsten Weinert Cindy Cochran Dolores Bootz Dolores Bootz Dolores Bootz Theresa Gernatt Joyce Pierce Joyce Pierce Joyce Pierce Kisha Ford	.500 .326 .326 .333 .286 .248 .215 .236 .221 .212 .166 .266 .310 .283 .228 .192 .247 .298 .219 .233 .234 .172 .232 .198 .239 .239 .239 .239 .239 .239 .239 .239	2011-12 2012-13 2013-14 2014-15 2015-16 2016-17 2017-18 1979-80 1980-81 1981-82 1982-83 1983-84 1984-85 1985-86 1986-87 1987-98 1989-90 1991-92 1992-93 1993-94 1994-95 1995-96 1996-97 1997-98 1998-97 1997-98 1998-90 2000-01 2001-02 2002-03 2003-04 2005-06 2006-07	Sasha Goodlett Tyaunna Marshall Tyaunna Marshall Roddreka Rogers Roddreka Rogers Elo Edeferioka Mary Giambruno Karen Rainwater Kate Brandt Anita Malone Kate Brandt Tory Ehle Anita Malone Tory Ehle Val Avant Ida Neal Carmen Davis Carmen Davis Carmen Davis Carmen Davis Carmen Davis Carmen Davis Selena Baldwin Kisha Ford Tiffany Martin Tiffany Martin Tiffany Martin Tiffany Martin Shelli Novotny Niesha Butler Nina Bärfin Alex Stewart Alex Stewart Alex Stewart Jill Ingram Jill Ingram Stephanie Higgs	7.7 8.4 7.6 9.9 7.7 6.0 6.5 S 70 96 72 102 100 112 123 119 142 199 173 83 101 104 108 220 123 100 126 120 121 127 128 129 129 129 129 129 129 129 129 129 129
1977-78 1978-79 1979-80 1980-81 1981-82 1982-83 1983-84 1984-85 1985-86 1986-7 1987-88 1989-90 1990-91 1991-92 1992-93 1993-94 1994-95 1995-96 1996-97 1997-99 1998-99 1999-00 2000-01 2001-02 2002-03 2003-06 2006-07 2007-08 2008-09 2009-10 2010-11 2011-12	SCORING AVERAGE Bonnie Tate Bonnie Tate Bonnie Tate Bonnie Tate LeeAnn Woodhull LeeAnn Woodhull Kate Brandt LeeAnn Woodhull Kate Brandt Dolores Bootz Dolores Bootz Dolores Bootz Dolores Bootz Varen Lounsbury Karen Lounsbury Karen Lounsbury Karen Lounsbury Joyce Pierce Joyce Pierce Joyce Pierce Joyce Pierce Kisha Ford Kisha Ford Kenya Williams Niesha Butler Jaime Kruppa Niesha Butler Sonja Mallory Sonja Mallory Fallon Stokes Stephanie Higgs Janie Mitchell Alex Montgomery Brigitte Ardossi Alex Montgomery Sasha Goodlett	13.6 16.3 13.8 14.6 13.8 13.8 12.9 14.3 17.9 18.1 18.5 20.6 19.3 18.1 19.3 16.5 19.3 11.8 19.3 11.8 19.3 11.8 19.3 11.8 19.3 11.8 19.3 11.8 19.3 11.8 19.3 11.8 19.3 11.8 19.3 11.8 19.3 11.8 19.3 11.8 19.3 11.8 19.3 11.8 19.3 11.8 19.3 11.8 19.3 11.8 19.3 11.8 19.3 11.8 19.3 11.8 11.8 11.8 11.8 11.8 11.8 11.8 11	2012-13 2013-14 2014-15 2015-16 2016-17 2017-18 FR (Minimum 1976-77 1977-78 1978-79 1980-81 1981-82 1982-83 1983-84 1984-85 1985-86 1986-87 1990-91 1991-92 1992-93 1993-94 1994-95 1995-96 1996-97 1997-98 1998-99 1999-00 2000-01 2001-02 2002-03 2003-04 2004-05	Roddreka Rogers Roddreka Rogers Roddreka Rogers Roddreka Rogers Zaire O'Neil Zaire O'Neil EE THROW PERCENTA 35 attempts) Lisa Lovett Karen Rainwater Teresa Lopez Jennifer Hendershott Teresa Lopez State Brandt Kate Brandt Kate Brandt Tory Ehle Dolores Bootz Tory Ehle Marielle Walker Marielle Walker Karen Lounsbury Karen Lounsbury Karen Lounsbury Joyce Pierce Joyce Pierce Joyce Pierce Kisha Ford Carla Munnion Carla Munn	.512 .562 .596 .548 .505 .517 .615 .783 .718 .667 .802 .805 .826 .712 .785 .824 .800 .797 .826 .851 .803 .811 .803 .812 .841 .724 .738 .773 .781 .864 .727 .737 .800 .788 .864 .727 .737 .800 .788 .803 .788 .773 .781 .864 .727 .737 .800 .788 .798 .798 .798 .798 .798 .798 .798	2016-17 2017-18 1976-77 1977-78 1978-79 1979-80 1980-81 1981-82 1982-83 1983-84 1984-85 1985-86 1986-87 1997-98 1999-91 1991-93 1993-94 1994-95 1995-96 1996-97 1997-98 1998-99 1999-00 2000-01 2001-02 2002-03 2003-04 2004-05 2005-06 2006-07 2007-08 2008-09 2009-10	Chanin Scott (6-12) Francesca Pan (79-242) REBOUNDS Bonnie Tate Bonnie Tate Bonnie Tate LeeAnn Woodhull Teresa Lopez Cindy Cochran Cindy Cochran Cindy Cochran Cindy Cochran Dolores Bootz Dolores Bootz Dolores Bootz Theresa Gernatt Theresa Gernatt Joyce Pierce Joyce Pierce Joyce Pierce Kisha Ford Kisha For	.500 .326 .326 .333 .286 .248 .215 .236 .221 .212 .166 .266 .310 .283 .228 .192 .247 .298 .219 .233 .234 .172 .233 .234 .172 .233 .234 .172 .233 .238 .238 .239 .239 .239 .239 .239 .239 .239 .239	2011-12 2012-13 2013-14 2014-15 2015-16 2016-17 2017-18 1979-80 1980-81 1981-82 1982-83 1983-84 1984-85 1985-86 1986-87 1987-98 1989-90 1990-91 1991-92 1992-93 1993-94 1994-95 1995-97 1997-98 1998-99 1999-00 2000-01 2002-03 2003-04 2004-05 2006-07 2007-08	Sasha Goodlett Tyaunna Marshall Tyaunna Marshall Tyaunna Marshall Roddreka Rogers Roddreka Rogers Elo Edeferioka Elo Edeferioka Mary Giambruno Karen Rainwater Kate Brandt Anita Malone Kate Brandt Tory Ehle Anita Malone Tory Ehle Val Avant Ida Neal Carmen Davis Carmen Davis Carmen Davis Carmen Davis Carmen Davis Hifany Martin Tiffany	7.7 8.4 7.6 9.9 7.7 6.0 6.5 S 70 96 72 102 100 112 123 119 142 199 173 83 101 104 108 220 123 100 126 120 117 90 135 172 165 71 87 87
1977-78 1978-79 1979-80 1980-81 1981-82 1982-83 1983-84 1984-85 1985-86 1986-87 1987-88 1989-90 1990-91 1991-92 1992-93 1993-94 1994-95 1995-96 1996-97 1997-98 1998-90 2000-01 2001-02 2002-03 2003-04 2004-05 2005-06 2006-07 2007-08 2008-09 2009-10 2010-11 2011-11 2011-11 2012-13	SCORING AVERAGE Bonnie Tate Bonnie Tate Bonnie Tate LeeAnn Woodhull LeeAnn Woodhull Kate Brandt LeeAnn Woodhull Kate Brandt Dolores Bootz Dolores Bootz Dolores Bootz Dolores Bootz Varen Lounsbury Karen Lounsbury Karen Lounsbury Karen Lounsbury Karen Lounsbury Joyce Pierce Joyce Pierce Joyce Pierce Kisha Ford Kisha Ford Kenya Williams Niesha Butler Sonja Mallory Sonja Mallory Fallon Stokes Stephanie Higgs Chioma Nnamaka Stephanie Higgs Janie Mitchell Alex Montgomery Brigitte Ardossi Alex Montgomery Sasha Goodlett Tyaunna Marshall	13.6 16.3 13.8 14.6 13.8 13.8 12.9 14.3 17.9 18.1 18.5 20.6 19.3 16.5 19.3 16.5 19.3 11.8 19.1 16.2 20.3 11.8 19.3 10.4 15.6 14.1 16.2 16.4 13.3 12.4 15.4 16.4 13.7 16.4 13.7 16.4 13.7 16.4 13.7 16.4 17.9 18.1 18.1 18.1 18.1 18.1 18.1 18.1 18	2012-13 2013-14 2014-15 2015-16 2016-17 2017-18 FR (Minmum 1976-77 1977-78 1978-79 1979-80 1980-81 1981-82 1982-83 1983-84 1984-85 1985-86 1986-87 1997-98 1999-90 1990-91 1991-92 1992-93 1995-96 1996-97 1997-98 1995-96 1996-97 1997-98 1998-99 1999-00 2000-01 2001-02 2002-03 2003-04 2004-05 2005-06	Roddreka Rogers Roddreka Rogers Roddreka Rogers Roddreka Rogers Zaire O'Neil Zaire O'Neil Zaire O'Neil EE THROW PERCENTA 35 attempts) Lisa Lovett Karen Rainwater Teresa Lopez Jennifer Hendershott Teresa Lopez Kate Brandt Kate Brandt Tory Ehle Dolores Bootz Tory Ehle Marielle Walker Marielle Walker Marielle Walker Karen Lounsbury Karen Lounsbury Karen Lounsbury Joyce Pierce Joyce Pierce Kisha Ford Carla Munnion Carla Munnion Carla Munnion Betsy Foy Kenya Williams Amy Lingenfelder Alex Stewart Nefertiti Walker Alex Stewart Nefertiti Walker Alex Stewart Megan Harpring Chioma Nnamaka Janie Mitchell	.512 .562 .596 .548 .505 .517 GE .615 .783 .718 .667 .802 .805 .826 .712 .785 .824 .800 .797 .826 .851 .803 .812 .841 .724 .738 .773 .781 .800 .785 .824 .800 .797 .826 .851 .803 .812 .841 .724 .738 .738 .737 .737 .800 .788 .788 .788 .788 .788 .788 .78	2016-17 2017-18 1976-77 1977-78 1978-79 1979-80 1980-81 1981-82 1982-83 1983-84 1984-85 1985-86 1986-87 1997-92 1992-93 1991-92 1992-93 1993-94 1994-95 1995-96 1996-97 1997-92 2002-03 2003-04 2004-05 2005-06 2006-07 2007-08 2008-09 2009-10 2001-01	Chanin Scott (6-12) Francesca Pan (79-242) REBOUNDS Bonnie Tate Bonnie Tate Bonnie Tate Lee Ann Woodhull Teresa Lopez Cindy Cochran Cindy Cochran Cindy Cochran Cindy Cochran Lindy Cochran Lindy Cochran Dolores Bootz Dolores Bootz Dolores Bootz Dolores Bootz Theresa Gernatt Theresa Gernatt Theresa Gernatt Joyce Pierce Joyce Pierce Joyce Pierce Kisha Ford Kisha	.500 .326 .326 .333 .286 .248 .215 .236 .221 .212 .166 .266 .310 .283 .228 .192 .247 .298 .219 .233 .234 .172 .232 .198 .233 .234 .172 .232 .198 .233 .234 .172 .232 .198 .233 .234 .236 .239 .237 .238 .238 .238 .238 .238 .238 .238 .238	2011-12 2012-13 2013-14 2014-15 2015-16 2016-17 2017-18 1979-80 1980-81 1981-82 1982-83 1983-84 1984-85 1985-86 1986-87 1987-98 1989-90 1990-91 1991-92 1992-93 1993-94 1994-95 1995-97 1997-98 1998-99 1999-00 2000-01 2002-03 2003-04 2004-05 2006-07 2007-08	Sasha Goodlett Tyaunna Marshall Tyaunna Marshall Roddreka Rogers Roddreka Rogers Elo Edeferioka Mary Giambruno Karen Rainwater Kate Brandt Anita Malone Kate Brandt Tory Ehle Anita Malone Tory Ehle Val Avant Ida Neal Carmen Davis Carmen Davis Carmen Davis Carmen Davis Carmen Davis Carmen Davis Selena Baldwin Kisha Ford Tiffany Martin Tiffany Martin Tiffany Martin Tiffany Martin Shelli Novotny Niesha Butler Nina Bärfin Alex Stewart Alex Stewart Alex Stewart Jill Ingram Jill Ingram Stephanie Higgs	7.7 8.4 7.6 9.9 7.7 6.0 6.5 S 70 96 72 102 100 112 123 119 142 199 173 83 101 104 108 220 123 100 126 120 127 127 128 129 129 129 129 129 129 129 129 129 129
1977-78 1978-79 1979-80 1980-81 1981-82 1982-83 1983-84 1984-85 1985-86 1986-87 1987-88 1989-90 1990-91 1991-92 1992-93 1993-94 1994-95 1995-96 1996-97 1997-98 1998-90 2000-01 2001-02 2002-03 2003-04 2004-05 2005-06 2006-07 2007-08 2008-09 2009-10 2010-11 2011-12 2012-13	SCORING AVERAGE Bonnie Tate Bonnie Tate Bonnie Tate Bonnie Tate LeeAnn Woodhull LeeAnn Woodhull Kate Brandt LeeAnn Woodhull Kate Brandt Dolores Bootz Dolores Bootz Dolores Bootz Dolores Bootz Varen Lounsbury Karen Lounsbury Karen Lounsbury Karen Lounsbury Joyce Pierce Joyce Pierce Joyce Pierce Joyce Pierce Kisha Ford Kisha Ford Kenya Williams Niesha Butler Jaime Kruppa Niesha Butler Sonja Mallory Sonja Mallory Fallon Stokes Stephanie Higgs Janie Mitchell Alex Montgomery Brigitte Ardossi Alex Montgomery Sasha Goodlett	13.6 16.3 13.8 14.6 13.8 13.8 12.9 14.3 17.9 18.1 18.5 20.6 19.3 18.1 19.3 16.5 19.3 11.8 19.3 11.8 19.3 11.8 19.3 11.8 19.3 11.8 19.3 11.8 19.3 11.8 19.3 11.8 19.3 11.8 19.3 11.8 19.3 11.8 19.3 11.8 19.3 11.8 19.3 11.8 19.3 11.8 19.3 11.8 19.3 11.8 19.3 11.8 19.3 11.8 19.3 11.8 11.8 11.8 11.8 11.8 11.8 11.8 11	2012-13 2013-14 2014-15 2015-16 2016-17 2017-18 FR (Minmum 1976-77 1977-78 1978-79 1979-80 1980-81 1981-82 1982-83 1983-84 1984-85 1985-86 1986-87 1997-98 1999-90 1990-91 1991-92 1992-93 1995-96 1996-97 1997-98 1995-96 1996-97 1997-98 1998-99 1999-00 2000-01 2001-02 2002-03 2003-04 2004-05 2005-06	Roddreka Rogers Roddreka Rogers Roddreka Rogers Roddreka Rogers Zaire O'Neil Zaire O'Neil EE THROW PERCENTA 35 attempts) Lisa Lovett Karen Rainwater Teresa Lopez Jennifer Hendershott Teresa Lopez State Brandt Kate Brandt Kate Brandt Tory Ehle Dolores Bootz Tory Ehle Marielle Walker Marielle Walker Karen Lounsbury Karen Lounsbury Karen Lounsbury Joyce Pierce Joyce Pierce Joyce Pierce Kisha Ford Carla Munnion Carla Munn	.512 .562 .596 .548 .505 .517 .615 .783 .718 .667 .802 .805 .826 .712 .785 .824 .800 .797 .826 .851 .803 .811 .803 .812 .841 .724 .738 .773 .781 .864 .727 .737 .800 .788 .864 .727 .737 .800 .788 .803 .788 .773 .781 .864 .727 .737 .800 .788 .798 .798 .798 .798 .798 .798 .798	2016-17 2017-18 1976-77 1977-78 1978-79 1979-80 1980-81 1981-82 1982-83 1983-84 1984-85 1985-86 1986-87 1997-92 1992-93 1991-92 1992-93 1993-94 1994-95 1995-96 1996-97 1997-92 2002-03 2003-04 2004-05 2005-06 2006-07 2007-08 2008-09 2009-10 2001-01	Chanin Scott (6-12) Francesca Pan (79-242) REBOUNDS Bonnie Tate Bonnie Tate Bonnie Tate LeeAnn Woodhull Teresa Lopez Cindy Cochran Cindy Cochran Cindy Cochran Cindy Cochran Dolores Bootz Dolores Bootz Dolores Bootz Theresa Gernatt Theresa Gernatt Joyce Pierce Joyce Pierce Joyce Pierce Kisha Ford Kisha For	.500 .326 .326 .333 .286 .248 .215 .236 .221 .212 .166 .266 .310 .283 .228 .192 .247 .298 .219 .233 .234 .172 .233 .234 .172 .233 .234 .172 .233 .238 .238 .239 .239 .239 .239 .239 .239 .239 .239	2011-12 2012-13 2013-14 2014-15 2015-16 2016-17 2017-18 1979-80 1980-81 1981-82 1982-83 1983-84 1984-85 1985-86 1986-87 1987-88 1988-89 1989-90 1990-91 1991-92 1992-93 1993-94 1994-95 1995-96 1996-97 1997-98 1998-99 1999-00 2000-01 2001-02 2002-03 2003-04 2004-05 2005-06 2005-06 2006-09	Sasha Goodlett Tyaunna Marshall Tyaunna Marshall Tyaunna Marshall Roddreka Rogers Roddreka Rogers Elo Edeferioka Elo Edeferioka Mary Giambruno Karen Rainwater Kate Brandt Anita Malone Kate Brandt Tory Ehle Anita Malone Tory Ehle Val Avant Ida Neal Carmen Davis Carmen Davis Carmen Davis Carmen Davis Carmen Davis Hifany Martin Tiffany	7.7 8.4 7.6 9.9 7.7 6.0 6.5 S 70 96 72 102 100 112 123 119 142 199 173 83 101 104 108 220 123 100 126 120 117 90 135 172 165 71 87 87



2010-11	Metra Walthour	132	2010-11	Sasha Goodlett	26
2011-12	Metra Walthour	131	2011-12	Sasha Goodlett	48
2012-13	Dawnn Maye	143	2012-13	Nariah Taylor	20
2013-14	Dawnn Maye	100	2013-14	Shayla Bivins	29
2014-15	Aaliyah Whiteside	77	2014-15	Zaire O'Neil	36
2015-16	Aaliyah Whiteside	90	2015-16	Katarina Vuckovic	17
2016-17	Imani Tilford	119	2016-17	Elo Edeferioka	32
2017-18	Kierra Fletcher	78	2017-18	Lorela Cubai	26

	STE/	ALS	
1979-80	Melinda Ryan		43
1980-81	Kate Brandt		44
1981-82	Kate Brandt		53
1982-83	Anita Malone		80
1983-84	Kate Brandt		70
1984-85	Tory Ehle		53
1985-86	Anita Malone		55
1986-87	Marielle Walker		39
1987-88	Marielle Walker		41
1988-89	lda Neal		62
1989-90	Aimee Weiss		52
1990-91	Joyce Pierce		67
1991-92	Joyce Pierce		71
1992-93	Aimee Weiss		57
1993-94	Kisha Ford		92
1994-95	Tiffany Martin		90
1995-96	Tiffany Martin		81
1996-97	Kisha Ford		62
1997-98	Carla Munnion		29
1998-99	Jaime Kruppa		48
1999-00	Jaime Kruppa		58
2000-01	Regina Tate		58 60
2000-01	Milli Martinez Milli Martinez		51
2001-02	Megan Isom		65
2002-03	Alex Stewart		49
2003-04	Jill Ingram		53
2004-03	Jill Ingram		64
2006-07	Jacqua Williams		95
2007-08	Jacqua Williams		118
2008-09	Jacqua Williams		109
2009-10	Brigitte Ardossi		65
2010-11	Metra Walthour		81
2011-12	Dawnn Maye		80
2012-13	Dawnn Maye		81
2013-14	Tyaunna Marshall		84
2014-15	Kaela Davis		51
2015-16	Imani Tilford		61
	Imani Tilford		92
2017-18	Iman Tilford		72

BLOCKED SHOTS

1979-80	LeeAnn Woodhull	21
1980-81	LeeAnn Woodhull	23
1981-82	LeeAnn Woodhull	17
1982-83	Kirsten Weinert	16
1983-84	Kirsten Weinert	20
1984-85	Dolores Bootz	41
1985-86	Dolores Bootz	56
1986-87	Dolores Bootz	68
1987-88	Dolores Bootz	80
1988-89	Allison Echols	29
1989-90	Aimee Weiss	29
1990-91	Allison Echols	28
1991-92	Lara Kauffman	23
1992-93	Aimee Weiss	28
1993-94	Kathy Dortch	37
1994-95	Joannah Kauffman	49
1995-96	Joannah Kauffman	38
1996-97	Joannah Kauffman	18
1997-98	Joannah Kauffman	65
1998-99	Niesha Butler	20
1999-00	Sonja Mallory	17
2000-01	Sonja Mallory	41
2001-02	Sonja Mallory	58
2002-03	Sonja Mallory	57
2003-04	Kasha Terry	70
2004-05	Kasha Terry	30
2005-06	Kasha Terry	55
2006-07	Tiffany Blackmon	17
2007-08	Alex Montgomery	25
2008-09	Sasha Goodlett	30
2009-10	Sasha Goodlett	23



SEASON COMPARISON

Year		G	FG-	FGA	Pct.	3P- 3	PA Pct.	. FI	Γ- FTA	Pct.	Reb.	Avg.	PF-	DQ	А	TO	Blk	S	Pts.	Avg.
1976-77	Tech Opp.	27 27	719- 522-	1972	.365 .286			18	7- 463 5- 373	.404 .442	1803 1198	66.8 44.4							1625 1209	60.2 44.7
1977-78	Tech Opp.	27 27	902- 658-	2230 1935	.404 .340				6- 514 9- 583	.615 .547	1475 1262	54.6 46.7							2120 1641	79.6 60.8
1978-79	Tech Opp.	26 26	813- 683-	2186 1883	.372 .363				4- 518 4- 516	.606 .589	1308 1009	50.3 38.8							1941 1666	74.7 64.1
1979-80	Tech Opp.	25 25	678- 852-	1722 1870	.394 .456				9- 543 6- 613	.624 .597	988 1221	39.5 48.8	532- 513-	na na	343 320	651 596	48 42	290 387	1695 2070	67.8 82.8
1980-81	Tech Opp.	27 27	702- 808-	1740 1919	.403 .421				3- 596 0- 610	.676 .639	1081 1304	40.0 48.3	560- 569-	13 12	324 308	604 554	52 51	243 265	1839 2006	68.1 74.3
1981-82	Tech Opp.	25 25	577- 705-		.401 .448				5- 479 1- 415	.679 .629	904 1016	36.2 40.6	458- 484-	11 15	260 360	581 524	37 70	245 248	1479 1671	59.2 66.8
1982-83	Tech Opp.	28 28	671- 870-	1612 1969	.416 .442				6- 715 9- 431	.652 .647	1092 1195	39.0 42.7	474- 627-	7 31	297 324	597 497	51 83	234 264	1808 2019	64.6 72.1
1983-84	Tech Opp.	28 28	758- 802-	1846 1827	.411 .439				7- 577 7- 570	.619 .697	1166 1160	41.6 41.4	573- 581-	18 19	380 349	585 543	46 109	252 250	1873 2001	66.9 71.5
1984-85	Tech Opp.	27 27	733- 794-		.444 .432				9- 602 3- 549	.696 .661	1114 1098	41.3 40.6	540- 532-	18 15	396 401	630 520	98 73	209 334	1885 1951	69.8 72.3
1985-86	Tech Opp.	27 27	806- 860-	1757 1869	.459 .460				4- 534 8- 577	.682 .672	1094 1104	40.5 40.8	518- 502-	21 14	471 423	548 490	86 87	239 279	1976 2108	73.2 78.1
1986-87	Tech Opp.	27 27	814- 774-		.436 .434		17 .235 4 .500		1- 570 5- 650	.668 .623	1227 1141	45.4 42.3	582- 536	25 15	427 439	544 531	124 79	237 276	2013 1955	74.6 72.4
1987-88	Tech Opp.	27 27	825- 864-	1828 1950	.451 .443	106- 2 62- 1	89 .36 53 .40		1- 490 8- 544	.696 .658	1099 1206	40.7 44.7	492- 480-	14 7	467 475	492 453	115 55	209 236	2097 2148	77.7 79.6
1988-89	Tech Opp.	28 28	797- 866-	1837 2018	.434 .429	109- 2 68- 2	86 .38 ⁻ 52 .316		2- 598 1- 633	.706 .665	1125 1304	40.2 46.6	529- 549-	16 15	453 494	524 487	80 64	241 300	2125 2221	75.9 79.3
1989-90	Tech Opp.	30 30	854- 853-	1973 1889	.433 .452	109- 3 82- 2	07 .355 16 .380		2- 620 9- 710	.729 .675	1142 1257	38.1 41.9	589- 522-	23 9	521 521	478 559	69 67	299 231	2269 2267	75.6 75.6
1990-91	Tech Opp.	28 28	893- 811-	1896 1862	.471 .436	102- 2 82- 2	82 .362 69 .305		1- 672 8- 690	.701 .649	1178 1168	42.1 41.7	588- 549-	23 13	529 459	552 576	80 55	341 282	2359 2152	84.3 76.9
1991-92	Tech Opp.	33 33	964- 854-	2120 2062	.455 .414	97- 2 97- 2	83 .340 95 .329		6- 725 2- 731	.726 .673	1339 1289	40.6 39.1	641- 595-	21 7	514 477	604 640	109 58	348 287	2551 2297	77.3 69.6
1992-93	Tech Opp.	27 27	828- 752-	1885 1704	.439 .441	76- 2 122- 3			3- 563 3- 588	.698 .685	1182 1042	43.8 38.6	520- 499-	17 17	461 435	521 537	89 65	309 251	2125 2029	78.7 75.1
1993-94	Tech Opp.	27 27	684- 669-	1789 1584	.382 .422	41- 1 98- 3	81 .22 ⁷ 10 .316		0- 527 3- 602	.626 .669	1172 1105	43.4 40.9	537- 506-	12 13	354 409	535 567	95 73	335 278	1739 1839	64.4 68.1
1994-95	Tech Opp.	30 30	858- 797-		.439 .405	115- 3 120- 3			5- 584 7- 536	.659 .685	1260 1239	42.0 41.3	519- 503-	9	519 467	534 563	88 64	272 243	2216 2081	73.9 69.4
1995-96	Tech Opp.	27 27	756- 688-	1730 1605	.437 .429	43- 1 110- 3			6- 591 9- 446	.687 .648	1081 1053	40.0 39.0	445- 500-	11 140	378 392	515 631	90 89	309 198	1961 1775	72.6 65.7
1996-97	Tech Opp.	27 27	709- 694-		.438 .436	119- 3 141- 4			0- 544 5- 401	.680 .686	1014 976	37.6 36.1	400- 474-	8 7	398 377	464 523	64 64	246 215	1907 1804	70.6 66.8
1997-98	Tech Opp.	28 28	636- 782-		.386 .434	104- 3 128- 4			4- 617 5- 548	.655 .648	1135 1110	40.5 39.6	490- 517-	14 14	327 421	585 460	80 68	186 297	1780 2047	63.6 73.1
1998-99	Tech Opp.	27 27	732- 735-		.437 .417	125- 3 131- 4			6- 666 3- 535	.670 .679	1110 1073	41.1 39.7	468- 554-	11 20	366 440	528 504	57 79	246 274	2035 1964	75.4 72.7
1999-00	Tech Opp.	31 31	796- 802-		.412 .427	131- 3 164- 4			3- 697 6- 543	.636 .674	1253 1156	40.4 37.3	553- 593-	5	459 474	571 594	50 98	335 276	2166 2134	69.9 68.8
2000-01	Tech Opp.	29 29	793- 757-	1867 1752	.425 .432	64- 2 149- 4			6- 679 6- 630	.686 .660	1193 1055	41.1 36.4	591- 593-	21	402 436	524 535	77 106	271 212	2116 2079	73.0 71.7
2001-02	Tech Opp.	29 29	788- 672-		.439 .395	68- 2 144- 4			7- 628 7- 552	.648 .665	1245 963	42.9 33.2	513- 518-	21	458 394	519 513	91 84	237 233	2051 1855	70.7 64.0
2002-03	Tech Opp.	31 31	782- 720-	1940 1813	.403 .397	103- 3 153- 4			0- 685 1- 551	.657 .637	1329 1094	42.9 35.5	518- 559-	8 7	395 449	483 513	123 101	248 205	2117 1944	68.3 62.7



376

534

710

132

362


242

2294

1952

67.5

57.4



2017-18

Tech

Орр.

34

34

853- 2087

1791

409

.388

133-437

.304

301

455- 702

411- 600

.648

.685

1343

39.5

6510

590

THE LAST TIME...

The Last Time (Team)

Tech scored 100 points in a game:

Tech scored 100 points in an ACC game:

A Tech opponent scored 100 points:

Tech scored 60-69 points in a half:

Tech scored 70+ points in a half:

Tech won an overtime game:

Tech lost an overtime game:

Tech played a double overtime game:

Tech played a triple overtime game:

Tech shot 70 percent for a half:

Tech shot 80 percent for a half:

Tech shot 60 percent from the field in a game:

Tech shot 90 percent from the free throw line in a game (min. 10 att.):

Tech shot less than 40 percent from the field in a game:

Tech shot less than 30 percent from the field in a half:

Tech shot less than 50 percent from the free throw line in a game:

Opponent shot less than 50 percent from the free throw line in a game:

Tech did not make a 3-point field goal:

Tech held an opponent under 30 percent shooting:

An opponent shot 60 percent:

Tech attempted 50 free throws:

Tech made 40 free throws:

Tech defeated a top-10 opponent:

Tech defeated a top-25 opponent:

Tech defeated a top-25 opponent on the road:

63.5 (40-63) vs. Kennesaw State, Nov. 22, 2011

102 vs. Southeastern Louisiana, November 18, 2015

101 at Virginia, March 2, 2008 (2 OT)

103 at Virginia, March 2, 2008 (2 OT)

70 vs. Presbyterian (2nd half), Dec. 2, 1985

vs. Wake Forest (89-82), Jan. 31, 2013

60 vs. Morgan State, Nov. 16, 2014

vs. Michigan (89-79), April 1, 2017

vs. Michigan (89-79), April 1, 2017

vs. Virginia (101-103), March 2, 2008

72.7 (24-33) vs. UAB, March 18, 2018

92.3 (12-13), Boston College, Feb. 8, 2018

34.4 (21-61) vs Virginia, March 1, 2018

26.7 (8-30) at Florida State, Feb. 25, 2018

44.0 (11-25) at Alabama, March 22, 2018

31.6 (6-19), vs Clemson, Dec. 31, 2017

vs Virginia, Jan. 28. 2018

28.3 (17-60), vs. UAB, March 18, 2018

62.3 (33-53) vs Notre Dame, Jan. 7, 2018

51 (made 34) vs. Alabama State, Nov. 24, 2015

No. 8/8 North Carolina, 71-70, Jan. 6, 2011

No. 24 Syracuse, 75-66, Jan. 15, 2017

No. 23/RV North Carolina, 56-54, Feb. 12, 2012

The Last Time (Player)

A player scored 40+ points:

A player scored 35-39 points:

A player scored 30-34 points:

Two players scored 20+/same game:

Three players scored 20+/same game:

Four players scored 20+/same game:

A player had back-to-back 30+ point games:

A player had 20+ rebounds:

A player had 15-19 rebounds:

Two players had double-figure rebounds in the same game:

Three players had double-figure rebounds in the same game:

One player had a double-double (Pts and Ast):

One player had a double-double (Pts and Steals):

A player had a double-double in consecutive games:

A player had a triple-double (Pts, Reb, Asst.):

A player had 20 points and 20 rebounds in the same game:

A player had 10-14 assists in a game:

A player had 15+ assists in a game:

A player had 10+ assists in three consecutive games:

A player topped the team in scoring, rebounds, and assists for a game:

A player played every minute of a game:

A player had five blocked shots in a game:

A player had five blocked shots in back-to-back games:

A player had 10+ steals in a game:

Niesha Butler (40) vs. Florida State, Jan. 2, 1999 Kaela Davis (35) vs. LA Tech, Dec. 30, 2014 Aaliyah Whiteside (31) at Clemson, Jan. 24, 2016

Francesca Pan (26) & Zaire O'Neil (24) at Syracuse, Jan. 4, 2018

Alex Montgomery (26), Janie Mitchell (20) and Iasia Hemingway (20) vs. Maryland, Jan. 20, 2008

Carla Munnion (34) vs. Manhattan, Jan. 23, 1995, and (35) vs. Chattanooga, Dec. 13, 1995

Kisha Ford (21) vs. Mercer, Nov. 25, 1996 Elo Edeferioka (17) vs. Michigan, April 1, 2017

Zaire O'Neil (10) and Lorela Cubaj (13) vs Bethune-Cookman, March 15, 2018

Roddreka Rogers (12), Katarina Vuckovic (12) and Zaire O'Neil (11), NC State, Feb. 12, 2015

Aaliyah Whiteside (14 pts, 11 asts) vs. Prairie View A&M, Dec. 15, 2015

Dawnn Maye (23 pts, 10 steals) vs. Marguette, Nov. 18, 2012

Zaire O'Neil - vs. Bethune-Cookman, March 15, 2018 (16 pts, 10 rebs.)

vs. UAB, March 18, 2018 (24 pts, 10 rebs.)

Milli Martinez (12 pts, 10 reb, 10 asst) vs. Morris Brown, Feb. 23, 2002

Kisha Ford (21 pts, 21 reb) vs. Mercer, Nov. 25, 1996

Aaliyah Whiteside (11) vs. Prairie View A&M, Dec. 15, 2015

Nina Bärlin (17) vs. Virginia, Jan. 10, 2002

Nina Bärlin (11) vs. E. Washington, Nov. 24, 2001, (14) vs. Arkansas St., Dec. 1, 2001, (11) vs.

Southern, Dec. 2, 2001, (13) vs. Florida State, Dec. 5, 2001

Lorela Cubaj, 17 points, 13 rebounds, 7 assists vs BCU, March 15, 2018

Aaliyah Whiteside vs. Tulane, March 21, 2016 Elo Edeferioka vs. Michigan, April 1, 2017

Zaire O'Neil (5) vs. Syracuse, Feb. 8, 2015 (6) vs. NC State, Feb. 12, 2015

Dawnn Maye (10) vs. Marguette, Nov. 18, 2012

1,000 POINT SCORERS



Tyaunna Marshall 131 Games • 16.3 ppg



Kisha Ford 109 Games • 17.9 ppg



Karen Lounsbury 119 Games • 14.6 ppg 2010-2014 • 2,129 points (1st) 1994-97 • 1,955 points (2nd) 1989-92 • 1,743 points (3rd)



Dolores Bootz 91 Games • 18.9 ppg 1985-88 • 1,723 points (4th)



Carla Munnion 112 Games • 14.9 ppg 1995-98 • 1,671 points (5th)



Chioma Nnamaka 120 Games • 13.3 ppg 2005-08 • 1,593 points (6th)



Alex Montgomery 124 Games • 12.6 ppg 2008-11 • 1,565 points (7th)



Joyce Pierce 83 Games • 18.8 ppg



Aaliyah Whiteside 127 Games • 12.4 ppg 1991-93 • 1,557 points (8th) 2012-16 • 1,580 points (9th)



Janie Mitchell 117 Games • 12.2 ppg 2005-08 • 1,422 points (10th)



Kate Brandt 107 Games ● 13.3 ppg 1981-84 • 1,422 points (11th) 2009-12 • 1,364 points (12th)



Sasha Goodlett 134 Games • 10.2 ppg



Fallon Stokes 117 Games • 11.6 ppg 2001-04 • 1,363 points (12th)



Zaire O'Neil 126 Games • 10.6 ppg



Stephanie Higgs 114 Games • 11.5 ppg 2014-18 • 1,331 points (13th) 2004-07 • 1,315 points (14th)



LeeAnn Woodhull 96 Games • 13.6 ppg 1980-83 • 1,302 points (15th)



Devony Caldwell 118 Games • 10.7 ppg



Sonja Mallory 114 Games • 11.0 ppg 1990-93 • 1,265 points (16th) 2000-03 • 1,254 points (17th)



Kaela Davis 66 Games • 18.9 ppg 2014- 15 • 1,246 points (18th)



lda Neal 109 Games • 11.3 ppg



Marielle Walker 100 Games ● 12.3 ppg



Milli Martinez 116 Games • 10.0 ppg 1986-89 • 1,235 points (19th) 1985-88 • 1,230 points (20th) 1999-02 • 1,158 points (21st) 1990-93 • 1,089 points (T-22nd) 1984-87 • 1,089 points (T-22nd)



Aimee Weiss 114 Games • 9.6 ppg



Tory Ehle 109 Games • 10.0 ppg

1,000 POINT SCORERS



Bonnie Tate 75 Games • 14.5 ppg



Kenya Williams 104 Games • 10.3 ppg 1977-79 • 1,088 points (24th) 1996-99 • 1,076 points (25th)



Niesha Butler 65 Games • 16.3 ppg



Cindy Cochran 106 Games ● 9.8 ppg 1999-02 • 1,059 points (26th) 1982-85 • 1,042 points (27th)



Sydney Wallace 106 Games ● 9.4 ppg 2011- 14 ●1,001 points (t-28th) 2007-10 ● 1,001 points (t-28th)



Brigitte Ardossi 130 Games ● 7.7 ppg



NCAA TOURNAMENT RECORDS

INDIVIDUAL RECORDS

PUINTS

IUIIII	
32	Sydney Wallace vs. Baylor, 3/24/12
	(Sweet 16 at Des Moines, IA)
28	Sydney Wallace vs. Sacred Heart, 3/18/12
	(First Round at Chapel Hill, NC)
27	Stephanie Higgs vs. Purdue, 3/19/07
	(Second Round at Minneapolis, Minn.)
26	Brigitte Ardossi vs. UALR, 3/21/10
	(First Round at Norman, OK)

REBOUNDS

15	Joyce Pierce vs. Northwestern, 3/17/93	
	(First Round at Evanston, IL)	
13	Alex Montgomery vs. UALR, 3/21/10	
	(First Round at Norman, OK)	
13	Sasha Goodlett vs. Iowa, 3/22/09	
	(Second Round at Iowa City, IA)	
11	five times (MR: Sasha Goodlett vs.	
Georgetown	n, 3/20/12; Second Round at	Chapel Hill
NC)		

ASSISTS

	_
6	Metra Walthour vs. Georgetown, 3/20/12
	(Second Round at Chapel Hill, N.C.)
5	Dawnn Maye vs. Georgetown, 3/20/12
	(Second Round at Chapel Hill, N.C.)
4	six times (MR: Dawnn Maye vs. Baylor,
	3/24/12; Sweet 16 at Des Moines, IA)

BLOCKS

3	Jacqua Williams vs. DePaul, 3/17/07
	(First Round at Minneapolis, Minn.)
2	seven times (MR: Nariah Taylor vs. LSU,
3/23/14; F	First Round at Baton Rouge, La.)

STEALS

6	Jill Ingram vs. Iowa State, 3/22/08
	(First Round at Des Moines, IA)
6	Jacqua Williams vs. DePaul, 3/17/07
	(First Round at Minneapolis, Minn.)
5	three times (MR: Dawnn Maye, vs. LSU 3/23/14; First
	Round at Baton Rouge, La.)

FIELD GOALS MADE

IILLD	UOALO IIIADE
12	Sydney Wallace vs. Baylor, 3/24/12
	(Sweet 16 at Des Moines, IA)
11	Sydney Wallace vs. Sacred Heart, 3/18/12
	(First Round at Chapel Hill, NC)
10	Brigitte Ardossi vs. UALR, 3/21/10
	(First Round at Norman, OK)
9	three times (MR: Tyaunna Marshall and Sydney Wallace vs.
	LSLL 3/23/14: First Bound at Baton Bouge La.)

FIELD GOALS ATTEMPTED

22	Sydney Wallace vs. LSU, 3/23/14
	(First Round at Baton Rouge, La.)
22	Sydney Wallace vs. Baylor, 3/24/12
	(Sweet 16 at Des Moines, IA)
22	Brigitte Ardossi vs. UALR, 3/21/10
	(First Round at Norman, OK)
21	two times (MR: Stephanie Higgs vs.
	Purdue 3/19/07 at (Second Bound at Minneapolis Minn

FIELD GOAL PERCENTAGE (MIN. 6 ATTEMPTS)

	Chapel Hill, NC)
.750 (6-8)	Sasha Goodlett vs. Georgetown, 3/20/12 (Second Round
	at Chapel Hill, N.C.)
.667 (8-12)	Jill Ingram vs. Iowa State, 3/22/08 (First Round at Des
	Moines, IA)

.545 (12-22) Sydney Wallace vs. Baylor, 3/24/12 (Sweet 16 at Des Moines, IA)

THREE-POINT FIELD GOALS MADE

	OHIT TIEED GOALD MADE
8	Sydney Wallace vs. Baylor, 3/24/12
	(Sweet 16 at Des Moines, IA)
6	Sydney Wallace vs. Sacred Heart, 3/18/12
	(First Round at Chapel Hill, NC)
5	Sydney Wallace vs. Georgetown, 3/20/12
	(Second Round at Chapel Hill, N.C.)
5	Jill Ingram vs. Iowa State, 3/22/08
	(First Round, Des Moines, IA)

THREE-	POINT FIELD GOALS ATTEMPTED
14	Sydney Wallace vs. Georgetown, 3/20/12
	(Second Round at Chapel Hill, N.C.)
13	Sydney Wallace vs. LSU, 3/23/14
	(First Round at Baton Rouge, La.)
12	Sydney Wallace vs. Baylor, 3/24/12
	(Sweet 16 at Des Moines, IA)
11	two times (MR: Alex Montgomery vs. Ohio State, 3/21/11;
	Second Round at Columbus, Ohio)

THREE-POINT FIELD GOAL PERCENTAGE (MIN. 3 ATTEMPTS)

	Graper Fill, NO)
.667 (8-12)	Sydney Wallace vs. Baylor, 3/24/12 (Sweet 16 at Des
	Moines, IA)
.556 (5-9)	Jill Ingram vs. Iowa State, 3/22/08 (First Round at Des
	Moines, IA)
.429 (3-7)	Chioma Nnamaka vs. Purdue, 3/19/07 (Second Round at

Sydney Wallace vs. Sacred Heart, 3/18/12 (First Round at

Chanal Hill NIC

Minneapolis, Minn.)

FREE	THROWS MADE
9	Fallon Stokes vs. Virginia Tech, 3/22/03
	(First Round at West Lafayette, Ind.)
8	Sasha Goodlett vs. Oklahoma, 3/24/09
	(Second Round at Iowa City, IA)
8	Stephanie Higgs vs. Purdue, 3/19/07
	(Second Round at Minneapolis, Minn.)
6	two times (MR: Kaela Davis vs. LSU, 3/23/14 First Rou
	at Baton Rouge, La.)

FREE THROWS ATTEMPTED

10	Fallon Stokes vs. Virginia Tech, 3/22/03
	(First Round at West Lafayette, Ind.)
10	Sasha Goodlett vs. Oklahoma, 3/24/09
	(Second Round at Iowa City, IA)
9	Stephanie Higgs vs. Purdue, 3/19/07
	(Second Round at Minneapolis, Minn.)
7	two times (MR: Sasha Goodlett vs. Georgetown, 3/20/12
	(Second Round at Chapel Hill, N.C.)

FREE THROW PERCENTAGE (MIN. 7 MADE)

.000 (0 10)	Tallott Glorido vo. Virginia 10011, 0/22/00 (Filot flodita at
	West Lafayette, Ind.)
.889 (8-9)	Stephanie Higgs vs. Purdue, 3/19/07 (Second Round at
	Minneanolis Minn \

	Minneapolis, Minn.)
.800 (8-10)	Sasha Goodlett vs. Georgetown, 3/20/12 (Second Round
	at Chapel Hill, N.C.)

TEAM RECORDS

MOST POINTS (GAME)

78	vs. LSU, 3/23/14 (First Round at Baton Rouge, La.)
76	vs. Georgetown, 3/20/12 (Second Round at Chapel Hill
	N.C.)

76 vs. Sacred Heart, 3/18/14 (First Round at Chapel Hill, N.C.)

vs. Iowa, 3/22/09 (First Round at Iowa City, IA)

MOST DOINTS (ONE HALE)

MOSI I	UNITO (UNE HALI)
44 (1st)	vs. LSU, 3/23/14 (First Round at Baton Rouge, La.)
42 (2nd)	vs. Baylor, 3/24/12 (Sweet 16 at Des Moines, IA)
40 (2nd)	vs. Sacred Heart, 3/18/12 (First Round at Chapel Hill, NC
40 (2nd)	vs. Iowa, 3/22/09 (Second Round at Iowa City, IA)

FEWEST POINTS (GAME)

LITEOI	I OIIIIO (UAIIIE)
50	vs. Oklahoma, 3/24/09 (Second Round at Iowa City, IA)
53	vs. UALR, 3/21/10 (First Round at Norman, OK)
55	vs. Iowa State, 3/22/08 (First Round at Des Moines, IA)
55	vs. DePaul, 3/17/07 (First Round at Minneapolis, Minn.)

FEWEST POINTS (ONE HALF)

20 (2nd)	vs. DePaul, 3/17/07 (First Round at Minneapolis, Minn.)
21 (2nd)	vs. Oklahoma, 3/24/09 (Second Round at Iowa City, IA)
24 (1st)	vs. Iowa State, 3/22/08 (First Round at Des Moines, IA)
26 (1st)	two times (MR: vs. Baylor, 3/24/12 (Sweet 16 at Des
. ,	Moines, IA)

REBOUNDS

50	vs. Northwestern, 3/17/93 (First Round at Evanston, IL)
44	vs. Baylor, 3/24/12 (Sweet 16 at Des Moines, IA)
43	vs. Iowa, 3/22/09 (Second Round at Iowa City, IA)
39	two times (MR: vs. Georgetown, 3/20/12 (Second Round
	at Chanel Hill, N.C.)

ASSISTS

vs. acorgetown, 3/20/12 (3coona nouna at onaperniii,
N.C.)
vs. Baylor, 3/24/12 (Sweet 16 at Des Moines, IA)
vs. DePaul, 3/17/07 (First Round at Minneapolis, Minn.)
three times (MR: vs. Sacred Heart, 3/18/12 (First Round
at Chapel Hill, NC)

BLOCKS

6	vs. DePaul, 3/17/07 (First Round at Minneapolis, Minn.)
5	vs. LSU, 3/23/14 (First Round at Baton Rouge, La.)
4	vs. UALR, 3/21/10 (First Round at Norman, OK)
4	vs. Northwestern, 3/17/93 (First Round at Evanston, IL)

STEALS

JILALU	
14	vs. LSU, 3/23/14 (First Round at Baton Rouge, La.)
14	vs. Ohio State, 3/21/11; Second Round at Columbus,
	Ohio)
14	vs. Purdue, 3/19/07 at (Second Round at Minneapolis,
	Minn.)
14	vs. DePaul, 3/17/07 (First Round at Minneapolis, Minn.)
13	vs. Bowling Green, 3/19/11 (First Round at Columbus,
	Obio)

FIELD GOALS MADE

30	vs. LSU, 3/23/14 (First Round at Baton Rouge, La.)
30	vs. Iowa, 3/22/09 (Second Round at Iowa City, IA)
28	vs. Georgetown, 3/20/12 (Second Round at Chapel Hill,
	N.C.)
28	vs. Ohio State, 3/21/11 (Second Round at Columbus,
	Ohio)

FIELD COALS ATTEMPTED

vs. Northwestern, 3/17/93 (First Round at Evanston, IL)
vs. LSU, 3/23/14 (First Round at Baton Rouge, La.)
vs. Ohio State, 3/21/11 (Second Round at Columbus,
Ohio)
vs. Baylor, 3/24/12 (Sweet 16 at Des Moines, IA)

FIELD GOAL PERCENTAGE (MIN. 20 MADE)

.529 (27-51)	vs. Sacred Heart, 3/18/12 (First Round at Chapel Hill, NC)
.500 (28-56)	vs. Georgetown, 3/20/12 (Second Round at Chapel Hill,
	N.C.)

.466 (27-58) vs. Bowling Green, 3/19/11 (First Round at Columbus, Ohio)

.448 (30-67) vs. Iowa, 3/22/09 (Second Round at Iowa City IA)

THREE-POINT FIELD GOALS MADE

	OINT TIEED GOALD MADE
10	vs. Baylor, 3/24/12 (Sweet 16 at Des Moines, IA)
8	vs. Georgetown, 3/20/12 (Second Round at Chapel Hill,
	N.C.)

vs. Sacred Heart, 3/18/12 (First Round at Chapel Hill, NC) vs. Iowa State, 3/22/08 (First Round at Des Moines, IA)

NCAA TOURNAMENT RECORDS

THREE-POINT FIELD GOALS ATTEMPTED

1/08 (First Round at Des Moines, IA vs. Georgetown, 3/20/12 (Second Round at Chapel Hill, 23 NC)

vs. LSU, 3/23/14 (First Round at Baton Rouge, La.) 22 vs. Purdue, 3/19/07 at (Second Round at Minneapolis, 22

THREE-POINT FIELD GOAL PERCENTAGE (MIN. 5 MADE)

.667 (8-12) vs. Sacred Heart, 3/18/12 (First Round at Chapel Hill, NC) .526 (10-19) vs. Baylor, 3/24/12 (Sweet 16 at Des Moines, IA) .353 (6-17) vs. Purdue, 3/19/07 at (Second Round at Minneapolis,

Minn.)

vs. Georgetown, 3/20/12 (Second Round at Chapel Hill,

N.C.)

FREE THROWS MADE

vs. Oklahoma, 3/24/09 (Second Round at Iowa City, IA) 15 vs. Purdue, 3/19/07 at (Second Round at Minneapolis,

three times (MR: vs. LSU, 3/23/14 (First Round at Baton 14 Rouge, La.)

FREE THROWS ATTEMPTED

vs. Iowa, 3/22/09 (Second Round at Iowa City, IA) vs. Oklahoma, 3/24/09 (Second Round at Iowa City, IA) 20 three times (MR: vs. Georgetown, 3/20/12 (Second Round at Chapel Hill, N.C.)

FREE THROW PERCENTAGE

(MIN. 14 MADE)

824 (14-17) vs. LSU, 3/23/14 (First Round at Baton Rouge, La.) .789 (15-19) vs. Purdue, 3/19/07 at (Second Round at Minneapolis, Minn.)

.750 (15-20) vs. Oklahoma, 3/24/09 (Second Round at Iowa City, IA) .737 (14-19) vs. Sacred Heart, 3/18/12 (First Round at Chapel Hill, NC)

OPPONENT RECORDS

MOST POINTS (INDIVIDUAL)

(Sweet 16 at Des Moines, IA)

MOST POINTS (TEAM GAME)

(First Round at Baton Rouge, La.)

MOST POINTS (TEAM, ONE HALF)

(First Round at Baton Rogue, La.)

FEWEST POINTS (TEAM, GAME)

Sacred Heart, DePaul, 3/18/ (First Round at Chapel Hill, N.C.)

FEWEST POINTS (TEAM, ONE HALF)

(First Round at Minneapolis, Minn.)

MOST REBOUNDS (INDIVIDUAL)

(First Round at Baton Rouge, La.)

MOST REBOUNDS (TEAM)

(First Round at Baton Rouge, La.)

MOST ASSISTS (INDIVIDUAL)

Nancy Kennelly (Northwestern), (First Round at Evanston, IL.)

MOST ASSISTS (TEAM)

(First Round at Evanston, IL.)

MOST BLOCKS (INDIVIDUAL)

three times, (MR: Shanece, McKinney, LSU), 3/23/14 (First Round at Baton Rouge, La.)

MOST BLOCKS (TEAM)

Baylor, 3/24

(Sweet 16 at Des Moines, IA)

MOST STEALS (INDIVIDUAL)

twice. (MR: Samantha Prahalisi (Ohio State), 3/21/11 (Second Round at Columbus, OH)

MOST STEALS (TEAM)

(First Round at Norman, Okla.)

MOST FIELD GOALS MADE (INDIVIDUAL)

Britney Griner (Baylor), 3/24/12 (Sweet 16 at Des Moines, IA)

MOST FIELD GOALS MADE (TEAM)

(First Round at Baton Rouge, La.)

FEWEST FIELD GOALS MADE (TEAM)

five times, (MR: Sacred Heart), 3/18/12 (First Round at Chapel Hill, N.C.)

MOST FIELD GOALS ATTEMPTED (INDIVIDUAL)

Sugar Rodgers (Georgetown), 3/20/12 (Second Round at Chapel Hill, N.C.)

MOST FIELD GOALS ATTEMPTED (TEAM)

LSU, 3/23/14

(First Round at Baton Rouge, La.)

FEWEST FIELD GOALS ATTEMPTED (TEAM)

twice, (MR: Ohio State), 3/21/11 (Second Round at Columbus, OH)

HIGHEST FIELD GOAL PERCENTAGE

(INDIVIDUAL - MIN. 6 MADE)

twice, (MR: Destiny Williams) (Baylor), 3/24/12 (Sweet 16 at Des Moines, IA)

HIGHEST FIELD GOAL PERCENTAGE (TEAM - MIN. 20 MADE)

.600 (30-50) Northwestern, 3/17/93 (First Round at Evanston, IL.)

LOWEST FIELD GOAL PERCENTAGE (TEAM)

(Secon Round at Chapel Hill, N.C.)

MOST THREE-POINT FIELD GOALS MADE (INDIVIDUAL)

Kelsey Bolte (Iowa State), 3/22/08) (First Round at Des Moines, IA)

MOST THREE-POINT FIELD GOALS MADE (TEAM)

Iowa State, 3/22/08 (First Round at Des Moines, IA)

FEWEST THREE-POINT FIELD GOALS MADE (TEAM)

(Sweet 16 at Des Moines, IA)

MOST THREE-POINT FIELD GOALS ATTEMPTED (INDIVIDUAL)

twice, (MR: Sugar Rodgers) (Georgetown), 3/20/12 (Second Round at Chapel Hill, N.C.)

MOST THREE-POINT FIELD GOALS ATTEMPTED (TEAM)

Iowa State, 3/22/08 (First Round at Des Moines, IA)

FEWEST THREE-POINT FIELD GOALS ATTEMPTED (TEAM)

twice, (MR: Baylor), 3/24/12 (Sweet 16 at Des Moines, IA)

HIGHEST THREE-POINT FIELD GOAL PERCENTAGE (INDIVIDUAL - MIN. 3 MADE)

1.000 (3-3) DaShawn Harden (LSU), 3/23/14 (First Round at Baton Rouge, La.)

HIGHEST THREE-POINT FIELD GOAL PERCENTAGE (TEAM - MIN. 5 MADE)

.545 (6-11) Purdue, 3/19/07 (Second Round at Minneapolis, Minn)

LOWEST THREE-POINT FIELD GOAL PERCENTAGE (TEAM)

Baylor 3/24/ (Sweet 16 at Des Moines, IA)

MOST FREE THROWS MADE (INDIVIDUAL)

Maureen Holohan, 3/17/9 (First Round at Evanston, IL.)

MOST FREE THROWS MADE (TEAM)

Northwestern, 3/17/93 (First Round at Evanston, IL.)

FEWEST FREE THROWS MADE (TEAM)

Sacred Heart, 3/18/12 (First Round at Chapel Hill, N.C.)

MOST FREE THROWS ATTEMPTED (INDIVIDUAL)

Maureen Holohan, 3/17/93 (First Round at Evanston II.)

MOST FREE THROWS ATTEMPTED (TEAM)

Northwestern, 3/17/93 (First Round at Evanston, IL.)

FEWEST FREE THROWS ATTEMPTED (TEAM)

Virginia Tech, 3/22/03 (First Round at West Lafavette, IN)

HIGHEST FREE THROW PERCENTAGE (INDIVIDUAL - MIN. 6 MADE)

1.000 (9-9) three times, (MR: Lauren Prochaska) (Bowling Green), 3/19/11 (First Round at Columbus, OH)

HIGHEST FREE THROW PERCENTAGE (TEAM - MIN. 15 MADE)

.889 (16-18) Bowling Green , 3/19/11 (First Round at Columbus, OH)

LOWEST FREE THROW PERCENTAGE

Sacred Heart, 3/18/12 (First Round at Chapel Hill, N.C.)

63

NCAA TOURNAMENT BOX SCORES

Northwestern **193** Georgia Tech

March 17, 1993 | Welsh-Ryan Arena (Evanston, III.)

OFFICIAL NCAA BASKETBALL BOX SCORE ***FINAL*** -NCAA TOURNAMENT 1ST ROUNDVISITORS (Last Name, First) Date 3/17/93 Sile at Welsh-Ryan Arena, Evanston, Ill. VISITORS (Last Name, First) A TO BLK S MIN No. Georgia Tech | 6-11 00 Keener, Demieta 3 Wilson, Yvonne 0 0 0 0 11 2 3 0 1 25 0 0 1 0 6 4 4 0 1 31 12 Dortch, Kathy 1 1 0 1 23 0 0 1 0 Z 0 2 Z Z 36 2 0 0 0 1Z 1 3 0 0 Z4 0 0 0 0 Z TEAM REBOUNDS (included in Totals) EAM REBOUNDS (Included in Totals)

1 | 3 | 4 |

TOTALS

2 | 7 | 87 | 1 | 14 | 7 | 13 | 2.5 | 27 | 52 | 62 | 62 |

TOTAL FG %: 1st Half | 13-33 | 2nd Half | 14 | 15 | 16 | 62 | 62 |

3-Pt FG %: 1st Half | 0-4 | .080 | 2nd Half | 1-2 | .092 | Game | 1-14 | .071 |

FT %: 1st Half | 1-4 | .250 | 2nd Half | 6-9 | .667 | Game | 7-13 | .518 |

(Last Name Fig. 1) 13 14 4 6 200 HOME (Last Name, First) A TO BLK S MIN Z O O I 32 4 O O Z 30 O I O C O 3 I O Z3 No. Northwestern 20-8 3 Cook, Kellie 11 Kennelly, Moira 20 Nolan, Norine 22 Babcock, Patricia 24 Kennelly, Nancy 0 1 0 0 0 0 0 0 1 1 1 0 32 Braden, Christina 33 Holohan, Maureen 35 Groh, Donna 40 Ertel, Heather 42 Swift, Colleen 00004 TOTALS TOTAL FG %: 1st Half 16-24 .667 2nd Half .14-26.538 Game 30.50.600 2nd Half .1-2.500 Game 2.7.429 FT %: 1st Half 11-14 .786 2nd Half .1-2.500 Game 2.7.39.692 Georgia Tech 27 35
Worthwestern 45 45 OFFICIALS: Sue Kennedy, Bill Picke Technical Fouls:

Virginia Tech 90 Georgia Tech 62

March 22, 2003 | Mackey Arena (West Lafayette, Ind.)

Official Basketball Box Score -- Game Totals -- Final Statistics Georgia Tech vs Virginia Tech 03/22/03 11:14 AM EST at Mackey Arena - West Lafayette, IN

Georgia Tech 59 • 20-11

			Total	3-Ptr		Re	boun	ds							
**	Player		FG-FGA	FG-FGA	FT-FTA	Off	Def	Tot	PF	TP	Α	TO	Blk	Stl	Min
04	Stewart, Alex	f	4-10	0-0	2-2	4	5	9	2	10	3	5	0	1	34
24	Stokes, Fallon	f	8-17	0-0	9-10	1	4	5	3	25	1	2	0	3	35
33	Mallory, Sonja	С	4-13	0-0	0-0	4	2	6	1	8	2	2	2	4	32
15	Harpring, Megan	g	2-5	0-1	0-0	2	1	3	0	4	2	0	0	0	29
22	Isom, Megan	g	2-9	0-3	0-0	1	0	- 1	3	4	1	0	0	2	33
00	Winn, Mallorie		2-3	0-0	2-2	0	2	2	1	6	1	- 1	0	0	18
32	Williams, Jessica		1-3	0-0	0-2	2	- 1	3	0	2	0	0	1	0	16
35	Terry, Kasha		0-0	0-0	0-0	0	0	0	0	0	1	0	0	0	3
	Team					1	- 1	2				- 1			
	Totals		23-60	0-4	13-16	15	16	31	10	59	11	11	3	10	200
FG % 1st Half: 11-33 33.3% 2nd half: 12-27 44.4% Game: 23-60 38.3% De									Deadball						

2nd half: 12-27 2nd half: 0-3 2nd half: 7-8 Game: 0-4 0.0% Game: 13-16 81.3%

Virginia Tech 61 • 22-9

		Total	3-Ptr		Rel	boun	ds							
**	Player	FG-FGA	FG-FGA	FT-FTA	Off	Def	Tot	PF	TP	Α	TO	Blk	Stl	Min
14	Kublina, Ieva f	7-12	2-3	2-2	0	6	6	3	18	5	2	- 1	0	39
22	Starling, Chrystal f	6-13	1-3	2-2	2	3	5	3	15	2	5	0	0	35
54	Gibson, Erin c	3-4	0-0	0-0	2	2	4	2	6	2	2	3	2	34
20	Lipton, Emily g	2-4	2-4	0-0	0	0	0	- 1	6	1	0	0	0	15
24	Mason, Carrie g	3-8	0-3	0-0	0	5	5	- 1	6	4	5	0	0	38
23	Chriss, Dawn	1-3	0-0	2-2	0	0	0	1	4	0	0	0	0	7
32	Gardin, Kerri	3-3	0-0	0-0	2	4	6	1	6	1	4	1	0	25
42	Simmons, Davina	0-0	0-0	0-0	0	1	- 1	0	0	0	1	0	0	3
45	Finnerty, Megan	0-0	0-0	0-0	0	1	- 1	0	0	0	- 1	0	0	4
	Team				0	2	2							
	Totals	25-47	5-13	6-6	6	24	30	12	61	15	20	5	2	200

FG % 1st Half: 13-25 3FG % 1st Half: 3-10 FT % 1st Half: 0-0 2nd half: 12-22 54.5% 2nd half: 2-3 66.7% 2nd half: 6-6 100.0% 30.0% 0.0%

Officials: Barb Smith, Doc Sisk, Robyn Ensminger Technical fouls: Georgia Tech-None. Virginia Technical Attendance: 2500 NCAA East Regional First-Round Game

Score by periods	ISI	2na	Total
Georgia Tech	28	31	59
Virginia Tech	29	32	61
Last FG - GT 2nd-00:20, VT 2nd-00:01.			

61

59

Georgia Tech DePaul

March 17, 2007 Williams Arena (Minneapolis, Minn.)

Official Basketball Box Score -- Game Totals -- Final Statistics DePaul vs Georgia Tech 03/17/07 7:00 PM at Minneapolis, Minn. (Williams Arena)

DePaul 54 • 19-13

			lotal	3-Ptr		He	boun	as .							
**	Player		FG-FGA	FG-FGA	FT-FTA	Off	Def	Tot	PF	TP	Α	TO	Blk	Stl	Min
23	Smith, Caprice	f	1-10	0-3	3-4	2	5	7	2	5	4	3	0	3	36
24	Carney, Erin	f	2-7	0-0	0-2	4	3	7	1	4	- 1	2	0	2	29
01	Quigley, Sam	g	1-1	1-1	0-0	0	1	1	2	3	0	2	0	0	12
03	Rubino, Jenna	g	5-11	0-4	2-2	1	6	7	2	12	2	4	0	0	35
14	Quigley, Allie	g	6-11	1-1	4-6	1	4	5	3	17	3	5	0	1	31
05	Cattell, Erin		0-0	0-0	0-0	0	1	1	0	0	0	0	0	0	11
12	Threatt, China		3-6	1-1	0-0	0	0	0	1	7	0	2	0	1	15
22	Mitidiero, Missy		2-5	2-4	0-0	0	2	2	1	6	2	2	0	0	28
33	Medley, Holly		0-0	0-0	0-0	0	0	0	0	0	1	0	0	0	3
	Team					5	4	9							
	Totals		20-51	5-14	9-14	13	26	39	12	54	13	20	0	7	200
	FG % 1st Half: 15-23			28 17.9			20-51		9.2%						Deadball
3	FG % 1st Half: 3-6			-8 25.0			5-14		5.7%					F	ebounds
	FT % 1st Half: 5-6	83.3% 2r	nd half: 4	-8 50.0	0% Ga⊪	me:	9-14	6	4.3%						2

Georgia Tech 55 • 21-11

		. 101	aı	3-PII		. ne	DOUL	us							
**	Player	FG-F	GA	FG-FGA	FT-FTA	Off	Def	Tot	PF	TP	Α	TO	Blk	Stl	Min
21	Mitchell, Janie	6-1	3	0-0	2-4	4	7	11	3	14	3	3	0	0	24
34	Ardossi, Brigitte	1-	2	0-0	0-0	0	0	0	2	2	1	3	0	2	16
01	Williams, Jacqua	4-1	1	1-4	1-2	0	4	4	3	10	1	1	3	6	37
03	Higgs, Stephanie	0-	В	0-3	2-2	0	3	3	4	2	4	4	0	4	26
43	Nnamaka, Chioma	6-1	9	2-11	0-0	7	4	11	0	14	0	2	1	1	38
05	Ingram, Jill	2-	5	1-3	0-0	- 1	- 1	2	0	5	- 1	0	0	0	20
12	Turner, Tabitha	0-	1	0-0	0-0	0	1	- 1	1	0	0	0	1	0	3
25	Wilson, Kentrina	4-	6	0-1	0-0	3	0	3	2	8	4	0	- 1	1	33
33	Blackmon, Tiffany	0-	0	0-0	0-0	0	0	0	1	0	0	0	0	0	1
45	Mitchell, Daphne	0-	0	0-0	0-0	0	0	0	0	0	0	0	0	0	2
	Team					3	1	4				- 1			
	Totals	23-	65	4-22	5-8	18	21	39	16	55	14	14	6	14	200
	FG % 1st Half: 15-34 44.1%	2nd half	8	-31 25.	8% Ga	me:	23-65	3	5.4%						Deadball

Officials: Gator Parrish, Maj Forsberg, John Fullilove Technical fouls: DePaul-None. Georgia Tech-None.

Score by periods	1st	2nd	Total
DePaul	38	16	54
Georgia Tech	35	20	55

Purdue Georgia Tech

55

54

March 19, 2007 | Williams Arena (Minneapolis, Minn.)

Official Basketball Box Score -- Game Totals -- Final Statistics Georgia Tech vs Purdue
03/19/07 8:30 PM at Minneapolis, Minn. (Williams Arena)

Georgia Tech 63 • 21-12

			Total	3-Ptr		Re	boun	ds .							
**	Player		FG-FGA	FG-FGA	FT-FTA	Off	Def	Tot	PF	TP	Α	TO	Blk	Stl	Min
21	Mitchell, Janie	f	7-19	0-0	2-2	- 1	5	6	5	16	0	2	- 1	2	35
34	Ardossi, Brigitte	f	1-2	0-0	0-0	2	0	2	4	2	0	2	0	0	16
01	Williams, Jacqua	g	2-6	0-1	2-4	0	1	- 1	1	6	2	- 1	0	4	36
03	Higgs, Stephanie	g	8-21	3-8	8-9	5	2	7	3	27	3	3	0	5	38
43	Nnamaka, Chioma	g	3-8	3-7	3-4	2	3	5	3	12	0	- 1	0	0	31
05	Ingram, Jill		0-2	0-1	0-0	0	- 1	- 1	2	0	2	- 1	0	2	15
12	Turner, Tabitha		0-1	0-0	0-0	0	0	0	0	0	0	0	0	0	3
25	Wilson, Kentrina		0-2	0-0	0-0	1	1	2	3	0	0	3	0	1	14
33	Blackmon, Tiffany		0-0	0-0	0-0	1	1	2	2	0	0	- 1	2	0	10
45	Mitchell, Daphne		0-0	0-0	0-0	0	0	0	0	0	0	0	0	0	2
	Team					4	0	4							
	Totals		21-61	6-17	15-19	16	14	30	23	63	7	14	3	14	200
3	FG % 1st Half: 3-11 27	.3% 2r	d half: 3	-31 29.0 3-6 50.0 3-16 81.3	0% Gar	ne:	21-61 6-17 15-19	3	4.4% 5.3% 8.9%						Deadball lebounds 2

Pui	due 76 • 30-5													
		Total	3-Ptr		Re	boun	ds							
**	Player	FG-FGA	FG-FGA	FT-FTA	Off	Def	Tot	PF	TP	Α	TO	Blk	Stl	Min
32	Wisdom-Hylton, Linds f	8-14	0-0	2-4	2	8	10	4	18	2	- 1	4	0	38
35	Lawless, Erin	0-0	0-0	5-6	0	5	5	1	5	4	3	0	1	35
00	Howell, Jodi	2-3	0-1	0-0	0	1	1	2	4	- 1	3	0	2	12
01	Gearlds, Katie	8-13	4-7	6-6	- 1	2	3	2	26	3	0	0	1	38
20	Malone, FahKara	3-4	2-3	6-8	0	- 1	1	2	14	2	9	0	1	31
11	Mioton, Lauren	0-1	0-0	0-0	0	0	0	0	0	0	2	0	0	9
14	Dildine, Brittany	0-0	0-0	0-0	0	0	0	0	0	0	0	0	0	2
15	Campbell, Danielle	1-2	0-0	1-2	0	2	2	0	3	0	0	1	0	5
24	Freeman, Lakisha	2-5	0-0	2-2	2	2	4	0	6	2	- 1	0	1	26
45	France, Kalika	0-0	0-0	0-0	0	0	0	1	0	0	0	0	0	2
55	Garriga, Laura	0-0	0-0	0-0	0	1	1	0	0	0	0	0	0	2
	Team				3	4	7				_ 1			
	Totals	24-42	6-11	22-28	8	26	34	12	76	14	20	5	6	200

24-42 6-11 22-28

Officials: Gator Parrish, Marianne Karp, Maj Forsberg Technical fouls: Georgia Tech-None. Purdue-None.

Attendance: 4050 2007 NCAA Division I Women's Basketball Championship Second-Round Game, Dallas

Score by periods	1st	2nd	Total		Ir
Georgia Tech	29	34	63	Points	Pai
Purdue	49	27	76	GTW PUR	0

2nd Fast Chance Break 10 0 7 0



NCAA TOURNAMENT BOX SCORES

108 Georgia Tech **Iowa State** March 22, 2008 | Wells Fargo Arena (Des Moines, IA)

55 lowa

March 22, 2009 | Carver-Hawkeye Arena (Iowa City, IA)

Official Basketball Box Score -- Game Totals -- Final Statistics Georgia Tech vs Iowa State

03-22-08 11 a.m. at Wells Fargo Arena - Des Moines, Iowa

Georgia Tech 55 • 22-10, 7-7 ACC

		Total	3-Ptr		Re	boun	ids							
**	Player	FG-FGA	FG-FGA	FT-FTA	Off	Def	Tot	PF	TP	Α	TO	Blk	Stl	Min
1	Williams, Jacqua	7-17	2-9	2-4	3	5	8	3	18	3	0	- 1	3	35
21	Mitchell, Janie	4-11	0-0	0-0	3	4	7	0	8	3	- 1	0	0	40
43	Nnamaka, Chioma	1-5	0-2	0-0	1	- 1	2	2	2	0	- 1	0	1	29
45	Mitchell, Daphne	0-1	0-0	0-0	0	0	0	0	0	0	0	0	0	9
5	Ingram, Jill	8-12	5-9	0-0	- 1	2	3	2	21	2	4	0	6	35
22	Montgomery, Alex	0-9	0-8	0-0	1	2	3	2	0	1	2	0	2	22
33	Blackmon, Tiffany	0-0	0-0	0-0	0	0	0	1	0	0	0	0	0	1
34	Hemingway, Iasia	0-4	0-0	2-2	1	0	- 1	3	2	0	0	0	0	10
35	Ardossi, Brigitte	2-4	0-0	0-0	3	3	6	3	4	0	0	0	0	19
	Team				0	2	2							
	Tetale	00.00	7.00	4.0	10	10	20	10	EE	_	0	4	40	000

2nd half: 12-26 46.2% Game: 22-63 34.9% 2nd half: 6-13 46.2% Game: 7-28 25.0% 2nd half: 1-2 50.0% Game: 4-6 66.7% FG % 1st Half: 10-37 27.0% 3FG % 1st Half: 1-15 6.7% FT % 1st Half: 3-4 75.0%

		Total	3-FII		ne.	Douri	us							
##	Player	FG-FGA	FG-FGA	FT-FTA	Off	Def	Tot	PF	TP	Α	TO	Blk	Stl	Min
11	Bolte, Kelsey *	7-13	5-8	0-0	2	5	7	1	19	2	2	0	1	39
15	Ezell, Heather *	1-7	1-5	2-2	0	4	4	1	5	5	3	0	- 1	37
32	Nisleit, Amanda *	4-6	2-4	1-1	4	8	12	3	11	2	2	1	0	37
4	Lacey, Alison *	2-9	1-6	4-4	0	3	3	2	9	4	5	0	0	34
44	Anderson, Jocelyn *	6-9	0-0	0-1	1	5	6	1	12	2	3	5	0	35
10	Stuckey, Denae	1-2	0-0	0-0	0	2	2	1	2	0	2	0	0	14
13	Florzak, Anna	0-1	0-1	0-0	0	0	0	0	0	0	0	0	0	2
22	Lightbourne, Genesis	0-0	0-0	0-0	0	1	- 1	0	0	0	- 1	0	0	2
	Team				1	1	2							
	Totals	21-47	9-24	7-8	8	29	37	9	58	15	18	6	2	200

FG % 1st Halff: 8-21 38.1% 2nd half: 13-26 50.0% Game: 21-47 44.7% 3FG % 1st Halff: 2-14 18.2% 2nd half: 7-13 53.8% Game: 9-24 37.5% FT% 1st Halff: 2-3 66.7% 2nd halfi: 5-5 100.0% Game: 7-8 87.5%

Officials: Dee Kantner, Diana DePaul, Tommy Salerno, Lawson Newton SB Technical fouls: Georgia Tech-None. Iowa State-None. Attendance: 9359
NCAA 1st Round (Greensboro Region)
Fouled out: none

Score by periods	1st	2nd	Total
Georgia Tech	24	31	55
Iowa State	20	38	58

	In	Off	2nd	Fast	
Points	Paint	T/O	Chance	Break	Bench
GT	22	16	15	4	6
ISU	24	5	13	2	2

Official Basketball Box Score -- Game Totals -- Final Statistics Georgia Tech vs Iowa 03/22/09 8:45 p.m. at Carver-Hawkeye Arena - Iowa City, IA

Georgia Tech 76 • 22-9

Georgia Tech

			Total	3-Ptr		Re	boun	ds į							
**	Player		FG-FGA	FG-FGA	FT-FTA	Off	Def	Tot	PF	TP	Α	TO	Blk	Stl	Min
34	Hemingway, Iasia	f	6-12	0-1	4-7	2	6	8	4	16	3	3	0	2	34
35	Ardossi, Brigitte	f	3-6	0-0	5-6	2	7	9	3	11	2	- 1	0	1	35
45	Goodlett, Sasha	С	8-15	0-0	0-0	6	7	13	1	16	0	2	0	- 1	34
01	Williams, Jacqua	g	8-17	2-5	5-6	1	- 1	2	3	23	3	- 1	0	2	38
23	Foster, Deja	g	3-9	0-0	0-2	2	0	2	5	6	0	2	0	2	26
02	Bennett, Mo		2-8	0-1	0-0	6	- 1	7	1	4	- 1	0	0	2	27
05	Walthour, Metra		0-0	0-0	0-0	0	0	0	0	0	0	0	0	0	0+
14	Adams, LaQuananisha		0-0	0-0	0-0	0	0	0	2	0	0	0	0	0	2
32	Regins, Chelsea		0-0	0-0	0-0	0	0	0	2	0	0	0	0	0	4
	Team					0	2	2							
	Totals		30-67	2-7	14-21	19	24	43	21	76	9	9	0	10	200

2nd half: 13-30 43.3% 2nd half: 1-4 25.0% 2nd half: 13-17 76.5% FG % 1st Half: 17-37 45.9% 3FG % 1st Half: 1-3 33.3% FT % 1st Half: 1-4 25.0% Game: 30-67 44.8% Game: 2-7 28.6% Game: 14-21 66.7%

Iowa 62 • 21-11

**	Player													
		FG-FGA	FG-FGA	FT-FTA	Off	Def	Tot	PF	TP	Α	TO	Blk	Stl	Min
21	Alexander, Kachine	3-9	0-0	11-14	3	7	10	4	17	3	4	0	3	34
32	Ausdemore, Wendy	5-8	2-4	0-0	1	2	3	4	12	3	4	0	0	37
44	Skouby, Megan	2-6	0-0	0-0	1	0	1	2	4	0	1	1	0	21
02	Wahlin, Kamille	4-9	2-4	4-4	0	5	5	2	14	4	2	0	- 1	39
11	Smith, Kristi	3-10	2-7	0-0	0	4	4	2	8	3	3	0	0	40
31	Draxten, Hannah	0-0	0-0	0-0	1	0	1	0	0	0	- 1	0	0	5
45	Hamlin, JoAnn	3-5	0-0	1-3	1	3	4	1	7	1	2	0	0	23
50	Nyenhuis, Lindsey	0-0	0-0	0-0	0	0	0	0	0	0	0	0	0	- 1
	Team				0	2	2							
	Totals	20-47	6-15	16-21	7	23	30	15	62	14	17	1	4	200

 FG % 1st Half:
 11-28
 39.3%
 2nd half:
 9-19
 47.4%

 3FG % 1st Half:
 4-7
 57.1%
 2nd half:
 2-8
 25.0%

 FT % 1st Half:
 5-7
 71.4%
 2nd half:
 11-14
 78.6%

Officials: June Courteau, Jesse Dickerson, Greg Small Technical fouls: Georgia Tech-None. lowa-None

Score by periods	1st	2nd	Total
Georgia Tech	36	40	76
Iowa	31	31	62

63

53

76 62

Last FG - GT 2nd-02:44 IOWA 2nd-01:05 Score tied - 3 times.

Oklahoma Georgia Tech

March 24, 2009 | Carver-Hawkeye Arena (Iowa City, IA)

Official Basketball Box Score -- Game Totals -- Final Statistics Georgia Tech vs #4/4 Oklahoma 03/24/09 8:30 p.m. at Carver-Hawkeye Arena - Iowa City, IA

Georgia Tech 50 • 22-9

		· I Otal	. 0-1 11		116	oouii	uo .							
**	Player	FG-FGA	FG-FGA	FT-FTA	Off	Def	Tot	PF	TP	Α	TO	Blk	Stl	Min
34	Hemingway, Iasia f	4-12	0-5	2-2	4	2	6	2	10	2	5	- 1	2	33
35	Ardossi, Brigitte f	5-13	0-0	1-2	3	3	6	3	11	- 1	- 1	0	0	33
45	Goodlett, Sasha c	0-6	0-0	8-10	4	3	7	2	8	0	4	- 1	0	32
01	Williams, Jacqua g	0-9	0-4	1-2	0	- 1	- 1	4	- 1	4	2	0	0	18
23	Foster, Deja g	6-15	0-0	3-4	1	2	3	3	15	2	- 1	0	1	34
02	Bennett, Mo	2-6	1-4	0-0	1	- 1	2	0	5	3	1	0	0	15
05	Walthour, Metra	0-0	0-0	0-0	0	0	0	3	0	0	0	0	1	24
12	Turner, Tabitha	0-0	0-0	0-0	0	0	0	0	0	0	0	0	0	- 1
32	Regins, Chelsea	0-2	0-0	0-0	1	5	6	1	0	- 1	0	0	0	10
	Team				4	_1_	5				1_			
	Totals	17-63	1-13	15-20	18	18	36	18	50	13	15	2	4	200

 2nd half:
 5-29
 17.2%
 Game:
 17-63
 27.0%

 2nd half:
 0-5
 0.0%
 Game:
 1-13
 7.7%

 2nd half:
 11-14
 78.6%
 Game:
 15-20
 75.0%

#4/4 Oklahoma 69 • 29-4

		· I Otal	0-1 11		. 110	bouil	uo .							
**	Player	FG-FGA	FG-FGA	FT-FTA	Off	Def	Tot	PF	TP	Α	TO	Blk	Stl	Min
01	Stevenson, Nyeshia f	3-6	0-3	2-2	0	2	2	1	8	3	2	0	1	29
05	Paris, Ashley f	4-13	0-0	0-0	6	10	16	4	8	3	- 1	0	0	30
03	Paris, Courtney c	4-10	0-0	1-1	1	9	10	4	9	- 1	- 1	6	1	26
13	Robinson, Danielle g	5-5	0-0	7-7	0	3	3	1	17	7	4	0	2	35
25	Hand, Whitney g	5-9	3-6	2-2	1	- 1	2	2	15	2	2	0	1	37
04	Olajuwon, Abi	0-0	0-0	1-2	1	- 1	2	3	1	0	2	0	0	7
10	Roethlisberger, C	4-5	0-1	0-0	0	- 1	1	3	8	0	1	1	0	18
14	Willis, Lauren	0-0	0-0	0-0	0	0	0	0	0	0	0	0	0	1
15	Winchester, Carolyn	0-0	0-0	0-0	0	0	0	0	0	0	0	0	0	1
21	Thompson, Amanda	0-1	0-0	1-2	0	0	0	0	1	0	0	0	0	3
31	Hammond, Rose	0-1	0-0	0-0	0	0	0	0	0	0	0	0	0	1
45	Hartman, Jasmine	1-1	0-0	0-0	0	- 1	- 1	0	2	- 1	- 1	0	0	5
53	Vining, Jenny	0-2	0-1	0-0	0	0	0	0	0	0	2	0	0	7
	Team				0	4	4							
	Totale	26-53	3-11	14-16	a	32	41	18	60	17	16	7	- 5	200

FG % 1st Half: 9-22 40.9% 2nd half: 17-31 54.8% Game: 26-53 49.1% 3FG % 1st Half: 2-5 40.0% 2nd half: 1-6 16.7% Game: 3-11 27.3% FT % 1st Half: 9-11 81.8% 2nd half: 5-5 100.0% Game: 14-16 87.5%

Officials: June Courteau, Carla Fountain, Jesse Dickerson Technical fouls: Georgia Tech-None. #4/4 Oklahoma-Robinson, Danielle Attendance: 2853 NCAA Second Round Game

Georgia Tech #4/4 Oklahoma

Arkansas Little Rock U Georgia Tech

March 21, 2010 | Lloyd Noble Center (Norman, Okla.)

Official Basketball Box Score -- Game Totals -- Final Statistics 3/21/10 6:16 p.m. at Norman, Okla. (Lloyd Noble Center)

UALR 63 • (27-6)

69

50

		Total	3-Ptr		Re	boun	ds							
**	Player	FG-FGA	FG-FGA	FT-FTA	Off	Def	Tot	PF	TP	Α	TO	Blk	Stl	Min
20	Reed, Chastity f	5-17	0-0	4-7	0	10	10	5	14	0	3	1	1	31
31	Williams, Britteni f	1-2	0-0	0-2	- 1	2	3	1	2	- 1	- 1	0	0	20
03	Rolfe, Asriel g	3-5	2-4	0-0	0	1	- 1	1	8	6	3	0	2	40
10	Butler, Shanika g	3-8	0-1	4-5	2	2	4	2	10	4	- 1	- 1	4	33
35	Sitzmann, Kim *	6-10	4-7	5-8	1	3	4	0	21	3	3	0	3	40
30	Haywood, Channon	0-0	0-0	0-0	0	0	0	0	0	0	0	0	0	0+
33	Merriex, Janette	0-1	0-1	0-0	0	2	2	1	0	0	0	0	0	8
54	Kursh, Marian	2-4	0-0	4-4	0	5	5	4	8	- 1	4	0	1	28
	Team				5	1	6				2			
	Totals	20-47	6-13	17-26	a	26	35	14	63	15	17	2	11	200

Georgia Tech 53 • (23-10)

			Total	3-Ptr	Rebounds										
**	Player		FG-FGA	FG-FGA	FT-FTA	Off	Def	Tot	PF	TP	Α	TO	Blk	Stl	Min
35	Brigitte Ardossi	f	10-22	0-0	6-7	1	1	2	3	26	0	4	0	2	38
45	Sasha Goodlett	С	4-10	0-0	0-0	4	3	7	1	8	0	4	2	2	30
22	Alex Montgomery	g	2-12	0-3	0-0	2	11	13	4	4	- 1	2	- 1	0	37
23	Deja Foster	g	5-11	0-1	0-0	4	1	5	4	10	3	2	0	0	38
44	Jasmine Blain	g	1-4	1-3	0-0	0	0	0	4	3	- 1	0	0	3	20
02	Mo Bennett		0-0	0-0	0-1	0	3	3	0	0	0	- 1	0	0	8
03	Sharena Taylor		0-0	0-0	0-0	0	0	0	1	0	0	0	0	0	1
05	Metra Walthour		0-1	0-0	0-0	0	- 1	- 1	0	0	2	2	0	1	17
14	LaQuananisha Adams		0-0	0-0	0-0	0	0	0	0	0	0	0	0	0	- 1
32	Chelsea Regins		1-2	0-0	0-0	2	2	4	3	2	0	- 1	- 1	1	10
	Team					2	1	3							
	Totals		23-62	1-7	6-8	15	23	38	20	53	7	16	4	9	200

Officials: Lisa Mattingly, Scotty Hermann, Dick Sisk Technical fouls: UALR-None. Georgia Tech-Alex Montgomery. Attendance: 5368

Score by periods	1st	2nd	Total
UALR	35	28	63
Georgia Tech	26	27	53

Last FG - UALR 2nd-03:38, GT 2nd-00:27. Largest lead - UALR by 20 2nd-07:49, GT by 6 1st-16:54.

64

NCAA TOURNAMENT BOX SCORES

March 19, 2011 | St. Johns Arena (Columbus, Ohio)

Georgia Tech Bowling Green

Ohio State 69 Georgia Tech 58

March 21, 2011 | St. Johns Arena (Columbus, Ohio)

Official Basketball Box Score -- Game Totals -- Final Statistics Bowling Green vs Georgia Tech 3/19/11 11:20 AM ET at St. John Arena, Columbus, Ohio

Bo	wling Green 58 • 28-5														
			Total	3-Ptr		Re	boun	ds							
**	Player		FG-FGA	FG-FGA	FT-FTA	Off	Def	Tot	PF	TP	Α	TO	Blk	Stl	Min
04	HENNEGAN, Maggie	f	1-5	0-0	0-0	0	0	0	3	2	0	3	2	1	23
24	UHL, Jen	f	2-2	0-0	0-0	1	2	3	2	4	0	3	0	0	26
02	PROCHASKA, Lauren	g	5-16	0-1	9-9	2	3	5	4	19	- 1	3	0	0	38
05	PONTIUS, Tracy	g	4-8	1-3	0-2	0	- 1	- 1	2	9	- 1	6	0	- 1	37
21	STEFFEN, Chrissy	g	5-6	1-2	5-5	- 1	4	5	- 1	16	2	3	- 1	0	37
11	HALFHILL, Jillian		0-0	0-0	0-0	0	0	0	0	0	0	0	0	0	0+
14	SLAGLE, Jessica		1-1	0-0	0-0	0	- 1	- 1	1	2	0	- 1	0	0	8
15	ALBERT, Chelsea		0-0	0-0	0-0	0	- 1	- 1	0	0	0	- 1	0	- 1	4
20	PAPENFUSS, Allison		0-1	0-0	2-2	1	2	3	1	2	0	3	0	- 1	8
42	HAVEL, Danielle		2-4	0-0	0-0	2	- 1	3	1	4	0	- 1	0	1	14
44	ZUERCHER, Kelly		0-0	0-0	0-0	0	0	0	- 1	0	- 1	0	0	0	5

FG % 1st Half: 11-22 50.0% 3FG % 1st Half: 0-2 0.0% FT % 1st Half: 10-10 100.0%

Rebounds

20-43 2-6

Total 3-Ptr

Conraia	Tech	60 .	24-10

**	Player		FG-FGA	FG-FGA	FT-FTA	Off	Def	Tot	PF	TP	Α	TO	Blk	Stl	Min
32	Regins, Chelsea	f	2-4	0-0	1-1	2	2	4	4	5	- 1	1	1	0	26
45	Goodlett,Sasha	С	8-15	0-0	3-3	3	0	3	4	19	2	4	2	2	28
05	Walthour, Metra	g	3-9	0-5	3-4	0	2	2	- 1	9	3	2	0	2	39
22	Montgomery, Alex	g	5-13	2-4	2-4	3	8	11	2	14	2	2	0	3	38
23	Foster, Deja	g	1-2	0-0	0-0	1	- 1	2	4	2	- 1	4	0	- 1	20
01	Maye, Dawnn		0-0	0-0	0-0	0	0	0	0	0	0	0	0	0	0+
02	Bennett,Mo		2-2	0-0	2-3	1	- 1	2	- 1	6	0	- 1	0	0	5
03	Taylor,Sharena		0-0	0-0	0-0	0	0	0	0	0	0	0	0	0	0+
10	Hamilton-Carter,D		0-0	0-0	0-0	0	0	0	0	0	0	0	0	0	4
14	Adams, La Quananisha		1-1	0-0	0-0	1	- 1	2	- 1	2	0	0	0	0	6
15	Marshall, Tyaunna		5-12	0-0	2-3	4	0	4	- 1	12	2	2	0	5	34
44	Blain, Jasmine		0-0	0-0	0-0	0	0	0	0	0	0	0	0	0	0+
	Team					1	- 1	2							
	Totals		27-58	2-9	13-18	16	16	32	18	69	11	16	3	13	200

FG % 1st Half: 15:31 48.4% 2nd half: 12:27 44.4% 3FG % 1st Half: 0-5 0.0% 2nd half: 2-4 50.0% FT % 1st Half: 3-4 75.0% 2nd half: 10-14 71.4%

Officials: Mark Zentz, Michael McConnell, Angela Enlund Technical fouls: Bowling Green-None. Georgia Tech-None Attendance: 5685

Score by periods	1st	2nd	Total
Bowling Green	32	26	58
Georgia Tech	33	36	69

Official Basketball Box Score -- Game Totals -- Final Statistics Georgia Tech vs #18/24 Ohio State 3/21/11 7:20 PM ET at St. John Arena, Columbus, Ohio

Georgia Tech 60 • 24-11

			rotai	. 3-Ptr		. He	boun	as .							
**	Player		FG-FGA	FG-FGA	FT-FTA	Off	Def	Tot	PF	TP	Α	TO	Blk	StI	Min
32	Regins,Chelsea	f	4-8	0-0	0-0	7	1	8	2	8	1	2	0	2	34
45	Goodlett,Sasha	С	6-12	0-0	0-0	3	3	6	3	12	- 1	4	0	1	34
05	Walthour,Metra	g	6-16	1-5	2-2	- 1	- 1	2	5	15	3	2	0	4	40-
22	Montgomery, Alex	g	3-15	1-11	0-0	0	9	9	2	7	2	- 1	- 1	1	37
23	Foster, Deja	9	2-4	0-0	0-0	- 1	2	3	3	4	2	- 1	0	2	25
01	Maye,Dawnn		0-1	0-0	0-0	0	0	0	0	0	0	0	0	0	0+
02	Bennett,Mo		1-2	0-0	0-0	0	0	0	1	2	0	- 1	0	2	6
14	Adams,LaQuananisha		0-1	0-0	0-0	0	0	0	0	0	0	0	0	0	2
15	Marshall, Tyaunna		6-13	0-1	0-0	2	0	2	4	12	- 1	1	0	2	22
	Team					4	0	4				- 1			
	Totals	1	28-72	2-17	2-2	18	16	34	20	60	10	13	1	14	200

FG % 1st Half: 14-32 43.8% 3FG % 1st Half: 0-5 0.0% FT % 1st Half: 2-2 100.0% 2nd half:

#18/24 Ohio State 67 • 24-9

		iotai	011		110	Douil	us							
**	Player	FG-FGA	FG-FGA	FT-FTA	Off	Def	Tot	PF	TP	Α	то	Blk	Stl	Min
42	Lavender, Jantel f	10-14	0-0	1-2	1	10	11	2	21	1	3	1	1	40
33	Adams, Ashley c	4-8	0-0	2-2	1	4	5	1	10	- 1	1	5	0	40
04	Hill, Tayler g	3-6	0-2	5-7	1	0	1	0	11	5	5	0	0	38
21	Prahalis, Samantha g	5-7	0-2	6-7	0	3	3	4	16	8	6	0	4	38
40	Johnson, Brittany g	3-6	3-6	0-0	0	3	3	0	9	0	4	0	1	38
03	Stokes, Amber	0-1	0-0	0-0	0	- 1	1	1	0	0	1	0	1	6
	Team				2	5	7				1			
	Totals	25-42	3-10	14-18	5	26	31	8	67	15	21	6	7	200

FG % 1st Half: 11-20 3FG % 1st Half: 2-6 FT % 1st Half: 5-7 55.0% 2nd half: 14-22 33.3% 2nd half: 1-4 71.4% 2nd half: 9-11

Officials: Ron Dressander, Gina Cross, Mark Zentz Technical fouls: Georgia Tech-Regins, Chelsea. #18/24 Ohio State-Lavender Jantel. Attendance: 3881

Score by periods	1st	2nd	Total
Georgia Tech	30	30	60
#40/04 Ohi- Ct-t-	20	20	67

Last FG - GT 2nd-00:06, OSU 2nd-03:18. Largest lead - GT by 4 2nd-19:41, OSU by 13 2nd-08:02. GT led for 01:16. OSU led for 38:16. Game was tied for 00:28.

67

60

Score tied - 0 times. Lead changed - 4 times.

Georgia Tech

Sacred Heart

March 18, 2012 | Carmichael Arena (Chapel Hill, N.C.)

Official Basketball Box Score -- Game Totals -- Final Statistics Sacred Heart vs Georgia Tech 03/18/12 2:50 PM at Carmichael Arena, Chapel Hill

Sacred Heart 50 • 27-6

		Total	3-Ptr		Re	boun	ds							
**	Player	FG-FGA	FG-FGA	FT-FTA	Off	Def	Tot	PF	TP	Α	TO	Blk	Stl	Min
20	Taylor, Callan f	4-7	0-1	2-6	1	3	4	2	10	2	3	0	- 1	31
42	Bland, Enjoli f	0-0	0-0	0-0	- 1	0	- 1	4	0	0	- 1	0	0	22
01	Norman, Ericka g	3-10	2-4	0-0	0	4	4	4	8	7	6	0	3	31
30	Washington, Gabriell g	5-11	1-2	2-4	2	2	4	2	13	3	3	0	2	32
32	Campbell, Alexis g	2-8	0-5	0-0	1	0	- 1	1	4	1	0	0	- 1	23
03	Evans, Kiley	1-1	0-0	0-0	1	0	- 1	0	2	0	0	0	0	4
05	Shepard, Katie	1-2	1-2	0-0	0	0	0	1	3	1	2	0	- 1	12
12	Koniszewski, Blair	2-7	1-4	0-0	0	0	0	1	5	0	0	0	0	18
15	Merriman, Morgan	2-5	0-0	1-1	1	4	5	3	5	1	3	0	- 1	24
21	Iovino, Kris	0-0	0-0	0-0	0	0	0	0	0	0	- 1	0	1	3
	Team				2	3	5				- 1			
	Totals	20-51	5-18	5-11	9	16	25	18	50	15	20	0	10	200

Georgia Tech 76 • 25-8

**	Player		FG-FGA	FG-FGA	FT-FTA	Off	Def	Tot	PF	TP	Α	то	Blk	Sti	Min
41	Gortnar, Tjasa	f	0-1	0-0	3-4	1	2	3	2	3	0	- 1	- 1	1	18
45	Goodlett, Sasha	С	4-8	0-0	4-6	7	4	11	1	12	0	2	0	0	22
01	Maye, Dawnn	g	2-6	0-1	4-4	0	1	- 1	3	8	4	4	0	4	20
05	Walthour, Metra	g	3-7	2-3	0-0	0	- 1	- 1	0	8	1	2	0	0	24
15	Marshall, Tyaunna	g	1-7	0-0	0-0	0	0	0	1	2	2	0	- 1	1	21
02	Bennett, Mo		4-5	0-0	3-4	0	3	3	1	11	2	5	0	2	20
03	Taylor, Sharena		1-1	0-0	0-0	0	0	0	0	2	0	0	0	0	4
04	Hartwell, Sarah		0-0	0-0	0-0	0	0	0	0	0	0	2	0	0	2
10	Hamilton-Carter, D.		0-0	0-0	0-0	1	0	- 1	3	0	1	1	0	2	9
12	Fogdemark, Frida		0-1	0-0	0-0	0	0	0	0	0	0	- 1	- 1	0	7
14	Adams, LaQuananisha		0-0	0-0	0-0	0	1	- 1	0	0	0	0	0	0	11
23	Wallace, Sydney		11-13	6-8	0-0	0	- 1	- 1	1	28	1	- 1	0	2	22
32	Regins, Chelsea		1-2	0-0	0-1	1	4	5	1	2	2	0	0	0	20
	Team					1	3	4							
	Totals		27-51	8-12	14-19	11	20	31	13	76	13	19	3	12	200

FG % 1st Half: 13-26 50.0% 2nd half: 14-25 3FG % 1st Half: 4-5 80.0% 2nd half: 4-7 FT % 1st Half: 6-10 60.0% 2nd half: 8-9

Officials: Joe Cunningham, Tom Danaher, Marlin Ramsey Technical fouls: Sacred Heart-None. Georgia Tech-None. Attendance: 1139 First Round NCAA Championship

Score by periods	1st	2nd	Total
Sacred Heart	21	29	50
Georgia Tech	36	40	76

Georgia Tech 50 Georgetown

March 20, 2012| Carmichael Arena (Chapel Hill, N.C.)

Official Basketball Box Score -- Game Totals -- Final Statistics 17/16 Georgetown vs Georgia Tech 03/20/12 7:15 PM at Carmichael Arena, Chapel Hill

17/16 Georgetown 64 • 23-9

==	Player		FG-FGA	FG-FGA	FT-FTA	Off	Def	Tot	PF	TP	Α	TO	Blk	Stl	Min
02	Magee, Tia	f	4-10	1-3	1-4	0	2	2	1	10	2	2	0	- 1	26
05	Crawford, Adria	f	1-4	0-0	2-2	2	4	6	5	4	0	0	- 1	- 1	28
13	Wilson, Sydney	С	3-8	0-0	0-0	- 1	2	3	1	6	- 1	- 1	0	0	18
03	Wright, Rubylee	g	3-6	2-3	0-1	2	3	5	1	8	3	4	0	- 1	30
14	Rodgers, Sugar	g	4-19	1-8	5-6	4	2	6	2	14	- 1	3	2	0	33
10	Brown, Taylor		0-0	0-0	0-0	0	0	0	1	0	- 1	0	0	0	2
11	White, Andrea		0-2	0-0	1-2	- 1	- 1	2	0	1	- 1	0	0	0	8
12	McBride, Tommacina		0-0	0-0	0-0	0	0	0	0	0	0	0	0	0	1
15	Williams, Morgan		2-5	1-1	2-4	- 1	- 1	2	1	7	0	2	0	- 1	9
23	Powell, Samisha		1-4	0-0	0-0	2	2	4	1	2	0	3	0	0	8
24	Reese, Amanda		2-3	0-0	2-2	- 1	0	- 1	4	6	0	0	0	0	15
34	Roche, Alexa		3-6	0-1	0-0	- 1	3	4	2	6	0	0	0	- 1	20
42	Moore, Vanessa		0-1	0-0	0-0	0	0	0	0	0	0	0	0	0	2
	Team					4	3	7							
	Totals		23-68	5-16	13-21	19	23	42	19	64	9	15	3	5	200

FG % 1st Half: 14-36 38.9% 2nd half: 9-32 28.1% Game: 23-68 33.8% 3FG % 1st Half: 2-7 28.6% 2nd half: 3-9 33.3% Game: 5-16 31.3% FT% 1st Half: 1-5 20.0% 2nd half: 12-16 75.0% Game: 13-21 61.9%

Georgia Tech 76 • 26-8

		Total	3-Ptr		Re	boun	ds į							
	Player	FG-FGA	FG-FGA	FT-FTA	Off	Def	Tot	PF	TP	Α	то	Blk	Stl	Min
41	Gortnar, Tjasa f	0-0	0-0	0-0	0	3	3	0	0	3	0	0	0	13
45	Goodlett, Sasha c	6-8	0-0	2-7	2	9	11	2	14	0	3	- 1	0	38
01	Maye, Dawnn g	0-4	0-1	5-6	- 1	2	3	- 1	5	5	3	0	2	18
05	Walthour, Metra g	4-10	3-8	4-5	0	- 1	- 1	3	15	6	2	0	2	35
15	Marshall, Tyaunna g	1-4	0-0	0-0	- 1	- 1	2	3	2	2	- 1	0	- 1	11
02	Bennett, Mo	2-4	0-0	0-0	- 1	7	8	4	4	2	2	2	2	30
03	Taylor, Sharena	0-0	0-0	0-0	0	0	0	0	0	0	0	0	0	1
10	Hamilton-Carter, D.	0-0	0-0	0-0	- 1	0	- 1	0	0	0	0	0	0	2
12	Fogdemark, Frida	0-0	0-0	0-0	0	0	0	0	0	0	0	0	0	1
23	Wallace, Sydney	9-20	5-14	0-0	- 1	0	- 1	2	23	- 1	2	0	0	24
32	Regins, Chelsea	6-6	0-0	1-1	- 1	3	4	3	13	1	4	0	0	27
	Team				2	3	5							
	Totals	28-56	8-23	12-19	10	29	39	18	76	20	17	3	7	200

FG % 1st Half: 16-29 55.2% 2nd half: 12-27 44.4% Game: 28-56 50.0% 3FG % 1st Half: 4-13 30.8% 2nd half: 4-10 40.0% Game: 8-23 34.8% FT% 1st Half: 1-2 50.0% 2nd half: 11-17 64.7% Game: 12-19 63.2% 34.8%

Officials: Tina Napier, Joe Cunningham, Tom Danaher Technical fouls: 17/16 Georgetown-None. Georgia Tech-None Attendance: 707 Second Round NCAA Championship

Score by periods	1st	2nd	Total
17/16 Georgetown	31	33	64
Georgia Tech	37	39	76

y periods	1st	2nd	Total		In	Off	2nd	Fast	
eorgetown	31	33	64	Points	Paint	T/O	Chance	Break	Be
Tech	37	39	76	GU GT	22 26	13 15	17 10	8	4



NCAA TOURNAMENT BOX SCORES

Baylor

12Georgia Tech March 24, 2012 | Wells Fargo Arena (Des Moines, IA)

Official Basketball Box Score -- Game Totals -- Final Statistics Georgia Tech vs 1/1 Baylor 03/24/12 1:40 PM at Des Moines, Iowa (Wells Fargo Arena)

Georgia Tech 68 • 26-9

			Total	3-Ptr		Re	boun	ds							
**	Player		FG-FGA	FG-FGA	FT-FTA	Off	Def	Tot	PF	TP	Α	TO	Blk	Stl	Min
41	Gortnar, Tjasa	f	0-2	0-1	0-0	2	3	5	3	0	0	1	0	0	17
45	Goodlett, Sasha	С	4-18	0-0	0-1	3	4	7	4	8	2	3	- 1	3	33
01	Maye, Dawnn	g	2-6	0-1	2-4	3	- 1	4	1	6	4	3	0	- 1	17
05	Walthour, Metra	g	4-8	2-5	0-0	-1	0	- 1	2	10	2	5	- 1	2	25
15	Marshall, Tyaunna	g	3-12	0-0	4-4	3	7	10	2	10	2	3	1	1	33
02	Bennett, Mo		0-0	0-0	0-0	0	- 1	1	2	0	0	- 1	0	- 1	- 11
03	Taylor, Sharena		0-0	0-0	0-0	0	0	0	0	0	0	0	0	0	2
10	Hamilton-Carter, D.		0-0	0-0	0-0	0	0	0	3	0	0	0	0	0	6
14	Adams, LaQuananisha		1-1	0-0	0-0	- 1	0	- 1	2	2	0	0	0	0	6
23	Wallace, Sydney		12-22	8-12	0-0	-1	2	3	3	32	0	3	0	0	33
32	Regins, Chelsea		0-1	0-0	0-0	4	0	4	2	0	- 1	0	0	0	17
	Team					7	- 1	8				_ 1			
	Totals		26-70	10-19	6-9	25	19	44	24	68	11	20	3	8	200

**	Player	FG-	FGA	FG-FGA	FT-FTA	Off	Def	Tot	PF	TP	Α	TO	Blk	Stl	Min
10	Williams, Destiny	9-	10	0-0	0-0	4	- 1	5	1	18	- 1	- 1	- 1	- 1	26
42	Griner, Brittney	13	-18	0-0	9-11	3	7	10	2	35	2	- 1	6	2	32
00	Sims, Odyssey	3	-7	1-3	4-6	- 1	0	- 1	1	11	- 1	- 1	0	- 1	28
01	Hayden, Kimetria	2	-7	0-2	1-2	1	0	- 1	1	5	3	3	0	2	27
03	Madden, Jordan	0	-4	0-0	0-0	0	0	0	2	0	3	1	1	2	25
14	Robertson, Makenzie	0	-2	0-1	2-2	0	- 1	1	0	2	- 1	2	0	0	7
20	Condrey, Terran	0	-0	0-0	0-0	0	3	3	0	0	2	0	0	1	22
22	Agbuke, Sune	0	-0	0-0	2-2	0	0	0	1	2	0	0	0	0	6
24	Field, Ashley	0	-1	0-0	1-2	0	0	0	0	1	0	0	0	0	6
25	Palmer, Lindsay	0	-0	0-0	0-0	0	- 1	1	2	0	0	0	0	0	6
32	Pope, Brooklyn	3	-7	0-0	3-5	2	6	8	2	9	- 1	2	2	0	15
	Team					2	- 1	3							
	Totals	30	-56	1-6	22-30	13	20	33	12	83	14	11	10	9	200

FG % 1st Hall: 16-30 53.3% 2nd hall: 14-26 53.8% Game: 30-56 53.6% 3FG % 1st Hall: 0-3 0.0% 2nd hall: 1-3 33.3% Game: 1-6 16.7% FT % 1st Hall: 10-14 71.4% 2nd hall: 12-16 75.0% Game: 22-30 73.3%

Officials: Lisa Mattingly, Penny Davis, William L. Smith Technical fouls: Georgia Tech-None. 1/1 Baylor-None. Attendance: 7941

Score by periods	1st	2nd	Total
Georgia Tech	26	42	68
1/1 Baylor	42	41	83

Last FG - GT 2nd-00:52, BU 2nd-06:29. Largest lead - GT by 4 1st-16:50, BU by 31 2nd-06:29. GT led for 01:55. BU led for 37:10. Game was tied for 00:55.

Points	In Paint	Off T/O	2nd Chance	Fast Break	Benci
GT	16	17	21	6	34
BU	54	25	12	8	14

LSU 83 **14** Georgia Tech 68

March 23, 2014 Maravich Center (Baton Rouge, La.)

Official Basketball Box Score -- Game Totals -- Final Statistics Georgia Tech vs LSU 03/23/14 11:30 am at Baton Rouge, La. (Maravich Center)

Georgia Tech 78 • 20-12

		Total	3-Ptr	Rebounds										
**	Player	FG-FGA	FG-FGA	FT-FTA	Off	Def	Tot	PF	TP	Α	TO	Blk	Stl	Min
54	Roddreka Rogers f	2-6	0-0	0-0	3	- 1	4	0	4	2	0	0	0	15
24	Shayla Bivins c	0-0	0-0	0-0	- 1	0	- 1	2	0	0	0	- 1	0	6
03	Kaela Davis g	4-14	2-7	6-6	0	- 1	1	3	16	- 1	3	- 1	0	39
15	Tyaunna Marshall g	9-19	0-1	2-3	3	4	7	2	20	3	3	- 1	4	33
23	Sydney Wallace g	9-22	2-13	0-0	0	2	2	1	20	- 1	- 1	0	- 1	36
01	Dawnn Maye	1-2	0-0	0-0	0	2	2	5	2	0	2	0	5	20
02	Aaliyah Whiteside	2-6	0-1	1-2	- 1	2	3	3	5	- 1	- 1	0	2	22
10	Katarina Vuckovic	0-1	0-0	0-0	0	0	0	0	0	0	0	0	0	2
11	Nariah Taylor	3-5	0-0	5-6	0	5	5	4	11	- 1	2	2	0	22
12	Frida Fogdemark	0-0	0-0	0-0	1	0	- 1	0	0	0	0	0	0	1
40	Gabrielle Holston	0-1	0-0	0-0	- 1	0	1	3	0	- 1	2	0	2	4
	Team				2	1	3				1			
	Totals	30-76	4-22	14-17	12	18	30	23	78	10	15	5	14	200

FG % 1st Half: 17-33 51.5% 2nd half: 13-43 30.2% Game: 30-76 39.5% 3FG % 1st Half: 3-8 37.5% 2nd half: 1-14 7.1% Game: 4-22 18.2% FT % 1st Half: 7-7 100.0% 2nd half: 7-10 70.0% Game: 14-17 82.4%

LSU 98 • 20-12

			Total	3-Ptr	Rebounds										
#1	Player		FG-FGA	FG-FGA	FT-FTA	Off	Def	Tot	PF	TP	Α	TO	Blk	Stl	Min
30	BALLARD, Danielle	f	7-17	0-1	10-12	7	10	17	3	24	4	7	0	2	35
55	PLAISANCE, Theresa	f	8-17	0-1	5-6	3	8	11	3	21	0	- 1	0	1	34
2	MCKINNEY, Shanece	c	5-5	0-0	4-6	4	2	6	1	14	0	2	6	1	32
05	KENNEY, Jeanne	g	5-13	1-5	0-0	0	7	7	2	11	6	4	0	0	31
11	MONCRIEF, Raigyne	g	3-5	0-0	0-0	1	2	3	2	6	- 1	- 1	0	0	8
04	PEDERSEN, Anne		0-0	0-0	0-0	1	0	- 1	1	0	0	0	0	0	9
10	RHODES, Jasmine		0-0	0-0	0-0	0	- 1	- 1	0	0	0	0	0	0	2
13	HILL, Rina		1-3	0-0	1-2	0	0	0	1	3	- 1	2	0	0	10
24	HARDEN, DaShawn		5-8	3-3	4-4	2	2	4	3	17	- 1	5	0	1	28
42	BOYKIN, Sheila		1-2	0-0	0-0	0	0	0	2	2	- 1	- 1	- 1	1	11
	Team					3	4	7							
	Totals		35-70	4-10	24-30	21	36	57	18	98	14	23	7	6	200
	Totals		0070	1 - 10	24 00	2.	00	٠,١	10	50		20	,	١	200

FG % 1st Half: 18-41 43.9% 2nd half: 17-29 58.6% Game: 35-70 3FG % 1st Half: 3-6 50.0% 2nd half: 1-4 25.0% Game: 4-10 FT % 1st Half: 12-14 85.7% 2nd half: 12-16 75.0% Game: 24-30

Officials: R: Jack Jones; U1: Maj Foresberg; U2: Pualani Spurlock Technical fouls: Georgia Tech-None. LSU-None.

Attendance: 2014 NCAA Tournament First Round

Score by periods	1st	2nd	Total
Georgia Tech	44	34	78
1011	E1	47	0.0

In Off 2nd Fast
Paint T/O Chance Break
32 25 9 4
44 11 23 4 LSU 51 47 98

Last EG - GT 2nd 02-50 | SU 2nd 00-16

98

78

RADIO/TV ROSTER



Elizabeth #5 Balogun G • 6-1 • Fr.



Jasmine Carson G • 5-10 • Fr.



#13 Lorela Cubaj F • 6-4 • So.



Anne Francoise #4 **Diouf** F • 6-4 • r-So.



#22 **Elizabeth** Dixon F • 6-5 • Fr.



Kierra Fletcher G • 5-9 • So.



Martine Fortune F • 6-3 • Sr.



D'asia **Gregg** F • 6-2 • Fr.



Daijah #00 **Jefferson** F • 6-2 • r-Fr.



Lotta-Maj #31 Lahtinen G • 5-7 • Fr.



Kondalia #12 Montgomery G • 5-7 • Fr.



Francesca Pan G • 6-1 • Jr.



Chanin Scott G • 6-0 • Jr.



#24



MaChelle Joseph Head Coach



Mark Simons Assistant Coach



Sasha Palmer Assistant Coach



Jonneshia Pineda Assistant Coach

GEORGIA TECH.

2 PM

2018-2019 SCHEDULE

#TOGETHERWESWARM

NOV	EMBER		
4	SUN.	COASTAL GEORGIA (EXH.)	2 PM
9	FRI.	AT HOUSTON	8 PM
11	SUN.	APP STATE	2 PM
14	WED.	WESTERN CAROLINA	7 PM
18	SUN.	GEORGIA	2 PM
22	THUR.	vs. George Washington	4PM
23	FRI.	vs. IDAHO STATE	6:30 PM
29	BIG TEN CHALLENGI THUR. EMBER	E) AT MARYLAND	6:30 PM
2	SUN.	AT GEORGIA STATE	2PM
5	WED.	ALABAMA STATE	7PM
16	SUN.	KENNESAW STATE	4PM
20	THUR.	vs. Seton Hall	12:15 PM
21	FRI.	vs. Dayton	2:30 PM
20	CLINI	WOLLODD	ODM

WOFFORD

20 21 30

SUN.

JANU	ARY		
3	THUR.	AT BOSTON COLLEGE	7 PM
6	SUN.	NOTRE DAME	3 PM
10	THUR.	DUKE	7 PM
13	SUN.	AT LOUISVILLE	2 PM
17	THUR.	AT CLEMSON	7 PM
20	SUN.	SYRACUSE	2 PM
27	SUN.	NC STATE	2 PM
31	THUR.	AT NORTH CAROLINA	7 PM
FEBR	UARY		
3	SUN.	AT NOTRE DAME	12 PM
7	THUR.	PITTSBURGH	7 PM
10	SUN.	AT WAKE FOREST	1PM
17	SUN.	VIRGINIA TECH	1PM
21	THUR.	CLEMSON	7 PM
24	SUN.	AT VIRGINIA	3 PM
28	THUR.	AT MIAMI	7 PM
MAR	CH		

