Sept. 3, 2018

GAME 2 • GEORGIA TECH

ILLS FOOTBA

TAMPA. FLORIDA

22nd SEASON • 14 WINNING SEASONS • 9 BOWL APPEARANCES • 6 BOWL VICTORIES • 30 NFL DRAFT PICKS • 14 ALL-AMERICA SELECTIONS • REACHED NO. 2 RANKING IN 2007

2018 USF GAME NOTES

USF DRIVE STARTERS

- ✓ USF has won 9 of its last 10 out-of-conference games, including 5-1 vs. P5 teams in that span.
- ✓ USF & Georgia Tech rushing offenses ranked in the Top 10 nationally in each of the last 3 seasons.
- ✓ USF defense ranked 21st against run in 2017.
- ✔ Bulls' 29-6 mark in last 35 games ranks among top six records in the nation.
- ✓ USF offense puts up 500+ yards in three straight games, has outgained every opponent under Gilbert.
- ✓ QB Barnett sizzles with USF QB debut record 4TD accounted for. Passes for 305 yards.
- ✓ St. Felix & Sanders shine as redshirt freshmen hit the field for the first time.

USF STATISTICAL LEADERS

RUN: Ford: 8 carries, 43 yds, 0 TD, 5.4 ypc PASS: Barnett: 24-34, 305 yds, 3 TD, 0 INT, 52 long REC: St. Felix: 7 rec., 143 yds, 1 TD, 52 long SCORING: Vivonetto: 10 pts. 2-2 FG. 4-4 PAT

TACKLES: McGee & Thomas: 11 **TFL:** Livingstone & Sawtelle: 2.5 SACKS: Livingstone, Sawtelle, Yates: 1.0

INT: Hampton & Jackson: 1

USF CAPTAINS: Ronnie Hoggins & Tyre McCants

USF RADIO NETWORK

FLAGSHIP: 820 AM WWBA (TAMPA) IHEART RADIO (DIGITAL) - BULLS UNLIMITED Sam Barrington, analyst Jim Louk, play-by-play Joev Johnston, sideline

PREGAME SHOW (2 HRS PRIOR TO KICK) Jim Lighthall, Rock Riley & Darek Sharp

USF RADIO AFFILIATES

820 AM WWBA - Tampa Bav ** ** Carry Coaches Show 98.3 FM WWRZ - Central Florida 96.7 FM WMTB - Tampa Bay 1070 AM WKII - Ft. Myers/Port Charlotte**

FIND US ON SOCIAL MEDIA

Twitter: @USFFOOTBALL, @CoachStrong_USF **Instagram:** USFFOOTBALL

Facebook: facebook.com/SouthFloridaFootball #GoBulls; #HornsUp; #BullStrong

USF ATHLETIC COMMUNICATIONS

4202 E. Fowler Ave., ATH 100, Tampa, FL 33620 OFFICE: 813-974-2125 WEB: GoUSFBulls.com Brian Siegrist, Associate AD for Communications O: (813) 974-4086 | C: (813)-293-3897 | siegrist@usf.edu Jay D'Abramo Asst. Director of Communications O: (813) 974-7099 | C: 813-210-7333 | Jdabramo@usf.edu

USF (1-0; 0-0 American) **vs. Georgia Tech** (1-0; 0-0 ACC)

Sat., Sept. 8 • 12:00 P.M. • Tampa, Fla. • Raymond James Stadium (65,857)

SURFACE: Natural (Tifway Bermuda) TV: ABC/ESPN2: Adam Amin (p-by-p), Rod Gilmore (analyst) & Quint Kessenich (sideline) AUDIO: USF Radio Network (820 AM/98.3 FM) Sirius/XM: CH:

AUDIO STREAM: iHeartRadio Bulls Unlimited

SERIES: First Meeting IN TAMPA: NA

IN GEORGIA TECH: NA

LAST: NA



USF

RANKINGS (AP/COACHES): HEAD COACH:Charlie Strong (C. Arkansas, '82) RECORD AT USF: CAREER RECORD:



GEORGIA TECH

RANKINGS:	NR/NR
HEAD COACH:	Paul Johnson
RECORD AT G-TECH:	76-54 (11th)
CAREER RECORD:	

@USFFOOTBALL @COACHSTRONG USF @USFATHLETICS #HORNSUP #GOBULLS #BULLSTRONG

2018 SCHED

DATE	OPPONENT	KICK/RESULT	TV	NOTABLE
Sat., Sept. 1	ELON	W, 34-14	ESPN3	Bulls jump to 31-0 lead
			Barnett thro	ws for 305 & 3TD, runs for 1 TD in debut
Sat., Sept. 8	GEORGIA TECH	12:00 p.m.	ABC/ESPN2	First-ever meeting
			USF 7-10 vs. A	CC; Georgia Tech 5-6 (4-4 ACC) in 2017
Sat., Sept. 15	at Illinois (Soldier Field, Chica	ago) 3:30 p.m.	BTN	USF won 47-23 last year in Tampa
				Illinois went 2-10 (0-9 Big Ten) in 2017
Sat., Sept. 22	ECU	TBD	TBD	USF won, 61-31, at ECU last year
				ECU went 3-9 (2-6 AAC) in 2017
Sat., Oct. 6	at UMass	3:30 p.m.	TBD	UMass 4-8 in 2017
			1st meeting, last	year's game cancelled due to hurricane
Fri., Oct. 12	at Tulsa	7:00 p.m.	ESPN	USF won, 27-20, in Tampa in 2017
				Tulsa went 2-10 (1-7 AAC) in 2017
Sat., Oct. 20	UCONN (Homecoming)	TBD	TBD	UConn went 3-9 (2-6 AAC) in 2017
	USF has won 6 straight, W, 37-20, in 2			JSF has won 6 straight, W, 37-20, in 2017
Sat., Oct. 27	at Houston	TBD	TBD	UH won, 28-24, in Tampa in 2017
				Houston went 7-5 (5-2 AAC) in 2017
Sat., Nov. 3	TULANE (Salute to Service)	TBD	TBD	USF won, 34-28, at Tulane last year
				Tulane went 5-7 (3-5 AAC) in 2017
Sat., Nov. 10	at Cincinnati	TBD	TBD	UC went 4-8 (2-6 AAC) in 2017
				USF won last three, W, 33-3, in 2017
Sat., Nov. 17	at Temple	TBD	TBD	Temple went 7-6 (4-4 AAC) in 2017
				USF won, 43-7, in Tampa in 2017
Fri., Nov. 23	UCF (War on I-4)	TBD	TBD	UCF went 13-0, finished No. 6 in 2017
				ar on I-4, 6-3, UCF won, 49-42, last year
Sat., Dec. 1	AAC Championship	TBD	ABC/ESPN	played at home site
* American Athletic C	Conference game	All games o	an be heard on the	USF Radio Network and GoUSFBulls.com

GAME DAY VS GEORGIA TECH

The Bulls and Yellow Jackets will meet for the first time as USF looks for its fourth straight win vs. a Power Five opponent. The Bulls are 5-1 vs. P5 teams in their last six meetings, including a pair of bowl victories. The lone loss came to No. 13 Florida State (55-35) in 2016 in Raymond James Stadium. The Bulls are 7-10 all-time vs. ACC opponents, but have won two of the last three meetings, downing Syracuse twice.

- POWER RUN GAMES: USF and Georgia Tech are among just four teams nationally to rank in the Top 10 in rushing in each of the past three seasons. USF ranked 8th (264.1 ypg) in 2017 while Tech was 5th (307.4). Tech returns its top two rushers (both over 1,000 yards) and 90.4 percent of its 3,381 rushing yards from 2017, while USF is replacing its top three rushers and 92 percent of its 3,169 rushing yards from 2017.
- TECH TIES: USF Assistant Head Coach/Defensive Coordinator Brian Jean-Mary served as linebackers coach at Georgia Tech from 2004-09. He was a part of current Georgia Tech Head Coach Paul Johnson's first staff at Tech and helped the Yellow Jackets to the 2009 ACC Championship game played in Tampa (Tech's last trip to Raymond James Stadium) and the 2009 FedEx Orange Bowl.
- ON A ROLL: USF has gone 22-4 since the start of 2016, including 9-1 in out-of-conference games (two bowl wins) with the only loss coming to No. 13 Florida State in 2016. The Bulls have posted a 17-3 record in Raymond James Stadium over the past four seasons and are in the midst of the most successful run in program history (30-9 (76.9) since 2015) that includes a 29-6 mark in the last 35 games, which ranks among the top six in the nation over that time.

USF QUICK FACTS

HEAD COACH CHARLIE STRONG Years Coached: _____ 10th season (2nd at USF) Alma Mater: Central Arkansas, '82 three-time all-conference defensive back Career Record: 64-39 (10th) Record at USF: 11-2 (2nd) American Conf. Record: 6-2; 2nd season **Career Bowl Record:**

USF COACHING STAFF (game location)

Def. Coord. /Asst. HC/LBs Brian Jean-Mary (Field) Sterlin Gilbert (Field) Off. Coord./QBs Blue Adams (Press Box) **Defensive Backs** Tight Ends/Special Teams Justin Burke (Press Box) Defensive Ends Damon Cogdell (Fleid) Sean Cronin (Press Box) **Defensive Tackles** Shaun King (Field) Running Backs Matt Mattox (Field) Offensive Line/Run Game Tommy Restivo (Field) Safeties Charlie Williams (Field) Wide Receivers Strength & Conditioning Pat Moorer (Field)

Analysts: Trent Earley, Victor Gill, Bryan Hill, Saki Mihalakos, Preston Pace & Scott Spurrier. Graduate Assistants: Jamey McClendon, Preston Pace, Emilio Nadelman, Luke Turner

IN THE PRESS BOX

OFFENSE: Justin Burke (TEs & SPC)

DEFENSE: Blue Adams (DBs) & Sean Cronin (DTs)

UNIVERSITY QUICK FACTS

Enrollment: 50.577 Location: Tampa, Fla. Nickname: Bulls Colors: Green & Gold

Conference: American Athletic President: Dr. Judy Genshaft Athletic Director: Michael Kelly Football Office Phone: 813-974-7170 **Press Box Phone:** 813-350-6225

TEAM OVERVIEW

2017 Overall Record: 10-2 (2nd straight 10+ win) 2017 American Athletic Record: 6-2 (2nd in East) Starters Returning/Lost: 11/13

Offense: 6/5; Defense: 5/6 **Special Teams:** 0/2 **Lettermen Returning/Lost:** 41/33

Offense: 20/17 Defense: 21/13

Special Teams: 0/3

FOOTBALL HISTORY

First Year: 1997 First Year in FBS: 2000 Overall Record (years): 147-105 (22nd season) FBS Record (years): 127-92 (19th season) All-Time Bowl Record: 6-3 (9 appearances) Last Bowl: 2017 Birmingham (W vs. Texas Tech) First Team All-Americans: 6 First Team All-Conference: 31

STADIUM INFORMATION

Name: Raymond James Stadium

Capacity: 65,857 Surface: Tifway Bermuda 419 **Record At Ray Jay:** 87-39 (.690)

THE PROGRAM

In its 22nd season and 19th at the FBS level, USF Football has made nine bowl appearances, including a current string of three straight and every season between 2005-10 (6 straight). USF has won six bowl games and has produced 14 All-America selections, 30 NFL Draft picks and reached the No. 2 ranking in the Associated Press Poll in 2007.

LAST TIME OUT

BARNETT SHINES IN DEBUT AS BULLS WIN FIFTH STRAIGHT OPENER

Blake Barnett turned in the top scoring debut by a USF quarterback, throwing for three touchdowns and 305 yards and finding the end zone once with his feet in the Bulls' 34-14 win over Elon in the season opener. Barnett threw all three TD passes in the first half, finishing 24 of 34 through the air in less than three quarters of action. USF led 24-0 at the half and took a 31-0 lead before Elon broke the shutout.

- USF posted 515 yards of offense, its third straight game with 500-plus yards and the seventh game accomplishing the feat in the past 13 outings under coordinator Sterlin Gilbert.
- Randall St. Felix put together USF's top receiving debut by a freshman with seven catches for 143 yards, including a
- 40-yard touchdown to open the scoring.

 Vincent Jackson and Mike Hampton intercepted passes while the Bulls racked up 12 tackles for loss and limited Elon to 42 passing yards. Seniors Jaymon Thomas and Khalid McGee both set new career highs with 11 tackles apiece. Redshirt freshman safety Bentlee Sanders started and finished with 10 tackles.
- USF improved to 17-5 all-time in season openers and won its fifth straight season opener. The Bulls are now 15-1 in season openers played at home.

QUICKLY SPEAKING

USF TEAM

- USF is 22-4 in the last three seasons and has won 29 of it last 35 games (29-6; 82.8%), a mark that ranks among the top six in the nation over that span.
- The winningest era of USF football includes a programrecord run of of 20 straight weeks ranked in the Top 25, three straight bowl game appearances and two straight bowl victories over Power 5 opponents.
- USF is 19-5 in American Athletic Conference games over the last three seasons, the best record of any team over that span. The Bulls are 13-2 against the East Division opponents in the last three years and 16-6 over the first five years of the conference.
- USF's 20 all-conference selections in the last two seasons are the most in The American during that span.
- USF finished 2017 ranked in the top 25 nationally in seven offensive and nine defensive statistical categories. including total offense (6th), scoring offense (10th), rushing offense (8th), rushing defense (21st), interceptions (2nd), tackles for loss (5th) and sacks (11th).
- For the first time since 2011, USF returns all the members of its primary coaching staff, including returning its offensive coordinator (Sterlin Gilbert) for the first time in six seasons and defensive coordinator (Brian Jean-Mary) for the first time in four seasons.

OFFENSE

- USF ranked 10th nationally, averaging 38.3 ppg last season, scoring 57 offensive TD. USF has posted the highest TD totals in program history in the last three seasons, scoring 54 in 2015, 77 in 2016 and 57 last year.
- USF ranked 6th nationally averaging 513.0 ypg in 2017 in Sterlin Gilbert's first season as OC. USF has eclipsed 6,000 yards in the last two seasons and the last three rank as the highest yardage totals in program history.
- USF eclipsed 600 yards three times in 2017, posting 680 yards vs. Illinois - its most ever vs. an FBS opponent - 606 at UConn and 653 at UCF. The Bulls have posted 400+ yards in 11 straight games.
- USF's rushing game has ranked in the top 10 nationally in each of the past three seasons. The Bulls ranked 8th in 2017 running for 264.1 ypg. USF has run for more than 3,100 yards in each of the last three seasons. USF ran for 300+ yards in 5 games and 200 or more in 9 in 2017.
- RS FR WR Randall St. Felix posted the best receiving yards debut in program history grabbing seven receptions for 143 yards and a touchdown vs. Elon. The mark is tied for the ninth-best in program history.
- TE Mitchell Wilcox is a Mackey Award candidate for the second straight year. He had a career-best 4 catches gaining 45 yards and a TD in the opener vs. Elon.
- WR Tyre McCants led the team in touchdowns and ranked second in yards and receptions in 2017, posting 36 catches for 686 yards and 7 TD. His 14 career receiving TD are tied for third most all-time at USF, while his

- 1,260 career yards are just 34 shy of 10th place. He set the USF game record with 227 yards on nine catches at UCF in 2017
- USF returns three starters on the offensive line, including senior tackle Eric Maves and junior tackle Marcus Norman (2nd team all-conference in 2017) and junior quard William Atterbury. Norman is the most experienced returning offensive player with 22 career starts.

DEFENSE

- USF returns 5 starters, including 3 seniors in the secondary. The Bulls lost the program's all-time leading tackler, three starting defensive lineman currently on NFL rosters and a pair of all-conference defensive backs.
- USF had the top defense in The American in 2017, leading the conference in total defense (359.8 ypg), scoring defense (23.5 ppg), rushing defense (126.9 ypg), pass efficiency defense (110.53), interceptions (20), sacks (3.0) and tackles for loss (8.4).
- USF ranked 2nd nationally in interceptions (20) and 15th in turnover margin (.83) in 2017. USF got 2 INT in the opener and was +2 in turnovers.
- USF ranked 5th in the nation in TFL (8.4 tpg) and 11th in sacks (3.0 spg) in 2017.
- RS FR S Bentlee Sanders posted 10 tackles and 0.5 TFL in his first career start and game vs. Elon.
- Senior LB Khalid McGee has transitioned from safety to linebacker, a process he began late in 2017 by posting 25 tackles as an LB in the last three games (8.3 tpg). He posted a career-best 11 tackles to lead the team in his first start at I R vs. Flon
- Junior DE Greg Reaves, a former walk-on, led USF with 14.0 TFL in 2017 and added 4.0 sacks while starting
- LB Nico Sawtelle is the Bulls' top returning tackler, having posted 54 tackles in 2017 to rank 4th on the team while starting all 12 games.
- USF returns three senior starters in the secondary in Ronnie Hoggins, Jaymon Thomas and Mazzi Wilkins. Hoggins is the Bulls most experienced returner with 29
- S Jaymon Thomas had a career-best 11 tackles and 1.5 TFL vs. Elon.

SPECIAL TEAMS

- USF is replacing 2017 starting punter Jonathan Hernandez, who was a Ray Guy Award candidate and ranked 2nd in the AAC averaging 43.4 ypp in 2017. Trent Schneider, a 28-year-old Australian who transferred to USF in the spring, takes over punting duties.
- USF is replacing 2017 first team all-conference placekicker Emilio Nadelman, who set a USF record with 21 field goals while hitting 84% in 2017. Jake Vivonetto went 2-of-2 on FG and 4-of-4 on PAT in his debut vs. Elon.



#BULLSTRONG: INSIDE USF FOOTBALL

Shot and produced by 20-time Emmy-winning Awesome Films. #BULLSTRONG: Inside USF Football takes fans inside the program with stunning cinematography and unprecedented access. The show, was selected as the winner of the Outstanding Program Series award among more than 100 national entries at the 2017 SVG/NACDA College Sports Media Awards in Atlanta.

AIR TIMES: EACH GAME WEEK

FOX Sports Florida (CH: 39 & 1149 HD Spectrum; CH: 77 & 577 (Verizon FiOS); DirecTV (654); Dish Network (423 SD; 373 HD): Airs on Thursdays at 4:30 p.m. in the Tampa Bay market. Check local listings.

OPPONENT PREVIEW: GEORGIA TECH: FIRST MEETING

Georgia Tech opened the 2018 season with a 41-0 shutout win over Alcorn State in Atlanta. The Yellow Jackets used their triple option attack to rush for 439 yards and surrendered just 77 yards on the ground, en route to a 543-146 advantage in total yardage. The Jackets averaged 7.5 yards per play and gave up just 2.9 ypp to Alcorn State (0-1). QB TaQuon Marshall accounted for two touchdowns (one rushing, one passing) and B-back KirVonte Benson came off the bench to run for two scores. Junior linebacker David Curry ran a fumble back 15 yards for a touchdown.

- Tech rushed for 439 yards, surpassing the 400-yard mark for the fifth time in its last 12 games, and had three players with 75 rushing yards or more (QB TaQuon Marshall - 77; BB KirVonte Benson - 75; BB Jordan Mason - 75)
- QB TaQuon Marshall (1,146) and BB KirVonte Benson (1,053 yards) both ran for 1,000 yards in 2017 as Tech ranked 5th in the nation running for 307.4 ypg. Tech was 127th in the nation passing for 84.3 ypg.
- Tech returns 15 starters (8 offense, 5 defense, 2 specialists) from a team that went 5-6 in 2017, with three losses by four points or less.

BARNETT SHINES IN USF DEBUT

Blake Barnett (6-5, 217), an Arizona State graduate transfer, was impressive in his USF debut taking the reigns as the Bulls' first new starting QB since 2015 in the opener vs. Elon. It marked Barnett's first start since he was Alabama's opening game starter vs. USC to begin the 2016 season.

- Barnett accounted for four TD vs. Elon (3 passing, 1 rushing), the most ever for a USF QB in their debut. His 305 yards passing were just six yards shy of the debut record of 311 set by Mike White at Houston (2013), while his three passing TD equaled the debut mark set by Glen Gauntt vs. Cumberland (1998). Barnett accounted for 336 total yards, rushing for 31 on eight carries.
- Barrnett led the Bulls on a 5-play, 70-yard TD drive in their opening possession and scoring drives in five of his first six possessions (4 TD, 1 FG), including a 16-play, 86-yard TD drive to open the second half. He started 11of-14 for 202 yards and 3TD.

USF TOP QB DEBUTS BY PASSING YARDS

Mike White (Oct. 31, 2013, at Houston): 311 yards, 26-of-41, 2 TD, 1 INT - L, 35-21

Blake Barnett (Sept. 1, 2018, vs. Elon):

305 yards, 24-of-34, 3 TD, 0 INT, 35 yds rushing & 1 TD - W. 34-14

Glen Gauntt (Nov. 7, 1998, vs. Cumberland): 266 yards, 13-of-19, 3 TD, 0 INT - W, 69-3

First Time USF QB starters record: 9-6

- Barnettt became the 15th starting QB in program history on Sept. 1 and the first, first-time starter to take the field since Quinton Flowers started as a freshman at SMU on Nov. 15, 2014. He was the first new starting QB to start a season since Flowers began the 2015 season.
- Barnett joined the Bulls in the summer and won the QB the competition in fall camp.
- Barnett was a consensus five-star prospect and MVP of the 2014 Elite 11 Quarterback Competition. He had seen action in seven collegiate games prior to arriving at USF, completing 14-of-24 passes for 259 yards at previous stops at Alabama and ASU.
- USF entered 2018 with a new starting quarterback for the first time since the start of the 2015 season, when Quinton Flowers won the job. Flowers started the next 38 games straight while leading USF to a 29-9 record and setting 42 USF records while accounting for 11,802 yards and 112 touchdowns on his career

OFFENSE CONTINUES ROLLING

- In 13 games under OC Sterlin Gilbert, USF has posted more offensive yards than every opponent it has faced, going 11-2 in those games while averaging 513.15 yards per game.
- With 515 yards in the opener, USF has posted 500+ vards of offense in three straight games, dating to 2017. and in 4 of its last 5. Under Sterlin Gilbert USF has posted 8 games with 500+ yards and three with 600+.
- USF passed for 367 yards in the opener, and has passed for 300+ yards in three straight games, dating to 2017, and in 5 of its last 6. The Bulls have posted six 300+ yard passing games under OC Sterlin Gilbert.
- USF has scored 30 points or more in 27 of its last 29 games dating to the 2015 season.

TOP 10 GROUND GAME

USF has ranked among the top 10 programs nationally in rushing in each of the past three seasons, averaging more than 240 yards per game on the ground and surpassing 3,100 yards rushing in each season.

YR	YDS	AVG.	NCAA Rank
2017	3,169	264.1	8th
2016	3,714	285.7	5th
2015	3,205	246.5	10th

- USF is joined by Air Force. Georgia Tech and Navy in ranking in the top 10 in rushing in each of the last three seasons.
- The Bulls will look to replace their top three rushers and 92 percent (2,925 of 3,169) of their rushing yards from 2017.
- USF's 148 yards rushing in the 2018 season opener marked the second lowest total under OC Sterlin Gilbert and just the fourth game under 200 yards rushing under Gilbert. USF was without projected starting RB Jordan Cronkrite and RS-Freshman RB Duran Bell, Jr. in the
- 300+ YARDS: USF has reached 300+ yards rushing in 10 of its last 20 games. USF ran for 300+ yards 5 games in 2017, including 390 at ECU and 378 at Tulane.
- 200+ YARDS: USF has run for 200+ vards in 26 of its last 31 games.
- 150+ YARDS: USF has run for 150+ vards in 29 of its last 31 games, having a then nation-leading string of 25 straight games snapped in a 2017 loss to Houston (Oct. 28, 2017).

AMERICAN CONFERENCE

	JAII J	O::: =:::	
School	CONF	OVERALL	STREAK
EAST			
UCF	1-0	1-0	W1
USF	0-0	1-0	W1
Cincinnati	0-0	1-0	W1
East Carolina	0-0	0-1	L1
Temple	0-0	0-1	L1
UConn	0-1	0-1	L1
WEST			
Memphis	0-0	1-0	W1
Houston	0-0	1-0	W1
Tulsa	0-1	1-0	W1
Navy	0-0	0-1	L1
SMU	0-0	0-1	L1
Tulane	0-0	0-1	L1
·			

AMERICAN CONFERENCE SCHEDIII E

NGE SCHEDULE
8 P.M TV:ESPN2
NOONTV:ABC/ ESPN2
NOONTV:ABC/ ESPN2
3:30 P.M TV:ESPNU
3:30 P.MTV:CBSSN
3:30 P.M TV:ESPN3
TV:ESPN3
8 P.M TV:ESPN3
8 P.M TV:ESPN3
8 P.M TV:LONGHORN
10:15 P.M.TV:ESPN2/ESPNU

AMERICAN CONFERENCE BOWL LINEUP



AutoNation Cure Bowl American vs. Sun Belt Saturday, Dec. 15, 2:30 p.m. ET

Cheribundi Tart Cherry Boca Raton Bow



American vs. Conference USA/M. Tuesday, Dec. 18, 7 p.m. ET Frisco Bowl American vs. TBD
Wednesday, Dec. 19, 8 p.m. ET
Frisco, Texas
ESPN



Bad Boy Mowers Gasparilla Bowl American vs. Conference USA Thursday, Dec. 20, 8 p.m. ET



Birmingham Bowl



Lockheed Martin Armed Forces Bowl



American vs. Big 12 Saturday, Dec. 22, 3:30 p.m. ET Fort Worth, Texas



Military Bowl presented by Northrup Grumman American vs. ACC Monday, Dec. 31, Noon ET Annapolis, Md.



COLLEGE FOOTBALL PLAYOFF

Capital One Orange Bowl Goodyear Cotton Bowl
Saturday, Dec. 29, 4 or 8 p.m. ET on ESPN Levi's Stadium



If the American Athletic Conference champion is not selected for the CFP but is the highest-ranked team among the champions of Conference USA, the Mid-American Conference, the Mountain West and the Sun Belt, it could play in one of the following bowls:



Playstation Fiesta Bowl Tuesday, Jan. 1, 1:00 p.m. ET Glendale, Ariz. ESPN

Chik-fil-A Peach Bowl New Year's Six Bowl Saturday, Dec. 29, 12:00 p.m. ET Atlanta, Ga. ESPN

(?)

DID YOU KNOW?

- Head coach Charlie Strong loves ice cream and eats it daily. His favorite flavor is chocolate Blue Bell ice cream.
- SR WR Tyre McCants' father, Terrence Anthony, was a part of FSU's "Fab Four" receiving corps before playing for the Tampa Bay Buccaneers from 1990-91. His mother, Tonja McCants, played receiver and safety for Niceville High School's flag football team and got him into football by teaching him the game while running routes and throwing passes to him.
- JR TE **Mitchell Wilcox** is physical and loves contact, in fact he posted 61 tackles and 17.5 TFL in his senior year of HS. His father, Charles, is in the U.S. Coast Guard. The family has an ice cream scoop that has been passed down through the family and is reinforced by the end of a shovel handle.
- JR DE **Greg Reaves** played safety in high school. He joined USF as a walkon, earning a scholarship prior to the 2017 season. Reaves plays the saxophone and likes to play Christmas songs He also began watching "Friends" on Netflix during the spring and is looking to watch all 10 seasons.
- FR WR **Terrence Horne** was the 100-meter champion in the 2018 FHSAA 4A State Track and Field Championships. He has a career-best time of 10.29.

- SR T **Eric Mayes** didn't play football in pads until the 11th grade. He played flag football until he was 6, but was to big to be allowed to play in padded leagues and drifted away from the game until high school.
- SR LB **Khalid McGee** lost his father, Kevin, to gang violence when he was 3 years old. McGee grew up in the same rough Liberty City neighborhood of Miami as former standout Bulls QB Quinton Flowers. Like Flowers, he wants to become a firefighter when his playing career ends.
- SO P **Trent Schneider** is a 28-year-old native of Sydney, Australia who worked construction for eight years before the former soccer goalkeeper became a college punter.
- SR DB Ronnie Hoggins was a Monarch High School teammate of Falcons first-round pick Calvin Ridley (Alabama). Hoggins got better by covering him every day in practice.
- JR LB Nico Sawtelle plays the piano. He can still pick up sheet music and play and likes to play "Piano Man" and the Charlie Brown theme song.
- QB Blake Barnett is married to a professional surfer, Maddie, and the pair have an infant son. Brooks. Blake is also a surfer.

PROGRAM ON A ROLL

The USF Football program rode a wave of unprecedented success into the 2018 season.

- 21-4 Record: The Bulls were one of just 15 programs in the nation to have won 20 or more games in the previous two seasons and one of just THREE to have won 20 or more games and a pair of bowl games during that span.
- 20 Straight Polls: Ending with the 2018 preseason polls, USF posted a program-record smashing string of 20 straight appearances in the top 25 polls dating back to Week 14 of the 2016 season.
- No. 21 Ranking: USF finished the 2017 season ranked No. 21 in the final AP and Coaches Polls, marking the second straight season USF finished a season ranked (USF was No. 19 at the conclusion of 2016) and just the second time in program history. The Bulls reached the No. 13 ranking in the Coaches Poll in Week 8 of 2017, the program's highest ranking since appearing at No. 10 in both polls in Week 5 of the 2008 season
- **Poll Position:** 2017 was the first time USF spent an entire season in the Top 25 rankings.
- Three Straight Bowl Games: USF has made three straight bowl game appearances, the second-longest streak in program history behind six straight appearances from 2005 to 2010.
- Back-to-Back Bowl Wins: USF has downed the SEC's South Carolina and the Big 12's Texas Tech to post consecutive wins in bowl games for the second time in program history. The Bulls won three straight bowl games from 2008 to 2010.
- All-Conference: USF's 20 all-conference selections in the last two years are the most in The American over that span.
- Offensive Juggernaut: USF's offense ranked No. 6 in total offense (513.0 ypg) and No. 10 in scoring offense (38.3 ppg) in 2017, marking the second straight year the Bulls ranked in the top 11 nationally in scoring and total offense. The Bulls ranked No. 8 nationally in rushing offense (264.1 ypg) in 2017, marking the third straight season USF has ranked in the top 10 in the nation in rushing
- Home Field: USF has gone 16-2 overall at home since an Oct. 10, 2015 victory over Syracuse, falling only to No. 13 Florida State (2016) and Houston (2017) in that span
- **Record Win Streak:** Posted a school-record 12-game win streak between 2016-2017, shattering the previous mark of eight, and best-ever 7-0 start to a season in 2017.
- NCAA Record 30-point Game Streak: USF posted a run of 24 straight games scoring at least 30 points, the longest in the AP POLL ERA (1936), between Nov. 14, 2015 and Oct. 28, 2017.

BEST RECORDS IN FBS FOOTBALL OVER LAST 35 GAMES

USF ranks behind only the four teams that reached the 2017 College Football Playoff and Wisconsin in terms of winning over its last 35 games.

6.	USF	29-6
5.	Wisconsin	30-5
4.	Ohio State	30-5
3.	Oklahoma	30-5
2	Clemson	31-4
	Alabama	

7. San Diego State28-7

BEST RECORD IN THE AMERICAN THE LAST THREE YEARS

USF has gone 19-5 in American Athletic Conference games the last three seasons, the best record of any conference team The Bulls are 10-2 at home during that span. USF is 13-2 vs. East Division foes in the last three years and 16-6 in the first five years of the conference.

Top American Conference Records (Last 3 Seasons)

001	10-0
Navy	18-6
Temple	18-6
Memphis	17-7
Houston	17-7
UCF	12-12

WINNINGEST ERA IN USF HISTORY

USF is experiencing the most successful era in the 22 years of the existence of the football program. The Bulls posted their most ever wins over three seasons in 2017, breaking the previous mark by three games, and posted their best winning percentage over four seasons, coming one win shy of the win mark. Entering 2018, USF is in position to surpass both marks.

MOST WINS & BEST RECORD OVER 3 SEASONS

RecordPeriodWin %

26-13		2006-08	66.6
24-9	2001-0	3 & 2000-02	72.7
22-4		2016-18	84.6%
MOST WINS &	BEST RECORD	OVER 4 SEAS	ONS
Record	Period	Win %	Bowls
34-18	2006-09	65.0%	4
33-17	2014-17	66.0%	3
33-19	2007-10	63.4%	4
32-19	2005-08	62.7%	4
30-9	2015-18	76.9%	3
MOST WINS IN	A SEASON		

Record	Period	<u>Win %</u>
11-2	2016	84.6%
10-2	2017	83.3%
9-2	2002	81.8%
9-4	2007	69.2%
9-4	2006	69.2%

ROLLING AT RAY JAY

- USF has won 17 of its last 20 home games, with 15 wins coming by two touchdowns or more and an averaging winning margin of 18.7 ppg.
- USF has outscored opponents, 818-444, during that span, for an average margin of 40.9-22.2 (+18.7).
- USF is averaging more than 40 points and 496.5 yards per game over its last 20 home games.
- USF went 6-1 at home in 2016 and 5-1 at home in 2015 and 2017. USF's current 17-3 home record over the last four seasons is the Bulls' best home stretch since going 19-0 at home across three seasons in 2000-02.

2017 MARKED BY CLOSE LOSSES

USF went 10-2, won its second straight bowl game and finished ranked No. 21 in the nation, but 2017 was literally seconds and a couple of plays from being much more.

- USF's two losses on the year both came on opponent scoring plays that occured with less than 1:30 to play in the game. A combined total of 1:39 remained on the clock when Houston and UCF scored game winning touchdowns that sent the Bulls to their two losses.
- Houston converted a fourth-and-24 with 1:07 to play on a scrambling D'Eriq King pass play to keep the Cougars' final drive alive. That drive culminated with a King to Caden Novikoff touchdown pass with :11 to play to give Houston a 28-24 victory in Raymond James Stadium.
- After USF tied an epic War on I-4 in Orlando at 42-42 on a Quinton Flowers' 83-yard TD pass to Darnell Salomon with 1:41 to play, the Knights' Mike Hughes returned the ensuing kickoff 95 yards for the game-winning TD with 1:28 remaining. USF moved to its own 45 on the following possession when Mitch Wilcox fumbled while trying to gain yards after a reception ending the Bulls' combeback with 49 seconds.

SCORE FAST!

- USF had three scoring drives under 2:00 in the season opener and just one of its six scoring drives was over 3:00.
- The Bulls had 33 scoring drives (25 TD) under 2:00 last year and 17 (15 TD) of 1:00 or less.

PLAY FAST!

USF's offense under Sterlin Gilbert has moved at a rapid fire pace as the Bulls no-huddle attack ranked among the nation's most prolific in yards and plays in 2017.

- USF ranked second in the nation in 2017 averaging 85.1 plays per game, standing only behind Syracuse (87.8). The Bulls ran faster at home, averaging 87.6 plays per game. The 2017 average was an increase of 13 plays per game over the Bulls 72.6 plays per game average n 2016.
- The Bulls set a program record, reeling off 101 plays in their 2017 debut under Gilbert at San Jose State.
- USF ran 84 plays in its 2018 season opener.

DEFENSE MAKES HUGE LEAP UNDER JEAN-MARY

Defensive coordinator Brian Jean-Mary returns to lead a defense that saw dramatic improvement in 2017. USF ranked in the Top 25 nationally in six defensive categories in 2017 and led The American in scoring and total defense. The Bulls lept from 120th in total (482.0 ypg) and 92nd in scoring (31.6 ppg) defense in 2016 to 37th in total (359.8 ypg) and 41st in scoring (23.5 ppg) in 2017. Jean-Mary's aggressive defense ranked second nationally in interceptions (20), fifth in tackles for loss (8.4 tpg), 11th in sacks (3.0 spg), 21st in rushing defense (126.9 ypg) and 29th in turnovers gained (24) in 2017. USF returns five starters on defense, including team leader in TFL, Greg Reaves (14.0 TFL).

Category	2016 Nat	tional Rank-Value	2017 Nation	al Rank-Value
Scoring Defense	92nd	31.6 ppg	41st	32.5 ppg
Total Defense	120th	482.0 ypg	37th	359.8 ypg
1st Down Defense	125th	326	40th	236
Rushing Defense	84th	196.5 ypg	21st	126.9 ypg
Passing Efficiency Defense	60th	129.02	8th	110.53
Turnovers Gained	18th	26	29th	24
Sacks	40th	2.38	11th	3.0
Tackles For Loss	52nd	6.1	5th	8.4
Interceptions	22nd	15	2nd	20

BULLS RETURN TOP D IN THE AMERICAN

The USF defense skyrocketed to the top unit in the American Athletic Conference in 2017 under Charlie Strong and first-year defensive coordinator Brian Jean-Mary. In his first season leading a defensive unit, Jean-Mary's Bulls ranked first in The American nearly across the board, leading the league in seven key categories.

Total Defense	1st	359.8 ypg
Scoring Defense	1st	23.5 ppg
Rushing Defense	1st	126.9 ypg
Pass Efficiency Def.	1st	110.53 ypg
Sacks	1st	3.00 spg
Tackles for Loss	1st	8.4 tpg
Interceptions	1st	20

YOUNG BULLS MAKE IMPACT; ST. FELIX & SANDERS SHINE IN DEBUT

The Bulls' recruiting strength under Charlie Strong and young talent is already shining in 2018 with several redshirt freshmen from his first class figuring into prominent roles as well as several true freshman from the most recent class.

- Redshirt freshman WR **Randall St. Felix** posted the best debut by a wide receiver in program history grabbing seven receptions for 143 yards and a touchdown vs. Elon. The mark is tied for the ninth-best in program history. St. Felix's first career reception was a 40-yard TD pass from Blake Barnett on the opening drive of 2018.
- Redshirt freshman S **Bentlee Sanders** posted 10 tackles and 0.5 TFL in his first career start and game vs. Elon.
- A combined 19 redshirt (7) and true freshmen (12) (8 offense; 11 defense) figured into the Bulls' 2018 opening depth chart and look to see action. (See Depth Chart)
- Several other redshirt freshmen are positioned to make an impact in 2018. Tight end Frederick Lloyd, Jr. and running back Duran Bell, Jr. both had strong camps. On defense, Mekhi LaPointe emerged at the top of the depth chart at strong safety before suffering an injury toward the end of camp.
- Charlie Strong's first full-cycle recruiting class in 2018 was ranked No. 2 in The American and was particularly strong along the lines. Four true freshmen have earned a position as a back-up at their position along the offensive line. Two true freshmen have seen action in the defensive line rotation and a third is in the depth chart, while eight total, including a pair of linebackers and three defensive backs, are in the defensive depth chart.
- ⁶⁶What I always felt you had to do was build your front people first. If I had 25 scholarships and I could sign 25 linemen, I probably would. I'd tell the skill guys, we'll get them another time. We would get big guys. You have to be physical at the point of attack. You've got to be able to stop people. You've got to move people off the ball and control the line of scrimmage. You do that with big guys.³⁷
- Charlie Strong, 9.26.17

■ TRUE FRESHMEN SEE ACTION IN 2018:

11 true freshmen made their collegiate debut vs. Elon **True Freshmen to play in 2018: OFFENSE:** RB Johnny Ford, WR Zion Roland, WR Terrence Horne, OL Donovan Jennings, OL Sebastian Sainterling, OL Brad Cecil and OL Ethan Watson.

DEFENSE: DB Vincent Davis, LB Dwayne Boyles, DL Rashawn Yates, DL Tyrone Barber

WIN THE TURNOVER BATTLE

- USF gained at least one turnover in 12 of the last 13 games and gained at least 2 in 8, including two in the 2018 opener.
- USF has collected at least one interception in 11 of last 13 games and ranked No. 2 in the nation in interceptions in 2017. The Bulls grabbed two interceptions vs. Elon in the 2018 opener, both were career firsts for Mike Hampton and Vincent Jackson. Ten players have recorded an interception in the last 13 games, collecting 22 total.
- USF's defense was ball-hawking and the Bulls' offense took care of the ball in 2017. The Bulls finished the year +10 in turnovers gained to lost and ranked 15th in the nation in turnover margin at 0.83. The Bulls ranked 2nd nationally in interceptions gained and 8th in interceptions thrown with interceptions.

2017 NCAA STATISTICAL RANKINGS

USF	Ranking
Interceptions	2nd (20)
Turnovers Gained	29th (24)
Turnover Margin	15th (0.83 - +10)
Interceptions Thrown	

HOMEGROWN TALENT

USF's recruiting has focused on Florida and the Bay Area and its seven sourrounding counties. That focus has paid off in a transformation of the Bulls' roster.

- 98 of the 108 players on USF roster heading into the 2018 season hail from the state of Florida. That represents 91 percent of the roster with Georgia (5 players) being the next closest state in producing current Bulls.
- The 2018 Bulls' roster features 36 players from the Bay Area, representing 33 percent of the roster. The Miami/Ft. Lauderdale area is next closest with 20 Bulls hailing from the area.
- Among the Bay Area standouts on the Bulls' roster are 19 players in the depth chart, inlcuding Mackey Award candidate Mitchell Wilcox, right tackle Eric Mayes, right guard William Atterbury, center Michael Wiggs, cornerback Mike Hampton, defensive end Greg Reaves, saeties Mekhi LaPointe and Bentlee Sanders, and cornerback Mazzi Wilkins.

SITUATIONAL RECORDS

SITUATIONAL	REGORD	15
	Under Strong	2018
vs. Top-25 opponents (AP/Coaches)	0-1	0-0
vs. Top-10 opponents (AP/Coaches)	0-0	0-0
USF Scores First	7-2	1-0
Opponent Scores first	4-0	0-0
USF leads after 1st quarter	7-1	1-0
Opponent leads after 1st quarter	3-1	0-0
USF leads at half	9-1	1-0
Tied at half	1-0	0-0
Opponent leads at half	1-1	0-0
USF leads after 3rd quarter	10-1	1-0
Opponent leads after 3rd quarter	1-0	0-0
Tled after 3rd	0-0	0-0
USF OFFENSE		
SCORING: 17 points or less	0-0	0-0
SCORING: 20 or more points	11-2	1-0
SCORING: 30 or more points	10-1	1-0
SCORING: 40 or more points	4-1	0-0
TOTAL OFFENSE: 400 or more yards	10-2	1-0
TOTAL OFFENSE: 500 or more yards	7-1	1-0
TOTAL OFFENSE: 300 yards or less	0-0	0-0
RUSHING: 200 or more yards	9-0	0-0
RUSHING: 300 or more yards	5-0	0-0
RUSHING ATT: 40 or more	10-1	0-0
PASSING: 200 or more yards	4-2	0-0
PASSING: 300 or more yards	2-2	0-0
PASSING ATT: 25 or more	8-2	1-0
1st DOWNS: at least 20	11-2	1-0
3rd DOWNS: convert 40% or more	7-1	1-0
TURNOVERS: two or less	11-2	1-0
USF DEFENSE	11.2	
	0.0	4.0
SCORING: allow 15 points or less	3-0	1-0
SCORING: allow 20 points or less	6-0	1-0
SCORING: allow 21 points or more	5-2	0-0
TOTAL OFFENSE: 300 yards or less	5-0	1-0
RUSHING: allow 150 yards or less	8-0	0-0
RUSHING: allow 100 yards or less	4-0	0-0
PASSING: allow 150 yards or less	4-1	1-0
PASSING: allow 100 yards or less	2-0	1-0
1st DOWNS: allow 15 or less	3-0	0-0
3rd DOWNS: convert 33% or less TURNOVERS: two or more	7-1 8-0	1-0 1-0
	0-0	1-0
TEAM COMPARISON		
RUSHING YARDS: USF has more	10-0	0-0
PASSING YARDS: USF has more	6-2	1-0
TOTAL YARDS: USF has more	11-2	1-0
TURNOVERS: USF has fewer	7-1	1-0
TIME OF POSSESSION: advantage	5-2	0-0
1ST DOWNS: USF has more	10-1	1-0
PENALTIES: USF has fewer	3-0	0-0
SPECIAL TEAMS SCORE: USF scores	TD 0-0	0-0
USF INDIVIDUALS		
RUSHING: 100-yard rusher	7-1	0-0
PASSING: 200-yard passer	5-2	1-0
RECEIVING: 100-yard receiver	3-2	1-0
RUSH/PASS: 100-yard rusher/200-yard	passer 3-1	0-0

USF LARGEST CROWDS

at Penn State	Sept. 3, 2005	L, 23-13
at Florida	Sept. 12, 2010	L, 38-14
at Florida State	Sept. 26, 2009	W, 17-7
at Auburn	Sept. 8, 2007	W, 26-23 OT
at Notre Dame	Sept. 3, 2011	W, 23-20
at South Carolina	Sept. 18, 2004	L, 34-3
at Wisconsin	Sept. 27, 2014	L, 27-10
at Alabama	Aug. 30, 2003	L, 40-17
at Oklahoma	Sept. 28, 2002	L, 31-14
at Florida State	Sept. 12, 2015	L, 14-34
at Michigan St.	Sept. 7, 2013	L, 21-6
vs. Florida State	Sept. 29, 2012	L, 30-17
vs. West Virginia	Sept. 28, 2007	W, 21-13
vs. Miami	Nov. 28, 2009	L, 31-10
vs. UCF	Oct. 13, 2007	W, 64-12
	at Florida at Florida State at Auburn at Notre Dame at South Carolina at Wisconsin at Alabama at Oklahoma at Florida State at Michigan St. vs. Florida State vs. West Virginia vs. Miami	at Florida Sept. 12, 2010 at Florida State Sept. 26, 2009 at Auburn Sept. 8, 2007 at Notre Dame Sept. 3, 2011 at South Carolina Sept. 18, 2004 at Wisconsin Sept. 27, 2014 at Alabama Aug. 30, 2003 at Oklahoma Sept. 28, 2002 at Florida State Sept. 12, 2015 at Michigan St. Sept. 7, 2013 vs. Florida State Sept. 29, 2012 vs. West Virginia Sept. 28, 2007 vs. Miami Nov. 28, 2009

USF UNVEILS PLANS FOR 160,000-SQUARE FOOT USF FOOTBALL CENTEROn Nov. 9, 2017, USF unveiled plans for a 160,000-square foot USF Football Center to be located on campus adjacent to the Lee Roy Selmon Athletics Center. The USF Football Center, which is estimated to cost \$40 million and will be a donor-driven project, will expand upon the Morsani Football Practice Complex and feature an 83,000-square foot indoor practice facility housing a 100-yard turf field. The Center will also feature a more than 80,000-square foot, two-level building providing a state-of-the-art home for the entire football program.

USF received a \$5 million gift toward the facility from Pam & Les Muma on Nov. 11, 2017 and has approximately \$11 million in commitments toward the facility to date.

Among the highlights in the initial plans by the global design firm HOK:

- A stunning entry lobby and multi-purpose space for recruiting
- Indoor practice facility with a 100-yard turf field
 More than 12,000-square foot football strength and conditioning center
 Nearly 10,000-square foot football locker room
 Players' lounge and adjacent social patio
 Team auditorium with tiered seating

- Coaches and staff offices



OFFENSIVE COORDINATOR GILBERT LEADS USF OFFENSE IN SECOND SEASON

Sterlin Gilbert returns to direct the Bulls' offense in his second season as offensive coordinator, marking the first time USF has had the same offensive coordinator in consecutive seasons in six seasons AND the first time Gilbert has returned to direct the offense for the same program since 2013. Prior to this season, Gilbert had served as offensive coordinator/quarterbacks coach at five different programs in the last five seasons.

- USF ranked 6th nationally in total offense, 8th in rushing and 10th in scoring in Gilbert's first season in 2017.
- In his six seasons as an offensive coordinator, Gilbert directed offenses have ranked nationally (including FCS rankings while at E. Illinois):

Top 20 in Total Offense: 5 of 6 times Top 25 in Scoring: 4 times (3 in Top 10)

Top 20 in Rushing: 3 times Top 15 in Passing: 3 times

- 5-of-6 offenses Gilbert has directed have averaged more than 470 yards per game, while 4-of-6 have scored more than 36 points per game.
- The last time Gilbert returned to direct the offense for the same program was in 2013 at Eastern Illinois, he went on to be named FCS Coordinator of the Year. He led the Panther offense to the No. 1 ranking in FCS in scoring (48.2 ypg) and total offense (589.5 ypg), while ranking second in passing (372.4) and 20th in rushing (217.1). Gilbert guided quarterback Jimmy Garoppolo, who went on to win the Walter Payton Award (the FCS Heisman), as he passed for 5,050 yards and 53 TD.
- Averages of six previous Gilbert led offenses: 37.0 points per game 200.6 rushing yards per game

300.2 passing yards per game

500.8 yards per game

KEY INDICATORS OF SUCCESS

Since the 2013 season, USF has won with overwhelming consistency when reaching the numbers below, with their corresponding win-loss total in the last 5 seasons.

- OFFENSE: 30+ Points: 29-4; 400+ Yards: 39-5; 20+ First Downs: 37-5; More 1st Downs than Opp.; 28-3; More Rushing Yards Than Opp.: 43-6; More Total Yards Than Opp.: 36-4; Have a 100-yard Rusher: 37-9
- SCORE: Leading After 1st QT: 34-5; at Half: 40-5
- **DEFENSE**: Allowing 20 pts or Less: 18-3; Allowing 150 Yards Rushing or Less: 25-10;

HERE'S TO 40

USF averaged 38.3 ppg in 2017 and eclipsed 40 points in 5 games in 2017, and 17 of its last 30 overall.

■ USF is 57-1 all-time when scoring 40+ points, including 18-1 since 2015, the loss coming 49-42 at No. 13 UCF in 2017.

AGGRESSIVE BULLS D AMONG NATIONAL **LEADERS IN SACKS AND TFL IN 2017**

The USF defense has posted seven or more tackles for loss in 9 of its last 10 games and in 10 games total under DC Brian Jean-Mary.

The Bulls posted three or more sacks in eight games.

- USF opened 2018 with 12.0 TFL and 3.0 sacks in a victory over Elon, as nine players posted a TFL.
- USF finished 2017 ranked 5th nationally in tackles for loss, posting 8.4 per game. Junior Greg Reaves returns after leading USF with 14.0 TFL in 2017, but the Bulls must replace four of their top five leaders from 2017.
- USF finished 2017 ranked 11th nationally in sacks, posting 3.0 per game. Greg Reaves (4.0) and Juwuan Brown (3.0) are the top returning sack leaders as the Bulls must replace the top three leaders from 2017 that accounted for 18.5 sacks. Each of those players (Bruce Hector (7.0); Deadrin Senat (6.0) & Mike Love (5.5)) is currently on an NFL roster.

CALL HIM MAJOR

Senior cornerback Ronnie Hoggins has assumed the vocal leadership role on the defense vacated by the graduation of four-year starting linebacker Auggie Sanchez (now a GA at Florida State). Hoggins was given the nickname "Major" by defensive backs coach Blue Adams during 2018 fall camp due to his enthusiastic embracing of the leadership role.

- Hoggins is the most experienced returning Bull having started 29 career games.
- He ranked 5th on the team with 53 tackles and logged 10 passes defended and 2 INT in 2017.

MAZZI IS PRETTY JAZZY

Senior cornerback Mazzi (sounds like Jazzy) Wilkins looks to build on a breakout season in 2017.

- He ranked second on the Bulls with 12 passes defended and second with three interceptions in 2017.
- The local Tampa product (Plant HS), in his fifth season with the program, played mostly special teams during his first two years on the field and totaled 30 tackles, one pass break-up and no interceptions. He logged 32 tackles in 2017.

■ He missed 14 of 15 spring practices in 2017 with a hamstring injury, but, after being challenged by DB Coach Blue Adams and dedicating himself in the offseason (working very hard on his flexibility), he emerged almost immediately as an impact player.

McCants Chasing receiving td re-CORD; LOOKS TO BUILD ON STRONG FIN-ISH TO 2017

Senior wide receiver Tyre McCants entered his senior season as the Bulls' top returning target (36 rec., 686 yds, 7 TD in 2017) and looking to build on a strong finish to 2017. He led USF with 7 TD and a 19.1 yards per catch average in 2017

- McCants has scored a TD in each of his last four games (dating to 2017), including a 16-yard TD in the 2018 opener, and totaled 5 TD during that span, including two in a Birmingham Bowl victory over Texas Tech. Mc-Cants' 26-yard TD catch with 16 seconds to play sealed the Bulls' comeback victory in the bowl game.
- McCants set a USF game record with 227 yards on nine receptions and a touchdown in an epic War on I-4 battle at UCF. His touchdown came on a 47-yard reception in which he dragged a UCF defender clinging to his jersey tail the last 10 yards into the endzone. That play is currently highlighted on a pair of billboards on I-275 just north of downtown Tampa.
- McCants is a stout 5-11, 240, yet still possess breakaway speed. He regularly uses his size to spring Bull runners downfield with punishing blocks.

CAREER RECEIVING YARDS

Tyre McCants	1.260	2015-Present
10. Marquez Valdes-Scantling	1,294	2016-17
9. DeAndrew Rubin	1,306	1999-2002
8. Charlie Jackson	1,373	1997-2000
7. Taurus Johnson	1,434	2005-08
6. Huey Whittaker	1,447	2001-03
5. Hugh Smith	1,523	1999-2002
4. Dontavia Bogan	1,534	2007-10
3. Carlton Mitchell	1,648	2007-09
2. Rodney Adams	1,967	2014-16
1. Andre Davis	2,136	2011-14

CAREER TOUCHDOWN RECEPTIONS

1. Andre Davis	17	2011-14
2. Rodney Adams	16	2014-16
3. Tyre McCants	14	2015-present
DeAndrew Rubin	14	1999-2002

REAVES EARNS SCHOLLY & DELIVERS!!

Junior defensive end Greg Reaves, a Bay Area native from Manatee HS in Bradenton, walked onto the team in 2015. He promptly earned the team's "Scout Team Award" on defense that season and then got on the field in 2016 making seven tackles on special teams.

- The former three-sport HS athlete (football, basketball, track) earned a starting job at defensive end during 2017 fall camp and was awarded a scholarship by Charlie Strong during the last week of camp.
- In 2017 he led the team in TFL (14.0), ranked 6th in tackles (51) and was third in sacks (4.0) while starting all 12 games.
- Reaves previously attended Air Force Academy Prep School following his Manatee High graduation in 2014. He played safety and middle linebacker in high school.

AUSSIE

First-year Bulls punter Trent Schneider has been tagged with the nickname "Aussie" by coach Charlie Strong for obvious reasons.

- The 28-year-old Schneider hails from Sydney, Australia where he worked as an apprentice in the construction business for eight years following completion of senior secondary school. He did work in brick laying, tiling, framing, deck building and renovations
- Schneider, a former soccer goal keeper with a strong leg launching the ball from his own goal box, posted a video on Facebook that spurred interest from colleges.
- Schneider's parents and two sisters reside in Australia.
- He earned CCCAA All-State Region 4 honors, averaging 38.6 ypp at Santa Barbara City College.
- Scneider will handle punting and kickoff duties for the Bulls.
- Charlie Strong has had previous experience with Australian kickers recruiting Michael Dickson, also from Sydney, to Texas. The current Seattle Seahawks punter earned the Ray Guy Award and All-America honors at Texas.

BULLS WILL PLAY ANYONE

USF has built a strong non-conference schedule and an opportunity to put its talent on display in the coming years as head coach Charlie Strong is willing to play anyone who will schedule the Bulls.

- USF has added non-conference series vs. Florida (2022, 2023, 2025), Louisville (2022, 2024, 2026), and N.C. State (2021, 2024) under Strong.
- The Bulls will take on Georgia Tech (Sept. 8) in Tampa and travel to play Illinois (Sept. 15) in Chicago in 2018.
- Future non-conference opponents through 2026 also include Texas (2020, 2022, 2024), Wisconsin (2019) and BYU (2019 & 2021).

A PREEMINENT UNIVERSITY

USF was designated a "Preeminent State Research University" by the Florida board of governors in 2018, placing it in elite company with the University of Florida and Florida State University as the only three state universities to earn the designation.

- The USF System's total enrollment surpassed 50,000 students for the first time in the fall of 2017, now with 50,577 students currently enrolled across the three separately accredited institutions: USF Tampa, USF St. Petersburg and USF Sarasota-Manatee. Serving 43,542 undergraduate and graduate students USF Tampa has seen a rise in the average high school GPA of the 2017-18 first time in college (FTIC) class, from 4.08 to 4.12 this year.
- INNOVATIVE: USF is the nation's fifth leading public university in generating new United States utility patents and ranks 12th among universities worldwide.
- USF is home to students from all 67 Florida counties, all 50 states and more than 145 countries, the USF System continues to admit a very diverse student body.



THE USF FOOTBALL PROGRAM

- The Bulls have had four head coaches in 22 seasons.
- USF was ranked for a program record 20 straight weeks during the 2016 & 2017 seasons.
- The Bulls reached as highly as the No. 2 ranking in 2007.
- USF has played in nine bowl games and won six.
- USF has claimed victories in Tampa over Louisville, West Virginia, Pittsburgh, Kansas and North Carolina among others.
- USF has claimed road or nuetral site wins over Florida State, Auburn, Clemson, Notre Dame, Miami, Louisville, N.C. State, West Virginia and TCU among others.
- USF has had 28 first-team All-Conference selections, including 1 Offensive Player of the Year, 1 Defensive Player of the Year, 2 Special Teams Players of the Year and 1 Rookie of the Year.
- USF has had five players selected a first-team All-American a total of six times.
- 11 USF players have been part of a Super Bowl team, eight part of the winning team.
- Two former Bulls (Jason Pierre-Paul and Mike Jenkins) have reached the NFL Pro Bowl.



RAYMOND JAMES STADIUM: HOME OF BULLS & BUCS

		<u>TOP US</u>	<u>F SEASON AVERAGE AT</u>	<u>ITENDANCE</u>
RANK	AVERAGE	YEAR	GAMES	ATTENDANCE
1.	53,170	2007_	6	319,019
2.	52,553	2009	6	315,319

TOP USF GAME CROWDS

		<u></u>	00. 0	<u></u>	
RANK	ATTENDANCE	OPPONENT	DATE	WINNER	SCORE
1.	69,383	Florida St	9/29/2012_	FSU	L, 30-17
2.	67,012	West Virginia _	9/28/2007_	USF	W, 21-13
3.	66,469	Miami	11/28/2009	UM	L, 31-10
4.	65,948	UCF	10/13/2007	USF	W, 64-12
5.	63.976	Cincinnati	10/15/2009	UC	L, 34-17

- USF is one of the few college programs that play in an NFL Stadium, opened on Sept. 20, 1998.
- Raymond James Stadium is home to the NFL's Tampa Bay Buccaneers and has hosted two Super Bowls (Super Bowl XXXV in 2001 between the Ravens and Giants and Super Bowl XLIII in 2009 between the Steelers and Cardinals) as well as the 2017 CFP National Championship Game. The stadium will host the 2021 Super Bowl.



WELCOME TO THE SUNCOAST NOTING TAMPA & THE BAY AREA

- The greater Tampa Bay area has a population of more than 4 million and is one of the fastest growing areas in the country. It is the 11th largest TV market in the United States.
- Tampa ranks as fifth-most popular American city according to a Pew Research Center study.
- Tampa ranked as the 5th best outdoor city by Forbes. The area's average highs range 70 to 90 °F vear round, and lows 52 to 76 °F.
- Nicknames: Cigar City & The Big Guava
- Tampa is near 18 beaches. In 2018, Trip Advisor rated Clearwater Beach No. 1 in the U.S. followed by Siesta Key (No. 2) and St. Petersburg Beach (No. 7).

SEASON HONORS NATIONAL AWARD WATCH LISTS

MACKEY AWARD: Mitchell Wilcox, Jr., TE

OUTLAND TROPHY: Marcus Norman, Jr., T

WUERFFEL TROPHY: Jaymon Thomas, Sr., S

AMERICAN CONFERENCE WEEKLY HONORS

PLAYER OF THE WEEK

HONOR ROLLL

Week 1: Blake Barnett, QB; pass: 305 yds, 3 TD; run: 31 yds, 1 TD

USF PLAYERS OF THE GAME

VS ELON 9.1.18

DEFENSE: Kirk Livingstone (7 tckl, 2.5 TFL) & Khalid McGee (11 tckl)
OFFENSE: Blake Barnett (336 Tot. yds, 4 TD)
SPECIAL TEAMS: Jake Vivonetto (2-2 FG, 4-4 PAT)

MCGEE FLOURISHING AT LINEBACKER

Senior Khalid McGee, a safety for his first three seasons, made the move to linebacker late in the 2017 season and has been racking up tackles ever since.

- In his last four games, all playing at linebacker, McGee has registered 36 tackles, an average of 9.0 tackles per game.
- In his first start at linebacker in the 2018 season opener vs. Elon, McGee posted a career-best 11 tackles.
- In the final three games of 2017, McGee posted 25 tack-les, including leading the team with 10 tackles at No. 12
- McGee started 11 games at safety in 2016 and posted 51 tackles, 4.0 TFL, 1 INT, 2 FR, 1 FF.
- McGee added 20 pounds to his frame from 2017 fall camp to 2018 and came into the 2018 season at 213 pounds.
- McGee lost his father, Kevin, to gang violence when he was 3 years old. McGee grew up in the same rough Liberty City neighborhood of Miami as former standout Bulls QB Quinton Flowers. Like Flowers, he wants to become a firefighter when his playing career ends.

AMERICAN CONFERENCE PRESEASON POLL

School	1st Place Votes	Points
EAST		
UCF	25	175
USF	5	140
Temple	-	134
Cincinnati	-	91
UConn	-	51
East Carolina	-	41
WEST		
Memphis	23	171
Houston	4	146
Navy	3	129
SMU	-	72
Tulane	-	68
Tulsa	-	44

2018 SCHEDULE BREAKDOWN

- Power 6: The Bulls will take on two Power 6 opponents in the non-conference season, a first-ever meeting with Georgia Tech in Tampa and a trip to Chicago to face Illinois at Soldier Field in the return game of a series that began in 2017 with a 47-23 USF victory in Tampa.
- The American: USF will open the conference season at home vs. ECU, a team that went 3-9 last year and the Bulls defeated, 61-31, in Greenville. The Bulls will not face 2017 West Division winner Memphis, Navy or SMU. USF will face its first conference road test at Tulsa on Oct. 12, in game No. 6.
- Cool Finish: USF will play two of its last three games on the road, including November dates above the Mason-Dixon Line at Cincinnati (Nov. 10) and at Temple (Nov. 17). The Bulls' last game that far north in November was a 31-6 loss at Rutgers on Dec. 7, 2013.

BULLS ADD 26 IN 2018 CLASS

USF added 26 players (11 offense, 14 defense, 1 special teams) in the class of 2018, including 24 in the early signing period which ranked as the second-most nationally. The Bulls' first full cycle recruiting class under Charlie Strong was ranked No. 2 in The American by Rivals and 247Sports.

QUOTABLE

"He has looked the way he looked tonight since spring practice. And even last year, when we redshirted him and he was on scout team, he was making those type of catches. He is just a big, strong, physical receiver, has big hands and is able to make the play. And you look at him, he can stretch it vertical...or he can make the 5-yard catch and turn it into big yardage."

- Charlie Strong, on RS FR Randall St. Felix, 9.1.18

"He's what, 20 practices into fall camp? You know he has the ability because he would've never been who he was, being the elite quarterback and everything. But to watch him come out tonight and play well, it's good for his confidence. And it's good for the whole team, because now the whole team sees their quarterback."

- Charlie Strong, on Blake Barnett, 9.1.18

"We have to take advantage of our speed. We have enough guys where we can run, so let's get the ball on the perimeter and make people run us down. And if they can catch us, we're not as fast as we thought we were."

- Charlie Strong, 9.1.18

"What I always felt you had to do was build your front people first. If I had 25 scholarships and I could sign 25 linemen, I probably would. I'd tell the skill guys, we'll get them another time. We would get big guys. You have to be physical at the point of attack. You've got to be able to stop people. You've got to move people off the ball and control the line of scrimmage. You do that with big guys."

- Charlie Strong, on line play, 9.26.17

"Charlie Strong is like the U.S. Army, he gets more done before 8 a.m. than most people do all day (in reference to his 4:30 a.m. wake-up and morning 5-mile runs)."

- Tom Ramsey, ESPNU, 10.14.17



THE HERD

In 2015, the USF Student Government passed a resolution to officially rename the USF student section. The Herd. USF's student section numbers more than 12,000 students, making it the largest in the American Athletic Conference and among the largest in the nation. Front row fans that arrive early and paint their bodies green and gold are known as The Beef Studs.

BULLS IN THE POLLS - WEEKS IN TOP 25: 46; TOP 20: 30; TOP 15: 12; TOP 10: 4

			O: 20: 40;	 	
2018 WEEK	AP	COACHES	i .		
Preseason	NR	NR	Week 8		
Week 1	NR	NR	Week 9		
Week 2			Week 10		
Week 3			Week 11		
Week 4			Week 12		
Week 5			Week 13		
Week 6			Week 14		
Week 7					

FOR THE RECORD:

HOME; ROAD; CONFERENCE; NON-CONFERENCE MARKS

HOME RECORD

■ OVERALL: 93-43 (.683) record in home games since the program started in 1997

RAYMOND JAMES STADIUM: 87-40 (.685)

- * USF played the 1997 home schedule and the first two games of the '98 season in Tampa Stadium, going 6-3, moving to Raymond James for the Citadel game in '98.
- ■Winning Home Record: 16 of 21 seasons.

Undefeated Home Record: 3 seasons: 2002, '01 & '00 One loss Home Record: 8 seasons: 2017, '16, '15, '07, '06, '05, 1999 & '98.

Best Home Record: 7-0 in 2001.

■ Losing home records: 5 seasons: 2014 (2-5); 2013 (1-5); 2012 (2-4), 2011 (3-4) and 2004 (2-4).

ROAD GAME RECORD

- OVERALL: 48-59 record in true road games
- Road winning road records:

6 seasons: 2017. '16. '10. '07. '03 & '02

Road .500 record: 4 seasons: 2009, '08, '06 & 1998

■ CONFERENCE ROAD GAMES: 26-30 Most Wins in a season: 4 (2016)

CONFERENCE RECORD

After spending the first six seasons of program history as an independent, USF joined Conference USA in 2003 and moved to the BIG EAST in 2005. Realignment morphed the BIG EAST into the American Athletic Conference in 2013

■ USF is 54-58 in its 16th year as a conference member.

AMERICAN: 24-16 (.600); 6th season; BIG EAST: 22-34 (.392) eight seasons;

C-USA 8-8 (.500) two seasons.

- AAC East Division: 13-2 (.866), 4th season Losses: at UCF (2017), at Temple (2016)
- Most wins in a season: 7, 2016.
- Conference Openers: 9-6, 4-1 in The American.

NON-CONFERENCE RECORD

OVERALL: 43-22 (.661) in regular-season, non-conference games in 16th season as a conference member.

- AMERICAN: 9-10, 6th season.
- BIG WINS Since 2007: at Notre Dame (2011), vs. Miami (2010), at Flonda State (2009), at N.C. State (2008), vs. No. 10 Kansas (2008), at Auburn (2007) & vs. North Carolina (2007).
- BIG EAST (2005-2012): 30-9 (.769) in regular-season, non-conference matchups in 8 seasons.
- C-USA: 3-3 (.500) record in two seasons.

TEAM Alabama(42) Clemson(18) Georgia_ 1350 1271 Wisconsin(1) 1256 1215 Ohio State Washington Oklahoma 1173 1027 8 9 10 11 12 13 14 15 16 17 18 19 20 21 22 23 24 25 Miami Auburn 1013 Penn State 1012 Michigan State 877 Notre Dame 804 Stanford 778 Michigan 773 543 USC **TCU** West Virginia Mississippi State Florida State 384 Virginia Tech UCF Boise State Texas 148 Oregon LSÚ 106

COACHES POLL (Preseason)

F	RK		RECORD	PTS	TREND
1		Alabama(61)	0-0	1621	
2	2	Clemson(3)	0-0	1547	
234	}	Clemson(3) Ohio State(1)	0-0	1458	
4	ļ	Georgia	0-0	1452	
5	5	Oklahoma	0-0	1288	
6	;	Washington	0-0	1245	
7		Wisconsin	0-0	1243	
8	}	Miami	0-0	1091	
9)	Penn State	0-0	1050	<u> </u>
1	0	Aubum	0-0	1004	
1	1	Notre Dame	0-0	892	
	2	Michigan State	0-0	870	
1	3	Stanford	0-0	768	
1	4	Michigan	0-0	752	
	15	USC	0-0	691	
1	16	TCU	0-0	530	
	7	Virginia Tech	0-0	524	
	8	Mississippi State	0-0	407	<u>=</u> =
1	19	Florida State	0-0	328	
	20	West Virginia	0-0	310	
	21	lexas	()-()		
	22	Boise State	0-0	261	
	23	UCF	0-0	259	
2	24	LSU	0-0	254	
2	25	Oklahoma State _	0-0	168	

VS. RANKED TEAMS

■ UNDER STRONG: 0-1

2017: 0-1; fell to No. 13/12 UCF (49-42),

■ OVERALL RECORD: 11-23 all-time vs. FBS ranked teams since joining the FBS in 2000.

15-28 overall vs. ranked foes, including a 4-5 record vs. I-AA (FCS) teams from 1997-2000.

- LAST WIN: W, 52-45 vs. No. 22 Navy on Oct. 28, 2016 in Raymond James Stadium.
- AT HOME: USF is 7-11 at home vs. FBS ranked teams, last posting a win with a 52-45 win vs. No. 22 Navy, Oct. 28, 2016.
- ON THE ROAD: 4-11 on the road vs. FBS ranked, last posting a win with a 23-20 victory at No. 16/18 Notre Dame on Sept. 3, 2011.

Wins vs. ranked teams on the road: W, 24-19 at No. 9 West Virginia (2006); W, 26-23 at No. 17 Auburn (2007); W, 17-7 at No. 18 Florida State (2009); W, 23-20 at No. 16 Notre Dame (2011)

Future Non-Conference Schedules

2019		2020		2021		2022		2023		2024		2025	
Aug. 31 Sept. 7 Sept. 14 Oct. 12	WISCONSIN at Georgia Tech at C. Michigan BYU		at Texas NEVADA at FAU	Sept. 11	at N.C. State C. MICHIGAN at BYU		TEXAS at Florida at Louisville UMASS	Sept. 9 Sept. 16	at W. Kentucky FLORIDA SAN JOSE ST.	Sept. 7	W. KENTUCKY at Texas N.C. STATE LOUISVILLE	Sept. 6	at N. Illinois at Florida

BULLS IN THE NFL

USF has nine former Bulls on active NFL rosters (Sept. 3)

	\ ' ' /
Player (Pos.)	Team (Yrs with Team)
Bruce Hector (DL)	Eagles (2018)
Aaron Lynch (DL)	Bears (2018)
Marlon Mack (RB)	Colts (2017-18
Terrell McClain (DT)	Falcons (2018)
Deatrick Nichols (DB)	Cardinals (2018)
Jason Pierre-Paul (DE)	Buccaneers (2018)
Deadrin Senat (DL)	Falcons (2018)
Marquez Valdes-Scantling (WR)	Packers (2018)
Kayvon Webster (DB)	Texans (2018)

PLAYERS TO WATCH: SPECIAL TEAMS

K 42



JAKE VIVONETTO • 5-8 • 190 • SR

• Went 2-of-2 on FG & 4-of-4 on PAT in USF debut vs. Elon (Sept. 1), hitting FG from 33 & 41 yds

- Kicked for John Carroll University for one season in 2015, making 7-of-9 field goal attempts with a long of 43 yards.
- · Hit on 25-of-26 extra points at John Carroll.

P 39

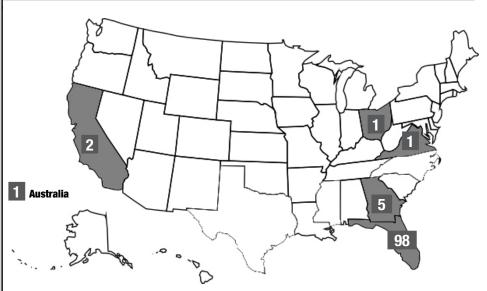


TRENT SCHNEIDER • 6-0 • 197 • SO

- 4 punts for 36.8 ypp average, 49-yd long, 2 inside 20 in debut vs. Elon (Sept. 1)
- A 28-year-old native of Sydney, Australia
- Joined the team in the spring of 2018.
- · Worked for 8 years in construction before returning to school.
- Earned all-state honors at Santa Barbara City College (2016), averaging 38.6 yards per punt on 48 attempts.



WHERE THE BULLS ARE FROM





USF STUDENTS BRING THE NOISE TO RAY JAY

- USF boasts one of the largest student sections in the country and the largest in the American Athletic Conference with 12,501 seats allocated to students and the ability to place as many at 16,000+ in the stadium.
- USF students occupy the north endzone at Raymond James Stadium just below the Buccaneers pirate ship.
- The Beef Studs are the most passionate student supporters who regularly occupy the first row and paint their bodies green and gold while donning bull horns.

USF FOOTBALL RADIO SHOW

The USF Football Radio Show airs live at World of Beer on East Fowler Ave. (near the USF campus). Bulls Head Coach Charlie Strong will meet fans at the weekly show which broadcasts live from World of Beer throughout the season. Hosted by the Voice of the Bulls Jim Louk and analyst Sam Barrington, The USF Football Radio Show airs from 6-7 p.m. on the USF Radio Network (820 AM locally) and can be streamed live via the iHeart Radio Bulls Unlimited channel. The show will air ten times on Thursday nights and twice on Wednesday nights, when the Bulls play on Friday night (at Tulsa, vs. UCF).



BULLS BY STATE

FLORIDA: 98 (91 % OF TEAM)

GEORGIA: 5 CALIFORNIA: 2 OHIO: 1 VIRGINIA: 1 AUSTRALIA: 1

FLORIDA BULLS

BAY AREA: 36 (33% OF TEAM)
MIAMI/FT. LAUDERDALE: 20
JACKSONVILLE/PANHANDLE: 15
ORLANDO/CENTRAL FLORIDA: 10
FT. MYERS/CAPE CORAL: 6


BULLS BY ELIGIBILITY

TRUE FRESHMEN: 32 REDSHIRT FRESHMEN: 15 SOPHOMORES: 24

JUNIORS: 21 SENIORS: 16

TRUE & REDSHIRT FRESHMEN: 47

UNDERCLASSMEN: 71 UPPERCLASSMEN: 37 TOTAL ROSTER: 108



HEAD COACH CHARLIE STRONG

2nd Season at USF (11-2) 9th Season Overall (64-39)

Central Arkansas, 1982

1 OF 13

Strong is one of 13 African-American FBS head coaches in college football and is one of two such coaches in The American. Joining Strong on the list are Dino Babers (Syracuse), Herm Edwards (Arizona St.), James Franklin (Penn State), Mike Jinks (Bowling Green), Derek Mason (Vanderbilt), Scottie Montgomery (East Carolina), David Shaw (Stanford), Lovie Smith (Illinois), Kevin Sumlin (Arizona), Willie Taggart (Florida State), Frank Wilson (UTSA) and Everett Withers (Texas State).

STRONG TAKES OVER BULLS

A strong recruiter and one of the best defensive minds in college football, Charlie Strong was named the fourth head coach in USF football program history on Dec. 11, 2016. A two-time Big East Coach of the Year while at Louisville, Strong was also a vital part of two national championships as defensive coordinator at the University of Florida. He also had head coaching stints at the University of Texas (2014-16) and the University of Louisville (2010-13). Strong's appointment at USF returned him to the state of Florida, where he has spent 17 of his 36 seasons as a collegiate coach.

STRONG RECORD AS HEAD COACH

SEASON	W	L	PCT.	NOTES
2010 (LOUIS)	7	6	.538	Beef O'Brady's Bowl (W)
2011 (LOUIS)	7	6	.538	Belk Bowl (L)
2012 (LOUIS)	11	2	.846	Sugar Bowl (W)
2013 (LOUIS)	12	1	.923	Russell Athletic Bowl (W)
2014 (TEX)	6	7	.461	Texas Bowl (L)
2015 (TEX)	5	7	.416	top 10 recruit class
2016 (TEX)	5	7	.416	top 10 recruit class
2017 (USF)	10	2	.833	Birmingham Bowl (W)
2018 (USF)	1	0		
TOTALS	64	39	621	7 Rowl games (4-3)

"There's no reason why we don't go out and compete for championships year-in and year-out. It's a special place that is totally committed to winning on the field, as well as off the field."

- Charlie Strong, at introduction as USF's fourth head coach

STRONG FILE

EDUCATION

B.S. in education, Central Arkansas (1982)

FOOTBALL COACHING EXPERIENCE

- 2017-present: Head Coach, USF
- 2014-16: Head Coach, Texas
- · 2010-13: Head Coach, Louisville
- 2008-09: Assoc. Head Coach/Def. Coord., Florida
- 2005-07: Asst. Head Coach/Def. Coord., Florida
- 2004: Interim Head Coach/Def. Coord., Florida
- 2003: Def. Coordinator/Def. Ends, Florida
- 1999-2002: Def. Coordinator, South Carolina
- 1995-98: Defensive Line, Notre Dame
- · 1994: Assoc. Head Coach/Def. Tackles, Florida
- 1991-93: Defensive Ends, Florida
- 1990: Wide Receivers, Mississippi
- 1988-89: Outside Linebackers, Florida
- 1986-87: Wide Receivers, Southern Illinois
- 1985: Graduate Assistant, Texas A&M
- 1984-85: Graduate Assistant, Florida

FOOTBALL PLAYING EXPERIENCE

 1979-81: three-time all-conference safety, Central Arkansas

PERSONAL

- Born: Aug. 2, 1960 (58)
- Wife, Vicki
- Son: Tory; daughters: Hailee & Hope

STRONG AT A GLANCE

- ▶ Three 10-plus win seasons and six bowl games in eight seasons as a head coach.
- ▶ Led Louisville to four straight bowl games and Big East Championships in 2011 & 2012.
- ▶ Went 37-15 in four seasons leading Louisville.
- ▶ Two-time Big East Coach of the Year (2010 & 2012).
- ▶ Led Louisville to a 33-23 victory over No. 4 Florida in the 2013 Sugar Bowl.
- ▶ Two Louisville teams finished in top 15 of final rankings.
- ▶ Posted two top 10 ranked recruiting classes at Texas.
- ▶ Defensive coordinator on two national championship teams at Florida (2006 & 2008) under Urban Meyer.
- ▶ Since 1995, has coached 15 first round NFL Draft picks and 38 players taken in the first four rounds.
- ▶ At Florida, coached a National Defensive Player of the Year, a Jack Tatum Award winner, two SEC Defensive Freshmen of the Year, two Thorpe Award finalists, two Nagurski Trophy finalists and the 2008 Chevrolet Defensive Player of the Year.
- ▶ His 2006 Florida defense set a BCS record for fewest yards allowed in the national title game, holding Ohio State to only 82 total yards.
- ▶ Defensive coordinator in the SEC for 11 seasons.
- ▶ Served on coaching staffs under Lou Holtz at Notre Dame and South Carolina.

PERSONAL

- ▶ Rises before 5 a.m. and runs 5 miles six days a week.
- ▶ Wanted to be a college professor growing up.
- ▶ His mother, Delois Ramey, was a sharecropper's daughter with eight children.
- ▶ He was raised with 12 other children in a four-bedroom house in Batesville, Ark.
- ▶ He didn't have his own bed all to himself until he arrived at Central Arkansas.
- ▶ He walked on at Central Arkansas (NAIA program) and earned a scholarship in his second year.
- ▶ Became a two-time first-team All-Arkansas Intercollegiate Conference selection.

2018 USF FOOTBALL STAFF



STERLIN GILBERT
Offensive Coordinator/Quarterbacks
Alma Mater: Angelo State, '02
2nd Season with USF



JUSTIN BURKE
Tight Ends Coach/Special Teams
Alma Mater: Louisville, '09
2nd Season with USF



SHAUN KING Running Backs Coach Alma Mater: Tulane, '98 3rd Season with USF



MATT MATTOX
Offensive Line Coach/Run Game
Alma Mater: Houston, '05
2nd Season with USF



CHARLIE WILLIAMS
Wide Receivers
Alma Mater: Colorado State, '82
2nd Season with USF



CLIFF SNOW
Director of Football Operations
Alma Mater: Central Connecticut St., '83
2nd Season with USF



MIKE GIGLIO
Director of Player Personnel
Alma Mater: Florida, '08
2nd Season with USF



BRIAN JEAN-MARY
Defensive Coordinator/Linebackers
Alma Mater: Appalachian State, '98
2nd Season with USF



BLUE ADAMS
Defensive Backs Coach
Alma Mater: Cincinnati, '03
2nd Season with USF



DAMON COGDELL
Defensive Ends Coach
Alma Mater: West Virginia, '99
2nd Season with USF



SEAN CRONIN
Defensive Tackles Coach
Alma Mater: Georgetown College, '02
2nd Season with USF



TOMMY RESTIVO
Safeties Coach
Alma Mater: Georgetown College, '06
1st Season with USF



PAT MOORER Head Strength & Conditioning Coach Alma Mater: Florida, '92 2nd Season with USF



PHIL CANE Video Coordinator Alma Mater: USF, '13 11th Season with USF

USF ATHLETIC COMMUNICATIONS

4202 E. Fowler Ave., ATH 100, Tampa, FL 33620 OFFICE: 813-974-2125 FAX: 813-974-5328

Associate AD/Communications/
Football Contact: Brian Siegrist
Siegrist@USF.edu
Cell: 813-293-3897
Assistant Communications Director/
Secondary Football: Jay D'Abramo
Jdabramo@USF.edu
Cell: 813-210-7333

Assistant Communications Director/ Secondary Football: Lorie Garnett Loriegarnett@USF.edu

Cell: 209-993-1417

Website: www.GoUSFBulls.com



USF MEDIA POLICIES

WEEKLY PRESS CONFERENCE

USF holds a weekly press conference every Tuesday at noon during regular game weeks. Coach Strong and one offensive and defensive player will be available in the Hall of Fame Room of the Selmon Athletics Center.

CREDENTIAL REQUESTS

The online application process for football credentials can be found at www.sportssystems.com/usf. If you are requesting multiple credentials for a group, a form must be submitted for each person. A USF staff member will then send you a confirmation e-mail. Individual game credential requests must be made by noon on Wednesday of each game week. These credentials will be available for pickup at USF, starting Thursday at noon.

REFERENCING USF

When referring to the University please be aware of the following policy regarding usage:

First references to the school and its intercollegiate athletics program should always be the **University of South Florida**. Secondary reference used should be **USF**, **South Florida** or **Bulls**.

Please refrain from using:

S. Florida, South Fla. or similar combinations.

INTERVIEW POLICIES

Under no circumstances should media members contact USF coaches or student-athletes without prior consent and approval from Associate Director of Athletics Brian Siegrist or Assistant Communications Director Jay D'Abramo. The same policy applies to the family members of student-athletes. To request interviews outside of regularly-scheduled availabilities, please contact the USF Communications department at least 24 hours in advance.

PLAYER INTERVIEWS

Players will be available three times per week during a normal game week. Those availabilities will occur after practices on Tuesday, Wednesday and Thursday and during requested one-on-one periods on Thursday. To request a specific player for sit-down feature interviews, please contact the USF Communications department at least 24 hours in advance.

STAFF INTERVIEWS

Coach Strong will be available two times per week during normal game weeks. Strong is available Monday during the AAC Conference Call (12:10 p.m.), Tuesday during his weekly press conference (noon).USF Offensive and defensive coordinators will be available after practice on Wednesdays.

POSTGAME POLICY

The USF locker room is closed at all times. Coach Strong will address the media following his post-game with the team. USF will take interview requests for players at the beginning of the fourth quarter. On the road, USF will conduct interviews at the designated location by the host institution.

AMERICAN ATHLETIC CONFERENCE TELECONFERENCE

The American Athletic Conference football coaches will hold a weekly teleconference for the media taking place each Monday during the season. Each coach will be available for approximately 10 minutes.

Media members who wish to access the teleconference may dial 800-263-0877. The confirmation code is 4342705.

11:00 a.m. Ken Niumatalolo, Navy Noon Luke Fickell, Cincinnati 12:10 p.m. 11:10 a.m. Sonny Dykes, SMU **Charlie Strong, USF** Randy Edsall, UConn Geoff Collins, Temple 11:20 a.m. 12:20 p.m. Scottie Montgomery, East Carolina Mike Norvell, Memphis 11:30 a.m. 12:30 p.m. 11:40 a.m. Philip Montgomery, Tulsa 12:40 p.m. Josh Heupel, UCF 11:50 a.m. Major Applewhite, Houston 12:50 p.m. Willie Fritz, Tulane

COLLEGEPRESSBOX.COM

CollegePressBox.com is a great resource for media covering the Bulls and the AAC. Not only does it have media guides from the entire conference, but it also houses logos, head shots, action shots and much more. For access to the site, email Ted Gangi at webmasteratcollegepressbox.com.

▼ WEEKLY USF FOOTBALL MEDIA SCHEDULE ▼



AAC
Teleconference:
Strong (12:10 pm)
News Conference
1 PM: Strong

TUES

Practice: 2:30-4:30 PM No Access 4:30 PM Post Practice Avail: Selected Players

WED

Practice: 2:30-4:30 PM No Access 4:30 PM Post Practice Avail: Off Coord. Def. Coord. Selected Players

THURS

Practice: 2:30-4:30 PM No Access 4:30 PM Post Practice Avail: Selected Players Radio Show: 6-7 PM (820 AM) World of Beer

FRI

No Availability

SAT

GAME DAYPost game availability

SUN

No Availability

WWW.GOUSFBULLS.COM - 15 - @USFFOOTBALL

PLAYERS TO WATCH: DEFENSE

CB 19



RONNIE HOGGINS • 5-8 • 177 • SR

- 2017: 53 tackles, 2 INT, 10 passes defended (5th on team in tackles)
- Led USF with 9 tackles & 2 PBU in the 2017 Birmingham Bowl
- CAREER: 134 tackles, 6 INT, 23 passes def., 29 starts (11 in 2017)
- 28 career interceptions in HS, 15 in senior season (4 returned for TDs)

S 18



JAYMON THOMAS • 6-3 • 193 • SR

- Career-best 11 tackles & added 1.5 TFL in 2018 opener vs. Elon
- 2017: 44 tackles, 1.0 TFL, 1 INT
- Wuerffel Trophy Candidate, 3.48 GPA (health sciences), set to graduate in Dec.
- CAREER: 117 tackles, 7.5 TFL, 1 INT, 2 FR, 2 FF, 13 starts

\$ 20 BAY AREA

NATIVE



BENTLEE SANDERS • 5-9 • 175 • RSFR

- Posted 10 tackles and 0.5 TFL in his first career game in the opener vs. Elon
- Made his first career start in 2018 opener vs. Elon
- Played at Tampa Catholic HS
- Business major who earned USF Athletics Honor Roll in spring of 2018.

CB 23 BAY AREA NATIVE



MAZZI WILKINS • 6-0 • 181 • SR

- 2017: 32 tackles, 3 INT, 12 passes defended (2nd on team INT & pass defense)
- · Was among the national leaders in passes defended for most of 2017
- First season as a starter in 2017
- CAREER: 64 tackles, 3 INT, 13 passed defended, 11 starts

LB 2



KHALID MCGEE • 5-10 • 199 • SR

- Career-best 11 tackles in 1st start at LB in 2018 season opener vs. Elon
- 25 tackles in last 3 games of 2017 at LB; Led team with 10 tackles at No. 12 UCF
- Started 11 games at Safety in 2016: 51 tackles, 4.0 TFL, 1 INT, 2 FR, 1 FF
- CAREER: 117 tackles, 10.5 TFL, 1 INT, 3 FR, 2 FF, 12 starts

LB 54



NICO SAWTELLE • 6-2 • 222 • JR

- 4 tackles, 2.5 TFL & 1 sack in 2018 season opener vs. Elon
- 2017: 54 tackles, 4.5 TFL, 1.5 sacks, 2 INT, 1 FR, 12 starts
- · Finished 4th on the team in tackles in his first season as a starter
- Tied for team lead with 10 tackles at UConn; led USF with 10 at SJSU

DE55
BAY AREA
NATIVE



JOSH BLACK • 6-2 • 252 • SR

- \bullet Had a strong fall camp, proving to be one of the most effective getting to the QB
- Has played in 25 career games, including all 12 in 2017, with one start
- 2013 all-state first team and Tampa Bay Times Defensive Player of the Year
- CAREER: 34 tackles, 5.5 TFL, 2.5 sacks, 1 Forced Fumble

DT 99



KEVIN BRONSON • 6-4 • 282 • SR

- Only SR starter on D-line, played behind NFL DT's Deadrin Senat & Bruce Hector
- 2017: 12 tackles, 2.5 TFL, 0.5 sacks
- Started 5 career games and played in 34 games
- CAREER: 57 tackles, 12.5 TFL, 4.0 sacks, 1 INT, 1 FF

DE4

BAY AREA

NATIVE



GREG REAVES • 6-2 • 248 • JR

- 2017: 51 tackles, 14.0 TFL, 4.0 sacks, 3 PBU, 7 QBH, 12 starts
- · Led USF in TFL & 4th in sacks in 2017
- Former walk-on who earned a scholarship the last week of 2017 fall camp
- · Played safety in high school and occassionally drops in coverage at USF

DE 94



KIRK LIVINGSTONE • 6-4 • 263 • JR

- Had career-best 7 tackles, 2.5 TFL, 1 sack & 1 FF in 2018 opener vs. Elon
- After starting 13 games as a redshirt freshman, has played in 26 games
- Posted 30 tackles, 5.5 TFL, and 2.0 sacks in 2016
- · An Honor Roll & All-Academic team member studying pharmacy.

DEFENSIVE NOTES

SIGNIFICANT DEFENSIVE RETURNERS

- Junior defensive end **Greg Reaves** led the Bulls with 14.0 tackles for loss and added 4.0 sacks, 7 quarterback hurries and 51 tackles in 2017, his first year with significant playing time on defense.
- Three starters in the secondary **Ronnie Hoggins, Jaymon Thomas** and **Mazzi Wilkins** all of which will be seniors in 2018. Wilkins ranked second on the team with 12 passes defended and three interceptions in 2017. Hoggins ranked fifth with 53 tackles and added two interceptions and 10 passes defended.
- Junior linebacker **Nico Sawtelle** started all 12 games and ranked fourth on the team with 54 tackles in 2017.

SIGNIFICANT DEFENSIVE LOSSES

- All-time USF leading tackler **Auggie Sanchez**, who made 50 straight starts at middle linebacker, led USF in tackles in each of the last three seasons, earning all-conference honors each season (1st team in 2017) and recorded a USF record 388 career tackles.
- Three of four starters on the defensive line, including all-conference tackles **Deadrin Senat** (1st team) and **Bruce Hector** (2nd team). Senat finished second on the team with 66 tackles while adding 10.5 tackles or loss and 6.0 sacks. Hector led USF for the third straight season with 7.0 sacks and added 13.0 tackles for loss and 38 tackles.
- All-conference defensive backs **Deatrick Nichols** (a three-time selection) and **Devin Abraham** (2017). Abraham led USF with five interceptions in 2017 and had nine on his career while Nichols led USF with 15 passes defended, ranked third with 56 tackles and added three interceptions in 2017 finishing with 11 interceptions on his career.

POSITION MOVEMENT

Several players have shifted positions entering 2018. Senior Khalid McGee moved from safety to linebacker. He has 11 starts and 36 games played at safety, but saw action at linebacker in USF's last four games of 2017, including posting 10 tackles at UCF. Senior **Ronnie Hoggins**, who has 28 starts at cornerback (including 11 in 2017), has moved to nickel following a successful similar move made by all-conference defensive back Deatrick Nichols last year. Sophomore Naytron Culpepper, who started the final two games of 2017 at cornerback, has moved to safety. Junior Marlon Gonzalez, who missed 2017 with an injury, has moved from defensive tackle to offensive guard. Senior Chris Barr, who appeared in 13 games as a slot receiver as a true freshman and has 29 catches for 259 yards on his career, moved to cornerback in the spring and played well. Junior Deangelo Antoine moved from receiver to safety in fall camp.

VETERAN SECONDARY

The returners in the USF secondary brought 41 career starts into the 2018 season, led by cornerback Ronnie Hoggins whose 28 career starts led all returning Bulls. USF returned three seniors in the secondary that started at least nine games in 2017 and sophomore Navtron Culpepper played in 10 games with two starts as a true freshman. Senior Jaymon Thomas brought 12 career starts (9 in 2017) and 106 career tackles into his final campaign. Senior Mazzi Wilkins posted three interceptions, 32 tackles and 12 passes defended in 2017 while starting 10 games. He had played in 35 games entering 2018. Hoggins posted 53 tackles, two interceptions and 10 passes defended in 2017 and brought 132 tackles and six interceptions into his final season. He will move to the nickel from his cornerback position, mirroring the move made by three-time all-conference defensive back Deatrick Nichols last year.

GAME 2 • GEORGIA TECH 2018 USF GAME NOTES

PLAYERS TO WATCH: OFFENSE

QB 11



BLAKE BARNETT • 6-5 • 217 • JR

- 305 yds & 3TD passing, 31 yards & 1 TD rushing in USF debut in opener vs. Elon
- · Named the Week 1 starter after arriving on campus during the summer
- Graduate transfer, played in 4 games at Arizona St. (2017) & 3 at Alabama (2016)
- A 5-star recruit and MVP of the 2014 Elite 11 Quarterback Competition

· CAREER Prior to USF: 14-of-24, 259 yards, 2 TD, 1 INT, 45-yard long

WR 8



TYRE MCCANTS • 5-11 • 248 • SR

- 2017: 36 catches for 686 yards & 7 TD (2nd in yards & receps, 1st in TD on team)
- · Big, physical, explosive, fast, tremendous blocker; 19.1 ypc in 2017 led team USF game record 227 yards on nine catches at UCF (2017)
- CAREER: 74 catches for 1,260 yards & 14 TD (T3rd all-time at USF)

WR 3



DARNELL SALOMON • 6-3 • 207 • JR

- 2017: 32 catches for 512 yds, 5 TD & 16.0 ypc (all ranked 3rd on team)
- Career-best 139 yards on 5 catches, 83-yard TD at UCF (2017)
- Caught at least one pass in 10 games, 4 TD catches of 25+ yards in 2017
- 4-star recruit offers. Alabama, Clemson, LSU & Notre Dame, parents from Haiti

WR 6



RYESHENE BRONSON • 6-3 • 205 • SR

- Missed the 2017 season after a shoulder injury in the preseason
- Played in 35 career games, 10 receptions for 188 yards & 1 TD in 2016
- 113 yds vs. NIU in 2016, 75-yard TD vs. N.C. State in 2014
- CAREER: 32 rec, 547 yds, 3 TD, 75-yard long

WR 86



STANLEY CLERVEAUX • 6-3 • 224 • JR.

- Made first career start in 2018 opener vs. Elon
- Granted 6th year of eligibility after missing 2 seasons with injuries (knee & shoulder)
- Saw first significant action in 2017, had 2 catches for 12 yards

WR 84



RANDALL ST. FELIX • 6-2 • 205 • FR

- Set USF receiving debut record making 7 catches for 143 yards & 1 TD in 2018 opener vs. Elon. 1st USF reception was 40-yard TD, also had 52-yard catch.
- Outstanding spring and fall camp after redshirting 2017
- · A three-star recruit by Rivals out of Miami.

TE 89 **BAY AREA NATIVE**



MITCHELL WILCOX • 6-4 • 245 • JR

MACKEY AWARD CANDIDATE • 2016 2ND TEAM ALL-AAC

- · Career high 4 catches & 1 TD in 2018 opener vs. Elon.
- 2017: 17 catches for 158 yards & 2 TD
- · A strong blocker who loves contact and springs many big gains
- CAREER: 33 catches for 481 yards & 5 TD

RB 2



JORDAN CRONKRITE • 5-11 • 207 • JR

- Missed 2018 opener after suffering practice injury early in the week.
- 2017: Redshirt season after transferring from Florida
- · Most experienced running back, 2 seasons & 24 games at Florida. A 4-star recruit.
- CAREER: 75 carries, 302 yards, 4TD & 26 rec., 209 yards, 2 TD

RB 31



ELIJAH MACK • 6-0 • 214 • SO

- Size & physical style make him a strong fit with the Bulls' physical run game
- · Had a strong spring, showing flashes of a burst and downhill style
- Ran for 1,280 vards and 23 touchdowns in his senior year of high school

G **78** BAY AREA **NATIVE**



WILLIAM ATTERBURY • 6-4 • 305 • JR

- · Started last 10 games of 2017 at right guard
- 15 career starts, four starts at right tackle in 2016
- Helped lead the way for 3,169 rushing yards & 30 TD in 2017

T **55**



ERIC MAYES • 6-4 • 295 • SR

- Started all 12 games at left tackle in 2017
- Converted from a defensive lineman to offensive tackle in 2016
- Helped lead the way for 3,169 rushing yards & 30 TD in 2017
- · One of the most outgoing and vocal Bulls

Т **77**



MARCUS NORMAN • 6-6 • 301 • JR

OUTLAND TROPHY CANDIDATE • 2017 2ND TEAM ALL-AAC

- · 22 straight starts at right tackle.
- Taken on leadership role on offense and transformed body for junior campaign.
- USF back-to-back 3,000-yard rushing seasons/15th in FBS in sacks allowed (1.15)

OFFENSIVE NOTES

SIGNIFICANT OFFENSIVE RETURNERS

- Three of five starters on the offensive line, all of which started at least 10 games in 2017. Right tackle Marcus Norman was a second team all-conference selection and has started 21 straight games.
- Three of the top four receivers from 2017, including senior **Tyre McCants**, who set a USF record with 227 yards at UCF, and junior Darnell Salomon, who posted 139 yards at UCF and had TD catches in each of the final three games. Returners accounted for 114 receptions for 1,701 vards and 15 touchdowns in 2017.
- Junior tight end **Mitchell Wilcox**, a two-year starter and 2016 all-conference selection that has 29 career receptions for 436 vards and 4 TD.

SIGNIFICANT OFFENSIVE LOSSES

- Three-year starting quarterback Quinton Flowers. owner of 42 school records, including career total offense (11,802), career rushing (3,672) and total TD responsible for (112).
- The top three rushers from 2017, which all ran for 750 or more yards and combined for 2,817 yards and 29 touchdowns on the ground.
- Leading receiver Marquez Valdes-Scantling, who set a program record with 879 receiving yards on 53 receptions in 2017 with 6 TD.

BULLS TO UTILIZE BIG AIR CORPS

The Bulls return four of their top six receivers from 2017 and 15 of their 25 TD receptions. Four wideouts in the depth chart check in at 6-2, 205 or larger and 5-11, 240-pound Tyre McCants is one of the most physical receivers in the

- Senior **Tyre McCants** posted a career best year in 2017, logging 36 receptions for 686 yards to finish second on the team while posting a team-high 7 TD. The 5-11, 248-pounder is one of the strongest receivers in the nation and set a USF record with 227 yards at UCF last year. That game was part of a closing stretch in which he posted 15 receptions for 315 yards and three TD in the final two games of 2017.
- Junior Darnell Salomon closed 2017 by making a TD catch in three straight games and had a career-best five catches for 139 yards and a TD at UCF, which included an 83-yard TD grab. He finished third on the team with 32 catches for 512 vards and five TD.
- Junior tight end Mitchell Wilcox earned all-conference honors in his first season on the field in 2016 and entered 2017 as a Mackey Award candidate. He made 17 catches for 158 yards and two TD in 2017 and returns for 2018 with 17 career starts under his belt.
- Senior Ryeshene Bronson returns after missing 2017 with a shoulder injury. He has 30 receptions for 531 yards and three touchdowns on his career, playing in 34 games.
- Granted a sixth year of eligibility in the spring, **Stanley** Clerveaux enters 2018 as a junior in his fifth season with the program. He had a strong spring again, showing the potential that has been derailed by two seasons of injuries.
- Redshirt freshman Randall St. Felix had a very strong spring, showing good speed and, at 6-2, 205, a physical presence to go get the ball in traffic.

ALPHABETICAL

Name No. Deangelo Antoine, S 6 William Atterbury, OL 78 Tyrone Barber, DL 93 Blake Barnett, QB 11 Chris Barr, DB 1 Octavious Battle, QB 16 Andrew Beardall, LS 48 Duran Bell, Jr., RB 22 Josh Black, DE 55 Eugene Bowman, DB 25 93 Brandon Boyce, DL Dwayne Boyles, LB 11 Kevin Bronson, DL 99 Ryeshene Bronson, WR 6 Juwuan Brown, DE 56 Chris Carter, TE 88 Brad Cecil, OL 74 JaJuan Cherry, DB 13 Stanley Clerveaux 86 Randal Copeland, LB 38 Jordan Crokrite, RB 2 Naytron Culpepper, DB 27 Vincent Davis, DB 14 Yafeo Davis, WR 34 lan Deneen, LS 49 Deric Dubose, WR 43 DeVontres Dukes, WR 18 Jeffery Farrar, LB 30 Troy Fields, OL 61 Johnny Ford, RB 20 AJ Franco, LB 57 Johnathan Fritz, WR 83 Christion Gainer, OL 50 Samuel Gaston, DB 29 Marlon Gonzalez, OL 65 Darrien Grant, DE 45 Blake Green, DT 60 Tony Grier, Jr., LB 44 Mike Hampton, DB 7 Demetris Harris, OL 64 Keyon Helton, DB 26 Justin Hinck, TE 36 Derek Hintz, DE 40 Ronnie Hoggins, Jr., DB 19 Jarrett Hopple, OL 76 Terrence Horne, Jr., WR 80 Vincent Jackson, DE 15 Donovan Jennings, OL 73 Keirston Johnson, LB 34 Brett Kean, QB 7 Kevin Kegler, DL 90 Stacy Kirby, Jr., DL 51 Trey Laing, DL 58 Mekhi LaPointe, DB 22 Devin Leacock, DL 53 Kirk Livingstone, DE 94 Frederick Lloyd, Jr., TE 87 Elijah Mack, RB 31 Jean Marcellus, OL 75

2018 USF FOOTBALL NUMERICAL ROSTER

108	STUDENT-ATHLETES	BY E	ELIGIBIL	.ITY: SF	R: 16 JR: 2	21 SO: 24 RFR: 15 FR: 32
lo.	Name	Pos.	Ht.	Wt.	Class/Elig	
1	Chris Barr	DB	5-10	169	Sr./Sr.	Jacksonville, Fla. (Trinity Christian Acad.
2	Jordan Cronkrite	RB	5-11	207	Sr./Jr.	Miami, Fla. (Westminster Central HS/Florida
2	Khalid McGee	LB	5-10	213	Sr./Sr.	Miami, Fla. (Miami Northwestern HS
3	Darnell Salomon	WR	6-3	207	Jr./Jr.	Miami, Fla. (Miami Central
4	Greg Reaves	DE	6-2	248	Sr./Jr.	Bradenton, Fla. (Manatee HS/Air Force Prep Acad.
<u>.</u> 6	Deangelo Antoine	DB	5-10	188	Sr./Jr.	Orlando, Fla. (Oak Ridge HS
6	Ryeshene Bronson	WR	6-3	205	Sr./Sr.	Fort Myers, Fla. (Dunbar HS
7	Mike Hampton	CB	6-1	168	Jr./So.	Tampa, Fla. (Hillsborough HS
7	Brett Kean	QB	6-1	221	Sr./Jr.	Lakewood, Ohio (St. Edward HS
8	Tyre McCants	WR	5-11	240	Gr./Sr.	Niceville, Fla. (Niceville HS
0	Chris Oladokun	QB	6-2	197	Jr./So.	Tampa, Fla. (Sickles HS
1	Blake Barnett	QB QB	6-5	217	Gr./Jr.	Corona, Calif. (Santiago HS/Arizona St./Alabama
1	Dwayne Boyles, Jr.	LB	6-3	210	Fr./Fr.	Miami, Fla. (Miami Central HS
2	Jordan McCloud	QB	6-0	188	Fr./Fr.	Tampa, Fla. (Plant HS
2	Andre Polk, Jr.	LB	6-4	227	Jr./So.	Fort Myers, Fla. (South Fort Myers HS
13	JaJuan Cherry	DB	5-9	182	Fr./Fr.	Okeechobee, Fla. (Okeechobee HS
3	Eddie McDoom	WR	6-0	180	Jr./Jr.	Winter Garden, Fla. (West Orange HS/Michigan
14	Vincent Davis	DB	5-11	178	Fr./Fr.	Jacksonville, Fla. (Robert E. Lee HS
15	Vincent Jackson	LB	6-3	250	Gr./Sr.	Tampa, Fla. (Jesuit HS
5	Jernard Phillips	WR	5-10	167	So./So.	Miami, Fla. (Miami Central HS
16	Octavious Battle	QB	6-2	207	Fr./Fr.	Atlanta, Ga. (Carver HS
17	Kyle Trina	WR	5-10	199	So./RFr.	Tampa, Fla. (Plant HS
18	DeVontres Dukes	WR	6-4	210	Jr./So.	Tampa, Fla. (Wharton HS
8	Jaymon Thomas	S	6-3	193	Sr./Sr.	Immokalee, Fla. (Immokalee HS
19	Ronnie Hoggins, Jr.	DB	5-8	177	Sr./Sr.	Coconut Creek, Fla. (Monarch HS
0	Johnny Ford	RB	5-5	168	Fr./Fr.	Miami, Fla. (Miami HS
20	Bentlee Sanders	DB	5-9	175	So./RFr.	Tampa, Fla. (Tampa Catholic HS
!1	Dave Small	RB	5-9	207	So./RFr.	Lauderhill, Fla. (Cardinal Gibbons HS
22	Duran Bell, Jr.	RB	5-10	174	Fr./RFr.	Tampa, Fla. (Hillsborough HS
2	Mekhi LaPointe	DB	6-2	190	So./RFr.	Seffner, Fla. (Armwood HS
:3	Mazzi Wilkins	CB	6-0	181	Sr./Sr.	Tampa, Fla. (Plant HS
24	Nick Roberts	DB	5-11	183	So./RFr.	Jacksonville, Fla. (Oakleaf HS
24	Coby Weiss	K	5-9	160	So./So.	Gainesville, Fla. (Buchholz HS/Tennessee State
25	Eugene Bowman	DB	6-0	169	Fr./Fr.	Jacksonville, Fla. (Robert E. Lee HS
25	LaDarion McBride	WR	5-7	168	Sr./Sr.	Oakland Park, Fla. (Dillard HS/Broward College
26	Keyon Helton	DB	6-0	190	Fr./Fr.	Pensacola, Fla. (West Florida HS
27	Naytron Culpepper	DB	6-1	186	So./So.	Miami, Fla. (Carol City HS
27	Bryce Miller	WR	5-10	180	So./So.	St. Petersburg, Fla. (East Lake HS/Southeastern Univ.
28	Brock Nichols	DB	6-0	200	So./So.	Naples, Fla. (Barron Collier HS/Delaware State
28	Trevon Sands	RB	5-11	211	Jr./Jr.	Miami, Fla. (Southwest Miami HS
29	Samuel Gaston	DB	6-1	170	Fr./Fr.	Tampa, Fla. (Alonso HS
29	Brian Norris, Jr.	RB	6-2	228	Fr./Fr.	Chiefland, Fla. (Chiefland HS
80	Jeffery Farrar	LB	5-11	218		Pasadena, Calif. (Upland HS/Washington State/Mount SAC JC
31	Elijah Mack	RB	6-0	214	Jr./So.	Punta Gorda, Fla. (Charlotte HS
32	Donelle Thomas	DB	5-11	193	So./So.	Miami, Fla. (Carol City HS
3	Odunayo Seriki, Jr.	WR	5-10	170	Jr./So.	Apopka, Fla. (Apopka HS
34	Yafeo Davis	WR	5-11	205	Fr./Fr.	Tampa, Fla. (Alonso HS
34	Keirston Johnson	LB	6-0	212	So./So.	Jacksonville, Fla. (Robert E. Lee HS
35	Jabreel Stephens	DE	6-5	241	So./RFr.	Seffner, Fla. (Armwood HS
36	Justin Hinck	TE	6-2	231	Fr./Fr.	Englewood, Fla. (Lemon Bay HS
36	Davion Sutton	RB	6-0	216		mpa, Fla. (Fivay HS/Arkansas Baptist CC/Pasco-Hernando SC
37	Jake Stone	K	6-1	170	Sr./Jr.	Apopka, Fla. (Prvay Florikansas Baptist Corrasco-Hernando Sc Apopka, Fla. (Orangewood Christian HS
			6-0	207		
38	Randal Copeland	LB			Fr./Fr.	Havana, Fla. (Gadsden County HS
39	Trent Schneider	Р	6-0	197	Jr./So.	Sydney, Australia (Carlingford HS/Santa Barbara City Coll
39	Trent Shaw	LB	6-2	226	Sr./Jr.	Lutz, Fla. (Steinbrenner HS
10	Derek Hintze	DE	6-5	222	Jr./So.	Bradenton, Fla. (Braden River HS
		TE	6-3	233	Sr./Jr.	Sarasota, Fla. (Riverview HS
10	Riley Sheehan					
	Jake Vivonetto Deric Dubose	K	5-8 6-0	190 191	Sr./Sr. Fr./Fr.	Naples, Fla. (Gulf Coast HS/John Carroll Univ. Sarasota, Fla. (Sarasota HS

2018 USF FOOTBALL NUMERICAL ROSTER

45 Darwien Grant DE 6-4 244 SourFir. Entantania, Ga. (Mays HS)	No.	Name	Pos.	Ht.	Wt.	Class/Elig.	Hometown (Previous Schools)
48 Andrew Beardall LS 5-8 206 Fr./Fr. Merritt Island, Fla. (Merritt Island, HS) 49 Ian Deneen LS 5-10 225 Fr./Fr. Winter Garden, Fla. (West Orange HS) 50 Christion Gainer OL 6-8 315 Fr./Fr. Orbando, Fla. (Bay Senior HS) 51 Stacy Kirby, Jr. DE 6-3 255 Fr./Fr. Orbando, Fla. (Jones HS) 52 Michael Wiggs OL 6-3 298 Jr./So. Lakeland, Fla. (Jones HS) 53 Devin Leacock DT 6-3 270 Fr./Fr. Port Charlotte, Fla. (Port Charlotte HS) 54 Nico Sawtelle LB 6-2 222 Sr./Jr. Jensen Beach, Fla. (Jensen Beach HS) 55 Eric Mayes OL 6-4 295 Gr./Sr. Sarasota, Fla. (Rocker HSMilford Acad.) 56 Juria Maria DE 6-2 221 Fr./Fr. Tallanessee, Fla. (Godby HS) 57 A.J Franco LB 6-2 210 Fr./Fr. Tallanessee, F	44	Tony Grier, Jr.	LB	6-1	210	Fr./Fr.	Atlanta, Ga. (Mays HS)
Agrand A	45	Darrien Grant	DE	6-4	244	So./RFr.	Bradenton, Fla. (Southeast HS)
60 Christion Gainer OL 6.6 311 Jr./So. Panama City, Fla. (Bay Senior HS) 51 Slacy Kirby, Jr. DE 6-3 255 Fr./Fr. Orlando, Fla. (Johen HS) 52 Michael Wiggs OL 6-3 270 Fr./Fr. Port Charlotte, Fla. (Lake Gibson HS) 53 Devin Leacook DT 6-3 270 Fr./Fr. Port Charlotte, Fla. (Johen HS) 55 Josh Black DE 6-2 222 Sr./Sr. Jansen Beach, Fla. (Jensen Beach HS) 55 Josh Black DE 6-2 252 Sr./Sr. Sarasota, Fla. (Rooker HSMilford Acad.) 56 Jiwuan Brown DE 6-2 261 Gr/Sr. Sarasota, Fla. (Booker HSMilford Acad.) 57 AJ Franco LB 6-0 227 So./RFr. Sarasota, Fla. (Booker HSMilford Acad.) 58 Trey Laing DE 6-2 210 Fr./Fr. Tallahassee, Fla. (Goodby HS) 59 Andrew Milms LB 6-1 229 So./RFr. Tallahass	48	Andrew Beardall	LS	5-8	206	Fr./Fr.	Merritt Island, Fla. (Merritt Island HS)
51 Stacy Kirby, Jr. DE 6-3 255 Fr./Fr. Orlando, Fla. (Jones HS) 52 Michael Wiggs OL 6-3 298 Jr/So. Lakeland, Fla. (Lake Gibson HS) 53 Devin Leacock DT 6-3 270 Fr./Fr. Port Charlotte, Fl.S. 54 Nico Sawtelle LB 6-2 222 Sr./Jr. Jensen Beach, Fla. (Jensen Beach HS) 55 Eric Mayes OL 6-4 295 Gr./Sr. Sarasola, Fla. (Booker HS/Milford Acad.) 56 Juwan Brown DE 6-2 261 Gr./Sr. Sarasola, Fla. (Booker HS/Milford Acad.) 57 A.J Franco LB 6-2 270 Fr./Fr. Tallahassee, Fla. (Godby HS) 58 Trey Laing DE 6-2 210 Fr./Fr. Tallahassee, Fla. (Godby HS) 58 Trey Laing DE 6-2 210 Fr./Fr. Tallahassee, Fla. (Godby HS) 58 Andrew Mirms LB 6-1 229 So./RFr. St. Johns, Fla. (Barterian Trail HS)	49	lan Deneen	LS	5-10	225	Fr./Fr.	Winter Garden, Fla. (West Orange HS)
Section Company Comp	50	Christion Gainer	OL	6-6	311	Jr./So.	Panama City, Fla. (Bay Senior HS)
Say Devin Leacock DT 6-3 270 Fr/Fr. Port Charlotte, Fla. (Port Charlotte HS)		Stacy Kirby, Jr.	DE		255	Fr./Fr.	Orlando, Fla. (Jones HS)
64 Nico Sawtelle LB 6-2 222 Sr./sr. Jensen Beach, Fla. (Jensen Beach HS) 55 Josh Black DE 6-2 252 Sr/Sr. Tampa, Fla. (Jefferson HS) 55 Eric Mayes OL 6-4 295 Gr/Sr. Sarasota, Fla. (Booker HS/Milford Acad.) 56 Juwuan Brown DE 6-2 261 Gr/Sr. Sarasota, Fla. (Riverview HS) 57 AJ Franco LB 6-0 227 So./RFr. Sarasota, Fla. (Riverview HS) 57 AJ Franco LB 6-0 227 So./RFr. St. Johns, Fla. (Riverview HS) 59 Andrew Mims LB 6-1 229 So./RFr. St. Johns, Fla. (Bartam Trail HS) 50 Black Green DT 6-1 267 Jr./So. Bradenton, Fla. (Bradenton Southeast HSNW Missour) 61 Tory Fields OL 6-3 318 So./RFr. St. Johns, Fla. (Bartam Trail HS) 65 Mario Gonzalez OL 6-3 318 So./RFr. Johns All Marion HS, F	52	Michael Wiggs	OL	6-3	298	Jr./So.	Lakeland, Fla. (Lake Gibson HS)
55 Josh Black DE 6-2 252 Sr/Sr. Tampa, Fla. (Blocker HS) 55 Eric Mayes OL 6-4 295 Gr/Sr. Sarasota, Fla. (Booker HS/Milford Acad.) 57 AJ Franco LB 6-0 227 So/RFr. Sarasota, Fla. (Riverview HS) 58 Trey Laing DE 6-2 210 Fr/Fr. Tallahassee, Fla. (Godby HS) 59 Andrew Mims LB 6-1 229 So/RFr. St. Johns, Fla. (Bartam Trail HS) 60 Blake Green DT 6-1 267 Jr/JSo. Bradenton, Fla. (Bradenton Southeast HS/NW Missouri St.) 61 Troy Fields OL 6-3 318 So/RFr. Godby HS/Irriginia Union 64 Demetris Harris OL 6-3 318 So/RFr. Gapc Coral, Fla. (North H. Myers HS) 65 Mart Nelson OL 6-2 278 Jr/Jso. Ocala, Fla. (Trinity Catholic HS) 67 Hal Roberson OL 6-2 236 Fr/JFr. Hollywood, Fla. (Catholic HS)<							Port Charlotte, Fla. (Port Charlotte HS)
55 Eric Mayes OL 6-4 295 Gr/Sr. Sarasota, Fla. (Booker HS/Milford Acad.) 56 Juwuan Brown DE 6-2 261 Gr/Sr. Tampa, Fla. (Jefferson HS) 77 AJ Franco LB 6-0 227 So/RFr. Sarasota, Fla. (Riverview HS) 58 Trey Laing DE 6-2 210 Fr/Fr. Tallahassee, Fla. (Godby HS) 59 Andrew Mims LB 6-1 229 So/RFr. Tallahassee, Fla. (Godby HS) 50 Blake Green DT 6-1 267 So/So. Miramar, Fla. (Miramar HS/Virginia Union) 61 Troy Fields OL 6-4 250 So/So. Miramar, Fla. (Miramar HS/Virginia Union) 61 Mart No Gonzalez OL 6-4 292 Sr/Jr. Cape Coral, Fla. (Robert E. Lee HS) 65 Mart Nelson OL 6-2 278 Jr/So. Ocala, Fla. (Trinity Catholic HS) 67 Hal Roberson OL 6-1 305 Sr/Jr. Gape Coral, Fla. (Riverview HS) <td></td> <td>Nico Sawtelle</td> <td></td> <td></td> <td></td> <td></td> <td>Jensen Beach, Fla. (Jensen Beach HS)</td>		Nico Sawtelle					Jensen Beach, Fla. (Jensen Beach HS)
56 Juwuan Brown DE 6-2 261 Gr./Sr. Tampa, Fla. (Jefferson HS) 57 A J Franco LB 6-0 227 So./RFr. Sarasota, Fla. (Riverview HS) 58 Trey Laing DE 6-2 210 Fr./Fr. Tallahassee, Fla. (Goddy HS) 59 Andrew Mims LB 6-1 229 So./RFr. St. Johns, Fla. (Bartram Trail HS) 60 Blake Green DT 6-1 267 Jr/So. Bradenton, Fla. (Bradenton Southeast HS/INW Missoni's Union) 61 Troy Fields OL 6-4 250 So./So. Mirman, Fla. (Wirman HS/Wirgini Union) 64 Demetris Harris OL 6-3 318 So./Fr. Jacksonville, Fla. (Robert E. Lee HS) 65 Marton Gonzalez OL 6-4 292 Sr./Jr. Cape Coral, Fla. (North Hubers HV) 66 Matt Nelson OL 6-1 305 Sr./Jr. Cape Coral, Fla. (North Minor HS) 70 Sebastian Sainterling OL 6-2 278 Br./JF.		Josh Black					
57 AJ Franco LB 6-0 227 So/RFr. Sarasota, Fla. (Riverview HS) 58 Trey Laing DE 6-2 210 Fr/Fr. Tallahasses, Fla. (Godby HS) 59 Andrew Mims LB 6-1 229 So/RFr. St. Johns, Fla. (Bartarm Trail HS) 60 Blake Green DT 6-1 250 So/So. Mardon, Fla. (Bartarm Trail HS) 61 Troy Fields OL 6-4 250 So/So. Miramar, Fla. (Wiramar HS/Virginia Union) 64 Demetris Harris OL 6-3 318 So/RFr. Jacksonville, Fla. (Robert E. Lee HS) 65 Marton Gonzalez OL 6-4 292 Sr/Jr. Cape Coral, Fla. (Worth Ft. Myers HS) 66 Matt Nelson OL 6-2 356 Fr/JFr. Hollywood, Fla. (Chaminade-Madonna HS) 67 Hal Roberson OL 6-2 356 Fr/JFr. Hollywood, Fla. (Chaminade-Madonna HS) 71 Jeremiah Stafford OL 6-2 356 Fr/JFr. Hollywood		Eric Mayes					
58 Trey Laing DE 6-2 210 Fr/Fr. Tallahassee, Fla. (Godby HS) 59 Andrew Mims LB 6-1 229 So/RFr. St. Johns, Fla. (Bartram Trail HS) 60 Blake Green DT 6-1 267 J/So. Bradenton, Fla. (Bradenton Southeast HS/NW Missouri St.) 61 Troy Fields OL 6-4 250 So/So. Miramar, Fla. (Miramar HS/Virginia Union) 64 Demetris Harris OL 6-3 318 So/RFr. Jacksonville, Fla. (Robert E. Lee HS) 65 Marlon Gonzalez OL 6-4 292 Sr/Jr. Cape Coral, Fla. (North Ft. Myers HS) 66 Matt Nelson OL 6-1 305 Sr/Jr. Cape Coral, Fla. (North Ft. Myers HS) 67 Hal Roberson OL 6-1 305 Sr/Jr. Cape Coral, Fla. (North Ft. Myers HS) 67 Hal Roberson OL 6-1 305 Sr/Jr. Bradenton Holl Sr/Jr. Sarasota, Fla. (Rainten HS) 70 Sebastian Saintering OL <		Juwuan Brown	DE				
59 Andrew Mims LB 6-1 229 So,RFr. St. Johns, Fla. (Bartram Trail HS) 60 Blake Green DT 6-1 267 Jr./So. Bradenton, Fla. (Bradenton Southeast HS/NW Missouri St.) 61 Troy Fields OL 6-4 250 So./So. Miramar, Fla. (Miramar HS/NYGigniae Union) 65 Marton Gonzalez OL 6-4 292 Sr./Jr. Cape Coral, Fla. (North Ft. Myers HS) 66 Matt Nelson OL 6-2 278 Jr./So. Ocala, Fla. (Riverview HS) 67 Hal Roberson OL 6-2 278 Jr./So. Ocala, Fla. (Riverview HS) 70 Sebastian Sainterling OL 6-2 356 Fr./Fr. Hollywood, Fla. (Chaminade-Madonna HS) 71 Jeremiah Stafford OL 6-4 320 So./RFr. Citra, Fla. (North Marion HS) 72 Ethan Walson OL 6-5 322 Fr./Fr. Pensacola, Fla. (Catholic HS) 73 Donovan Jennings OL 6-5 322 Fr./Fr. <td></td> <td>AJ Franco</td> <td></td> <td></td> <td></td> <td></td> <td>Sarasota, Fla. (Riverview HS)</td>		AJ Franco					Sarasota, Fla. (Riverview HS)
60 Blake Green DT 6-1 267 Jr./So. Bradenton, Fla. (Bradenton Southeast HS/NW Missouri St.) 61 Troy Fields OL 6-4 250 So./So. Mirramar, Fla. (Mirramar HS/Nriginia Union) 64 Demetris Harris OL 6-3 318 So./RFr. Jacksonville, Fla. (Robert E. Lee HS) 65 Marton Gonzalez OL 6-4 292 Sr./Jr. Cape Coral, Fla. (North Ft. Myers HS) 66 Matt Nelson OL 6-2 278 Jr./So. Ocala, Fla. (Riverview HS) 67 Hal Roberson OL 6-1 305 Sr./Jr. Sarasota, Fla. (Riverview HS) 67 Hal Roberson OL 6-2 356 Fr./Fr. Hollywood, Fla. (Charimade-Madonna HS) 70 Sebastian Sainterling OL 6-2 356 Fr./Fr. Hollywood, Fla. (Charimade-Madonna HS) 71 Jeremiah Stafford OL 6-4 320 So./RFr. Citra, Fla. (North Marion HS) 72 Ethan Watson OL 6-5 322							
61 Troy Fields OL 6-4 250 So./So. Miramar, Fla. (Miramar HS/Virginia Union) 64 Demetris Harris OL 6-3 318 So/RFr. Jacksonville, Fla. (Robert E. Lee HS) 65 Mart Nelson OL 6-4 292 Sr./Jr. Cape Coral, Fla. (North Ft. Myers HS) 66 Matt Nelson OL 6-2 278 Jr./So. Ocala, Fla. (Trinity Catholic HS) 67 Hal Roberson OL 6-1 305 Sr./Jr. Sarasota, Fla. (North Ft. Myers HS) 70 Sebastian Sainterling OL 6-2 356 Fr./Fr. Hollywood, Fla. (Chaminade-Madonna HS) 71 Jeremiah Stafford OL 6-4 320 So./RFr. Citra, Fla. (North Marion HS) 72 Ethan Watson OL 6-6 296 Fr./Fr. Hollywood, Fla. (Chaminade-Madonna HS) 73 Donovan Jennings OL 6-5 322 Fr./Fr. Tampa, Fla. (Catholic HS) 74 Brad Cecil OL 6-5 322 Fr./Fr.		Andrew Mims					
64 Demetris Harris OL 6-3 318 So/RFr. Jacksonville, Fla. (Robert E. Lee HS) 65 Marlon Gonzalez OL 6-4 292 Sr/Jr. Cape Coral, Fla. (North Ft. Myers HS) 66 Matt Nelson OL 6-2 278 Jr/So. Ocala, Fla. (Trinity Catholic HS) 67 Hal Roberson OL 6-1 305 Sr/Jr. Sarasota, Fla. (Riverview HS) 70 Sebastian Sainterling OL 6-2 356 Fr/Fr. Hollywood, Fla. (Chaminade-Madonna HS) 71 Jeremish Stafford OL 6-4 320 So/RFr. Citra, Fla. (North Marion HS) 72 Ethan Watson OL 6-6 296 Fr/Fr. Pensacola, Fla. (Catholic HS) 73 Donovan Jennings OL 6-6 296 Fr/Fr. Tampa, Fla. (Gaither HS) 74 Brad Cecil OL 6-4 321 So/RFr. Tampa, Fla. (Bartram Trail HS) 75 Jean Marcellus OL 6-4 321 So/RFr. Tampa, Fla. (Seit							
65 Marlon Gonzalez OL 6-4 292 Sr./Jr. Cape Coral, Fla. (North Ft. Myers HS) 66 Matt Nelson OL 6-2 278 Jr./So. Ocala, Fla. (Trinity Catholic HS) 67 Hal Roberson OL 6-1 305 Sr./Jr. Sarasota, Fla. (Riverview HS) 70 Sebastian Sainterling OL 6-2 356 Fr./Fr. Hollywood, Fla. (Chaminade-Madonna HS) 71 Jeremiah Stafford OL 6-4 320 So./RFr. Citra, Fla. (North Marion HS) 72 Ethan Watson OL 6-6 296 Fr./Fr. Pensacola, Fla. (Catholic HS) 73 Donovan Jennings OL 6-5 322 Fr./Fr. Tampa, Fla. (Gaither HS) 74 Brad Cecil OL 6-4 390 Fr./Fr. Jacksonville, Fla. (Bartram Trail HS) 75 Jean Marcellus OL 6-4 321 So./RFr. Tampa, Fla. (Welferson HS) 76 Jarrett Hopple OL 6-7 305 Jr/So. Suffolk, Va. (N							
66 Matt Nelson OL 6-2 278 Jr./So. Ocala, Fla. (Trinity Catholic HS) 67 Hal Roberson OL 6-1 305 Sr./Jr. Sarasota, Fla. (Riverview HS) 70 Sebastian Sainterling OL 6-2 356 Fr./Fr. Hollywood, Fla. (Chaminade-Madonna HS) 71 Jeremiah Stafford OL 6-4 320 So./RFr. Citra, Fla. (North Marion HS) 72 Ethan Watson OL 6-6 296 Fr./Fr. Pensacola, Fla. (Catholic HS) 73 Donovan Jennings OL 6-5 322 Fr./Fr. Tampa, Fla. (Battram Trail HS) 74 Brad Cecil OL 6-4 290 Fr./Fr. Jacksonville, Fla. (Beatram Trail HS) 75 Jean Marcellus OL 6-4 321 So./RFr. Tampa, Fla. (Jefferson HS) 76 Jarrett Hopple OL 6-7 305 Jr./So. Suffolk, Va. (Nansemond River HS/Virginia Tech) 78 William Atterbury OL 6-4 305 Sr./Jr.			OL	6-3			Jacksonville, Fla. (Robert E. Lee HS)
67 Hal Roberson OL 6-1 305 Sr/Jr. Sarasota, Fla. (Riverview HS) 70 Sebastian Sainterling OL 6-2 356 Fr/Fr. Hollywood, Fla. (Chaminade-Madonna HS) 71 Jeremiah Stafford OL 6-4 320 So/RFr. Citra, Fla. (North Marion HS) 72 Ethan Watson OL 6-6 296 Fr/Fr. Pensacola, Fla. (Caltholic HS) 73 Donovan Jennings OL 6-5 322 Fr/Fr. Tampa, Fla. (Gaither HS) 74 Brad Cecil OL 6-4 290 Fr/Fr. Jacksonville, Fla. (Bartram Trail HS) 75 Jean Marcellus OL 6-4 321 So/RFr. Tampa, Fla. (Bartram Trail HS) 76 Jarrett Hopple OL 6-7 305 Jr/So. Suffolk, Va. (Nansemond River HS/Virginia Tech) 75 Marcus Norman OL 6-6 301 Sr/Jr. Sebastian, Fla. (Clearwater Central Catholic HS) 79 John Waller OL 6-4 342 Fr/Fr.		Marlon Gonzalez					Cape Coral, Fla. (North Ft. Myers HS)
70 Sebastian Sainterling OL 6-2 356 Fr/Fr. Hollywood, Fla. (Chaminade-Madonna HS) 71 Jeremiah Stafford OL 6-4 320 So/RFr. Citra, Fla. (North Marion HS) 72 Ethan Watson OL 6-6 296 Fr/Fr. Pensacola, Fla. (Catholic HS) 73 Donovan Jennings OL 6-5 322 Fr/Fr. Tampa, Fla. (Gaither HS) 74 Brad Cecil OL 6-4 290 Fr/Fr. Jacksonville, Fla. (Bartram Trail HS) 75 Jean Marcellus OL 6-4 321 So/RFr. Tampa, Fla. (Jefferson HS) 76 Jarrett Hopple OL 6-7 305 Jr/So. Suffolk, Va. (Nansemond River HS/Virginia Tech) 77 Marcus Norman OL 6-6 301 Sr/Jr. Sebastian, Fla. (Gebastian River HS) 78 William Atterbury OL 6-4 305 Sr/Jr. Clearwater, Fla. (Clearwater Central Catholic HS) 79 John Waller OL 6-4 342 Fr/Fr.		Matt Nelson					Ocala, Fla. (Trinity Catholic HS)
71 Jeremiah Stafford OL 6-4 320 So/RFr. Citra, Fla. (North Marion HS) 72 Ethan Watson OL 6-6 296 Fr//Fr. Pensacola, Fla. (Catholic HS) 73 Donovan Jennings OL 6-5 322 Fr//Fr. Tampa. Fla. (Gaither HS) 74 Brad Cecil OL 6-4 290 Fr//Fr. Jacksonville, Fla. (Bartram Trail HS) 75 Jean Marcellus OL 6-4 321 So/RFr. Tampa, Fla. (Jefferson HS) 76 Jarrett Hopple OL 6-7 305 Jr./So. Suffolk, Va. (Nansemond River HS/Virginia Tech) 77 Marcus Norman OL 6-6 301 Sr./Jr. Sebastian, Fla. (Geavater, Fla. (Clearwater Central Catholic HS) 79 John Waller OL 6-4 305 Sr./Jr. St. Petersburg, Fla. (Admiral Farragut Acad.) 80 Terrence Horne, Jr. WR 5-7 176 Fr./Fr. St. Petersburg, Fla. (Admiral Farragut HS) 82 Zion Roland WR 5-11 196 </td <td></td> <td></td> <td></td> <td></td> <td></td> <td></td> <td></td>							
72 Ethan Watson OL 6-6 296 Fr./Fr. Pensacola, Fla. (Catholic HS) 73 Donovan Jennings OL 6-5 322 Fr./Fr. Tampa. Fla. (Gaither HS) 74 Brad Cecil OL 6-4 290 Fr./Fr. Jacksonville, Fla. (Bartram Trail HS) 75 Jean Marcellus OL 6-4 321 So./RFr. Tampa, Fla. (Jefferson HS) 76 Jarrett Hopple OL 6-7 305 Jr./So. Suffolk, Va. (Nansemond River HS/Virginia Tech) 77 Marcus Norman OL 6-6 301 Sr./Jr. Sebastian, Fla. (Sebastian River HS) 78 William Atterbury OL 6-4 305 Sr./Jr. Clearwater, Fla. (Clearwater Central Catholic HS) 79 John Waller OL 6-4 342 Fr./Fr. St. Petersburg, Fla. (Admiral Farragut Acad.) 80 Terrence Horne, Jr. WR 5-7 176 Fr./Fr. St. Petersburg, Fla. (Admiral Farragut Acad.) 80 Ternence Horne, Jr. WR 5-7 17							
73 Donovan Jennings OL 6-5 322 Fr./Fr. Tampa. Fla. (Gaither HS) 74 Brad Cecil OL 6-4 290 Fr./Fr. Jacksonville, Fla. (Bartram Trail HS) 75 Jean Marcellus OL 6-4 321 So./RFr. Tampa, Fla. (Jefferson HS) 76 Jarrett Hopple OL 6-7 305 Jr./So. Suffolk, Va. (Nansemond River HS/Virginia Tech) 77 Marcus Norman OL 6-6 301 Sr./Jr. Sebastian, Fla. (Sebastian River HS) 78 William Atterbury OL 6-4 305 Sr./Jr. Clearwater, Fla. (Clearwater Central Catholic HS) 79 John Waller OL 6-4 342 Fr./Fr. St. Petersburg, Fla. (Admiral Farragut Acad.) 80 Terrence Horne, Jr. WR 5-7 176 Fr./Fr. St. Petersburg, Fla. (Admiral Farragut Acad.) 80 Terrence Horne, Jr. WR 5-7 176 Fr./Fr. St. Petersburg, Fla. (Admiral Farragut Acad.) 80 Terrence Horne, Jr. WR							Citra, Fla. (North Marion HS)
74 Brad Cecil OL 6-4 290 Fr./Fr. Jacksonville, Fla. (Bartram Trail HS) 75 Jean Marcellus OL 6-4 321 So./RFr. Tampa, Fla. (Jefferson HS) 76 Jarrett Hopple OL 6-7 305 Jr./So. Suffolk, Va. (Nansemond River HS/Virginia Tech) 77 Marcus Norman OL 6-6 301 Sr./Jr. Sebastian, Fla. (Sebastian River HS) 78 William Atterbury OL 6-4 305 Sr./Jr. Clearwater, Fla. (Clearwater Central Catholic HS) 79 John Waller OL 6-4 342 Fr./Fr. St. Petersburg, Fla. (Admiral Farragut Acad.) 80 Terrence Horne, Jr. WR 5-7 176 Fr./Fr. St. Petersburg, Fla. (Admiral Farragut HS) 82 Zion Roland WR 5-11 196 Fr./Fr. St. Petersburg, Fla. (Admiral Farragut HS) 83 Johnathan Fritz WR 6-2 198 Fr./Fr. St. Petersburg, Fla. (Admiral Farragut HS) 84 Randall St. Felix WR <t< td=""><td></td><td></td><td>OL</td><td></td><td></td><td></td><td></td></t<>			OL				
75 Jean Marcellus OL 6-4 321 So./RFr. Tampa, Fla. (Jefferson HS) 76 Jarrett Hopple OL 6-7 305 Jr./So. Suffolk, Va. (Nansemond River HS/Virginia Tech) 77 Marcus Norman OL 6-6 301 Sr./Jr. Sebastian, Fla. (Sebastian River HS) 78 William Atterbury OL 6-4 305 Sr./Jr. Clearwater, Fla. (Clearwater Central Catholic HS) 79 John Waller OL 6-4 342 Fr./Fr. St. Petersburg, Fla. (Admiral Farragut Acad.) 80 Terrence Horne, Jr. WR 5-7 176 Fr./Fr. St. Petersburg, Fla. (Admiral Farragut Acad.) 80 Terrence Horne, Jr. WR 5-71 196 Fr./Fr. St. Petersburg, Fla. (Admiral Farragut Acad.) 80 Terrence Horne, Jr. WR 5-71 196 Fr./Fr. St. Petersburg, Fla. (Admiral Farragut Acad.) 80 Terrence Horne, Jr. WR 5-21 198 Fr./Fr. St. Cloud, Fla. Miramar, Fla. (Miramar Fla. Wiramar, Fla. (Miramar Fla.							
76 Jarrett Hopple OL 6-7 305 Jr./So. Suffolk, Va. (Nansemond River HS/Virginia Tech) 77 Marcus Norman OL 6-6 301 Sr./Jr. Sebastian, Fla. (Sebastian, Fla. (Sebastian, Fla. (Sebastian, Fla. (Glearwater Central Catholic HS) 78 William Atterbury OL 6-4 305 Sr./Jr. Clearwater, Fla. (Clearwater Central Catholic HS) 79 John Waller OL 6-4 342 Fr./Fr. St. Petersburg, Fla. (Admiral Farragut Acad.) 80 Terrence Horne, Jr. WR 5-7 176 Fr./Fr. St. Petersburg, Fla. (Admiral Farragut Acad.) 81 Zion Roland WR 5-11 196 Fr./Fr. St. Petersburg, Fla. (Admiral Farragut Acad.) 83 Johnathan Fritz WR 6-2 198 Fr./Fr. St. Petersburg, Fla. (Admiral Farragut Acad.) 84 Randall St. Felix WR 6-2 198 Fr./Fr. St. Cloud, Fla. (St. Cloud HS) 85 Jacob Mathis TE 6-4 246 Jr./So. Tampa, Fla. (Brrkley Prep/Ole Miss)							
77 Marcus Norman OL 6-6 301 Sr./Jr. Sebastian, Fla. (Sebastian River HS) 78 William Atterbury OL 6-4 305 Sr./Jr. Clearwater, Fla. (Clearwater Central Catholic HS) 79 John Waller OL 6-4 342 Fr./Fr. St. Petersburg, Fla. (Admiral Farragut Acad.) 80 Terrence Horne, Jr. WR 5-7 176 Fr./Fr. St. Petersburg, Fla. (Admiral Farragut Acad.) 82 Zion Roland WR 5-11 196 Fr./Fr. St. Petersburg, Fla. (Admiral Farragut Acad.) 83 Johnathan Fritz WR 6-2 198 Fr./Fr. St. Petersburg, Fla. (Admiral Farragut Acad.) 84 Randall St. Felix WR 6-2 198 Fr./Fr. St. Petersburg, Fla. (Admiral Farragut Acad.) 85 Jacob Mathis TE 6-4 198 Fr./Fr. St. Petersburg, Fla. (Admiral Farragut Acad.) 85 Jacob Mathis TE 6-4 246 Jr./Fo. Jr./Fo. Nor/Fo. Nor/Homiral Mathis 86							
78 William Atterbury OL 6-4 305 Sr./Jr. Clearwater, Fla. (Clearwater Central Catholic HS) 79 John Waller OL 6-4 342 Fr./Fr. St. Petersburg, Fla. (Admiral Farragut Acad.) 80 Terrence Horne, Jr. WR 5-7 176 Fr./Fr. St. Petersburg, Fla. (Admiral Farragut HS) 82 Zion Roland WR 5-11 196 Fr./Fr. St. Petersburg, Fla. (Admiral Farragut HS) 83 Johnathan Fritz WR 6-2 198 Fr./Fr. St. Cloud, Fla. (St. Cloud HS) 84 Randall St. Felix WR 6-2 205 So./RFr. Miami, Fla. (Dr. Michael M. Krop HS) 85 Jacob Mathis TE 6-4 246 Jr./So. Tampa, Fla. (Berkley Prep/Ole Miss) 86 Stanley Clerveaux WR 6-3 224 Gr./Jr. North Miami, Fla. (North Miami HS) 87 Frederick Lloyd, Jr. TE 6-5 235 So./RFr. Tifton, Ga. (Tift County HS) 88 Chris Carter TE 6-4							
79 John Waller OL 6-4 342 Fr/Fr. St. Petersburg, Fla. (Admiral Farragut Acad.) 80 Terrence Horne, Jr. WR 5-7 176 Fr/Fr. Miramar, Fla. (Miramar HS) 82 Zion Roland WR 5-11 196 Fr/Fr. St. Petersburg, Fla. (Admiral Farragut HS) 83 Johnathan Fritz WR 6-2 198 Fr/Fr. St. Cloud, Fla. (St. Cloud HS) 84 Randall St. Felix WR 6-2 205 So./RFr. Miami, Fla. (Dr. Michael M. Krop HS) 85 Jacob Mathis TE 6-4 246 Jr./So. Tampa, Fla. (Berkley Prep/Ole Miss) 86 Stanley Clerveaux WR 6-3 224 Gr./Jr. North Miami, Fla. (North Miami HS) 87 Frederick Lloyd, Jr. TE 6-5 235 So./RFr. Tifton, Ga. (Tift County HS) 88 Chris Carter TE 6-4 251 Fr./Fr. Homestead, Fla. (South Dade HS) 89 Mitchell Wilcox TE 6-5 245 Sr./Jr. <td></td> <td></td> <td></td> <td></td> <td></td> <td></td> <td></td>							
80 Terrence Horne, Jr. WR 5-7 176 Fr./Fr. Miramar, Fla. (Miramar HS) 82 Zion Roland WR 5-11 196 Fr./Fr. St. Petersburg, Fla. (Admiral Farragut HS) 83 Johnathan Fritz WR 6-2 198 Fr./Fr. St. Cloud, Fla. (St. Cloud HS) 84 Randall St. Felix WR 6-2 205 So./RFr. Miami, Fla. (Dr. Michael M. Krop HS) 85 Jacob Mathis TE 6-4 246 Jr./So. Tampa, Fla. (Berkley Prep/Ole Miss) 86 Stanley Clerveaux WR 6-3 224 Gr./Jr. North Miami, Fla. (North Miami HS) 87 Frederick Lloyd, Jr. TE 6-5 235 So./RFr. Tifton, Ga. (Tift County HS) 88 Chris Carter TE 6-4 251 Fr./Fr. Homestead, Fla. (South Dade HS) 89 Mitchell Wilcox TE 6-5 245 Sr./Jr. Tarpon Springs, Fla. (Tarpon Springs HS) 90 Kevin Kegler DT 6-2 284 So./So. <td></td> <td></td> <td></td> <td></td> <td></td> <td></td> <td></td>							
82Zion RolandWR5-11196Fr./Fr.St. Petersburg, Fla. (Admiral Farragut HS)83Johnathan FritzWR6-2198Fr./Fr.St. Cloud, Fla. (St. Cloud HS)84Randall St. FelixWR6-2205So./RFr.Miami, Fla. (Dr. Michael M. Krop HS)85Jacob MathisTE6-4246Jr./So.Tampa, Fla. (Berkley Prep/Ole Miss)86Stanley ClerveauxWR6-3224Gr./Jr.North Miami, Fla. (North Miami HS)87Frederick Lloyd, Jr.TE6-5235So./RFr.Tifton, Ga. (Tift County HS)88Chris CarterTE6-4251Fr./Fr.Homestead, Fla. (South Dade HS)89Mitchell WilcoxTE6-5245Sr./Jr.Tarpon Springs, Fla. (Tarpon Springs HS)90Kevin KeglerDT6-2284So./So.Madison, Fla. (Madison County HS)91Rashawn YatesDE6-3266Fr./Fr.Port St. Lucie, Fla. (Treasure Coast HS)92Marquies PriceDE6-6257Sr./Jr.Fort Valley, Ga. (Peach County HS/Duke)93Tyrone BarberDT6-3260Fr./Fr.Venice, Fla. (St. Thomas Aquinas HS/Duke)95Brandon BoyceDT6-0257Sr./Jr.Fort Lauderdale, Fla. (St. Thomas Aquinas HS/Duke)96Kelvin PinkneyDT6-3288So./So.Sarasota, Fla. (Booker HS)97Armon WilliamsDT6-3285Fr./Fr. </td <td></td> <td></td> <td></td> <td></td> <td></td> <td></td> <td></td>							
83Johnathan FritzWR6-2198Fr./Fr.St. Cloud, Fla. (St. Cloud HS)84Randall St. FelixWR6-2205So./RFr.Miami, Fla. (Dr. Michael M. Krop HS)85Jacob MathisTE6-4246Jr./So.Tampa, Fla. (Berkley Prep/Ole Miss)86Stanley ClerveauxWR6-3224Gr./Jr.North Miami, Fla. (North Miami HS)87Frederick Lloyd, Jr.TE6-5235So./RFr.Tifton, Ga. (Tift County HS)88Chris CarterTE6-4251Fr./Fr.Homestead, Fla. (South Dade HS)89Mitchell WilcoxTE6-5245Sr./Jr.Tarpon Springs, Fla. (Tarpon Springs HS)90Kevin KeglerDT6-2284So./So.Madison, Fla. (Madison County HS)91Rashawn YatesDE6-3266Fr./Fr.Port St. Lucie, Fla. (Treasure Coast HS)92Marquies PriceDE6-6257Sr./Jr.Fort Valley, Ga. (Peach County HS/Duke)93Tyrone BarberDT6-3260Fr./Fr.Venice, Fla. (Venice HS)94Kirk LivingstoneDE6-4263Sr./Jr.Fort Lauderdale, Fla. (St. Thomas Aquinas HS/Duke)95Brandon BoyceDT6-3288So./So.Sarasota, Fla. (Booker HS)97Armon WilliamsDT6-3285Fr./Fr.Snellville, Ga. (South Gwinnett HS)							
84Randall St. FelixWR6-2205So./RFr.Miami, Fla. (Dr. Michael M. Krop HS)85Jacob MathisTE6-4246Jr./So.Tampa, Fla. (Berkley Prep/Ole Miss)86Stanley ClerveauxWR6-3224Gr./Jr.North Miami, Fla. (North Miami, Fla. (St. Tapon Springs, Fla. (St. Tapon Springs, Fla. (St. Thomas Aquinas HS))80Kevin KeglerDT6-3266Fr./Fr.Fort Lauderdale, Fla. (St. Thomas Aquinas HS/Duke)91Rashawn YatesDE6-4263Sr./Jr.Fort Lauderdale, Fla. (St. Thomas Aquinas HS/Duke)93Tyrone BarberDT6-3288So./So.Sarasota, Fla. (Booker HS)94Kirk LivingstoneDT6-3288So./So.Sarasota, Fla. (Booker HS)95Brandon BoyceDT6-3285Fr./Fr.Snellville, Ga. (South Gwinnett HS)							
85Jacob MathisTE6-4246Jr./So.Tampa, Fla. (Berkley Prep/Ole Miss)86Stanley ClerveauxWR6-3224Gr./Jr.North Miami, Fla. (North Miami, Fla. (North Miami HS)87Frederick Lloyd, Jr.TE6-5235So./RFr.Tifton, Ga. (Tift County HS)88Chris CarterTE6-4251Fr./Fr.Homestead, Fla. (South Dade HS)89Mitchell WilcoxTE6-5245Sr./Jr.Tarpon Springs, Fla. (Tarpon Springs HS)90Kevin KeglerDT6-2284So./So.Madison, Fla. (Madison County HS)91Rashawn YatesDE6-3266Fr./Fr.Port St. Lucie, Fla. (Treasure Coast HS)92Marquies PriceDE6-6257Sr./Jr.Fort Valley, Ga. (Peach County HS/Duke)93Tyrone BarberDT6-3260Fr./Fr.Venice, Fla. (Venice HS)94Kirk LivingstoneDE6-4263Sr./Jr.Fort Lauderdale, Fla. (St. Thomas Aquinas HS/Duke)95Brandon BoyceDT6-3288So./So.Sarasota, Fla. (Booker HS)97Armon WilliamsDT6-3285Fr./Fr.Snellville, Ga. (South Gwinnett HS)							
86Stanley ClerveauxWR6-3224Gr./Jr.North Miami, Fla. (North Miami, Fla. (North Miami, HS)87Frederick Lloyd, Jr.TE6-5235So./RFr.Tifton, Ga. (Tift County HS)88Chris CarterTE6-4251Fr./Fr.Homestead, Fla. (South Dade HS)89Mitchell WilcoxTE6-5245Sr./Jr.Tarpon Springs, Fla. (Tarpon Springs HS)90Kevin KeglerDT6-2284So./So.Madison, Fla. (Madison County HS)91Rashawn YatesDE6-3266Fr./Fr.Port St. Lucie, Fla. (Treasure Coast HS)92Marquies PriceDE6-6257Sr./Jr.Fort Valley, Ga. (Peach County HS/Duke)93Tyrone BarberDT6-3260Fr./Fr.Venice, Fla. (Venice HS)94Kirk LivingstoneDE6-4263Sr./Jr.Fort Lauderdale, Fla. (St. Thomas Aquinas HS/Duke)95Brandon BoyceDT6-0257Sr./Jr.Fort Lauderdale, Fla. (St. Thomas Aquinas HS/Duke)96Kelvin PinkneyDT6-3288So./So.Sarasota, Fla. (Booker HS)97Armon WilliamsDT6-3285Fr./Fr.Snellville, Ga. (South Gwinnett HS)							
87Frederick Lloyd, Jr.TE6-5235So./RFr.Tifton, Ga. (Tift County HS)88Chris CarterTE6-4251Fr./Fr.Homestead, Fla. (South Dade HS)89Mitchell WilcoxTE6-5245Sr./Jr.Tarpon Springs, Fla. (Tarpon Springs HS)90Kevin KeglerDT6-2284So./So.Madison, Fla. (Madison County HS)91Rashawn YatesDE6-3266Fr./Fr.Port St. Lucie, Fla. (Treasure Coast HS)92Marquies PriceDE6-6257Sr./Jr.Fort Valley, Ga. (Peach County HS/Duke)93Tyrone BarberDT6-3260Fr./Fr.Venice, Fla. (Venice HS)94Kirk LivingstoneDE6-4263Sr./Jr.Fort Lauderdale, Fla. (Stranahan HS)95Brandon BoyceDT6-0257Sr./Jr.Fort Lauderdale, Fla. (St. Thomas Aquinas HS/Duke)96Kelvin PinkneyDT6-3288So./So.Sarasota, Fla. (Booker HS)97Armon WilliamsDT6-3285Fr./Fr.Snellville, Ga. (South Gwinnett HS)							
88Chris CarterTE6-4251Fr./Fr.Homestead, Fla. (South Dade HS)89Mitchell WilcoxTE6-5245Sr./Jr.Tarpon Springs, Fla. (Tarpon Springs HS)90Kevin KeglerDT6-2284So./So.Madison, Fla. (Madison County HS)91Rashawn YatesDE6-3266Fr./Fr.Port St. Lucie, Fla. (Treasure Coast HS)92Marquies PriceDE6-6257Sr./Jr.Fort Valley, Ga. (Peach County HS/Duke)93Tyrone BarberDT6-3260Fr./Fr.Venice, Fla. (Venice HS)94Kirk LivingstoneDE6-4263Sr./Jr.Fort Lauderdale, Fla. (Stranahan HS)95Brandon BoyceDT6-0257Sr./Jr.Fort Lauderdale, Fla. (St. Thomas Aquinas HS/Duke)96Kelvin PinkneyDT6-3288So./So.Sarasota, Fla. (Booker HS)97Armon WilliamsDT6-3285Fr./Fr.Snellville, Ga. (South Gwinnett HS)							
89Mitchell WilcoxTE6-5245Sr./Jr.Tarpon Springs, Fla. (Tarpon Springs HS)90Kevin KeglerDT6-2284So./So.Madison, Fla. (Madison County HS)91Rashawn YatesDE6-3266Fr./Fr.Port St. Lucie, Fla. (Treasure Coast HS)92Marquies PriceDE6-6257Sr./Jr.Fort Valley, Ga. (Peach County HS/Duke)93Tyrone BarberDT6-3260Fr./Fr.Venice, Fla. (Venice HS)94Kirk LivingstoneDE6-4263Sr./Jr.Fort Lauderdale, Fla. (Stranahan HS)95Brandon BoyceDT6-0257Sr./Jr.Fort Lauderdale, Fla. (St. Thomas Aquinas HS/Duke)96Kelvin PinkneyDT6-3288So./So.Sarasota, Fla. (Booker HS)97Armon WilliamsDT6-3285Fr./Fr.Snellville, Ga. (South Gwinnett HS)		Frederick Lloyd, Jr.				So./RFr.	
90Kevin KeglerDT6-2284So./So.Madison, Fla. (Madison County HS)91Rashawn YatesDE6-3266Fr./Fr.Port St. Lucie, Fla. (Treasure Coast HS)92Marquies PriceDE6-6257Sr./Jr.Fort Valley, Ga. (Peach County HS/Duke)93Tyrone BarberDT6-3260Fr./Fr.Venice, Fla. (Venice HS)94Kirk LivingstoneDE6-4263Sr./Jr.Fort Lauderdale, Fla. (Stranahan HS)95Brandon BoyceDT6-0257Sr./Jr.Fort Lauderdale, Fla. (St. Thomas Aquinas HS/Duke)96Kelvin PinkneyDT6-3288So./So.Sarasota, Fla. (Booker HS)97Armon WilliamsDT6-3285Fr./Fr.Snellville, Ga. (South Gwinnett HS)							
91Rashawn YatesDE6-3266Fr./Fr.Port St. Lucie, Fla. (Treasure Coast HS)92Marquies PriceDE6-6257Sr./Jr.Fort Valley, Ga. (Peach County HS/Duke)93Tyrone BarberDT6-3260Fr./Fr.Venice, Fla. (Venice HS)94Kirk LivingstoneDE6-4263Sr./Jr.Fort Lauderdale, Fla. (Stranahan HS)95Brandon BoyceDT6-0257Sr./Jr.Fort Lauderdale, Fla. (St. Thomas Aquinas HS/Duke)96Kelvin PinkneyDT6-3288So./So.Sarasota, Fla. (Booker HS)97Armon WilliamsDT6-3285Fr./Fr.Snellville, Ga. (South Gwinnett HS)							
92Marquies PriceDE6-6257Sr./Jr.Fort Valley, Ga. (Peach County HS/Duke)93Tyrone BarberDT6-3260Fr./Fr.Venice, Fla. (Venice HS)94Kirk LivingstoneDE6-4263Sr./Jr.Fort Lauderdale, Fla. (Stranahan HS)95Brandon BoyceDT6-0257Sr./Jr.Fort Lauderdale, Fla. (St. Thomas Aquinas HS/Duke)96Kelvin PinkneyDT6-3288So./So.Sarasota, Fla. (Booker HS)97Armon WilliamsDT6-3285Fr./Fr.Snellville, Ga. (South Gwinnett HS)							
93Tyrone BarberDT6-3260Fr./Fr.Venice, Fla. (Venice HS)94Kirk LivingstoneDE6-4263Sr./Jr.Fort Lauderdale, Fla. (Stranahan HS)95Brandon BoyceDT6-0257Sr./Jr.Fort Lauderdale, Fla. (St. Thomas Aquinas HS/Duke)96Kelvin PinkneyDT6-3288So./So.Sarasota, Fla. (Booker HS)97Armon WilliamsDT6-3285Fr./Fr.Snellville, Ga. (South Gwinnett HS)					266		
94Kirk LivingstoneDE6-4263Sr./Jr.Fort Lauderdale, Fla. (Stranahan HS)95Brandon BoyceDT6-0257Sr./Jr.Fort Lauderdale, Fla. (St. Thomas Aquinas HS/Duke)96Kelvin PinkneyDT6-3288So./So.Sarasota, Fla. (Booker HS)97Armon WilliamsDT6-3285Fr./Fr.Snellville, Ga. (South Gwinnett HS)							
95Brandon BoyceDT6-0257Sr./Jr.Fort Lauderdale, Fla. (St. Thomas Aquinas HS/Duke)96Kelvin PinkneyDT6-3288So./So.Sarasota, Fla. (Booker HS)97Armon WilliamsDT6-3285Fr./Fr.Snellville, Ga. (South Gwinnett HS)		Tyrone Barber				Fr./Fr.	
96Kelvin PinkneyDT6-3288So./So.Sarasota, Fla. (Booker HS)97Armon WilliamsDT6-3285Fr./Fr.Snellville, Ga. (South Gwinnett HS)							
97 Armon Williams DT 6-3 285 Fr./Fr. Snellville, Ga. (South Gwinnett HS)		y					
$^{\prime}$							
99 Kevin Bronson DT 6-4 282 Sr./Sr. Delray Beach, Fla. (Village Academy HS)							
	99	Kevin Bronson	DT	6-4	282	Sr./Sr.	Delray Beach, Fla. (Village Academy HS)

ALPHABETICAL

Name	No.
Jacob Mathis, TE	85
Eric Mayes, OL	55
LaDarion McBride, WR	25
Tyre McCants, WR	8
Jordan McCloud, QB	12
Eddie McDoom, WR	13
Khalid McGee, LB	2
Bryce Miller, WR	27
Andrew Mims, LB	59
Matt Nelson, OL	66
Brock Nichols, DB	28
Marcus Norman, OL	77
Brian Norris, RB	29
	10
Chris Oladokun, QB	15
Jernard Phillips, WR	96
Kelvin Pinkney, DL	12
Andre Polk, Jr., LB Marquies Price, DL	92
Cran Dagwag DE	4
Greg Reaves, DE	
Hal Roberson, OL	67
Nick Roberts, DB	24
Zion Roland, WR	82
Sebastian Sainterling, OL	70
Darnell Salomon, WR	20
Bentlee Sanders, DB	
Trevon Sands, RB	28
Nico Sawtelle, LB	54
Trent Schneider, P	39 33
Odunayo Seriki, Jr., WR	39
Trent Shaw, LB Riley Sheehan, TE	40
	21
Dave Small, RB	84
Randall St. Felix, WR Jeremiah Stafford, OL	71
Jerenian Stanora, DE	
Jabreel Stephens, DE Jake Stone, PK	35 37
Davion Sutton, RB	36
Donelle Thomas, DB	32
Jaymon Thomas, DB	18
	17
Kyle Trina, WR	42
Jake Vivonetto, PK John Waller, OL	79
Ethan Watson, OL	72
Coby Weiss, PK	24
Michael Wiggs, OL	52
Mitchell Wilcox, TE	89
Mazzi Wilkins, DB	23 97
Armon Williams, DL Rashawn Yates, DL	91
Tabliawii Tales, DL	J 1

GAME 2 • GEORGIA TECH 2018 USF GAME NOTES

2018 USF FOOTBALL DEPTH CHART (Starters from Week 1)

USF OFFENSE

		OSL OLLENSE			
POS	#	Name	Ht.	Wt.	CI.
WR	86	Stanley Clerveaux	6-3	224	Jr.
	3	Darnell Salomon	6-3	215	Jr.
TE	89	Mitchell Wilcox (BA)	6-4	245	Jr.
	87	Frederick Lloyd, Jr.	6-5	235	RFr.
	85	Jacob Mathis (BA)	6-4	246	So.
RT	77	Marcus Norman	6-6	301	Jr.
	72	Ethan Watson	6-6	296	Fr.
RG	78	William Atterbury (BA)	6-4	306	Jr.
	70	Sebastian Sainterling	6-2	356	Fr.
C	52	Michael Wiggs (BA)	6-3	298	So.
	74	Brad Cecil	6-4	290	Fr.
LG	64	Demetris Harris	6-3	318	RFr.
	67	Hal Roberson (BA)	6-1	316	So.
LT	55	Eric Mayes (BA)	6-4	295	Sr.
	73	Donovan Jennings (BA)	6-5	322	Fr.
QB	11	Blake Barnett	6-5	217	Jr.
	7	Brett Kean	6-1	221	Jr.
OR	10	Chris Oladokun (BA)	6-2	197	So.
НВ	28	Trevon Sands	5-11	211	Jr.
	31	Elijah Mack	6-0	214	So.
	2	Jordan Cronkrite	5-11	207	Jr.
	22	Duran Bell, Jr. (BA)	5-10	174	RFr.
SLOT	8	Tyre McCants	5-11	240	Sr.
	6	Ryeshene Bronson	6-3	205	Sr.
	15	Jernard Phillips	5-10	167	So.
WR	84	Randall St. Felix	6-2	205	RFr.
	18	DeVontres Dukes (BA)	6-4	201	So.

USF SPECIALISTS

POS	#	Name	Ht.	Wt.	CI.
P	39	Trent Schneider	6-0	197	So.
PK	42	Jake Vivonetto	5-8	190	Sr.
	37	Jake Stone	6-1	170	Jr.
H	17	Kyle Trina (BA)	5-10	199	RFr.
LS	49	lan Deneen	5-10	225	Fr.
	48	Andrew Beardall	5-8	206	Fr.
KO	39	Trent Schneider	6-0	197	So.
KR	8	Tyre McCants	5-11	240	Sr.
	6	Deangelo Antoine	5-10	188	Jr.
	20	Johnny Ford	5-5	168	Fr.
	80	Terrence Horne, Jr.	5-7	176	Fr.
	22	Duran Bell, Jr. (BA)	5-10	174	RFr.
PR	8	Tyre McCants	5-11	240	Sr.
	6	Deangelo Antoine	5-10	188	Jr.
	20	Johnny Ford	5-5	168	Fr.

USF DEFENSE

		OSI DEI ENSE			
<u> POS</u>	#	Name	Ht.	Wt.	<u>CI.</u>
DE	4	Greg Reaves (BA)	6-2	248	Jr.
	55	Josh Black (BA)	6-2	252	Sr.
DT	90	Kevin Kegler	6-2	284	So.
	96	Kelvin Pinkney (BA)	6-3	288	So.
	51	Stacy Kirby, Jr.	6-3	255	Fr.
DT	99	Kevin Bronson	6-4	282	Sr.
	93	Tyrone Barber	6-3	260	Fr.
	91	Rashawn Yates	6-3	266	Fr.
DE	94	Kirk Livingstone	6-4	263	Jr.
	15	Vincent Jackson (BA)	6-3	250	Sr.
	56	Juwuan Brown (BA)	6-2	261	Sr.
MLB	54	Nico Sawtelle	6-2	226	Jr.
	34	Keirston Johnson	6-0	212	So.
	44	Tony Grier, Jr.	6-1	210	Fr.
WLB	2	Khalid McGee	5-10	213	Sr.
	11	Dwayne Boyles, Jr.	6-3	210	Fr.
	30	Jeffery Farrar	5-11	218	Sr.
СВ	7	Mike Hampton (BA)	6-1	168	So.
	1	Chris Barr	5-10	169	Sr.
NICKEL	19	Ronnie Hoggins, Jr.	5-8	177	Sr.
	14	Vincent Davis	5-11	178	Fr.
SS	20	Bentlee Sanders (BA)	5-9	175	RFr.
	22	Mekhi LaPointe (BA)	6-2	190	RFr.
	26	Keyon Helton	6-0	190	Fr.
FS	18	Jaymon Thomas	6-3	195	Sr.
	6	Deangelo Antoine	5-10	188	Jr.
CB	23	Mazzi Wilkins (BA)	6-0	181	Sr.
	24	Nick Roberts	5-11	183	RFr.
	25	Eugene Bowman	6-0	169	Fr.
	(BA)	= NATIVE OF SEVEN-COUNTY TAMPA BAY	AREA		

PRONUNCIATION CHART

6RYESHENE Bronson	rye-SHEEN
86Stanley CLERVEAUX	CLAIR-voe
18 _ DeVONTRES Dukes	
26KEYON Helton	KEY-on
22MEKHI LaPointe	
94Kirk LIVINGSTONE	living-STONE
75 JEAN Marcellus	GENE
8TYRE McCants	TIE-ree
2KHALID McGee	KAW-lid
10 _ Chris OLADOKUN	Oh-LAH-Doe-KUN
28 _ TREVON Sands	TREY-von
54NICO SAWTELLE	KNEE-coe SAW-tell
17Kyle TRINA	TREE-na
42Jake VIVONETTO	viv-OH-net-OH
23MAZZI Wilkins	MAAA-zeeee

CAREER STARTS CHART

	2018	2017	2016	2015	CAREER
Ronnie Hoggins (CB)	1	11	7	10	29
Marcus Norman (OL)	1	12	9	-	22
Tyre McCants (WR)	1	10	9	-	20
Ryeshene Bronson (WR)		-	5	11	18
Mitchell Wilcox (TE)	1	8	9	-	18
William Atterbury (OL)	1	10	4	-	15
Kirk Livingstone (DE)	1	-	13	-	14
Chris Barr (WR)		1	-	12	13
Jaymon Thomas (S)	1	9	3	-	13
Nico Sawtelle (LB)	1	12	-	-	13
Eric Mayes (OL)	1	12	-	-	13
Greg Reaves (DE)	1	12	-	-	13
Khalid McGee (LB)	1	-	11	-	12
Mazzi Wilkins (DB)	1	10	-	1	12
Darnell Salomon (WR)		10	-	-	10
Kevin Bronson (DT)	1	-	1	3	5
Vincent Jackson (DE)		-	4	-	4
Naytron Culpepper (CB)		2	-	-	2
Deangelo Antoine (WR)		2	-	-	5 4 2 2 2 2 2 2
Trevon Sands (RB)	1	1	-	-	2
Stanley Clerveaux (WR)	1	1	-	-	2
Mike Hampton (CB)	1	1	-	-	2
Josh Black (LB)		-	-	-	1
Michael Wiggs (OL)	1	-	-	-	1
Demetris Harris (OL)	1	-	-	-	1
Blake Barnett (QB)	1	-	-	-	1
Randall St. Felix (WR)	1	-	-	-	1
Kevin Kegler (DT)	1	-	-	-	1
Bentlee Sanders (SS)	1	-	-	-	1

Six players made their first career starts in the 2018 season opener: S Bentlee Sanders and DT Kevin Kegler on defense; WR Stanley Clerveaux, WR Randall St. Felix, C Michael Wiggs, LG Demetris Harris on offense. QB Blake Barnett made his first career start as a Bull

2018 GAME-BY-GAME LEADERS

GAME	RUSHING	PASSING (C-A-YD-INT-TD)	CATCHES	REC YARDS	TACKLES
ELON	Ford (8-43-0)	Barnett (24-34-305-0-3)	St. Felix (7)	St. Felix (143)Th	nomas/McGee (11)

2018 FIELD GOALS

Field Goals	fg	pct.	01-19	20-29	30-39	40-49	50-99	lg	blk
Jake Vivonetto	2-2	1.000			1-1	1-1		41	
FG Sequence			USF		Oppone	ents			
ELON			33, 41			_			

2018 USF GAME-BY-GAME STARTERS

OFFENSE

GAME	LT	LG	C	RG	RT	TE	QB	НВ	Slot	WR	WR	
ELON	Mayes	Harris	Wiggs	Atterbury	Norman	Wilcox	Barnett	Sands	McCants	Clerveaux	St. Felix	
**Started four wid	de receivers											
***Started two tigh	nt ends											
DEFENSE												
GAME	DE	DT	DT	DE	MLB	WLB	CB	Nickel	SS	FS	CB	
ELON	Reaves	Kegler	Bronson	Livingstone	e Sawtelle	McGee	Hampton	Hoggins	Sanders	Thomas	Wilkins	

TURNOVERS FORCED

TEAM	INT	FUMBLE	DEF TD	TOTAL
USF	2	0	0	2
Opponents	0	0	0	0

USF CAUSED: 2
USF POINTS OFF TO: 14
USF DEFENSIVE TD's: 0
USF RETURN TD's: 0
USF RETURN TD's: 0

USF TURNOVERS FORCED

QТ	Play	Ball On	Result
ELON	I (2)		
1st	INT: Vincent Jackson	USF 30	TD
2nd	INT: Mike Hampton	Flon 25	TD

OPPONENT TURNOVERS FORCED

QT	Play	Ball On	Result
ELON	(0)		

USF SCORING DRIVES

QT	When	Score	Play	DRIVE
ELON	(4 TD-2 F	Gs)		
1st	8:33	TD	St. Felix 40-yard pass from Barnett	5 plays, 70 yards, 1:15
2nd	12:16	FG	Vivonetto 33-yard field goal	8 plays, 68 yards, 1:53
2nd	10:35	TD	McCants 16-yard pass from Barnett	2 plays, 25 yards, 0:24
2nd	5:35	TD	Wilcox 14-yard pass from Barnett	8 plays, 80 yards, 2:39
3rd	8:47	TD	Barnett 2-yard run	16 plays, 86 yards, 6:13
4th	5:57	FG	Vivonetto 41-vard field goal	9 plays 42 yards 2:47

SCORING DRIVES 2:00 OR LESS: $3\ (2\ TD,\ 1\ FG)$ SCORING DRIVES 1:00 OR LESS: $1\ (1\ TD)$

LONG DRIVES:

Longest by PLAYS:

16 plays (86 yards, 6:13, touchdown vs. Elon)

Longest by YARDS:

86 yards (16 plays; 6:13, touchdown vs. Elon)

Longest by TIME:

6:13 (16 plays, 86 yards, touchdown vs. Elon)

DEFENSE/SPECIAL TEAMS TOUCHDOWNS: -- DEFENSIVE SCORING PLAYS


--

SPECIAL TEAMS SCORING PLAYS

--

2018 GAME-BY-GAME TEAM STATISTICS

FINAL		QUA	RTE	RS	15	t DOW	/NS	RUSHING	PAS	SSING	TC	OT OFF	PUNTS		PENALTY	3RD	4TH	RED	SACKS	FIELD		I	POSSE	SSION	ITIME
SCORE	1	2	3	4 OT	R	-P-PE	TOT	NO-YDS-TD	C-A-	I YDS	TD	YDS	NOAVG	F-FL	NO-YDS	DNS	DNS	ZONE	NO-YDS	GOALS	1	2	3	4	TOT
34	7	17	7	3	10	-17-0	27	38-148-1	29-46-0	367	3	515	4-36.8	0-0	7-55	11-19	2-2	4-5	3-17	2-2	2:38	6:51	9:52	7:27	26:48
14	0	0	7	7	1	2-2-2	16	49-192-2	6-12-2	2 42	0	234	7-45.6	1-0	6-40	4-13	0-0	2-2	2-9	0-0	12:22	8:09	5:08	7:33	33:12
TECH																									
-																									
-																									
-																									
-																									
	SCORE 34 14 TECH	SCORE 1 34 7 14 0	SCORE 1 2 34 7 17 14 0 0 TECH	SCORE 1 2 3 34 7 17 7 14 0 0 7 TECH	SCORE 1 2 3 4 OT 34 7 17 7 3 14 0 0 7 7 TECH	SCORE 1 2 3 4 0T R 34 7 17 7 3 10 14 0 0 7 7 1 TECH	FINAL QUARTERS 1st DOW SCORE 1 2 3 4 0T R-P-PE 34 7 17 7 3 10-17-0 14 0 0 7 7 12-2-2	FINAL QUARTERS 1st DOWNS SCORE 1 2 3 4 0T R-P-PE TOT 34 7 17 7 3 10-17-0 27 14 0 0 0 7 7 12-2-2 16 TECH	FINAL QUARTERS 1st DOWNS RUSHING SCORE 1 2 3 4 0T R-P-PE TOT NO-YDS-TD 34 7 17 7 3 10-17-0 27 38-148-1 14 0 0 0 7 7 7 12-2-2 16 49-192-2	FINAL QUARTERS 1st DOWNS RUSHING PASSORE 1 2 3 4 0T R-P-PE TOT NO-YDS-TD C-A- 34 7 17 7 3 10-17-0 27 38-148-1 29-46-0 14 0 0 7 7 12-2-2 16 49-192-2 6-12-2	FINAL QUARTERS 1st DOWNS RUSHING PASSING SCORE 1 2 3 4 0T R-P-PE TOT NO-YDS-TD C-A-I YDS 34 7 17 7 3 10-17-0 27 38-148-1 29-46-0 367 14 0 0 7 7 12-2-2 16 49-192-2 6-12-2 42	FINAL QUARTERS 1st DOWNS RUSHING PASSING TO SCORE 1 2 3 4 0T R-P-PE TOT NO-YDS-TD C-A-1 YDS TD 34 7 17 7 3 10-17-0 27 38-148-1 29-46-0 367 3 14 0 0 0 7 7 12-2-2 16 49-192-2 6-12-2 42 0 14 0 0 0 7 7 7 12-2-2 16 49-192-2 6-12-2 42 0 14 0 0 0 7 7 7 12-2-2 16 14 0 0 0 0 7 7 7 12-2-2 17 12-2-2 18 14 0 0 0 0 0 0 0 0 0 0 0 0 0 0 0 0 0 0	FINAL QUARTERS 1st DOWNS RUSHING PASSING TOT OFF SCORE 1 2 3 4 0T R-P-PE TOT NO-YDS-TD C-A-1 YDS TD YDS 34 7 17 7 3 10-17-0 27 38-148-1 29-46-0 367 3 515 14 0 0 0 7 7 7 12-2-2 16 49-192-2 6-12-2 42 0 234 TECH	FINAL QUARTERS 1st DOWNS RUSHING PASSING TOT OFF PUNTS SCORE 1 2 3 4 0T R-P-PE TOT NO-YDS-TD C-A-1 YDS TD YDS NO-AVG 34 7 17 7 3 3 10-17-0 27 38-148-1 29-46-0 367 3 515 4-36.8 14 0 0 0 7 7 7 12-2-2 16 49-192-2 6-12-2 42 0 234 7-45.6	FINAL QUARTERS 1st DOWNS RUSHING PASSING TOT OFF PUNTS SCORE 1 2 3 4 07 R-P-PE TOT NO-YDS-TD C-A-I YDS TD YDS NOAVG F-FL 34 7 17 7 3 10-17-0 27 38-148-1 29-46-0 367 3 515 4-36.8 0-0 14 0 0 0 7 7 7 12-2-2 16 49-192-2 6-12-2 42 0 234 7-45.6 1-0	FINAL QUARTERS 1st DOWNS RUSHING PASSING TOT OFF PUNTS PENALTY SCORE 1 2 3 4 0T R-P-PE TOT NO-YOS-TO C-A-1 YDS TO YDS NO-AVG F-FL NO-YOS 34 7 17 7 3 3 10-17-0 27 38-148-1 29-46-0 367 3 515 4-36.8 0-0 7-55 14 0 0 0 7 7 7 12-2-2 16 49-192-2 6-12-2 42 0 0 234 7-45.6 1-0 6-40	FINAL QUARTERS 15t DOWNS RUSHING PASSING TOTOF PUNTS PENALTY 3RD SCORE 1 2 3 4 07 R-P-F TOT NO-VDS-TO C-A-1 VDS TO VDS NO-AWG F-FL NO-VDS DNS 34 7 17 7 3 10-17-0 27 38-148-1 29-46-0 367 3 515 4-36.8 0-0 7-55 11-19 14 0 0 0 7 7 7 12-2-2 16 49-192-2 6-12-2 42 0 234 7-45.6 1-0 6-40 4-13	FINAL QUARTERS 1st DOWNS RUSHING PASSING 100 TOFF PUNTS PENALTY 3RD 4TH SCORE 1 2 3 4 07 R-P-F TOT NO-YOS-TO C-A 100 TOS NO-AWC F-FL NO-YOS DAS DAS DAS DAS DAS DAS DAS DAS DAS DA	Final Quarter Strown S	FINAL QUARTERS 151 DOWNS PUSHING PASSING 17 TOFF PUNTS PENALTY 3RD 4TH RED SACKS \$CORE 1 2 3 4 07 R-P-PE TOT NO-VOS-TO C-A-1 YDS TO NO-NO-0 F-E NO-VOS DOS DOS DOS DOS DOS DOS DOS DOS DOS D	FINAL QUARTERS 151 DOWNS RUSHING PASSING PASSING NOAVG PINOT 100 PASSING NOAVG PINOT NOAVG PIN	Final Quarters 1st Downs Rushing Passing To off Punits Punits Passing To off Punits Passing Passing To off Punits Passing Passing	Final	Final	Final Quarters 1 st Downs Rushing Passing To To Fo Power Passing Passi



USF EXPLOSIVE PLAYS (20+ YARDS)

Player	Run_	_ Pass _	Rec _	Def_	_ Tot
Barnett		3			3
St. Felix			2		2
Salomon			2		2
Oladokun	-	1	-	-	1

USF TOTAL (Run & Pass): 8 OPPONENT TOTAL: 2 USF GAME HIGH: 8 vs Elon OPPONENT GAME HIGH: 2 (vs. Elon)

IISE

Long Pass: 52 (TD), Barnett to St. Felix vs. Elon

Long Run: 18, Barnett vs. Elon Long Punt Return: 19, McCants vs. Elon Long Kickoff Return: 18, Horne vs. Elon Long INT Return: 15, Hampton vs. Elon OPPONENT

Long Pass: 14, Davis Cheek to Kortez Weeks vs. Elon

Long Run: 25, Jaylan Thomas, vs. Elon

Long Def: - N/A

	N (4)			
1Q	40	Pass	Barnett to St. Felix (TD).	Elon
2Q	52	Pass	Barnett to St. Felix	Elon
2Q	50	Pass	Barnett to Salomon	Elon
40	21	Pass	Oladokun to Salomon	Flon

EXPLOSIVE PLAYS BY LENGTH

QT	LENGTH.TYPE.	<u> PLAYER</u>	OPP
2Q	52Pass .	Barnett to St. Felix	Elon
2Q	50Pass.	Barnett to Salomon	Elon

▲ 50 + YARD PLAYS ▲

1Q	40Pass	Barnett to St. Felix (TD)	Elon
4Q	21 Pass	Oladokun to Salomon	Flon

GAME HIGH 20+ PLAYS: 4 vs. Elon **SEASON TOTAL 20+ PLAYS:** 4 (Offensive)

▼ LONG PLAYS FOR TOUCHDOWNS

1Q	40 (TD) Pass	Barnett to St. Felix	Elon
2Q	16 (TD) Pass	Barnett to McCants	Elon
2Q	14 (TD) Pass	Barnett to Wilcox	Elon
3Q	2 (TD)Rush	Barnett	Elon

TOTAL 20+ FOR TD: 1
GAME HIGH 20+ FOR TD: 1 vs.Elon

2018 GAME-BY-GAME STATISTICS

GAME-BY-GAME PASSING

#11 BLAKE BARNETT

	COMP	ATT	INT	PCT	YDS	TD	LG S	ACK	EFF	TOT: YDS	TD
ELON	24	34	0	70.6	305	3	52	1 17	75.06	305	3

#7 BRETT KEAN

	COMP	ATT	INT	PCT	YDS	TD	LG	SACK	EFF	
ELON	3	7	0	42.9	37	0	15	0	87.26	_

#10 CHRIS OLADOKUN

	COMP	ATT	INT	PCT	YDS	TD	LG	SACK	EFF
ELON	2	5	0	40.0	25	0	21	1	82.00

2018 GAME-BY-GAME RUSHING (CARRIES-YARDS-TD)

PLAYER	ELON	G-TECH	@ILL	ECU	@UMass	@Tulsa	UCONN	@Hous	TULANE	@CINC	@TEMP	UCF
Jordan Cronkrite, RB	_											
Elijah Mack, RB	10-33-0											
Trevon Sands, RB	5-22-0											

2018 GAME-BY-GAME RECEIVING (CATCHES-YARDS-TD)

PLAYER	ELON	G-TECH	@ILL	ECU	@UMass	@Tulsa	UCONN	@Hous	TULANE	@CINC	@TEMP	UCF
Darnell Salomon, WR	3-77-0											
Tyre McCants, WR	6-26-1											
Randall St. Felix, WR	7-143-1											
Mitchell Wilcon, TE	4-45-1											

2018 USF GAME	NOTES												G	SAME 2 •	GEORGIA TECH
	GAME-BY-GAME TACKLES														
PLAYER	UA-A	TOTAL	ELON	G-Tech	ILL	ECU	UMASS	TULSA	UCONN	HOUS	TULANE	CINC	TEM	UCF	
Jaymon Thomas	7-4	11	7-4												
Khalid McGee	5-6	11	5-6												
Bentlee Sanders	4-6	10	4-6												
Kirk Livingstone	5-2	7	5-2												
Greg Reaves	2-3	5	2-3												
Nico Sawtelle	2-2	4	2-2												
Mike Hampton	1-2	3	1-2												
Kevin Bronson	1-2	3	1-2												
Kevin Kegler	1-2	3	1-2												
Juwuan Brown	2-0	2	2-0												
Mazzi Wilkins	2-0	2	2-0												
Rashawn Yates	1-1	2	1-1												
Ronnie Hoggins	1-1	2	1-1												
Dwayne Boyles	1-1	2	1-1												
Josh Black	0-2	2	0-2												
Deangelo Antoine	1-0	1	1-0												
Chris Barr	1-0	1	1-0												
Jernard Phillips	1-0	1	1-0												
Vincent Davis	1-0	1	1-0												
Davion Sutton	0-1	1	0-1												
Tyrone Barber	0-1	1	0-1												
Mekhi LaPointe	0-1	1	0-1												
Nick Roberts	0-1	1	0-1												
Vincent Jackson	0-0	0	0-0												

						G/	ME-BY	-GAME	SACKS						
PLAYER	S-AS	TOTAL	ELON	G-Tech	ILL	ECU	UMASS	TULSA	UCONN	HOUS	TULANE	CINC	TEM	UCF	 -
Kirk Livingston	1-0	1.0	1.0-2												
Nico Sawtelle	1-0	1.0	1.0-5												
Rashawn Yates	1-0	1.0	1.0-10												
TEAM TOTAL	3	3	3.0-17												
GAME-BY-GAME TFL															
PLAYER	S-AS	TOTAL	ELON	G-Tech	ILL	ECU	UMASS	TULSA	UCONN	HOUS	TULANE	CINC	TEM	UCF	 -
Jaymon Thomas	1-1	1.5	1.5-4												
Bentlee Sanders	0-1	0.5	0.5-1												
Kirk Livingston	2-1	2.5	2.5-6												
Greg Reaves	1-0	1.0	1.0-2												
Nico Sawtelle	2-1	2.5	2.5-7												
Kevin Bronson	0-1	0.5	0.5-2												
Kevin Kegler	1-0	1.0	1.0-3												
Juwuan Brown	1-0	1.0	1.0-2												
Rashawn Yates	1-1	1.5	1.5-10												
TEAM TOTAL	9-6	12.0	12.0-37												

NCAA/CONFERENCE RANKINGS - TEAM

Statistic	National Rank	Conference Rank	Value	National Leader	Value	Conference Leader	Value
3rd Down Conversion Pct (123 ranked)	24	5	0.579	UCF	0.818		0.818
3rd Down Conversion Pct Defense (123 ranked)	45	3	0.308	Tulsa	0.000	Tulsa	0.000
4th Down Conversion Pct (75 ranked)	1	1		31 teams tied		4 teams tied	1.000
4th Down Conversion Pct Defense (99 ranked)	1	1	0.000	55 teams tied	0.000	6 teams tied	0.000
Blocked Kicks (4 ranked)				Florida		Temple	2
, ,				Fresno St.	2		
				Temple	2		
Blocked Kicks Allowed (123 ranked)	1	1	0	109 teams tied	0	11 teams tied	0
Blocked Punts (1 ranked)				8 teams tied	1		
Blocked Punts Allowed (119 ranked)	1	1	0	118 teams tied	0	11 teams tied	0
Completion Percentage (123 ranked)	63	5	0.630	Colorado	0.880	UCF	0.765
Defensive TDs (2 ranked)				Fresno St.	3		
Fewest Penalties (123 ranked)	64	7	7	Ga. Southern	2	Navy	2
				Penn St.	2		
				Navy	2		
Fewest Penalties Per Game (123 ranked)	68	7	7.00	Ga. Southern		Navy	2.00
				Penn St.	2.00		
				Navy	2.00		
Fewest Penalty Yards (123 ranked)	61	7	55	Ga. Southern	I	Navy	18
				Penn St.	10		
Fewest Penalty Yards Per Game (123 ranked)	65	7	55.00	Penn St.		Navy	18.00
				Ga. Southern	10.00		
First Downs Defense (123 ranked)	33	4		Utah		Memphis	8
First Downs Offense (123 ranked)	29	5		Wake Forest		Tulane	40
Fumbles Lost (121 ranked)	1	1	0	60 teams tied		5 teams tied	0
Fumbles Recovered (26 ranked)				Arkansas	5	Tulane	2
						Tulsa	2
						UCF	2
Kickoff Return Defense (123 ranked)	68	4	20.60	12 teams tied	0.00	Memphis East Carolina	16.00
Michael Dataman (444 manifest)	00		44.07	A I - I	77.00		16.00
Kickoff Returns (111 ranked)	96	9		Alabama		Houston	36.00
Net Punting (123 ranked)	79	8		Ohio St.	65.00		47.00
Passes Had Intercepted (120 ranked)	1	1		63 teams tied		8 teams tied	0
Passes Intercepted (28 ranked)	10	2		Fresno St.		Tulane	4
Passing Offense (122 ranked)	12	2		Arkansas St.		Memphis	428.0
Passing Yards Allowed (123 ranked)	5	1		Florida		South Fla.	42.0
Passing Yards per Completion (123 ranked)	52	8	12.66	Oregon	26.55	SMU	21.00
Punt Return Defense (123 ranked)	58	5		Wisconsin	I	4 teams tied	0.00
				Rice	-2.00		
Punt Returns (123 ranked)	28	2		Clemson		Temple	14.00
Red Zone Defense (62 ranked)	62	6		9 teams tied		Temple	0.500
Red Zone Offense (122 ranked)	82	6		73 teams tied		5 teams tied	1.000
Rushing Defense (123 ranked)	89	10	192.0	Charlotte	-9.0	Memphis	60.0
Rushing Offense (123 ranked)	82	9	148.0	Texas A&M		Navy	326.0
Sacks Allowed (123 ranked)	68	7	2.00	30 teams tied	0.00	4 teams tied	0.00
Scoring Defense (123 ranked)	29	1	14.0	4 teams tied	0.0	Memphis	14.0
						South Fla.	14.0
Scoring Offense (123 ranked)	61	6	34.0	Fresno St.	79.0	Memphis	66.0
Tackles for Loss Allowed (122 ranked)	97	10	8.00	5 teams tied	1.00	Houston	2.00
Team Passing Efficiency (123 ranked)	52	6	151.58	Oklahoma	247.63	Houston	219.12
Team Passing Efficiency Defense (123 ranked)	6	1	46.07	UAB	-6.28	South Fla.	46.07
Team Sacks (75 ranked)	25	3	3.00	Arizona St.	9.00	Cincinnati	5.00
Team Tackles for Loss (122 ranked)	4		12.0	Mississippi St.	17.0	01411	110
· · · · · · · · · · · · · · · · · · ·		2				SMU	14.0
Time of Possession (123 ranked)	101	8		North Texas		UConn	38:08
Total Defense (123 ranked)	18	2	234.0			Memphis	174.0
Total Offense (123 ranked)	34	4		Texas A&M		Memphis	752.0
Turnover Margin (120 ranked)	16	2		Fresno St.	7.00	UCF	3.00
Turnovers Gained (57 ranked)	29	3	2	Fresno St.		Tulane	6
Turnovers Lost (121 ranked)	1	1	0	35 teams tied	0	UCF	0
						Navy	0
						South Fla.	0
Winning Percentage (81 ranked)	1	1	1.000	77 teams tied	1.000	6 teams tied	1.000

NCAA/CONFERENCE RANKINGS - INDIVIDUAL

Statistic	Player	National Rank	Conference Rank	Value	National Leader	Value	Conference Leader	Value
All Purpose (198 ranked)	Randall St. Felix	60	7	143.00	Rondale Moore, Purdue	313.00	Terren Encalade, Tulane	227.00
Blocked Kicks (1 ranked)					Quincy Roche, Temple	2	Quincy Roche, Temple	2
Combined Kick Returns (197 ranked)	Johnny Ford	127	10	26	Austin Trammell, Rice	208	Keyion Dixon, UConn	151
	Tyre McCants	127	10	26				
	Terrence Horne	160	12					
O lating Barranta and (400 marshard)	Deangelo Antoine	197	19	11	ļ	0.000	Duranti Milata Managarata	0.700
Completion Percentage (120 ranked)	Blake Barnett	31	4		Steven Montez, Colorado	_	Brady White, Memphis	0.786
Completions Per Game (95 ranked)	Blake Barnett	20	3		Mason Fine, North Texas	_	Reid Herring, East Carolina	37.00
Field Goal Percentage (83 ranked)	Jake Vivonetto	1	1		58 players tied	_	7 players tied	1.000
Field Goals Per Game (84 ranked)	Jake Vivonetto	10	2		Chase McGrath, Southern California	_	Jake Verity, East Carolina	3.00
Forced Fumbles (97 ranked)	Kirk Livingstone	2	1	1.00	James Jackson, Louisiana Tech	_	11 players tied	1.00
Fumbles Recovered (8 ranked)					7 players tied	_	Zachery Harris, Tulane	2
Interceptions Per Game (99 ranked)	Mike Hampton Vincent Jackson	4 4	1 1		Jaylinn Hawkins, California Anthoula Kelly, Fresno St. Kordell Rodgers, Texas St.	2.0 2.0 2.0		1.0
Kickoff Return TDs (1 ranked)					7 players tied	1		
Kickoff Returns (73 ranked)					Ambry Thomas, Michigan	60.0	CJ Sanders, SMU	26.0
Passes Defended (95 ranked)	Mike Hampton	25	4	2.0	Anthoula Kelly, Fresno St.	5.0	Donnie Lewis Jr., Tulane Thakarius Keyes, Tulane TJ Carter, Memphis	3.0 3.0 3.0
Passing Efficiency (120 ranked)	Blake Barnett	35	4	175.1	Mitch Guadagni, Toledo	269.8	Brady White, Memphis	244.9
Passing TDs (14 ranked)					Justin Herbert, Oregon	10	Mckenzie Milton, UCF Brady White, Memphis	5 5
Passing Yards (129 ranked)	Blake Barnett	28	6	305	Cole McDonald, Hawaii	846	Jonathan Banks, Tulane	562
Passing Yards Per Game (130 ranked)	Blake Barnett	24	5	305.0	Mason Fine, North Texas	444.0	Brady White, Memphis	358.0
Passing Yards per Completion (120 ranked)	Blake Barnett	50	7	12.71	Justin Herbert, Oregon	28.10	Ben Hicks, SMU	21.00
Points Responsible For (94 ranked)	Blake Barnett	19	4	24	Justin Herbert, Oregon	72	Mckenzie Milton, UCF	30
Points Responsible For Per Game (77 ranked)	Blake Barnett	17	4	24.0	Keytaon Thompson, Mississippi St.	42.0	Brady White, Memphis Mckenzie Milton, UCF	30.0
Punt Return TDs (1 ranked)					8 players tied	1	Brady White, Memphis	30.0
Punt Returns (64 ranked)	Tyre McCants	18	2	13.0	Isaiah Zuber, Kansas St.	_	Isaiah Wright, Temple	14.0
Punting (68 ranked)	Trent Schneider	56	6		Colten Rastetter, Iowa Brandon Wright, Georgia St.	_	Thomas Bennett, Tulsa	49.3
Descripe TDe (11 replied)						_		4
Receiving TDs (11 ranked)	Daniel Ot Falls	00		1.10	5 players tied	_	Terren Encalade, Tulane	
Receiving Yards (197 ranked)	Randall St. Felix Darnell Salomon	97	3 14	77			Terren Encalade, Tulane	378
Receiving Yards Per Game (199 ranked)	Randall St. Felix Darnell Salomon	14 86	2 13	77.0	D'Wayne Eskridge, Western Mich.	240.0	Terren Encalade, Tulane	189.0
Receptions Per Game (133 ranked)	Randall St. Felix Tyre McCants	24 46	5	6.0		14.0	Terrell Green, East Carolina	10.0
	Mitchell Wilcox	133	19	4.0				
Rush Yards Per Carry (170 ranked)	Elijah Mack	123	9	3.30	Artavis Pierce, Oregon St.	_	Nelson Smith, Navy	8.60
Rushing TDs (2 ranked)					Zach Abey, Navy		Zach Abey, Navy	4
Rushing Yards (199 ranked)	Johnny Ford	199	21		Nico Evans, Wyoming	_	David Pindell, UConn	157
Rushing Yards Per Game (196 ranked)	Johnny Ford	185	16	43.0	Trayveon Williams, Texas A&M	_	David Pindell, UConn	157.0
Sacks (24 ranked)	Kirk Livingstone Nico Sawtelle	24 24	4	1.00		3.50	Cortez Broughton, Cincinnati	i 3.50
Cooring (195 ranked)	Rashawn Yates	24	4		ļ	- 04.5	Zooh Aboy: Nov.	- 01.0
Scoring (185 ranked)	Jake Vivonetto Blake Barnett	135 185	14 18		Zach Abey, Navy Quez Watkins, Southern Miss.	24.0	Zach Abey, Navy	24.0
	Tyre McCants	185	18		Mike Weber, Ohio St.	24.0		
	Randall St. Felix	185	18					
	Mitchell Wilcox	185	18	6.0				
Solo Tackles (110 ranked)	Jaymon Thomas	25	5		Evan Weaver, California	13.0	P.J. Hall, Tulane	9.0
	Kirk Livingstone	110	16				Pat Jasinski, UCF	9.0
	Khalid McGee	110	16			-		
Tackles For Loss (88 ranked)	Kirk Livingstone	23	6		Jake Hansen, Illinois	6.0	Cortez Broughton, Cincinnat	i 4.5
	Nico Sawtelle Jaymon Thomas	23 88	6 13	2.5 1.5				
	Rashawn Yates	88	13					
Total Interceptions (11 ranked)	Mike Hampton Vincent Jackson	11	3 3	1	10 players tied	2	Lawrence Graham, Tulane Donnie Lewis Jr., Tulane	2 2
Total Offense (199 ranked)	Blake Barnett	22	5		Keytaon Thompson, Mississippi St.	473.0	David Pindell, UConn	423.0
Total Points Scored (148 ranked)	Dane Darriett		- 3	550.0	9 players tied	_	Zach Abey, Navy	24
Total Tollie Goorea (140 falikeu)					piayers tied	24	Terren Encalade, Tulane	24
Total Tackles (378 ranked)	Jaymon Thomas	26	2	11.0	Sage Lewis, FIU	18.0	Ed Oliver, Houston	13.0
	Khalid McGee	26	2					
	Bentlee Sanders	46	7					
	Kirk Livingstone	180	28					
	Greg Reaves	378	52		ļ	-		
Total Touchdowns (127 ranked)	Blake Barnett	127	12		8 players tied	4	Zach Abey, Navy	4
	Tyre McCants Randall St. Felix	127	12 12				Terren Encalade, Tulane	4
	Mitchell Wilcox	127 127	12			-	\	
Yards per Pass Attempt (120 ranked)	Blake Barnett	36			Mitch Guadagni, Toledo	16.50	D'Eriq King, Houston	13.33
Yards per Pass Attempt (120 ranked)	Darnell Salomon	34	5		Osirus Mitchell, Mississippi St.		James Proche, SMU	38.50
	Randall St. Felix	69	11	20.43	3		1	
	Jernard Phillps	184	18	14.00)	1		1

WIDE RECEIVERS/TIGHT ENDS

#3 WR DARNELL SALOMON Receptions. 5, at UCF (11/24/17 Receiving Yards. 139, at UCF (11/24/17 Receiving Yards. 1, 5X, last vs. Texas Tech (12/23/17) #6 WR RYESHENE BRONSON Receptions. 3, 4x, last at Cincinnati (10/1/16 Receiving Yds. 113, vs. Northern Illinois (9/10/16 Long Reception 75, vs. NC State (9/13/14 Receiving TDs. 1, 3x, last vs. Northern Illinois (9/10/16 Long Receptions. 9, at UCF (11/24/17 Receiving Yards. 227, at UCF (11/24/17 Receiving Yards. 227, at UCF (11/24/17 Receiving TD. 2, 2x, last, vs. Stony Brook (9/2/17 Receiving TD. 2, 2x, last, vs. Texas Tech (11/24/17 #15 WR JERNARD PHILLIPS Receptions. 2, vs. Elon (9/1/18 Receiving Yards. 28, vs. Elon (9/1/18 Receiving Yards. 28, vs. Elon (9/1/18 Receiving TD. 5, vs. Elon (9/1/18 Receiving TD. 6, 11 Elon (11/24/17) #18 WR DEVONTRES DUKES Receptions. 2, Illinois (9/15/17) Receiving TD. 6, 11 Elon (9/1/18 Receiving Yards. 2, vs. Elon (9/1/18 Receiving TD. 7, vs. Elon (9/1/18 Receiving TD. 7, vs. Elon (9/1/18 Receiving Yards. 4, vs. Elon (9/1/18 Receiving TD. 7, vs. Elon (9/1/18 Receiv	WIDE HEGEIVE	IIIO/ IIIIII EIIDO
Receiving Yards. 139, at UCF (11/24/17	#3 WR DARNELL SA	<u>ALOMON</u>
Long	Receptions	5, at UCF (11/24/17
Receiving TD	Receiving Yards	139, at UCF (11/24/17
#6 WR RYESHENE BRONSON Receptions		
Receptions	Receiving TD 1, 5	5X, last vs. Texas Tech (12/23/17
Receptions		
Receiving Yds		
Long Reception	Receptions	.3, 4x, last at Cincinnati (10/1/16
Receiving TDs		
#8 WR TYRE MCCANTS Receptions		
Receptions	Receiving TDs 1, 3x,	last vs. Northern Illinois (9/10/16
Receptions	#8 WR TYRE MCCA	NTS
Receiving Yards		
Long		
Receiving TD	Long 65 (TD)	2x last vs Stony Brook (9/2/17
#15 WR JERNARD PHILLIPS Receptions	Receiving TD2.	2x. last vs. Texas Tech (11/24/17
Receptions	-, · · · · · · · · · · · · · · · · · · ·	
Receptions	#15 WR JERNARD	PHILLIPS
Long Reception		
Long Reception		
#18 WR DEVONTRES DUKES Receptions		
Receptions		
Receptions	•	
Receiving Yards		
Long		
#80 WR TERRENCE HORNE Receptions		
#80 WR TERRENCE HORNE Receiving Yards	Long	8, at San Jose State (8/26/17
Receptions	Receiving TD	(
Receptions	#80 WR TERRENCE	HORNE
Receiving Yards		
Long		
#82 WR ZION ROLAND Receptions		
#82 WR ZION ROLAND Receptions		
Receptions		
Receiving Yards	#82 WR ZION ROLA	ND
Long	Receptions	1, vs. Elon (9/1/18
#84 WR RANDALL ST. FELIX Receptions	Receiving Yards	9, vs. Elon (9/1/18
#84 WR RANDALL ST. FELIX Receptions	Long	9, vs. Elon (9/1/18
Receiving Yards	Receiving TD	(
Receiving Yards		
Receiving Yards		
Long	Receptions	7, vs. Elon (9/1/18
#85 TE JACOB MATHIS Receptions		
#85 TE JACOB MATHIS Receptions		
Receiving Yards	Receiving TD	1, vs. Elon (9/1/18
Receiving Yards	HOT TE IACOD MAT	FILLO
Receiving Yards		
Long		
#86 WR STANLEY CLERVEAUX Receptions		
#86 WR STANLEY CLERVEAUX Receptions	-	
Receptions 3, vs. Elon (9/1/18 Receiving Yards 19, vs. Elon (9/1/18 Long Reception 10, Illinois (9/15/17 Receiving TDs 6 #87 TE FREDERICK LLOYD Receptions 0 Receiving Yards 0 Long Reception 0 Receiving TDs 4, vs. Elon (9/1/18 Receptions 4, vs. Elon (9/1/18 Receiving Yards 52, vs. Florida State (9/24/16 Receiving TDs 1, 5X, last vs. Elon (9/1/18	Receiving ID	
Receptions 3, vs. Elon (9/1/18 Receiving Yards 19, vs. Elon (9/1/18 Long Reception 10, Illinois (9/15/17 Receiving TDs 6 #87 TE FREDERICK LLOYD Receptions 0 Receiving Yards 0 Long Reception 0 Receiving TDs 4, vs. Elon (9/1/18 Receptions 4, vs. Elon (9/1/18 Receiving Yards 52, vs. Florida State (9/24/16 Receiving TDs 1, 5X, last vs. Elon (9/1/18	#QG WD STANI EV (TI EDVENIIY
Receiving Yards		
Long Reception		
#87 TE FREDERICK LLOYD Receptions		
#87 TE FREDERICK LLOYD Receptions		
Receptions	•	
Receiving Yards	#87 TE FREDERICK	LLOYD
#89 TE MITCHELL WILCOX Receiving Yards		
#89 TE MITCHELL WILCOX Receptions		
#89 TE MITCHELL WILCOX Receptions		
Receptions 4, vs. Elon (9/1/18 Receiving Yards 52, vs. Florida State (9/24/16 Receiving TDs 1, 5X, last vs. Elon (9/1/18	Receiving TDs	(
Receptions 4, vs. Elon (9/1/18 Receiving Yards 52, vs. Florida State (9/24/16 Receiving TDs 1, 5X, last vs. Elon (9/1/18	#89 TE MITCHELL \	NILCOX
Receiving Yards52, vs. Florida State (9/24/16 Receiving TDs1, 5X, last vs. Elon (9/1/18		
Receiving TDs		

OUA DEED DAOVA	
QUARTERBACKS	
#7 QB BRETT KEAN	
	6, at Cincinnati (10/1/16)
Attempts	7, 3x, last vs. Elon (9/1/18)
Passing Yards	52, vs. Towson (9/3/16)
	23 (TD), vs. Towson (9/3/16)
	2, vs. Towson (9/3/16)
	1, 3x, last vs. Elon (9/1/18)
Rushing Yards	4, vs. Navy (10/28/16)
Long Rush	4, vs. Navy (10/28/16)
Rushing TDs	0
#10 QB CHRIS OLAD	UNIIN
	2, vs. Elon (9/1/18)
	5, vs. Elon (9/1/18)
	25, vs. Elon (9/1/18)
_	21, vs. Elon (9/1/18)
	0
	3, vs. Elon (9/1/18)
	13, vs. Elon (9/1/18)
	14, vs. Elon (9/1/18)
	Ó
•	
#11 OR RIAKE RAR	NETT

#11 QB BLAKE BARNETT

Completions	24, vs. Elon (9/1/18)
Attempts	34, vs. Elon (9/1/18)
Passing Yards	305, vs. Elon (9/1/18)
Long Pass	52, vs. Elon (9/1/18)
Passing TDs	3, vs. Elon (9/1/18)
Rushes	
Rushing Yards	31, vs. Elon (9/1/18)
Long Rush	18, vs. Elon (9/1/18)
Rushing TDs	1, vs. Elon (9/1/18)

RUNNING BACKS

#2 RB JORDAN	CRONKRITE (Stats from Florida)
Rushes	9, 2X, last vs. North Texas (9/17/16)
Rushing Yards	47, vs. East Carolina (9/12/15)
Long Rush	18, vs. East Carolina (9/12/15)
Rushings TDs	1, 4X, last vs. North Texas (9/17/16)
Receptions	5, at Tennessee (9/24/16)
Receiving Yards	49, at South Carolina (11/14/15)
Long Reception	41, at South Carolina (11/14/15)
Receiving Touchdown	ns1, 2X, last at Tennessee (9/24/16)

#20 RB JOHNNY FORD

Rushes	8, vs. Elon (9/1/18)
Rushing Yards	43, vs. Elon (9/1/18)
Long Rush	8, vs. Elon (9/1/18)
Rushings TDs	Ó
Receptions	0
Receiving Yards	0
Receiving TDs	
Long Reception	0
•	

#22 RB DURAN BELL

Rushes	0
Rushing Yards	0
Long Rush	
Rushings TDs	
Receptions	
Receiving Yards	0
Receiving TDs	0
Long Reception	

#28 RB TREVON SANDS

Rushes	
Rushing Yards	43, vs. Illinois (9/15/17)
Long	14, vs. Elon (9/1/18)
Rushing TD	
ŭ	

#31 RB ELIJAH MACK

Rushes	
Rushing Yards	33, vs. Elon (9/1/18)
Long Rush	10, vs. Elon (9/1/18)
Rushings TDs	0
Receptions	0
Receiving Yards	0
Long Reception	

SPECIALISTS

#24 K COBY WEISS

Field Goals 1, 2X, last	vs. Virginia Lynchburg (11/4/17)
Long Field Goal	39, vs. Austin Peay (10/14/17)
Points	5, vs Austin Peay (10/14/17)
FG Streak	1, (2017)

#37 K JAKE STONE

Field Goals	0
Long Field Goal	0
Points	
FC Strook	٥

#39 P TRENT SCHNEIDER

Yards 147, vs. Elon (9/1/1	8)
Avg36.8, vs. Elon (9/1/1	
Long	
Inside 20	

#42 K JAKE VIVONETTO (Stats from John Carroll) Long Field Goal43, vs. Mount Union (11/14/15) Points......12, vs. Muskingum (10/31/15)

#6 S DEANGELO ANTOINE

Long Kickoff Return	11, vs. Elon (9/1/18)
Kickoff Return Yards	11, vs. Elon (9/1/18)
Kickoff Return Average	11.0, vs. Elon (9/1/18)

#8 WR TYRE MCCANTS

Long Kickoff Return	33, vs. Tulsa (11/16/17)
Kickoff Return Yards	56, vs. Tulsa (11/16/17)
Kickoff Return Average	28.0, vs. Tulsa (11/16/17)
Long Punt Return	19, vs. Elon (9/1/18)

#20 RB JOHNNY FORD

Long Kickoff Return	15, vs. Elon (9/1/18)
Kickoff Return Yards	15, vs. Elon (9/1/18)
Kickoff Return Average	15.0, vs. Elon (9/1/18)

#80 WR TERRENCE HORNE

Long Kickoff Return	18, vs. Elon (9/1/18)
Kickoff Return Yards	18, vs. Elon (9/1/18)
Kickoff Return Average	18.0, vs. Elon (9/1/18)

DEFENSIVE BACKS

DEI ENSIVE DAURS
#1 DB CHRIS BARR
Tackles 1 vs. Flon (9/1/18)
TFL
Sacks
INT0
#C C DEANCELO ANTOINE
#6 S DEANGELO ANTOINE Tackles
TFL
Sacks 0
INT0
#7 DB MIKE HAMPTON
Tackles
TFL
INT
PBU
, , ,
#14 DB VINCENT DAVIS
Tackles
TFL
Sacks
#18 DB JAYMON THOMAS
Tackles 11 vs Flon (9/1/18)
TFL2.0, 2x, last vs. South Carolina (12/29/16)
Sacks
FR
PBU
7 HDO
#19 DB RONNIE HOGGINS
Tackles
TFL
INT 1, 6x, last at UCF (11/24/17)
PBU2,3x, last vs. Texas Tech (12/23/17)
FF
,
#20 S BENTLEE SANDERS
Tackles
TFL
Sacks
IN1
#22 DB MEKHI LaPOINTE
Tackles
TFL0
Sacks0
INT0
#23 DB MAZZI WILKINS
Tackles
1FL
Sacks
INT
PBU4, at ECU, 9/30/17
#04 DD MICK DODEDTO
#24 DB NICK KUBEKIS
#24 DB NICK ROBERTS Tackles1, vs. Elon (9/1/18)
Tackles
Tackles 1, vs. Elon (9/1/18) TFL 0 Sacks 0
Tackles
Tackles 1, vs. Elon (9/1/18) TFL 0 Sacks 0 INT 0
Tackles 1, vs. Elon (9/1/18) TFL 0 Sacks 0
Tackles
Tackles 1, vs. Elon (9/1/18) TFL 0 Sacks 0 INT 0 #25 DB EUGENE BOWMAN Tackles 0 TFL 0 Sacks 0
Tackles
Tackles 1, vs. Elon (9/1/18) TFL 0 Sacks 0 INT 0 #25 DB EUGENE BOWMAN Tackles 0 TFL 0 Sacks 0 INT 0
Tackles 1, vs. Elon (9/1/18) TFL 0 Sacks 0 INT 0 #25 DB EUGENE BOWMAN Tackles 0 TFL 0 Sacks 0 INT 0 #26 DB KEYON HELTON
Tackles 1, vs. Elon (9/1/18) TFL 0 Sacks 0 INT 0 #25 DB EUGENE BOWMAN Tackles 0 TFL 0 Sacks 0 INT 0

DEFENSIVE L	<u>INE</u>
#4 DE GREG REAV	ES
TacklesSacksTFLINT	9, vs. Houston (10/28/17) 1, 5x, last vs. Tulsa (11/16/17) 2.5 , 2X, last vs. Tulsa (11/16/17) 0
#15 VINCENT JAC	KSON
Tackles	5, at Syracuse (9/17/16)
INT	
	0
#51 DE STACY KIR	:RA
	0
	0
	0
#55 DE JOSH BLA	CK
TFI	1.0, 3x, iai 0Conii (11/4/17)
	,
#56 JUWUAN BRO	4, at Syracuse (9/17/16)
Sacks	1.0, 4x, last vs. Tulsa (11/16/17)
TFL	1.0, 7x, last vs. Elon (9/1/18)
FF	
FR	1 (TD), vs. UCF (11/26/16)
#90 DT KEVIN KEG	LER
Tackles	3, 2x, last vs. Elon (9/1/18)
TFL	1.0, 2x, last vs. Elon (9/1/18)
	1, vs. Stony Brook (9/2/17)
	0
#04 DT DACHAWN	VATEO
#91 DT RASHAWN	YAIES 2, vs. Elon (9/1/18)
Sacks	1.0, vs. Elon (9/1/18)
TFL	1.5, vs. Elon (9/1/18)
INT	0
ГК	U
#93 DT TYRONE B	ARBER
Tackles	1, vs. Elon (9/1/18)
	0
	0
FR	0
#94 DE KIRK LIVIN	IGSTONE
Tackles	7, vs. Elon (9/1/18)
Sacks	1.0, 3x, last, vs. Elon (9/1/18) 2.5, 2x, last vs. Elon (9/1/18)
FF	1. vs. Elon (9/1/18)
PBU	1, at San Jose State (8/26/17)
#96 DT KELVIN PII	MANEA
Tackles	6, at San Jose State (8/26/17)
Sacks	
TFL	1.0, at UConn (11/4/17)
	0
	(PAT), at San Jose State (9/26/17)
#99 KEVIN BRONS	SON .
Tackles	5, 2x, last at Cincinnati (10/1/16)
Sacks	1.5, at ECU (11/7/15)
IFL	.2.0, vs. Northern Illinois (9/10/16) 1, at Florida State (9/12/15)
INT	1, at Florida State (9/12/15)
	, ut 000mm (10/1//10)

LINEBACKERS

#2 DB KHALID MCGEE	11. vs. Elon (9/1/18)
TFL	vs. South Carolina (12/29/16)
FF	1, vs. Houston (10/28/17)
#11 LB DWAYNE BOYI	, ,
Tackles	
TFL	
PBUFR	1, vs. Elon (9/1/18)
#30 LB JEFFREY FARI	RAR (Stats from Mount SAC JC)
Tackles4, 3X, la	ast at Orange Coast (10/1/16)
TFL	
INT1,	
PBU	
#34 LB KIERSTON JOI	HNSON
Tackles2,	
TFL	
INT	,
PBU	
#44 LB TONY GRIER,	,
Tackles	
TFL	•
INT	
FR	0
#54 LB NICO SAWTEL	
Tackles10), 2X, last at UConn (11/4/17)
TFLSacks	2.5, vs. Elon (9/1/18)
FR1,	
INT1	

THE LAST TIME - INDIVIDUAL

	USF	OPPONENT
	RUSHING	
Rushed at least 25 times:	Darius Tice (26), Houston, 10/28/17	D. Brewer (34), vs. Tulsa, 11/16/17
Rushed at least 20 times:	Marlon Mack (31), vs. UConn, 9/19/14	D. Brewer (34), vs. Tulsa, 11/16/17
Rushed for 100 yards:	Quinton Flowers (106) vs. Texas Tech, 12/23/17	Justin Stockton (104), vs. Texas Tech, 12/23/17
Iultiple players rushed for 100 yards: Jushed for 150 yards:	Tice (141) & Flowers (138), at Tulane, 10/21/17 Marlon Mack (155) & Flowers (152), vs. UCF, 11/26/16	D. Cook (267) & J. Patrick (124), vs. FSU, 9/24/16 D. Brewer (163) vs. Tulsa, 11/16/17
Rushed for 200 yards:	Quinton Flowers (210), at Memphis, 11/12/16	D. Brewer (163) vs. Tulsa, 11/16/17 R. Armstead (210), at Temple, 10/21/16
ISF player rushed for 200 yards in consecutive games	Dyral McMillan (258) vs. New Haven, 11/6/99;	1474otoda (210), at 15pio, 16/21/10
	(221) vs. Hofstra, 11/13/99	
cored on a run of 50 yards or more: cored on a run of 70 yards or more:	Darius Tice (54) vs. Tulsa, 11/16/17 Marquez Valdes-Scanlting (75), at ECU 9/30/17	Stacey Bell (54), Stony Brook, 9/2/17 R. Armstead (76), at Temple, 10/21/16
cored on a full of 70 yards of more.		N. Amstead (10), at temple, 10/21/10
	PASSING	
layer attempted 60+ passes:	Marquel Blackwell (61), at Memphis, 9/22/01	Troy Mitchell (66), vs. Western Carolina, 8/30/14
ayer attempted 50-59 passes:	Matt Grothe (54), vs. Cincinnati, 11/3/07	Nic Shimonek (59), vs. Texas Tech, 12/23/17
layer attempted 40-49 passes: layer completed 30-39 passes:	Quinton Flowers (45), at UCF, 11/24/17 B.J. Daniels (31), vs. Cincinnati, 10/22/11	Mckenzie Milton (44), at UCF, 11/24/17 Nic Shimonek (32), vs. Texas Tech, 12/23/17
ayer completed 50-59 passes:	Mike White (26), at Houston, 10/31/13	Mckenzie Milton (29), at UCF, 11/24/17
ayer passed for more than 400 yards:	Quinton Flowers (503), at UCF, 11/24/17	Nic Shimonek (416), vs. Texas Tech, 12/23/17
ayer passed for more than 300 yards:	Blake Barnett (305), vs. Elon, 9/1/18	Mckenzie Milton (373), at UCF 11/24/17
ayer threw five touchdowns:	Marquel Blackwell (5), at East Carolina, 10/19/02	Tyler Palko (5), vs. Pittsburgh, 12/4/04
ayer threw four touchdowns: ayer threw three touchdowns:	Quinton Flowers (4), vs. Texas Tech, 12/23/17 Blake Barnett (3), vs. Elon, 9/1/18	Mckenzie Milton (4), at UCF, 11/24/17 Nic Shimonek (3), vs. Texas Tech, 12/23/17
layer threw three touchdowns: layer threw a TD of 70 yards or more:	Quinton Flowers-Darnell Salomon (83), at UCF, 11/24/17	J. Banks to T. Encalade (73), at Tulane, 10/21/17
layer threw a TD of 60-70 yards or more:	Quinton Flowers-M. Valdes-Scantling (64), vs. Texas Tech, 12/23/17	o. Danie to 11 Enounce (10), at relatio, 10/21/11
layer threw a TD of 50-60 yards or more:	Quinton Flowers-T. McCants (54), vs. Stony Brook, 9/2/17	
	RECEIVING	
ayer caught 10 passes:	Marquez Valdes-Scantling (10), vs. Houston, 10/28/17	Keke Coutee, vs. Texas Tech, 12/23/17
layer had 100 receiving yards:	Randall St. Felix (143), vs. Elon, 9/1/18	Davon Grayson (101), at ECU 9/30/17
SF player with three straight 100-yard games:	Andre Davis (113), vs. SMU, 11/26/13; (110) vs. Memphis, 11/16/13; (134), vs. Houston, 10/31/13	
	TOTAL OFFENSE	
layer had 600-plus yards:	Quinton Flowers (605), at UCF, 11/24/17	Malazzia Milkar (400) at 1105 44/04/47
layer had 400-600 yards: B Had 100+ yards RUSHING & 400+ PASSING:	Quinton Flowers (417), vs. Texas Tech, 12/23/17 Quinton Flowers, 102 rush, 503 pass, at UCF, 11/24/17	Mckenzie Milton (429), at UCF, 11/24/17
B had 100+ yards RUSHING & 200-400 PASSING:	Quinton Flowers, 106 rush, 311 pass, vs. Texas Tech, 12/23/17	Will Worth, 129 rush, 299 pass, vs. Navy, 10/28/16
	DEFENSE	
layer intercepted three or more passes:	J.R. Reed (3), at Memphis, 11/29/03	Bobby McCain (3), vs. Memphis, 11/16/13
ayer intercepted two or more passes:	Deatrick Nichols (2), vs. Temple, 9/21/17	Sean Davis (2), at Maryland, 9/19/15
ayer recovered two or more fumbles:	Khalid McGee (2), vs. S.C. (Birmingham Bowl), 12/29/16	Jacob Martin (2), vs. Temple, 9/21/17
ayer recorded four or more sacks:	George Selvie (4), vs. Elon, 9/1/07 Deadrin Senat (3), vs. Texas Tech, 12/23/17	Never
ayer recorded three sacks: ayer recorded 15 or more tackles:	DeDe Lattimore (18), at Rutgers, 12/7/13	Stephen Tulloch (3), vs. NC State, 12/31/05 D. Spencer (15), at UCF, 11/26/15
ayer returned an interception for a touchdown:	Auggie Sanchez (65), vs. Cincinnati, 10/14/17	Austin McDaniel (46), at Tulsa, 10/18/14
ayer returned a fumble for a touchdown:	Juwuan Brown (22), vs. UCF, 11/26/16	Jacob Martin (44), vs. Temple, 9/21/17
ayer recorded 4.0 tackles for loss or more:	Deadrin Senat (4.0), vs. Houston, 10/28/17	Juwuan Johnson (4.0), vs. Northern Illinois, 9/10/16
	PUNTING	
ayer recorded four 50-yard punts:	Brandon Baker (4), at S.C., 9/18/04	Dane Roy (4), vs. Houston, 10/28/17
ayer recorded a 60-yard punt:	Jonathan Hernandez (61), at Tulane, 10/21/17	Michael Carrizosa (68), at San Jose State, 8/26/17
ayer recorded two 60-yard punts:	Jonathan Herndandez (61 & 60), at Tulane, 10/21/17	NEVER
	SCORING	
ayer scored at least four touchdowns:	Marlon Mack (4), vs. Western Carolina, 8/30/14	Will Worth (4), vs. Navy, 10/28/16
ayer scored at least three touchdowns:	Quinton Flowers (3), vs. S.C. (Birmingham Bowl), 12/29/16	Will Worth (4), vs. Navy, 10/28/16
ayer caught at least two touchdown passes:	Tyre McCants (2), vs. Texas Tech, 12/23/17	Tre'Quan Smith (2), vs. UCF, 11/26/16
ayer rushed for at least three touchdowns: ayer kicked (made) four+ field goals:	Quinton Flowers (3), vs. S.C. (Birmingham Bowl), 12/29/16 Emilio Nadelman (4), vs. Cincinnati, 10/14/17	Will Worth (4), vs. Navy, 10/28/16 Shawn Moffitt (4), vs. UCF, 11/29/13
ayer kicked (made) three field goals:	Emilio Nadelman (4), vs. Ciriciniau, 10/14/17 Emilio Nadelman (3), at UConn, 11/4/17	Aaron Boumerhi, at Temple, 10/21/16
ayer returned a kickoff for a touchdown:	Rodney Adams (97), at Navy, 10/31/15	Mike Hughes (95), at UCF, 11/24/17
ayor rotarrica a kickori for a touchdown.		Trent Guy (60), vs. Louisville, 11/21/09
ayer returned a punt for a touchdown:	D'Ernest Johnson (83), at Syracuse, 9/17/16	
ayer returned a punt for a touchdown: ayer returned an interception for a touchdown:	Auggie Sanchez (43), at ECU 9/30/17	Austin McDaniel (46), at Tulsa, 10/18/14
ayer returned a punt for a touchdown: layer returned an interception for a touchdown: layer returned a fumble for a touchdown:	Auggie Sanchez (43), at ECU 9/30/17 Juwuan Brown (22), vs. UCF, 11/26/16	Austin McDaniel (46), at Tulsa, 10/18/14 Jacob Martin (44), vs. Temple, 9/21/17
layer returned a punt for a touchdown: layer returned an interception for a touchdown: layer returned a fumble for a touchdown: layer returned a fumble in the end zone for a touchdown:	Auggie Sanchez (43), at EOU 9/30/17 Juwuan Brown (22), vs. UCF, 11/26/16 Jake Sims, vs. Rutgers, 11/3/10	Austin McDaniel (46), at Tulsa, 10/18/14 Jacob Martin (44), vs. Temple, 9/21/17 Jimmy Gaines, vs. Miami, 9/28/13
layer returned a punt for a touchdown: layer returned an interception for a touchdown: layer returned an interception for a touchdown: layer returned a fumble for a touchdown: layer returned a fumble in the end zone for a touchdown: layer returned (or recovered) a blocked punt for a touchdown layer returned a blocked field goal attempt for a touchdown:	Auggie Sanchez (43), at EOU 9/30/17 Juwuan Brown (22), vs. UCF, 11/26/16 Jake Sims, vs. Rutgers, 11/3/10	Austin McDaniel (46), at Tulsa, 10/18/14 Jacob Martin (44), vs. Temple, 9/21/17

THE LAST TIME - TEAM

	USF	OPPONENT
	RUSHING	
Team had 400-499 yards:	416, at Memphis, 11/12/16	478, Florida State, 9/24/16
Team had 300-399 yards:	378, at Tulane, 10/21/17	317, Navy, 10/18/16
Team had 200-299 yards:	250, vs. Texas Tech, 12/23/17	255, vs. Houston, 10/28/17
Had 51-100 yards:	62, at Navy, 10/31/15	95, Cincinnati, 10/14/17
Had less than 50 yards:	5, vs. UCF, 11/28/14	-4, Temple, 9/21/17
Team had 70 or more attempts: Team had 60 or more attempts:	74, at San Jose State, 8/26/17 63, Temple, 9/21/17	69, at Navy, 10/31/15
Team had 50-59 attempts:	55, at Tulane. 10/28/17	55, vs. Tulsa, 11/16/17
Team had fewer than 25 attempts:	24, at Navy, 10/31/15	15. Illinois. 9/15/17
Team had five or more rushing touchdowns:	5,at ECU 9/30/17	6, Navy, 10/28/16
Team had at least three rushing touchdowns:	3, vs. Houston, 10/28/17	3, Houston, 10/28/17
Team had 0 rushing touchdowns:	at East Carolina, 11/7/15	Temple, 9/21/17
	PASSING	
Had 500+ yards passing:	503, at UCF, 11/24/17	
Had 400-499 yards passing:	477, vs. Florida A&M, 9/17/11	416, vs. Texas Tech, 12/13/17
Had 300-399 yards passing:	367, vs. Elon, 9/1/18	373, at UCF, 11/24/17
Had less than 100 yards passing:	96, Temple, 9/21/17	89, Temple, 9/21/17
Team had less than 50 yards passing:	Never, (record-low 60 vs. James Madison, 9/16/00)	42, Elon, 9/1/18
Had 50 or more attempts:	50, vs. Ball State, 9/10/11 46, vs. Elom. 9/1/18	59, vs. Texas Tech 12/23/17
Had 40-49 attempts: Had less than 20 attempts:	46, vs. Elom, 9/1/18 15, at SMU, 11/19/16	44, at UCF, 11/24/17 12, Elon, 9/1/18
Had less than 10 attempts:	Never (record-low 10 vs. Louisville, 9/24/05)	9, at Navy, 10/31/15
Had 30 or more completions:	31. vs. Cincinnati. 10/22/11	32. vs. Texas Tech 12/23/17
Had less than 10 completions:	8, Temple, 9/21/17	6, vs. Elon, 9/1/18
Team had less than five completions:	3, at Louisville, 10/22/04	3, at Navy, 10/31/15
Had five touchdown passes:	vs. Cincinnati, 11/20/15	Pittsburgh, 12/4/04
Had four touchdown passes:	vs. Texas Tech 12/23/17	at UCF, 11/24/17
Had zero touchdown passes: Had five passes intercepted:	Houston, 10/21/17 vs. UAB, 11/22/03	Elon, 9/1/18 at Syracuse, 10/3/09
Had four passes intercepted:	vs. OAB, 11/22/03 vs. Memphis, 11/16/13	Temple, 9/21/17
Had three passes intercepted:	vs. Pittsburgh, 12/1/12	Illinois, 9/15/17
Did not throw an interception:	vs. Elon 9/1/18	Tulsa, 11/16/17
·	TOTAL OFFENSE	
Had 700 or more yards:	745, vs. Florida A&M, 9/17/11	Never
Had 600 or more yards: Had 500 or more yards:	653, , at UCF, 11/24/17 515, vs. Elon 9/1/18	608, at Memphis, 11/12/16 549, vs. Texas Tech 12/23/17
Had 200 yards or less:	200, vs. UCF, 11/28/14	182. Florida A&M. 9/5/15
Had 100 yards or less:	Never	85, vs. Temple 9/21/17
Ran 100 or more plays:	101, at San Jose State, 8/26/17	
Ran 90 or more plays:	94, vs. Texas Tech 12/23/17	
Ran 85 or more plays:	93, Houston, 10/28/17	88, at San Jose State, 8/26/17
Ran 55 or fewer plays:	53, at Temple, 10/21/16	55, Illinois, 9/15/17
	SCORING	
Scored 80 or more points:	80, vs. Kentucky Wesleyan, 9/6/97	Never
Scored 70-79 points:	70, vs. Florida Á&M, 9/17/11	Never
Scored 60-69 points:	61, at ECU 9/30/17 (Road game Record)	Never
Scored 50-59 points:	52, vs. Navy, 10/28/16	55, Florida State, 9/24/16
Scored 40-49 points:	42, at UCF, 11/24/17	49, at UCF, 11/24/17
Scored less than 10 points: Failed to score points:	0, vs. UCF, 11/28/14 0, vs. UCF, 11/28/14	3, Cincinnati, 10/14/17 0, Charleston Southern, 9/19/09
Won by 45 points or more:	48, vs. Florida A&M, 9/5/15	Never
Won by 30-44 points:	30. Cincinnati. 10/14/17	32, vs. NC State, 9/13/14
Won by 20-29 points:	20, vs. Elon, 9/1/18	20, vs. Florida State, 9/24/16
Scored on the first drive of the game:	TD, vs. Elon 9/1/18	FG, vs. Texas Tech 12/23/17
Scoring drive of 15 or more plays:	16 (TD), vs. Elon, 9/1/18	16, vs. Navy, 10/28/16
Recorded a safety:	at East Carolina, 11/7/15	at Temple, 10/21/16
Scored on a blocked field goal attempt: Scored on a blocked PAT attempt:	Nate Godwin (75), vs. Cincinnati, 10/5/13	A. Contressa, Stony Brook, 9/2/17 Nate Hobbs, Illinois, 9/15/17
Scored a 2-point coversion	at UCF (Flowers to Johnson pass), 11/24/17	Illinois, 9/15/17

THE LAST TIME - TEAM

	USF	OPPONENT
	TURNOVERS	
Team lost five or more turnovers:	vs. Memphis, 11/16/13	(6) vs. Temple, 9/21/17
Team lost four turnovers:	vs. UConn, 10/15/16	(6) vs. Temple, 9/21/17
Team lost three fumbles:	at Syracuse, 10/3/09	vs. S.C. (Birmingham Bowl), 12/29/16
Threw four or more interceptions:	4, vs. Memphis, 11/16/13	(4) vs. Temple, 9/21/17
Team did not commit a turnover:	vs. Elon, 9/1/18	vs. Tulsa, 11/16/17
Team recovered an on-side kick:	at Pittsburgh, 9/8/01	vs. UCF, 11/26/16
Lost a game and did not commit a turnover:	vs. Houston, 10/28/17	vs. Tulsa, 11/16/17
	DEFENSE	
Team recorded seven sacks:	vs. UConn, 10/15/11	at Rutgers, 11/12/09
Team recorded six sacks:	vs. Chattanooga, 9/1/12	at Maryland, 9/19/15
Team recorded five sacks:	vs. Tulsa, 11/16/17	at Temple, 10/21/16
Team recorded 10 or more tackles for loss	12.0, vs. Elon, 9/1/18	12.0, vs. Houston, 10/28/17
Team recorded five or more pass break-ups:	5, Temple, 9/21/17	5, at Florida State, 9/12/15
	SPECIAL TEAMS	
Returned a punt for a touchdown:	at Syracuse, 9/17/16	vs. Louisville, 11/21/09
Returned a blocked punt for a touchdown:	vs. Florida A&M, 9/17/11	vs. Stony Brook, 9/2/17
Returned a kickoff for a touchdown:	at Navy, 10/31/15	vs. West Virginia, 12/1/11
Blocked a punt:	vs. Florida State, 9/29/12	vs. Tulsa, 11/16/17
Punted 10 or more times:	12, at San Jose State, 8/26/17	10, Temple, 9/21/17
Did not record a punt:	vs. Charleston Southern, 9/19/09	at Pittsburgh, 10/24/09
Blocked a field goal:	at Tulsa, 10/18/14	at Tulane, 10/21/17
Blocked a PAT:	at San Jose State, 8/26/17	at Tulane, 10/21/17
Team recovered an on-side kick:	at Pittsburgh, 9/8/01	vs. UCF, 11/26/16
Made five or more field goals:	5, vs. Temple, 9/21/17	Never
Made four or more field goals:	4, vs. Cincinnati, 10/14/17	4, at Miami, 11/17/12
	MISCELLANEOUS	
Had 30 or more first downs:	38, Illinois, 9/15/17	32, at UCF, 11/24/17
Had 10 or fewer first downs:	9, at Navy, 10/31/15	6, Temple, 9/21/17
Had 15 or more penalties:	16, Illinois, 9/15/17	15, Illinois, 9/15/17
Had no penalties:	Never	Never
Had 100 or more penalty yards:	100, vs. Texas Tech, 12/23/17	107, vs. Texas Tech, 12/23/17
Had less than 25 penalty yards:	21, at Cincinnati, 10/1/16	20, at UConn, 11/4/17
Had 35 minutes or more of possession time:	38:17, Illinois, 9/15/17	35:21, vs. Texas Tech, 12/23/17





SCORING BY QUARTERS

	1	2	3	4	ОТ	F
ELON	0	0	7	7	-	14
USF	7	17	7	3	-	34

Attendance: 31,217 Time: 3:00

First Quarter

USF - St. Felix 40-yd pass from Barnett (Vivonetto kick), 8:33 Drive: 5 plays, 70 yards (1:15) (USF 7, Elon 0)

Second Quarter

USF - Vivonetto 33-yd field goal Drive: 8 plays, 68 yards (1:53) (USF 10, Elon 0)

USF - McCants 16-yd pass from Barnett (Vivonetto kick), 10:25 Drive: 2 plays, 25 yards (0:24) (USF 17, Elon 0)

USF - Wilcox 14-yd pass from Barnett (Vivonetto kick), 5:35 Drive: 8 plays, 80 yards (2:39) (USF 24, Elon 0)

Third Quarter

USF - Barnett 2-yd run (Vivonetto kick), 8:47 Drive: 16 plays, 86 yards (6:13) (USF 31, Elon 0)

ELON - Green 12-yd run (Davis kick), 1:07 Drive: 5 plays, 60 yards (2:29) (USF 31, Elon 7)

Fourth Quarter

ELON - Cyphers 2-yd run (Davis kick), 13:12 Drive: 6 plays, 51 yards (2:03) (USF 31, Elon 14)

USF - Vivonetto 41-yd field goal (5:57) Drive: 9 plays, 42 yards (2:47) (USF 34, Elon 14)

Team Statistics	ELON	USF
First Downs	16	27
Rushes-Yards	49-192	38-148
Passing Yards	42	367
Comp-Att-Int	6-12-2	29-46-0
Total Yards	234	515
Punts-Avg.	7-45.6	4-36.8
Punt Returns	1-1	3-37
Kickoff Returns	5-103	3-44
Interception Returns	0-0	2-21
Penalties-Yards	6-40	7-55
Fumbles-Lost	1-0	0-0
Sacks By	2-9	3-17
3rd Down Conversions	4-13	11-19
4th Down Conversions	0-0	2-2
Time of Possession	33:12	26:48

GAME 1: USF 34, ELON 14

RAYMOND JAMES STADIUM • TAMPA, FLA.

SEPT. 1, 2018 • 6 P.M. • ESPN3

USF 1-0 • ELON 0-1

TAMPA - Blake Barnett turned in the top scoring debut by a USF quarterback, throwing for three touchdowns and 305 yards and finding the end zone once with his feet in the Bulls' 34-14 win over Elon in Saturday's season opener.

Barnett threw all three of his TD passes in the first half, finishing 24 of 34 through the air in less than three quarters of action in front of a crowd of 31,217 at Raymond James Stadium. USF posted 515 yards of offense, its third straight game with 500-plus yards and the seventh game accomplishing the feat in the past 13 outings under coordinator Sterlin Gilbert. Barnett started the second half with a 2-yard touchdown run on fourth-and-goal to post his fourth score, a new USF record for a QB in his debut, as the Bulls rolled to a 31-0 advantage.

Defensively, Tampa's own Vincent Jackson and Mike Hampton intercepted passes while the Bulls racked up 12 tackles for loss and limited Elon to 42 passing yards. Seniors Jaymon Thomas and Khalid McGee (Miami) both set new career highs with 11 tackles apiece. Redshirt freshman safety Bentlee Sanders (Tampa) started and finished with 10 tackles.

KEY NOTES

- USF improved to 17-5 all-time in season openers and won its fifth straight season opener. The Bulls are now 15-1 in season openers played at home.
- USF added to its most successful run in program history (30-9 since 2015). The Bulls are 29-6 in the past 35 games.

Quotable:

Defensive Leaders
Total Tackles: 9 - W. Messer.
Tackles for Loss: 2.0 - J. Malone.
Sacks: 1.0 - R. Whitehead, E. Borders.

Interceptions: None.
PAT Blocks None.

"It's good for his confidence and good for the whole team. Tonight is just a start."

- Head coach Charlie Strong on the performance of Blake Barnett and the Bulls

		ELOI	1			
Rushing		Att	Yds	TD		Lg
J. Thomas		9	87	0		25
M. Summers		15	62	0		22
B. Cyphers		9	33	1		12
D. McNair		7	13	0		4
J. Greene		4	7	1		12
D. Cheek		5	-10	0		4
Passing	Att	Стр	Yds	TD	Int	Lg
D. Cheek	11	5	45	0	2	14
J. Greene	1	1	-3	0	0	0
Receiving		No	Yds	TD		Lg
K. Weeks		2	24	0		14
M. Foster		1	7	0		7
C. Taylor		1	7	0		7
C. Joyner		1	7	0		7
B. Daughtry		1	-3	0		0
Punting		No	Yds	Avg		Lg
H. Stephenson		7	319	45.6		56
Punt Returns		No	Yds	Lg		
K. Weeks		1	1	1		
Kickoff Returns		No	Yds	Lg		
D. Everett		1	17	17		
S. Wingard		1	28	28		
T. Campbell		3	58	30		

Rushing		Att	Yds	TD		Lg
Johnny Ford		8	43	0		8
Elijah Mack		10	33	0		10
Blake Barnett		8	31	1		18
Trevon Sands		5	22	0		14
Chris Oladokun		3	13	0		14
Dave Small		2	4	0		5
Jernard Phillips		1	2	0		2
Brett Kean		1	0	0		0
Passing	Att	Cmp	Yds	TD	Int	Lg
Blake Barnett	34	24	305	3	0	52
Brett Kean	7	3	37	0	0	15
Chris Oladokun	5	2	25	0	0	21
Receiving		No	Yds	TD		Lg
Randall St. Felix		7	143	1		52
Tyre McCants		6	26	1		16
Mitchell Wilcox		4	45	1		14
Darnell Salomon		3 3 2 2	77	0		50
Stanley Clerveaux		3	19	0		7
Jernard Phillips		2	28	0		15
Ryeshene Bronson			16	0		8
Zion Roland		1	9	0		9
Terrence Horne		1	4	0		4
Punting		No	Yds	Avg		Lg
Trent Schneider		4	147	36.8		49
Punt Returns		No	Yds	Lg		
Tyre McCants		2	26	19		
Johnny Ford		1	11	11		
Kickoff Returns		No	Yds	Lg		
Johnny Ford		1	15	15		
Terrence Horne		1	18	18		
Deangelo Antoine		1	11	11		

Defensive Leaders

Total Tackles: 11 - Jaymon Thomas, Khalid McGee.

Tackles for Loss: 2.5 - Kirk Livingstone

Sacks: 1.0 - Kirk Livingstone, Nico Sawtelle, Rashawn Yates. Interceptions: 1 - Mike Hampton, Vincent Jackson.

PAT Blocks None.

2018 USF Football USF Overall Team Statistics (as of Sep 03, 2018) All games

Team Statistics	USF	OPP
SCORING	34	14
Points Per Game	34.0	14.0
Points Off Turnovers	14	0
FIRST DOWNS	27	16
Rushing	10	12
Passing	17	2
Penalty	0	2
RUSHING YARDAGE	148	190
Yards gained rushing	164	224
Yards lost rushing	16	34
Rushing Attempts	38	50
Average Per Rush	3.9	3.8
Average Per Game	148.0	190.0
TDs Rushing	1	2
PASSING YARDAGE	367	42
Comp-Att-Int	29-46-0	6-12-2
Average Per Pass	8.0	3.5
Average Per Catch	12.7	7.0
Average Per Game	367.0	42.0
TDs Passing	3	0
TOTAL OFFENSE	515	232
Total Plays	84	62
Average Per Play	6.1	3.7
Average Per Game	515.0	232.0
KICK RETURNS: #-Yards	3-44	5-103
PUNT RETURNS: #-Yards	3-37	1-1
INT RETURNS: #-Yards	2-21	0-0
KICK RETURN AVERAGE	14.7	20.6
PUNT RETURN AVERAGE	12.3	1.0
INT RETURN AVERAGE	10.5	0.0
FUMBLES-LOST	0-0	1-0
PENALTIES-Yards	7-55	6-40
Average Per Game	55.0	40.0
PUNTS-Yards	4-147	7-319
Average Per Punt	36.8	45.6
Net punt average	_36.5	40.3
KICKOFFS-Yards	7-399	3-176
Average Per Kick	57.0	58.7
Net kick average	38.7	44.0
TIME OF POSSESSION/Game	26:48	33:12
3RD-DOWN Conversions	11/19	4/13
3rd-Down Pct	58%	31%
4TH-DOWN Conversions	2/2	0/0
4th-Down Pct	100%	0%
SACKS BY-Yards	3-17	2-9
MISC YARDS	0	0
TOUCHDOWNS SCORED	4	2
FIELD GOALS-ATTEMPTS	2-2	0-0
ON-SIDE KICKS	0-0	0-0
RED-ZONE SCORES	(4-5) 80%	(2-2) 100%
RED-ZONE TOUCHDOWNS	(3-5) 60%	(2-2) 100%
PAT-ATTEMPTS	(4-4) 100%	(2-2) 100%
ATTENDANCE	31217	0
Games/Avg Per Game	1/31217	0/0
Neutral Site Games		0/0

Score by Quarters	1st	2nd	3rd	4th	ОТ	Total
USF	7	17	7	3	0	34
Opponents	0	0	7	7	0	14

2017 USF FOOTBALL USF Overall Individual Statistics (as of Sep 03, 2018) All games

Rushing	gp-gs	att	gain	loss	net	avg	td	lg	avg/g	2	Punt Returns	no.	yds	avg	td	lg
FORD, Johnny	1-0	8	43	0	43	5.4	0	8	43.0)	McCANTS, Tyre	2	26	13.0	0	19
MACK, Elijah	1-0	10	36	3	33	3.3	0	10	33.0)	FORD, Johnny	1	11	11.0	0	<u> 11</u>
BARNETT, Blake	1-1	8	35	4	31	3.9	1	18	31.0)	Total	3	37	12.3	0	19
SANDS, Trevon	1-1	5	24	2	22	4.4	0	14	22.0)	Opponents	1	1	1.0	0	1
OLADOKUN, Chris	1-0	3	19	6	13	4.3	0	14	13.0)						
SMALL, Dave	1-0	2	5	1	4	2.0	0	5	4.0)	Interceptions	no.	yds	avg	td	lg
PHILLIPS, J	1-0	1	2	0	2	2.0	0	2	2.0)	HAMPTON, Mike	1	15	15.0	0	15
KEAN, Brett	1-0	1	0	0	0	0.0	0	0	0.0	<u>)</u>	JACKSON, Vince	1	6	6.0	0	6
Total	1	38	164	16	148	3.9	1	18	148.0)	Total	2	21	10.5	0	15
Opponents	1	49	224	32	192	3.9	2	25	192.0)	Opponents	0	0	0.0	0	0
Passing	gp-gs	effic	com	p-att-in	t p	ct	yds	td	lg a	avg/g	Kick Returns	no.	yds	avg	td	lg
BARNETT, Blake	1-1	175.06	24	-34-0	70	.6	305	3	52 3	305.0	FORD, Johnny	1	15	15.0	0	15
KEAN, Brett	1-0	87.26	3	3-7-0	42	.9	37	0	15	37.0	ANTOINE, D	1	11	11.0	0	11
OLADOKUN, Chris	1-0	82.00) 2	2-5-0	40	.0	25	0	21	25.0	HORNE, Terrence	1	18	18.0	0	18
Total	1	151.58	3 29	-46-0	63	.0	367	3	52 3	367.0	Total	3	44	14.7	0	18
Opponents	1	46.07	6-	-12-2	50	.0	42	0	14	42.0	Opponents	5	103	20.6	0	30
Receiving	gp-gs	no.	yds	avg	td	lg	avg	/g			Fumble Returns	no.	yds	avg	td	lg
ST. FELIX, R	1-1	7	143	20.4	1	52	143	.0			Total	0	0	0.0	0	0
McCANTS, Tyre	1-1	6	26	4.3	1	16	26	.0			Opponents	0	0	0.0	0	0
WILCOX, Mitch	1-1	4	45	11.2	1	14	45	.0								
SALOMON, Darnel	1-0	3	77	25.7	0	50	77	.0								
CLERVEAUX, S	1-1	3	19	6.3	0	7	19	.0								
PHILLIPS, J	1-0	2	28	14.0	0	15	28	.0								
BRONSON, R	1-0	2	16	8.0	0	8	16	.0								
ROLAND, Zion	1-0	1	9	9.0	0	9	9	.0								
HORNE, Terrence	1-0	1	4	4.0	0	4	4	.0								
Total	1	29	367	12.7	3	52	367	.0								
Opponents	1	6	42	7.0	0	14	42	.0								

2017 USF FOOTBALL USF Overall Individual Statistics (as of Sep 03, 2018) All games

			PAT					
td	fg	kick	rush	rcv	pass	dxp	saf	pts
-	2-2	4-4	-	-	-	-	-	10
1	-	-	-	-	-	-	-	6
1	-	-	-	-	-	-	-	6
1	-	-	-	-	-	-	-	6
1	-	-	-	-	-	-	-	6
4	2-2	4-4	-	-	-	-	-	34
2	-	2-2	-	-	-	-	-	14
	td - 1 1 1 1 1 4 2	- 2-2 1 - 1 - 1 - 1 -	- 2-2 4-4 1 1 1 1 4 2-2 4-4	td fg kick rush - 2-2 4-4 - 1 - - - 1 - - - 1 - - - 1 - - - 4 2-2 4-4 -	td fg kick rush rcv - 2-2 4-4 - - 1 - - - - 1 - - - - 1 - - - - 1 - - - - 4 2-2 4-4 - -	td fg kick rush rcv pass - 2-2 4-4 - - - 1 - - - - - 1 - - - - - 1 - - - - - 1 - - - - - 4 2-2 4-4 - - -	td fg kick rush rcv pass dxp - 2-2 4-4 - - - - 1 - - - - - - 1 - - - - - - 1 - - - - - - - 1 - - - - - - - 4 2-2 4-4 - - - - -	td fg kick rush rcv pass dxp saf - 2-2 4-4 - - - - - 1 - - - - - - - 1 - - - - - - - 1 - - - - - - - 4 2-2 4-4 - - - - - -

Total Offense	g	plays	rush	pass	total	avg/g
BARNETT, Blake	1	42	31	305	336	336.0
FORD, Johnny	1	8	43	0	43	43.0
OLADOKUN, Chris	1	8	13	25	38	38.0
KEAN, Brett	1	8	0	37	37	37.0
MACK, Elijah	1	10	33	0	33	33.0
SANDS, Trevon	1	5	22	0	22	22.0
SMALL, Dave	1	2	4	0	4	4.0
PHILLIPS, J	1	1	2	0	2	2.0
Total	1	84	148	367	515	515.0
Opponents	1	61	192	42	234	234.0

Field Goals	fg	pct. 01-19	20-29	30-39	40-49	50-99	lg	blk
VIVONETTO, Jake	2-2	100.0 0-0	0-0	1-1	1-1	0-0	41	0
FG Sequence	USF			Oppo	nents			
Elon	(33),(4	11)		-				

Numbers in (parentheses) indicate

Punting	no.	yds	avg	lg	tb	fc	i20 !	50+	blk
SCHNEIDER, T	4	147	36.8	49	0	1	2	0	0
Total	4	147	36.8	49	0	1	2	0	0
Opponents	7	319	45.6	56	0	2	2	2	0
Violento		vdo	01/0	+h	٥h	rotr		٠ŧ ،	ماله،

	Kickoffs	no.	yds	avg	tb	ob	retn	net	ydln	
e field goal was made.	SCHNEIDER, T	7	399	57.0	1	0				
	Total	7	399	57.0	1	0	20.6	38.7	26	
	Opponents	3	176	58.7	0	0	14.7	44.0	21	

2017 USF FOOTBALL USF Overall Defensive Statistics (as of Sep 03, 2018) All games

			Tackles				Sacks	Pass o	lefense		Fumbles		blkd	
##	Defensive Leaders	gp-gs	ua	a	tot	tfl/yds	no-yds	int-yds	brup	qbh	rcv-yds	ff	kick	saf
2M	McGEE, Khalid	1-1	5	6	11									
18	THOMAS, Jaymon	1-1	7	4	11	1.5-4								
20	SANDERS, Bentle	1-1	4	6	10	0.5-1								
94	LIVINGSTONE, K	1-1	5	2	7	2.5-6	1.0-2					1		
4	REAVES, Greg	1-1	2	3	5	1.0-2								
54	SAWTELLE, Nico	1-1	2	2	4	2.5-7	1.0-5							
90	KEGLER, Kevin	1-1	1	2	3	1.0-3								
7	HAMPTON, Mike	1-1	1	2	3			1-15	1					
99	BRONSON, Kevin	1-1	1	2	3	0.5-2								
91	YATES, Rashawn	1-0	1	1	2	1.5-10	1.0-10							
1B	BOYLES, Dwayne	1-0	1	1	2				1					
56	BROWN, Juwuan	1-0	2		2	1.0-2								
19	HOGGINS, Ronnie	1-1	1	1	2									
55	BLACK, Josh	1-0		2	2									
23	WILKINS, Mazzi	1-1	2		2									
24	ROBERTS, Nick	1-0		1	1									
36	SUTTON, Davion	1-0		1	1									
14	DAVIS, Vincent	1-0	1		1									
6A	ANTOINE, D	1-0	1		1									
93	BARBER, Tyrone	1-0		1	1									
2L	LaPOINTE, Mekhi	1-0		1	1									
1	BARR, Chris	1-0	1		1									
1P	PHILLIPS, J	1-0	1		1									
15	JACKSON, Vince	1-0						1-6						
	Total	1	39	38	77	12-37	3-17	2-21	2			1		
	Opponents	1	55	27	82	8-21	2-9		4					